Smoking cessation in Secondary Care

Review 1 (Component 5)

Review of effects of nicotine in secondary care

Report to National Institute for Health and Clinical Excellence

Third Draft (revised)

24 July 2012

Hayden McRobbie, Peter Hajek and Katie Myers

November 2021: NICE guidelines PH45 (June 2013) and PH48 (November 2013) have been updated and replaced by NG209. The recommendations labelled [2013] or [2013, amended 2021] in the updated guideline were based on these evidence reviews. See www.nice.org.uk/guidance/NG209 for all the current recommendations and evidence reviews.

Glossary

Adverse event Any adverse change in health or side effect that is documented in a study.

This may or may not be considered related to the study medication (see also

serious adverse event)

Akathisia A syndrome that is characterized by a feeling of being unable to sit still or

> need to move around. This often manifests as a rocking motion when sitting or standing, and crossing and uncrossing legs when sitting, for example.

Akathisia is a side effect of anti-psychotic drugs

Aminophylline A drug that used for the treatment of respiratory disease such as asthma. It

acts to dilate the airways making breathing easier.

Area under the Curve (AUC)

This is a term used in pharmacokinetics and represents the area under the curve of blood drug concentration over time. The AUC is a measure of drug

bioavailability.

Bioavailability This is the amount of a drug that appears in the blood after a dose of the

drug is taken.

Clearance Refers to the clearance of a drug from the body (usually via the kidneys)

The maximum blood concentration of a drug reached after a drug is taken. C_{max}

Cryptorchidism Absence of one or both testes from the scrotum

Delirium This is an acute confusional state that is caused by physical and mental

illness. It is usually temporary and reversible.

Myocardial infarction

This is more commonly known as a heart attack and it occurs when the heart

muscle is deprived of oxygen and muscle cells die.

Nicotine Nicotine is an alkaloid that is found in the leaves of the tobacco plant. It is

present in tobacco smoke and absorbed quickly into the blood. It exerts its main effect in the brain. Nicotine is primarily responsible for tobacco

dependence

Nicotine replacement therapy

Nicotine replacement therapy is a licensed medicinal product to aid smoking cessation, smoking reduction and temporary abstinence. There are seven different formats: patch, gum, lozenge, sublingual tablet, nasal spray, mouth

spray and inhalator.

Pharmacogenetics This is the study of variations in genes that give rise to difference responses

to drugs

Pharmacokinetics The study of the fate of drugs when they are taken into the body. This

includes absorption, distribution and excretion.

Serious adverse event

This is an adverse event with serious consequence (i.e. results in death or

disability, is life-threatening, requires hospitalisation).

Review 1: Review of effects of nicotine in secondary care

 $t_{1/2}$ The half-life of a drug. This is the time it takes for blood concentration of the

drug to halve.

Theophylline A drug that used for the treatment of respiratory disease such as asthma. It

acts to dilate the airways making breathing easier.

The time it takes for the maximum (Cmax) blood concentration of a drug to

be reached.

Warfarin An anti-coagulant drug (used to thin the blood) that is used in people with

atrial fibrillation and those with artificial heart valves

List of abbreviations

ABS	Agitated Behaviour Scale
AE	Adverse event
BAS	Barnes Akathisia Scale
BDI	Becks Depression Inventory
ВР	Blood pressure
Bpm	Beats per minute
BPRS	Brief psychiatric rating scale
BSI	Brief Symptom Inventory
CABG	Coronary artery bypass graft
CAD	Coronary artery disease
CBF	Cutaneous blood flow
CBT	Cognitive behavioural therapy
Cmax	Maximum plasma concentration
СО	Carbon monoxide
COPD	Chronic obstructive airways disease
CPD	Cigarettes per day
CVD	Cardiovascular disease
ECG	Electrocardiogram
EDD	Estimated date of delivery
FFA	Free fatty acids
FHR	Fetal heart rate
HAM-D	Hamilton depression rating scale
HR	Heart rate
hr	Hour
ICU	Intensive care unit
INR	International normalised ratio
L	Litre

Review 1: Review of effects of nicotine in secondary care

LBW	Low birth weight
MAP	Mean arterial pressure
ug	Microgram
mg	Milligram
MGA	Mean gestational age
MI	Myocardial infarction
min	Minute
ml	Millilitre
ng	Nanogram
OR	Odds ratio
PANSS	Positive and Negative Symptom Scale
PD	Parkinson's Disease
POMS	Profile of Mood States
PONV	Post-operative nausea and vomiting
PRN	Pro re nata – a Latin phrase used to describe the administration of drugs as needed
PTSD	Post traumatic stress disorder
RCT	Randomised controlled trial
RR	Relative risk
SAE	Serious adverse event
SAH	Sub-arachnoid haemorrhage
SANS	Scale for assessment of negative symptoms
SF-12	12-item short form health survey
STAI	State Trait Anxiety Inventory
Tmax	Time to maximum plasma concentration
YBOCS	Yale-Brown Obsessive-Compulsive Scale
	•

EXECUTIVE SUMMARY

INTRODUCTION

Each year thousands of smokers are admitted to hospitals in the United Kingdom (UK). UK hospitals are now smoke-free, with patients unable to smoke in buildings and in many cases on the hospital grounds. Nicotine replacement therapy (NRT) is usually prescribed for those who need it.

There exist concerns regarding the safety of NRT use in some groups of patients such as cardiac patients and pregnant women. There are also concerns regarding the acute effects of tobacco withdrawal on patients in Intensive Care Units (ICU), and the effects of tobacco abstinence on metabolism of several commonly used medications. Finally, there are concerns about the impact of tobacco abstinence on smokers with mental health illness. These issues are important in considering clinical recommendations regarding stopping smoking and using NRT.

The aim of this review is to assess effects of NRT and of acute nicotine withdrawal on the mental and physical health of people using secondary care and maternity services. The review does not cover health effects of smoking or efficacy of NRT.

METHOD

A comprehensive literature search was conducted using a search strategy developed to capture literature relating to (1) the review population, (2) nicotine use, (3) tobacco use and cessation of tobacco use, and (4) use of medications and any interactions.

The following limitations were applied to the database searches (1) studies published from 1980¹ to December 2011, (2) human studies, and (3) studies published in English.

A total of 19 databases were searched, including AMED, ASSIA, British Nursing Index, and CINAHL. Cochrane Central Register of Controlled Trials and Database of Systematic Reviews, Database of Abstracts of Reviews of Effectiveness, Current Contents, EMBASE, Medline, PsycINFO, Sociological Abstracts, and Web of Knowledge (Science and Social Science Citation Indexes). Websites were also searched for relevant information.

A total of 10,466 records were screened, 442 papers were selected for further review, and 286 of these contained relevant information and are included in the review.

The literature has been organised into three Chapters covering the three populations of interest:

Chapter 1: Hospital patients with physical illness

Chapter 2: Mental health services users

Chapter 3: Pregnant women.

¹ Some papers with a publication date prior to 1980 have been included on request of the PGD

Within the chapters, sections have been created to summarise data related to individual sub-topics addressing concrete clinical issues. Evidence statements have been provided for each section. Data did not allow for any meta-analyses to be undertaken.

FINDINGS AND EVIDENCE STATEMENTS

CHAPTER 1: EFFECTS OF NICOTINE AND OF ACUTE TOBACCO WITHDRAWAL IN HOSPITALISED PATIENTS

We identified 101 studies seeking to determine the health effects of nicotine, primarily nicotine delivered via NRT, and the effects of abstinence from tobacco on hospitalised smokers. We present the findings in 3 parts, with further sub-divisions into sections. Part 1 concerns cardiac patients; Part 2 concerns intensive care unit (ICU) and surgery patients; and Part 3 concerns all other hospital patients.

PART 1: EFFECTS OF NICOTINE IN PATIENTS WITH CARDIOVASCULAR DISEASE

Next to pregnant women, patients with cardiovascular disease (CVD) are considered the group of health service users most sensitive of any potential harm from NRT. There are also concerns about the effect of stopping smoking on metabolism of some CVD drugs.

This part includes 3 sections. Section 1 covers acute effects of nicotine on the cardiovascular system; Section 2 is covering effects of NRT used over extended period of time for smoking cessation; and Section 3 covers the effects of smoking and of tobacco abstinence on CVD medications.

Section 1: Studies of acute effects of NRT

In laboratory studies involving several different NRT formulations, acute effects of NRT on cardiovascular parameters were weaker than effects of smoking. Where participants smoked and used NRT during the same time period, NRT use did not contribute any additional negative effects. No signal of risk that would require further investigation has emerged.

ES 1.1.1 There is strong evidence that the acute effects of NRT on cardiovascular function are significantly smaller than smoking (Benowitz et al. 1993, RCT, [+]; Gembala 2006, nonrandomised CT, [+]; Keeley 1996, RCT, [+]; Mahmarian 1997, prospective cohort, [+])

ES 1.1.2 There is moderate evidence that NRT has no acute adverse effect on cardiovascular function in patients with stable CVD (Nitenberg 1999, controlled trial, [+]; Tanus-Santos 2001, controlled cross-over trial, [+])

Section 2: Studies of effects of NRT used to stop smoking

No randomised trial comparing NRT and placebo, or cohort study comparing users of NRT with other groups, found any signal of risk in terms of adverse events, changes in CVD, MI or stroke.

Four case studies reported cardiac events occurring in smokers using NRT. All four concern patches that are the only NRT product, which media linked to cardiac events. A very large

number of cardiac incidents occur daily and they will coincide with practically any activity and medication, but of course a rare causal effect cannot be ruled out.

A systematic review which included studies reporting cardiovascular events following NRT or placebo use in healthy populations concluded that NRT does not cause adverse cardiovascular events in healthy users.

Overall, there is no evidence suggesting that NRT use is unsafe for people with CVD.

- **ES 1.1.3** There is strong evidence that use of NRT does not lead to adverse events when used in patients with stable CVD (Joseph et al 1996, RCT [++]; The Group for the Study of Transdermal Nicotine in Patients with Coronary Artery Disease 1994, RCT, [++]; Tzivoni et al 1998, RCT [+]; Marsh et al (2005, RCT [+]; Hubbard et al. 2005, Retrospective cohort [+]; Kimmel et al 2001, Case control [+]; Meine et al 2005, Case control [+]; Willmer and Bell 2003, retrospective audit, [-])
- **ES 1.1.4** There is strong evidence that use of NRT in the general population is not associated with an increased risk of cardiac events (Greenland et al 1998, systematic review, [++]; Hubbard et al. 2005, Retrospective cohort [+]; Allen et al. 1994, RCT [++]) or stroke (Greenland et al 1998, systematic review, [++]; Hubbard et al. 2005, Retrospective cohort [+]).
- **ES 1.1.5** There is moderate evidence that NRT does not cause any serious adverse events in patients with unstable CVD (Kimmel et al 2001, Case control [+]; Meine et al 2005, case control study [+]; Willmer and Bell 2003, retrospective audit, [-]).

Section 3: Effects of stopping smoking on patients' wellbeing and on CVD medications Among patients hospitalised for MI or CABG surgery, long-term stress levels decreased in those who stopped smoking, but remained unchanged in smokers.

Stopping smoking may lead to some 12% increase in plasma levels of warfarin. Monitoring of warfarin levels when there is a change in smoking status is recommended.

- **ES 1.1.6** There is moderate evidence that in smokers with CVD who stop smoking successfully long-term levels of stress decrease rather than increase (Hajek et al. 2010, prospective cohort, [+])
- **ES 1.1.7** There is moderate evidence that smokers may require higher doses of warfarin to achieve an INR in therapeutic range (seven studies found this: Aquilante et al. 2006, prospective cohort, [+]; Gage et al. 2008, prospective cohort, [+]; Lee et al. 2005, prospective cohort, [+]; Lenzini et al. 2008, prospective cohort, [+]; Millican et al. 2007, prospective cohort, [+]; Mungall et al 1985, retrospective cohort, [+]) Pamboukian et al. 2008, retrospective cohort, [+]), but four studies found no difference between requirements in smokers vs. non-smokers (Mitchell et al. 1972, retrospective cohort, [+]; The University of Illinois at Chicago 1999, case control, [+]; Weiner et al. 1984, retrospective cohort, [+]; Whitley et al. 2007, retrospective cohort, [+])

ES 1.1.8 There is moderate evidence that stopping smoking can lead to an increase in the systemic level of warfarin, with an associated increase in INR (Bachmann et al 1979, prospective cohort, [+]; Kuykendall 2004, case study, [-]; Evans et al (2005, case study, [-])

PART 2: EFFECTS OF NICOTINE AND EFFECTS OF STOPPING SMOKING ON PATIENTS ADMITTED TO ICU OR UNDERGOING SURGERY

Regarding the impact of acute changes in nicotine and smoke intake on surgery outcomes, we found 29 studies that are presented in three sections. Section 1 concerns perioperative outcome; Section 2 concerns the risk of delirium; and Section 3 covers the effects of nicotine and tobacco withdrawal on the perception of pain.

Section 1: Effects of nicotine on perioperative outcomes

Given the number of possible acute effects of both tobacco abstinence and nicotine intake on a number of surgery and ICU outcomes, the literature we identified is limited. It consists primarily of cohort studies that pose problems with interpreting the results because there were normally a number of differences between patients who were and who were not given the patches. Different studies also concerned different populations and different outcomes.

- **ES 1.2.1** There is mixed evidence regarding the safety of NRT use in critically ill patients. Two studies found an increased risk of mortality associated with NRT use in ICU and bypass surgery patients (Lee et al 2007, retrospective cohort, [+]; Paciullo et al 2009, retrospective cohort, [+]). Three studies found no increased risk of unfavourable outcomes (Panos et al 2010, retrospective cohort, [+]; Carandang et al 2011, retrospective cohort, [+]; Cartin-Ceba et al 2011, prospective cohort [+]). One study found an increased risk of pulmonary complications and seizures but lower risk of mortality in NRT users (Seder et al 2011, retrospective cohort [+]).
- **ES 1.2.2** There is moderate evidence that the adverse effects on bone healing and post-surgical complications are not due to nicotine (W-Dahl and Toksvig-Larsen 2007, prospective cohort study [+])
- **ES 1.2.3** There is weak evidence to suggest that nicotine patches should be removed prior to micro vascular reconstructive surgery to limit any possible vasoconstrictive effects of nicotine and surgery using vasopressin injections (Jagadeesan et al. 2007, case study, [-]; Groundine & Morley (1996, case study, [-])
- **ES 1.2.4** There is strong evidence that smokers who abstain from smoking 10 hours prior to surgery need smaller doses of atracurium for maintenance of anaesthesia than those who smoke up to a few hours before surgery or wear nicotine patches (Puura et al. 1998, RCT [++])
- **ES 1.2.5** There is strong evidence that chewing nicotine gum prior to surgery is not associated with an increased gastric fluid volume (Soreide et al. 1995, RCT, [++])

Section 2: Effects of smoking, tobacco withdrawal, and NRT on the risk of delirium

A number of hospitals give NRT patches automatically to smokers undergoing surgery and to those admitted to ICUs. Such smokers normally do not ask for NRT and are not bothered by

the need to smoke. They are usually not consulted about receiving the patches. The practice is in place due to a perception that smokers are more likely to suffer from delirium and that NRT may reduce the risk.

The available literature suggests that the practice has no sound evidence base. It should be suspended until randomised trials of effects of NRT on surgery and ICU outcomes provide evidence that this is beneficial rather than irrelevant or harmful.

ES 1.2.6 There is moderate evidence that abstinence from smoking does not increase the risk of delirium. (Four studies found no link: Dubois et al 2001, prospective cohort, [+]; Nicholson et al. 2006, retrospective cohort, [-]; Ouimet et al. 2007, prospective cohort, [+]; Van Rompaey 2009, prospective cohort, [-], while two studies reported a link but did not control for possible confounders: Miyazaki et al. 2011, retrospective cohort, [+]; Lucidarme et al. 2010, prospective cohort, [-])

ES 1.2.7 There is weak evidence that application of NRT is associated with an increased risk of delirium (Cartin-Ceba et al 2011, prospective cohort [-]; Seder et al 2011, retrospective cohort [+]).

Section 3: Stopping smoking and perception of pain

There is some evidence that nicotine may act as an analgesic. This raises a concern that in the context of acute care, stopping smoking may have a negative effect on pain perception and patient comfort. The available evidence suggests that NRT may reduce post-operative pain in non-smokers but definitive trials are needed. Stopping smoking have no long-term effect on pain ratings but the acute effects are not known.

- **ES 1.2.8** There is good evidence that NRT alleviates post-operative pain in **non-smokers** (Flood and Daniel 2004, RCT, [+]; Habib et al. 2008, RCT, [+]; Hong et al. 2008, RCT, [+]; Yagoubian et al. 2011, RCT, [+])
- **ES 1.2.9** There is moderate evidence that NRT does not alleviate post-operative pain in smokers (Olson et al. 2009, RCT, [-]; Turan et al. 2008, RCT, [+])
- **ES 1.2.10** There is moderate evidence that in the long-term, smoking cessation has no effect on perception of pain in general population (Shi et al. 2011, retrospective cohort, [+])

PART 3: EFFECTS OF NICOTINE AND EFFECTS OF STOPPING SMOKING IN NON-CARDIAC AND NON-SURGICAL HOSPITAL PATIENTS

This part covers a mixture of studies concerning several topics. It is divided into 3 sections. Section 1 covers studies addressing safety of NRT in non-cardiac patients and effects of smoking ban; Section 2 concerns effects of nicotine and smoking on some medications; and Section 3 concerns the special case of ulcerative colitis.

Section 1a: Safety of NRT in hospital patients

This diverse group of studies did not identify any further risks of NRT use.

- **ES 1.3.1** There is strong evidence that the use of NRT in medically stable patients is not associated with an increased risk of adverse events (Lewis et al 1998, RCT, [+]; Molyneux et al 2003, RCT, [+]; Murray et al 1996, RCT, [++]; Murray et al 2009, prospective cohort, [+], Wagena et al. 2003, general review, [+])
- **ES 1.3.2** There is moderate evidence that renal disease can impair nicotine clearance (Molander et al 2000, prospective cohort, [+]; Whiss et al. 2000, prospective cohort, [+])
- **ES 1.3.3** There is moderate evidence that nicotine use in patients with renal disease does not adversely affect platelet function (Whiss et al. 2000, prospective cohort, [+])
- **ES 1.3.4** There is moderate evidence that nicotine has little effect on insulin secretion (Epifano et al. 1992, randomized cross-over study, [+]; Axelsson et al. 2001, randomized cross-over study, [+])
- **ES 1.3.5** There is moderate evidence that medicinal nicotine is associated with insulin resistance, although significantly less so than smoking (Epifano et al. 1992, randomized cross-over study, [+]; Axelsson et al. 2001, randomized cross-over study, [+])

Section 1b: Effects of smoking ban on hospital patients

Most smokers hospitalised in smoke-free hospitals experience some degree of tobacco withdrawal symptoms, but this is mostly mild and only a minority find abstinence in this setting difficult.

ES 1.3.6 There is moderate evidence that smokers who cannot smoke in hospital can experience some tobacco withdrawal symptoms (Rigotti et al 2000, prospective cohort, [+]; Zabaneh 1994, case study [-]; Carmel 2007, case study, [-]; Gallagher 1998, case study, [-]; Rosin et al 2001, case study, [-])

Section 2: Effects of tobacco withdrawal on theophylline, aminophylline, and insulin

Smoking and stopping smoking have an effect on the metabolism of a number of medicines. Theophylline levels are sensitive to smoking and abstinence and aminophylline levels are influenced even by passive smoking. In patients who change their smoking status, doses of these drugs need to be monitored and adjusted. There are inconsistent data regarding the effect of smoking on the absorption of subcutaneous insulin.

- **ES 1.3.7** There is moderate evidence that theophylline levels are sensitive to smoking and abstinence (Lee et al 1987, quasi-experimental, [+]; Rao 1996, case study, [-]) and aminophylline levels are influenced even by second hand smoke (Mayo et al. 2001, case control study, [+]). One study, Eldon et al. 1987 (cross-over trial, [+]), showed no effect of a 36-hour period of abstinence on serum theophylline levels.
- **ES 1.3.8** There is moderate evidence that nicotine does not influence theophylline levels (Lee et al 1987, quasi-experimental, [+])
- **ES 1.3.9** There are inconsistent data regarding the interaction between subcutaneous insulin and smoking (Klemp et al. 1982, quasi-experimental, [+]; Muhlhauser et al. 1984, quasi-experimental, [+])

Section 3: effects of smoking and smoking cessation on ulcerative colitis

Ulcerative colitis (UC) is an inflammatory disease of the colon, which is seen primarily in non-smokers and ex-smokers. Nicotine seems to be beneficial for UC, and stopping nicotine intake may lead to worsening of the disease.

ES 1.3.10 There is strong evidence that NRT can have positive effects on ulcerative colitis (Guslandi et al 1998, RCT, [+]; Guslandi et al 2002, RCT, [+]; Ingram 2005, RCT, [+]; Pullan et al 1994, RCT, [+]; Sandborn 1997, RCT, [+]; Thomas et al 1996, RCT, [+]; McGarth et al. 2009, systematic review [++]; Nikfar et al. 2010, systematic review [+])

ES 1.3.11 There is moderate evidence that smokers with ulcerative colitis experience worsening of their symptoms when they stop smoking (Bastida et al, review (+), Beaugerie et al 2001, retrospective cohort, [-]; Green et al 1998, retrospective cohort, [-]; Wahed et al. 2011, retrospective cohort, [-])

CHAPTER 2: EFFECTS OF NICOTINE USE AND EFFECTS OF TOBACCO WITHDRAWAL IN PATIENTS WITH MENTAL ILLNESS

The main hypothesis for why smoking rates are exceptionally high in people with mental health illness is that they smoke to alleviate some of the symptoms associated with their illness. The concern is therefore that when such patients stop smoking, either of their own accord or because they are forced to abstain, their functioning may deteriorate. There is also a specific concern that concurrent stopping smoking may undermine the efficacy of treatments for patients with alcohol and drug addictions. Finally, smoking affects the speed with which a number of psychiatric drugs are metabolised and stopping smoking may lead to an increase in drug side effects.

In this chapter we review literature concerning the effects of abstinence and of stopsmoking treatments on psychiatric symptoms and psychiatric medications, and also the literature on the effects of smoking cessation on treatment outcome of other drug dependencies.

We identified 92 relevant papers. The material is organised into the following Parts:

- 1. Effects of tobacco abstinence and effects of stop-smoking medications on mental health
- 2. Effects of tobacco abstinence on psychiatric medications
- 3. Effects of smoking cessation on the outcome of other substance abuse treatment;
- 4. Effects of smoke free policy on behaviour and psychiatric symptoms of psychiatric in-patients.

PART 1: EFFECTS OF SMOKING CESSATION AND EFFECTS OF NRT ON MENTAL HEALTH OF PSYCHIATRIC PATIENTS

Enforced abstinence from smoking can induce acute discomfort, but in the small self-selected group of patients who manage to achieve longer-term abstinence, no deterioration

of mental health was observed. Bupropion promotes smoking cessation and may have positive effects on mood.

- **ES 2.1** There is strong evidence that PTSD patients who manage to stop smoking do not experience any worsening of their condition (McFall et al 2005, RCT [+]; McFall et al 2010, RCT [++])
- **ES 2.2** There is good evidence that in patients with schizophrenia, overnight abstinence from smoking can increase negative symptoms (Smith et al 2002, cross over trial, [++])
- **ES 2.3** There is moderate evidence that short (7 days) smoking abstinence does not lead to cognitive deterioration but may slow down psychomotor speed (Evins et al 2005a and 2005b, RCT [+])
- **ES 2.4** There is weak to moderate evidence that patches may decrease agitation in smokers with schizophrenia with acute symptoms admitted to non-smoking wards but increase involuntary movements (Allen et al 2011, RCT [+], Dalack et al 1999, RCT [+])
- **ES 2.5** There is strong evidence that treatment with bupropion for smoking cessation does not lead to any deterioration in mental health (Tsoi et al 2010a, systematic review [+]; Tsoi et al 2010b, systematic review [+]; Banham & Gilbody 2010, systematic review [+]; Evins et al 2001, RCT [+]; Evins et al 2005a and 2005b, RCT [+]; Evins et al 2007, RCT [+]; Fatima et al 2005, cross over trial, [+]; George et al 2002, RCT [+]; George et al 2008, RCT [+]).
- **ES 2.6** There is moderate evidence that treatment with bupropion may lead to improved mood and reduction in akathisia (Evins et al 2001, Evins et al 2007, RCT [+]; RCT [+]; George et al 2002, RCT [+])
- **ES 2.7** There is strong evidence that receiving smoking cessation interventions (which is not the same as stopping smoking, which very few of the recipients of such interventions achieve) does not adversely affect mental health (Allen et al 2011, RCT [+]; Baker et al 2006, RCT [+]; Evins et al 2001, RCT [+]; Evins et al 2005a and 2005b, RCT [+]; Evins et al 2007, RCT [+]; Fatima et al 2005, cross over trial, [+]; Gallagher et al 2007, RCT [+]; George et al 2000, RCT [+]; George et al 2002, RCT [+]; George et al 2010, RCT [+]).
- **ES 2.8** There is good evidence that among patients with schizophrenia or schizoaffective disorder, those who manage to stop smoking do not experience any worsening in their condition (Evins et al 2007, RCT [+]; Gallagher et al 2007, RCT [+]; Williams et al 2010, RCT [+])
- **ES 2.9** There is moderate evidence that mood improves in depressed smokers who manage to stop smoking compared to those who fail in their quit attempt (Blalock et al 2008, prospective cohort [+]; Thorsteinsson et al 2001, RCT [+])

PART 2: EFFECTS OF STOPPING SMOKING ON PSYCHIATRIC MEDICATION

Several common psychiatric medications are metabolised faster by smokers than by non-smokers. The corollary of this finding is that in stable patients on well-tolerated medication doses, stopping smoking is likely to increase systemic levels of these drugs and needs to be accompanied by dose adjustments. We found no data on whether NRT mitigates the effects of stopping smoking on increasing systemic levels of these medications, but it is unlikely to do so.

- **ES 2.10** There is strong evidence that clozapine and olanzapine are metabolised much faster by smokers, and stopping smoking can increase their systemic levels (Derenne & Baldessarini 2005, case study, [-]; Dettling et al. 2000, prospective cohort [+]; Diaz et al 2005, randomised non-controlled trial, [+]; Haring et al. 1989 retrospective cohort [+]; Haslemo et al 2006, prospective cohort [+]; Meyer 2001, case control study [+]; Ozdemir et al 2001, prospective cohort [+]; Pettitt et al. 2009, case study, [-]; Rostami-Hodjegan et al. 2004, retrospective cohort [+]; Sandson et al. 2007, case study, [-]; Seppala et al. 1999, prospective cohort [+]; van der Weide et al. 2003, retrospective cohort, [+]; Wenzel-Seifert et al 2011, retrospective cohort [+]; Wetzel et al. 1998, prospective cohort [+]; Callaghan et al. 1999, prospective cohort [+]; Carrillo et al. 2003, prospective cohort [+]; Gex-Fabry et al 2003, retrospective cohort [+]; Skogh 2002, retrospective cohort [+]; Wu et al. 2008, prospective cohort [+]). Although two studies found no significant effects of smoking on serum clozapine levels (Hasegawa et al. 1993, prospective cohort [+]; Palego et al. 2002, prospective cohort [+]).
- **ES 2.11** There is moderate evidence that haloperidol is metabolised faster by smokers than by non-smokers (Jann et al. 1986, prospective cohort [+]; Miller et al. 1990, prospective cohort [+]; Perry et al. 1993, retrospective cohort [+] found a difference, Fukunda 2000, retrospective cohort [+]) found no difference)
- **ES 2.12** There is moderate evidence that chlorpromazine is metabolised faster by smokers than by non-smokers (Chetty et al. 1994, retrospective cohort [+]; Pantuck et al 1982, prospective cohort, [+]; Stimmel and Falloon (1983, case study [-])
- **ES 2.13** There is moderate evidence that fluphenazine, perphenazine and thioridazine are metabolised faster by smokers than by non-smokers (Ereshefsky et al 1985, retrospective cohort [+]; Jin et al 2010, prospective cohort [+]; Berecz et al 2003, prospective cohort [+])
- **ES 2.14** There is weak evidence that methadone levels increase following a reduction in smoking (Wahawisan et al 2011, case study, [-]).
- **ES 2.15** There is moderate evidence that smoking does not affect the metabolism of triazolam, diazepam or midazolam (Ochs et al. 1987, prospective cohort [+]; Otani et al. 1997, prospective cohort [+]; Ochs et al. 1985, prospective cohort [+]).
- **ES 2.16** There is inconsistent evidence regarding the effect of smoking on alprazolam. One study showed that smoking was associated with increased clearance (Hossain et al. 1997, prospective cohort [+]). Another found that smoking had no effect on any pharmacokinetic parameters (Otani et al. 1997, prospective cohort [+]).
- **ES 2.17** There is weak evidence that smoking increases the metabolism of desmethyldiazepam when given orally (Norman et al. 1981, prospective cohort [+]), but not intravenously (Ochs et al. 1986, prospective cohort [+]).
- **ES 2.18** There is weak evidence that smoking has no effect on the clearance of carbamazepine (Martin et al. 1991, retrospective cohort, [+])
- **ES 2.19** There is moderate evidence that the metabolism of quetiapine (an atypical antipsychotic) is unaffected by tobacco smoke (DeVane & Nemeroff 2001, review [+]).
- **ES 2.20** There is weak evidence that smoking increases metabolism of two selective serotonin reuptake inhibitors duloxetine (Fric et al. 2008, retrospective cohort [+]) and fluvoxamine (Spigset et al. 1995, prospective cohort [+]).

- **ES 2.21** There is weak evidence that smoking has no effect on the metabolism of thiothixene (Ereshesfsky et al. 1991, retrospective cohort, [+]).
- **ES 2.22** There is weak evidence that smoking is associated with lower plasma levels of clomipramine (John et al. 1980, prospective cohort, [+]) and imipramine (Perel et al. 1976, retrospective cohort, [+]).
- **ES 2.23** There is inconsistent evidence regarding the effect of smoking on amitriptyline and nortriptyline. Two studies showed smoking was associated with lower plasma levels of these drugs (Linnoila et al. (1981, prospective cohort, [+]; Perry et al. 1986, prospective cohort, [+]) and three studies found no effect of smoking on pharmacokinetic parameters (Norman et al. 1977, prospective cohort, [+]; Rickels et al. 1983, prospective cohort, [+]; Ziegler & Biggs 1977, prospective cohort, [+]).
- **ES 2.24** There is weak evidence that smoking has no effect on the metabolism of zotepine (Kondo et al. 1996, prospective cohort [+]).
- **ES 2.25** There is moderate evidence that the metabolism of zuclopenthixol (an antipsychotic drug) is unaffected by tobacco smoke (Jaanson et al. 2002, prospective cohort [+]; Jorgensen et al. 1985, prospective cohort [+]).

PART 3: EFFECTS OF SMOKING CESSATION INTERVENTIONS ON THE USE OF OTHER SUBSTANCES

The question of whether people undergoing drug and alcohol treatments should be encouraged to stop smoking at the same time has no generally accepted answer at the moment. There are concerns that removing one source of gratification may make the others more precious, or that self-control is a limited resource and that refraining from one desired activity may undermine self-control in other areas. On the other hand, some drug and alcohol advisors emphasise the importance of a fresh start free of all addictive substances and many tobacco control specialists promote smoking cessation as a priority in any setting.

A number of studies show that the provision of stop-smoking treatments does not undermine concurrent treatments for alcohol and drug dependence. However, the majority of these studies analysed only the effects of treatment allocation, and the large majority of smokers did not manage to stop smoking. The questions of whether actual stopping smoking helps with or undermines drug and alcohol sobriety, and whether concurrent or sequential treatments yield better results, have not been fully answered so far and await future trials. (This does not concern methadone maintenance treatment, where in stable patients stopping smoking has no negative effects).

- **ES 2.25** There is strong evidence that receiving smoking cessation treatment (as opposed to actually stopping smoking) does not undermine concurrent treatments for other drug addictions (Brown et al 2001, RCT [+]; Burling et al 2001, RCT [+]; Campbell et al 1995, prospective cohort, [+]; Cooney et al 2007, RCT [+]; Cooney et al 2009, RCT [+]; Dunn et al 2009, prospective cohort [+]; Grant et al 2007, RCT [+]; Haug et al 2004, RCT, [+]; Kalman et al 2001, RCT [+]; Okoli et al 2010, general review [+]; Prochaska et al 2004, systematic review, [+]; Reid et al. 2008, RCT [+]; Richter et al 2005, prospective cohort, [-]; Shoptaw et al 2002, RCT [+])
- **ES 2.26** There is good evidence that in alcoholics, smoking deprivation does not increase cue-induced urge to drink (Cooney et al 2003, randomised cross over trial [++])

- **ES 2.27** There is good evidence that abstinence from smoking does not undermine opioid maintenance treatment in successfully maintained patients (Campbell et al 1995, prospective cohort, [-]; Dunn et al 2009, prospective cohort [+]; Haug et al 2004, RCT, [+]; Okoli et al 2010, general review [+]; Richter et al 2005, prospective cohort, [-]; Shoptaw et al 2002, RCT [+])
- **ES 2.28** There is moderate evidence that being unable to smoke during treatment reduces the efficacy of inpatient treatment for cocaine dependence (Joseph et al 1993b, retrospective cohort [+])
- **ES 2.29** There is good evidence that being unable to smoke during treatment encourages successful smoking cessation later (Joseph et al 1990, prospective cohort [+]; Joseph 1993a, prospective cohort [+]; Joseph et al 2004, RCT [+])
- **ES 2.30** There is weak evidence that smoking cessation treatment may assist with abstinence from opiates (Shoptaw et al 2002, RCT [+]), although a small prospective cohort study showed no beneficial effect (Shoptaw et al 1996, prospective cohort, [-]).
- **ES 2.31** There is weak evidence that smoking cessation is associated with abstinence from alcohol at long-term follow-up (Grant et al 2007, RCT [+]).

PART 4: EFFECTS OF SMOKE-FREE POLICY ON BEHAVIOUR AND SYMPTOMS IN PSYCHIATRIC IN-PATIENTS

Smoking bans generate a significant increase in patients' weight and in systemic levels of clozapine and probably other drugs. Otherwise the reviewed papers provide mixed information, with some studies reporting some negative impact on symptoms and behaviour (mostly only during the initial implementation), some finding no adverse effects, and some reporting positive effects.

- **ES 2.31** There is mixed evidence regarding the effect of smokefree policy on behaviour and symptoms in inpatients with mental illness. Five studies found some signs of worsening functioning within a few weeks of the ban (Cole et al 2010, retrospective cohort [+]; Cormac et al 2010, prospective cohort [+]; Harris et al 2007, retrospective cohort [+]; Ryabik et al 1994, prospective cohort [+]; Velasco et al 1996, retrospective cohort [+]). Three studies found no change after smoking ban (Resnick & Bosworth 1989, retrospective cohort [+]; Shetty et al 2010, retrospective cohort [+]; Voci et al 2010, retrospective cohort [+]) and four studies found improvements in disruptive behaviours (Hempel et al 2002, retrospective cohort [+]; Hollen et al 2010, retrospective cohort [+]; Smith et al 1999, prospective cohort [+]; Quin et al 2000, prospective cohort [+])
- **ES 2.32** There is moderate evidence that total smoking bans generated a significant weight gain (Harris et al 2007, retrospective cohort [+]; Hempel et al 2002, retrospective cohort [+])
- **ES 2.33** There is good evidence showing that total smoking bans lead to increased systemic levels of clozapine and a need to lower its dosing (Meyer 2001, case control study [+]; Cormac et al 2010, prospective cohort [+]; Shetty et al 2010, retrospective cohort [+])

CHAPTER 3: SAFETY OF NICOTINE REPLACEMENT IN PREGNANCY

The available evidence suggests that NRT is safer than smoking, although probably not entirely safe. There are currently no safety reasons to withhold NRT from pregnant women who are unable to stop smoking without it. However, given the 'probably not entirely safe' verdict and the question marks about NRT efficacy in this population, there is a strong rationale for examining safety and efficacy of varenicline in pregnant smokers.

- **ES 3.1** There is strong evidence that in some conditions nicotine patches can deliver as much nicotine as smoking, but have overall smaller effects on foetal haemodynamics (Hackman et al. 1999, prospective cohort [-]; Ogburn et al. 1999, prospective cohort [+]; Schroeder et al. 2002, prospective cohort [+]; Oncken et al. 1997, randomised cross-over trial [+]; Wright et al. 1997, prospective cohort [+])
- **ES 3.2** There is strong evidence that oral NRT products deliver less nicotine than smoking and have smaller or no effect on foetal haemodynamics (Lehtovirta et al 1983, non-randomised trial [-]; Lindbald & Marsal 1987, randomised cross-over trial [+]; Lindbald et al. 1988, randomised cross-over trial [+]; Oncken et al. 1996, RCT [+]; Oncken et al. 2009, RCT [+])
- **ES 3.3** There is strong evidence that nicotine clearance is increased during pregnancy (Dempsey et al. 2002, experimental study [++])
- **ES 3.4** There is moderate evidence that there is minimal systemic uptake of nicotine in breast milk by the breastfed infant (llett et al. 2003, prospective cohort [+])
- **ES 3.5** No trial so far has identified any adverse pregnancy outcomes linked to NRT (Coleman et al. 2012 RCT [++]; Hegaard et al. 2003, RCT [+]; Hotham et al. 2006, RCT [-]; Kapur et al 2001, RCT [-]; Oncken et al. 2008, RCT [+]; Pollack et al. 2007, RCT [+]; Wisborg et al. 2000, RCT [+]; Lassen et al 2010, retrospective cohort [+]; Strandberg-Larsen et al. 2008, retrospective cohort [+])
- **ES 3.6** There is inconsistent evidence regarding positive effects of NRT on birth weight. Two studies found this (Wisborg et al. 2000, RCT [+]; Oncken et al. 2008, RCT [+]) but four studies found no effect (Gaither et al. 2009, retrospective cohort [-]; Lassen et al 2010, retrospective cohort [+]; Pollack et al. 2007, RCT [+]; Hegaard et al. 2003, RCT [+]).
- **ES 3.7** There is weak evidence that babies born to mothers who used NRT during pregnancy have an increased risk of musculoskeletal abnormalities compared to babies born to nonsmokers (Morales-Suarez-Varela et al. 2006, retrospective cohort [+]). The prevalence of musculoskeletal malformations was higher in children of NRT users (14/250, 5.6%) compared to non-smokers (1242/55,915, 2.2%), RPR=2.6, (CI: 1.53-4.52). When only major musculoskeletal malformations were considered, there was no significant difference (2.4% vs. 1.2%, RPR=2.05 (95% CI: 0.91–4.63). The findings are difficult to interpret because no comparison was made between NRT users and smokers not using NRT and the numbers of NRT users are so small. Data from high quality study (Coleman et al. 2012 [RCT ++]) failed to show any association between NRT use and congenital abnormalities.
- **ES 3.8** There is moderate evidence that babies born to mothers who used NRT during pregnancy had an increased risk of cryptorchidism compared to babies born to non-smokers (Damgaard et al. 2008, prospective cohort [+]). Smoking was not found to be a risk factor.

However the study does not provide a comparison between smokers who did and smokers who did not use NRT, so the effects of smoking cannot be differentiated from any effects of NRT.

DISCUSSION, GAPS AND RESEARCH RECOMMENDATIONS

The review concerned two main clinically relevant issues. The first is whether there are any populations or circumstances where NRT use may be unsafe; and the second is whether there are any populations or circumstances where acute tobacco abstinence may be unsafe.

Regarding the safety of NRT, the review did not identify any safety concerns related to its use for stopping smoking in cardiac patients or in any other group of secondary care users. No concerns were raised about NRT safety in mental health service users either, although it may not be effective in this population. Regarding pregnancy, any risks associated with NRT use are much smaller than those associated with smoking, and may be clinically negligible. Nevertheless, given uncertainty about NRT efficacy in pregnant smokers and the possibility that it is not totally harmless, there is a need for research into the safety and efficacy of other treatments such as varenicline.

The review identified one area of NRT use that does raise concerns. It seems that in some hospitals it became a common practice to put NRT patches on ICU and surgery patients deemed to present a risk of delirium. There is little evidence that tobacco deprivation contributes to delirium. There is also no evidence that NRT patches help and there is some evidence that they may be harmful in several ways, although some of these the finding are likely to be due to patient selection. No controlled trial has examined this issue. This represents a gap in evidence that would be relatively easy to fill.

Regarding effects of acute tobacco abstinence, this may affect comfort of some hospitalised patients, and it increases systemic levels of a number of medications. This is of particular relevance to patients hospitalised in psychiatric hospitals. E.g. patients on olanzapine are likely to experience a significant weight gain and increased risk of diabetes due to their medications. When hospitalised and prevented from smoking, they are at risk of further weight gain due to tobacco withdrawal and some additional weight gain and other, potentially serious, adverse effects from an increase in systemic olanzapine levels. A recommendation should be considered for routine lowering of dosing in all smokers on these medications admitted to smoke-free wards.

There is one relevant area where more evidence is needed, concerning the timing of quit attempts in people undergoing treatment for drug and alcohol dependence. It is currently not known whether stopping smoking during such treatments facilitates or undermines drug and alcohol sobriety or has no effect on it.

Table of Contents

Glossary	2
List of abbreviations	4
EXECUTIVE SUMMARY	6
Introduction	6
Method	
Findings and evidence statements	7
Chapter 1: Effects of nicotine and of acute tobacco withdrawal in hospitalised patients Part 1: Effects of nicotine in patients with cardiovascular disease	s 7
Part 2: Effects of nicotine and effects of stopping smoking on patients admitted to ICU	
undergoing surgery	9
Part 3: Effects of nicotine and effects of stopping smoking in non-cardiac and non-	
surgical hospital patients	10
Chapter 2: Effects of nicotine use and effects of tobacco withdrawal in patients with	
mental illness	
Part 1: Effects of smoking cessation and effects of NRT on mental health of psychiatric patients	12
Part 2: Effects of stopping smoking on psychiatric medication	
Part 3: Effects of smoking cessation interventions on the use of other substances	15
Part 4: Effects of smoke-free policy on behaviour and symptoms in psychiatric inpatients	16
Chapter 3: Safety of nicotine replacement in pregnancy	
Discussion, gaps and research recommendations	
METHODOLOGY	
Rationale for this review	
Aim	
Research questions	
Structure of this review	
Groups that are covered in this review	
Issues not covered in this review	
Search Methodology	
Search results	
Evidence Statements	
CHAPTER ONE	.28
Effects of nicotine and of acute tobacco withdrawal in hospitalised patients	.28
Introduction	
Part 1: Effects of nicotine in patients with cardiovascular disease	
Section 1: Studies of acute effects of NRT	
Interpretation	
Section 2: Studies of effects of NRT used to stop smoking	
Experimental studies	34
Observational studies	
Case studies	35
Systematic reviews and other reviews	
Interpretation	36
Section 3: Effects of stopping smoking on patients' wellbeing and on CVD Medications	
Interpretation	41
Evidence statements 1.1: Effects of nicotine in patients with CVD	41
Studies examining acute effects of NRT on the cardiovascular system	
Studies examining the effects of NRT when used to stop smoking	42

Effects of stopping smoking on patients' wellbeing and on CVD Medications	42
Part 2: Effects of nicotine and effects of stopping smoking on patients admitted to ICU	
undergoing surgery	44
Section 1: Effects of nicotine on perioperative outcomes	44
Interpretation	47
Section 2: Effects of nicotine in Patients Requiring Intensive Care	48
Interpretation	50
Section 3: Effects of smoking, tobacco withdrawal, and NRT on the risk of delirium	50
Interpretation	
Section 4: Stopping smoking and perception of pain	
Introduction	
[A] Effects of nicotine on post-surgery pain	
Interpretation	
[B] Effects of stopping smoking on post-surgery pain	
Interpretation	
Evidence Statements 1.2	
Effects of NRT in Patients Requiring Intensive Care	
Effects of NRT in patients undergoing surgery	
Effects of tobacco withdrawal and NRT on risk of delirium	
Effects of NRT and smoking cessation on pain	58
Part 3: Effects of nicotine and effects of stopping smoking in non-cardiac and non-	
surgical hospital patients	
Section 1: Safety of nrt in hospital patients	
Section 2: effects of tobacco withdrawal on theophylline, aminophylline, and insulin.	
Theophylline and aminophylline	
Insulin	
Interpretation	
Section 3: effects of smoking and smoking cessation on ulcerative colitis	
Interpretation Evidence Statements 1.3	
Safety of NRT in medically stable patients	
Effect of smoking abstinence on hospitalised smokers	
Effects of tobacco withdrawal and nicotine on theophylline and aminophylline	
Effects of tobacco withdrawal and nicotine on sub-cutaneous insulininsulin	
Effects of tobacco withdrawal and nicotine on ulcerative colitis	
References	
CHAPTER 2	81
Effects of nicotine use and effects of tobacco withdrawal in patients with menta	al.
illness	
Introduction	
Section 1: Effects of smoking cessation and effects of NRT on psychiatric symptoms Patients with Post Traumatic Stress Disorder	
Patients with rost Traumatic stress Disorder Patients with schizophrenia or schizoaffective disorder	
Case studies	
Patients with depressive disorder	
Case studies	
Systematic reviews	
Interpretation	
Section 2: Effects of stopping smoking on psychiatric medication	
Interpretation	
Section 3: Effects of smoking cessation interventions on the use of other substances	
Interpretation	
=	

Review 1: Review of effects of nicotine in secondary care

Section 4: Effects of smoke-free policy on psychiatric symptoms	113
Interpretation	117
Evidence statements	118
Effects of smoking cessation on psychiatric symptoms	118
Effects of stopping smoking on psychiatric medication	119
Effects of stopping smoking on the use of other substances	120
Effects of smoke-free policy on psychiatric symptoms	121
References	122
CHAPTER 3	133
Safety of nicotine replacement use in pregnancy	133
Introduction	133
Experimental studies	136
Interpretation	140
Observational studies	140
Interpretation	142
Systematic reviews	142
Interpretation	142
Other reviews and guidelines	143
Conclusions	143
Evidence statements	144
References	145
Discussion, gaps and research recommendations	150
Appendices	151
Appendix 1 - Review Protocol	151
Appendix 2 – Excluded papers	

METHODOLOGY

RATIONALE FOR THIS REVIEW

Each year thousands of smokers are admitted to secondary care settings in the United Kingdom (UK) for treatment of smoking related diseases. For many of these people the admission and the illness represents a prompt for stopping smoking, and brings them into contact with health care professionals who can help. Even for smokers who are not ready to quit, assistance may be required to help them abstain whilst in a smokefree environment.

Nicotine replacement therapy (NRT) is the most commonly used smoking cessation treatment in the secondary care setting, where it is effective in alleviating the symptoms of tobacco withdrawal and increases the chances of long-term abstinence (Stead, Perera et al. 2008). Traditionally NRT has been used only for smoking cessation, but more recently its use has been extended to assist smoking reduction and temporary abstinence and this further increased its usefulness.

Although NRT has a good safety profile, there remains some concern about the safety of nicotine, especially in groups such as pregnant women and patients with cardiovascular disease. These concerns are common both among smokers and among healthcare professionals. One concern is the incorrect belief that nicotine is the main component in tobacco smoke responsible for illness. Many smokers believe that NRT products are just as likely as cigarettes to cause smoking related disease (Bansal, Cummings et al. 2004; Shiffman, Ferguson et al. 2008). There is general agreement among experts that it is not nicotine that causes the adverse health effects associated with smoking. However health risks associated with nicotine cannot be ruled out completely. There are some data that suggest that nicotine might have adverse effects in pregnancy (Bruin, Gerstein et al. 2010) and other concerns focus on the cardiovascular system.

Abstinence from smoking can result in adverse effects such as those associated with tobacco withdrawal (e.g. irritability and depression) and changes in plasma levels of some medications. Smoking tobacco causes induction of the liver enzyme cytochrome P450 (CYP1A1, CYP1A2) (Zevin and Benowitz 1999). This is mainly the effect of the polycyclic aromatic hydrocarbons present in tobacco smoke. CYP1A2 is responsible for the breakdown of several medications (e.g. clozapine) and medications metabolised by this enzyme will be metabolised faster in smokers than in non-smokers. On a person's cessation of smoking these enzymes return to a normal level of activity that can result in a change in metabolism of several medications. Subsequent dosage adjustments may be necessary to avoid overmedication.

Smokers with mental health illness are of particular interest in this context. They often use medicines that are affected by smoking and may cause dangerous side effects in users who decide to or are forced to abstain from smoking. There is also a fairly widespread belief that their mental health may also be affected by the use and withdrawal of tobacco and/or nicotine.

In summary, the issues above concern three main groups of smokers: Those hospitalised with physical illness, smokers hospitalised with mental illness, and pregnant smokers. We review the available evidence concerning these three groups in three separate chapters.

Аім

The aim of this review is to ascertain the effects of nicotine intake or changes in levels of nicotine intake including nicotine from tobacco, on the mental and physical health of people using secondary care services; and on pregnant women and the foetus. We shall cover these effects separately for smokers hospitalised with physical illness, smokers with mental illness, and pregnant smokers.

RESEARCH QUESTIONS

This review aims to answer the following three questions posed by NICE:

Question 1: What are the effects of nicotine intake, or changes in levels of nicotine intake, on the mental and physical health of people using secondary care services who are on medication?

Question 2: What are the effects of tobacco consumption, or changes in tobacco consumption, on the mental and physical health of people using secondary care services who are on medication?

Question 3: What are the effects of nicotine intake, or changes in levels of nicotine intake, on the mental and physical health of people using secondary care services?

STRUCTURE OF THIS REVIEW

We have structured this review in a pragmatic and logical way that addresses the three main populations: (1) users of general secondary care services, (2) mental health service users and (3) pregnant women. This is because each of these three groups generates clinically important questions concerning nicotine use and tobacco withdrawal, which are specific to them and not relevant to the other two groups. Each population with its set of relevant issues is covered in a separate Chapter.

The key topics covered in this review are safety of medicinal nicotine and of nicotine deprivation in hospital patients (both in those who are medically stable and acutely unwell), the effects of smoking status on medications, the effects of nicotine deprivation on psychiatric symptoms in mental health service users, and the safety of medicinal nicotine in pregnancy.

GROUPS THAT ARE COVERED IN THIS REVIEW

This review includes evidence from studies of the following people of all ages who use tobacco (smoked or smokeless):

- Patients and users of acute and maternity services, including those who are in the process of being referred to hospital or have recently been discharged;
- Patients and users of secondary care mental health services, including those who are in the process of being referred to or have recently been discharged from:

- Child, adolescent, adult and older people mental health services; and
- Inpatient, residential and long-term care for severe mental illness in hospitals, psychiatric and specialist units and secure hospitals.

ISSUES NOT COVERED IN THIS REVIEW

This review does not consider evidence relating to long-term effects of tobacco use and of stopping smoking on health. This is a very broad area outside the scope of this review that focuses on safety issues related to acute abstinence and to use of NRT.

The review also does not cover the efficacy of NRT in alleviating tobacco withdrawal and in helping smokers quit. This is covered in review 2.

SEARCH METHODOLOGY

The evidence base for this review was sourced from reviews and trials published between 1980² and December 2011 in the English language. The searchable databases included ASSIA, MEDLINE, Cochrane Central Register of Controlled Trials, CINAHL and PsychINFO (a full list of the databases searched is included in the review protocol in Appendix 1). Several websites were also searched for relevant data these included NHS Centre for Smoking Cessation and Treatment, Action on Smoking and Health (ASH), Treat tobacco.net and WHO Tobacco Free Initiative (a full list of websites searched is included in Appendix 1). A systematic search of the grey literature was not undertaken but hand searching of bibliographies of systematic reviews that met the inclusion criteria was carried out to ensure that relevant data was included in this review.

The main search strategy combined terms relevant to capture evidence on the effects of nicotine use, or withdrawal in secondary care patients.

The search strategy was developed to capture all relevant data for the review (see appendix 1 for search terms used).

The following studies were considered for the review:

- Quantitative studies (both experimental and observational studies, including case studies);
- Qualitative studies;

• Systematic reviews, reviews, reviews of reviews; and

• Information that addresses the review questions.

² Some papers with a publication date prior to 1980, recommended by the NICE PDG, have been included post-database search

SEARCH RESULTS

Searches of the databases returned 21,400 records. After duplicates were removed a total of 10,466 titles and abstracts were screened. Full papers were also obtained where there was no abstract and the relevance could not be assessed by the title alone. One member of the project team screened all titles and abstracts and a second member of the team re-screened to check accuracy. Of the total number of abstracts 192 (1.8%) required review from a third member of the project team as to whether they should be included in the review. A total of 442 papers were identified for full text retrieval. A flow diagram illustrating the screening procedure is included in

Figure 1 below. Studies excluded at the full-paper screening stage are listed in the appendix 2, along with a brief reason for exclusion. Each of the included studies was rated ('++', '+' or '-' – see Table 1) to indicate its quality. Data from included studies were extracted into evidence tables. The quality of the included trials and reviews was assessed using criteria outlined in NICE guidance.

Table 1: Quality assessment ratings

- ++ All or most of the checklist criteria have been fulfilled; where they have not been fulfilled the conclusions are very unlikely to alter.
- + Some of the checklist criteria have been fulfilled, where they have not been fulfilled, or not adequately described, the conclusions are unlikely to alter.
- Few or no checklist criteria have been fulfilled and the conclusions are likely or very likely to alter.

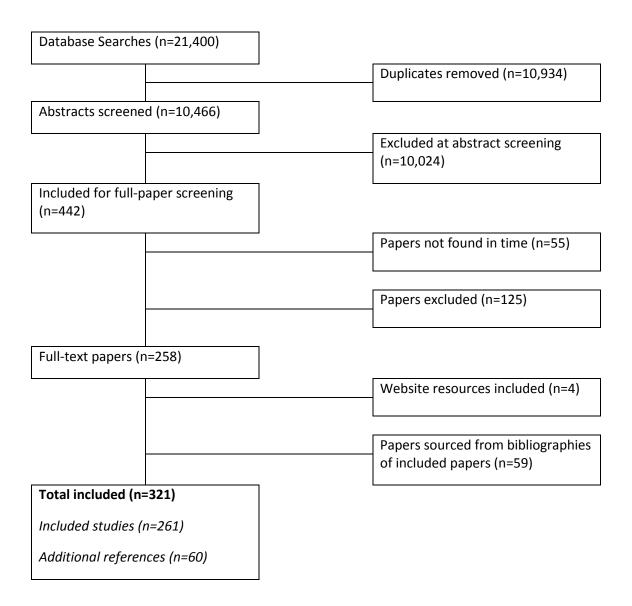
Regarding individual studies, studies with serious methodological problems and most case studies were marked as -, well conducted RCTs with representative samples were marked as ++, and the remaining studies were marked as +.

EVIDENCE STATEMENTS

Evidence statements used in this review contain a descriptor, strength, and direction of the evidence. The strength of evidence was classified as:

- No evidence
- Inconsistent evidence (studies with contradictory results)
- Weak evidence (one or more studies but none scores [+] for quality)
- Moderate evidence (one or more studies, where at least one scores [+] for quality and the results are consistent).
- Strong evidence (two or more studies, where at least two score a [+] for quality; or at least one study which scores (++) for quality, and the results are consistent)

Figure 1: Flow diagram for papers



CHAPTER ONE

Effects of nicotine and of acute tobacco withdrawal in hospitalised patients

INTRODUCTION

We identified 101 studies seeking to determine the health effects of nicotine, primarily nicotine delivered via NRT, and the effects of abstinence from tobacco on hospitalised smokers. Patients with mental health illness are covered in Chapter 2.

We organised the material addressing one or more aspects of this wide and varied field into the parts and sections structure to allow consideration of manageable volumes of evidence concerning distinct clinical issues.

- 1. Part 1 concerns cardiac patients
- 2. Part 2 concerns intensive care unit (ICU) and surgery patients
- 3. Part 3 concerns all other hospital patients

A brief interpretative summary of findings is provided at the end of each section, and evaluation and evidence statements are at the end of the Chapter.

PART 1: EFFECTS OF NICOTINE IN PATIENTS WITH CARDIOVASCULAR DISEASE

Next to pregnant women, patients with cardiovascular disease (CVD) are considered the group of health service users most sensitive of any potential harm from NRT. There are also concerns about the effect of stopping smoking on metabolism of some CVD drugs.

This part includes 3 sections. Section 1 covers acute effects of nicotine on the cardiovascular system; Section 2 is covering effects of NRT used over extended period of time for smoking cessation; and Section 3 covers the effects of smoking and of tobacco abstinence on CVD medications.

Section 1: Studies of acute effects of NRT

We found eight experimental studies examining acute effects of NRT on the cardiovascular system.

Table 2 summarises the studies included in this section.

Table 2: Summary of studies included in part 1 section 1

Paper	Study Details	Population & Setting	Outcomes	Results	Quality & Notes
Benowitz et al (1993)	Randomised placebo controlled cross-over trial	USA 12 male smokers allocated to three 5-day treatment blocks (smoking 22 cpd, 21mg patch, and placebo patch).	Urine concentration of thromboxane B2 (TXB2), blood samples and platelet aggregation.	Smoking was associated with significantly greater excretion of TXB2, higher levels of plasma fibrinogen.	Quality +
Gembala et al (2006)	Non- randomised controlled trial	USA 27 healthy subjects allocated to smoking a single cigarette or to chew a piece of 4mg gum after overnight abstinence.	Left ventricular diastolic function assessed on an echocardiogram.	Only cigarette smoking was associated with acute, but non-significant, changes in LV diastolic function.	Quality +
Goldsmith et al (1989)	Prospective cohort study	USA 11 patients (2 smokers) with congestive heart failure and 8 healthy subjects (1 smoker) chewed a piece of 2mg gum over an hour.	Heart rate (HR), mean arterial pressure (MAP), plasma noradrenaline (NA) and nicotine.	Healthy subjects showed a significant increase in HR and plasma NA after 45 minutes. Heart failure patients showed no significant change in plasma NA.	Quality -
Kelley et al (1996)	Randomised placebo controlled trial	USA 19 smoking patients referred for evaluation of chest pain used nicotine nasal spray (n=14) or placebo spray (n=5) after smoking a single cigarette.	Coronary cineangiography and plasma nicotine levels.	Only smoking the first cigarette was associated with increased heart rate and a change in coronary artery diameter.	Quality +
Leja et al (2007)	Randomised placebo controlled trial	USA 55 smokers with coronary artery disease (CAD) received 21mg patch or placebo whilst smoking for a week, and then trying to abstain for 3 weeks.	Myocardial perfusion defect measured after an exercise test, blood nicotine levels and CO in expired breath.	No significant differences were seen in total perfusion defect between patch and placebo.	Quality +
Mahmarian et al (1997)	Prospective cohort	USA 40 patients with CAD were given 14mg patches for 3 days and then 21mg patches for 3 days, and asked to stop smoking.	Changes in perfusion defect and time to ST segment depression on ECG. CO in expired breath and serum nicotine and cotinine levels.	In patients using patches showed the total perfusion defect size decreased (improved) from baseline and time to ST depression significantly increased (improved) from baseline.	Quality +
Nitenberg et al (1999)	Controlled trial	France 17 ex-smokers undergoing diagnostic coronary angioplasty. A cold-pressor test given without and with chewing 4mg nicotine gum for 30 minutes.	Diastolic and systolic aortic blood pressures and cross sectional area of normal and stenosed coronary arteries.	Cold pressor test increased blood pressures and decreased cross-sectional area of both normal and diseased arteries; the gum had no additional effect.	Quality +
Tanus- Santos et al (2001)	Single blind, placebo controlled	Brazil 9 healthy non-smoking controls, 10 normotensive	MAP, heart rate, plasma TXB2 levels were measured.	The patch caused a significant increase in MAP in normotensive smokers	Quality +

Review 1: Review of effects of nicotine in secondary care

cross over	smokers, and 10	and controls. No significant	
trial	hypertensive smokers.	changes seen in the	
	Admitted to a research	hypertensive smokers.	
	unit on 2 different days		
	and randomised to 21mg		
	patch or placebo.		

Benowitz et al. (1993, RCT, [+]) studied 12 healthy male smokers admitted to a research ward for a total of 16 days and allocated to three 5-day treatment blocks. The treatment blocks were to smoke 22 cigarettes per day, to wear a 21mg patch or to wear a placebo patch. At 24-hours, AUC values for nicotine concentrations were 451+/- 62 ng/ml in the smoking condition and 357+/- 30 ng/ml on the patch (NS). Smoking was associated with significantly greater excretion of TXB2 and higher levels of plasma fibrinogen than both nicotine and placebo patch, and the patches did not differ. Nicotine does not appear to cause an increase in platelet activation and fibrinogen. Although this study did not examine the effects of patches in people with CVD, the results suggest that any risk associated with patch use is outweighed by the risks of continued smoking.

Gembala (2006, non-randomised CT, [+]) studied 27 healthy subjects (most were exsmokers) self-assigned to smoking a single cigarette or to chewing a piece of 4mg nicotine chewing gum after overnight abstinence from smoking. Prior to smoking or gum use participants had an echocardiogram, which was repeated immediately after smoking and 15 minutes after administration of the gum. All subjects had normal LV diastolic function. Cigarette smoking was associated with acute changes in LV diastolic function that were in the direction of impaired relaxation (although this was not clinically significant). Gum use had no effect on LV diastolic function.

Goldsmith (1989, prospective cohort, [-]) recruited 8 healthy subjects (1 smoker), and 11 patients with congestive heart failure (2 smokers) to examine the effects of chewing 2mg nicotine gum for an hour. Healthy subjects showed a significant increase in HR and plasma noradrenaline at 45 minutes (p<0.01). Heart failure patients showed a non-significant change in heart rate and plasma NA. Both groups showed a small rise in mean arterial pressure, but this was only significant in the heart failure group at 45 minutes after gum use (increased from 85 +/-10 mmHg to 91+/-13 mmHg, p<0.05). The results are difficult to interpret because the majority of subjects were non-smokers.

Keeley (1996, RCT, [+]) randomised 19 smokers referred for cardiac catheterisation to receive either the nicotine nasal spray (N=14) or placebo nasal spray (N=5). After overnight abstinence participants smoked a cigarette. A 20-minute 'washout period' was allowed before the procedures were repeated with the nasal spray. Another cigarette was smoked 5 minutes after the nasal spray was used. Coronary cineangiography and plasma nicotine levels were taken at baseline and 5 minutes after each cigarette and nasal spray. Smoking the first cigarette, but not nicotine spray or second cigarette, increased heart rate. Smoking resulted in a significant increase in blood nicotine (4 +/- 2 to 18 +/- ng/ml, p<0.0001). The increase in blood nicotine after use of the nasal spray did not reach significance (9 +/- 2 to 15 +/- 2). Smoking the first cigarette was the only condition associated with a significant change (-5% +/- 2, p=0.009) in coronary artery diameter. The spray seems to have delivered little nicotine, but a 5-minute post-use interval may have been too short. With this proviso, the results can be interpreted as showing that using nicotine spray while smoking did not generate any safety concerns in CVD patients.

Leja (2007, RCT, [+]) randomised 55 smokers with coronary artery disease to either 21mg or placebo patch whilst continuing to smoke for a week. Patch use was associated with a significant increase in blood nicotine levels (p=0.01) and a decrease in CO (p=0.02) at week 1. No significant differences were seen in total perfusion defect between nicotine patch and placebo patch groups (25+/-16 to 23 +/- 15 for patch and 21 +/- 10 to 17 +/- 10 for placebo, p=0.37).

Mahmarian (1997, prospective cohort, [+]) studied 40 patients with CAD who were given 14mg patches for 3 days and then 21mg patches for a further 3 days. Whilst wearing patches patients were asked to stop smoking. Carbon monoxide levels and cigarette consumption both showed significant decrease from baseline, whilst nicotine levels increased (15.8 +/- 8.3 to 24.2 +/- 12.0 to 30.4 +/- 10.8 ng/ml), p<0.001. Time to ST depression significantly increased from baseline (352 +/- 132 s) when on the 14mg patch (436 +/- 121 s) and 21mg patch (417 +/- 133 s), p<0.01. Total perfusion defect size decreased from baseline (17.5% +/- 10.6) on 14mg (12.6 +/- 10.1) and 21 mg patches (11.8 +/- 9.9), p<0.001. These were beneficial effects, most likely due to smoking reduction.

Nitenberg (1999, controlled trial, [+]) investigated 17 ex-smokers undergoing diagnostic coronary angioplasty. A baseline coronary arteriography was undertaken followed by a cold pressor test (sympathetic stimulation). The same procedure was undertaken after the patient had chewed one piece of 4mg nicotine gum for 30 minutes. The cold pressor test increased blood pressure; however the gum had no additional effect. No significant changes were observed in heart rate (HR) in either condition. The cold pressor test resulted in a significant decrease in cross-sectional area of both normal and diseased arteries (p<0.0001). The gum had no additional effect.

Tanus-Santos (2001, controlled cross-over trial, [-]) studied 9 healthy, non-smoking controls, 10 normotensive smokers, and 10 hypertensive smokers. Participants were admitted to a research unit on 2 different days and randomised to 21mg or placebo patch. There was a significant (p<0.05) increase in mean arterial pressure (MAP) and HR and in plasma thromboxane B2 levels in the non-smokers control group, 30-60 minutes after applying the patch. There was also a significant increase in MAP in the normotensive smokers from 2-4 hours after application of the patch. There were no significant changes in the hypertensive smokers.

INTERPRETATION

In laboratory studies involving several different NRT formulations (4 studies of patches, 3 of oral NRT and 1 study of nicotine nasal spray), acute effects of NRT on cardiovascular parameters were weaker than effects of smoking. Where participants smoked and used NRT during the same time period, NRT use did not contribute any additional negative effects. No signal of risk that would require further investigation has emerged.

Section 2: Studies of effects of NRT used to stop smoking

Given the NRT is often used routinely with cardiac patients, and a number of NRT trials were conducted in this population, there is now a volume of data relevant for considering safety of such 'real life' use of NRT over an extended period of time.

We found five experimental studies, one systematic review, four observational studies, and four case studies. They are summarised in Table 3.

Table 3: Summary of studies included in part 1 section 2

Paper	Study Details	Population & Setting	Outcomes	Results	Quality & Notes
Allen et al (1994)	Randomised placebo controlled trial	USA 935 healthy smokers given patches 21mg, 14mg, 7mg, or 0mg for 6 weeks.	BP, HR, weight, and fasting total cholesterol, HDL- C, LDL-C and triglycerides.	Abstainers (n=432) in all groups had a significant decease in HR, systolic BP, and LDL-C, and increased HDL-C.	Quality ++ Healthy population
Dacosta et al (1993)	Case study	France 34-year-old male smoker (20-40 cpd for 14 years).	Developed chest pain when using a 21mg patch during a quit attempt.	Diagnosed with acute myocardial infarctions (MI).	Quality -
Greenland et al (1998)	Systematic review	Data from 35 clinical trials of 5501 subjects receiving nicotine patch and 3752 subjects receiving placebo patch	Adverse events associated with patch use	Patch use showed no statistically significant increase in risk of CV AEs compared with placebo.	Quality ++ Healthy population
Hubbard et al (2005)	Retrospective cohort study	UK 33,247 smokers that had used NRT identified from a UK general practice database.	Incidence of myocardial infarction, stroke and mortality 56 days before and after using NRT	861 patients had a MI and 506 had a stroke. No link to NRT	Quality +
Joseph et al (1996)	Randomised double blind placebo controlled trial	USA 584 outpatients with CVD given 10-week course of 21mg nicotine patch or placebo	CO validated abstinence and adverse events	Significantly more SAEs in the placebo group. Quit rates higher in the nicotine group.	Quality ++
Kimmel et al (2001)	Case control study	USA 653 current or recent (smoking within the last year) smokers admitted with first MI. Controls were smokers without MI interviewed via telephone.	Patch use within 1 week of hospital admission (cases) or telephone interview (controls)	No association between patch use and MI. Smoking concurrently with patches did not increase risk compared with smoking alone.	Quality + Few smokers reported using a patch
Marsh et al (2005)	Randomised open label trial	USA 901 patients with heart disease given 4mg lozenge or 4mg	Adverse events	SAEs were similar in the lozenge and gum groups.	Quality +

Review 1: Review of effects of nicotine in secondary care

		gum.			
Meine et al (2005)	Case control study	USA 991 hospitalised patients with unstable angina undergoing cardiac catheterisation. Nicotine patch users (n=187) were matched with non- patch users (n=187)	7-day, 30-day and 1-year mortality.	No differences between patch users and non-patch users in deaths at any time point	Quality +
Ottervanger et al (1995)	Case study	Netherlands 39-year-old man, smoking 50-100 cigarettes per day, suffered acute MI 20 days after starting a patch.		Exercise stress test and coronary angiogram several weeks after discharge was normal.	Quality -
Ropchan et al (1997)	Case study	Canada 33-year-old women. Quit smoking using nicotine patches. Developed chest pain after 3 days.	Pain resolved when patch removed and returned when reapplied	Subsequently found to have a dissected aortic aneurism.	Quality -
Tzivoni et al (1998)	Double blind randomised placebo controlled trial	Switzerland 106 patients with CAD given 2-week course of 21mg nicotine patch or placebo	ECG monitoring and exercise testing.	No difference in ischemic episodes.	Quality +
Warner and Little (1994)	Case study	USA 47-year-old male smoker, history of inferior AMI. Stopped smoking on nicotine patch.	After a week smoked one cigarette while on patch, developed chest pain	Diagnosed with n MI caused by subtotal occlusion of the proximal left anterior descending artery.	Quality -
Willmer and Bell (2003)	Retrospective audit	UK 42 patients, post acute MI, enrolling in a smoking cessation service. 76% used NRT.	Adverse events and abstinence (CO validated) at 12 month follow- up	No reported adverse events and 64% self- reported (CO validated) abstinence at 12 months.	Quality -
Working Group for Study of Transdermal Nicotine in Patients with CAD (1994)	Randomised double blind placebo controlled trial	USA 156 patients with stable CAD given nicotine patch (14mg/24hrs) or placebo.	Self reported cardiac symptoms; ECG, BP and HR. Blood samples for chemistry, haematology, nicotine and cotinine.	No differences in angina attacks, ECG or blood results.	Quality ++

EXPERIMENTAL STUDIES

The first study reported here concerned healthy subjects, but it is included because of its specific focus on cardiovascular effects of NRT.

Allen et al. (1994, RCT [++]) randomised 935 healthy smokers (without CVD) to use one of four different nicotine patch strengths (21mg, 14mg, 7mg, 0mg) for 6 weeks to investigate the effects of abstinence and nicotine use on risk factors for CVD. 432 participants achieved abstinence and 254 continued to smoke. Abstainers in all groups experienced a decrease in heart rate, systolic blood pressure, and LDL, and an increase in HDL and triglycerides. There was a greater weight gain and decrease in heart rate on placebo than on 21mg patch.

Joseph et al (1996, RCT [++]) randomised 584 outpatients with CVD (40% had a history of myocardial infarction) to a 10-week course of 21mg nicotine (N=294) or placebo patch (N=290). The following serious adverse events were reported in the nicotine and placebo group: Death 1 vs. 6; AMI 0 vs. 1; Cardiac arrest 1 vs. 1; Admission for worsening angina 7 vs. 10; Admission for arrhythmia 5 vs. 3; Admission for congestive heart failure 2 vs. 2. At the end of treatment a total of 16 in the nicotine group (5.4%) vs. 23 in the placebo group (7.9%), (p=0.23) had reported a serious adverse event (SAE). There was no significant difference in reporting of secondary endpoint SAEs: 35 (11.9%) vs. 28 (9.7%), p=0.37. If SAEs are only considered in abstainers then total SAEs in the nicotine vs. placebo group were 19 (6%) and 9 (3%), significance levels were not reported. Abstinence rates at 14 weeks were significantly higher in the nicotine group (21%) versus the placebo group (9%), p=0.001. The results indicate good safety profile of NRT in CVD patients.

Marsh et al (2005, RCT [+]) randomly allocated 901 patients with cardiovascular disease or diabetes to a 12 weeks course of 4mg lozenge (N=447) or 4mg gum (N=454). SAEs were similar in the lozenge (11/447) and gum (13/454) groups. There was no difference in the proportion of AEs by amount and duration of product use. The majority of patients (>60%) had no change in their condition over the course of the study. Less than 5% reported a worsening of their CV condition with the remainder showing an improvement. Overall gum and lozenge were well tolerated and AEs were similar in type and frequency to those seen in smokers without CV illness.

Tzivoni et al (1998, RCT [+]) randomised 106 patients with coronary artery disease to receive a 2-week course of 21mg nicotine patch (N=52) or placebo patch (N=54). No differences were seen in the number of patients with at least one ischemic episode between nicotine and placebo groups after patch was started (13 vs. 16) and at 2 weeks (16 vs. 12). Two patients in the patch group had worsening angina compared to one in the placebo group. There were also no significant changes from baseline in exercise testing between the groups.

Working Group for the Study of Transdermal Nicotine in Patients with Coronary Artery Disease (1994, RCT [++]) randomised 156 smokers with stable coronary artery disease (CAD) to nicotine patch (14mg/24hrs) (N=77), or placebo patch (N=79). Patients needing more help had the option of increasing the patch doses to 21mg. Four-week abstinence rates were higher in the nicotine patch group (36% vs. 22% p<0.05). The rates of withdrawal from the study due to adverse events did not differ between the groups (3 in the patch group and 8 in the placebo group, p=0.13). There was no significant difference in the number of patients reporting angina attacks, in ECG findings, blood chemistry or haematology.

OBSERVATIONAL STUDIES

Hubbard et al. (2005, Retrospective cohort [+]) identified 33,247 smokers prescribed NRT from a UK general practice database. 861 had an MI and 506 had a stroke. There was a progressive increase in the incidence of first MI incidence in the 56 days before the first NRT prescription (IR=5.55, CI 4.42-6.98), but no increase in the 56 days after starting NRT (IR=1.27, CI 0.82-1.97). The results were similar for second MI and for stroke. There were 960 deaths during 2.6 years after starting NRT, with no evidence of increased mortality in the 56 days after NRT prescription (IR=0.86, CI 0.60-1.23). The study shows on a very large sample that NRT does not cause AMI and stroke.

Kimmel et al (2001, Case control [+]) studied 653 current or recent smokers admitted to hospital with their first MI and a control group of 2,990 smokers without any history of AMI recruited via random dialling. Data on MI patients' patch use within 1 week of admission was collected from patient charts. Telephone interviews were used to collect data from the control group. In the MI group vs. no MI group, 3/653 and 30/2990 respectively, reported using a nicotine patch. There was no significant association between patch use and MI (OR=0.46, 95%CI:0. 09-1.47). The results remain the same when baseline characteristics were included as potential confounders. Smoking concurrently with patches did not increase the risk of an MI compared with smoking alone (OR=0.83 95%CI: 0.09-3.81, p=1.0).

Meine et al (2005, Case control [+]) followed up patients who were admitted for unstable angina and who underwent cardiac catheterisation (N=991) identified from a hospital database. Patch use (n=194) was ascertained from pharmacy records. Propensity matching was used to match individuals from the NRT group with the non-NRT participants, generating a cohort of 187 NRT users and 187 non-NRT users. There were no significant differences between NRT and non-NRT groups in the number of deaths at 7 days (1 vs. 0), 30 days (3 vs. 2) or 1 year (10 vs. 9). Additionally there were no differences in the numbers needing coronary artery bypass surgery (26 vs. 37) or coronary angioplasty (79 vs. 94).

Willmer and Bell (2003, retrospective audit, [-]) audited 42 patients with a diagnosis of myocardial infarction approached whilst enrolling in a smoking cessation service. 32 used NRT, mostly patch (n=31). 27 (64%) were CO validated as being abstinent at 12 months. There were no adverse events.

CASE STUDIES

Dacosta et al (1993, case study, [-]) reported the case of a 34 year old smoker using 21mg patch to stop smoking. Several hours after applying the patch he felt unwell with chest pain. This occurred throughout the day and then disappeared. He continued to smoke intermittently whilst on the patches. The pain returned two weeks into patch treatment and the diagnosis of a latero-apical infarction was made. He was subsequently found to have a thrombus of the left anterior descending artery.

Ropchan et al (1997, case study, [-]) reported a case of a 33-year-old female smoker who made a quit attempt using a 20mg patch and after three days developed chest pain. The patch was removed and the pain resolved. After two weeks she reapplied the patch on two mornings as part of another quit attempt and the pain returned on the second day of patch use. She was subsequently found to have a dissected aortic aneurism.

Ottervanger et al (1995, case study, [-]) reported the case of a 39-year-old man, who was smoking 50-100 cigarettes per day. The man suffered an AMI, 20 days after starting the patch treatment. A cardiac catheterisation had occurred two years earlier (attributed to a post traumatic injury) but he showed no evidence of coronary artery disease. ECG on

admission to hospital showed acute transmural inferior MI. Exercise stress test and coronary angiogram conducted several weeks after discharge all showed normal results.

Warner and Little (1994, case study, [-]) reported on a 47 year old male smoker with a history of an MI using a 21mg nicotine patch to stop smoking. After a week he smoked one cigarette while still using the patch, and developed chest pain. He was diagnosed with an MI caused by subtotal occlusion of the proximal left anterior descending artery.

SYSTEMATIC REVIEWS AND OTHER REVIEWS

Greenland et al (1998 systematic review [++]) analysed data from 35 trials of 5501 subjects receiving nicotine patches and 3752 subjects receiving placebo patches. These were not trials of hospital patients or patients with cardiac disease, but the review is relevant for our topic because it collated all adverse events associated with nicotine and placebo patch use, including cardiovascular outcomes. Patch use was associated with no increased risk of CV events compared with placebo patch use. Individual findings were as follows for patch vs. placebo: MI 3/360 vs. 3/362; stroke 1/354 vs. 2/357; tachycardia 2/239 vs. 0/238; palpitations 2/446 vs. 8/451; angina 1/239 vs. 1/238; arrhythmia 11/406 vs. 9/441; hypertension 8/354 vs. 5/357.

Ten papers provided general reviews (not summarised in the tables) of the effects of nicotine replacement therapy in patients with cardiovascular disease (Joseph 1996; Benowitz & Gourlay 1997; Pisinger et al 1999; Balfour et al 2000; McRobbie & Hajek 2001; Joseph & Fu 2003; Ford & Zlabek 2005; Ludvig et al 2005; Galen et al 2011; Pipe et al 2011). All agree that the benefits outweigh any risks

INTERPRETATION

Most studies focused on nicotine patches. Among the various NRT products, patches provide the highest nicotine levels and in the 24-hour form, they can provide nicotine overnight and occasionally in excess of smoking levels. Of the eight studies examining the acute effects if NRT, four studied the effects of patches, three studied oral and one nicotine nasal spray. The nasal spray is a product that provides the most rapid increase in blood nicotine levels and so might be assumed to result in a greater effect on cardiovascular parameters. However smoking the first cigarette, but not nicotine spray or second cigarette, increased heart rate suggesting that using nicotine spray even while smoking does not generate any safety concerns in CVD patients.

In studies following smokers with CVD using NRT (the majority were patch studies) or placebo for a protracted period of time, there were no differences in adverse events or changes in CVD between patients on NRT and patients on placebo. No randomised trial found any signal of risk. This provides the best available evidence on safety of NRT in this patient group.

Three cohort studies found no link between NRT use, MI and stroke.

Four case studies report cardiac events occurring in smokers using NRT. It is worth noting that all four concern patches rather than any of the short acting NRT products. Patches are the only NRT product that media linked to cardiac events. A very large number of cardiac incidents occur daily and they will coincide with practically any activity and medication.

Randomised trials found no difference between cardiac events on patches and on placebo, but of course a rare causal effect cannot be ruled out.

A systematic review, which included studies reporting cardiovascular events following NRT or placebo use in healthy populations, which were outside the brief of this review, showed that NRT does not cause adverse cardiovascular events in healthy users. A number of commentaries agree that benefits of NRT outweigh any risks.

Overall, there is no evidence suggesting that NRT use is unsafe for people with CVD. Of course it cannot be said that NRT is 'safe', but data evidence shows that its use is associated with less risk than the risks associated with smoking.

SECTION 3: EFFECTS OF STOPPING SMOKING ON PATIENTS' WELLBEING AND ON CVD MEDICATIONS

We found one study of the aftermath of stopping smoking in patients with MI on their stress levels and 17 studies and reviews of the interactions between smoking and warfarin, an anti-coagulant that is used to prevent thrombosis and embolism in people with atrial fibrillation and artificial heart valves. Table 4 summarises 18 papers included in Section 3.

Table 4: Summary of studies included in section 3

Paper	Study Details	Population & Setting	Outcomes	Results	Quality
Hajek et al (2010)	Prospective cohort study	UK 469 smokers hospitalised after MI or bypass surgery given stop smoking advice or usual care	Ratings of perceived stress were measured at baseline and 1-year follow-up	At 1 year stress was reduced among abstainers compared with continued smokers.	& Notes Quality +
Aquilante et al (2006)	Prospective cohort study	USA 350 patients who were stable on warfarin	Warfarin dose, smoking history.	Current smoking was associated with a higher prescribed warfarin dose	Quality +
Backman et al (1979)	Prospective cohort study	USA 9 smokers given warfarin for 2 weeks whilst smoking and 2 weeks abstaining	Steady-state plasma levels of warfarin, clearances, half- life, and prothrombin times,	13% increase in plasma warfarin concentration and 13% decrease in clearance. No effect on prothrombin time	Quality +
Evans et al (2005)	Case study	Canada 58-year-old smoker on a stable dose of warfarin admitted to hospital with bacterial meningitis.	Quit smoking on discharge, his INR was 2.0 and he continued on his usual warfarin dose.	Two months after discharge INR increased to 5.5 (outside therapeutic range). Dose was decreased and INR stabilised.	Quality -
Gage et al (2008)	Prospective cohort study	USA 1015 patients on warfarin.	Warfarin dose, smoking history.	Smoking status was an independent predictor of smoking status, with smokers requiring a 10% increase in dose compared to non-smokers	Quality +

Review 1: Review of effects of nicotine in secondary care

Holbrook et al (2005)	Systematic review	Effect of smoking and smoking cessation on warfarin		No evidence of an effect, but limited high quality data	Quality +
Kuykendall (2004)	Case study	USA 34-year-old male smokeless tobacco user with a history of MI and stroke.	Taking warfarin, but it was difficult to achieve a therapeutic INR	In an effort to achieve a therapeutic INR he was asked to stop his tobacco use and in 6 days his INR increased from 1.1 to 2.3.	Quality -
Lee et al (2005)	Prospective cohort study	Hong Kong 63 participants using warfarin (9 smokers).	Stable warfarin requirement	Smoking affected stable warfarin requirements	Quality +
Lenzini et al (2008)	Prospective cohort study	USA Studied 2 algorithms for warfarin dosing in 179 (genetic algorithm) and 233 (clinical algorithm) joint replacement patients	Therapeutic warfarin dose variation.	Current smokers required 14% and 7% increase in warfarin dose using the genetic and clinical algorithms respectively.	Quality +
McGriff-Lee et al (2005)	Retrospective cohort study	USA 350 ambulatory care patients on long-term warfarin and followed in a cardiology clinic	INR within the therapeutic range, smoking history.	Current smoking was not an independent predictor of INR.	Quality +
Millican et al (2007)	Prospective cohort study	USA 92 patients undergoing hip or knee joint surgery	Warfarin dose, smoking history.	Smokers require a 20% increase in dose compared to non-smokers.	Quality +
Mitchell et al (1972)	Retrospective cohort study	USA 230 people (86 nonsmokers, 97 light smokers and 47 heavy smokers) on stable warfarin doses.	Mean warfarin dose.	Mean warfarin dose marginally higher in smokers but the difference was not significant.	Quality +
Mungall et al (1985)	Retrospective cohort study	USA Measured warfarin levels in 613 blood samples from 32 adult hospitalized patients and 131 adult outpatients.	Plasma warfarin levels, smoking history.	Compared to non- smokers, smokers had an increased (10%) clearance of warfarin	Quality +
Nathisuwan et al (2011)	Systematic review of 13 studies	Effects of smoking and smoking cessation on warfarin	Percentage change and actual change in warfarin dose	In a meta-analysis of 3 studies, smoking was associated with 12% increase in warfarin dosage	Quality +
Pamboukain et al (2008)	Retrospective cohort study	USA 80 patients with heart failure taking warfarin	INR within the therapeutic range, smoking history.	Tobacco use was associated with a lower INR.	Quality +
The university of Illinois at Chicago (1999)	Case control study	USA 18 smokers and 35 non-smokers receiving a stable dose of warfarin for at least one month	Warfarin pharmacokinetics	There were no significant differences in warfarin pharmacokinetics	Quality +

Review 1: Review of effects of nicotine in secondary care

Weiner et al (1984)	Retrospective cohort study	USA 174 patients (117 non-smokers and 57 smokers) after valve replacement surgery.	Maintenance dose of warfarin	No difference between smokers and non-smokers in daily warfarin dose	Quality +
Whitley et al (2007)	Retrospective cohort study	USA 131 patients attending an internal medicine clinic	Warfarin dose, smoking history.	No effect of tobacco use on warfarin dose	Quality +

Stopping smoking can generate acute discomfort and many smokers also perceive smoking as a helpful strategy for coping with stress. This can create worries about the effects of smoking cessation on patient's wellbeing, especially in CVD patients trying to reduce their levels of stress.

We found one study assessing changes in stress levels in CVD patients who stopped smoking.

Hajek et al. (2010, prospective cohort, [+]) studied 469 smokers hospitalised after a Myocardial Infarction (MI) or after undergoing bypass surgery who received either a brief stop smoking intervention or usual care. Perceived stress was rated at baseline and at 1-year follow-up. At 1-year, ratings of stress were significantly lower among abstainers (N=194) whose stress levels decreased from baseline compared with those who continued to smoke (N=275) whose stress levels did not change. The effect remained significant when other variables were controlled for (p=0.003), and in a multivariate analysis including all predictors of abstinence (p<0.01).

Stopping smoking can also affect the metabolism of certain drugs. Considerable attention was given to the effects of stopping smoking on levels of warfarin; a widely used anti-coagulant that requires close monitoring to ensure the dose is safe and effective.

We found two relevant systematic reviews. Holbrook et al (2005, systematic review [+]) reviewed drug and food interactions with warfarin. Most studies were of poor quality. The authors concluded that tobacco use had only a non-clinical effect. Nathisuwan et al (2011, systematic review [+]) included data published since the Holbrook (2005) review. The authors included 13 studies in their final analyses. Six studies showed no association between smoking and warfarin levels and seven did. The 13 studies are summarised below.

Aquilante et al. (2006, prospective cohort, [+]) assessed the effects of common genetic polymorphisms in 350 patients who were on stable warfarin doses. Data were also collected on other factors. Current smoking was associated with a higher prescribed warfarin dose (p = 0.0009).

Bachmann et al (1979, prospective cohort, [+]) studied the effects of smoking and then smoking cessation on plasma warfarin in 9 smokers. A 13% increase in plasma warfarin concentration and a 13% decrease in clearance was observed during smoking cessation. There was no change in prothrombin time.

Gage et al. (2008, prospective cohort, [+]) sought to develop and validate a pharmacogenetic algorithm to aid better dosing of warfarin. Smoking status was an independent predictor of warfarin dose, with smokers receiving a higher prescribed dose (10%) than non-smokers.

Lee et al. (2005, prospective cohort, [+]) examined stable warfarin requirements in 63 Chinese patients using warfarin for at least 3 months. Nine were current smokers. Smoking affected stable warfarin requirements (p=0.001).

Lenzini et al. (2008, prospective cohort, [+]) studied cohorts of 179 and 233 patients undergoing hip or knee joint replacement surgery. 14% and 17% were smokers. The authors' genetic algorithm explained 70% of the therapeutic dose variation, compared to 48% in the clinical algorithm group. Current smokers required 13.7% and 7.4% increase in warfarin dose using the genetic and clinical algorithms respectively. Algorithms are available online at www.warfarindosing.org

McGriff-Lee (2005, retrospective cohort, [+]) looked for predictors of non-therapeutic International Normalized Ratio (INR) in 350 ambulatory care patients on long-term warfarin therapy. Tobacco use was not an independent predictor.

Millican et al. (2007, prospective cohort, [+]) used data from 92 patients undergoing hip or knee joint replacement surgery and on warfarin to develop and algorithm to guide warfarin dosing. Smokers required a 20% increase in dose.

Mitchell et al. (1972, retrospective cohort, [+]) found that smokers were maintained on a higher dose compared to non-smokers, but the difference was not significant.

Mungall et al (1985, retrospective cohort, [+]) analyzed the effects of demographic variables on warfarin plasma concentrations in 163 patients. Smoking resulted in a 10% increase in warfarin clearance.

Pamboukian et al. (2008, retrospective cohort, [+]) studied 80 patients with heart failure taking warfarin. Tobacco use was associated with a lower INR.

The University of Illinois at Chicago (1999, case control, [+]) report compared 18 smokers and 35 non-smokers, who were on a stable warfarin dose for at least a month, in warfarin pharmacokinetics (PK) There were no significant differences in any PK parameters.

Weiner et al. (1984, retrospective cohort, [+]) studied 174 patients undergoing cardiac valve replacement. There was no difference between smokers and nonsmokers in their daily warfarin maintenance dose.

Whitley et al. (2007, retrospective cohort, [+]) looked at predictors of warfarin dose in 131 patients. The results showed no significant effect of tobacco use.

Three of these studies were included in a meta-analysis looking at the percentage difference in warfarin dose between smokers and non-smokers (Millican, Lenzini et al. 2007; Gage, Eby et al. 2008; Lenzini, Grice et al. 2008). This showed a 12% increase (95%CI: 7-17%; p<0.001) in warfarin dosing to smokers. Three studies were included in a meta-analysis to assess the additional milligrams of warfarin dose needed in smokers, compared to non-smokers (Lee, You et al. 2005; Aquilante, Langaee et al. 2006; Whitley, Fermo et al. 2007). This showed a non-significant increase in warfarin dosage of 2.26mg (95% CI: -2.53-7.04) in smokers.

A sensitivity analysis of multivariate studies that included pharmacogenomics factors was also undertaken. Authors were able to convert data from 1 study that reported increased dose to % increase so that data from 4 studies could be included in the meta-analysis. The analysis showed a 13% increase in dose required in smokers (95%CI: 9-18).

We found two relevant case studies

Kuykendall (2004, case study, [-]) describes a case of a 34-year-old male with a history of four myocardial infarctions and ischaemic strokes. He was prescribed warfarin, but it was difficult to achieve a therapeutic INR level. He was a smokeless tobacco user. In an effort to achieve a therapeutic INR he was asked to stop his tobacco use and in 6 days his INR increased from 1.1 to 2.3.

Evans et al (2005, case study, [-]) report on a case of a 58-year-old man on a stable dose of warfarin, admitted to hospital with bacterial meningitis. He was a smoker but after this admission he decided to quit. His INR on discharge was 2.0, two months after discharge his INR had increased to 5.5 (outside the therapeutic range). His warfarin dose was decreased and his INR stabilised.

The British National Formulary (BNF) does not provide any advice on warfarin dosage adjustments in relation to smoking or smoking cessation. However the summary of product characteristics for warfarin (available online at http://www.medicines.org.uk/EMC/) states that smoking cessation "may exaggerate the effect of warfarin tablets, and necessitate a reduction of dosage" (Goldshield Group Limited 2010).

INTERPRETATION

Stopping smoking is likely to lead to some 12% increase in plasma levels of warfarin. This could be more in individual cases. Monitoring of warfarin levels when there is a change in smoking status is recommended.

EVIDENCE STATEMENTS 1.1: EFFECTS OF NICOTINE IN PATIENTS WITH CVD

STUDIES EXAMINING ACUTE EFFECTS OF NRT ON THE CARDIOVASCULAR SYSTEM

In laboratory studies involving several different NRT formulations, acute effects of NRT on cardiovascular parameters were weaker than effects of smoking. Where participants smoked and used NRT during the same time period, NRT use did not contribute any additional negative effects. No signal of risk that would require further investigation has emerged.

ES 1.1.1 There is strong evidence that the acute effects of NRT on cardiovascular function are significantly smaller than smoking (Benowitz et al. 1993, RCT, [+]; Gembala 2006, nonrandomised CT, [+]; Keeley 1996, RCT, [+]; Mahmarian 1997, prospective cohort, [+])

ES 1.1.2 There is moderate evidence that NRT has no acute adverse effect on cardiovascular function in patients with stable CVD (Nitenberg 1999, controlled trial, [+]; Tanus-Santos 2001, controlled cross-over trial, [+])

STUDIES EXAMINING THE EFFECTS OF NRT WHEN USED TO STOP SMOKING

No randomised trial comparing NRT and placebo, or cohort study comparing users of NRT with other groups, found any signal of risk in terms of adverse events, changes in CVD, MI or stroke. Most studies identified in this systematic review used nicotine patches. Only one experimental study looked at nicotine nasal spray and four investigated the effects of oral NRT (mostly nicotine gum), however the conclusions from these studies are not different from those examining the effects of patches. These data provide good evidence of the low risk of NRT in CVD patients.

Four case studies reported cardiac events occurring in smokers using NRT. All four concern patches, which are the only NRT product that media linked to cardiac events. A very large number of cardiac incidents occur daily and they will coincide with practically any activity and medication, but of course a rare causal effect cannot be ruled out.

A systematic reviews which included studies reporting cardiovascular events following NRT or placebo use in healthy populations concluded that NRT does not cause adverse cardiovascular events in healthy users.

A number of commentaries agree that benefits of NRT outweigh any risks.

Overall, there is no evidence suggesting that NRT use is associated with an increased risk of cardiovascular adverse events in people with CVD.

ES 1.1.3 There is strong evidence that use of NRT does not lead to adverse events when used in patients with stable CVD (Joseph et al 1996, RCT [++]; The Group for the Study of Transdermal Nicotine in Patients with Coronary Artery Disease 1994, RCT, [++]; Tzivoni et al 1998, RCT [+]; Marsh et al (2005, RCT [+]; Hubbard et al. 2005, Retrospective cohort [+]; Kimmel et al 2001, Case control [+]; Meine et al 2005, Case control [+]; Willmer and Bell 2003, retrospective audit, [-])

ES 1.1.4 There is strong evidence that use of NRT in the general population is not associated with an increased risk of cardiac events (Greenland et al 1998, systematic review, [++]; Hubbard et al. 2005, Retrospective cohort [+]; Allen et al. 1994, RCT [++]) or stroke (Greenland et al 1998, systematic review, [++]; Hubbard et al. 2005, Retrospective cohort [+]).

ES 1.1.5 There is moderate evidence that NRT does not cause any serious adverse events in patients with unstable CVD (Kimmel et al 2001, Case control [+]; Meine et al 2005, case control study [+]; Willmer and Bell 2003, retrospective audit, [-]).

EFFECTS OF STOPPING SMOKING ON PATIENTS' WELLBEING AND ON CVD MEDICATIONS

Among patients hospitalised for MI or CABG surgery, long-term stress levels decreased in those who stopped smoking, but remained unchanged in smokers.

Stopping smoking is likely to lead to some 12% increase in plasma levels of warfarin. Monitoring of warfarin levels when there is a change in smoking status is recommended.

- **ES 1.1.6** There is moderate evidence that in smokers with CVD who stop smoking successfully long-term levels of stress decrease rather than increase (Hajek et al. 2010, prospective cohort, [+])
- **ES 1.1.7** There is moderate evidence that smokers may require higher doses of warfarin to achieve an INR in therapeutic range (Aquilante et al. 2006, prospective cohort, [+]; Gage et al. 2008, prospective cohort, [+]; Lee et al. 2005, prospective cohort, [+]; Lenzini et al. 2008, prospective cohort, [+]; Millican et al. 2007, prospective cohort, [+]; Mungall et al 1985, retrospective cohort, [+]) Pamboukian et al. 2008, retrospective cohort, [+]), but four studies found no difference between requirements in smokers vs. non-smokers (Mitchell et al. 1972, retrospective cohort, [+]; The University of Illinois at Chicago 1999, case control, [+]; Weiner et al. 1984, retrospective cohort, [+]; Whitley et al. 2007, retrospective cohort, [+])
- **ES 1.1.8** There is moderate evidence that stopping smoking can lead to an increase in the systemic level of warfarin, with an associated increase in INR (Bachmann et al 1979, prospective cohort, [+]; Kuykendall 2004, case study, [-]; Evans et al (2005, case study, [-])

PART 2: EFFECTS OF NICOTINE AND EFFECTS OF STOPPING SMOKING ON PATIENTS ADMITTED TO ICU OR UNDERGOING SURGERY

Regarding the impact of acute changes in nicotine and smoke intake on surgery outcomes, there exist two contradictory concerns. One is that stopping smoking shortly before surgery may increase the risk of post-operative complications, and the other that nicotine from NRT can impair wound healing and post-operative recovery.

An influential paper by Warner (1989) initiated the first concern. There now exists a volume of empirical literature on this topic, which we recently reviewed (Myers et al. 2011). The systematic review and meta-analysis found no increase in risk associated with stopping smoking. Warner's paper was largely cited as a reason for why smoking cessation interventions should not be instigated prior to surgery (i.e. as a barrier) and so this topic will be covered in Review 3.

The second concern involves specifically nicotine and the relevant evidence is reviewed below.

The studies are presented in three sections.

- 1. Section 1 concerns perioperative outcomes
- 2. Section 2 concerns ICU outcomes
- 3. Section 3 concerns effects of tobacco withdrawal and NRT on the risk of delirium
- 4. Section 3 covers the effects of nicotine and tobacco withdrawal on the perception of pain

Section 1: Effects of Nicotine on Perioperative outcomes

We identified 8 studies with relevant information, summarised in Table 5. They concern effects of nicotine patches on perioperative outcomes, effects of nicotine versus other constituents of tobacco smoke on bone healing, and some other effects with unclear implications.

Table 5: Summary of studies included in part 2 section 1

Paper	Study Details	Population & Setting	Outcomes	Results	Quality & Notes
Czarenetzki et al (2011)	Randomised controlled trial	Switzerland Non-smokers receiving GA for surgery (N=90) given patches or placebo 1 hour before surgery.	Post-operative nausea and vomiting (PONV).	More insomnia in the first post-operative night in the nicotine group.	Quality + Patches induce nausea in non- smokers
Groundine & Morley (1996)	Case report	USA Smoker on patch having laser treatment for cervical dysplasia	Hypotension and bradycardia.	Suggests NRT in combination with vasopressin caused the symptom	Quality -
Jagadeesan et al (2007)	Case report	UK Smoker undergoing surgery for a tumour excision,	Vascular spasm.	Suggests NRT may have contributed to vascular spasms.	Quality -

Review 1: Review of effects of nicotine in secondary care

		wearing a nicotine patch.			
Paciullo et al (2009)	Retrospective cohort	USA 2057 patients with CABG surgery. 90 used nicotine patches post-operatively. 67 were randomly selected and matched to a sample of smokers not using NRT.	Hospital mortality	In the matched sample 3 NRT users died compared to none of non-users. The difference was significant when other variables entered.	Quality +
Puura et al (1998)	Randomised controlled trial	Finland 100 minor surgery patients on nicotine or placebo patch pre-surgery. Group 3 on placebo, smoked up to 1-3 hours pre- surgery	Atracurium (ATR) induced neuromuscular block	Abstinence from smoking without patch (but not with patch) increases duration of ATR neuromuscular block	Quality ++ RCT
Soreide et al (1995)	Randomised controlled trial	Norway 44 smokers having gynaecologic laparoscopy given gum or no gum before surgery.	Gastric fluid volume and acidity.	No differences between the groups. Gum associated with less dry mouth, thirst and irritability.	Quality ++
Usuki et al (1998)	Cohort study	Japan 86 volunteers (25 smokers) given 2mg nicotine gum or ordinary gum.	Skin temperature and cutaneous blood flow (CBF).	Elevation in skin temperature and CBF on NRT.	Quality - Non- randomised, methods and results unclear
W-Dahl & Toksvig- Larsen (2007)	Prospective cohort study	Sweden 175 patients having tibial osteotomy, 41 smokers, 21 oral snuff users and 113 non-smokers.	Time in external fixation and post-operative complications.	Smokers needed longer fixation and had more complications, no difference between snus users and nonsmokers.	Quality +

Two case studies suggest possible reasons for removing NRT patches prior to surgery.

Jagadeesan et al. (2007, case study, [-]) reported occasional episodes of intra-operative vascular spasm in a patient undergoing tumour excision while wearing a nicotine patch. The spasms were benign and their link with the patches speculative, but the authors recommend removing patches before surgery, particularly before microvascular reconstructive surgery.

Groundine & Morley (1996, case study, [-]) reported severe hypotension and bradycardia during gynaecological surgery in a patient who received a paracervical injection of vasopressin. The patient was wearing nicotine patch and the authors propose that the complication may have been caused by a synergism of vasoconstrictive properties of nicotine and vasopressin. They suggest nicotine patches should be removed 24h before surgery if exposure to vasopressin is anticipated.

One cohort studies examined safety of patches administered to post-coronary artery bypass surgery.

Paciullo et al (2009, retrospective cohort, [+]) studied 2057 patients (579 smokers and 1478 non-smokers) who underwent coronary artery bypass grafting. Ninety patients used nicotine patches post-operatively. 67 smokers using NRT were randomly selected from the 90 and matched for pack year history and APACHE II (Acute Physiology and Chronic Health Evaluation 2) score to a sample of smokers. Three patients using NRT died during their hospital stay, versus none in the non-NRT group (p=0.08). In the next step, all smokers using

NRT post-operatively, smokers not using NRT, and non-smokers were compared in hospital mortality. No significant difference in mortality was seen between the NRT (3%), non-NRT (1%), and non-smokers (2%) groups. However, when differences in age and baseline atrial fibrillation were controlled for, NRT users had a significantly increased risk compared to non-NRT users (OR=6.06; CI: 1.65-22.21).

One study suggests that patches during surgery reduce the need for atracurium maintenance.

Puura et al. (1998, RCT [++]) studied atracurium-induced neuromuscular block (NB) in non-smokers (N=20) and in smokers abstaining for at least 10 hours prior to surgery who were randomised to receive 21mg patches (N=30), placebo patches (N=30) or were allowed to smoke 1-3 hours before anaesthesia (N=20). The placebo group experienced a significantly longer duration of the block (p<0.05) and needed smaller maintenance dose of atracurium (p<0.001) than all the other groups. Curiously, the authors avoid discussing practical implications (which seem to be that unaided abstinence is preferable to NRT in this particular respect).

A good quality study suggests that constituents of tobacco smoke other than nicotine are responsible for slow bone healing.

W-Dahl and Toksvig-Larsen (2007, prospective cohort study [+]) compared post-surgery bone healing in 41 smokers, 21 users of oral snuff (which contains nicotine but no combustion products), and 113 non-smokers undergoing high tibial osteotomy. Smokers needed longer time in external fixation than the other two groups (p=0.03) and had a much higher risk of developing complications (RR=6.1, CI: 1.2-36.4), with no difference between snus users and non-smokers (delayed healing 0% vs. 9%, NS, and complications 5% vs. 22%, NS, for snus users and non-smokers)

We identified three other studies, which have some, albeit mainly indirect relevance to the considerations of the safety of nicotine use in surgery patients.

Soreide et al. (1995, RCT, [++]) studied the effects of chewing nicotine chewing gum compared to no chewing on the morning before gynaecologic surgery on gastric fluid volume and acidity during surgery in 44 smokers. The two groups showed no difference, but the gum was associated with a reduction in dryness of the mouth (p=0.001), thirst (p=0.03) and irritability (p=0.03).

In a curious study, **Czarnetzki et al. (2011, RCT, [+])** gave 90 non-smokers nicotine or placebo nicotine patches (24h, 17.5 mg) one hour before surgery. This was to see if nicotine alleviates post-operative nausea and vomiting (PONV). There was no effect, though it is possible that the patches alleviated PONV but induced nicotine nausea at the same time so the effects cancelled each other. Nicotine patches impaired sleep during the first post-operative night (p=0.01).

Usuki et al. (1998, cohort study, [-]) observed anecdotally that (presumably non-smoking) volunteers' hands became sweaty and warm after using nicotine gum. To verify this observation, they gave nicotine and/or ordinary chewing gum to 86 volunteers (23 were

smokers) and measured their cutaneous blood flow (CBF) and skin temperature. 64% of volunteers recorded increased CBF and 74% increased temperature after using NRT. This may mitigate concerns about vasoconstricting effects of NRT, but the study statistics and controls are unclear.

INTERPRETATION

Given the number of possible acute effects of both abstinence and nicotine intake on a number of perioperative outcomes, the literature we identified is limited.

NRT patches were associated with an increased mortality in one cohort study.

Compared to no nicotine provisions, patches and smoking increase the need for atracurium maintenance of anaesthesia.

There is evidence that the adverse effects of smoking on bone healing are not due to nicotine, which provides further reassurance regarding the use of NRT.

A single case study reports on possible vasospasm in a patient wearing a nicotine patch whilst undergoing microvascular surgery. The spasms were benign and their link with the patches speculative, but the authors recommend removing patches before surgery, particularly before microvascular reconstructive surgery. Given that there is no evidence to suggest that patch use in the perioperative period is benefit then removing patches prior to surgery is reasonable. However the need for post-operative NRT use should be considered. Any risks of using NRT are outweighed by the risks associated with smoking.

SECTION 2: EFFECTS OF NICOTINE IN PATIENTS REQUIRING INTENSIVE CARE

We identified 5 studies with relevant information concerning the effects of nicotine (all studies investigated the effect of nicotine patches) in patients requiring intensive care (see Table 6). We also include Paciullo et al (2009) again as patients undergoing CABG require intensive care post-operatively.

Table 6: Summary of studies included in part 2 section 2

Paper	Study Details	Population & Setting	Outcomes	Results	Quality & Notes
Carandang et al (2011)	Retrospective cohort study	USA 1486 patients with subarachnoid haemorrhage (SAH) admitted to neuro- ICU. Of 352 smokers 87 used NRT patch.	Clinical and angiographic vasospasm, Glasgow Coma Outcome Score (GOS) on discharge.	NRT users had less vasospasm and shorter length of hospital stay than smokers not using patch.	Quality +
Cartin- Ceba et al (2011)	Prospective cohort study	USA 2441 consecutive ICU patients. 174 of 330 smokers used NRT within 24 hours of admission	Hospital and ICU mortality, length of ICU and hospital stay	NRT use not associated with an increased risk of mortality.	Quality +
Lee et al (2007)	Retrospective cohort study	USA Of 6735 admissions to a medical ICU, 90 patients who received NRT were matched with 90 smokers not on NRT.	Hospital mortality, 28- day ICU and mechanical ventilator-free days	More deaths among smokers on NRT than among other smokers (20% vs. 7%, p<0.01)	Quality +
Paciullo et al (2009)	Retrospective cohort	USA 2057 patients with CABG surgery. 90 used nicotine patches post-operatively. 67 were randomly selected and matched to a sample of smokers not using NRT.	Hospital mortality	In the matched sample 3 NRT users died compared to none of non-users. The difference was significant when other variables entered.	Quality +
Panos et al (2010)	Retrospective cohort study	USA 340 patients admitted to a neurosurgery ICU; 114 were smokers who received 21mg nicotine patch; 113 were smokers who did not receive NRT; and 113 non- smokers.	Unfavourable hospital discharge (UHD) disposition, angiographic documented vasospasm.	No difference in UHD, or vasospasm (when controlling for the presence of SAH) between NRT users vs. non-users. NRT users had significantly longer hospital stay.	Quality +
Seder et al (2011)	Retrospective cohort study	USA 234 smokers with SAH admitted to a neuro-ICU. 128 patients received 21mg patch and 106 did not.	Diagnosis of delirium	NRT users had more pneumonia, delirium, pulmonary oedema and seizures but lower death rate at 3 months.	Quality +

Carandang et al (2011, retrospective cohort, [+]) reported on 352 smokers admitted to a neuro-intensive care unit (neuro-ICU) for treatment of subarachnoid haemorrhage (SAH), 87

of whom were treated with a nicotine patch (doses ranged between 7-21mg). A matched non-NRT control group was formed of 171 smokers. NRT users had less severe clinical disease. Mortality was not significantly different between the NRT and non-NRT groups (2% vs. 7%; p-value not reported). The NRT group had a lower proportion of clinical vasospasm (20% vs. 33%, p=0.026) and more patients with a better scores on Glasgow Coma Scale Score (82% vs. 63%, p=0.005). In multivariate analysis, adjusting for the aneurysm grade, NRT group had less clinical vasospasm (OR=0.45, CI: 0.23-0.88, p=0.019). There was no difference in angiographic vasospasm. NRT users had significantly shorter length of stay (17.4 vs. 21.5 days, p=0.0168).

Cartin-Ceba et al (2011, prospective cohort [+]) studied 330 critically ill smokers admitted to intensive care. NRT (21mg patch) was started within 24 hours of admission in 174 of these smokers; the remaining 156 did not receive NRT. There were no significant differences between the groups in hospital mortality, length of hospital stay, or 28-day mechanical ventilator free days. Adjusting for baseline differences, NRT use was not related to hospital mortality (OR=1.4 CI: 0.5-3.9, p=0.51).

Lee et al (2007, retrospective cohort, [+]) screened 6,735 admissions to a medical ICU, to find that NRT was provided to 115 smokers. After excluding patients with missing data and those who started NRT after 24hours of admission, 90 patients were included in the NRT group and matched with 90 control patients who smoked. Baseline characteristic differed only on ethnicity (p=0.03). There were more hospital deaths among NRT users (20% vs. 7%, p=0.0085). When adjusted for severity of disease NRT remained an independent risk factor for hospital mortality (Odds Ratio = 24.6 95%CI: 3.6-167.6, p=0.001).

Paciullo et al (2009, retrospective cohort, [+]) has been summarised above, but to recap the study reports on outcomes of 67 patients who underwent CABG surgery and used nicotine patches post-operatively matched with a sample of smokers. Three patients using NRT died during their hospital stay, versus none in the non-NRT group (p=0.08). The study also compared in hospital mortality between all smokers using NRT post-operatively, with smokers not using NRT, and non-smokers. No significant difference in mortality was seen between the NRT (3%), non-NRT (1%), and non-smokers (2%) groups. However, when differences in age and baseline atrial fibrillation were controlled for, NRT users had a significantly increased risk compared to non-NRT users (OR=6.06; CI: 1.65-22.21).

Panos et al (2010, retrospective cohort, [+]) studied a cohort of 340 patients admitted to a neuro-ICU. There were 114 smokers who received 21mg nicotine patch, 113 were smokers who did not receive NRT; and 113 non-smokers. Smokers who used NRT, compared to smokers who did not, were significantly more likely to have a diagnosis of SAH (49% vs. 28%, p<0.001), and smoked more packs per day (1 vs. 0.7, p=0.04). There was no difference in unfavourable discharge outcomes between smokers using NRT, compared to those who did not (42% vs. 33%, p=0.17). Smokers using NRT had significantly longer hospital stays (13 vs. 9.7 days, 0=0.014) and were more likely to have angiographic documented vasospasm (20% vs. 11%, p=0.016), although the difference in the latter lost significance when data were adjusted for presence of SAH.

Seder et al (2011, retrospective cohort [+]) report on 234 smokers with SAH admitted to a neuro-ICU; 128 received NRT (21mg patch) and 106 did not. NRT users were more likely to be heavier smokers (p<0.001) and drinkers (p=0.01), have diabetes (p=0.006), and have cerebral oedema on admission (p<0.001). A higher proportion of NRT users suffered pneumonia (29% vs. 17%, p=0.037), pulmonary oedema (24% vs. 9%, p=0.004), delirium (19% vs. 7%, p=0.006), and seizures (9% vs. 2%, p=0.024), compared to non-NRT users. However death at 3-months was lower among NRT users (7% vs. 17%, p=0.02). In

multivariate analysis NRT use remained associated with a lower risk of death (OR=0.12, CI 0.04-0.37, p < 0.001).

INTERPRETATION

Given the number of possible acute effects of both abstinence and nicotine intake on a number of ICU outcomes, the literature we identified is limited.

The reviewed studies suggest that patches are often provided to acutely ill patients admitted to ICU who are unlikely to request such help or to suffer from tobacco withdrawal. We examine the rationale and evidence for this in the next section.

NRT patches were associated with an increased mortality in one of the five cohort studies. However patch use was also associated with a longer hospital stay, less vasospasm, and no effect in other studies. The results are difficult to integrate as there were a number of differences between patients who were and who were not given the patches and different studies concerned different population and outcome measures.

SECTION 3: EFFECTS OF SMOKING, TOBACCO WITHDRAWAL, AND NRT ON THE RISK OF DELIRIUM

A number of hospitals give NRT patches automatically to smokers undergoing surgery and to those admitted to ICUs. Such smokers normally do not ask for NRT and are not bothered by the need to smoke. They are usually not consulted about receiving the patches. The practice seems to be in place due to a perception that smokers are more likely to suffer from delirium, which can lead to removal of intubation and other disruption, and that NRT alleviates the risk.

We identified 9 papers with relevant content. These are summarised in Table 7.

Table 7: Summary of studies included in part 2 section 3

Paper	Study Details	Population & Setting	Outcomes	Results	Quality & Notes
Cartin- Ceba et al (2011)	Prospective cohort study	USA 2441 consecutive patients admitted to ICU. Of current smokers (n=330) 174 used NRT within 24 hours of admission; 156 did not.	Delirium control and agitation control.	NRT users were more likely to be confused and need physical restraint than non-NRT users.	Quality - No control for baseline differences in delirium analyses
Dubois et al (2001)	Prospective cohort study	Canada 216 ICU patients admitted for at least 24 hours	Diagnosis of delirium	Smoking at least 20 cpd linked to increased risk of delirium in univariate, but not multivariate analysis	Quality +
Lucidarme et al (2010)	Prospective cohort study	France 144 ICU patients (44 smokers) requiring	Presence of agitation or delirium, number	Smokers more likely to have agitation or delirium, higher rates	Quality - No control for baseline

Review 1: Review of effects of nicotine in secondary care

Miyazaki et al (2011)	Retrospective cohort study	mechanical ventilation for > 48 hours. No patients received NRT. Japan 685 patients' (178 smoked) records reviewed after CABG surgery	of ventilator free days, total doses of sedatives and analgesics. Diagnosis of post- operative delirium	of accidental removal of tubes and catheters, more sedation and physical restraints. Smoking was a significant predictor of delirium in multivariate analysis (p=0.048)	differences in delirium analyses Quality +
Mayer et al (2001)	Case studies	5 case studies of the development of delirium in patients who smoke with brain injury admitted to ICU		Each shows an improvement when treated with a 21mg nicotine patch.	Quality -
Nicholson & Rolfson (2006)	Retrospective cohort study	Canada 163 elderly patients, orthopaedic hip replacement.	Diagnosis of post- operative delirium	Smoking status was not associated with delirium.	Quality - No control for baseline differences
Ouimet et al (2007)	Prospective cohort study	Canada 820 ICU patients admitted for at least 24 hours	Diagnosis of delirium	Smoking was a significant predictor of delirium in univariate (p=0.0123) but not multivariate analysis.	Quality +
Seder et al (2011)	Retrospective cohort study	USA 234 smokers with SAH admitted to a neuro- ICU. 128 patients received 21mg patch and 106 did not.	Diagnosis of delirium	NRT users had more pneumonia, delirium, pulmonary oedema and seizures but lower death rate at 3 months.	Quality +
Van Rompaey et al (2009)	Prospective cohort study	Belgium Consecutive patients (N=523; 131 were smokers) admitted to an ICU.	Diagnosis of delirium.	Smoking status not related to delirium.	Quality – No control for baseline differences in delirium analyses

We identified six studies assessing the link between smoking status and delirium.

Dubois et al (2001, prospective cohort, [+]) studied 216 patients admitted to an ICU for more than 24 hours. Delirium developed in the majority of patients (78%) in the first 36 hours of admission. Univariate analysis showed that smoking a minimum of 20 cigarettes a day prior to admission was associated with an increased risk of delirium (OR=2.2 95% CI: 1.07-4.51). In the multivariate analysis being a heavy smoker prior to admission was not a significant predictor of delirium (OR=2.2 95%CI 0.94-4.94). Compared to non-delirious patients, those with delirium were more likely to remove of catheters (p=0.003) and extubate (p=0.02) themselves. Delirium was not associated with an increased risk of mortality or longer hospital stay.

Lucidarme et al. (2010, prospective cohort, [-]) studied 144 patients (44 smokers) admitted to an ICU who required mechanical ventilation for > 48 hours. Smokers were more likely to develop agitation or delirium (64% vs. 32%, p=0.0005) and spend more days with agitation (1.54 vs. 0, p=0.0006). They were also significantly more likely to have higher rates of accidental removal of tubes and catheters, and required more sedation and physical restraints. After adjustment of baseline differences, smoking remained a significant

predictor of agitation (OR=3.13, CI: 1.45-6.74) but not of delirium. Matching of cases and controls was possible for 62 patients (31 in each group). The proportion of patients who had at least one event of agitation was 80% vs. 42%, p=0.004.

Miyazaki et al. (2011, retrospective cohort, [+]) reviewed the clinical records of 685 patients following coronary artery bypass surgery. Post-operative delirium was seen in 118 patients. Smoking was not a significant predictor of delirium in univariate analysis but it was a significant predictor in multivariate analysis (OR=1.65, 95%CI: 1.00-2.72, p=0.048).

Nicholson et al. (2006, retrospective cohort, [-]) studied patients over the age of 75 who were undergoing orthopaedic hip replacement surgery to see if tobacco withdrawal increased post-operative delirium. Only 7.4% of all patients included in the study were smokers. Smoking status was not associated with delirium (p=.54).

Ouimet et al. (2007, prospective cohort, [+]) assessed the risk factors for delirium in a sample 820 consecutive patients admitted to ICU for more than 24 hours. Delirium was assessed in a sample of 764 patients (56 were comatose for > 5days). 243 patients were diagnosed with delirium. Being a current smoker was a significant risk factor for delirium (p=0.0123) in univariate analysis, but it was no longer a significant predictor in the multivariate analysis.

Van Rompaey (2009, prospective cohort, [-]) studied patients admitted to ICUs at four hospitals who were then screened for delirium. 131 were daily smokers and 366 were non-smokers. Delirium was recorded in 33/131 (25%) of smokers and 120/366 (31%) of non-smokers. Daily smokers represented 22% of patients who had delirium and 27% of those who did not. Smokers who reported smoking over 10 cigarettes per day were represented more among the group who had delirium (48%) then among those who did not (31%). Smoking did not feature as a predictor of delirium in a multivariate model including a range of variables, but the results are difficult to follow.

Two studies examined the link between NRT and delirium in ICU and post-surgery patients.

Cartin-Ceba et al (2011, prospective cohort [-]) studied 330 critically ill smokers admitted to intensive care. NRT (21mg patch) was started within 24 hours of admission in 174 of these smokers; the remaining 156 did not receive NRT. There were no significant differences between the groups in hospital mortality, length of hospital stay, or 28-day mechanical ventilator free days. Adjusting for baseline differences, NRT use was not related to hospital mortality (OR=1.4 CI: 0.5-3.9, p=0.51). NRT patients, compared with those not receiving NRT, were more likely to be confused (23% vs. 13.1%, p<0.001) and needed to be physically restrained (38% vs. 19.5%, p<0.001). The authors' note that it is more likely that patients were administered NRT because of confusion and agitation, as opposed to NRT causing this.

Seder et al (2011, retrospective cohort [+]) report on 234 smokers with SAH admitted to a neuro-ICU; 128 received NRT (21mg patch) and 106 did not. NRT users were more likely to be heavier smokers (p<0.001) and drinkers (p=0.01), have diabetes (p=0.006), and have cerebral oedema on admission (p<0.001). A higher proportion of NRT users suffered pneumonia (29% vs. 17%, p=0.037), pulmonary oedema (24% vs. 9%, p=0.004), delirium (19% vs. 7%, p=0.006), and seizures (9% vs. 2%, p=0.024), compared to non-NRT users. However death at 3-months was lower among NRT users (7% vs. 17%, p=0.02). In multivariate analysis NRT use remained associated with a lower risk of death (OR=0.12, CI 0.04-0.37, p < 0.001).

We identified one relevant case study

Mayer (2001, case study [-]) presented 5 cases of delirium in smokers admitted to intensive care with brain injuries which showed an improvement when treated with a 21mg nicotine patch.

Two general reviews included some consideration of NRT use in the ICU setting to manage tobacco withdrawal.

Fronterta (2011, selective review [-]) supports such use of NRT, quoting Mayer (2001) and Lucidarme et al. (2010) as evidence of tobacco withdrawal causing disruption within the ICU setting.

Honisett (2001, review [+]) recommends further research into whether ICU patients do get tobacco withdrawal symptoms whilst sedated and whether NRT help.

INTERPRETATION

Smoking status was not consistently related to the risk of delirium in cohort studies. Four cohort studies found no link, while two studies not controlling for other variables did. Two observational studies found more rather than less delirium in ICU smokers on patches, but it is likely that high-risk patients were more likely to be given the medication. Case studies suggest that delirium may be alleviated by NRT, but it is also possible that the episodes subsided spontaneously.

No controlled trial has examined the effects of patches on delirium or any other ICU or surgery outcome.

The practice of putting patches on smokers undergoing major surgery or admitted to ICU to prevent delirium appears to have no sound evidence base. Two studies suggest that such practice may increase mortality and no study suggests that it helps.

The practice should be suspended until trials of effects of NRT on surgery and ICU outcomes provide evidence that this is beneficial rather than irrelevant or harmful.

SECTION 4: STOPPING SMOKING AND PERCEPTION OF PAIN

INTRODUCTION

Nicotine has acute analgesic properties (Jamner 1998) and there is some evidence from animal studies that nicotine withdrawal is associated with increased sensitivity to pain stimuli (Anderson et al. 2004; Biala et al. 2005). Many smokers also view smoking as a coping tool for stress in general and for pain in particular (Hajek et al. 2010, Hooten et al. 2011), and may be worried that smoking deprivation may have a negative effect on their capacity to cope with pain. There is some evidence that it is difficult for smokers with chronic pain to achieve abstinence from smoking (Fishbain et al 2008, Hooten et al 2009).

There is thus a concern that in the context of acute care, stopping smoking may have a negative effect on pain perception and patient comfort. Such concern may represent one of the barriers to stop-smoking interventions.

We identified six studies (summarised in Table 8) looking at analgesic effects of nicotine in patients undergoing surgery.

Table 8: Summary of studies included in part 2 section 4 [A]

Paper	Study Details	Population & Setting	Outcomes	Results	Quality & Notes
Flood and Daniel (2004)	Randomized controlled trial	USA 20 female non- smokers undergoing myomectomy or hysterectomy used nicotine nasal spray or placebo post- operatively	Post-operative pain scores and dose of patient controlled analgesia (PCA)	Nasal spray, compared with placebo lowered pain scores and reduced the need to PCA	Quality +
Habib et al (2008)	Randomized controlled trial	USA 90 non-smokers undergoing radical prostatectomy used 7mg nicotine patch or placebo 30-60 min before anaesthesia	Post-operative pain scores and use of morphine post- operatively	No difference in pain scores but patients using nicotine patches used less morphine.	Quality +
Hong et al (2008)	Randomized controlled trial	USA 40 non-smokers having pelvic or abdominal surgery used placebo, 5, 10, or 15 mg patches	Post-operative pain scores	Patch use resulted in lower pain scores for the first (p<0.01) and for the next 4 days at home (p<0.05).	Quality +
Olson et al (2009)	Randomized controlled trial	USA 28 smokers having abdominal or pelvic surgery used 0, 5, 10 or 15 mg patches.	Post-operative pain scores	No effect of the nicotine dose and no overall effect.	Quality – Small sample
Turan et al (2008)	Randomized controlled trial	USA 97 hysterectomy patients (60% were smokers) used 21mg	Post-operative pain scores, analgesic use, time to return to work	No effect on pain, analgesics use or time to return to work. More nicotine	Quality +

		nicotine patches or placebo to 1 hour before and for 2 days after surgery.		group ready for discharge at 48 hours (p<0.001) and 72 hours (p<0.04).	
Yagoubian et al. (2011)	Randomized controlled trial	20 non-smokers having third molar surgery given nicotine nasal spray (3mg) and placebo during 2 visits	Post-operative pain scores and analgesic use	Spray associated with less pain during 5 days after surgery. No effect on analgesia use.	Quality +

[A] EFFECTS OF NICOTINE ON POST-SURGERY PAIN

Flood and Daniel (2004, RCT, [+]) found that in 20 female non-smokers undergoing myectomy or hysterectomy, nicotine nasal spray (3mg) administered at the completion of surgery, lowered pain scores (p<0.001) and reduced the dose of patient-controlled analgesia (PCA) for 60 min after surgery (p<0.05), compared with placebo treatment. Pain scores were significantly lower for a full 24 h after nicotine dosing (p<0.01).

Habib et al. (2008, RCT, [+]) gave 7mg or placebo patches 30–60 min before surgery to 90 non-smokers undergoing prostatectomy. Patches were left in place for 24 h. There was no effect on pain score, but patients on nicotine used significantly less morphine at 24 h (p<0.01), and plasma nicotine concentrations were negatively correlated with morphine consumption (P<0.01). There was more nausea in the nicotine-treated group (p<0.05).

Hong et al. (2008, RCT, [+]) gave placebo, 5, 10, or 15 mg/16 h nicotine patches to 40 non-smokers undergoing pelvic or abdominal surgery. This resulted in lower pain scores for the first hour after surgery (p<0.01) and then for the next 4 days at home (p<0.05).

Olson et al. (2009, RCT, [-]) gave 0, 5, 10 or 15 mg 16-hour patches to smokers undergoing abdominal or pelvic surgery. There were 6-8 participants in each group. There was no effect of the dose and no overall effect, but merging the three nicotine arms produced a group with a higher pain score over the first hour after surgery compared to the placebo group (p<0.01), while the placebo group had higher diastolic blood pressure in the first hour (11 mm Hg, p<0.01). There were no other significant effects over any other time period on any variable.

Turan et al. (2008, RCT, [+]) gave 21mg nicotine patches or placebo to 97 hysterectomy patients (60% were smokers) 1 hour before and for 2 days after surgery. This had no significant effect on pain ratings or analgesics use or the time to return to work (19 days). There was no difference between the responses of smokers and non-smokes on these variables. However, more patients in the nicotine group were ready for discharge at 48 hours (p<0.001) and 72 hours (p<0.04). These outcomes are not reported separately for smokers and non-smokers.

Yagoubian et al. (2011, RCT, [+]) administered nicotine nasal spray (3mg) and placebo to 20 non-smokers undergoing third molar surgery during two visits. Nicotine treatment was associated with a decrease it post-operative pain reported during 5 days after the surgery. The effect was very strong in the first day after surgery where pain scores were almost halved. The use of pain tablets (hydrocodone/ acetaminophen) was not affected.

INTERPRETATION

Given that most studies had only small samples, the fairly consistent finding of a significant effect suggests that the nicotine-induced analgesia is a genuine phenomenon that should be evaluated in more definitive trials. The Habib et al. (2008) finding of an objectively measured dose response between blood nicotine concentrations and self-administered analgesics provides an indication of a true biological effect.

The results seem consistent in the four studies of non-smokers but not in the two studies that included smokers. This tallies with the hypothesis that the prolonged effect of a single dose of nicotine observed in some studies may be a result of a lack of desentization of nACh receptors at very low concentrations (Benowitz 2008), which is more likely to arise in non-smokers who lack tolerance to nicotine effects. Other explanations of the effect include potential synergy with an opioid, and inhibition of inflammation (Habib et al 2008, Benowitz 2008), which can again be expected to be more pronounced in people 'naïve' to nicotine than in regular users.

The evidence above may have some tentative bearing on the hypothesis that in smokers, nicotine deprivation may heighten post-surgery pain (i.e. if nicotine reduces post-surgery pain, it is possible that its removal in habitual users increases it), but the reduction seems to apply to non-smokers rather than to smokers. It can also possibly provide an indirect argument for providing nicotine replacement to smokers undergoing surgery. However, such assumptions require empirical verification.

Olson et al. included smokers in their study, but the study was too small to detect any realistic effects, and further diluted by graded nicotine exposure and by combining experimental groups with very different response profiles. The lack of studies looking at the effect of NRT on post-surgery pain in acutely deprived smokers represents a gap in evidence, which would be relatively easy to fill.

[B] EFFECTS OF STOPPING SMOKING ON POST-SURGERY PAIN

We found no studies addressing this issue, but identified one study (summarised in Table 9) with an indirect relevance to the topic.

Table 9: Summary of studies included in part 2 section 3 [B]

Paper	Study Details	Population & Setting	Outcomes	Results	Quality & Notes
Shi et al (2011)	Retrospective cohort	USA 4,695 smokers	Self reported pain scores	Stopping smoking had no effect on pain occurrence, pain worsening, or on resolution or improvement of pain	Quality +

Shi et al. (2011, retrospective cohort, [+]) report the results of biennial surveys of a nationally representative US sample of older smokers taking place from 1992 through 2006. In 4,695 50-60 years old smokers reporting no pain or mild pain at enrolment, stopping smoking had no effect on pain occurrence (OR=1.04, 0.92,1.17) or pain worsening (OR=0.95, 0.84,1.08). In 1,118 smokers who reported moderate to severe pain at enrolment, stopping

smoking had no effect on resolution (OR=0.97, 0.82-1.15) or improvement (OR=0.87, 0.70-1.08) of self-reported pain.

INTERPRETATION

The study provides a reassurance regarding long-term effects of stopping smoking on pain perception. However, it does not address the effects of acute nicotine deprivation on post-surgery patients. It would be difficult to randomise smokers to a condition that allows smoking shortly after surgery, and such arrangement would also not be available in the smoke-free NHS. The relevant question however could be answered relatively easily by studies discussed at the end of the previous section, i.e. by a placebo controlled trial of the effects of NRT on post-surgery pain ratings and analgesics use in smokers.

EVIDENCE STATEMENTS 1.2

EFFECTS OF NRT IN PATIENTS REQUIRING INTENSIVE CARE

Given the number of possible acute effects of both abstinence and nicotine intake on a number of ICU outcomes, the literature we identified is limited and the results are difficult to integrate as there were a number of differences between patients who were and who were not given the patches and different studies concerned different population and outcome measures.

ES 1.2.1 There is mixed evidence regarding the safety of NRT use in critically ill patients. Two studies found an increased risk of mortality associated with NRT use in ICU and bypass surgery patients (Lee et al 2007, retrospective cohort, [+]; Paciullo et al 2009, retrospective cohort, [+]). Three studies found no increased risk of unfavourable outcomes (Panos et al 2010, retrospective cohort, [+]; Carandang et al 2011, retrospective cohort, [+]; Cartin-Ceba et al 2011, prospective cohort [+]). One study found an increased risk of pulmonary complications and seizures but lower risk of mortality in NRT users (Seder et al 2011, retrospective cohort [+]).

EFFECTS OF NRT IN PATIENTS UNDERGOING SURGERY

ES 1.2.2 There is moderate evidence that the adverse effects on bone healing and post-surgical complications are not due to nicotine (W-Dahl and Toksvig-Larsen 2007, prospective cohort study [+])

ES 1.2.3 There is weak evidence to suggest that nicotine patches should be removed prior to micro vascular reconstructive surgery to limit any possible vasoconstrictive effects of nicotine and surgery using vasopressin injections (Jagadeesan et al. 2007, case study, [-]; Groundine & Morley (1996, case study, [-])

- **ES 1.2.4** There is strong evidence that smokers who abstain from smoking 10 hours prior to surgery need smaller doses of atracurium for maintenance of anaesthesia than those who smoke up to a few hours before surgery or wear nicotine patches (Puura et al. 1998, RCT [++])
- **ES 1.2.5** There is strong evidence that chewing nicotine gum prior to surgery is not associated with an increased gastric fluid volume (Soreide et al. 1995, RCT, [++])

EFFECTS OF TOBACCO WITHDRAWAL AND NRT ON RISK OF DELIRIUM

The practice of putting patches on smokers undergoing major surgery or admitted to ICU to prevent delirium appears to have no sound evidence base. Two studies reported above suggest that such practice may increase mortality and no study suggests that it helps. The practice should be suspended until randomised trials of effects of NRT on surgery and ICU outcomes provide evidence that this is beneficial rather than irrelevant or harmful.

- **ES 1.2.6** There is moderate evidence that abstinence from smoking does not increase the risk of delirium. (Four studies found no link: Dubois et al 2001, prospective cohort, [+]; Nicholson et al. 2006, retrospective cohort, [-]; Ouimet et al. 2007, prospective cohort, [+]; Van Rompaey 2009, prospective cohort, [-], while two studies reported a link but did not control for possible confounders: Miyazaki et al. 2011, retrospective cohort, [+]; Lucidarme et al. 2010, prospective cohort, [-])
- **ES 1.2.7** There is weak evidence that application of NRT is associated with an increased risk of delirium (Cartin-Ceba et al 2011, prospective cohort [-]; Seder et al 2011, retrospective cohort [+]).

EFFECTS OF NRT AND SMOKING CESSATION ON PAIN

NRT may reduces post-operative pain in non-smokers but definitive trials are needed. Stopping smoking have no long-term effect on pain ratings but the acute effects are not known.

- **ES 1.2.8** There is good evidence that NRT alleviates post-operative pain in non-smokers (Flood and Daniel 2004, RCT, [+]; Habib et al. 2008, RCT, [+]; Hong et al. 2008, RCT, [+]; Yagoubian et al. 2011, RCT, [+])
- **ES 1.2.9** There is moderate evidence that NRT does not alleviate post-operative pain in smokers undergoing surgery (Olson et al. 2009, RCT, [-]; Turan et al. 2008, RCT, [+])
- **ES 1.2.10** There is moderate evidence that in the long-term, smoking cessation has no effect on perception of pain in general population (Shi et al. 2011, retrospective cohort, [+])

PART 3: EFFECTS OF NICOTINE AND EFFECTS OF STOPPING SMOKING IN NON-CARDIAC AND NON-SURGICAL HOSPITAL PATIENTS

This part covers a mixture of studies concerning several disparate topics. It is divided into 3 sections.

- 1. Section 1 covers studies addressing safety of NRT in non-cardiac patients and effects of smoking ban
- 2. Section 2 concerns effects of nicotine and smoking on medications
- 3. Section 3 concerns the special case of ulcerative colitis.

SECTION 1: SAFETY OF NRT IN HOSPITAL PATIENTS

Thirteen studies provided some information relevant for considering the safety of NRT when used over a period of time for smoking cessation. They are summarised in Table 10.

Table 10: Summary of studies included in part 3 section 1

Paper	Study Details	Population & Setting	Outcomes	Results	Quality & Notes
Axelsson et al (2001)	Randomised placebo cross over trial	Sweden 6 patients with type-2 diabetes matched to 6 health subjects. Two sessions, infusion of nicotine or saline.	Serum glucose, free insulin and free fatty acids (FFA) were measured.	No differences in serum insulin or glucose. Nicotine increased FFA in both groups.	Quality - Smoking status unknown
Carmel and Sheitman (2007)	Case studies	USA Two patients with dementia and agitation, 7mg nicotine patch given to one and 21mg to other.		Nicotine patch alleviated agitation in both patients.	Quality -
Epifano et al (1992)	Randomised placebo cross over trial	Italy 12 patients with type 2 diabetes; 1) smoking 1 cigarette per hour; 2) 21mg patch; 3) placebo patch - all after overnight abstinence.	Insulin secretion and insulin action. Blood glucose levels.	After smoking, hepatic glucose production suppressed less by insulin than patch than placebo. Smoking associated with lower stimulation of glucose utilisation than patch than placebo.	Quality +
Gallagher (1998)	Case studies	Canada Two smokers with terminal cancer developed delirium whilst in palliative care		Delirium resolved when NRT was provided.	Quality -
Lewis et al (1998)	Randomised controlled trial	UK 185 hospital in-patients given (1) brief quit advice (2) counselling plus 22mg patch (3) counselling plus placebo.	Abstinence (CO validated) and information on AEs.	No effect on abstinence adverse events. No SAEs were reported.	Quality +
Molander	Prospective	Sweden	Levels of nicotine	Degree of renal	Quality +

Review 1: Review of effects of nicotine in secondary care

et al	cohort	15 patients with chronic	and cotinine in	impairment linked to	
(2000)		renal failure and nine	plasma, urine,	nicotine clearance.	
,		healthy subjects given an	and peritoneal	Severe renal impairment	
		intravenous infusion of	dialysate;	lowers renal and non-	
		nicotine over 10 minutes.	nicotine PK	renal clearance.	
Molyneux	Randomised	UK	Abstinence rates	There were 3 deaths and	Quality +
et al	controlled	274 hospitalised smokers	and adverse	30 other SAEs. No	
(2003)	trial	given usual care,	events.	differences between	
		counselling alone, or		groups.	
		counselling plus NRT.			
Murray et	Randomised	USA	Hospitalisations,	Gum use not linked to	Quality
al (1996)	controlled	5,887 patients with early	adverse effects of	fatal or non-fatal	++
	trial	stage COPD given 2mg	gum use	cardiovascular events or	
		gum or usual care.		hospitalisation.	
Murray et	Randomised	USA	Surveillance for	Smoking during the study	Quality
al. (2009)	controlled	3,320 from above study	cancers	predicted cancer but NRT	+
	trial	followed up for 7.5 years		use did not	
Rigotti et	Prospective	USA	Nicotine	89% reported at least	Quality +
al (2000)	cohort study	650 smokers taking part in	withdrawal	one symptom in the first	
		RCT smoking cessation	symptoms	24-48 hours of	
		programme. During the		admission. 29% reported	
		study the hospital adopted		that it was difficult or	
		a smoke-free policy		very difficult to abstain.	
Rosin et al	Case study	USA	Occurrence of	All patients were given	Quality -
(2001)		Four cases of patient with	agitation	7mg patch. Agitation	
		dementia and agitation; 2		decreased. One patient	
		former smokers, 2 non-		showed deterioration	
		smokers		when patch removed.	
Roth et al	Case study	A 58-year-old man		The authors suggest a	Quality -
(2002)		experienced exacerbation		causal relationship.	
		of asthma after using			
		nicotine nasal spray.			
Whiss et	Prospective	Sweden	Blood samples	Plasma concentrations of	Quality +
al. (2000)	cohort	10 smokers and 4 wet	for nicotine and	nicotine over time were	
		snuff users, 7 patients	platelet analysis	not different between	
		with renal failure and 7	taken before and	groups. No differences in	
		healthy subjects. Received	after, and again 2	platelet function.	
		IV infusion of nicotine	hours after the		
		after 36 hours of	nicotine infusion.		
147	6 1	abstinence form tobacco.		6 1 1 1 1 1 1 1 1 1 1 1 1 1 1 1 1 1 1 1	0 12
Wagena et	General	Summarised the findings		Concluded that NRT	Quality +
al. (2003)	review	of the Lung Health Study		increases abstinence	
		on the safety of NRT		rates when used in	
				smokers with COPD and	
Zahanah at	Casa structu	LICA	Daniad	has a good safety profile	Ouglitu
Zabaneh et	Case study	USA	Denied	His cigarette, combined	Quality -
al (1995)		36-year-old smoker	permission to	with oxygen therapy,	
		admitted with acute	smoke but	caused his bed to catch	
		cholecystitis.	smoked anyway.	fire and he suffered	
				second-degree burns.	

Lewis et al (1998, RCT, [+]) randomised 185 hospital inpatients (non-cardiac) to one of three groups: (1) brief quitting advice from a physician (N=61); (2) counselling plus 22mg patch (N=62); or (3) counselling plus placebo patch (N=62). There were no significant differences in

point abstinence or AE rates between the patch and placebo groups. No serious adverse events (SAEs) were reported.

Molyneux et al (2003, RCT, [+]) randomised 274 inpatients to usual care (N=92), counselling alone (N=91), or counselling plus NRT (N=91). A choice of 5 NRT products was offered to the smokers (patch, gum, inhalator, tablet or spray). Eighty-nine adverse events (AEs) were reported in 65 patients. There were no significant differences in the number of AEs between treatment groups.

Murray et al (1996, RCT, [++]) report on safety of nicotine gum use in participants of the Lung Health Study. Participants, diagnosed with early stage COPD, were randomised to a smoking cessation intervention, which included the use of 2mg nicotine gum (N=3,923), or usual care (N=1,964). Patients had the option of using the gum for the duration of the study period (5 years). Using gum long-term did not predict any fatal or non-fatal cardiovascular events, nor was it associated with hospitalisation. There was also no risk associated with concomitant gum use and smoking.

Murray et al (2009, cohort follow-up [+]) compared Lung Health Study patients who did (N=1986) and did not (N=1,329) use nicotine chewing gum in incidence of cancer over 7.5 years. Smoking status during the study was a significant predictor of lung cancer, but use of NRT had no effect.

In a general review **Wagena et al. (2003, general review, +)** summarised the findings of the Lung Health Study on the safety of NRT and concluded that NRT increases abstinence rates when used in smokers with COPD and has a good safety profile.

Two studies concerned the effect of renal impairment on nicotine clearance

Molander et al (2000, prospective cohort, [+]) recruited 15 patients with chronic renal failure and 9 healthy subjects. Eighteen of the patients smoked cigarettes and six used wet snuff. Each participant was given an intravenous infusion of nicotine (0.028 mg/kg) over a 10-minute period. There was a significant correlation between the degree of renal impairment and total nicotine clearance. Patients with severe renal impairment had lower renal and non-renal clearance of nicotine. Conversely these patients also showed highest area under the curve (AUC) 64.3 +/- 43.9 ng.h/ml compared with 23.5 +/- 6.8 ng.h/ml in healthy subjects.

Whiss et al. (2000, prospective cohort, [+]) enrolled 7 patients with renal failure and 7 health subjects to examine the effect of nicotine on platelet function. All participants were tobacco users (10 cigarette smokers, and 4 wet snuff users) who were asked to abstain from tobacco use for 36 hours prior to receiving an IV infusion of nicotine (0.028 mg/kg over 10 minutes). Blood samples for platelet analysis were taken immediately before and after, and again 2 hours after the nicotine infusion. Blood samples for nicotine and cotinine analysis were also collected. Plasma concentrations of nicotine over time were not statistically different between groups. Cotinine levels however were significantly higher (p<0.05) at all time points in patients with renal failure. Nicotine caused increased platelet responsiveness in both groups, with no significant differences in platelet function between groups.

Two studies examined the effect of nicotine on insulin secretion and its actions.

Axelsson et al. (2001, randomized cross-over study, [+]) studied 6 patients with type 2 diabetes and 6 healthy subjects matched for sex, age and BMI. They were given either an infusion of nicotine or saline in two experimental sessions. Smoking status of the participants was not reported. There were no significant differences in plasma levels of insulin or glucose under the two conditions. The levels of free fatty acids (FFA) were significantly higher during the nicotine infusion compared to saline (p<0.01). Insulin sensitivity was lower in the diabetics compared to controls during both sessions. In the patients with diabetes the nicotine infusion was associated with lower insulin sensitivity than seen with the saline infusion.

Epifano et al. (1992, randomized cross-over study, [+]) randomly allocated 12 smokers with type 2 diabetes to participate in each of 3 conditions (smoking one cigarette per hour; abstaining using a 21mg patch; and abstaining using a placebo patch) after overnight abstinence. Each study condition was undertaken over 2 days, with 5 days between them. The patch and smoking did not affect insulin secretion any differently than placebo. Hepatic glucose production was suppressed less by high insulin after smoking than by the patch (p<0.05). In turn the patch suppressed glucose production less than placebo (p<0.05). Similarly, smoking was associated with significantly lower stimulation of glucose utilisation compared to the patch, which in turn produced lower stimulation of glucose stimulation than placebo (p<0.05 for both comparisons). Smoking (and to a significantly lesser extent the patches) affect insulin resistance, but not insulin secretion.

One case study reported on a potential risk of nasal spray use in asthma.

Roth et al (2002, case study, [-]) describes a case of a 58-year-old man who experienced exacerbation of his asthma and required hospitalisation for 48 hours, after using nicotine nasal spray.

One study and four case studies concern the effects of smoke-free hospital environment on smokers.

Carmel (2007, case study, -) reports on 2 smokers with severe dementia who developed agitation. Both were treated with a nicotine patch that alleviated agitation.

Gallagher (1998, case study, [-]) reports on 2 cases of patients with terminal cancer who were formally heavy smokers. They both developed delirium whilst in palliative care which resolved when NRT was provided.

Rigotti et al (2000, prospective cohort, [+]) studied a cohort of 650 patients who participated in a RCT of an inpatient smoking cessation programme. During the study the hospital adopted a smoke-free policy meaning that smoking was restricted to outside. The majority of the participants (89%) reported at least one tobacco withdrawal symptom in the first 24-48 hours after admission. Over half (57%) found it easy to abstain in hospital, 29% reported that it was difficult or very difficult. Only 17% reported smoking whilst in hospital. Greater ratings of craving (p<0.001), and restlessness (p=0.011) were associated with smoking whilst hospitalised.

Rosin et al (2001, case study, [-]) report on four patients (2 former smokers, 2 non-smokers) with dementia who developed agitation while in a smokefree hospital. All patients were treated with a 7mg patch with subsequent decreases in agitation. One case showed deterioration in clinical state when the patch was removed.

Zabaneh (1994, case study [-]) reported a case of a 36-year old man who smoked and was admitted to hospital with acute cholecystitis. A day after admission he became irritable, anxious and restless. He was denied permission to smoke but smoked anyway. His cigarette, combined with his oxygen therapy, caused his bed to catch fire and he suffered second-degree burns.

INTERPRETATION

This diverse group of studies did not identify any further risks of NRT use. Most smokers hospitalised in smoke-free hospitals experience some degree of tobacco withdrawal symptoms, but this is mostly mild and only a minority finds abstinence in this setting difficult.

SECTION 2: EFFECTS OF TOBACCO WITHDRAWAL ON THEOPHYLLINE, AMINOPHYLLINE, AND INSULIN

Smoking and stopping smoking have an effect on the metabolism of a number of medicines.

Our literature search found three studies concerning theophylline and aminophylline (theophylline ethylenediamine) as well as a case report of theophylline toxicity following smoking cessation. We also identified two studies concerning insulin. These studies are summarised in Table 11.

Table 11: Summary of studies included in part 3 section 2

Paper	Study Details	Population & Setting	Outcomes	Results	Quality & Notes
Eldon et al. 1987	Cross-over trial	USA. 12 healthy male smokers randomly allocated to a 36-hour period of abstinence or smoking. After the first 24 hours they were administered an aminophylline infusion.	Theophylline plasma concentration	No significant differences in plasma theophylline levels between the two conditions.	Quality +
Lee et al (1987)	Quasi- experimental	USA (research lab setting) 14 healthy smokers in 2 conditions. Group 1 (n=7): days 1-7 smoking, days 8- 14 abstaining, days 15-22 smoking. Theophylline	Theophylline plasma concentration, clearance (CL) and half life	CL significantly reduced and half life significantly increased during abstinence In both groups	Quality +

		infusion on days 7, 14 and 22. Group 2 (n=7) same procedure, but 4mg gum on abstaining days.			
Mayo et al (2001)	Case control	Canada 31 children receiving IV aminophylline, with smoking parents. Age and gender matched control group (n=31) without smoke exposure.	Duration of hospital stay and steady state plasma concentration of aminophylline	Hospitalisation was longer and plasma concentration lower in case vs. control.	Quality +
Rao (1996)	Case study	USA 65-year-old woman with emphysema on oral theophylline. Stopped smoking for 9 months, admitted with weakness, nausea and vomiting.		Congestive heart failure, later seizures. Serum theophylline level was 45.2 ug/ml (therapeutic range 10-20 ug/ml)	Quality -
Muhlhauser et al (1984)	Randomised cross-over trial	West Germany 8 healthy smokers given 2 types of insulin with and without smoking after overnight abstinence.	Serum insulin (mU/L)	No differences in serum insulin	Quality +
Klemp et al (1982)	Quasi experimental	Denmark 9 diabetic smokers, abstained overnight, given iodine-labelled insulin before and after smoking	Disappearance (half time) of iodine-labelled insulin	113% decreased absorption of insulin during smoking	Quality +

THEOPHYLLINE AND AMINOPHYLLINE

Eldon et al. (1987, cross-over trial, [+]) recruited 12 healthy male smokers who were randomly allocated to a 36 hour period of abstinence or smoking. After the first 24 hours they were administered an aminophylline infusion and had blood samples collected over a 12 hour period. They participated in the other condition a week later. There were no significant differences in plasma theophylline levels between the two conditions.

Lee et al (1987, quasi-experimental, [+]) allocated 14 healthy smokers to two conditions. Group 1 (n=7): day 1-7 smoking, day 8-14 abstaining, and days 15-22 smoking. Theophylline infusion was given on days 7, 14 and 22. Group 2 followed the same procedure, but chewed 4mg gum (1 piece/hr) on abstaining days. In Group 1, clearance was reduced by 38% (p<0.001) and half-life of theophylline was increased by 36% (p<0.05) during abstinence. In Group 2, clearance decreased and half-life increased by 32% (p<0.05) and 40% (p<0.05) respectively. The authors recommend that in smokers who stop smoking, theophylline dose should be reduced by a quarter to a third. The results suggest that this is not due to nicotine.

Mayo (2001, case control study, [+]) studied 31 children aged 1 to 9 receiving IV aminophylline for 48 hours who had smoking parents. A matched control group of 31 children had no second hand smoke exposure. Mean duration of hospitalisation case vs. Control was 4.4 vs. 2.9 days (p<0.05). Steady state plasma concentration of aminophylline in cases versus controls was 55.3 vs. 73.2 umol/L (p<0.0001). CL in cases vs. control was 1.36 vs. 0.90 (p<0.00001).

Rao (1996, case study, [-]) described a case of a 65 year old woman with emphysema, taking sustained released theophylline (200mg twice daily). She had stopped smoking 9 months ago and was admitted with weakness, nausea and vomiting. She had congestive heart failure and later developed seizures. Her serum theophylline level of 45.2 ug/ml (therapeutic range is 10-20 ug/ml) was considered the cause.

INSULIN

Klemp et al. (1982, quasi-experimental, [-]) gave 9 diabetic smokers iodine-labelled insulin after overnight abstinence. Ninety minutes later they were allowed to smoke a cigarette. Half time measured 30 mins before smoking was 158 + /- 22 mins. In the period during smoking half time increased to 336 + /- 97 mins (p<0.05) representing a 113% decrease in insulin absorption. In the first 30 minutes after smoking the half-life was still significantly higher than at baseline, 207 + /- 29 mins (p<0.05).

Muhlhauser et al. (1984, quasi-experimental, [-]) randomly allocated 8 healthy male smokers to 4 conditions over 10 days after overnight abstinence from smoking: (1) Neutral insulin with smoking; (2) Neutral insulin without smoking; (3) Mixtard insulin with smoking; and (4) Mixtard insulin without smoking. During the smoking conditions subjects smoked one cigarette 2.5 minutes before and one cigarette 5 minutes after insulin injection. There were no significant differences in serum insulin concentrations between smoking and non-smoking conditions.

INTERPRETATION

Two experimental studies of theophylline use in healthy subjects report conflicting results. However the study that found no difference examined changes over a very short period of abstinence. The remaining data suggest that theophylline levels are sensitive to smoking and abstinence, with increase clearance and decreased half-life following smoking cessation. Aminophylline levels are influenced even by passive smoking. In patients who change their smoking status, doses of these drugs need to be monitored and adjusted. The changes are caused by chemicals in cigarette smoke other than nicotine.

Two small studies of insulin from 1980's examined only acute effects of smoking and they report conflicting results.

SECTION 3: EFFECTS OF SMOKING AND SMOKING CESSATION ON ULCERATIVE COLITIS

Ulcerative colitis (UC) is an inflammatory disease of the colon, which is seen primarily in non-smokers and ex-smokers. Smoking seems to be beneficial for UC, possibly because nicotine might reduce the expression of cytokines that promote inflammation.

Our literature search identified 12 relevant studies, summarised in Table 12.

Table 12: Summary of studies included in part 2 section 3

Paper	Study Details	Population & Setting	Outcomes	Results	Quality & Notes
Bastida et al. (2011)	General review	General review of the association of smoking and smoking cessation with UC		Smoking cessation patients with UC may cause worsening of symptoms	Quality +
Beaugerie et al (2001)	Retrospective cohort	France 32 patients who quit smoking at some time following their diagnosis of UC	Signs and symptoms of UC	Smoking cessation was associated with a flare up of the disease (p<0.01) and longer duration of medical treatment (p<0.01).	Quality -
Green et al (1998)	Retrospective cohort	UK 51 patients (all current smokers) with verified ulcerative colitis, which had developed when they were either non-smokers or ex-smokers.	Review of development of UC and control of disease whilst smoking	19 report developing UC within two years of smoking cessation. Most (n=28) believed that smoking improved symptoms associated with UC.	Quality -
Guslandi et al (1998)	Randomised controlled trial	Italy 38 patients in remission of UC (no current smokers) randomised to a 5-week course of 15mg nicotine patch (n=21) or oral prednisone.	Signs and symptoms of UC The first 15 patients with remission followed up for further 6 months.	UC relapse less common in patch group (20%) vs. the prednisone group (60%), p=0.027. No difference in remission (15/21 vs. 15/17) at end of treatment.	Quality +
Guslandi et al (2002)	Randomised controlled trial	Italy 30 UC patients, who were non-smokers maintained on a mesalamine 4g enema, to 15mg nicotine patch or oral mesalamine for 4 weeks	Clinical remission	Remission was greater in patch users (12/15; 80%) than those on mesalamine (5/15; 33%), p=0.027.	Quality +
Ingram (2005)	Randomised controlled trial	UK 104 patients with UC to a 6-week treatment course of 6mg nicotine or placebo enemas, in addition to their standard UC therapy.	Clinical remission	No difference in clinical remissions was observed between the groups (p=0.55).	Quality +
McGarth et al (2009)	Systematic review	Included 5 of 9 RCTs assessing the effects of nicotine patches for	Clinical or sigmoidoscopic remission,	Showed a significant benefit of patches compared to placebo in clinical remission.	Quality ++

Review 1: Review of effects of nicotine in secondary care

		induction of remission of UC.	adverse events		
Nickfar et al (2011)	Systematic review	Investigated the effect of nicotine preparations in the treatment of active UC.	Clinical remission	No difference in efficacy NRT in achieving clinical remission of UC compared to placebo or corticosteroids.	Quality +
Pullan et al (1994)	Randomised controlled trial	UK 72 patients with UC to a 6-week course of 15- 25mg patch (n=35) or placebo (n=37).	Clinical remission	More patients in the patch group (17/35) than in the placebo group (9/37) had complete remission (p=0.03).	Quality +
Sandborn (1997)	Randomised controlled trial	USA 64 non-smoking UC patients to a 4-week course of 22mg patches (n=31) or placebo (n=33).	Clinical improvement and remission	More patients on patch showed improvement (p = 0.007). No difference in remission rates.	Quality +
Thomas et al (1996)	Randomised controlled trial	UK 61 patients with active UC randomized to 6-weeks treatment with nicotine patch (15-25 mg/day) or oral prednisolone.	Sigmoidoscopic remission	More patients in the prednisolone group achieved full remission p<0.05	Quality +
Wahed et al. (2011)	Retrospective cohort	UK 73 UC patients (9 smokers)	Beneficial effects of smoking on their disease	Only 21% were aware of the beneficial effects of smoking on their disease, and the knowledge was not related to smoking status.	Quality -

We found 6 randomised trials of NRT in patients with UC.

Guslandi et al (1998, RCT, [+]) randomised 38 patients in remission of UC, none of whom were current smokers, to a 5-week course of 15mg nicotine patch (n=21) or oral prednisone. The first consecutive 15 patients with signs of remission were followed up for a further 6 months. Relapses of UC were significantly less common in the patch group (20%) vs. the prednisone group (60%), p=0.027. There was no significant difference between the groups in remission (15/21 vs. 15/17) at the end of treatment.

Guslandi et al (2002, RCT, [+]) randomised 30 UC patients, who were non-smokers maintained on a mesalamine 4g enema, to 15mg nicotine patch or oral mesalamine for 4 weeks. Remission was greater in patch users (12/15; 80%) than those on mesalamine (5/15; 33%), p=0.027.

Ingram (2005, RCT, [+]) randomised 104 patients with UC to a 6-week treatment course of 6mg nicotine or placebo enemas, in addition to their standard UC therapy. No difference in clinical remissions was observed between the groups (14 of 52 receiving nicotine vs. 14 of 43 receiving placebo, p=0.55).

Pullan et al (1994, RCT, [+]) randomised 72 patients with UC to a 6 week course of 15-25mg patch (n=35) or placebo (n=37). At the end of the study period more patients in the patch group (17/35) than in the placebo group (9/37) had complete remission (p=0.03).

Sandborn (1997, RCT, [+]) randomised 64 non-smoking UC patients to a 4-week course of 22mg patches (n=31) or placebo (n=33). A higher proportion of patients in the patch group

(12/31) showed clinical improvement than patients using placebo (3/33), p = 0.007. There was no significant difference in remission rates (2/31 vs. 0/33).

Thomas et al (1996, RCT, [+]) compared the effects of nicotine patch (15-25 mh/day) with oral prednisolone in a RCT in 61 patients with active UC. Both treatments were used for 6 weeks. Significantly more patients in the prednisolone group (14/31) achieved full remission compared to those in the nicotine group (6/30), p<0.05.

We found two reviews of these RCTs. A Cochrane Review (McGarth et al. 2009, [++]) included five RCTs in a meta-analysis. Pooling the results of the two placebo controlled trials showed a significant benefit of nicotine patches compared to placebo in clinical remission (OR=2.56, CI: 1.02-6.45). Three trials compared patches with standard therapy, showing no significant difference in outcomes (OR=0.90, CI: 0.12-6.94). Patients treated with NRT were more likely to withdraw from treatment than those using placebo or standard treatment (OR=5.82, CI: 1.66-20.47).

Nikfar et al. (2010, [+]) conducted a systematic review and meta-analysis and included 5 randomised controlled trials; four were included in the Cochrane review (Pullan et al 1994; Thomas et al 1996; Sandborn et al 1997; Guslandi & Tittobello 1998) and one additional trial that investigated the use of a nicotine enema (Ingram et al 2005). The meta-analyses found no effect of nicotine compared to placebo, on clinical remission (relative risk = 1.40, 95%CI:0. 63-3.12), but it also found no difference between the effects of NRT and corticosteroids (RR=0.74, 95%CI: 0.5-1.09).

We found four other publications relevant for the topic.

In a general review of the topic **Bastida et al. (2011, general review, +)** concluded that smoking cessation in a patient with UC may cause worsening of symptoms and that such patients should receive information regarding the risks of continued smoking versus those associated with stopping. In the authors' opinion, given the increasing number of available treatments for exacerbations of UC and the risks of continuing to smoke, patients with UC should be advised and assisted to stop.

Beaugerie et al (2001, retrospective cohort, [-]) reported on 32 patients who quit smoking at some time following their diagnosis of UC. Smoking cessation was associated with a flare-up of the disease (p<0.01) and patients who quit were more likely to require medical treatment for longer (p<0.01). There was no difference in the risk of needing colectomy.

Green et al (1998, retrospective cohort, [-]) collected data from a cohort of 51 UC patients who were smokers. Their disease had developed when they were either non-smokers or exsmokers. Nineteen reported developing UC within two years of stopping smoking. Most (N=28) believed that smoking improved their symptoms.

Wahed et al. (2011, retrospective cohort, [-]) reported that in a sample of 73 UC patients (of which 9 were smokers), only 21% were aware of the beneficial effects of smoking on their disease, and the knowledge was not related to smoking status.

INTERPRETATION

Nicotine patches, but not nicotine enema, have a positive effect on ulcerative colitis. Nicotine treatment however is not more effective than standard treatment and causes more side effects in non-smokers. Ulcerative colitis sufferers who smoke can expect worsening of their symptoms if they stop smoking.

EVIDENCE STATEMENTS 1.3

SAFETY OF NRT IN MEDICALLY STABLE PATIENTS

This diverse group of studies did not identify any further risks of NRT use.

- **ES 1.3.1** There is strong evidence that the use of NRT in medically stable patients is not associated with an increased risk of adverse events (Lewis et al 1998, RCT, [+]; Molyneux et al 2003, RCT, [+]; Murray et al 1996, RCT, [++]; Murray et al 2009, prospective cohort, [+], Wagena et al. 2003, general review, [+])
- **ES 1.3.2** There is moderate evidence that renal disease can impair nicotine clearance (Molander et al 2000, prospective cohort, [+]; Whiss et al. 2000, prospective cohort, [+])
- **ES 1.3.3** There is moderate evidence that nicotine use in patients with renal disease does not adversely affect platelet function (Whiss et al. 2000, prospective cohort, [+])
- **ES 1.3.4** There is moderate evidence that nicotine has little effect on insulin secretion (Epifano et al. 1992, randomized cross-over study, [+]; Axelsson et al. 2001, randomized cross-over study, [+])
- **ES 1.3.5** There is moderate evidence that medicinal nicotine is associated with insulin resistance, although significantly less so than smoking (Epifano et al. 1992, randomized cross-over study, [+]; Axelsson et al. 2001, randomized cross-over study, [+])

EFFECT OF SMOKING ABSTINENCE ON HOSPITALISED SMOKERS

Most smokers hospitalised in smoke-free hospitals experience some degree of tobacco withdrawal symptoms, but this is mostly mild and only a minority find abstinence in this setting difficult.

ES 1.3.6 There is moderate evidence that smokers who cannot smoke in hospital can experience some tobacco withdrawal symptoms (Rigotti et al 2000, prospective cohort, [+]; Zabaneh 1994, case study [-]; Carmel 2007, case study, [-]; Gallagher 1998, case study, [-]; Rosin et al 2001, case study, [-])

EFFECTS OF TOBACCO WITHDRAWAL AND NICOTINE ON THEOPHYLLINE AND AMINOPHYLLINE

Theophylline levels are sensitive to smoking and abstinence and aminophylline levels are influenced even by passive smoking. In patients who change their smoking status, doses of these drugs need to be monitored and adjusted.

ES 1.3.7 There is moderate evidence that theophylline levels are sensitive to smoking and abstinence (Lee et al 1987, quasi-experimental, [+]; Rao 1996, case study, [-]) and aminophylline levels are influenced even by second hand smoke (Mayo et al. 2001, case control study, [+]). One study, Eldon et al. 1987 (cross-over trial, [+]), showed no effect of a 36-hour period of abstinence on serum theophylline levels.

ES 1.3.8 There is moderate evidence that nicotine does not influence theophylline levels (Lee et al 1987, quasi-experimental, [+])

EFFECTS OF TOBACCO WITHDRAWAL AND NICOTINE ON SUB-CUTANEOUS INSULIN

There are inconsistent data regarding the effect of smoking on the absorption of insulin, and no data regarding the effect of NRT on insulin absorption.

ES 1.3.9 There are inconsistent data regarding the interaction between subcutaneous insulin and smoking (Klemp et al. 1982, quasi-experimental, [+]; Muhlhauser et al. 1984, quasi-experimental, [+])

EFFECTS OF TOBACCO WITHDRAWAL AND NICOTINE ON ULCERATIVE COLITIS

Effects of nicotine on ulcerative colitis

ES 1.3.10 There is strong evidence that NRT can have positive effects on ulcerative colitis (Guslandi et al 1998, RCT, [+]; Guslandi et al 2002, RCT, [+]; Ingram 2005, RCT, [+]; Pullan et al 1994, RCT, [+]; Sandborn 1997, RCT, [+]; Thomas et al 1996, RCT, [+]; McGarth et al. 2009, systematic review [++]; Nikfar et al. 2010, systematic review [+])

Effects of smoking cessation on ulcerative colitis

ES 1.3.11 There is moderate evidence that smokers with ulcerative colitis experience worsening of their symptoms when they stop smoking (Bastida et al, review (+), Beaugerie et al 2001, retrospective cohort, [-]; Green et al 1998, retrospective cohort, [-]; Wahed et al. 2011, retrospective cohort, [-])

REFERENCES

References for included papers

- Allen, S. S., D. Hatsukami, et al. (1994). "Cholesterol changes in smoking cessation using the transdermal nicotine system. Transdermal Nicotine Study Group." Preventive Medicine **23**(2): 190-196.
- Aquilante, C. L., T. Y. Langaee, et al. (2006). "Influence of coagulation factor, vitamin K epoxide reductase complex subunit 1, and cytochrome P450 2C9 gene polymorphisms on warfarin dose requirements." <u>Clin Pharmacol Ther</u> **79**(4): 291-302.

- Axelsson, T., P. A. Jansson, et al. (2001). "Nicotine infusion acutely impairs insulin sensitivity in type 2 diabetic patients but not in healthy subjects." <u>Journal of Internal Medicine</u> **249**(6): 539-544.
- Bachmann, K., R. Shapiro, et al. (1979). "Smoking and warfarin disposition." <u>Clin Pharmacol</u> Ther **25**(3): 309-315.
- Bastida, G. and B. Beltran (2011). "Ulcerative colitis in smokers, non-smokers and exsmokers." World Journal of Gastroenterology **17**(22): 2740-2747.
- Beaugerie, L., N. Massot, et al. (2001). "Impact of cessation of smoking on the course of ulcerative colitis." <u>Am J Gastroenterol</u> **96**(7): 2113-2116.
- Benowitz, N. L., G. A. Fitzgerald, et al. (1993). "Nicotine effects on eicosanoid formation and hemostatic function: comparison of transdermal nicotine and cigarette smoking."

 Journal Of The American College Of Cardiology **22**(4): 1159-1167.
- Carandang, R. A., B. Barton, et al. (2011). "Nicotine replacement therapy after subarachnoid hemorrhage is not associated with increased vasospasm." Stroke (00392499) **42**(11): 3080-3086.
- Carmel, H. and B. B. Sheitman (2007). "Adjunctive transdermal nicotine reduced behavioral agitation in severe dementia." <u>The American Journal of Geriatric Psychiatry</u> **15**(5): 449
- Cartin-Ceba, R., D. O. Warner, et al. (2011). "Nicotine replacement therapy in critically ill patients: a prospective observational cohort study." <u>Critical Care Medicine</u> **39**(7): 1635-1640.
- Czarnetzki, C., E. Schiffer, et al. (2011). "Transcutaneous nicotine does not prevent postoperative nausea and vomiting: a randomized controlled trial." <u>British Journal of Clinical Pharmacology</u> **71**(3): 383-390.
- Dacosta, A., J. M. Guy, et al. (1993). "Myocardial infarction and nicotine patch: a contributing or causative factor?" <u>European Heart Journal</u> **14**(12): 1709-1711.
- Dubois, M. J., N. Bergeron, et al. (2001). "Delirium in an intensive care unit: a study of risk factors." <u>Intensive Care Med</u> **27**(8): 1297-1304.
- Eldon, M. A., P. W. Luecker, et al. (1987). "Lack of effect of withdrawal from cigarette smoking on theophylline pharmacokinetics." <u>Journal of clinical pharmacology</u> **27**(3): 221-225.
- Epifano, L., A. Di Vincenzo, et al. (1992). "Effect of cigarette smoking and of a transdermal nicotine delivery system on glucoregulation in type 2 diabetes mellitus." <u>European Journal Of Clinical Pharmacology</u> **43**(3): 257-263.
- Evans, M. and G. M. Lewis (2005). "Increase in international normalized ratio after smoking cessation in a patient receiving warfarin." <u>Pharmacotherapy</u> **25**(11 I): 1656-1659.
- Flood, P. and D. Daniel (2004). "Intranasal nicotine for postoperative pain treatment." Anesthesiology **101**(6): 1417-1421.
- Frontera, J. A. (2011). "Delirium and Sedation in the ICU." Neurocritical Care 14(3): 463-474.
- Gage, B. F., C. Eby, et al. (2008). "Use of pharmacogenetic and clinical factors to predict the therapeutic dose of warfarin." <u>Clinical Pharmacology and Therapeutics</u> **84**(3): 326-331.
- Gallagher, R. (1998). "Nicotine withdrawal as an etiologic factor in delirium." <u>Journal of Pain and Symptom Management</u> **16**(2): 76-77.
- Gembala, M. I., F. Ghanem, et al. (2006). "Acute changes in left ventricular diastolic function: Cigarette smoking versus nicotine gum." <u>Clinical Cardiology</u> **29**(2): 61-64.
- Goldsmith, S. R., D. Dodge-Brown, et al. (1989). "Differential effect of nicotine on plasma norepinephrine levels in normal humans and in patients with congestive heart failure." The American Journal Of Cardiology **63**(1): 122-123.
- Green, J. T., J. Rhodes, et al. (1998). "Clinical status of ulcerative colitis in patients who smoke." American Journal of Gastroenterology **93**(9): 1463-1467.

- Greenland, S., M. H. Satterfield, et al. (1998). "A meta-analysis to assess the incidence of adverse effects associated with the transdermal nicotine patch." <u>Drug Safety</u> **18**(4): 297-308.
- Groudine, S. B. and J. N. Morley (1996). "Recent problems with paracervical vasopressin: a possible synergistic reaction with nicotine." <u>Medical Hypotheses</u> **47**(1): 19-21.
- Guslandi, M., R. Frego, et al. (2002). "Distal ulcerative colitis refractory to rectal mesalamine: Role of transdermal nicotine versus oral mesalamine." <u>Canadian Journal of</u>
 Gastroenterology **16**(5): 293-296.
- Guslandi, M. and A. Tittobello (1998). "Outcome of ulcerative colitis after treatment with transdermal nicotine." <u>European Journal of Gastroenterology & Hepatology</u> **10**(6): 513-515.
- Habib, A. S., W. D. White, et al. (2008). "Transdermal nicotine for analgesia after radical retropubic prostatectomy." <u>Anesthesia and Analgesia</u> **107**(3): 999-1004.
- Hajek, P., T. Taylor, et al. (2010). "The effect of stopping smoking on perceived stress levels." Addiction **105**(8): 1466-1471.
- Holbrook, A. M., J. A. Pereira, et al. (2005). "Systematic overview of warfarin and its drug and food interactions." Archives of Internal Medicine **165**(10): 1095-1106.
- Hong, D., J. Conell-Price, et al. (2008). "Transdermal nicotine patch for postoperative pain management: A pilot dose-ranging study." <u>Anesthesia and Analgesia</u> **107**(3): 1005-1010.
- Honisett, T. D. (2001). "Nicotine replacement therapy for smokers admitted to intensive care." <u>Intensive and Critical Care Nursing</u> **17**(6): 318-321.
- Hubbard, R., S. Lewis, et al. (2005). "Use of nicotine replacement therapy and the risk of acute myocardial infarction, stroke, and death." <u>Tobacco Control</u> **14**(6): 416-421.
- Ingram, Jr., J. Rhodes, et al. (2005). "Preliminary observations of oral nicotine therapy for inflammatory bowel disease: An open-label phase I-II study of tolerance."

 <u>Inflammatory Bowel Diseases</u> **11**(12): 1092-1096.
- Jagadeesan, J., W. L. Lam, et al. (2007). "Nicotine patches on patients for free flaps." <u>Plastic</u> and Reconstructive Surgery **119**(1): 437-438.
- Joseph, A. M., S. M. Norman, et al. (1996). "The safety of transdermal nicotine as an aid to smoking cessation in patients with cardiac disease." New England Journal of Medicine 335(24): 1792-1798.
- Keeley, E. C., M. J. Pirwitz, et al. (1996). "Intranasal nicotine spray does not augment the adverse effects of cigarette smoking on myocardial oxygen demand or coronary arterial dimensions." <u>American Journal of Medicine</u> **101**(4): 357-363.
- Kimmel, S. E., J. A. Berlin, et al. (2001). "Risk of acute first myocardial infarction and use of nicotine patches in a general population." <u>Journal of the American College of Cardiology</u> **37**(5): 1297-1302.
- Klemp, P., B. Staberg, et al. (1982). "Smoking reduces insulin absorption from subcutaneous tissue." Br Med J (Clin Res Ed) **284**(6311): 237.
- Kuykendall, J. R., M. D. Houle, et al. (2004). "Possible warfarin failure due to interaction with smokeless tobacco." Annals of Pharmacotherapy **38**(4): 595-597.
- Lee, A. H. and B. Afessa (2007). "The association of nicotine replacement therapy with mortality in a medical intensive care unit." <u>Critical Care Medicine</u> **35**(6): 1517-1521.
- Lee, B. L., N. L. Benowitz, et al. (1987). "Cigarette abstinence, nicotine gum, and theophylline disposition." <u>Annals Of Internal Medicine</u> **106**(4): 553-555.
- Lee, V. W. Y., J. H. S. You, et al. (2005). "Factors affecting the maintenance stable warfarin dosage in Hong Kong Chinese patients." <u>Journal of Thrombosis and Thrombolysis</u> **20**(1): 33-38.

- Leja, M. J., J. Case, et al. (2007). "Nicotine patches are safe to use in patients with coronary artery disease and stress-induced myocardial ischemia." <u>Journal of the American</u> College of Cardiology **49**(9): 209A-209A.
- Lenzini, P. A., G. R. Grice, et al. (2008). "Laboratory and clinical outcomes of pharmacogenetic vs. clinical protocols for warfarin initiation in orthopedic patients." Journal of Thrombosis and Haemostasis **6**(10): 1655-1662.
- Lewis, S. F., T. M. Piasecki, et al. (1998). "Transdermal nicotine replacement for hospitalized patients: a randomized clinical trial." <u>Preventive Medicine</u> **27**(2): 296-303.
- Lucidarme, O., A. Seguin, et al. (2010). "Nicotine withdrawal and agitation in ventilated critically ill patients." <u>Critical Care</u> **14**(2): R58-R58.
- Mahmarian, J. J., L. A. Moyé, et al. (1997). "Nicotine patch therapy in smoking cessation reduces the extent of exercise-induced myocardial ischemia." <u>Journal Of The American College Of Cardiology</u> **30**(1): 125-130.
- Marsh, H. S., C. M. Dresler, et al. (2005). "Safety profile of a nicotine lozenge compared with that of nicotine gum in adult smokers with underlying medical conditions: a 12-week, randomized, open-label study." <u>Clinical Therapeutics</u> **27**(10): 1571-1587.
- Mayer, S. A., J. Y. Chong, et al. (2001). "Delirium from nicotine withdrawal in neuro-ICU patients." Neurology **57**(3): 551-553.
- Mayo, P. R. (2001). "Effect of passive smoking on theophylline clearance in children." <u>Therapeutic Drug Monitoring</u> **23**(5): 503-505.
- McGrath, J., J. W. McDonald, et al. (2009). "Transdermal nicotine for induction of remission in ulcerative colitis [Systematic Review]." <u>Cochrane Database of Systematic Reviews</u>(1).
- McGriff-Lee, N. J., G. Csako, et al. (2005). "Search for predictors of nontherapeutic INR results with warfarin therapy." <u>Annals of Pharmacotherapy</u> **39**(12): 1996-2002.
- Meine, T. J., M. R. Patel, et al. (2005). "Safety and effectiveness of transdermal nicotine patch in smokers admitted with acute coronary syndromes." <u>American Journal of Cardiology</u> **95**(8): 976-978.
- Millican, E. A., P. A. Lenzini, et al. (2007). "Genetic-based dosing in orthopedic patients beginning warfarin therapy." Blood **110**(5): 1511-1515.
- Mitchell, A. A. (1972). "Smoking and warfarin dosage." N Engl J Med 287(22): 1153-1154.
- Miyazaki, S., K. Yoshitani, et al. (2011). "Risk factors of stroke and delirium after off-pump coronary artery bypass surgery." <u>Interact Cardiovasc Thorac Surg</u> **12**(3): 379-383.
- Molander, L., A. Hansson, et al. (2000). "Pharmacokinetics of nicotine in kidney failure." <u>Clinical Pharmacology & Therapeutics</u> **68**(3): 250-260.
- Molyneux, A., S. Lewis, et al. (2003). "Clinical trial comparing nicotine replacement therapy (NRT) plus brief counselling, brief counselling alone, and minimal intervention on smoking cessation in hospital inpatients." Thorax **58**(6): 484-488.
- Muhlhauser, I., H. J. Cuppers, et al. (1984). "Smoking and insulin absorption from subcutaneous tissue." Br Med J (Clin Res Ed) **288**(6434): 1875-1876.
- Mungall, D. R., T. M. Ludden, et al. (1985). "Population pharmacokinetics of racemic warfarin in adult patients." J Pharmacokinet Biopharm **13**(3): 213-227.
- Murray, R. P., W. C. Bailey, et al. (1996) "Safety of nicotine polacrilex gum used by 3,094 participants in the Lung Health Study. Lung Health Study Research Group." Chest, 438-445.
- Murray, R. P., J. E. Connett, et al. (2009). "Does nicotine replacement therapy cause cancer? Evidence from the Lung Health Study." <u>Nicotine Tob Res</u> **11**(9): 1076-1082.
- Nathisuwan, S., P. Dilokthornsakul, et al. (2011). "Assessing evidence of interaction between smoking and warfarin: a systematic review and meta-analysis." CHEST 139(5): 1130-1139.

- Nicholson, J. M. and D. B. Rolfson (2006). "Tobacco withdrawal and post-operative delirium." <u>Canadian Journal of Geriatrics</u> **9**(4): 135-138.
- Nikfar, S., S. Ehteshami-Ashar, et al. (2010). "Systematic Review and Meta-Analysis of the Efficacy and Tolerability of Nicotine Preparations in Active Ulcerative Colitis." <u>Clinical Therapeutics</u> **32**(14): 2304-2315.
- Nitenberg, A. and I. Antony (1999). "Effects of nicotine gum on coronary vasomotor responses during sympathetic stimulation in patients with coronary artery stenosis." Journal of Cardiovascular Pharmacology **34**(5): 694-699.
- Olson, L. C., D. Hong, et al. (2009). "A Transdermal Nicotine Patch Is Not Effective for Postoperative Pain Management in Smokers: A Pilot Dose-Ranging Study."

 <u>Anesthesia and Analgesia</u> **109**(6): 1987-1991.
- Ottervanger, J. P., J. M. Festen, et al. (1995). "Acute myocardial infarction while using the nicotine patch." Chest **107**(6): 1765-1766.
- Ouimet, S., B. P. Kavanagh, et al. (2007). "Incidence, risk factors and consequences of ICU delirium." <u>Intensive Care Med</u> **33**(1): 66-73.
- Paciullo, C. A., M. R. Short, et al. (2009). "Impact of nicotine replacement therapy on postoperative mortality following coronary artery bypass graft surgery." <u>The Annals Of Pharmacotherapy</u> **43**(7): 1197-1202.
- Pamboukian, S. V., I. Nisar, et al. (2008). "Factors associated with non-adherence to therapy with warfarin in a population of chronic heart failure patients." <u>Clinical Cardiology</u> **31**(1): 30-34.
- Panos, N. G., E. P. Tesoro, et al. (2010). "Outcomes associated with transdermal nicotine replacement therapy in a neurosurgery intensive care unit." <u>American Journal of Health-System Pharmacy</u> **67**(16): 1357-1361.
- Pullan, R. D., J. Rhodes, et al. (1994). "Transdermal nicotine for active ulcerative colitis." <u>The</u> New England Journal Of Medicine **330**(12): 811-815.
- Puura, A. I. E., M. G. F. Rorarius, et al. (1998). "Does abstinence from smoking or a transdermal nicotine system influence atracurium-induced neuromuscular block?" Anesthesia and Analgesia **87**(2): 430-433.
- Rao, J. K. (1996). "Smoking cessation and theophylline toxicity in an elderly patient with emphysema." P and T 21(8): 432-434+448.
- Rigotti, N. A., J. H. Arnsten, et al. (2000). "Smoking by patients in a smoke-free hospital: prevalence, predictors, and implications." <u>Preventive Medicine</u> **31**(2 part 1): 159-166.
- Ropchan, G. V., A. J. Sanfilippo, et al. (1997). "Aortic dissection and use of the nicotine patch: A case involving a temporal relationship." <u>Canadian Journal of Cardiology</u> **13**(5): 525-528.
- Rosin, R. A., M. D. Levine, et al. (2001). "Transdermal nicotine for agitation in dementia." <u>The American Journal of Geriatric Psychiatry</u> **9**(4): 443-444.
- Roth, M. T. and E. C. Westman (2002). "Asthma exacerbation after administration of nicotine nasal spray for smoking cessation." Pharmacotherapy **22**(6): 779-782.
- Sandborn, W. J., W. J. Tremaine, et al. (1997). "Transdermal nicotine for mildly to moderately active ulcerative colitis. A randomized, double-blind, placebo-controlled trial." Annals of Internal Medicine **126**(5): 364-371.
- Seder, D. B., J. M. Schmidt, et al. (2011). "Transdermal Nicotine Replacement Therapy in Cigarette Smokers with Acute Subarachnoid Hemorrhage." <u>Neurocritical Care</u> **14**(1): 77-83.
- Shi, Y., W. M. Hooten, et al. (2011). "Effects of smoking cessation on pain in older adults." Nicotine Tob Res **13**(10): 919-925.
- Soreide, E., H. Holst-Larsen, et al. (1995). "The effects of chewing gum on gastric content prior to induction of general anesthesia." <u>Anesth Analg</u> **80**(5): 985-989.

- Tanus-Santos, J. E., J. C. Y. Toledo, et al. (2001). "Cardiovascular effects of transdermal nicotine in mildly hypertensive smokers." <u>American Journal of Hypertension</u> **14**(7): 610-614.
- The University of Illinois at Chicago (1999). "Cigarette smoking: Its effects on warfarin dosing and the pk of warfarin enantiomers." Formulary **34**(10): 873-874.
- Thomas, G. A., J. Rhodes, et al. (1996). "Transdermal nicotine compared with oral prednisolone therapy for active ulcerative colitis." <u>European Journal Of Gastroenterology & Hepatology</u> **8**(8): 769-776.
- Turan, A., P. F. White, et al. (2008). "Transdermal nicotine patch failed to improve postoperative pain management." <u>Anesthesia and Analgesia</u> **107**(3): 1011-1017.
- Tzivoni, D., A. Keren, et al. (1998). "Cardiovascular safety of transdermal nicotine patches in patients with coronary artery disease who try to quit smoking." <u>Cardiovascular Drugs</u> and Therapy **12**(3): 239-244.
- Usuki, K., T. Kanekura, et al. (1998) "Effects of nicotine on peripheral cutaneous blood flow and skin temperature." <u>Journal of Dermatological Science</u>, 173-181.
- Van Rompaey, B., M. M. Elseviers, et al. (2009). "Risk factors for delirium in intensive care patients: A prospective cohort study." Critical Care **13**(3).
- W-Dahl, A. and S. Toksvig-Larsen (2007). "No delayed bone healing in Swedish male oral snuffers operated on by the hemicallotasis technique: a cohort study of 175 patients." Acta Orthopaedica **78**(6): 791-794.
- Wagena, E. J., M. P. A. Zeegers, et al. (2003). "Benefits and risks of pharmacological smoking cessation therapies in chronic obstructive pulmonary disease." <u>Drug Safety</u> **26**(6): 381-403.
- Wahed, M., J. R. Goodhand, et al. (2011). "Tobacco dependence and awareness of health risks of smoking in patients with inflammatory bowel disease." <u>European Journal of</u> Gastroenterology & Hepatology **23**(1): 90-94.
- Warner, J. G., Jr. and W. C. Little (1994). "Myocardial infarction in a patient who smoked while wearing a nicotine patch." <u>Annals Of Internal Medicine</u> **120**(8): 695.
- Weiner, B., P. A. Faraci, et al. (1984). "Warfarin dosage following prosthetic valve replacement: effect of smoking history." Drug Intell Clin Pharm **18**(11): 904-906.
- Whiss, P. A., T. H. Lundahl, et al. (2000). "Acute effects of nicotine infusion on platelets in nicotine users with normal and impaired renal function." <u>Toxicology and Applied Pharmacology</u> **163**(2): 95-104.
- Whitley, H. P., J. D. Fermo, et al. (2007). "Effect of patient-specific factors on weekly warfarin dose." Ther Clin Risk Manag **3**(3): 499-504.
- Willmer, K. A. and V. Bell (2003). "Use of nicotine replacement therapy early in recovery post-acute myocardial infarction to aid smoking cessation." <u>British Journal of Cardiology</u> **10**(3): 212-213.
- Working Group for the Study of Transdermal Nicotine in Patients with Coronary artery disease (1994). "Nicotine replacement therapy for patients with coronary artery disease. Working Group for the Study of Transdermal Nicotine in Patients with Coronary artery disease." Archives Of Internal Medicine **154**(9): 989-995.
- Yagoubian, B., J. Akkara, et al. (2011). "Nicotine nasal spray as an adjuvant analgesic for third molar surgery." <u>Journal of Oral & Maxillofacial Surgery</u> (02782391) **69**(5): 1316-1319.
- Zabaneh, R. I., A. A. Ejaz, et al. (1994). "Nicotine scores again: in-hospital withdrawal." <u>JAMA:</u>

 <u>The Journal Of The American Medical Association</u> **272**(20): 1576-1577.

References for excluded papers

- Afessa, B. and M. T. Keegan (2010). "Critical care support of patients with nicotine addiction." <u>Critical Care</u> **14**(3): 155-155.
- Armstrong, A., R. D. Reid, et al. (2011). "Impact of acute versus stable coronary heart disease on smoking cessation success." <u>Journal of Cardiopulmonary Rehabilitation and Prevention</u> **31**(5).
- Baron, J. A. (1996). "Beneficial effects of nicotine and cigarette smoking: The real, the possible and the spurious." British Medical Bulletin **52**(1): 58-73.
- Bernstein, S. L., P. Bijur, et al. (2011). "A Randomized Trial of a Multicomponent Cessation Strategy for Emergency Department Smokers." <u>Academic Emergency Medicine</u> **18**(6): 575-583.
- Bize, R., R. Stoianov, et al. (2006). "Effectiveness of a low-intensity smoking cessation intervention for hospitalized patients." <u>European Journal of Cancer Prevention</u> **15**(5): 464-470.
- Bock, B. C., B. M. Becker, et al. (2008). "Smoking cessation among patients in an emergency chest pain observation unit: Outcomes of the Chest Pain Smoking Study (CPSS)."

 Nicotine & Tobacco Research **10**(10): 1523-1531.
- Borowitz, J. L. and G. E. Isom (2008). "Nicotine and type 2 diabetes." <u>Toxicological Sciences</u> **103**(2): 225-227.
- Braganza, G., R. Chaudhuri, et al. (2008). "Treating patients with respiratory disease who smoke." Therapeutic Advances In Respiratory Disease **2**(2): 95-107.
- Browman, G. P., G. Wong, et al. (1993). "Influence of cigarette smoking on the efficacy of radiation therapy in head and neck cancer." <u>The New England Journal Of Medicine</u> **328**(3): 159-163.
- Campbell, I. A., R. J. Prescott, et al. (1996). "Transdermal nicotine plus support in patients attending hospital with smoking-related diseases: A placebo-controlled study." Respiratory Medicine **90**(1): 47-51.
- Chen, R. J., Y. S. Ho, et al. (2010). "Long-term nicotine exposure-induced chemoresistance is mediated by activation of Stat3 and downregulation of ERK1/2 via nAChR and beta-adrenoceptors in human bladder cancer cells." <u>Toxicological Sciences: An Official</u> Journal Of The Society Of Toxicology **115**(1): 118-130.
- Cropley, M., A. Theadom, et al. (2008). "The effectiveness of smoking cessation interventions prior to surgery: a systematic review." <u>Nicotine & Tobacco Research: Official Journal Of The Society For Research On Nicotine And Tobacco</u> **10**(3): 407-412.
- Eisenberg, M. J., L. M. Blum, et al. (2010). "The efficacy of smoking cessation therapies in cardiac patients: A meta-analysis of randomized controlled trials." <u>Canadian Journal of Cardiology</u> **26**(2): 73-79.
- Emmons, K. M., M. G. Goldstein, et al. (2000). "The use of nicotine replacement therapy during hospitalization." Annals of Behavioral Medicine **22**(4): 325-329.
- Feeney, G. F. X., A. McPherson, et al. (2001). "Randomized controlled trial of two cigarette quit programmes in coronary care patients after acute myocardial infarction."

 <u>Internal Medicine Journal</u> **31**(8): 470-475.
- Fiore, M. C. (2000). "US Public Health Service clinical practice guideline: treating tobacco use and dependence." <u>Respiratory Care</u> **45**(10): 1200-1262.
- Fonteyn, M. E. (2004). "A nurse led smoking cessation intervention increased cessation rates after hospital admission for coronary heart disease." Evidence Based Nursing 7(2): 46-46
- Fox, K., J. Deanfield, et al. (1984). "The interaction of cigarette smoking and betaadrenoceptor blocker." <u>British Journal of Clinical Pharmacology</u> **17**(SUPPL. 1): 92S-93S.

- Freund, M., E. Campbell, et al. (2009). "Increasing smoking cessation care provision in hospitals: A meta-analysis of intervention effect." <u>Nicotine & Tobacco Research</u> **11**(6): 650-662.
- Gadomski, A. M., J. Gavett, et al. (2011). "Effectiveness of an inpatient smoking cessation program." Journal of Hospital Medicine **6**(1): E1-E8.
- Gadomski, A. M., M. Stayton, et al. (2010). "Implementing a Smoke-free Medical Campus: Impact on Inpatient and Employee Outcomes." <u>Journal of Hospital Medicine</u> **5**(1): 51-54.
- Gothe, B., K. P. Strohl, et al. (1985). "Nicotine: a different approach to treatment of obstructive sleep apnea." <u>Chest</u> **87**(1): 11-17.
- Gourlay, S. (1994). "The pros and cons of transdermal nicotine therapy." <u>Medical Journal of Australia</u> **160**(3): 152-157+159.
- Gratziou, C. (2009). "Respiratory, cardiovascular and other physiological consequences of smoking cessation." <u>Current Medical Research and Opinion</u> **25**(2): 535-545.
- Hall, S. M. (2007). "Nicotine Interventions with Comorbid Populations." <u>American Journal of Preventive Medicine</u> **33**(6S1): s406-s413.
- Hand, S., S. Edwards, et al. (2002). "Controlled trial of three weeks nicotine replacement treatment in hospital patients also given advice and support." Thorax **57**(8): 715-718.
- Hawkshaw, B. A. and Y. Zuo (2005). "Audit of prescribed nicotine replacement therapy to hospital inpatients who smoke." The Medical Journal Of Australia 182(1): 43-44.
- Hayes, R. B., S. Dunsiger, et al. (2010). "The influence of quality of life and depressed mood on smoking cessation among medically ill smokers." <u>Journal of Behavioral Medicine</u> **33**(3): 209-218.
- Hays, J. T. (2000). "Tobacco dependence treatment in patients with heart and lung disease: implications for intervention and review of pharmacological therapy." <u>Journal of</u> Cardiopulmonary Rehabilitation **20**(4): 215-223.
- Hunsballe, J. M., S. Rittig, et al. (2001). "Smokeless nicotinergic stimulation of vasopressin secretion in patients with persisting nocturnal enuresis and controls." <u>Scandinavian</u> Journal of Urology and Nephrology **35**(2): 117-121.
- John, U., C. Meyer, et al. (2009). "Nicotine dependence criteria and nicotine withdrawal symptoms in relation to pain among an adult general population sample." <u>European Journal of Pain</u> **13**(1): 82-88.
- Katz, D. A., F. M. Tang, et al. (2011). "Prevalence and correlates of smoking cessation pharmacotherapy in hospitalized smokers with acute myocardial infarction." <u>American Heart Journal</u> **162**(1): 74-80.
- Kottke, T. E. (1993). "Smoking cessation therapy for the patient with heart disease." <u>Journal Of The American College Of Cardiology</u> **22**(4): 1168-1169.
- Labbate, L. A. (1992). "'Nicotine cessation, mania and depression': Correction." <u>The</u> American Journal of Psychiatry **149**(9): 1287.
- Ludvig, J., B. Miner, et al. (2005). "Smoking cessation in patients with coronary artery disease." <u>American Heart Journal</u> **149**(4): 565-572.
- McKee, M., A. Gilmore, et al. (2003). "Smoke free hospitals Withdrawal from cigarettes should not be confused with withdrawal from nicotine." <u>British Medical Journal</u> **327**(7418): 811-811.
- Mohiuddin, S. M., A. N. Mooss, et al. (2007). "Intensive smoking cessation intervention reduces mortality in high-risk smokers with cardiovascular disease." Chest 131(2): 446-452.
- Molyneux, A. (2004). "Nicotine replacement therapy." <u>British Medical Journal</u> **328**(7437): 454-456.
- Molyneux, A., S. Lewis, et al. (2001) "A clinical trial of the effect of minimal intervention, counselling, or counselling with nicotine replacement therapy (NRT) on smoking

- cessation in hospital inpatients [abstract]." <u>American Journal of Respiratory and Critical Care Medicine</u>, A357.
- Munafo, M., N. Rigotti, et al. (2001). "Interventions for smoking cessation in hospitalised patients: a systematic review." <u>Thorax</u> **56**(8): 656-663.
- Ohare, J. D. G. (1993). "Nicotine Substitutes for Hospital Patients Who Smoke." <u>British Medical Journal</u> **306**(6880): 796-796.
- Padula, C. and C. Willey (1993). "Tobacco withdrawal in CCU patients." <u>Dimensions of critical care nursing: DCCN</u> **12**(6): 305-312.
- Pbert, L. (2006). "Nurse-Conducted Smoking Cessation in Patients With COPD, Using Nicotine Sublingual Tablets and Behavioral Support." CHEST **130**(2): 314-316.
- Pine, D. S. and J. Hatterer (1994). "Transdermal nicotine after smoking cessation." <u>The American Journal of Psychiatry</u> **151**(4): 624.
- Quist-Paulsen, P., P. S. Bakke, et al. (2005). "Predictors of smoking cessation in patients admitted for acute coronary heart disease." <u>European Journal of Cardiovascular Prevention & Rehabilitation</u> **12**(5): 472-477.
- Reid, R., A. Pipe, et al. (2003). "Stepped care approach to smoking cessation in patients hospitalized for coronary artery disease." <u>Journal of Cardiopulmonary Rehabilitation</u> **23**(3): 176-182.
- Reid, R. D., D. A. Aitken, et al. (2011). "Randomized trial of an automated telephone followup system for smoking cessation in smokers with CHD." <u>Canadian Journal of</u> Cardiology **27**(5 SUPPL. 1).
- Reid, R. D., A. Armstrong, et al. (2010). "Varenicline Versus Transdermal Nicotine Patch for Smoking Cessation in Patients with Coronary Heart Disease: A Pilot Randomized Trial." <u>Canadian Journal of Cardiology</u> **26**: 53D-53D.
- Rigotti, N., M. R. Munafo', et al. (2009). "Interventions for smoking cessation in hospitalised patients [Systematic Review]." <u>Cochrane Database of Systematic Reviews</u>(1).
- Rigotti, N. A., J. H. Arnsten, et al. (1999). "The use of nicotine-replacement therapy by hospitalized smokers." <u>American Journal of Preventive Medicine</u> **17**(4): 255-259.
- Rigotti, N. A., M. R. Munafo, et al. (2007). "Interventions for smoking cessation in hospitalised patients (Withdrawn Paper. 2007, art. no. CD001837)." <u>Cochrane</u> Database of Systematic Reviews(3): 1837-1837.
- Rigotti, N. A., M. R. Munafo, et al. (2008). "Smoking cessation interventions for hospitalized smokers A systematic review." <u>Archives of Internal Medicine</u> **168**(18): 1950-1960.
- Rigotti, N. A., A. N. Thorndike, et al. (2006). "Bupropion for smokers hospitalized with acute cardiovascutar disease." <u>American Journal of Medicine</u> **119**(12): 1080-1087.
- Simon, J. A., T. P. Carmody, et al. (2003). "Intensive smoking cessation counseling versus minimal counseling among hospitalized smokers treated with transdermal nicotine replacement: a randomized trial." <u>The American Journal Of Medicine</u> **114**(7): 555-562.
- Stead, L. and T. Lancaster (2005). "Nicotine replacement therapy for smoking cessation: Cochrane systematic review." <u>International Journal of Epidemiology</u> **34**(5): 1001-1002.
- Strassmann, R., B. Bausch, et al. (2009). "Smoking cessation interventions in COPD: a network meta-analysis of randomised trials." The European Respiratory Physiology 34(3): 634-640.
- Unkle, D. W. and A. J. Ricketti (2011). "Nicotine replacement therapy in critically ill patients and the long-range risks of comfortable inaction." <u>Critical Care Medicine</u> **39**(7): 1824-1826.
- Van der Klauw, M. M., E. Van, et al. (1996). "Vasculitis attributed to the nicotine patch (Nicotinell)." <u>British Journal of Dermatology</u> **134**(2): 361-364.

- Weiss, R. D. (1996). "Nicotine toxicity misdiagnosed as lithium toxicity." <u>The American Journal of Psychiatry</u> **153**(1): 132.
- Wiggers, L. C., E. M. Smets, et al. (2003). "Smoking cessation interventions in cardiovascular patients." <u>European Journal Of Vascular And Endovascular Surgery: The Official Journal Of The European Society For Vascular Surgery</u> **26**(5): 467-475.
- Wolfenden, L., E. Campbell, et al. (2008). "Helping hospital patients quit: what the evidence supports and what guidelines recommend." <u>Preventive Medicine</u> **46**(4): 346-357.

Additional references

- Anderson, K. L., K. E. Pinkerton, et al. (2004). "Antinociception induced by chronic exposure of rats to cigarette smoke." <u>Neuroscience Letters</u> **366**(1): 86-91.
- Balfour, D., N. Benowitz, et al. (2000). "Diagnosis and treatment of nicotine dependence with emphasis on nicotine replacement therapy A status report." <u>European Heart</u> Journal **21**(6): 438-445.
- Benowitz, N. L. (2008). "Nicotine and postoperative management of pain." <u>Anesthesia and</u> Analgesia **107**(3): 739-741.
- Benowitz, N. L. and S. G. Gourlay (1997). "Cardiovascular toxicity of nicotine: implications for nicotine replacement therapy." <u>Journal Of The American College Of Cardiology</u> **29**(7): 1422-1431.
- Biala, G., B. Budzynska, et al. (2005). "Naloxone precipitates nicotine abstinence syndrome and attenuates nicotine-induced antinociception in mice." Pharmacol Rep 57(6): 755-760.
- Fishbain, D. A., J. E. Lewis, et al. (2007). "Variables associated with current smoking status in chronic pain patients." <u>Pain Medicine</u> **8**(4): 301-311.
- Ford, C. L. and J. A. Zlabek (2005). "Nicotine replacement therapy and cardiovascular disease." Mayo Clinic Proceedings. Mayo Clinic **80**(5): 652-656.
- Galen, K., K. M. Lurk, et al. (2011). "Transdermal Nicotine Replacement Therapy Safety in Patients With Cardiovascular Disease." <u>Hospital Pharmacy</u> **46**(10): 769-773.
- Goldshield Group Limited (2010). "Summary of Product Characteristics for Marevan (Warfarin) 0.5mg Tablets." <u>electronic Medicines Compendium (eMC)</u> Available online http://www.medicines.org.uk/EMC/medicine/21561/SPC/Marevan+0.5mg+Tablets/.
- Hooten, W. M., Y. Shi, et al. (2011). "The effects of depression and smoking on pain severity and opioid use in patients with chronic pain." Pain **152**(1): 223-229.
- Hooten, W. M., C. O. Townsend, et al. (2009). "Effects of Smoking Status on Immediate Treatment Outcomes of Multidisciplinary Pain Rehabilitation." <u>Pain Medicine</u> **10**(2): 347-355.
- Hooten, W. M., K. S. Vickers, et al. (2011). "Smoking Cessation and Chronic Pain: Patient and Pain Medicine Physician Attitudes." Pain Practice **11**(6): 552-563.
- Jamner, L. D., S. S. Girdler, et al. (1998). "Pain inhibition, nicotine, and gender." <u>Exp Clin</u> Psychopharmacol **6**(1): 96-106.
- Joseph, A. M. (1996). "Nicotine replacement therapy for cardiac patients." <u>American Journal of Health Behavior</u> **20**(5): 261-269.
- Joseph, A. M. and S. S. Fu (2003). "Safety issues in pharmacotherapy for smoking in patients with cardiovascular disease." <u>Progress in Cardiovascular Diseases</u> **45**(6): 429-441.
- Ludvig, J., B. Miner, et al. (2005). "Smoking cessation in patients with coronary artery disease." <u>American Heart Journal</u> **149**(4): 565-572.

- McRobbie, H. and P. Hajek (2001). "Nicotine replacement therapy in patients with cardiovascular disease: guidelines for health professionals." <u>Addiction</u> **96**(11): 1547-1551.
- Myers, K., P. Hajek, et al. (2011). "Stopping Smoking Shortly Before Surgery and Postoperative Complications: A Systematic Review and Meta-analysis." <u>Arch Intern Med</u>: [Epub ahead of print].
- Pipe, A. L. P. A. L., M. J. Eisenberg, et al. (2011). "Smoking Cessation and the Cardiovascular Specialist: Canadian Cardiovascular Society Position Paper." <u>Canadian Journal of Cardiology</u> **27**(2): 132-137.
- Pisinger, C., P. Wennike, et al. (1999). "Nicotine replacement therapy in patients with coronary heart disease Recommendations for effective use." <u>Cns Drugs</u> **12**(2): 99-110
- Warner, M. A., K. P. Offord, et al. (1989). "Role of preoperative cessation of smoking and other factors in postoperative pulmonary complications: a blinded prospective study of coronary artery bypass patients." <u>Mayo Clin Proc</u> **64**(6): 609-616.

CHAPTER 2

Effects of nicotine use and effects of tobacco withdrawal in patients with mental illness

INTRODUCTION

The main hypothesis for why smoking rates are exceptionally high in people with mental health illness is that they smoke to alleviate some of the symptoms associated with their illness (Aubin et al 2012). The concern is therefore that when such patients stop smoking, either of their own accord or because they are forced to abstain, their functioning may deteriorate (Aubin 2009; Hughes 1993).

There is also a specific concern that concurrent stopping smoking may undermine the efficacy of treatments for patients with alcohol and drug addictions.

Finally, smoking affects the speed with which a number of psychiatric drugs are metabolised and stopping smoking may lead to an increase in drug side effects (Kroon 2007).

Below we present data from 92 studies concerning the effects of abstinence and of stopsmoking treatments on psychiatric symptoms and psychiatric medications, and also on the effects of smoking cessation on treatment outcome of other drug dependencies. The material is organised into the following sections:

- 1. Section 1: Effects of tobacco abstinence and effects of stop-smoking medications on mental health
- 2. Section 2: Effects of tobacco abstinence on psychiatric medications
- 3. Section 3: Effects of smoking cessation on the outcome of other substance abuse treatment;
- 4. Section 4: Effects of smoke free policy on behaviour and psychiatric symptoms of psychiatric in-patients.

A brief interpretative summary of findings is provided at the end of each section, and evaluation and evidence statements are at the end of the Chapter.

SECTION 1: EFFECTS OF SMOKING CESSATION AND EFFECTS OF NRT ON PSYCHIATRIC SYMPTOMS

We found literature concerning the impact of stopping smoking on several conditions, including post-traumatic stress disorder, schizophrenia, and depression. We review the studies concerning these three conditions separately, and cover systematic reviews of the topic at the end. Twenty-nine studies covered in Part 1 are presented in Table 13 below.

Table 13: Summary of studies included in Chapter 2 Section 1

Paper	Study	Population & Setting	Outcomes	Results	Quality &
	Details				Notes

Review 1: Review of effects of nicotine in secondary care

Allen et al (2011)	Randomised double blind placebo	USA 40 smokers with high agitation on admission	Agitated Behaviour Scale (ABS), Overt Aggression Scale, +	ABS score decreased over 24h in both groups. PANSS excited	Quality +
	controlled trial	to a psychiatric ward, received nicotine patch or placebo.	and - Symptom Scale (PANSS); at baseline, 4 and 24 hrs.	component score decreased more in patch group.	
Baker et al (2006)	Randomised controlled trial	Australia 298 psychiatric outpatients with non- acute illness given patch or usual care.	Abstinence, change in symptoms measured with BDI, BPRS, STAI, SF- 12	No changes in BPRS scores. SF-12 and BDI scores lower than baseline in the intervention group at all time points.	Quality + No comparison of quitters vs. smokers
Banham & Gilbody (2010)	Systematic Review	Included 9 papers, from 8 RCTs examining the efficacy of smoking cessation interventions for people with severe mental health illness	Abstinence from smoking and data regarding psychiatric symptoms were also extracted	Psychiatric symptoms were largely not different between intervention and control groups	Quality + Does not analyse effects of abstinence
Benazzi & Mazzoli (1994)	Case study	Italy 40-year old man with a history of psychotic illness		Presented with psychosis following smoking cessation	Quality -
Blalock et al (2008)	Prospective cohort study	USA 21 depressed smokers on patch + behavioural counselling or mood management counselling	Abstinence (CO validated) and PANSS and BDI to measure psychiatric symptoms	9 patients quit and showed significant improvement in the PANSS positive symptoms score and BDI	Quality + (- in terms of study design, but + in terms of usefulness of data)
Bock et al (1996)	Case studies	USA Three women who developed significant depression following smoking cessation	, .		Quality -
Dalak et al (1999)	Randomised double blind cross over study	USA 10 smokers with schizophrenia given 22mg or placebo patch over 2-days. They could smoke ad lib. 5-day wash out	Blood nicotine levels, CO, psychiatric symptoms, withdrawal symptoms	Patch use reduced CO by 15%. No effect on psychiatric symptoms.	Quality +
Evins et al (2001)	Randomised controlled trial	USA 18 outpatients with schizophrenia used either bupropion or placebo with a 12-week group CBT intervention	Abstinence and change in psychiatric symptoms	BPRS scores decreased on bupropion and increased on placebo. Depressive symptoms improved on bupropion.	Quality +
Evins et al (2005a and 2005b) 2 papers related to the same study	Randomised controlled trial	USA 53 smokers with schizophrenia. 12-week CBT plus bupropion or placebo.	Abstinence and change in psychiatric symptoms. 2005b reports on tests of cognitive functioning.	Greater reductions in PANSS depressive and cognitive subscales in bupropion group. No deterioration on cognitive measures.	Quality +
Evins et al (2007)	Randomised placebo	USA 51 smokers with	Abstinence (CO validated) and	No effect on abstinence or psychiatric symptoms	Quality +

Review 1: Review of effects of nicotine in secondary care

	controlled	schizophrenia on	psychiatric		
	trial	nicotine patch and	symptoms		
		allocated to 12-week bupropion or placebo			
Fatima et al (2005)	Randomised cross over trial	10 outpatients with schizophrenia or schizoaffective disorder given bupropion or placebo for 21 days	Abstinence (CO validated) and psychiatric symptoms	A non-significant reduction in CO levels, no effect on psychiatric symptoms	Quality +
Gallagher et al (2007)	Randomised controlled trial	USA 181 patients with schizophrenia and other severe illnesses. Contingent reinforcement (CR), CR plus NRT; or self- quitting.	CO validated abstinence and psychiatric symptoms (Brief Symptom Inventory BSI. Followed up at 36 weeks	No effect on abstinence or BSI.	Quality +
George (2000)	Randomised controlled trial	USA 45 smokers with schizophrenia, nicotine patches plus group treatment programme (GTP) for patients with schizophrenia or standard GTP.	Abstinence rates and psychiatric symptoms measured by AIMS, BDI, PANSS, and WEPS	No effect on abstinence. Patients in the specialist GTP had lower PANSS negative symptom scores.	Quality +
George et al (2002)	Randomised placebo controlled trial	USA 32 patients with schizophrenia or schizoaffective disorder received bupropion or placebo	Abstinence (CO validated) at 6-months. Psychiatric symptoms: PANSS, BDI, AIMS, WEPS.	Abstinence higher in bupropion group. No effect on positive PANSS score, but decreases in negative symptoms greater on bupropion	Quality +
George et al (2008)	Randomised controlled trial	USA 58 outpatients with schizophrenia or schizoaffective disorder received 10 week bupropion + patch, or placebo + patch	Abstinence (CO validated) and psychiatric symptoms (PANSS and BDI)	Significant effect on abstinence. No effects of abstinence on psychiatric symptoms.	Quality +
Hill & Chang (2007)	Case series	USA 9 psychiatric outpatients in group- based CBT or group based CBT plus NRT	BDI at baseline and monthly for 3 months	No effect on cigarette consumption or BDI	Quality -
Jenkusky 1993	Case study	USA 27-year-old woman with schizoaffective disorder admitted with anxiety, agitation and nausea		Wore a nicotine patch whilst smoking	Quality -
Lundberg et al (2004)	Case studies	USA 5 patients with obsessive-compulsive disorder treated with NRT gum for 8 weeks	Yale-Brown Obsessive- Compulsive Scale (YBOCS)	4 patients showed improvement, 3 reported mild side effects of the gum	Quality -
McFall et al (2005)	Randomised controlled	USA 66 smokers with PTSD	Abstinence (CO validated), PTSD	No changes in symptoms and no differences	Quality +

Review 1: Review of effects of nicotine in secondary care

	trial	received intervention	checklist and Becks	between smokers and	
		by PTSD physicians or	Depression	abstainers	
		referral to smoking	Inventory (BDI) at		
		cessation clinic	6 and 9 months		
McFall et al	Randomised	USA	Abstinence (CO	Abstinence rates higher	Quality ++
(2010)	controlled	943 smokers with PTSD	validated); PTSD	in intervention group. At	
	trial	received intervention	symptoms;	18 months reductions in	
		by PTSD physicians or	depressive	PTSD and depressive	
		referral to smoking	symptoms	symptoms in both	
		cessation clinic		groups.	0 111
Moadel et al	Case study	USA	He required	He was provided with a	Quality -
(1999)		62-year-old man with	regular cystoscopy	14 mg patch to wear on	
		depression and anxiety	and before each	the day of the procedure and was less anxious	
		and bladder cancer.	procedure he	and was less anxious	
		Smoked a pack of	would get very		
Scharf 2009	Case studies	cigarettes a day. Canada	anxious.	Successfully helped to	Ovality
3CHari 2009	Case studies	3 psychiatric inpatients,		stop smoking with 21mg	Quality -
		heavy smokers		nicotine patches	
Smith et al (2002)	Randomised	USA	Psychiatric	Negative symptom	Quality ++
31111111 et al (2002)	cross over	30 patients with	symptoms PANSS,	scores raised after	Quality ++
	study	schizophrenia: (1) high	SANS	overnight abstinence	
	study	nicotine cigarettes (2)	JANJ	and decreased after	
		denicotinized cigarettes		smoking either type of	
		(3) active nasal spray		cigarette	
		(4) placebo nasal spray,		cigarette	
		all after overnight			
		abstinence			
Thorsteinsson et	Randomised	USA	HAM-D, BDI,	Mood rating decreased	Quality +
al (2001)	controlled	38 patients with a	Profile of Mood	over time for abstainers.	
, ,	trial	history of major	States (POMS) and	Placebo users had	
		depressive disorder on	tobacco	greater decrease in	
		patch or placebo for 2-	withdrawal	POMS scores	
		weeks. Followed by all	symptoms.		
		on placebo for 8 days.			
Tsoi et al (2010)	Systematic	Included 21 RCTs of	Abstinence rates	No significant	Quality +
	Reviews	smoking cessation or	(Russell standard),	differences in positive or	
		reduction in smokers	changes in	negative symptoms or	No .
		with schizophrenia or	psychiatric	depressive symptoms.	comparison of abstainers
		schizoaffective disorder	symptoms and		vs. smokers
			adverse events		
Weiner et al	Randomised	USA	Abstinence (CO	No difference between	Quality -
(2011)	controlled	9 patients with	validated) and	groups	
	trial	schizophrenia were	changes in		Tiny
		received varenicline or	psychiatric		sample
		placebo for 12 weeks.	symptoms (BPRS).		
Williams et al	Case studies	USA		1 patient could not	Quality -
(2004)		12 patients with		tolerate spray, most	
		schizophrenia using		used maximum dose	
AARII	<u> </u>	nicotine nasal spray	AL .: /22	without problems	0 10
Williams et al	Randomised	USA	Abstinence (CO	No difference in BDI or	Quality +
(2010)	controlled	87 patients with	validated) and	PANSS by treatment	
	trial	schizophrenia in high or	psychiatric	group or by abstinence	
		low intensity treatment	symptoms (BDI,		
		for 6 months	PANSS)		

PATIENTS WITH POST TRAUMATIC STRESS DISORDER

McFall et al (2005, RCT [+]) randomised 66 patients with Post-traumatic Stress Disorder (PTSD) to a smoking cessation intervention delivered by PTSD physicians (N=33) or a referral to a smoking cessation clinic (N=33). The latter group was meant to act as the control. Overall there were no significant changes in PTSD checklist scores or Becks Depression Inventory (BDI) from baseline to 6 and 9 months follow-up, and no difference between smokers and abstainers.

McFall et al (2010, RCT [++]) randomised 943 PTSD smokers to a smoking cessation intervention, including stop-smoking medications, delivered by PTSD physicians (N=472) or a referral to a smoking cessation clinic (N=471). Twelve month abstinence rates were higher in the physician-delivered treatment group (8.9%) versus the control (4.5%), OR=2.26 (CI: 1.30-3.91). At 18 months both abstainers (n=63) and smokers (n=880) showed significant reductions in severity of PTSD and depressive symptoms. Only the change in depressive symptoms was significantly different between the groups with non-quitters worsening slightly (p=0.03). The proportion of people with SAEs did not differ between abstainers (41%) and smokers (47%, p=0.39). Only a fraction of these (2%) were considered potentially related to the study, the breakdown for abstainers and smokers is not provided.

PATIENTS WITH SCHIZOPHRENIA OR SCHIZOAFFECTIVE DISORDER

Allen et al (2011, RCT [+]) randomised 40 patients with acute schizophrenia with a significant level of agitation hospitalised in a smoke-free hospital to 21mg nicotine (n=20) or placebo patches (n=20). Agitation score, Overt Aggression Scale, Positive and Negative Symptoms Scale (PANSS) excited component subscale, and Richmond Agitation-Sedation Scale were administered at baseline, 4 and 24 hours later. The ABS score decreased in all patients over 24 hours (p=0.055). The decrease in PANSS score was greater in the patch vs. placebo group (p=0.01). There were no significant differences on the other scales.

Baker et al (2006, RCT [+]) randomised 298 psychiatric outpatients with non-acute illness to motivational interviewing plus 21mg patch or usual care. The intervention had no effect on smoking status. The mental health component SF-12 (p<0.001) and BDI (p<0.001) scores were significantly lower than baseline in both groups at all time points with no differences between groups. Changes by smoking status were not reported.

Dalack et al (1999, RCT [+]) studied 19 outpatients in a cross over trial. Following one day of ad libitum smoking they were randomised to 3 days of abstinence (spent at a research centre) wearing 22mg nicotine patch or placebo. There were no significant differences in numerous measures between the conditions. Repeated measures ANOVA showed an interaction between Abnormal Involuntary Movement Score (AIMS), patch type and day of abstinence. AIMS score differed significantly between patch groups at day 2 (p<0.02). Scores decreased during placebo use and increased during patch use.

Evins et al (2001, RCT [+]) recruited 18 outpatients with schizophrenia to a 12-week group-based smoking cessation intervention where they were randomized to receive either bupropion (n=9) or placebo (n=9). *Brief Psychiatric Rating Scale (BPRS)* scores decreased in bupropion users and increased in placebo users (p=0.03) over the treatment period. A similar change was seen in the Hamilton Depression Rating Scale (*HAM-D*) scores (p<0.01), showing an improvement in depressive symptoms among bupropion users. The placebo

group showed worsening depressive symptoms, although this was only significant at week 14 (p=0.002). No data are provided on the change in symptoms by smoking status.

Evins et al (2005a and 2005b, RCT [+]) randomised 53 patients to a 12-week group CBT intervention and either bupropion (n=25) or placebo (n=28). Abstinence rates were higher in the bupropion group at the end of treatment (4/25 vs. 0/28, p = 0.043). The bupropion group had greater reductions in the PANSS depressive (p=0.017) and cognitive (p=0.029) subscales that the placebo group. Nine patients achieved abstinence for 7-days and this was associated with better recall compared to those who continued to smoke (p=0.038). There was no deterioration on any cognitive measures, although there was a slowing of motor speed, as measured by finger tapping (p=0.003).

Evins et al (2007, RCT [+]) randomly allocated 51 patients with schizophrenia who wanted to quit smoking, to a 12-week course of bupropion (n=25) or placebo (n=26) in addition to CBT and nicotine patch. Barnes Akathisia Scale (BAS) scores were significantly improved in the intervention group (p=0.005). Otherwise the intervention had no effect on abstinence, and there were no differences in symptom scores between abstainers and smokers or between medication groups. There were no serious adverse events (SAEs) reported.

Fatima et al (2005, cross over trial, [+]) enrolled 10 patients into a randomised cross-over trial to use bupropion or placebo for 21 days. Patients were not instructed to quit. Bupropion use led to a non-significant reduction in carbon monoxide levels. There were no significant changes in numerous measures of psychiatric symptoms by treatment group.

Gallagher et al (2007, RCT [+]) randomly allocated 181 patients with schizophrenia and other severe mental health illnesses to (1) contingent reinforcement (CR); (2) CR plus NRT; (3) self quitting. All groups received treatment for 16 weeks and were followed up at 36 weeks. No significant difference in abstinence rates was seen between the groups, and there was no significant change in Brief Symptom Inventory (BSI) over time within and between groups. The results were similar for abstainers versus smokers (data not reported).

George et al (2000, RCT [+]) randomly allocated 45 patients to a specialized group treatment programme (GTP) (n=28) or a standard GTP (n=17). All patients received nicotine patches. The intervention had no effect on abstinence rates, but GTP was associated with lower PANSS negative symptom scores (p<0.05). Data are not presented by smoking cessation outcome.

George et al (2002, RCT [+]) randomised 32 patients with schizophrenia or schizoaffective disorder to a 10-week course of bupropion (n=16) or placebo (n=16). Abstinence rates were higher in the bupropion group (8/16) compared with placebo (2/16), p<0.05. There were no differences in positive PANSS score, but there was a decrease in negative symptoms in the bupropion group (p<0.05). There were no significant changes in the other scales. The authors do not report on change in symptoms by smoking status.

George et al (2008, RCT [+]) randomised 58 outpatients with schizophrenia or schizoaffective disorder to a 10 week course of bupropion + patch (n=29) or placebo + patch (n=29). There was a difference in abstinence rates between the intervention (8/29) and control (1/29) groups, OR=10.67, (CI: 1.24-91.98). There were no effects of abstinence on psychiatric symptoms. Three patients (1 using bupropion and 2 using placebo) had a psychotic breakdown.

Smith et al (2002, cross over trial, [++]) crossed-over 30 in-patients into (1) high nicotine cigarette (1.9mg) (2) denicotinized cigarette (0.1mg) (3) active nasal spray (NS), and (4) placebo nasal spray after overnight abstinence. Data were collected before and after

patients smoked 2 cigarettes or used NS. The negative symptoms scores were significantly raised, compared with baseline smoking, after overnight abstinence. Smoking either type of cigarette resulted in a decrease in all of the negative symptom measures (p<0.006). However the high nicotine cigarette produced a greater decrease in some of them than the denicotinised cigarette. Active NS increased scores in tests of verbal memory compared with placebo (p<0.05). Neither NS had any other effects.

Weiner et al (2011, RCT [-]) randomised 9 patients to varenicline (n=4) or placebo (n=5) for 12 weeks. Varenicline users had marginally higher activation score than placebo users (p=0.06). There were no serious adverse events reported.

Williams et al (2010, RCT [+]) randomly allocated 87 smokers with schizophrenia or schizoaffective disorder to 24 smoking cessation sessions over 6 months (N=45) or 9 sessions only (N=42). This had no effect on 6-month abstinence rates (7/45 vs. 8/42, p=0.78) or scores of BDI or PANSS (p-values>0.4). Abstinence status had no effect on psychiatric scores either.

CASE STUDIES

Benazzi & Mazzoli (1994, case study [-]) describe a 40-year old man with a history of psychotic illness who presented with psychosis following smoking cessation.

Jenkusky (1993, case study [-]) reports on a 27-year-old woman with schizoaffective disorder who was admitted to a psychiatric service with anxiety and agitation. She also complained of nausea. She was subsequently found to be wearing a nicotine patch and concurrently smoking.

Scharf (2009, case study [-]) presents three cases of psychiatric in-patients who were successfully treated with 21mg patches.

Williams et al (2004, case study [-]) report on 12 patients with schizophrenia who used nicotine nasal spray to hep them quit smoking. Only one patient could not tolerate this treatment and most (n=9) used it at its maximum dose without any adverse effects.

PATIENTS WITH DEPRESSIVE DISORDER

Blalock et al (2008, prospective cohort [+]), in a non-randomised trial, allocated 21 smokers with current depressive disorders to behavioural counselling (n=9) or mood management counselling (n=12). Both groups received 21mg nicotine patches. Nine patients achieved prolonged abstinence and showed an improvement from baseline in the PANSS positive symptoms score (p=0.003) and BDI (p=0.008).

Thorsteinsson et al (2001, RCT [+]) randomised 38 patients with a history of major depressive disorder, not currently treated, to 21mg/24 hr. patch (n=18) or placebo (n=20) for a 2-week treatment period. Change in psychiatric symptoms data are only presented for 24 abstainers (13 patients relapsed and 1 patient in the placebo group developed depression and was withdrawn). Mood improved over time in both groups. Only the POMS scores showed a difference between groups, with the placebo group showing a greater improvement (p<0.05).

CASE STUDIES

Bock et al (1996, case study [-]) report three case studies, all women, who developed significant depression following smoking cessation.

Hill & Chang (2007, case study [-]) report on 9 patients attending a psychiatric outpatient clinic and receiving CBT smoking cessation treatment (n=6) or CBT plus NRT (n=3). Patients in both groups reported reducing their cigarette consumption. Their BDI scores deceased over time, although these changes were not statistically significant.

Lundberg et al (2004, case study [-]) describe five cases of patients with obsessive-compulsive disorder who were treated with nicotine chewing gum for 8 weeks. Four patients showed an improvement in their illness, as measured on the Yale-Brown Obsessive-Compulsive Scale (YBOCS). Three patients reported mild side effects of the gum.

Moadel et al (1999, case study [-]) present a case of a 62 year old male smoker with depression and anxiety who required regular cystoscopy for bladder cancer and who would get very anxious before each procedure. When he was provided with a 14 mg patch to wear on the day of the procedure, he was less anxious.

SYSTEMATIC REVIEWS

Tsoi et al (2010a, systematic review [+]) reviewed 21 RCTs of smoking cessation or reduction in smokers with schizophrenia or schizoaffective disorder. Nine of these trials were relevant to this review and are presented above. The others reported smoking cessation outcomes only. The review focused on the efficacy of stop-smoking interventions rather than on the impact of stopping smoking on mental health status.

Tsoi et al (2010b, systematic review [+]) reviewed 7 studies of bupropion for smoking cessation or reduction. Only 5 could be included in the meta-analysis, the other two (Weiner et al, 2007 and Li et al., 2009) provide abstracts only. The included five trials, described above, showed a marginal effect of bupropion on abstinence at 6-months (Risk Ratio=2.78, CI: 1.02-7.58). Mental state outcomes (positive, negative, and depressive symptoms) from 3 studies could be pooled and compared between bupropion groups and controls. There were no differences in positive, negative, or depressive symptoms. No studies reported seizures. Symptoms such as dry mouth were more frequently reported in the bupropion groups (p<0.05). Mental health outcomes in smokers and abstainers were not compared.

Banham & Gilbody (2010, systematic review [+]) reviewed data from 9 papers, including 8 RCTs, examining the efficacy of smoking cessation interventions for people with severe mental health illness. Psychiatric symptoms did not differ greatly between the intervention and control groups, although data could not be pooled for meta-analyses and no comparison between smokers and abstainers is provided.

INTERPRETATION

Most of the experimental studies reviewed above had methodological problems, including small sample sizes, large numbers of measures, and unclear outcomes. Most of the smoking cessation trials generated very few abstainers and had insufficient power to detect other than large effects. Studies usually only analysed differences between the randomized groups. As most patients across the randomized conditions continued to smoke, such comparisons

were not examining changes in mental health due to abstinence. Some studies however produced interpretable findings.

Regarding PTSD, stopping smoking seems to generate no deterioration of the condition.

Regarding schizophrenia, abstinence from smoking can induce some discomfort acutely and possibly increase agitation. There are a few case reports of smoking cessation coinciding with deterioration in mental health. However, no evidence emerged from experimental studies that stopping smoking leads to the worsening of mental health status in patients who achieve longer-term abstinence. This needs to be considered as a tentative conclusion, as only a few studies analysed such outcomes and these had only small samples of abstainers. It is possible that patients who experienced negative effects of abstinence returned to smoking. Nevertheless, it is reassuring that in the small proportion of patients who do manage to achieve abstinence, no deterioration of mental health was observed.

Regarding depression, there is some evidence that mood improves in patients who manage to stop smoking compared to those who fail in their quit attempt and continue to smoke.

Nicotine patches may decrease agitation in acutely ill smokers hospitalised in smoke-free hospitals, though one study suggested that they may increase involuntary movements, and another reported better mood improvements in successful quitters who used placebo compared to nicotine patches. It should be noted however that anti-psychotic drugs can cause involuntary movements, and it is possible that the effect noted in this one study may be due to the increase in plasma levels of these drugs following smoking cessation.

SECTION 2: EFFECTS OF STOPPING SMOKING ON PSYCHIATRIC MEDICATION

Smoking and stopping smoking have an effect on the metabolism of a number of psychiatric drugs. Below we review the existing literature on the effects of smoking and stopping smoking on benzodiazepines, carbamazepine, chlorpromazine, clozapine, fluphenazine, haloperidol, methadone, olanzapine, perphenazine, quetiapine, selective serotonin reuptake inhibitors (SSRIs), thioridazine, thiothixene, tricyclic antidepressants, zotepine and zuclopenthixol. Experimental studies are presented first, followed by observational and case studies. The review includes 59 studies summarised in Table 14.

Table 14: Summary of studies included in Chapter 2 Section 2

Paper	Study Details	Population & Setting	Outcomes	Results	Quality & Notes
Arnoldi and	Case study	USA	Stopped smoking,	Diagnosis of drug induced	Quality -
Repking		73-year-old Caucasian	was diagnosed	parkinsonism made.	
(2011)		woman taking olanzapine.	with Parkinson's	Olanzapine stopped and	
		Pervious heavy smoker.	Disease (PD).	PD symptoms reduced	
Berecz et al	Prospective	Spain	Plasma	Compared to non-	Quality +
(2003)	cohort study	76 patients (58 smokers)	concentrations of	smokers, smokers had	
		with chronic psychiatric	thioridazine and	significantly lower levels	
		disorders and on a stable	its metabolites	of thioridazine and its	
		dose of thioridazine.		metabolites.	
Bondolfi et al	Case studies	Switzerland	Two weeks after	Clozapine levels checked	Quality +
(2005)		(1) 51-year-old man on	stopping smoking	8-month later and found	
		clozapine + fluvoxamine.	complained of	to be 667 ng/ml.	
		His blood clozapine level	severe sedation		
		was 230 ng/ml.	and fatigue.		
				Blood clozapine	
		(2) 33-year-old woman	Abstained for 16	concentration of 3005	
		recently started on	days.	ng/ml.	
		clozapine 250mg/day and			
		increased to 550 mg/day.			
Brownlowe et	Case study	USA	Smoked a pack of	Her serum clozapine level	Quality -
al (2008)		64-year-old woman with	cigarettes per day	elevated and this was	
		schizoaffective disorder,	up until a few	subsequently stopped.	
		on long-term clozapine.	days before		
		Admitted with uro-sepsis.	admission to		
		She was also found to	hospital when she		
		have myocarditis.	quit completely.		
Callaghan et al	Prospective	USA	Pharmacokinetic	Compared to non-	Quality +
(1999)	cohort study	9 healthy smokers and 30	parameters of	smokers, smokers had a	
		non-smoker) received a	olanzapine	significantly higher	
		single oral dose of		clearance of olanzapine	
		olanzapine (5, 10, 15mg)		(p=0.03).	
Carrillo et al	Prospective	Spain	Blood olanzapine	Mean dose higher in	Quality +
(2003)	cohort study	17 (8 smokers) inpatients	levels 12-14 hours	smokers (10mg/day),	
		After 15 days on	post dose.	compared to non-	
		olanzapine C:D ratio	Examined the	smokers (7.5mg/day).	
		calculated and assessment		Caffeine indices showed	
		enzyme activity using		smokers had higher	
		debrisoquine and caffeine		CYP1A2 activity	

Review 1: Review of effects of nicotine in secondary care

Chetty et al	Retrospective	South Africa	Plasma	Clearance was higher in	Quality +
(1994)	cohort study	31 patients with	chlorpromazine	smokers (175 L/hr) than	Δ,
	-	schizophrenia	levels	non-smokers (127 L/hr)	
Derenne & Baldessarini (2005)	Case study	USA Woman with chronic psycho-affective illness maintained on clozapine (450 mg/day) who, following smoking cessation, developed worsening clozapine- related side effects.		Her mean total drug level/dose increased from 2.25 ± 0.54 ng/ml/mg/day whilst smoking to 4.65 ± 0.82 ng/ml/mg/day after she quit.	Quality -
Dettling et al. 2000	Prospective cohort study	Germany 34 people (25 smokers) with schizophrenia using clozapine.	Plasma clozapine concentrations	Smokers had lower dose- corrected clozapine levels than non-smokers (0.6 ± 0.3 ng/ml per mg vs. 1.2 ± 0.7 ng/ml per mg, p=0.001).	Quality +
DeVane and Nemeroff (2001)	Review	Summary of data from clinical trials of quetiapine (an atypically antipsychotic)		Metabolism of this drug is not influenced by smoking.	Quality +
Diaz et al (2005)	Randomised trial	Colombia 47 patients randomised to 3 doses of clozapine	Plasma clozapine levels	Significant variability in plasma levels in heavy vs. light smokers on 100mg/day dose, but not at higher doses.	Quality +
Ereshefsky (1985)	Retrospective cohort study	USA Included 40 psychiatric inpatients (18 smokers) treated with fluphenazine	Dosage, plasma concentration and clearance	Smokers on a higher dose of intramuscular fluphenazine, and had lower plasma levels with oral dosing	Quality +
Ereshesfsky et al. (1991)	Retrospective cohort study	USA 42 patients undergoing routine thiothixene therapeutic drug monitoring.	Daily thiothixene dose, plasma thiothixene levels	No significant difference between smokers and non smokers in plasma levelss (1.33 ± 1.40 vs. 1.24 ± 1.63 ng/ml) or daily dose (32.4 ± 17.5 vs. 25.0 ± 22.9 mg/day).	Quality +
Fric et al. (2008)	Retrospective cohort study	Germany 28 people with depression, 8 of who smoked.	Daily dose and steady-state levels of duloxetine	Smokers, compared to non-smokers had a lower mean plasma duloxetine concentration (24.3 ± 18.8 vs. 67.8 ± 87.5 ng/ml) and higher daily dose (90.5 ± 16.0 vs. 84 ± 25.8 mg).	Quality +
Fukunda (2000)	Retrospective cohort study	Japan 102 inpatients (46 smokers) on haloperidol	Haloperidol level over dose ratio calculated	No difference between smokers and non-smokers	Quality +
Gex-Fabry (2003)	Retrospective cohort study	Switzerland Data collected from 250 people with mental health illness.	Plasma olanzapine concentration	Olanzapine levels were significantly reduced in smokers.	Quality +
Haring (1989)	Retrospective	Austria	Trough blood	Average plasma clozapine	Quality +

Review 1: Review of effects of nicotine in secondary care

	cohort study	148 psychiatric patients receiving clozapine. 81 were smokers.	samples taken for determination of plasma clozapine levels	concentrations in smokers were significantly higher than non-smokers.	
Hasegawa et al. (1993)	Prospective cohort study	USA 59 people with treatment- resistant schizophrenia taking clozapine.	Plasma clozapine concentrations	Clozapine concentrations did not differ between smokers and nonsmokers.	Quality +
Haslemo (2006)	Prospective cohort study	Norway 73 patients with schizophrenia (59 smokers). 33 and 40 on long-term clozapine and olanzapine	Drug plasma concentration	Smokers receiving higher doses, but no differences in plasma levels	Quality +
Hossain et al. (1997)	Prospective cohort study	USA Examined PK parameters of alprazolam in 17 healthy adults (8 smokers).	PK parameters	Smoking was associated with a 100% increase in alprazolam clearance (7.5 L/h for smokers vs. 3.77 L/hr for non-smokers, p<0.05).	Quality +
Jaanson et al. (2002)	Prospective cohort study	Estonia 52 patients (15 smokers) with schizophrenia receiving zuclopenthixol. The main aim of the study was to determine the impact of the CYP2D6 polymorphism on steady- state zuclopenthixol levels.	Serum concentrations of zuclopenthixol	Overall, smokers had significantly (p=0.049) lower mean C/D ratios (0.029 nmol/L) than nonsmokers (0.037 nmol/L). In homozygous extensive metabolisers there was no significant difference in C/D ratio (smokers vs. non-smokers (0.029 vs. 0.033 nmol/L, p=0.36)	Quality +
Jain et al (2008)	Case studies	USA 47-year-old patient with schizophrenia stabilised on clozapine for 11 years. A 21-year-old smoker admitted with acute psychotic mania. Stabilised on olanzapine.	She quit smoking and complained of extreme fatigue and tiredness.	She had plasma clozapine level of 1083 ng/ml! The dose was subsequently reduced. On a weekend pass become manic again after smoking 4-packs of cigarettes	Quality -
Jann et al (1986)	Prospective cohort study	West Germany 23 smokers and 27 non- smokers	Plasma concentrations and clearance of haloperidol	Smokers were found to have lower plasma concentrations than nonsmokers (p<0.05)	Quality +
Jin (2010)	Prospective cohort study	USA (multicentre) 156 Patients with schizophrenia (smokers=52) using perphenazine.	Plasma levels of perphenazine and PK variables	Race and smoking status had a significant effect on clearance.	Quality +
John et al. (1980)	Prospective cohort study	UK Examined effects of age, cigarette smoking and oral contraceptives on plasma clomipramine	Plasma clomipramine concentrations	Smokers had lower mean blood levels $(29.0 \pm 3.0 \text{ ng/ml})$ than non-smokers $(60.0 \pm 15.3 \text{ ng/ml})$. No difference in levels of the	Quality +

Review 1: Review of effects of nicotine in secondary care

		concentrations.		main clomipramine metabolite between groups.	
Jorgensen et al. (1985)	Prospective cohort study	Denmark 20 patients with schizophrenia receiving zuclopenthixol	serum concentrations of zuclopenthixol	Smoking status had no effect on serum drug concentration.	Quality +
Kondo et al. 1996	Prospective cohort study	Japan Examined pharmacokinetics of zotepine and its interaction with diazepam in 14 healthy men (8 smokers, 6 non-smokers).	PK parameters of zotepine	Smoking status had no effect on any PK parameters.	Quality +
Linnoila et al. (1981)	Prospective cohort study	USA 88 depressed inpatients, 16 of whom smoked.	Steady-state plasma amitriptyline and/or nortriptyline levels	Plasma concentrations of amitriptyline + nortriptyline were significantly (p<0.05) lower in smokers (73.4 ± 13.7 ng/ml) vs. nonsmokers (107.3 ± 31.5 ng/ml). Nortriptyline alone (smokers: 39.9 ± 18.5 ng/ml; non-smokers: 69.4 ± 18.0; p<0.05).	Quality +
Martin et al. (1991)	Retrospective cohort study	USA 45 adults with mental health illness taking carbamazepine.	Clearance of carbamazepine	Smoking status had no significant effect on clearance.	Quality +
Meyer (2001)	Before-After case control study	USA 11 long-term patients with schizophrenia receiving stable clozapine doses for at least 30 days.	Changes in clozapine levels after total smoking ban.	Mean plasma clozapine levels pre-ban were significantly lower than post-ban.	Quality +
Miller et al. (1990)	Prospective cohort study	20 healthy volunteers, 10 of who were smokers received a single dose (20mg) of haloperidol	Plasma concentrations of haloperidol	The elimination half-life was significantly shorter in smokers, compared to non-smokers	Quality +
Norman et al. (1977)	Prospective cohort study	Australia 22 smokers and 31 non- smokers.	Steady state plasma nortriptyline levels	No significant difference was found between the groups (smokers: 191.2 ± 141.3 ng/ml; nonsmokers: 169.3 ± 92.4 ng/ml).	Quality +
Norman et al. (1981)	Prospective cohort study	Australia Examined PK parameters of oral desmethyldiazepam in 12 healthy male volunteers, half of who smoked.	PK parameters	Compared to non-smokers, smokers had a shorter elimination half-life (54.7 ± 17.7 vs. 29.8 ± 9.9 hours, p<0.05) and lower maximum plasma concentrations (413 ± 106 ng/ml vs. 245 ± 50 ng/ml, p<0.05).	Quality +
Ochs et al.	Prospective	Germany	PK parameters	Smoking status had no	Quality +

Review 1: Review of effects of nicotine in secondary care

(1985)	cohort study	Examined PK parameters of IV diazepam, midazolam and lorazepam in 20 healthy adults half of whom smoked.		significant effect on any PK parameters for diazepam and midazolam. A 19% decrease (p<0.05) in elimination half-life of lorazepam was seen in smokers (13.3 ± 0.7 hours) compared to nonsmokers (16.4 ± 1.2).	
Ochs et al. (1986)	Prospective cohort study	Germany Examined PK parameters of IV desmethyldiazepam in 19 healthy adult volunteers (8 were smokers).	PK parameters	Smoking status had no effect on any PK parameters of IV desmethyldiazepam.	Quality +
Ochs et al. (1987)	Prospective cohort study	Germany Examined PK parameters of triazolam in 24 healthy male volunteers, half of who smoked daily.	PK parameters	Smoking status had no effect on any PK parameters.	Quality +
Otani et al. 1997	Prospective cohort study	Japan Examined PK parameters of triazolam and alprazolam in 10 healthy male volunteers.	PK parameters	Smoking status had no effect on any PK parameters.	Quality +
Ozdemir et al (2001)	Prospective cohort study	Canada 18 patients with schizophrenia treated with clozapine	Plasma clozapine levels	Non-smokers have a significantly higher plasma clozapine level than smokers	Quality +
Palego et al. (2002)	Prospective cohort study	Italy 50 patients (22 smokers) taking clozapine.	Plasma clozapine concentrations	Clozapine levels were lower among smokers compared with nonsmokers (57.4 vs. 86.4 ng/ml/mg/day/kg). Difference not statistically significant.	Quality +
Pantuck et al (1982)	Prospective cohort study	USA 17 health men (8 smokers, 9 non-smokers), prescribed 75 mg chlorpromazine	Plasma chlorpromazine levels	Mean peak plasma concentration was 24% lower in smokers	Quality +
Perel et al. (1976)	Retrospective cohort study	USA 26 patients with unipolar affective illness.	Plasma concentration of imipramine	Mean plasma concentration of imipramine was significantly lower (p<0.05) in smokers (160 ng/ml) compared to nonsmokers (290 ng/ml).	Quality +
Perry et al. (1993)	Retrospective cohort study	24 smoking and 16 non- smoking patients with schizophrenia who were stable on oral doses of between 10 -70 mg/day	Plasma concentrations of haloperidol	At doses below 0.5 mg/kg/day, non-smokers had higher plasma levels. At doses above 0.5 mg/kg/day they did not differ from non-smokers.	Quality +
Perry et al.	Prospective	USA	Steady-state	Mean normalised total	Quality +

Review 1: Review of effects of nicotine in secondary care

1986	cohort study	9 smokers and 15 non-	plasma	nortriptyline	
1300	conort study	smokers.	nortriptyline	concentration was	
		Sillokers.	concentration and	significantly lower in	
			other	smokers (118 ± 33 ng/ml)	
			pharmacokinetic	compared with non-	
			parameters	smokers (158 ± 35 ng/ml).	
Pettitt et al.	Case study	New Zealand	1 1 1 1 1 1 1 1 1 1 1 1 1 1 1 1 1 1 1 1	At 4-weeks post-cessation	Quality -
(2009)	,	Studied changes in serum		the mean increase in	Δγ
(/		clozapine concentrations		serum clozapine was 2.09	
		in six mental health		times baseline. Five	
		inpatients following the		clients required a dosage	
		implementation of		adjustment.	
		smokefree policy.			
Rickels et al.	Prospective	USA	Plasma	No significant correlation	Quality +
(1983)	cohort study	74 outpatients with	amitriptyline	with tobacco use was	
		depression	levels at 2 and 6	found.	
			weeks after		
			starting		
			treatment.		
Rostami-	Retrospective	UK	Plasma clozapine	Mean plasma clozapine	Quality +
Hodjegan et	cohort study	3782 patients taking	levels	concentration was	
al. (2004)		clozapine. Smoking was		significantly lower in	
		recorded in 53% of males		smokers compared with	
		and 44% of females.		non-smokers (393 vs. 553	
				ng/ml, p<0.001).	
Sandson et al.	Case study	USA		The clozapine level on	Quality -
(2007)	Case study	Smoker with		readmission was low. He	Quality -
(2007)		schizophrenia who was		required 900 mg/day to	
		started and stabilised on		achieve therapeutic	
		clozapine (500mg/day)		clozapine levels whilst	
		whilst on a smokefree		smoking.	
		mental health unit. On		3	
		discharge he started			
		smoking again and			
		experienced a			
		deterioration of his			
		psychiatric symptoms.			
Seppala et al.	Prospective	Finland	Plasma clozapine	Smokers had lower mean	Quality +
1999	cohort study	44 patients with	concentrations	clozapine concentrations	,
	·	schizophrenia taking		compared with non-	
		clozapine. 34 smokers.		smokers (184 ± 97 vs. 298	
		-		± 127 nmol/L per mg/kg,	
				p=0.021).	
Skogh (1999)	Case study	38-year-old patient with		Stopped smoking 14 days	Quality -
		schizophrenia, maintained		earlier. Plasma clozapine	
		on a daily dose of 700-725		not reported, but dose	
		mg of clozapine. Admitted		was reduced to 500	
		to hospital unconscious,		mg/day.	
		and developed seizures.			<u> </u>
Skogh (2002)	Retrospective	Sweden	Plasma	Smokers had lower	Quality +
	cohort study	194 Swedish patients (69	olanzapine	concentrations and lower	
		smokers) taking oral	concentration,	prescribed dose. C/D ratio	
		olanzapine	Concentration:	was also lower in	
			Dose ratio	smokers.	
Spigset et al.	Prospective	Sweden	PK parameters	Smokers had significantly	Quality +

Review 1: Review of effects of nicotine in secondary care

(1995)	cohort study	Examined PK parameters of a single dose of oral fluvoxamine in 24 healthy		(p=0.012) lower maximum plasma drug concentration (39.1 ± 17.3	
		adult volunteers (12 were smokers).		nmol/L) compared with non-smokers (57.7 ± 21.5 nmol/L).	
Stimmel and Falloon (1983)	Case study	25-year-old man with schizophrenia treated with chlorpromazine.		Smoking cessation was accompanied by an increase in medication side effects, and increased chlorpromazine levels.	Quality -
van der Weide et al. (2003)	Retrospective cohort study	Netherlands 80 people with schizophrenia on long- term clozapine.	Serum clozapine concentration and dose	The C/D ratio was on average 2.5 times lower in smokers than nonsmokers, and smokers required a significantly (p<0.01) higher maintenance dose (382 mg/day) than nonsmokers (197 mg/day).	Quality +
Wahawisan et al (2011)	Case study	46-year-old man admitted to intensive care with symptoms of methadone toxicity	Had been on stable methadone dose for 4 months	Had reduced cigarette consumption from pack to half a pack/day over the past month.	Quality -
Wenzel- Seifert et al (2011)	Retrospective cohort study	Germany Analysed data from therapeutic monitoring programmes (N's not reported)	Routine drug concentrations, demographic data, weight, height and smoking status	Smoking increased clearance of clozapine in men and women by 49% and 63%, increased olanzapine clearance by 83% and 53%.	Quality +
Wetzel et al (1998)	Prospective cohort study	USA 30 patients on clozapine and later added fluvoxamine or paroxetine (SSRIs)	Plasma clozapine levels	32% lower serum levels in smokers.	Quality +
Wu et al (2008)	Prospective cohort study	Taiwan 27 patients with schizophrenia; 9 non- smokers, 9 light smokers (<5 cpd), 9 heavy smokers).	Levels of olanzapine after 10mg oral dose.	Maximum plasma concentration was lower in heavy smokers compared to nonsmokers (p<0.001).	Quality +
Ziegler & Biggs 1977	Prospective cohort study	USA Patients with depression treated with amitriptyline (n=35) or nortriptyline (n=30).	Serum drug levels	No statistically significant difference in mean drug levels between smokers and non-smokers in amitriptyline users (68.1 vs. 77.9 ng/ml) or nortriptyline users (95.7 vs. 86.3 ng/ml).	Quality +
Zullino et al (2002)	Case study	Switzerland Case 1: 37-year-old smoker with schizophrenia smoker also smoking cannabis given	1 month post quit both tobacco and cannabis agitated and confused	Blood clozapine (3.5 months after quitting) 1328 ng/ml. Dose reduced and symptoms resolved	Quality -

clozapine 700mg/day.			
	Reduced smoking	Olanzapine dose was	
Case 2: 25-year-old	from 40 to 10	reduced to 20mg/day and	
smoker with bipolar	cpd, Parkinson's 4	symptoms disappeared.	
disorder treated with	days later.		
olanzapine 30mg/day.			

Benzodiazepines

Hossain et al. (1997, prospective cohort [+]) examined PK parameters of alprazolam in 17 healthy adults (8 smokers). Smoking was associated with a 100% increase in alprazolam clearance (7.5 L/h for smokers vs. 3.77 L/hr for non-smokers, p<0.05).

Norman et al. (1981, prospective cohort [+]) examined PK parameters of oral desmethyldiazepam (the main metabolite of clorazepate) in 12 healthy male volunteers, half of who smoked. Compared to non-smokers, smokers had a shorter elimination half-life (54.7 \pm 17.7 vs. 29.8 \pm 9.9 hours, p<0.05) and lower maximum plasma concentrations (413 \pm 106 ng/ml vs. 245 \pm 50 ng/ml, p<0.05). Clinically, the subjective sedative effect was less in smokers than non-smokers.

Ochs et al. (1985, prospective cohort [+]) examined PK parameters of diazepam, midazolam and lorazepam, given intravenously, in 20 healthy adults half of whom smoked. Smoking status had no significant effect on any PK parameters for diazepam and midazolam. However for lorazepam a 19% decrease (p<0.05) in elimination half-life was seen in smokers (13.3 \pm 0.7 hours) compared to non-smokers (16.4 \pm 1.2).

Ochs et al. (1986, prospective cohort [+]) examined PK parameters of intravenous desmethyldiazepam (the main metabolite of clorazepate) in 19 healthy adult volunteers (8 were smokers). Smoking status had no effect on any PK parameters of intravenous desmethyldiazepam.

Ochs et al. (1987, prospective cohort [+]) examined PK parameters of triazolam in 24 healthy male volunteers, half of who smoked daily. Smoking status had no effect on any PK parameters.

Otani et al. (1997, prospective cohort [+]) examined PK parameters of triazolam and alprazolam in 10 healthy male volunteers. Smoking status had no effect on any PK parameters.

Carbamazepine

Carbamazepine is an anticonvulsant medication, but is indicated in the treatment of a number of other illnesses including prophylaxis of bipolar disorder unresponsive to lithium and acute alcohol withdrawal (BNF). Martin et al. (1991, retrospective cohort, [+]) measured clearance of carbamazepine in 45 adults with mental health illness. Smoking status had no significant effect on clearance.

Chlorpromazine

Chetty et al. (1994, retrospective cohort [+]) analysed plasma chlorpromazine levels among 31 patients with schizophrenia. Clearance was higher among smokers (175 L/hr) compared to non-smokers (127 L/hr).

Pantuck et al (1982, prospective cohort, [+]) report on a cohort of 17 healthy participants (8 smokers and 9 non-smokers) prescribed 75mg of chlorpromazine. Mean peak plasma concentration was 24% lower in smokers (5.4 +/- 1.9 ng/ml) than non-smokers (7.1 +/- 0.9 ng/ml) although this difference was not significant.

Stimmel and Falloon (1983, case study [-]) report a case of a 25-year-old man with schizophrenia treated with chlorpromazine. Smoking cessation was accompanied by an increase in medication side effects, and the patient was found to have increased chlorpromazine levels.

Clozapine

Dettling et al. (2000, prospective cohort [+]) measured plasma clozapine concentrations in 34 people with schizophrenia. Smokers (n=25) had significantly lower dose-corrected clozapine concentrations than non-smokers (0.6 \pm 0.3 ng/ml per mg vs. 1.2 \pm 0.7 ng/ml per mg, p=0.001).

Diaz et al (2005, randomised non-controlled trial, [+]) randomized 47 patients to three daily doses of clozapine (100mg, 300mg and 600mg). For heavy smokers (30 or more cigarettes per day), compared to non-heavy smokers, there was significant variability in plasma concentrations (p=0.03) when receiving the 100mg/day dose. At higher doses there was no significant difference.

Haring et al. (1989 retrospective cohort [+]) examined trough clozapine levels 148 psychiatric patients, 81 of whom were smokers. Average plasma clozapine concentrations in smokers were 82% that of non-smokers, p<0.022.

Hasegawa et al. (1993, prospective cohort [+]) measured plasma clozapine concentrations in 59 people with treatment-resistant schizophrenia. Clozapine concentrations did not differ between smokers and non-smokers.

Haslemo et al (2006, prospective cohort [+]) assessed plasma concentrations of clozapine (N=33) or olanzapine (N=40) in patients with schizophrenia using the medications for at least 18 months. Fifty-nine were smokers, 14 were non-smokers. Smokers were receiving higher doses of medication, but not significantly higher. The plasma concentration of clozapine was higher in non-smokers (2,063 nmol/l) compared with smokers (1,370 nmol/l), although the difference did not reach statistical significance (p=0.06). C/D ratio was significantly greater in non-smokers (6.0) compared with smokers (2.8; p=0.004).

Meyer (2001, case control study [+]) studied clozapine levels in 11 patients with schizophrenia before and after a complete smoking ban in a psychiatric hospital (Meyer 2001). Mean plasma clozapine concentrations pre ban was 550+/-160 ng/ml, rising to 993+/-713 ng/ml post-ban, an 80% increase (p<0.034). One patient who had plasma concentration of 3066 ng/ml post ban (261% increase from baseline) suffered aspiration pneumonia.

Ozdemir et al (2001, prospective cohort [+]) monitored 18 patients with schizophrenia treated with clozapine. Non-smokers have a significantly higher plasma clozapine level than smokers (3.2 fold difference, p<0.05).

Palego et al. (2002, prospective cohort [+]) measured plasma clozapine concentrations in 50 patients (22 smokers). Clozapine levels were lower among smokers compared with non-smokers (57.4 vs. 86.4 ng/ml/mg/day/kg) although the difference was not statistically significant.

Rostami-Hodjegan et al. (2004, retrospective cohort [+]) measure plasma clozapine levels in blood samples from 3782 patients. Smoking was recorded in 53% of males and 44% of females. Mean plasma clozapine concentration was significantly lower in smokers compared with non-smokers (393 vs. 553 ng/ml, p<0.001).

Seppala et al. (1999, prospective cohort [+]) measured plasma clozapine concentrations in 44 patients with schizophrenia. Smokers (n=34) had significantly lower mean clozapine concentrations compared with non-smokers (184 \pm 97 vs. 298 \pm 127 nmol/L per mg/kg, p=0.021).

van der Weide et al. (2003, retrospective cohort, [+]) measured serum clozapine concentration and dose in 80 people with schizophrenia who were on long-term clozapine. The C/D ratio was on average 2.5 times lower in smokers than non-smokers, and smokers required a significantly (p<0.01) higher maintenance dose (382 mg/day) than non-smokers (197 mg/day).

Wenzel-Seifert et al (2011, retrospective cohort [+]) report on drug concentrations of clozapine and olanzapine collected routinely as part of a therapeutic drug monitoring programme and the relationship with sex and smoking status. Smoking increased clearance of clozapine in men and women by 49% and 63%. Smoking increases olanzapine clearance by 83% and 53% in men and women respectively. The authors recommend that the dose of clozapine and olanzapine needs to be reduced by approximately 35% when people stop smoking. A reduction in cigarette consumption does not require dosage adjustment.

Wetzel et al. (1998, prospective cohort [+]) treated 30 patients with clozapine and later added fluvoxamine or paroxetine (SSRIs) to investigate the effects on serum clozapine levels. When only on clozapine, differences in serum levels were observed between smokers and non-smokers, with 32% lower serum levels in smokers.

Eight case studies document the risk of increase in clozapine levels in patients who stop smoking.

Bondolfi et al (2005, case study [-]) presented two cases. A 51-year-old man on clozapine 400 mg/day plus fluvoxamine 50 mg/day had blood clozapine level 230 ng/ml prior to stopping smoking. Two weeks after stopping smoking he complained of severe sedation and fatigue. Clozapine levels 8-month later were 667 ng/ml. A 33 year old woman started on clozapine 250mg/day. After 2 days of treatment she was transferred from the psychiatric unit to a surgical ward where she was unable to smoke for 16 days. Her clozapine dose was increased to 450 mg/day. She was transferred back to the psychiatric unit where her dose was further increased to 550 mg/day. Her blood clozapine concentration was 3005 ng/ml.

Brownlowe et al (2008, case study [-]) described a case of a 64-year-old woman with schizoaffective disorder, on long-term clozapine. She was admitted with uro-sepsis and

treated with ciprofloxacin. Whilst in hospital she was also diagnosed with myocarditis and an elevated level of clozapine. Ciprofloxacin is known to interact with clozapine, and the authors conclude that smoking cessation contributed to the elevation in serum clozapine.

Derenne & Baldessarini (2005, case study, [-]) report a woman with chronic psychoaffective illness maintained on clozapine (450 mg/day) who, following smoking cessation, developed worsening clozapine-related side effects. Her mean total drug level/dose increased from 2.25 ± 0.54 ng/ml/mg/day whilst smoking to 4.65 ± 0.82 ng/ml/mg/day after she quit.

Jain et al (2008, case study [-]) reported on a 47-year-old woman with schizophrenia stabilised on clozapine (750mg day) for 11 years. One month after stopping smoking, she complained of hypersalivation, extreme fatigue and daytime sleepiness. She was found to have a plasma clozapine level of 1083 ng/ml. Her clozapine dose was subsequently reduced. The paper also reports on a 21-year-old male smoker admitted to hospital with acute psychotic mania. He was stabilised on olanzapine but during a weekend at home he become manic again, which was thought to be due to the fact that he had smoked heavily, thus reducing the olanzapine cover.

Pettitt et al. (2009, case study, [-]) studied changes in serum clozapine concentrations in six mental health inpatients following the implementation of smokefree policy. At 4-weeks post-cessation the mean increase in serum clozapine was 2.09 times baseline. Five clients required a dosage adjustment.

Sandson et al. (2007, case study, [-]) report on a smoker with schizophrenia who was started and stabilised on clozapine (500mg/day) whilst on a smokefree mental health unit. On discharge he started smoking again and experienced a deterioration of his psychiatric symptoms. The clozapine level on readmission was low. He required 900 mg/day to achieve therapeutic clozapine levels whilst smoking.

Skogh (1999, case study [-]) reports on a 38 year old man with a history of schizophrenia, maintained on a high daily dose of 700-725 mg of clozapine. His trough plasma concentration on this dose was only 197 ng/ml. He was admitted to hospital in an unconscious state, and developed seizures. After he was stabilised he reported stopping smoking 14 days prior to admission. Plasma clozapine concentration was not reported, but he had a dose reduction in clozapine to 500 mg/day. Six months later his trough plasma concentration was 334 ng/ml and so his dose was further reduced to 425mg/day, which gave a trough level of 187 ng/ml.

Zullino et al (2002, case study [-]) reports on a 37-year-old man with schizophrenia treated with clozapine (700mg/day), who had smoked tobacco since adolescence. He was also a daily cannabis smoker. One month after stopping smoking both tobacco and cannabis he became increasingly agitated and confused over a 2 month period. His blood clozapine level (3.5 months after quitting) was 1328 ng/ml. His clozapine dose was reduced and within a week his adverse symptoms disappeared

Fluphenazine

Ereshefsky et al (1985, retrospective cohort [+]) studied 40 psychiatric inpatients treated with fluphenazine (18 oral, 22 intramuscular). Smokers were on a significantly higher dose of intramuscular (IM) fluphenazine than non-smokers (48.28 mg/day vs. 28.34 mg/day, p<0.02). There was no difference in oral dosage between smokers and non-smokers, but plasma concentration was significantly lower in smokers vs. non-smokers in this group (0.89 ng/ml vs. 1.83 ng/ml, p<0.05). Clearance of fluphenazine was significantly greater in smokers taking

oral fluphenazine (16.72 vs. 9.99 l/min, p<0.005) and IM fluphenazine (7.37 vs. 3.16 l/min, p<0.005)

Haloperidol

Fukuda (2000, retrospective cohort [+]) examined haloperidol level over dose ratio in a cohort of 102 long-term psychiatric patients (46 smokers and 56 non-smokers). There was no significant difference between smokers and non-smokers (57.2+/-21.1 ng.ml and 60.9+/-29.0 mg/ml, respectively).

Jann et al. (1986, prospective cohort [+]) assessed plasma concentrations and clearance of haloperidol in 23 smokers and 27 non-smokers. Smokers were found to have lower plasma concentrations than non-smokers (p<0.05) and marginally greater clearance (p=0.052).

Miller et al. (1990, prospective cohort [+]) studied gave a single dose (20mg) of haloperidol to 20 people, 10 of who were smokers. The elimination half-life was significantly shorter in smokers, compared to non-smokers.

Perry et al. (1993, retrospective cohort [+]) compared plasma concentrations of haloperidol in 24 smoking and 16 non-smoking patients with schizophrenia who were stable on oral doses of between 10 and 70 mg/day. At doses below 0.5 mg/kg/day, non-smokers had higher plasma concentrations. However at doses above 0.5 mg/kg/day there was no difference between smokers and non-smokers.

Methadone

Wahawisan et al (2011, case study, [-]) reported on a 46-year-old man admitted to intensive care with symptoms of methadone toxicity. He had smoked a pack of cigarettes per day for 33 years, and had been commenced on methadone treatment 4-months prior to admission for back pain. Over the previous month he had halved his cigarette consumption. The authors recommend that patients who are maintained on methadone and stop smoking should be monitored for signs of methadone toxicity.

Olanzapine

Callaghan et al. (1999, prospective cohort [+]) report on a data held on file by Eli Lilly and Company from a single dose olanzapine pharmacokinetic study that recruited 39 healthy volunteers (19 smokers and 30 non-smokers). Compared to non-smokers, smokers had a significantly higher clearance of olanzapine (p=0.03).

Carrillo et al. (2003, prospective cohort [+]) examined the concentration to dose ratio in 17 inpatients (8 were smokers) after 15 days on the drug. Smokers were on 10mg/day, and non-smokers on 7.5mg/day (p<0.01). Caffeine indices in non-smokers and smokers were 17+/-8 and 101+/-44 (mean diff = -84, CI -115 - -52, p<0.0001), showing that smokers had much higher CYP1A2 activity. CYP1A2 activity in smokers of <5 cigarettes per day was similar to non-smokers. There was a five-fold decrease in plasma concentration in smokers of 5 or more cigarettes per day compared to non-smokers (concentration: dose [C/D] ratio 7.9+/-2.6 vs. 1.56+/-1.1 ng/ml, p<0.001).

Gex-Fabry et al (2003, retrospective cohort [+]) assessed plasma concentrations in 250 patients of whom 70 were smokers. Smokers had a significantly reduced (12%) plasma olanzapine concentration compared to non-smokers (expected value =0.88; CI: 0.77-1.00; p=0.046).

Haslemo et al. (2006, prospective cohort [+]) in the study reported above showed that the plasma concentration of olanzapine was greater in non-smokers (210 nmol/l) compared with smokers (126 nmol/l; p=0.004), although the difference did not reach statistical significance (p=0.06). The C/D ratio was significantly higher in non-smokers (6.1) compared with smokers (12.8; p=0.001).

Skogh (2002, retrospective cohort [+]) analysed data from 194 patients taking oral olanzapine. Smokers (n=69) had a significantly lower plasma olanzapine concentrations (60 nmol/l) than non smokers (n=73) (92 nmol/l, p<0.001). They also had a significantly lower prescribed dose (10mg vs.12.5mg p<0.05). C/D ratio was substantially lower among smokers (4.0 vs. 9.2 nmol/l/mg, p<0.001)

Wu et al. (2008, prospective cohort [+]) studied the pharmacokinetics of a 10 mg oral dose of olanzapine in 27 male Taiwanese inpatients with schizophrenia. Nine were non-smokers, 9 light smokers (<5 cigarettes per day) and 9 heavy smokers. Maximum plasma concentration was significantly lower in heavy smokers compared to non-smokers (p<0.001). Adjusting for body weight heavy smokers had a significantly lower plasma concentration that non-smokers (p<0.001) and light smokers (p<0.05).

A case report documents an increase in olanzapine levels after stopping smoking (see also Jain et al. 2008 included in clozapine case studies).

We found two case reports of olanzapine induced Parkinson's disease following smoking cessation (Arnoldi and Repking 2011, case study [-]), and smoking reduction (Zullion et al 2002, case study [-]) but no plasma levels were reported.

Perphenazine

Jin et al (2010, prospective cohort [+]) examined the interaction between smoking and perphenazine in 156 patients with schizophrenia. 104 patients were current smokers. Both race and smoking status had a significant effect on clearance of perphenazine. The highest rate of clearance was observed in smoking African Americans (AA) (833.90 L/h) compared with a rate of 444.23 L/h in non-Smoking non-AA (p<0.001). Similar differences were observed for mean daily drug dose (mg) for smokers versus non-smokers (25.33 vs. 21.62; p<0.05).

Quetiapine

DeVane and Nemeroff (2001, Review, [+]) report that data from clinical trials of quetiapine (an atypically antipsychotic) show that smoking does not influence the metabolism of this drug. Values of apparent oral clearance in 30 non-smoking patients with psychosis was not statistically difference different to clearance in 94 patients who smoked.

Selective Serotonin Reuptake Inhibitors

Fric et al. (2008, retrospective cohort [+]) measured steady-state levels of duloxetine in 28 people with depression, 8 of who smoked. The mean plasma duloxetine concentration was significantly lower in smokers (24.3 \pm 18.8 ng/ml), compared with non-smokers (67.8 \pm 87.5 ng/ml). Smokers, compared to non smokers were taking a higher daily dose (90.5 \pm 16 vs. 84 \pm 25.8 mg).

Spigset et al. (1995, prospective cohort [+]) examined PK parameters of a single dose of oral fluvoxamine in 24 healthy adult volunteers (12 were smokers). Smokers had significantly (p=0.012) lower maximum plasma drug concentration (39.1 \pm 17.3 nmol/L) compared with non-smokers (57.7 \pm 21.5 nmol/L). The elimination half-life did not differ between groups.

Thioridazine

Berecz et al (2003, prospective cohort [+]) examined the difference in plasma concentrations of thioridazine and its metabolites in a cohort of 76 patients (58 smokers and 18 non smokers) on a stable dose of thioridazine. Compared to non-smokers, smokers had significantly lower levels of thioridazine (4.0 vs. 7.4, p<0.001) and its metabolites.

Thiothixene

Ereshesfsky et al. (1991, retrospective cohort, [+]) measured plasma thiothixene levels in 42 patients undergoing routine therapeutic drug monitoring. Overall, there was no significant difference between levels in smokers (1.33 \pm 1.40 ng/ml) versus non-smokers (1.24 \pm 1.63 ng/ml).

Tricyclic antidepressants

John et al. (1980, prospective cohort, [+]) examined the effects of age, cigarette smoking and oral contraceptives on plasma clomipramine concentrations. Smokers had lower mean blood clomipramine levels ($29.0 \pm 3.0 \text{ ng/ml}$) than non-smokers ($60.0 \pm 15.3 \text{ ng/ml}$). However, there was no difference in levels of the main clomipramine metabolite between groups. People who smoked 15 or more cigarettes per day were noted to tolerate the daily dose (75mg) better than non-smokers.

Linnoila et al. (1981, prospective cohort, [+]) examined steady-state plasma amitriptyline and/or nortriptyline levels in 88 depressed inpatients (16 smokers). Plasma concentrations of amitriptyline + nortriptyline were significantly (p<0.05) lower in smokers (73.4 \pm 13.7 ng/ml) compared to non-smokers (107.3 \pm 31.5 ng/ml). The same pattern was also observed for nortriptyline alone (smokers: 39.9 \pm 18.5 ng/ml; non-smokers: 69.4 \pm 18.0; p<0.05).

Norman et al. (1977, prospective cohort, [+]) examined steady state plasma nortriptyline levels in 22 smokers and 31 non-smokers. No significant difference was found between the groups (smokers: 191.2 ± 141.3 ng/ml; non-smokers: 169.3 ± 92.4 ng/ml).

Perel et al. (1976, retrospective cohort, [+]) assessed plasma concentration of imipramine in 26 patients with unipolar affective illness. Mean plasma concentration of imipramine was significantly lower (p<0.05) in smokers (160 ng/ml) compared to non-smokers (290 ng/ml).

Perry et al. (1986, prospective cohort, [+]) determined steady-state plasma nortriptyline concentration and other pharmacokinetic parameters in 9 smokers and 15 non-smokers. Mean normalised total nortriptyline concentration was significantly lower in smokers (118 \pm 33 ng/ml) compared with non-smokers (158 \pm 35 ng/ml).

Rickels et al. (1983, prospective cohort, [+]) measured plasma amitriptyline levels in 74 outpatients with depression at 2 and 6 weeks after starting treatment. No significant correlation with tobacco use was found.

Ziegler & Biggs (1977, prospective cohort, [+]) measured serum drug levels in patients with depression treated with amitriptyline (n=35) or nortriptyline (n=30). There was no statistically significant difference in mean drug levels between smokers and non-smokers in amitriptyline users (68.1 vs. 77.9 ng/ml) or nortriptyline users (95.7 vs. 86.3 ng/ml).

Zotepine

Kondo et al. (1996, prospective cohort [+]) examined pharmacokinetics of zotepine and its interaction with diazepam in 14 healthy men (8 smokers, 6 non-smokers). Smoking status had no effect on any PK parameters.

Zuclopenthixol

Jaanson et al. (2002, prospective cohort [+]) measured serum concentrations of zuclopenthixol in 52 patients (15 smokers) with schizophrenia. The main aim of the study was to determine the impact of the CYP2D6 polymorphism on steady-state zuclopenthixol levels. Most patients (n=35) were homozygous extensive metabolisers, 13 were heterozygous and 4 were poor metabolisers. Overall, smokers had significantly (p=0.049) lower mean C/D ratios (0.029 nmol/L) than non-smokers (0.037 nmol/L). However, 87% of smokers were homozygous extensive metabolisers, which confound the results. When considering only the group of homozygous extensive metabolisers there was no significant difference in C/D ratio between smokers and non-smokers (0.029 vs. 0.033 nmol/L, p=0.36).

Jorgensen et al. (1985, prospective cohort [+]) measured serum concentrations of zuclopenthixol in 20 patients with schizophrenia. Smoking status had no effect on serum drug concentration.

Reviews

We did not find any systematic reviews, but identified seven reviews discussing relevant literature (de Leon 2004; Montalto & Farid 1997; Zevin and Benowitz 1999; Desai et al 2001; Kroon 2007; Schaffer 2009; and Murray 2010). All these reviews identify medications sensitive to smoking, and recommend monitoring of their systemic levels if there is a change in smoking status.

INTERPRETATION

Most of the reviewed medications seem to be metabolised faster by smokers than by non-smokers. The corollary of this finding is that in stable patients on well-tolerated medication

doses, stopping smoking is likely to increase systemic levels of these drugs and needs to be accompanied by dose adjustments.

The effect seems particularly striking with clozapine and olanzapine. Haslemo et al (2006) make an important point that because smoking prevalence is high in psychiatric patients, the dosing recommendations were established in smoking populations. Non-smokers thus may be at risk of over-medication and AE if put on the standard dose. The authors suggest that in non-smokers, the standard starting dose should be reduced by 50%. de Leon (2004, general review) estimates that a correction factor of 1.5 should be applied for estimating changes in blood levels of clozapine and olanzapine. This means, for example, if a patient on taking clozapine stops smoking their plasma clozapine levels could increase by a factor of 1.5 within 2-4 weeks. However, this is only an approximation.

Regarding dose response to smoking levels, smoking above 4 cigarettes per day seems sufficient to induce CYP1A2. In regular smokers, self-reported cigarettes per day provide little further information.

We found no data on whether NRT mitigates the effects of stopping smoking on increasing systemic levels of these medications.

SECTION 3: EFFECTS OF SMOKING CESSATION INTERVENTIONS ON THE USE OF OTHER SUBSTANCES

The question of whether people undergoing drug and alcohol treatments should be encouraged to stop smoking at the same time has no generally accepted answer at the moment. There are concerns that removing one source of gratification may make the others more precious, or that self-control is a limited resource and that refraining from one desired activity may undermine self-control in other areas (Richter et al. 2002, Baumeister and Tierney, 2011). On the other hand, some drug and alcohol advisors emphasise the importance of a fresh start free of all addictive substances and many tobacco control specialists promote smoking cessation as a priority in any setting.

Below we review literature bearing on the question of whether stopping smoking during drug and alcohol treatment enhances or undermines drug and alcohol sobriety. We identified 20 studies relevant for this topic. These are summarised in Table 15.

Table 15: Summary of studies included in Chapter 2 Section 3

Paper	Study Details	Population & Setting	Outcomes	Results	Quality & Notes
Brown et al (2001)	Randomised controlled trial	191 adolescent smokers hospitalised with substance abuse given motivational interviewing (N=116) or brief advice (N=75) to stop smoking	Participants were followed up for 1 year	Smoking cessation outcomes were not reported but the context suggests that the intervention had no effect. It had no effect on substance use either.	Quality +
Burling et al (2001)	Randomised controlled trial	USA 150 smokers at a veterans residential rehabilitation programme randomised to usual care (UC), multicomponent smoking treatment (MST) or MST + "generalised training" for both cessation and relapse prevention skills to drug and alcohol use (MST + G).	Smoking status and breath alcohol and urine tests measured at 1, 3, 6 and 12 months.	Continuous drug and alcohol abstinence rate that was significantly higher in the MST vs. MST+G condition (40% versus 20%; p<0.05), but neither condition differed from UC (33%). Smoking abstinence rates were higher in the MST and MST + G compared to UC (12% vs. 10% vs. 0%; p=<0.05).	Quality +
Campbell et al (1995)	Prospective cohort study	66 smokers undergoing smoking cessation treatment at an outpatient and residential drug treatment centre. Half were heroin addicts.	Smoking status at end of treatment (16 weeks) and urges to use drugs of abuse between quit day and day 4.	19/66 reported significantly less urges for drug use (p=0.045), and 9/66 reported increased urges (0=0.02). 7 clients abstinent at end of treatment, and 3 reported drug use in the past week.	Quality +
Cooney et al (2003)	Randomised cross over	USA 40 alcoholics assessed at	Self-reported urges to smoke and drink	Alcohol cue exposure led to increase in urge to	Quality ++

Review 1: Review of effects of nicotine in secondary care

	1	T	T	T	
		baseline and had cue		drink that was similar	
		exposure to alcohol after		when patients smoked	
		34 hours of not smoking		as normal or abstained.	
		and cue exposure after smoking.			
Cooney et	Randomised	USA	Smoking abstinence	Neither smoking nor	Quality +
al (2007)	controlled	118 alcohol dependent	and proportion of	alcohol abstinence at 6	
	trial	smokers received a brief	days of heavy	months was significantly	
		or intensive smoking	drinking (PDH) in 30	different between brief	
		cessation counselling	days prior to 6-	and intensive	
Canana	Randomised	USA	month follow-up.	interventions.	Ovality
Cooney et al (2009)	controlled		Smoking abstinence (CO validated) and	Patch and active gum users more likely	Quality +
ai (2009)	trial	96 outpatient smokers with a diagnosis of	validated abstinence	abstinent from tobacco	
	tilai	alcohol dependence	from alcohol.	and alcohol at 12	
		given 21mg patch + 2mg	Trom alconor.	months, but only	
		gum or placebo gum.		tobacco significant.	
Dunn et al	Prospective	USA	Daily urine and	12 abstained, 16 did not.	Quality +
(2009)	cohort study	28 smokers enrolled in	breath sampling for	Abstainers and non-	
(/		opioid maintenance	illicit drug use plus	abstainers had 99% and	
		treatment given 2-weeks	another sampling 30	96% samples negative	
		stop-smoking treatment	days after the target quit day	for all illicit drugs.	
Grant et al	Randomised	USA	Smoking status (7-	Smoking cessation rates	Quality +
(2007)	controlled	58 people undergoing	day point prevalence)	for bupropion and	Quality .
(2007)	trial	treatment for substance	and alcohol use (no	placebo groups were	
		use disorder received	use in last 30 days)	17% vs. 29% (p=0.35).	
		nicotine patch + 300mg	were measured at 6-	Rates of abstinence from	
		bupropion/day (n=30) or	month follow-up	alcohol use were greater	
		nicotine patch + placebo	·	in quitters (13/13) than	
		bupropion (n=28) and		continued smokers	
		behavioural support.		(17/27), p=0.016.	
Haug et al	Randomised	63 pregnant opioid	Smoking abstinence	No difference in smoking	Quality +
(2004)	controlled	dependent smokers	and test for illicit	abstinence rates or illicit	
	trial	given motivational	drug use at 10-weeks	drug use	
		therapy (n=30) or usual			
		care (n=33).			
Joseph	Prospective	USA	Improvement in	Self-reported abstinence	Quality +
(1993a)	cohort study	319 patients from	chemical dependency	for smoking was higher	
		Joseph et al (1990)	and smoking status	in the post-ban group	
		contacted by phone 1-		than the pre-ban group.	
		year after discharge.			
		Split into pre and post			
locanh at	Prospective	smoking ban groups. USA	Survoys on admission	Post-ban a greater	Ouglity
Joseph et al (1990)	Prospective cohort study	445 inpatients in a	Surveys on admission and discharge.	proportion of smokers	Quality +
ai (1990)	conort study	substance abuse	and discharge.	abstained for at least a	
		programme pre smoking		week, reported not	
		ban and 457 post		smoking regularly and	
		smoking ban		planned to quit smoking.	
Joseph et	Retrospectiv	USA	154 patients	No difference in drug or	Quality +
al (1993b)	e cohort	314 drug and alcohol	hospitalised post-	alcohol use recovery, but	
	study	patients hospitalised	smoking ban	when non-responders	
		before and after unit	compared with 160	included as treatment	
		moved to new premises	hospitalised pre-	failures, recovery in	

Review 1: Review of effects of nicotine in secondary care

		where smoking was not permitted in-doors.	smoking ban	cocaine users was lower in the post-ban group	
Joseph et al (2004)	Randomised controlled trial	USA 499 smokers in treatment for alcohol dependence given concurrent (during treatment) or delayed (6 months later) stop- smoking intervention	Alcohol use and abstinence from tobacco (CO validated)	No effect on smoking or alcohol use	Quality +
Kalman et al (2001)	Randomised controlled trial	USA 36 male smokers from an inpatient veteran substance abuse treatment programme randomised to smoking cessation 2 weeks (concurrent treatment) or 6 weeks (delayed treatment) after admission.	Number of drinks per day and percent days of alcohol use were recorded for the 90 days previous to admission and the 20-week period after admission.	No significant difference was in smoking quit rates between groups (p=0.74). Number if people with alcohol relapse in the delayed (n=6) vs. concurrent (n=3) groups (p<0.07).	Quality +
Okoli et al (2010)	Review (not systematic)	8 studies of stopping smoking in patients on methadone maintenance, five assessed drug use outcomes		Concluded that smoking cessation treatment does not worsen substance abuse.	Quality +
Prochaska et al (2004)	Systematic Review	Included 19 studies that investigated smoking cessation interventions in patients in substance misuse treatment or recovery.	Smoking cessation and substance use outcomes at the end of treatment, long-term follow-up and substance use outcomes.	Smoking cessation interventions increased abstinence rates at the end of treatment and no effect on other substance use at the end of treatment	Quality +
Reid et al. (2008)	Randomised controlled trial	225 smokers in drug and alcohol maintenance and treatment programmes given stop-smoking treatment or usual care	Smoking cessation at 26 weeks. Retention in substance abuse treatment, abstinence from and craving for primary substance of abuse	Quit rates were 0% in the control group and about 10% in SC. No difference in retention in substance treatment, abstinence or craving for primary substance	Quality +
Richter et al (2005)	Prospective cohort study	28 smokers from methadone clinic treated with bupropion, nicotine gum and motivational interviewing	Smoking abstinence at 6-months, illicit drug use.	14% achieved 6-month smoking abstinence. No change in illicit drug use.	Quality –
Shoptaw et al (1996)	Prospective cohort study	17 smokers on methadone maintenance, 4-weeks contingency management (CM) for smoking cessation	Thrice weekly breath test for CO and urine tests for illicit drug use.	None managed to stop smoking and 16/17 used illicit opiates and 10/17 used cocaine at least once during the study.	Quality –
Shoptaw et al	Randomised controlled trial	175 smokers on methadone maintenance received 12 weeks patch	Thrice weekly breath test for CO and urine tests for illicit drug	Smoking abstinence was a significant predictor of opiate abstinence	Quality +

(2002)	only, relapse prevention	use.	(p=0.0002) and cocaine	
	(RPI) + patch, CM + patch		abstinence (p<0.0001).	
	+ RPI or CM + patch.			

Brown et al (2001, RCT [+]) randomised 191 adolescent smokers hospitalised with substance abuse to motivational interviewing (MI, N=116) or brief advice (BA, N=75) for smoking cessation. Participants were followed up for 1 year. Smoking cessation outcomes were not reported but the context suggests that the intervention had no effect. It had no effect on substance use either.

Burling et al (2001, RCT [+]) randomised 150 smokers at a veterans residential rehabilitation programme to receive usual care (UC), multicomponent smoking treatment (MST) or MST + "generalised training" for both cessation and relapse prevention skills to drug and alcohol use (MST + G). Breath alcohol and urine tests were taken at 1, 3, 6 and 12 months. The MST condition had a continuous drug and alcohol abstinence rate that was significantly higher than the MST+G condition (40% versus 20% at 12 month FU; p<0.05), neither condition differed from UC. Smoking abstinence rates were higher in the MST and MST + G compared to UC condition (12% vs. 10% vs. 0%; p=<0.05).

Campbell et al (1995, prospective cohort, [+]) report on urges to use drugs of abuse in 66 clients receiving smoking cessation treatment (16 weeks duration). Urge to use drugs of abuse were measured at quit date (baseline) and day 4. Most participants (19/66) reported less urges to use drugs on day 4 than at baseline (p=0.045). However 9/66 reported a significant increase in urges (p=0.02). Urges by smoking status are not reported.

Cooney et al (2003, randomised cross over trial [++]) studied 40 alcohol dependent smokers who took part in three conditions in which they rated their urges to smoke and urges to drink alcohol: (1) baseline (2) cue exposure to alcohol after 34 hours of smoking deprivation and (3) cue exposure after normal smoking. Alcohol cue exposure was associated with an increase in urge to drink that was similar when patients smoked as normal or abstained.

Cooney et al (2007, RCT [+]) randomised 118 alcohol dependent smokers to a brief smoking cessation counselling session (n=63) or an intensive intervention (n=55) including 8-weeks of nicotine patches. There was no difference between the groups in either smoking abstinence at 6 months (1/63 vs. 4/55) or in abstinence from alcohol (30/63 vs. 27/55).

Cooney et al (2009, RCT [+]) randomised 96 outpatient alcoholics to 21mg patch + 2mg gum (n=45) or 21mg patch + placebo gum (n=55). Patch and active gum generated a higher abstinence rate at 12 months (13%) than patch and placebo gum (0%) (p<0.01). 90-day alcohol abstinence rates were somewhat higher in the active gum group (43%) compared with placebo gum (32%) but the difference was not significant.

Dunn et al (2009, prospective cohort [+]) provided 2-weeks stop-smoking treatment (with daily urine and breath sampling plus another sampling 30 days after the target quit day) to 28 smokers enrolled in opioid maintenance treatment. There were 12 abstainers with confirmation of abstinence in >90% of biochemical verifications and 16 non-abstainers. Assays were conducted for presence of opioids, cannabis, cocaine, benzodiazepines, and other substances. Abstainers and non-abstainers had 99% and 96% samples negative for all illicit drugs.

Grant et al (2007; RCT, [+]) randomised 58 people undergoing treatment for alcohol use disorder to receive nicotine patch + 300mg bupropion/day (n=30) or nicotine patch + placebo bupropion (n=28) and behavioural support to aid smoking cessation. Smoking

cessation rates (self-reported 7-day point prevalence) at 6-months were not significantly different between bupropion and placebo groups (17% vs. 29%, p=0.35). At 6-month follow-up there was no differences in alcohol abstinence rates (no use in last 30 days) by treatment group. However, 6-month alcohol abstinence rates were greater in those abstinent from smoking at 6 months (13/13) compared to those who were smoking (17/27), p=0.016.

Haug et al (2004; RCT, [+]) randomised 63 pregnant opioid dependent smokers to motivational enhancement therapy (n=30) or usual care (n=33) to help them quit. Women were followed up at 10-weeks and smoking abstinence (CO validated) and illicit drug use (detected in urine samples) was measured. No significant difference in tobacco abstinence rates was found (p-value not reported). No significant differences in illicit drug use were found between reported between motivational enhancement therapy and usual care groups. Positive tests for marijuana, cocaine, and opioids were seen in 6%, 26% and 28% or women respectively. 45% of women had positive test for either cocaine of opioids (45%).

Joseph et al (1990, prospective cohort [+]) compared data from 445 patients admitted to an inpatient substance abuse programme pre smoking ban and 457 post smoking ban. (The ban allowed smoking outside hospital buildings). Questionnaires were completed by 91% and 65% of pre and post-ban patients respectively. In the post-ban sample, a greater proportion of smokers abstained for at least a week (41% vs. 9%. P<0.001), reported not smoking regularly (58% vs. 19%, p<0.001), and planned to quit smoking (42% vs. 32%, p<0.001). There was no difference in the proportion of patients who thought that quitting would threaten sobriety (32% vs. 28%, p=0.22).

Joseph (1993a, prospective cohort [+]) followed up the study above (Joseph et al. 1990) by contacting 319 patients by telephone about 1-year after discharge. 156 were treated in an inpatient substance abuse programme before the hospital implemented a smoking ban and 163 were treated after the ban (the ban allowed smoking outside hospital buildings). There was no difference in the proportion of patients who claimed to have an improvement in their chemical dependence (97% vs. 89%, p=0.15). Self-reported abstinence from smoking was higher in the post-ban group (11%) than the pre-ban group (3%), p<0.05.

Joseph et al (1993b, retrospective cohort [-]) reported on patients hospitalised before and after a drug and alcohol treatment unit moved to new premises where smoking was not permitted in-doors. Data from 154 patients hospitalised post- smoking ban who responded to follow-up (out of 168) were compared with data from 160 responders hospitalised presmoking ban (out of 176). The two groups did not differ in drug or alcohol use recovery, although when non-responders were included as treatment failures, the recovery rate of cocaine users was lower in the post-ban group (71% recovered in the pre-ban group vs. 40% in the post-ban group, p<0.05).

Joseph et al (2004, RCT [+]) randomised 499 smokers in treatment for alcohol dependence to a concurrent (during treatment, n=251) or delayed (6 months later, n=248) smoking cessation intervention. There was no significant difference in self-reported 7-day tobacco abstinence rates at 18 months (9% in both groups). There was also no difference in the primary measure of alcohol abstinence (41% in the concurrent group vs. 48% in the delayed group, p=0.14). When using a softer measure of alcohol abstinence, a significant difference appeared (48% vs. 60%, p=0.01). The time to first use of alcohol was also significantly shorter in the concurrent group than in the delayed group (p=0.025). Given that the stop-smoking treatment did not affect smoking rates, any impact on alcohol use would seem to be due to factors other than nicotine deprivation.

Kalman et al (2001, RCT [+]) randomised 36 male smokers from an inpatient veteran substance abuse treatment programme to begin smoking cessation 2 weeks (concurrent treatment) or six weeks (delayed treatment) after admission. Number of drinks per day and percent days of alcohol use were recorded for the 90 days previous to admission and the 20-week period after admission. At the 20-week follow up more people in the delayed condition (n=6) compared to the concurrent condition relapsed back to alcohol (n=3), however this was not significant (p<0.07). No significant difference was seen in smoking abstinence rates between concurrent (n=3) and delayed (8%) treatment conditions (p=0.74).

Reid et al. (2008, RCT [+]) randomised 225 smokers in drug and alcohol maintenance and treatment programmes to smoking cessation treatment to accompany their usual treatment (SC) or the usual treatment only (control). Quit rates were 0% in the control group and about 10% in SC. The two groups did not differ in rates of retention in substance abuse treatment, abstinence from primary substance of abuse, or craving for primary substance of abuse.

Richter et al (2005, prospective cohort, [-]) recruited 28 patients who smoke from a methadone clinic and followed them up for 6-months following the start of smoking cessation treatment. They received a 7 week course of bupropion along with 12-weeks of nicotine gum and six sessions of motivational interviewing. The 6-month CO validated abstinence rate was 14%. There was no significant change in the group as a whole in the proportion of patients using illicit drugs.

Shoptaw et al (1996, prospective cohort, [-]) recruited 17 outpatients who smoke on methadone maintenance, to participate in a 4-weeks contingency management study for smoking cessation. Thrice weekly breath test for CO and urine tests for illicit drug use were undertaken. Although none managed to stop smoking completely during the study, 4 patients managed 3 or more consecutive days of abstinence. Nearly all (16/17) used illicit opiates and 10/17 used cocaine at least once during the study. However those able to abstain for even a few days was significantly less likely to use cocaine (p<0.01). There was no significant association between smoking cessation and illicit opiate use.

Shoptaw et al (2002, RCT [+]) randomised 175 outpatients who smoke and on methadone maintenance to 12 weeks treatment with (1) patch only, (2) a relapse prevention intervention (RPI) + patch, (3) contingency management (CM) + patch + RPI or (4) CM + patch. Thrice weekly breath test for CO and urine tests for illicit drug use during treatment and once at 6 and 12-month follow-up. Overall, smoking abstinence was a significant predictor of opiate abstinence (p=0.0002) and cocaine abstinence (p<0.0001). Individuals receiving the RPI, compared to the other interventions, were more likely to be abstinent from opiates (p<0.0001).

The results of these additional studies tally with the findings of the systematic review and do not raise any additional concerns.

Systematic reviews

Prochaska et al (2004, systematic review, [+]) reviewed 19 RCTs that investigated smoking cessation interventions in patients in substance misuse treatment or recovery. Smoking cessation interventions increased tobacco abstinence rates at the end of treatment (7-day abstinence rates 12% vs. 3% in control groups, RR=2.03 Cl: 1.21-3.39) but not at long-term follow-up (7% vs. 6%). Regarding the decreased use of other substances, there was no difference between smoking cessation intervention and control groups at the end of treatment (RR=1.10, Cl:0.93-1.29), but a significant positive effect at longer term follow-up

(37% vs. 31%, RR=1.25, CI:1.07-1.46). As this is the opposite of the impact the interventions had on smoking, the finding awaits explanation. The review provides no comparison of later drug outcomes between patients who initially stopped smoking versus those who continued to smoke.

Kodl et al (2006, general review, [+]) considered some issues of concurrent or sequential smoking cessation in patients treated for alcohol problems. The authors point out that in studies reviewed by Prochaska et al (2004) very few smokers stopped smoking, and conclude that alcohol-dependent smokers prefer sequential treatment; and that simultaneous treatment can negatively impact alcohol use outcomes, although the literature is not conclusive.

Okoli et al (2010, general review [+]) conducted a review of the literature on smoking cessation interventions in patients on methadone maintenance. The authors identified eight studies, five of which assessed drug use outcomes (Campbell et al 1995; Haugh et al 2004; Richter et al 2005; Shoptaw et al 1996; Shoptaw et al 2002). The conclusion drawn was that smoking cessation treatment does not worsen substance abuse.

INTERPRETATION

Randomised controlled trials of stop-smoking interventions show that the provision of such treatments does not undermine concurrent treatments for alcohol and opiate dependence. However, a more pertinent question of whether abstinence from smoking (as opposed to being in a group offered a stop-smoking treatment) undermines such treatments is not answered well by these studies. This is because the majority analysed only the effects of treatment allocation, and the large majority of smokers did not manage to stop smoking.

Other types of studies provide better information on whether abstinence from tobacco has a positive, negative, or no impact on ability to abstain from other substances. One study showed that the urge to drink following a cue exposure was not affected by tobacco abstinence acutely. One small RCT showed that people who reported not smoking at 6-months were more likely to have better alcohol outcomes that those who were smoking. Three studies compared treatment outcomes before and after hospitals became smoke-free. One of these provides a tentative suggestion that tobacco withdrawal may have a negative effect on treatment for cocaine dependence, but otherwise there were no negative outcomes, and the bans encouraged more smokers to quit. One study comparing objectively measured substance use in maintenance patients who did and did not stop smoking found no effect of tobacco abstinence, though this was a group in very solid remission with drug abstinence rates of almost 100%. Reassuringly, the majority of patients in substance abuse treatments did not think that stopping smoking would threaten their sobriety.

The questions of whether stopping smoking helps with or undermines drug and alcohol sobriety, and whether concurrent or sequential treatments yield better results, have not been fully answered so far and await future trials.

SECTION 4: EFFECTS OF SMOKE-FREE POLICY ON PSYCHIATRIC SYMPTOMS

There is a concern that banning smoking on psychiatric wards may have negative effects on patients' wellbeing and symptoms. We found 16 relevant studies addressing this issue. These are summarised in Table 16.

Table 16: Summary of studies included in Chapter 2 Section 4

Paper	Study Details	Population & Setting	Outcomes	Results	Quality & Notes
Cole et al (2010)	Retrospective cohort study	USA Patients on olanzapine or clozapine before and after smoking ban.	Psychiatric symptoms (BPRS) and Global Assessment of Functioning (GAF)	Decrease in GAF, i.e. worsening of symptoms. Increase in PRN medication in the first few months, decrease thereafter.	Quality +
Cormac et al (2009)	Retrospective cohort study	UK 48 smokers before and after a smoking ban	Doses and plasma levels of clozapine	A 25% increase in clozapine levels >1000 mcg/ml after the ban	Quality +
Cormac et al (2010)	Retrospective cohort study	UK 289 patients (217 smokers) admitted to psychiatric institution over 8- month period.	Incidents, changes in medications and use of NRT from medication charts over 4-month pre and post ban.	No effect on self-harm, verbal abuse, physical aggression and damage to property. Decrease in medication dosing post-ban.	Quality +
El-Guebaly et al (2002)	Review (not systematic)	Literature on smoking bans in mental health and addiction settings.		7 studies that report on effects of total smoking bans. Six reported on change in behaviour.	Quality -
Greenman & McClellan (1991)	Case study	USA 4 patients adversely affected by a total smoking ban.		Considerable staff time spent assessing patients' ability to leave the unit to smoke.	Quality -
Harris et al (2007)	Retrospective cohort study	Canada 119 patients 1- year before and after smoke-free policy.	Physical health, psychiatric symptoms and disruptive behaviours from clinical records.	Post ban smokers less likely to be in a good mood. An increase in plasma clozapine levels and subsequent decrease in dose.	Quality +
Hempel et al (2002)	Retrospective cohort study	USA 140 patients at maximum-security hospital for at least 4 weeks before and after ban.	Disruptive behaviours, medication for agitation, weight gain.	Reduction in disruptive behaviour in moderate and heavy smokers.	Quality +
Hollen et al (2010)	Retrospective cohort study	70 psychiatric hospitals at two time points.	Smoking as precursor to seclusion, smoking related health conditions,	Smokefree policy linked to reduction in smoking as a precursor to seclusion, smoking related health	Quality +

Review 1: Review of effects of nicotine in secondary care

			coercion or threats, elopements and fires.	conditions and coercion or threats	
Meyer (2001)	Before-After case control study	USA 11 patients with schizophrenia receiving stable clozapine doses for at least 30 days.	Changes in clozapine levels after a smoking ban.	Levels were lower pre- ban compared to post- ban.	Quality +
Quin et al (2000)	Prospective cohort study	USA Acts of aggression over one month before and after smoking ban.	Overt Aggression Scale	There was a reduction in verbal and physical acts of aggression	Quality +
Resnick & Bosworth (1989)	Retrospective cohort study	USA 30 consecutive charts from a month before and a month after ban on acute ward	Chart reviews.	No change in drug doses, PRN medications, episodes of seclusion or restraint or discharges against medical advice.	Quality +
Ryabik et al (1994)	Prospective cohort study	USA 194 admissions to a locked psychiatric unit 6 weeks before and after ban.	Security calls per shift, seclusions and restraints, assaults, PRN medications for agitation, NRT gum use, discharges against medical advice.	Few changes	Quality +
Shetty et al (2010)	Retrospective cohort study	UK 56 patient records, resident 3 months before and after, and again 12 months after the ban on smoking on hospital grounds.	Smoking rates, incidents of smoking related aggression, use of tranquillising medicine, serum clozapine levels and use of NRT	Reduction in incidents and aggression postban. 23 smokers on clozapine had increased concentrations, 4 needed dose reduction.	Quality +
Smith et al (1999)	Prospective cohort study	USA 60 patients, 44 smokers admitted to inpatient unit with enforced smokefree policy	BPRS	Mean BPRS scores decreased over 3 days in both smokers and non-smokers.	Quality +
Velasco et al (1996)	Retrospective cohort study	USA 289 patients on a psychiatric unit immediately after the ban and again 2-years later.	Patient records reviewed for calls for security assistance, assaults, PRN use of medication	Increase in verbal assaults and prescribing of PRN medications for anxiety immediately after the ban. Not observed two years later.	Quality +
Voci et al (2010)	Retrospective cohort study	Canada Staff views on change in patient behaviour at 2-7 (n=481) and 31-33 months (n=500)	Staff perceptions and emergency calls before and after ban	More withdrawal symptoms after ban but no change in emergency calls	Quality +

_				
ſ		nast han		
		post ban		

We did not find any systematic reviews of this topic.

El-Guebaly et al (2002, review [-]) reviewed several studies of smoking bans in mental health and addiction settings. Six studies reported on changes in patients' behaviour. Five of these studies (Resnick & Bosworth 1989, Haller et al 1996, Velasco et al 1996, Smith et al 1999, and Quit et al 2000) are described below together with a number of other studies not included in this review. One report (Dingman et al 1988, which according to El-Guebaly et al. found no negative effects of the ban on patient behaviour) could not be obtained and has no abstract.

The majority of the studies described below compare data from hospital records before and after the implementation of a smoke-free policy. Three such reports concerning hospitals treating patients with addictions (Joseph et al. 1990, 1993a, 1993b) were reviewed in Part 3.

Cole et al (2010, retrospective cohort [+]) studied 26 psychiatric patients on olanzapine or clozapine hospitalised before and after implementation of a smoking ban. The authors describe the implementation of a smoke-free environment, but some patients were still able to obtain contraband cigarettes. Psychiatric symptoms (BPRS) and Global Assessment of Functioning (GAF) scores were collected. Patients showed a significant decrease in GAF (39.0 vs. 36.5, p<0.001) indicating a worsening of psychiatric symptoms post-ban. There was a significant increase in PRN medication use (p<0.001) in the first few months following the ban, but this decreased in the reminder of the year. Other changes were not significant.

Cormac et al (2010, prospective cohort [+]) audited data from 289 patients (217 smokers) admitted to a psychiatric institution over an 8-month period (4-months pre and 4-months post smoking ban). The facility was a secure unit and a total ban was enforced. Among smokers there were no significant differences in pre vs. post ban incidence of self-harm (61 vs. 61), verbal abuse (95 vs. 85) physical aggression (22 vs. 30) and damage to property (2 vs. 2; total count 180 vs. 178). Data were also collected in the first week of the 4 months pre ban and the last week of the 4-months post ban. The results showed a significant increase in incidents (158 pre-ban vs. 198 post ban, p=0.01). There was a significant decrease in the mean dose of antipsychotics post-ban (64.06, vs. 61.16, p=0.025). No significant changes were seen in the need for PRN medications.

Greenman & McClellan (1991, case study [-]) report on four patients who were adversely affected by a total smoking ban in a secure mental health unit. Two cases involved patients being transferred to facilities where they could smoke. Considerable staff time was spent assessing patients' ability to leave the unit to smoke.

Harris et al (2007, retrospective cohort [+]) studied 119 psychiatric patients in a maximum-security unit and in an open ward. Across the wards, compared to the year before the implementation of a total smoking ban, post ban smokers were less likely to be in a good mood. They also gained approximately 5 kg of weight. Smokers showed a significant increase in plasma clozapine levels and a subsequent decrease in daily clozapine dose. In the open wards, there was a significant increase in aggression towards staff. There were almost no adverse reactions in patients in the maximum-security unit.

Hempel et al (2002, retrospective cohort [+]) reported on 140 patients staying in a maximum-security psychiatric hospital for at least four weeks before and after the

implementation of total smoking ban. There was no significant change in disruptive behaviour among non-smokers and light smokers. A significant reduction in disruptive behaviour was seen in moderate (49% decrease, p=0.025) and heavy smokers (49% decease, p=0.007). Similar patterns were seen in reduction of sick calls (calls for assessment of physical illness) after the implementation of the smoke-free policy, with moderate (54% reduction, p=0.038) and heavy smokers (61% reduction, p=0.008) showing significant changes. Instances of verbal aggression decreased in light (0.39-0.30, ns), moderate (0.72-0.36, p=0.056) and heavy (0.34-0.11, p=0.034) smokers. All groups gained 7-8 pounds of weight post-ban.

Hollen et al (2010, retrospective cohort [+]) collected data from 70 psychiatric hospitals at two time points (2006 and 2008). All hospitals allowed smoking in 2006, but 28 (40%) banned smoking in hospital (including outside areas, and applied to all staff, patients and visitors) by 2008. In hospitals that had implemented smoke-free policy there was a significant reduction (pre vs. post) in reporting smoking as a precursor to seclusion (9 vs. 1, p=0.021), smoking related health conditions (21 vs. 5, p=0.001) and coercion or threats incidents (14 vs. 2, p<0.001). There were no significant changes in the numbers of hospitals reporting elopements or fires. The only significant change in hospitals that still allowed smoking was a reduction in coercion and threats incidents (22 vs. 10, p=0.04).

Resnick & Bosworth (1989, retrospective cohort [+]) reviewed 30 consecutive charts of patients on an acute locked psychiatric ward from a month before and a month after implementation of a smoke-free policy (total smoking ban). There were no significant changes in antipsychotic drug doses, PRN (as required) psychotropic medications dispensed, episodes of seclusion or restraint or discharges against medical advice.

Ryabik et al (1994, prospective cohort [+]) collected data from 194 admissions to a locked psychiatric unit for 6 weeks before and after the implementation of smoke-free policy. However, despite a total smoking ban within the unit, patients could smoke during out of hospital activities. The following outcomes are presented as number of events per 100 patients per week (pre vs. post smoking ban): security calls (4.5 vs. 4.3, ns); seclusions and restraints (8.7 vs. 11.0, ns); verbal assaults (9.5 vs. 29.5, p=0.075); physical assaults (1.5 vs. 2.8, ns); number of PRN medications for agitation (12.8 vs. 27.5, p<0.05); pieces of nicotine gum dispensed (6.2 vs. 38.8, p<0.01); and discharges against medical advice (0.17 vs. 0.50, ns).

Shetty et al (2010, retrospective cohort [+]) reviewed records of 56 hospitalised patients, 3 months before and after, and again 12 months after the introduction of a total smoking ban in hospital buildings and grounds. 50 patients were smokers. 27 of them used NRT following policy implementation. The number of incidents of verbal aggression 3-months pre and 3-months post ban was 29 vs. 16 (p=0.9), physical aggression 20 vs. 11 (p=0.6); there was no significant change in the use of tranquillisers.

Smith et al (1999, prospective cohort [+]) followed up 60 patients (44 smokers) admitted to an secure inpatient psychiatric unit with an enforced smoke-free policy. Mean BPRS scores decreased over 3 days in both smokers (31.8, 29.4, 28.0) and non-smokers (33.8, 32.7, 32.9). The change in scores between day 1 and 3 was significant in smokers (p<0.001), but not non-smokers. The change in score of the hostility item of the BPRS between days 1 and 2 decreased in smokers (p=0.001), and showed a small, but non-significant increase in non-smokers. 10 smokers used nicotine gum, but most used it only once or twice.

Quin et al (2000, prospective cohort [+]) recorded patients' acts of aggression (using the Overt Aggression Scale) over one month before and after the implementation of smoke-free

policy (no use of tobacco in any part of the hospital campus). There were 1184 verbal acts of aggression before and 656 after the policy was introduced (45% decrease, p<0.01). Similarly there was a decrease in physical acts of aggression (266 before vs. 133 after, 50% decrease, p<0.01)

Velasco et al (1996, retrospective cohort [+]) assessed behaviour in 289 patients on a psychiatric unit immediately after the implementation of a smoke-free policy and again 2-years later. There was a significant increase in verbal assaults and prescribing of PRN medications for anxiety immediately after the ban. However this was not observed two years later.

Voci et al (2010, retrospective cohort [+]) surveyed staff at a large mental health and addiction teaching hospital on their views towards smokefree policy and change in patient behaviour at 2-7 (n=481) and 31-33 months (n=500) post implementation of an indoor smokefree policy (patients could still smoke outside). An objective measure, number of emergency codes called before and after implementation, was also used. The only significant change over time was an increase in agreement that patients were experiencing more withdrawal symptoms after implementation of the smokefree policy (p<0.001). There was no significant change in the emergency codes called during the year before and after the smokefree policy.

We found three reports of the effects of smoking bans on plasma clozapine levels.

Meyer (2001, case control study [+]) studied clozapine levels in 11 patients with schizophrenia before and after a complete smoking ban in a psychiatric hospital (Meyer 2001). Mean plasma clozapine concentrations pre ban was 550+/-160 ng/ml, rising to 993+/-713 ng/ml post-ban, an 80% increase (p<0.034). One patient who had plasma concentration of 3066 ng/ml post ban (261% increase from baseline) suffered aspiration pneumonia.

Cormac et al (2010, retrospective cohort [+]) studied records of 48 smokers before and after a hospital smokefree policy was implemented. Before the ban 2/48 (4.2%) patients had a clozapine level >1000 mcg/ml and mean plasma clozapine concentration was 500 mcg/ml. After the ban 14/48 (29.2%) patients had a clozapine level >1000 mcg/ml and mean plasma clozapine concentration was 900 mcg/ml (p=0.0005).

Shetty et al (2010, retrospective cohort [+]) shows that in 23 smokers on clozapine, there was a significant increase in plasma clozapine concentrations post ban (p=0.0006) and four patients required a dose reduction. At 12 months post policy implementation there was no record of aggression related to nicotine withdrawal.

INTERPRETATION

The reviewed papers provide mixed information, with some studies reporting some negative impact on patient symptoms and behaviour (mostly only during the initial implementation), some finding no adverse effects, and a few studies reporting positive effects. The coverage and enforcement of the smokefree policy, that were not always well described within the studies, may influence the patient outcomes of smoking bans. Partial bans, where smoking is allowed on grounds, or on outings, may result in different outcomes than total smoking bans that prohibit smoking in buildings and on hospital grounds.

It is unknown if negative symptoms experienced by patients who are unable to smoke are secondary to tobacco withdrawal or changes in blood drug levels.

The bans generated an increase in patients' weight, and an increase in systemic levels of clozapine. The striking finding in some studies of patients being more subdued after the ban than before the ban may have been the result of increased sedation due to elevated systemic levels of medication in smokers now unable to smoke.

As the ban on smoking in psychiatric institutions has been implemented across the NHS, the issue is largely academic, though the findings may be relevant for considerations of further bans of smoking also on hospital grounds.

EVIDENCE STATEMENTS

EFFECTS OF SMOKING CESSATION ON PSYCHIATRIC SYMPTOMS

Most of the experimental studies reviewed above had methodological problems but some studies produced interpretable findings. Enforced abstinence from smoking can induce acute discomfort, but in the small self-selected group of patients who manage to achieve longer-term abstinence, no deterioration of mental health was observed. Bupropion promotes smoking cessation and may have positive effects on mood, but the evidence for positive effects of NRT is weaker.

- **ES 2.1** There is strong evidence that PTSD patients who manage to stop smoking do not experience any worsening of their condition (McFall et al 2005, RCT [+]; McFall et al 2010, RCT [++])
- **ES 2.2** There is good evidence that in patients with schizophrenia, overnight abstinence from smoking can increase negative symptoms (Smith et al 2002, cross over trial, [++])
- **ES 2.3** There is moderate evidence that short (7 days) smoking abstinence does not lead to cognitive deterioration but may slow down psychomotor speed (Evins et al 2005a and 2005b, RCT [+])
- **ES 2.4** There is weak to moderate evidence that patches may decrease agitation in smokers with schizophrenia with acute symptoms admitted to non-smoking wards but increase involuntary movements (Allen et al 2011, RCT [+], Dalack et al 1999, RCT [+])
- **ES 2.5** There is strong evidence that treatment with bupropion for smoking cessation does not lead to any deterioration in mental health (Tsoi et al 2010a, systematic review [+]; Tsoi et al 2010b, systematic review [+]; Banham & Gilbody 2010, systematic review [+]; Evins et al 2001, RCT [+]; Evins et al 2005a and 2005b, RCT [+]; Evins et al 2007, RCT [+]; Fatima et al 2005, cross over trial, [+]; George et al 2002, RCT [+]; George et al 2008, RCT [+]).
- **ES 2.6** There is moderate evidence that treatment with bupropion may lead to improved mood and reduction in akathisia (Evins et al 2001, Evins et al 2007, RCT [+]; RCT [+]; George et al 2002, RCT [+])
- **ES 2.7** There is strong evidence that receiving smoking cessation interventions does not adversely affect mental health (Allen et al 2011, RCT [+]; Baker et al 2006, RCT [+]; Evins et al 2001, RCT [+]; Evins et al 2005a and 2005b, RCT [+]; Evins et al 2007, RCT [+]; Fatima et al

- 2005, cross over trial, [+]; Gallagher et al 2007, RCT [+]; George et al 2000, RCT [+]; George et al 2002, RCT [+]; George et al 2008, RCT [+]; Williams et al 2010, RCT [+]).
- **ES 2.8** There is good evidence that among patients with schizophrenia or schizoaffective disorder, those who manage to stop smoking do not experience any worsening in their condition (Evins et al 2007, RCT [+]; Gallagher et al 2007, RCT [+]; Williams et al 2010, RCT [+])
- **ES 2.9** There is moderate evidence that mood improves in depressed smokers who manage to stop smoking compared to those who fail in their quit attempt (Blalock et al 2008, prospective cohort [+]; Thorsteinsson et al 2001, RCT [+])

EFFECTS OF STOPPING SMOKING ON PSYCHIATRIC MEDICATION

All the reviewed medications seem to be metabolised faster by smokers than by non-smokers. The corollary of this finding is that in stable patients on well-tolerated medication doses, stopping smoking is likely to increase systemic levels of these drugs and needs to be accompanied by dose adjustments. We found no data on whether NRT mitigates the effects of stopping smoking on increasing systemic levels of these medications, but it is unlikely to do so.

- **ES 2.10** There is strong evidence that clozapine and olanzapine are metabolised much faster by smokers, and stopping smoking can increase their systemic levels (Derenne & Baldessarini 2005, case study, [-]; Dettling et al. 2000, prospective cohort [+]; Diaz et al 2005, randomised non-controlled trial, [+]; Haring et al. 1989 retrospective cohort [+]; Haslemo et al 2006, prospective cohort [+]; Meyer 2001, case control study [+]; Ozdemir et al 2001, prospective cohort [+]; Pettitt et al. 2009, case study, [-]; Rostami-Hodjegan et al. 2004, retrospective cohort [+]; Sandson et al. 2007, case study, [-]; Seppala et al. 1999, prospective cohort [+]; van der Weide et al. 2003, retrospective cohort, [+]; Wenzel-Seifert et al 2011, retrospective cohort [+]; Wetzel et al. 1998, prospective cohort [+]; Callaghan et al. 1999, prospective cohort [+]; Carrillo et al. 2003, prospective cohort [+]; Gex-Fabry et al 2003, retrospective cohort [+]; Skogh 2002, retrospective cohort [+]; Wu et al. 2008, prospective cohort [+]). Although two studies found no significant effects of smoking on serum clozapine levels (Hasegawa et al. 1993, prospective cohort [+]; Palego et al. 2002, prospective cohort [+]).
- **ES 2.11** There is moderate evidence that haloperidol is metabolised faster by smokers than by non-smokers (Jann et al. 1986, prospective cohort [+]; Miller et al. 1990, prospective cohort [+]; Perry et al. 1993, retrospective cohort [+] found a difference, Fukunda 2000, retrospective cohort [+]) found no difference)
- **ES 2.12** There is moderate evidence that chlorpromazine is metabolised faster by smokers than by non-smokers (Chetty et al. 1994, retrospective cohort [+]; Pantuck et al 1982, prospective cohort, [+]; Stimmel and Falloon (1983, case study [-])
- **ES 2.13** There is moderate evidence that fluphenazine, perphenazine and thioridazine are metabolised faster by smokers than by non-smokers (Ereshefsky et al 1985, retrospective cohort [+]; Jin et al 2010, prospective cohort [+]; Berecz et al 2003, prospective cohort [+])
- **ES 2.14** There is weak evidence that methadone levels increase following a reduction in smoking (Wahawisan et al 2011, case study, [-]).

- **ES 2.15** There is moderate evidence that smoking does not affect the metabolism of triazolam, diazepam or midazolam (Ochs et al. 1987, prospective cohort [+]; Otani et al. 1997, prospective cohort [+]; Ochs et al. 1985, prospective cohort [+]).
- **ES 2.16** There is inconsistent evidence regarding the effect of smoking on alprazolam. One study showed that smoking was associated with increased clearance (Hossain et al. 1997, prospective cohort [+]). Another found that smoking had no effect on any pharmacokinetic parameters (Otani et al. 1997, prospective cohort [+]).
- **ES 2.17** There is weak evidence that smoking increases the metabolism of desmethyldiazepam when given orally (Norman et al. 1981, prospective cohort [+]), but not intravenously (Ochs et al. 1986, prospective cohort [+]).
- **ES 2.18** There is weak evidence that smoking has no effect on the clearance of carbamazepine (Martin et al. 1991, retrospective cohort, [+])
- **ES 2.19** There is moderate evidence that the metabolism of quetiapine (an atypical antipsychotic) is unaffected by tobacco smoke (DeVane & Nemeroff 2001, review [+]).
- **ES 2.20** There is weak evidence that smoking increases metabolism of two selective serotonin reuptake inhibitors duloxetine (Fric et al. 2008, retrospective cohort [+]) and fluvoxamine (Spigset et al. 1995, prospective cohort [+]).
- **ES 2.21** There is weak evidence that smoking has no effect on the metabolism of thiothixene (Ereshesfsky et al. 1991, retrospective cohort, [+]).
- **ES 2.22** There is weak evidence that smoking is associated with lower plasma levels of clomipramine (John et al. 1980, prospective cohort, [+]) and imipramine (Perel et al. 1976, retrospective cohort, [+]).
- **ES 2.23** There is inconsistent evidence regarding the effect of smoking on amitriptyline and nortriptyline. Two studies showed smoking was associated with lower plasma levels of these drugs (Linnoila et al. (1981, prospective cohort, [+]; Perry et al. 1986, prospective cohort, [+]) and three studies found no effect of smoking on pharmacokinetic parameters (Norman et al. 1977, prospective cohort, [+]; Rickels et al. 1983, prospective cohort, [+]; Ziegler & Biggs 1977, prospective cohort, [+]).
- **ES 2.24** There is weak evidence that smoking has no effect on the metabolism of zotepine (Kondo et al. 1996, prospective cohort [+]).
- **ES 2.25** There is moderate evidence that the metabolism of zuclopenthixol (an antipsychotic drug) is unaffected by tobacco smoke (Jaanson et al. 2002, prospective cohort [+]; Jorgensen et al. 1985, prospective cohort [+]).

EFFECTS OF STOPPING SMOKING ON THE USE OF OTHER SUBSTANCES

A number of studies show that the provision of stop-smoking treatments does not undermine concurrent treatments for alcohol and drug dependence. However, the majority of studies analysed only the effects of treatment allocation, and the large majority of smokers did not manage to stop smoking. The questions of whether actual stopping smoking helps with or undermines drug and alcohol sobriety, and whether concurrent or sequential treatments yield better results, have not been fully answered so far and await future trials.

- **ES 2.25** There is strong evidence that receiving smoking cessation treatment (as opposed to actually stopping smoking) does not undermine concurrent treatments for other drug addictions (Brown et al 2001, RCT [+]; Burling et al 2001, RCT [+]; Campbell et al 1995, prospective cohort, [+]; Cooney et al 2007, RCT [+]; Cooney et al 2009, RCT [+]; Dunn et al 2009, prospective cohort [+]; Grant et al 2007, RCT [+]; Haug et al 2004, RCT, [+]; Kalman et al 2001, RCT [+]; Okoli et al 2010, general review [+]; Prochaska et al 2004, systematic review, [+]; Reid et al. 2008, RCT [+]; Richter et al 2005, prospective cohort, [-]; Shoptaw et al 2002, RCT [+])
- **ES 2.26** There is good evidence that in alcoholics, smoking deprivation does not increase cue-induced urge to drink (Cooney et al 2003, randomised cross over trial [++])
- **ES 2.27** There is good evidence that abstinence from smoking does not undermine opioid maintenance treatment in successfully maintained patients (Campbell et al 1995, prospective cohort, [-]; Dunn et al 2009, prospective cohort [+]; Haug et al 2004, RCT, [+]; Okoli et al 2010, general review [+]; Richter et al 2005, prospective cohort, [-]; Shoptaw et al 2002, RCT [+])
- **ES 2.28** There is moderate evidence that being unable to smoke during treatment reduces the efficacy of inpatient treatment for cocaine dependence (Joseph et al 1993b, retrospective cohort [+])
- **ES 2.29** There is good evidence that being unable to smoke during treatment encourages successful smoking cessation later (Joseph et al 1990, prospective cohort [+]; Joseph 1993a, prospective cohort [+]; Joseph et al 2004, RCT [+])
- **ES 2.30** There is weak evidence that smoking cessation treatment may assist with abstinence from opiates (Shoptaw et al 2002, RCT [+]), although a small prospective cohort study showed no beneficial effect (Shoptaw et al 1996, prospective cohort, [-]).
- **ES 2.31** There is weak evidence that smoking cessation is associated with abstinence from alcohol at long-term follow-up (Grant et al 2007, RCT [+]).

EFFECTS OF SMOKE-FREE POLICY ON PSYCHIATRIC SYMPTOMS

Smoking bans generate a significant increase in patients' weight and in systemic levels of clozapine and probably other drugs as well. Otherwise the reviewed papers provide mixed information, with some studies reporting some negative impact on patient symptoms and behaviour (mostly only during the initial implementation), some finding no adverse effects, and some reporting positive effects.

ES 2.31 There is mixed evidence regarding the effect of smokefree policy on behaviour and symptoms in inpatients with mental illness. Five studies found some signs of worsening functioning within a few weeks of the ban (Cole et al 2010, retrospective cohort [+]; Cormac et al 2010, prospective cohort [+]; Harris et al 2007, retrospective cohort [+]; Ryabik et al 1994, prospective cohort [+]; Velasco et al 1996, retrospective cohort [+]). Three studies found no change after smoking ban (Resnick & Bosworth 1989, retrospective cohort [+]; Shetty et al 2010, retrospective cohort [+]; Voci et al 2010, retrospective cohort [+]) and four studies found improvements in disruptive behaviours (Hempel et al 2002, retrospective

- cohort [+]; Hollen et al 2010, retrospective cohort [+]; Smith et al 1999, prospective cohort [+]; Quin et al 2000, prospective cohort [+])
- **ES 2.32** There is moderate evidence that total smoking bans generated a significant weight gain (Harris et al 2007, retrospective cohort [+]; Hempel et al 2002, retrospective cohort [+])
- **ES 2.33** There is good evidence showing that total smoking bans lead to increased systemic levels of clozapine and a need to lower its dosing (Meyer 2001, case control study [+]; Cormac et al 2010, prospective cohort [+]; Shetty et al 2010, retrospective cohort [+])

REFERENCES

References for included papers

- Allen, M. H., M. Debanne, et al. (2011). "Effect of nicotine replacement therapy on agitation in smokers with schizophrenia: a double-blind, randomized, placebo-controlled study." American Journal of Psychiatry **168**(4): 395-399.
- Arnoldi, J. and N. Repking (2011). "Olanzapine-induced parkinsonism associated with smoking cessation." American Journal of Health-System Pharmacy **68**(5): 399-401.
- Baker, A., R. Richmond, et al. (2006). "A randomized controlled trial of a smoking cessation intervention among people with a psychotic disorder." <u>Am J Psychiatry</u> **163**(11): 1934-1942.
- Banham, L. and S. Gilbody (2010). "Smoking cessation in severe mental illness: what works?" Addiction **105**(7): 1176-1189.
- Benazzi, F. and M. Mazzoli (1994). "Psychotic affective disorder after nicotine withdrawal." The American Journal of Psychiatry **151**(3): 452.
- Berecz, R., A. R. De, et al. (2003). "Thioridazine steady-state plasma concentrations are influenced by tobacco smoking and CYP2D6, but not by the CYP2C9 genotype." European Journal of Clinical Pharmacology **59**(1): 45-50.
- Blalock, J. A., J. D. Robinson, et al. (2008). "Nicotine Withdrawal in Smokers With Current Depressive Disorders Undergoing Intensive Smoking Cessation Treatment."

 <u>Psychology of Addictive Behaviors</u> **22**(1): 122-128.
- Bock, B. C., M. G. Goldstein, et al. (1996). "Depression following smoking cessation in women." Journal of Substance Abuse **8**(1): 137-144.
- Bondolfi, G., F. Morel, et al. (2005). "Increased clozapine plasma concentrations and side effects induced by smoking cessation in 2 CYP1A2 genotyped patients." <u>Therapeutic Drug Monitoring</u> **27**(4): 539-543.
- Brown, S. A., E. J. D'Amico, et al. (2001). "Four-year outcomes from adolescent alcohol and drug treatment." <u>Journal of Studies on Alcohol</u> **62**(3): 381-388.
- Brownlowe, K. and C. Sola (2008). "Clozapine toxicity in smoking cessation and with ciprofloxacin." Psychosomatics: Journal of Consultation Liaison Psychiatry **49**(2): 176.
- Burling, T. A., A. S. Burling, et al. (2001). "A controlled smoking cessation trial for substance-dependent inpatients." <u>Journal of consulting and clinical psychology</u> **69**(2): 295-304.
- Callaghan, J. T., R. F. Bergstrom, et al. (1999). "Olanzapine Pharmacokinetic and pharmacodynamic profile." <u>Clinical Pharmacokinetics</u> **37**(3): 177-193.
- Campbell, B. K., N. Wander, et al. (1995). "Treating cigarette smoking in drug-abusing clients." Journal of Substance Abuse Treatment **12**(2): 89-94.
- Carrillo, J. A., A. G. Herraiz, et al. (2003). "Role of the smoking-induced cytochrome P450 (CYP)1A2 and polymorphic CYP2D6 in steady-state concentration of olanzapine." Journal of Clinical Psychopharmacology **23**(2): 119-127.

- Chetty, M., R. Miller, et al. (1994). "Smoking and body weight influence the clearance of chlorpromazine." <u>Eur J Clin Pharmacol</u> **46**(6): 523-526.
- Cole, M. L., E. Trigoboff, et al. (2010). "Impact of Smoking Cessation on Psychiatric Inpatients Treated with Clozapine or Olanzapine." <u>Journal of Psychiatric Practice</u> **16**(2): 75-81.
- Cooney, J. L., N. L. Cooney, et al. (2003). "Effects of nicotine deprivation on urges to drink and smoke in alcoholic smokers." <u>Addiction</u> **98**(7): 913-921.
- Cooney, N. L., J. L. Cooney, et al. (2007). "Concurrent Brief Versus Intensive Smoking Intervention During Alcohol Dependence Treatment." <u>Psychology of Addictive Behaviors</u> **21**(4): 570-575.
- Cooney, N. L., J. L. Cooney, et al. (2009). "Smoking cessation during alcohol treatment: a randomized trial of combination nicotine patch plus nicotine gum." <u>Addiction</u> **104**(9): 1588-1596.
- Cormac, I., A. Brown, et al. (2010). "A retrospective evaluation of the impact of total smoking cessation on psychiatric inpatients taking clozapine." <u>Acta Psychiatrica Scandinavica</u> **121**(5): 393-397.
- Cormac, I., S. Creasey, et al. (2010). "Impact of a Total Smoking Ban in a High Secure Hospital." The Psychiatrist **34**(10): 413-417.
- Dalack, G. W., L. Becks, et al. (1999a). "Nicotine withdrawal and psychiatric symptoms in cigarette smokers with schizophrenia." <u>Neuropsychopharmacology</u> **21**(2): 195-202.
- de Leon, J. (2004). "Atypical antipsychotic dosing: the effect of smoking and caffeine." <u>Psychiatric services</u> **55**(5): 491-493.
- Derenne, J. L. and R. J. Baldessarini (2005). "Clozapine toxicity associated with smoking cessation: case report." <u>American journal of therapeutics</u> **12**(5): 469-471.
- Dettling, M., C. Sachse, et al. (2000). "Long-term therapeutic drug monitoring of clozapine and metabolites in psychiatric in- and outpatients." Psychopharmacology 152(1): 80-86
- DeVane, C. L. and C. B. Nemeroff (2001). "Clinical pharmacokinetics of quetiapine: an atypical antipsychotic." <u>Clinical pharmacokinetics</u> **40**(7): 509-522.
- Diaz, F. J., J. de Leon, et al. (2005). "Plasma clozapine concentration coefficients of variation in a long-term study." Schizophrenia Research **72**(2-3): 131-135.
- Dunn, K. E., S. C. Sigmon, et al. (2009). "Effects Of Smoking Cessation On Illicit Drug Use Among Opioid Maintenance Patients: A Pilot Study." <u>Journal of Drug Issues</u> **39**(2): 313-328.
- El-Guebaly, N., J. Cathcart, et al. (2002). "Public health and therapeutic aspects of smoking bans in mental health and addiction settings." <u>Psychiatric Services</u> **53**(12): 1617-1622.
- Ereshefsky, L. and et al. (1985). "Effects of smoking on fluphenazine clearance in psychiatric inpatients." <u>Biological Psychiatry</u> **20**(3): 329-332.
- Ereshefsky, L., S. R. Saklad, et al. (1991). "Thiothixene pharmacokinetic interactions: a study of hepatic enzyme inducers, clearance inhibitors, and demographic variables."

 <u>Journal of clinical psychopharmacology</u> **11**(5): 296-301.
- Evins, A. E., C. Cather, et al. (2007). "A 12-week double-blind, placebo-controlled study of bupropion SR added to high-dose dual nicotine replacement therapy for smoking cessation or reduction in schizophrenia." <u>Journal of Clinical Psychopharmacology</u> **27**(4): 380-386.
- Evins, A. E., C. Cather, et al. (2005a). "A double-blind placebo-controlled trial of bupropion sustained-release for smoking cessation in schizophrenia." <u>Journal of Clinical Psychopharmacology</u> **25**(3): 218-225.
- Evins, A. E., T. Deckersbach, et al. (2005b). "Independent effects of tobacco abstinence and bupropion on cognitive function in schizophrenia." <u>Journal of Clinical Psychiatry</u> **66**(9): 1184-1190.

- Evins, A. E., V. K. Mays, et al. (2001). "A pilot trial of bupropion added to cognitive behavioral therapy for smoking cessation in schizophrenia." <u>Nicotine Tob Res</u> **3**(4): 397-403.
- Fatemi, S. H., J. M. Stary, et al. (2005). "A double-blind placebo-controlled cross over trial of bupropion in smoking reduction in schizophrenia." <u>Schizophrenia Research</u> **76**(2-3): 353-356.
- Fric, M., B. Pfuhlmann, et al. (2008). "The influence of smoking on the serum level of duloxetine." Pharmacopsychiatry **41**(4): 151-155.
- Fukuda, R. (2000). "Factors affecting serum haloperidol level assessed by longitudinal therapeutic monitoring." Progress in Neuro-Psychopharmacology & Biological Psychiatry 24(8): 1299-1318.
- Gallagher, S. M., P. E. Penn, et al. (2007). "A comparison of smoking cessation treatments for persons with schizophrenia and other serious mental illnesses." <u>Journal of Psychoactive Drugs</u> **39**(4): 487-497.
- George, T. P., J. C. Vessicchio, et al. (2008). "A placebo-controlled trial of bupropion combined with nicotine patch for smoking cessation in schizophrenia." <u>Biological</u> Psychiatry **63**(11): 1092-1096.
- George, T. P., J. C. Vessicchio, et al. (2002). "A placebo controlled trial of bupropion for smoking cessation in schizophrenia." <u>Biological Psychiatry</u> **52**(1): 53-61.
- George, T. P., D. M. Ziedonis, et al. (2000). "Nicotine transdermal patch and atypical antipsychotic medications for smoking cessation in schizophrenia." <u>American Journal</u> of Psychiatry **157**(11): 1835-1842.
- Gex-Fabry, M., A. E. Balant-Gorgia, et al. (2003). "Therapeutic drug monitoring of olanzapine: The combined effect of age, gender, smoking, and comedication." <u>Therapeutic Drug Monitoring</u> **25**(1): 46-53.
- Grant, K. M., S. S. Kelley, et al. (2007). "Bupropion and nicotine patch as smoking cessation aids in alcoholics." Alcohol **41**(5): 381-391.
- Greeman, M. and T. A. McClellan (1991). "Negative effects of a smoking ban on an inpatient psychiatry service." <u>Hospital and Community Psychiatry</u> **42**(4): 408-412.
- Haring, C., U. Meise, et al. (1989). "Dose-related plasma levels of clozapine: influence of smoking behaviour, sex and age." Psychopharmacology: Vol.
- Harris, G. T., D. Parle, et al. (2007). "Effects of a tobacco ban on long-term psychiatric patients." The Journal of Behavioral Health Services & Research **34**(1): 43-55.
- Hasegawa, M., R. Gutierrez-Esteinou, et al. (1993). "Relationship between clinical efficacy and clozapine concentrations in plasma in schizophrenia: effect of smoking." <u>Journal of clinical psychopharmacology</u> **13**(6): 383-390.
- Haslemo, T., P. H. Eikeseth, et al. (2006). "The effect of variable cigarette consumption on the interaction with clozapine and olanzapine." <u>European Journal of Clinical Pharmacology</u> **62**(12): 1049-1053.
- Haug, N. A., D. S. Svikis, et al. (2004). "Motivational enhancement therapy for cigarette smoking in methadone-maintained pregnant women." <u>Psychology of Addictive</u> Behaviors **18**(3): 289-292.
- Hempel, A. G., R. Kownacki, et al. (2002). "Effect of a total smoking ban in a maximum security psychiatric hospital." <u>Behavioral Sciences and the Law</u> **20**(5): 507-522.
- Hill, K. P. and G. Chang (2007). "Cognitive behavioral therapy and nicotine replacement for smoking cessation in psychiatric outpatients with major depression." <u>Addictive Disorders & Their Treatment</u> **6**(2): 67-72.
- Hollen, V., G. Ortiz, et al. (2010). "Effects of Adopting a Smoke-Free Policy in State Psychiatric Hospitals." <u>Psychiatric Services</u> **61**(9): 899-904.
- Hossain, M., E. Wright, et al. (1997). "Nonlinear mixed effects modeling of single dose and multiple dose data for an immediate release (IR) and a controlled release (CR) dosage form of alprazolam." Pharmaceutical research 14(3): 309-315.

- Jaanson, P., T. Marandi, et al. (2002). "Maintenance therapy with zuclopenthixol decanoate: associations between plasma concentrations, neurological side effects and CYP2D6 genotype." Psychopharmacology **162**(1): 67-73.
- Jain, S., J. M. Chawla, et al. (2008). "Changes in cigarette consumption in psychiatric patients: Impact on side-effects or the efficacy of clozapine and olanzapine." <u>Acta</u>
 Neuropsychiatrica **20**(6): 324-326.
- Jann, M. W., S. R. Saklad, et al. (1986). "Effects of smoking on haloperidol and reduced haloperidol plasma concentrations and haloperidol clearance." Psychopharmacology (Berl) **90**(4): 468-470.
- Jenkusky, S. M. (1993). "Use of nicotine patches for schizophrenic patients." <u>The American Journal Of Psychiatry</u> **150**(12): 1899.
- Jin, Y., B. G. Pollock, et al. (2010). "Population pharmacokinetics of perphenazine in schizophrenia patients from CATIE: Impact of race and smoking." <u>Journal of Clinical Pharmacology</u> **50**(1): 73-80.
- John, V. A., D. K. Luscombe, et al. (1980). "Effects of age, cigarette smoking and the oral contraceptive on the pharmacokinetics of clomipramine and its desmethyl metabolite during chronic dosing." <u>The Journal of international medical research</u> 8 Suppl 3: 88-95.
- Jorgensen, A., T. Aaes-Jorgensen, et al. (1985). "Zuclopenthixol decanoate in schizophrenia: serum levels and clinical state." <u>Psychopharmacology</u> **87**(3): 364-367.
- Joseph, A. M. (1993a). "Nicotine treatment at the Drug Dependency Program of the Minneapolis VA Medical Center. A researcher's perspective." <u>Journal Of Substance Abuse Treatment</u> **10**(2): 147-152.
- Joseph, A. M., D. B. Nelson, et al. (2004). "A randomized trial of concurrent versus delayed smoking intervention for patients in alcohol dependence treatment." <u>Journal of Studies on Alcohol **65**(6): 681-691</u>.
- Joseph, A. M., K. L. Nichol, et al. (1993b). "Effect of Treatment for Nicotine Dependence on Alcohol and Drug-Treatment Outcomes." <u>Addictive Behaviors</u> **18**(6): 635-644.
- Joseph, A. M., K. L. Nichol, et al. (1990). "Beneficial effects of treatment of nicotine dependence during an inpatient substance abuse treatment program." <u>Journal of</u> the American Medical Association **263**(22): 3043-3046.
- Kalman, D., K. Hayes, et al. (2001). "Concurrent versus delayed smoking cessation treatment for persons in early alcohol recovery. A pilot study." <u>Journal of substance abuse</u> treatment **20**(3): 233-238.
- Kodl, M., S. S. Fu, et al. (2006). "Tobacco cessation treatment for alcohol-dependent smokers: when is the best time?" <u>Alcohol Res Health</u> **29**(3): 203-207.
- Kondo, T., O. Tanaka, et al. (1996). "Possible inhibitory effect of diazepam on the metabolism of zotepine, an antipsychotic drug." <u>Psychopharmacology</u> **127**(4): 311-314.
- Linnoila, M., L. George, et al. (1981). "Effect of alcohol consumption and cigarette smoking on antidepressant levels of depressed patients." <u>The American journal of psychiatry</u> **138**(6): 841-842.
- Lundberg, S., A. Carlsson, et al. (2004). "Nicotine treatment of obsessive-compulsive disorder." Progress in Neuro-Psychopharmacology & Biological Psychiatry **28**(7): 1195-1199.
- Martin, E. S., 3rd, M. L. Crismon, et al. (1991). "Postinduction carbamazepine clearance in an adult psychiatric population." <u>Pharmacotherapy</u> **11**(4): 296-302.
- McFall, M., A. J. Saxon, et al. (2010). "Integrating Tobacco Cessation Into Mental Health Care for Posttraumatic Stress Disorder A Randomized Controlled Trial." <u>Jama-Journal of the American Medical Association</u> **304**(22): 2485-2493.

- McFall, M., A. J. Saxon, et al. (2005). "Improving the rates of quitting smoking for veterans with posttraumatic stress disorder." <u>American Journal of Psychiatry</u> **162**(7): 1311-1319.
- Meyer, J. M. (2001). "Individual changes in clozapine levels after smoking cessation: Results and a predictive model." <u>Journal of Clinical Psychopharmacology</u> **21**(6): 569-574.
- Miller, D. D., M. W. Kelly, et al. (1990). "The influence of cigarette smoking on haloperidol pharmacokinetics." Biol Psychiatry **28**(6): 529-531.
- Moadel, A. B., M. S. Lederberg, et al. (1999). "Nicotine dependence and withdrawal in an oncology setting: a risk factor for psychiatric comorbidity and treatment non-adherence." Psycho Oncology 8(3): 264-267.
- Norman, T. R., G. D. Burrows, et al. (1977). "Cigarette smoking and plasma nortriptyline levels." Clinical pharmacology and therapeutics **21**(4): 453-456.
- Norman, T. R., A. Fulton, et al. (1981). "Pharmacokinetics of N-desmethyldiazepam after a single oral dose of clorazepate: the effect of smoking." <u>European journal of clinical pharmacology</u> **21**(3): 229-233.
- Ochs, H. R., D. J. Greenblatt, et al. (1987). "Lack of influence of cigarette smoking on triazolam pharmacokinetics." British journal of clinical pharmacology **23**(6): 759-763.
- Ochs, H. R., D. J. Greenblatt, et al. (1985). "Kinetics of diazepam, midazolam, and lorazepam in cigarette smokers." <u>Chest</u> **87**(2): 223-226.
- Ochs, H. R., D. J. Greenblatt, et al. (1986). "Influence of propranolol coadministration or cigarette smoking on the kinetics of desmethyldiazepam following intravenous clorazepate." <u>Klinische Wochenschrift</u> **64**(23): 1217-1221.
- Okoli, C. T., M. Khara, et al. (2010). "Smoking cessation interventions among individuals in methadone maintenance: a brief review." <u>J Subst Abuse Treat</u> **38**(2): 191-199.
- Otani, K., N. Yasui, et al. (1997). "Relationship between single oral dose pharmacokinetics of alprazolam and triazolam." International clinical psychopharmacology **12**(3): 153-157.
- Ozdemir, V., W. Kalow, et al. (2001). "CYP1A2 activity as measured by a caffeine test predicts clozapine and active metabolite steady-state concentrationin patients with schizophrenia." J Clin Psychopharmacol **21**(4): 398-407.
- Palego, L., L. Biondi, et al. (2002). "Clozapine, norclozapine plasma levels, their sum and ratio in 50 psychotic patients: influence of patient-related variables." Progress in neuro-psychopharmacology-8-biological-psychiatry **26**(3): 473-480.
- Pantuck, E. J., C. B. Pantuck, et al. (1982). "Cigarette smoking and chlorpromazine disposition and actions." <u>Clin Pharmacol Ther</u> **31**(4): 533-538.
- Perel, J. M., J. Mendlewicz, et al. (1976). "Plasma levels of imipramine in depression. Environmental and genetic factors." <u>Neuropsychobiology</u> **2**(4): 193-202.
- Perry, P. J., J. L. Browne, et al. (1986). "Effects of smoking on nortriptyline plasma concentrations in depressed patients." <u>Therapeutic drug monitoring</u> **8**(3): 279-284.
- Perry, P. J., D. D. Miller, et al. (1993). "Haloperidol dosing requirements: the contribution of smoking and nonlinear pharmacokinetics." <u>Journal Of Clinical Psychopharmacology</u> **13**(1): 46-51.
- Pettitt, K., J. Gardiner, et al. (2009). The effect of a ward-based smokefree initiative on clozapine serum levels in a forensic inpatient unit. Auckland, New Zealand, Waitemata District Health Board.
- Prochaska, J. J., K. Delucchi, et al. (2004). "A meta-analysis of smoking cessation interventions with individuals in substance abuse treatment or recovery." <u>Journal of Consulting and Clinical Psychology</u> **72**(6): 1144-1156.
- Quinn, J., J. D. Inman, et al. (2000). "Results of the conversion to a tobacco-free environment in a state psychiatric hospital." <u>Administration and Policy in Mental Health</u> **27**(6): 451-453.

- Reid, M. S., B. Fallon, et al. (2008). "Smoking Cessation Treatment in Community-based Substance Abuse Rehabilitation Programs." <u>Journal of Substance Abuse Treatment</u> **35**(1): 68-77.
- Resnick, M. P. and E. E. Bosworth (1989). "A smoke-free psychiatric unit." <u>Hospital & Community Psychiatry</u> **40**(5): 525-527.
- Richter, K. P., R. M. McCool, et al. (2005). "Dual pharmacotherapy and motivational interviewing for tobacco dependence among drug treatment patients." <u>Journal of</u> Addictive Diseases **24**(4): 79-90.
- Rickels, K., C. Weise, et al. (1983). "Tricyclic plasma levels in depressed outpatients treated with amitriptyline." <u>Psychopharmacology</u> **80**(1): 14-18.
- Rostami-Hodjegan, A., A. M. Amin, et al. (2004). "Influence of dose, cigarette smoking, age, sex, and metabolic activity on plasma clozapine concentrations: a predictive model and nomograms to aid clozapine dose adjustment and to assess compliance in individual patients." Journal of clinical psychopharmacology **24**(1): 70-78.
- Ryabik, B. M., S. B. Lippmann, et al. (1994). "Implementation of a smoking ban on a locked psychiatric unit." General Hospital Psychiatry **16**(3): 200-204.
- Sandson, N. B., K. L. Cozza, et al. (2007). "Clozapine case series." <u>Psychosomatics</u> **48**(2): 170-175.
- Scharf, D. (2009). "Off-label prescribing of the nicotine patch for psychiatric patients." <u>Canadian Nurse</u> **105**(9).
- Seppala, N. H., E. V. Leinonen, et al. (1999). "Clozapine serum concentrations are lower in smoking than in non-smoking schizophrenic patients." Pharmacology & toxicology 85(5): 244-246.
- Shetty, A., R. Alex, et al. (2010). "The experience of a smoke-free policy in a medium secure hospital." The Psychiatrist **34**(7): 287-289.
- Shoptaw, S., M. Jarvik, et al. (1996). "Contingency management for tobacco smoking in methadone-maintained opiate addicts." <u>Addictive Behaviors</u> **21**(3): 409-412.
- Shoptaw, S., E. Rotheram-Fuller, et al. (2002). "Smoking cessation in methadone maintenance." Addiction **97**(10): 1317-1328; discussion 1325.
- Skogh, E., F. Bengtsson, et al. (1999). "Could discontinuing smoking be hazardous for patients administered clozapine medication? A case report." <u>Therapeutic Drug Monitoring</u> **21**(5): 580-582.
- Skogh, E., M. Reis, et al. (2002). "Therapeutic drug monitoring data on olanzapine and its N-demethyl metabolite in the naturalistic clinical setting." Therapeutic Drug Monitoring 24(4): 518-526.
- Smith, C. M., C. A. Pristach, et al. (1999). "Obligatory cessation of smoking by psychiatric inpatients." <u>Psychiatric Services</u> **50**(1): 91-94.
- Smith, R. C., A. Singh, et al. (2002). "Effects of cigarette smoking and nicotine nasal spray on psychiatric symptoms and cognition in schizophrenia." <u>Neuropsychopharmacology</u> **27**(3): 479-497.
- Spigset, O., L. Carleborg, et al. (1995). "Effect of cigarette smoking on fluvoxamine pharmacokinetics in humans." <u>Clinical pharmacology and therapeutics</u> **58**(4): 399-403
- Stimmel, G. L. and I. R. Falloon (1983). "Chlorpromazine plasma levels, adverse effects, and tobacco smoking: case report." <u>The Journal Of Clinical Psychiatry</u> **44**(11): 420-422.
- Thorsteinsson, H. S., J. C. Gillin, et al. (2001). "The effects of transdermal nicotine therapy for smoking cessation on depressive symptoms in patients with major depression."

 Neuropsychopharmacology **24**(4): 350-358.
- Tsoi, D. T., M. Porwal, et al. (2010a). "Interventions for smoking cessation and reduction in individuals with schizophrenia." <u>Cochrane Database of Systematic Reviews</u>(6).

- Tsoi, D. T.-y., M. Porwal, et al. (2010b). "Efficacy and Safety of Bupropion for Smoking Cessation and Reduction in Schizophrenia: Systematic Review and Meta-Analysis." The British Journal of Psychiatry **196**(5): 346-353.
- van der Weide, J., L. S. Steijns, et al. (2003). "The effect of smoking and cytochrome P450 CYP1A2 genetic polymorphism on clozapine clearance and dose requirement." Pharmacogenetics **13**(3): 169-172.
- Velasco, J., T. D. Eells, et al. (1996). "A two-year follow-up on the effects of a smoking ban in an inpatient psychiatric service." <u>Psychiatric Services (Washington</u> **47**(8): 869-871.
- Voci, S., S. Bondy, et al. (2010). "Impact of a smoke-free policy in a large psychiatric hospital on staff attitudes and patient behavior." <u>General Hospital Psychiatry</u> **32**(6): 623-630.
- Wahawisan, J., S. Kolluru, et al. (2011). "Methadone toxicity due to smoking cessation-a case report on the drug-drug interaction involving cytochrome p450 isoenzyme 1a2."

 Annals of Pharmacotherapy **45**(6).
- Weiner, E., A. Buchholz, et al. (2011). "Varenicline for smoking cessation in people with schizophrenia: A double blind randomized pilot study." <u>Schizophrenia Research</u> **129**(1): 94-95.
- Wenzel-Seifert, K., A. Koestlbacher, et al. (2011). "Dose-dependent effects of cigarette smoking on serum concentrations of psychotropic drugs." <u>Therapeutic Drug</u> Monitoring **33**(4): 481-482.
- Wetzel, H., I. Anghelescu, et al. (1998). "Pharmacokinetic interactions of clozapine with selective serotonin reuptake inhibitors: differential effects of fluvoxamine and paroxetine in a prospective study." <u>Journal Of Clinical Psychopharmacology</u> **18**(1): 2-9.
- Williams, J. M., M. L. Steinberg, et al. (2010). "Comparison of two intensities of tobacco dependence counseling in schizophrenia and schizoaffective disorder." <u>Journal of Substance Abuse Treatment</u> **38**(4): 384-393.
- Williams, J. M., D. M. Ziedonis, et al. (2004). "A case series of nicotine nasal spray in the treatment of tobacco dependence among patients with schizophrenia." <u>Psychiatric</u> Services **55**(9): 1064-1066.
- Wu, T. H., C. C. Chiu, et al. (2008). "Pharmacokinetics of olanzapine in Chinese male schizophrenic patients with various smoking behaviors." Psychopharmacology & Biological Psychiatry 32(8): 1889-1893.
- Ziegler, V. E. and J. T. Biggs (1977). "Tricyclic plasma levels. Effect of age, race, sex, and smoking." <u>JAMA: the journal of the American Medical Association</u> **238**(20): 2167-2169.
- Zullino, D. F., D. Delessert, et al. (2002). "Tobacco and cannabis smoking cessation can lead to intoxication with clozapine or olanzapine." International Clinical
 Psychopharmacology 17(3): 141-143.

References for excluded papers

- Anonymous (1996). "Practice guideline for the treatment of patients with nicotine dependence. American Psychiatric Association." <u>The American Journal Of Psychiatry</u> **153**(10 Suppl): 1-31.
- Anonymous (2007). "Smoking cessation for psychotic patients facing compulsory treatment in a French inpatient psychiatric unit Abstracts." <u>Bmc Psychiatry</u> **7**: P1-P1.
- Anonymous (2011). "Nicotine replacement therapy may ease agitation for hospitalized patients with schizophrenia." <u>Harvard Mental Health Letter</u> **27**(12): 7-7.
- Banham, L., S. Gilbody, et al. (2008). "A smoking ban in psychiatric units: threat or opportunity?" <u>Mental Health Family Medicine</u> **5**(3).

- Bersani, F. S., E. Capra, et al. (2011). "Factors affecting interindividual differences in clozapine response: a review and case report." <u>Human Psychopharmacology-Clinical</u> and Experimental **26**(3): 177-187.
- Brown, R. A., S. E. Ramsey, et al. (2003). "Effects of motivational interviewing on smoking cessation in adolescents with psychiatric disorders." <u>Tobacco Control</u> **12**: iv3-10.
- Campion, J., K. Checinski, et al. (2008b). "Smoking by people with mental illness and benefits of smoke-free mental health services." <u>Advances in Psychiatric Treatment</u> **14**(3): 217-228.
- Conners, C. K., E. D. Levin, et al. (1996). "Nicotine and attention in adult attention deficit hyperactivity disorder (ADHD)." <u>Psychopharmacology Bulletin</u> **32**(1): 67-73.
- Dalack, G. W., L. Becks, et al. (1997) "The effects of treated and untreated nictoine withdrawal on smokers with schizoprhenia conference abstracts." Schizophrenia Research, Research (Special Issue) The VIth International Congress on Schizophrenia Research, Colorado Springs, Colorado, USA.12 16 April 1997.
- Dalack, G. W. and J. H. Meador-Woodruff (1999). "Acute feasibility and safety of a smoking reduction strategy for smokers with schizophrenia." <u>Nicotine & tobacco research</u>: official journal of the Society for Research on Nicotine and Tobacco **1**(1): 53-57.
- Dingman, P., M. Resnick, et al. (1988). "A nonsmoking policy on an acute psychiatric unit." <u>J Psychosoc Nurs Ment Health Serv</u> **26**(12): 11-14.
- El-Guehaly, N., J. Cathcart, et al. (2002). "Smoking cessation approaches for persons with mental illness or addictive disorders." <u>Psychiatric Services</u> **53**(9): 1166-1170.
- Elkader, A. K., B. Brands, et al. (2009). "Methadone-Nicotine Interactions in Methadone Maintenance Treatment Patients." <u>Journal of Clinical Psychopharmacology</u> **29**(3): 231-238.
- Elliott, W. T. (2009). "Smoking cessation and psychiatric effects." <u>Primary Care Reports</u>: 2-2.
- Els, C. (2004). "What is the role of pharmacotherapy in tobacco cessation in patients with schizophrenia?" <u>Journal Of Psychiatry & Neuroscience: JPN</u> **29**(3): 240.
- Etter, M., A. N. Khan, et al. (2008). "Acceptability and impact of a partial smoking ban followed by a total smoking ban in a psychiatric hospital." <u>Preventive Medicine</u> **46**(6): 572-578.
- Fagerstrom, K. and H. J. Aubin (2009). "Management of smoking cessation in patients with psychiatric disorders." <u>Current Medical Research and Opinion</u> **25**(2): 511-518.
- Gariti, P., A. Alterman, et al. (2002). "Nicotine intervention during detoxification and treatment for other substance use." <u>American Journal of Drug and Alcohol Abuse</u> **28**(4): 673-681.
- Gehricke, J.-G., N. Hong, et al. (2009). "Effects of Transdermal Nicotine on Symptoms, Moods, and Cardiovascular Activity in the Everyday Lives of Smokers and Nonsmokers With Attention-Deficit/Hyperactivity Disorder." Psychology of Addictive Behaviors 23(4): 644-655.
- Granick, A. (1988). "Nicotine Addiction in the Psychiatric-Hospital a Preliminary-Report Response." <u>Psychiatric Journal of the University of Ottawa-Revue De Psychiatrie De L Universite D Ottawa</u> **13**(4): 239-239.
- Greenwood-Smith, C., D. I. Lubman, et al. (2003). "Serum clozapine levels: a review of their clinical utility." <u>Journal of Psychopharmacology</u> **17**(2): 234-238.
- Hall, S. M., R. F. Munoz, et al. (1996). "Mood management and nicotine gum in smoking treatment: a therapeutic contact and placebo-controlled study." <u>Journal of Consulting and Clinical Psychology</u> **64**(5): 1003-1009.
- Hall, S. M., R. F. Muñoz, et al. (1993). "Nicotine, negative affect, and depression." <u>Journal of Consulting and Clinical Psychology</u> **61**(5): 761-767.

- Hall, S. M., J. Y. Tsoh, et al. (2006). "Treatment for cigarette smoking among depressed mental health outpatients: A randomized clinical trial." <u>American Journal of Public</u> Health **96**(10): 1808-1814.
- Hartman, N., G. B. Leong, et al. (1991). "Transdermal nicotine and smoking behavior in psychiatric patients." <u>American Journal of Psychiatry</u> **148**(3): 374-375.
- Hays, J. T., S. J. Leischow, et al. (2010). "Adherence to treatment for tobacco dependence: Association with smoking abstinence and predictors of adherence." <u>Nicotine & Tobacco Research</u> **12**(6): 574-581.
- Hughes, J. R. (1987). "'Nicotine and panic attacks': Dr Hughes replies." <u>The American Journal of Psychiatry</u> **144**(2): 255.
- Jochelson, K. and B. Majrowski (2006). "Clearing the air: debating smoke-free policies in psychiatric units."
- Julyan, T. E. (2006). "Exempting mental health units from smoke-free laws Nicotine can have beneficial effects." <u>British Medical Journal</u> **333**(7567): 551-551.
- Kalman, D., K. Hayes, et al. (2001). "Concurrent versus delayed smoking cessation treatment for persons in early alcohol recovery A pilot study." <u>Journal of Substance Abuse</u> Treatment **20**(3): 233-238.
- Kalman, D., L. Herz, et al. (2011). "Incremental efficacy of adding bupropion to the nicotine patch for smoking cessation in smokers with a recent history of alcohol dependence: Results from a randomized, double-blind, placebo-controlled study." <u>Drug & Alcohol</u> Dependence **118**(2-3): 111-118.
- Karam-Hage, M., S. Strobbe, et al. (2011). "Bupropion-SR for Smoking Cessation in Early Recovery from Alcohol Dependence: A Placebo-Controlled, Double-Blind Pilot Study." <u>American Journal of Drug and Alcohol Abuse</u> **37**(6): 487-490.
- Keizer, I., V. Descloux, et al. (2009). "Variations in Smoking after Admission to Psychiatric Inpatient Units and Impact of a Partial Smoking Ban on Smoking and on Smoking-Related Perceptions." International Journal of Social Psychiatry **55**(2): 109-123.
- Kisely, S. and L. A. Campbell (2008). "Use of smoking cessation therapies in individuals with psychiatric illness: an update for prescribers." <u>CNS Drugs</u> **22**(4): 263-273.
- Knadler, M. P., E. Lobo, et al. (2011). "Duloxetine Clinical Pharmacokinetics and Drug Interactions." Clinical Pharmacokinetics **50**(5): 281-294.
- Kroger, C., K. Metz, et al. (2005). "Nicotine replacement therapy in German rehabilitation centers." <u>Nicotine & Tobacco Research</u> **7**(4): 647-648.
- Kumari, V. and P. Postma (2005). "Nicotine use in schizophrenia: The self medication hypotheses." <u>Neuroscience and Biobehavioral Reviews</u> **29**(6): 1021-+.
- Lawn, S. and R. Pols (2003). "Nicotine withdrawal: pathway to aggression and assault in the locked psychiatric ward?" <u>Australasian Psychiatry</u> **11**(2): 194-203.
- Levin, D. C., K. S. Little, et al. (1996). "Addition of anticholinergic solution prolongs bronchodilator effect of beta(2) agonists in patients with chronic obstructive pulmonary disease." American Journal of Medicine **100**: S40-S48.
- Levin, E. D. and A. H. Rezvani (2007). "Nicotinic interactions with antipsychotic drugs, models of schizophrenia and impacts on cognitive function." <u>Biochemical Pharmacology</u> **74**(8): 1182-1191.
- Matthews, A. M., V. B. Wilson, et al. (2011). "The role of antipsychotics in smoking and smoking cessation." <u>CNS Drugs</u> **25**(4): 299-315.
- Nursing Standard (2009). "Smoking ban blamed for alleged attack on mental health nurses." Nursing Standard **24**(9): 10-10.
- Prochaska, J. J., L. Fletcher, et al. (2006). "Return to smoking following a smoke-free psychiatric hospitalization." <u>American Journal on Addictions</u> **15**(1): 15-22.
- Prochaska, J. J., P. Gill, et al. (2004). "Treatment of tobacco use in an inpatient psychiatric setting." Psychiatric Services **55**(11): 1265-1270.

- Prochaska, J. J., S. E. Hall, et al. (2009). "Stage-tailored tobacco cessation treatment in inpatient psychiatry." <u>Psychiatric Services</u> **60**(6): 848.
- Punnoose, S. and M. R. Belgamwar (2006). "Nicotine for schizophrenia." <u>Cochrane Database of Systematic Reviews</u>(1).
- Saxon, A. J., R. McGuffin, et al. (1997). "An open trial of transdermal nicotine replacement therapy for smoking cessation among alcohol- and drug-dependent inpatients." Journal of Substance Abuse Treatment **14**(4): 333-337.
- Scharf, D., T. Fabian, et al. (2011). "Nicotine replacement prescribing trends in a large psychiatric hospital, before and after implementation of a hospital-wide smoking ban." <u>Nicotine & Tobacco Research</u> **13**(6): 466-473.
- Schwenger, E., J. Dumontet, et al. (2011). "Does Olanzapine Warrant Clinical Pharmacokinetic Monitoring in Schizophrenia?" <u>Clinical Pharmacokinetics</u> **50**(7): 415-428.
- Strong, D. R., C. W. Kahler, et al. (2004). "Nicotine withdrawal among adolescents with acute psychopathology: An item response analysis." <u>Nicotine & Tobacco Research</u> **6**(3): 547-557.
- Taylor, N. E., R. N. Rosenthal, et al. (1993). "The feasibility of smoking bans on psychiatric units." <u>General Hospital Psychiatry</u> **15**(1): 36-40.
- Tidey, J. W., D. J. Rohsenow, et al. (2008). "Effects of smoking abstinence, smoking cues and nicotine replacement in smokers with schizophrenia and controls." <u>Nicotine & Tobacco Research</u> **10**(6): 1047-1056.
- Van Dongen, C. J. (1999). "Smoking and persistent mental illness: an exploratory study." Journal of Psychosocial Nursing & Mental Health Services **37**(11): 26.
- Williams, J. M. and J. R. Hughes (2003). "Pharmacotherapy: Treatments for tobacco dependence among smokers with mental illness or addiction." <u>Psychiatric Annals</u> **33**(7): 457-466.
- Yeh, J. and A. Lee (2009). "Clozapine-induced pulmonary embolism: A case report and literature review." <u>Hospital Pharmacy</u> **44**(1): 36-40.

Additional references

- Aubin, H. (2009). "Management of emergent psychiatric symptoms during smoking cessation." Current Medical Research & Opinion **25**(2): 519-525.
- Aubin, H. J., H. Rollema, et al. (2012). "Smoking, quitting, and psychiatric disease: A review." Neuroscience And Biobehavioral Reviews **36**(1): 271-284.
- Campion, J., K. Checinski, et al. (2008a). "Review of smoking cessation treatments for people with mental illness." <u>Advances in Psychiatric Treatment</u> **14**(3): 208-216.
- Desai, H. D., J. Seabolt, et al. (2001). "Smoking in patients receiving psychotropic medications A pharmacokinetic perspective." Cns Drugs **15**(6): 469-494.
- Kroon, L. A. (2007). "Drug interactions with smoking." <u>American Journal of Health-System</u> Pharmacy **64**(18): 1917-1921.
- Montalto, N. J. and P. Farid (1997). "Smoking and drug interactions: medication adjustments to consider." <u>Consultant (00107069)</u> **37**(2): 259-262.
- Murray, M. (2010). "Cytochromes P450: Roles in the biotransformation of chemicals in cigarette smoke and impact of smoking cessation on concurrent drug therapy." <u>Journal of Smoking Cessation</u> **5**(2): 107-114.
- Schaffer, S. D., S. Yoon, et al. (2009). "A review of smoking cessation: potentially risky effects on prescribed medications." <u>Journal of Clinical Nursing</u> **18**(11): 1533-1540.
- Zevin, S. and N. L. Benowitz (1999). "Drug interactions with tobacco smoking An update." Clinical Pharmacokinetics **36**(6): 425-438.

Review 1: Review of effects of nicotine in secondary care

CHAPTER 3

Safety of nicotine replacement use in pregnancy

INTRODUCTION

Smoking in pregnancy carries a number of risks. The majority of these are associated with non-nicotine components of tobacco smoke including carbon monoxide and heavy metals. However nicotine is also associated with risks to the foetus and pregnancy.

Most experts agree that it is best for women to avoid any form of nicotine throughout pregnancy. However most pregnant smokers in the UK continue to smoke throughout pregnancy (Hajek, West et al. 2001). For pregnant women who are having difficulty abstaining from smoking, a question arises whether NRT may provide a lower risk option than smoking.

There is an associated question of whether NRT is effective in pregnant smokers. This is covered in Review 2, which provides a systematic review of the relevant literature and meta-analysis. Here we focus on the issues of nicotine safety.

Below we present data from 27 studies that seek to determine the health effects of NRT on the foetus and newborn children. We divided the literature into experimental studies, epidemiological studies, systematic reviews, and opinion pieces. A brief interpretative summary of findings is provided at the end of each section, and evaluation and evidence statements are at the end of the Chapter.

Table 17: Summary of studies included in Chapter 3

Paper	Study Details	Population & Setting	Outcomes	Results	Quality
					& Notes
Coleman et	Systematic	5 RCTs of NRT (3	Abstinence rates,	No difference in adverse	Quality
al (2010)	review	placebo-controlled, 2	birth outcomes	pregnancy outcomes,	++
		non-placebo controlled)	adherence and side	trends for better	
			effects.	outcomes in NRT groups.	
Coleman et	Randomised	UK	Abstinence rates,	No difference in adverse	Quality
al (2012)	controlled	1050 pregnant women	birth outcomes	pregnancy outcomes, but	++
	trial	assigned to 8 weeks of	adherence and side	active patch users were	
		15mg/16 hour patches	effects.	more likely to have	
		or placebo		caesarean section	
Damgaard et	Prospective	Finland and Denmark	Questionnaires	Smoking not a risk factor	Quality +
al (2008)	cohort study	Pregnant women	included smoking	for cryptorchidism. Boys	
		(n=4957) completed	status and use of	of NRT users regardless of	
		health questionnaires in	NRT. 2,496 boys	smoking status had	
		1st trimester.	examined for	increased risk compared	
			cryptorchidism.	to never smokers.	
Dempsey et	Prospective	USA	Blood and urine	Increase in clearance of	Quality
al (2002)	experimental	10 pregnant women	measurements	nicotine and cotinine	++
	study	received infusions of		during pregnancy,	
		deuterium-labelled		compared with the post	
		nicotine and cotinine		partum period.	

Review 1: Review of effects of nicotine in secondary care

		during and after pregnancy after overnight abstinence from smoking.			
Gaither et al (2009)	Retrospective cohort study	USA 5716 women from monthly random sampling using birth certificates mailed questionnaires.	Self-reported if a healthcare professional recommended NRT, preterm birth and low birth weight (LBW)	225 were recommended or prescribed NRT. Those recommended NRT were more likely to have LBW or preterm baby than non-smokers.	Quality -
Hackman et al (1999) Pilot study for Kapur et al (2001)	Prospective cohort study	Canada 7 pregnant women who smoke were given 15mg/16 hour patches to use daily for a week	Serum and salivary nicotine and cotinine	Mean serum cotinine significantly decreased from baseline smoking levels.	Quality -
Hegaard et al (2003)	Quasi- randomised controlled trial	Denmark 647 pregnant smokers received counselling + 15mg/16 hr patch and/or 2mg gum for 11 weeks or usual care	Abstinence (salivary cotinine) and birth weight	Abstinence rates higher in NRT group. No differences in birth weight.	Quality +
Hegaard et al (2004)	Case control study	See Hegaard et al (2003) 75 women in the intervention group that used NRT matched with 2 comparable controls from control group.	Incidence of pregnancy related complications	No difference between the groups in number of pre-term births. No foetal deaths.	Quality +
Hotham (2006)	Randomised controlled trial	Australia 40 pregnant women received counselling or counselling plus 15mg/16hr nicotine patches for 12 weeks.	Abstinence (CO validated), adverse events	Abstinence in 3/20 vs. 0/20 of the intervention and control groups. Only 5 participants used patches for 12 weeks. No serious AEs reported.	Quality – Small sample for an outcome study
llett et al (2003)	Prospective cohort study	Australia 15 lactating women stopped smoking using nicotine patches (21mg for 6 weeks, 14mg for 2 weeks, 7 mg for 2 weeks).	Abstinence (CO validated); milk intake over 24hr whilst smoking and on patches; nicotine and cotinine in milk and plasma	Infant milk intake similar across conditions. Milk nicotine similar with smoking and 21mg patch. 14mg and 7mg produced lower concentrations than smoking.	Quality +
Kapur (2001)	Randomised controlled trial	Canada 30 pregnant smokers given 16h nicotine or placebo patch for 12 weeks.	Smoking status, adverse events	No effect on stopping smoking. One woman, on placebo, reported rapid and forceful foetal movements 3 hours after quitting smoking.	Quality - Small sample for an outcome study
Lassen et al (2010)	Retrospective cohort study	Denmark 72,761 women interviewed by phone at 16 and 31 weeks gestation.	NRT use and smoking status from interviews, birth outcome data from national registry.	1,828 women reported NRT use during 27 weeks of pregnancy. No effect on birth weight.	Quality +
Lehtovirta et al (1983)	Non randomised trial	Finland 31 pregnant women (8 current smokers, 23 ex-	Foetal heart rate variability, maternal blood pressure and	Gum associated with a transient decrease in the interval index of FHR	Quality – Mix of smokers

Review 1: Review of effects of nicotine in secondary care

		smokers) chewed 2mg	HR.	variability. Maternal BP	and ex- smokers
		nicotine gum for 20 minutes or smoked a herbal cigarette		and HR increased during chewing gum and smoking.	
Lindbald & Marsal (1987)	RCT cross-over	Sweden 20 pregnant smokers, after overnight abstinence chewed 4mg gum or placebo	Maternal and foetal hameodynamics and blood samples	Increase in maternal HR and BP on gum, but no changes in FHR, aortic or umbilical venous blood flow.	Quality +
Lindbald et al (1988)	RCT cross-over	Sweden 24 pregnant smokers. Group 1 on normal cigarette (NC), two NCs, 1 herbal cigarette (HC), and 2 HCs. Group 2 on 4mg gum (4G) followed by placebo gum (PG), b) 2 PGs in sequence and c) 2 4Gs in sequence.	Blood nicotine and catecholamine, maternal HR and BP and FHR and foetal blood flow.	Smoking and 4Gs increased maternal HR and BP. FHR increased after NCs, but not after 2 4Gs. A similar pattern in foetal aortic blood flow. Umbilical vein blood flow increased after NC smoking only.	Quality +
Lumley et al (2009)	Systematic review	72 RCTs of smoking cessation in pregnancy. 5 trials assessed efficacy of NRT, and 3 reported birth outcomes.	Smoking status, birth weight; pre- term birth	No difference in birth weight, number of low birth weight babies or preterm births.	Quality ++
Morales- Suarez- Varela et al (2006)	Retrospective cohort study	Denmark 76,768 women with singleton births. 250 reported using NRT, 20,603 women reported smoking, and 56,165 were non-smokers.	NRT use and smoking status from interviews, birth outcome data from national registry.	Congenital malformations did not differ between smokers and nonsmokers. Higher prevalence in children of non-smoking NRT users compared to non-smokers	Quality +
Gobur et al (1999)	Prospective cohort study	USA 8-week course of 22mg/24 hour patch in 21 pregnant smokers	Blood nicotine and cotinine, FHR, biophysical profile. Doppler flow on days 1 and 4.	Nicotine and continue concentrations with patch not different from smoking. Morning FHR when smoking higher than on patch.	Quality +
Oncken et al (1996)	Randomised controlled trial	USA 29 pregnant smokers either continued smoking or abstained and used at least 6 pieces of 2mg nicotine gum per day for 5 days.	Blood nicotine and cotinine concentration, maternal and foetal haemodynamic parameters.	Significant reductions were seen in nicotine and cotinine levels in the gum group. Changes in haemodynamic parameters were greatest during smoking.	Quality +
Oncken et al (1997)	Randomised crossover study	USA 23 women used a 21mg patch or smoked ad lib for 8 hours after overnight abstinence. Crossed over after a week.	Blood samples of nicotine and cotinine concentrations, maternal BP and HR and FHR.	No significant differences seen in blood nicotine or cotinine levels between groups. There was a nonsignificant loss in FHR reactivity between the 2 groups.	Quality +
Oncken et al (2008)	Randomised controlled trial	USA 194 pregnant smokers on 6 weeks nicotine 2mg gum or placebo	Abstinence at 32-35 weeks gestation, birth weight, adverse events	No difference in abstinence rates. Babies born to mother using NRT were heavier. No overall difference in SAEs.	Quality +

Review 1: Review of effects of nicotine in secondary care

Oncken et al (2009)	Randomised controlled trial	USA 21 pregnant women after overnight abstinence smoked, then on nicotine nasal spray + placebo patch or placebo spray + 15mg/16hr patch or placebo spray +	FHR, nicotine and cotinine concentrations	Blood nicotine higher with smoking than with NRT. FHR decreased on day 5 in placebo group and increased on NRT, but this treatment by time interaction did not reach significance.	Quality +
Pollack et al (2007)	Randomised controlled trial	placebo patch. USA 181 pregnant smokers received CBT alone or CBT + NRT for 6 weeks. NRT: choice of 16 hr patch, 2mg gum or 2mg lozenge	Abstinence (validated with salivary cotinine) and SAEs	Abstinence rates higher on NRT. No difference in birth weight, gestational age or SAEs.	Quality +
Schroeder et al (2002)	Prospective cohort study	See Ogburn et al (1999)	AEs related to patch use, pregnancy outcomes, maternal and cord nicotine and cotinine at delivery	AEs were mild and typical of patch treatment. No differences in nicotine or cotinine when smoking vs. using patches.	Quality +
Strandberg- Larsen et al (2008)	Retrospective cohort study	Denmark 87,032 women assessed for relationship between NRT use and stillbirth.	NRT use and smoking status from interviews, birth outcome data from national registry.	1,927 women used NRT. No association with stillbirth, even in women who smoked and used NRT concurrently.	Quality +
Wisborg et al (2000)	Randomised controlled trial	Denmark 250 pregnant women on placebo or nicotine patches 15mg/16hr for 11 weeks.	Abstinence and birth weight	No difference in abstinence rates. Birth weight higher on NRT.	Quality +
Wright et al (1997)	Prospective cohort study	USA 6 pregnant women admitted to inpatient unit where they could not smoke for 21 hours. 11 hours after admission given 21 mg patch.	Salivary, cotinine, maternal and foetal haemodynamic measurements.	No differences in foetal wellbeing on patch. After 8 hours on patch salivary nicotine similar to baseline.	Quality +

EXPERIMENTAL STUDIES

We found 12 studies that investigated the haemodynamic effects of NRT and/or nicotine delivery achieved with NRT. Coleman et al (2012, RCT [++]) was not captured by our literature search as it was published in 2012, but as it is the largest RCT to date is important to include in this review.

Coleman et al. (2012, RCT [++]) randomised 1050 pregnant smokers (12-24 weeks gestation) to 8 weeks of nicotine (15mg/16hr) or placebo patch with one face-to-face midwife counselling session at enrolment followed by 3 telephone counselling calls. There was no significant difference in salivary cotinine validated abstinence rates at delivery (9.4% vs. 7.6% in nicotine and placebo groups, respectively). There were no significant differences between

the groups (NRT vs. placebo) in rates of miscarriage (0.6% vs. 0.4%), still birth (1% vs. 0.4%), preterm birth (7.9% vs. 8.7%), low birth weight (11% vs. 8.3%), congenital abnormalities (1.8% vs. 2.5%) or NICU admissions (6.5% vs. 6.8%). NRT users were however more likely to have a caesarean section compared to placebo users (20.7% vs. 15.3%, OR=1.45 95%CI: 1.05-2.01). The authors concluded that this was likely to be a chance finding.

Dempsey et al. (2002, experimental study [++]) gave 10 pregnant smokers infusions of deuterium-labelled nicotine and cotinine during and after pregnancy after overnight abstinence from smoking. There was a significant increase in total clearance of nicotine (60% increase) and cotinine (140% increase) in pregnancy, compared with the post partum period, and a 54% increase in clearance of nicotine via its metabolism to cotinine. Mean plasma cotinine concentration during smoking in pregnancy was 119 ng/ml (SD=75), compared to 202 ng/ml (SD=77) postpartum (p<0.05).

Hackman et al. (1999, prospective cohort [-]) recruited 7 pregnant women to stop smoking and use 15mg/16 hr patches daily for a week. After one week, mean serum cotinine decreased from 247.6 (SD=96.9) to 163.7 ng/ml (SD=72.9), p=0.003.

Ilett et al. (2003, prospective cohort [+]) assessed the exposure to nicotine in infants of 15 lactating women who stopped smoking using nicotine patches. Measures were taken whilst mothers were smoking and when they stopped and wore the patches of decreasing strength. Nicotine concentrations in milk were not different between smoking and 21mg patch, but the 14mg and 7mg were associated with significantly lower concentrations of nicotine in milk than smoking (p<0.05). The total nicotine equivalents consumed by the infant were similar in the smoking and 21mg patch conditions, but significantly less (p<0.05) when women were using the 14 and 7mg patches. Blood samples were taken in 9 infants during the time mothers were using the 21mg patch. Nicotine could not be detected in any of these samples. Mean cotinine concentration was much lower than that seen in mothers (22 vs. 175 mcg).

Lehtovirta et al (1983, non-randomised trial [-]) allocated 31 pregnant smokers to chew a piece of 2mg nicotine gum for 20 minutes (N=15) or to smoke a nicotine-free herbal cigarettes for 5 minutes (N=15). Eight women were current smokers. Nicotine gum was associated with a significant transient decrease in the interval index of FHR variability. Maternal BP and HR increased transiently during chewing gum and smoking. The herbal cigarette had no influence on FHR variability.

Lindbald & Marsal (1987, randomised cross-over trial [+]) randomised 20 pregnant smokers to chew a piece of 4mg or placebo gum for 30 minutes after overnight abstinence. There was a significant increase in maternal heart rate and blood pressure following use of the gum, but no significant changes in foetal heart rate, aortic or umbilical venous blood flow.

Lindbald et al. (1988, randomised cross-over trial [+]) allocated 24 pregnant smokers to two groups. Group 1 (n=12) tested 4 smoking conditions after overnight abstinence a) one standard cigarette, b) two standard cigarettes one after the other, c) one herbal cigarette, and d) two herbal cigarettes. Group 2 (n=12) was randomly allocated to 3 conditions a) 4mg gum followed by placebo gum, b) two placebo gums in sequence and c) two 4mg gums in sequence. Both smoking and active gum increased maternal HR and BP. FHR increased significantly after standard cigarette, but the increase was not significant after two pieces of gum. A similar pattern was seen with an increase in foetal aortic blood flow. Umbilical vein blood flow increased after a standard cigarette, the other conditions had no significant

effects. Chewing one piece of gum resulted in maternal plasma levels of 12.4 ng/ml and although maternal HR and BP increased, foetal haemodynamics remained unaffected.

Ogburn et al. (1999, prospective cohort [+]) and Schroeder et al. (2002, prospective cohort [+]), report the same study of an 8-week course of 22mg/24 hr patch in 21 pregnant smokers. The patch was initiated during a 4-day inpatient stay. Blood nicotine levels when smoking vs. day 4 of patch treatment were 14.4 vs. 11.8 (Ogburn et al. 1999). A significant difference in morning foetal heart rate was found between smoking (142 bpm) and patch treatment (136 bmp), p=0.017. There were no differences in systolic/diastolic ratio in the umbilical artery measured on Doppler ultrasound. Adverse events were mild and typical of patch treatment (Schroeder et al. 2002). Seven women discontinued treatment because of AEs (5=rash; 1=nausea; 1=dizziness). There were 21 live births. Three suffered severe morbidity, but none were considered related to NRT.

Oncken et al. (1996, RCT [+]) randomised 29 pregnant smokers to continue smoking (n=10) or abstain and chew at least 6 pieces (and up to 30) of 2mg nicotine gum per day for 5 days (n=19). Most (15/19) women using gum managed to abstain for 5 days, and chewed 8 pieces of gum/day, on average. Significant reductions were seen in nicotine and cotinine plasma concentrations in the gum group. The changes in blood nicotine concentration were significantly greater following smoking (6.7 ng/ml to 19.7 ng/ml) compared to chewing a piece of gum (3.3 ng/ml to 5.7 ng/ml), p<0.01. The changes in haemodynamic parameters were greater in those who smoked compared to chewed gum, although none of these differences were statistically significant.

Oncken et al. (1997, randomised cross-over trial [+]) compared the effects of smoking for 8 hours with an 8-hour application of a 21mg nicotine patch in 23 pregnant smokers. Participants were crossed over to the two conditions. Blood samples were taken at baseline, then 2,3,4,6, and 8 hours after starting patch treatment. Area under the curve (AUC) plasma nicotine/time for smoking vs. patch was 89 vs. 93 ng-hr/ml, p=0.77. Mean maximum nicotine plasma concentration (Cmax) for smoking and patch were 19.7 ng/ml (SD=8.09) vs. 16.0 ng/ml (SD=3.5) and time to maximum concentration (Tmax) 5.0 hrs. (SD=2.4) vs. 3.2 hrs. (SD=1.7). There was a non-significant loss in FHR reactivity in 5/8 tracings after patch use vs. 1/6 after smoking.

Oncken et al. (2009, RCT [+]) studied 21 pregnant smokers. They smoked as normal after overnight abstinence and were then randomly assigned to one of the following groups 1) nicotine nasal spray (NNS) + placebo patch; 2) placebo spray + 15 mg/16 hr patch; 3) placebo spray + placebo patch. Women were instructed to start these products on their quit date. The baselines measures were repeated on day 5. Blood nicotine levels were significantly higher with smoking than with nasal spray, patch and placebo use (p=0.002). Maternal HR showed a significantly greater decrease from baseline in placebo and nasal spray users than patch users (p=0.021). FHR treatment by time interaction did not reach significance (p=0.052).

Wright et al. (1997, prospective cohort [+]) admitted 6 pregnant smokers to an inpatient unit where they could not smoke for 21 hours. After overnight abstinence (11 hours after admission) they were provided with a 21 mg nicotine patch to wear for 6 hours. Maternal and foetal haemodynamic measurements were taken at baseline, prior to patch use and 2 and 6 hours after the patch was applied. No measurable differences in foetal or maternal wellbeing were reported following application of the patch. Eight hours after patch application salivary nicotine concentration was similar to baseline.

We found 6 randomised controlled trials providing data on safety of NRT when used for smoking cessation.

Hegaard et al. (2003, RCT [+]) randomised 647 pregnant smokers to counselling (N=327) (9 session over 14 weeks) + NRT (15mg/16 hour patch and/or 2mg gum for up to 11 weeks), or control group (N=320) (single session with midwife). Abstinence in the 37^{th} week of pregnancy (validated with salivary cotinine < 30ng/ml) was 7% (n=23) and 2.2% (n=7) for intervention and control groups, respectively (p=0.004). There was no significant difference in mean birth weight between the groups (3401g vs. 3433, p=0.6) or the proportion of LBW babies (3.6% vs. 3.0%, p=0.7).

Hegaard et al. (2004, case control [+]) reported further safety data from the same trial. A small subsample of women on NRT provided saliva samples at baseline and at least 1-week after starting and using NRT. The cotinine concentrations (ng/ml) whilst smoking versus using NRT were as follows: Gum users (n=6) 132 (SD=95) vs. 35 (SD=28) (CI:-6-200); patch users (n=7) 173 (SD=41) vs. 70 (SD=33), (CI:60-146); and combination NRT users (n=5) 246 (SD=91) vs. 105 (SD=51), (CI:47-236). There were no foetal deaths. The proportion of preterm births (NRT users vs. controls), was 4/75 vs. 5/150 (p=0.5) and small for gestational age babies 5/75 vs. 11/150 (p=1.0).

Hotham et al. (2006, RCT [-]) randomised 40 pregnant smokers to brief counselling (N=20) or counselling plus the offer of 15mg/16hr nicotine patches for 12 weeks (N=20). Abstinence was achieved in 3/20 vs. 0/20 of the intervention and control groups respectively (significance not reported). Only five women used patches for 12 weeks. Five women in the NRT arm reported minor adverse effects (rash, 'dead arm', 'ill, flat and nauseous', increased morning sickness, depression following abstinence) but no ill effects on pregnancy were noted.

Kapur et al (2001, RCT [-]) allocated 30 pregnant smokers to 16hr nicotine patch or placebo for 12 weeks. There were four counselling sessions. There was no significant difference in abstinence rates at the end of treatment between the nicotine group (4/17) and placebo group (0/13), p=0.11. One woman, receiving a placebo patch, reported rapid and forceful foetal movements 3 hours after quitting smoking. These subsided within 20 minutes of returning to smoking. Subsequent to this adverse event the trial was stopped prematurely (it intended to recruit 20 women to each group).

Oncken et al. (2008, RCT [+]) randomised 194 pregnant smokers to either nicotine or placebo chewing gum for 6 weeks. Gum use was low (3 pieces/day in both groups). There was no difference in abstinence rates, but the nicotine gum group smoked less cigarettes per day (p<.05) and had lower urinary cotinine levels (p<.05). Importantly, babies born to mother using NRT were significantly heavier (3287g vs. 2950g, p<0.01) and had greater gestational age (p<.05). A breakdown of SAEs in the nicotine vs. placebo groups were as follows: preterm birth (7/97 vs. 16/87 p=0.027); Low Birth Weight [LBW] (2/97 vs. 16/87 p<0.001); spontaneous abortion (2/97 vs. 0/87 p=0.5); foetal death in utero (2/97 vs. 1/87 p=0.54); newborn death (2/97 vs. 1/87 p=0.60); maternal hospitalisation (9/97 vs. 8/87 p=0.90); and NICU admission (7/97 vs. 11/87 p=0.20).

Pollack et al. (2007, RCT [+]) randomised 181 pregnant smokers to 6 sessions of CBT alone (N=59) or CBT + NRT (N=122). The NRT group had a choice of 16-hour patch, 2mg gum or 2mg lozenge for 6 weeks. The study aimed to recruit 300 women, but it was stopped prematurely at interim analysis because an ill-informed study monitoring group thought that the results (which were showing a strong effect) indicated lack of efficacy. Validated abstinence rates (nicotine vs. placebo) at 7 weeks post randomisation were 18% vs. 3%

(p=0.006), and at 38 weeks 14% vs. 2% (p=0.01). There were no significant differences in birth weight, SAE, or any indicators of negative birth outcomes.

Wisborg et al. (2000, RCT [+]) randomised 250 pregnant smokers to 11 weeks of nicotine or placebo patch with 3 counselling sessions. There was no significant difference in salivary cotinine validated abstinence rates 4 weeks before EDD (28% vs. 25% p=0.52 in nicotine and placebo groups, respectively). However, women allocated to nicotine patch had significantly heavier babies (3457g vs. 3721g , CI: 35-336). There was no difference in the proportions of LBW or preterm births.

INTERPRETATION

The results from studies of the acute effects of NRT on the foetus are reassuring. In some laboratory trials, patches delivered similar amounts of nicotine as smoking, but the effects on foetus were mostly less and never more than the effects of smoking.

In women using NRT over a prolonged period of time, and in those using oral NRT products, NRT delivered substantially less nicotine than smoking. In randomised studies comparing the effects of standard doses of NRT with placebo in pregnant smokers using the drug throughout pregnancy, no adverse effects on pregnancy outcomes emerged. Two studies reported better birth weights in NRT groups compared to placebo groups.

Pregnancy seems to speed up elimination of nicotine by over 50%. That means that if the NRT dosing is to reach standard levels considered helpful, it should be increased considerably above the dosing used with people who are not pregnant.

Breast-fed infants of mothers on NRT have negligible systemic nicotine absorption.

Overall, the existing experimental literature suggests that NRT use in pregnancy is associated with lower risk than smoking. Only large studies with long follow-up can determine whether it is totally safe. The largest randomised trial of nicotine patches in pregnancy (Coleman et al 2012 [RCT ++]) did not find any adverse effects of NRT use in pregnancy, including congenital abnormalities. However Coleman and colleagues recommend some caution be applied to the interpretation of these findings due to the low rates of adherence to treatment and to the fact that a larger sample would be needed to comprehensively assess safety.

OBSERVATIONAL STUDIES

We identified 5 cohort studies comparing pregnancy outcomes in NRT users with other groups.

Damgaard et al. (2008, prospective cohort [+]) studied risk factors associated with cryptorchidism in 4957 pregnant women. The participants completed health questionnaires late in the 1st trimester. Boys (n=2,496) were examined at birth and 3-months. 128 boys were confirmed as cryptorcid. Smoking was not a risk factor. However children of NRT users (n=40) regardless of smoking status had a marginally increased risk (OR=3.04, 95%CI:1.00-9.27), compared to never smokers (adjusted for country, social class, birth weight, stress, alcohol and caffeine intake). The study does not provide a comparison between smokers who did and smokers who did not use NRT, so the effects of smoking cannot be differentiated from any effects of NRT.

Gaither et al. (2009, retrospective cohort [-]) used data from a programme which provides monthly random sampling using birth certificate data and mails questionnaires to women asking about maternal behaviours and birth outcomes. Regarding NRT use, women were asked to report whether a healthcare professional prescribed or recommended the use of NRT (this did not necessarily mean they used it). Data from 5,716 women were included, 225 of whom were smokers recommended or prescribed NRT and 637 were smokers not recommended or prescribed NRT. The odds ratio (adjusted for age, marital status, ethnicity and education) for LBW in the NRT group vs. non-smokers was 1.95 (95%CI:1.10-3.46) and for preterm birth, OR=2.05 (95%CI:1.14-3.63). The authors also looked at risk in smokers vs. non-smokers, finding a non-significantly increased risk of LBW (OR=1.36, 95% CI: 0.98-1.97). There was no analysis comparing smokers who were recommended/prescribed NRT and smokers not recommended/prescribed NRT. This makes the findings difficult to interpret.

Three papers report data from a Danish national birth cohort.

Lassen et al (2010, retrospective cohort [+]) analysed data from 72,761 women of whom 1,828 reported NRT use during pregnancy. 56% used gum, 30% patches, 27% used inhalers, and 10% used more than one product for a median period of 2 weeks. The proportion of preterm births in smokers using NRT vs. smokers not using NRT was 4.1% and 3.9% respectively. There was no significant relationship between the duration of NRT use and birth weight. Combination NRT was associated with a non-significant decrease in birth weight (b= -10.73g per week of NRT use, 95% CI:-26.51-5.05).

Morales-Suarez-Varela et al. (2006, retrospective cohort [+]) explored NRT use during the first trimester and congenital malformations. 76,768 women who had singleton births answered questions in the first 12 weeks of pregnancy. 26.8% (N=20,603) reported smoking during the first 12 weeks. Of the 56,165 woman who had not smoked in this period, 250 reported using NRT (patches, gum and inhalers). Congenital malformation data were obtained from the Hospital Medical Birth Registry. Children born to smokers did not differ in prevalence of congenital malformations compared to the children of non-smokers. Children born to ex-smokers who used NRT had a higher prevalence of congenital malformations (19/250, 7.6%) than non-smokers (2719/55,987, 4.9%), Relative Prevalence Rate Ratio (RPR)=1.6 (CI: 1.01-2.58). The group of non-smokers may have included some ex-smokers but the large majority are likely to be women who never smoked. The prevalence of malformations in smokers was 871/16812 (5.2%). The prevalence of musculoskeletal malformations was higher in children of NRT users (14/250, 5.6%) compared to non-smokers (1242/55,915, 2.2%), RPR=2.6, (Cl: 1.53-4.52). When only major congenital malformations were considered, there was no significant difference (4.4% vs. 3.9%, RPR=1.13, CI: 0.62-2.07), with similar findings for major musculoskeletal malformations (2.4% vs. 1.2%, RPR=2.05 (95% CI: 0.91-4.63). The findings are difficult to interpret because no comparison was made between NRT users and smokers and quitters not using NRT and the number of NRT users is small.

Strandberg-Larsen et al. (2008, retrospective cohort [+]) assessed the relationship between NRT use and stillbirth. The sample consisted of 87,032 women enrolled between 1996 and 2002. Two per cent (N=1,927) of women reported using NRT. Over half of NRT users (N=1,091) reported to be current smokers, with the remaining 836 having quit. There were 8 stillbirths reported in NRT users, in 3 women who had quit smoking (3.6%) and in 5 who had not (4.6%). There was no significant difference in the risk of stillbirths in NRT users vs. non-users (adjusted Hazard Ratio [HR]=0.57, CI: 0.28-1.16). Nor was there any increased risk in the small sample of women who used NRT and smoked concurrently (adjusted HR = 0.83,

CI:0.34-2.00). Compared to non-smokers, smoking increased the risk of stillbirth (\leq 10 cpd: HR=1.36, CI:1.05-1.76); > 10 cpd: HR=1.94, CI:1.36-2.77).

INTERPRETATION

Given that smoking provides greater exposure to nicotine than NRT, the biological plausibility of any negative NRT effects above the effects of smoking is low.

Two national cohort studies showed no effect of NRT on still birth or premature birth.

One national cohort study found more congenital malformations in users of NRT than in non-smokers and another study found a marginally higher risk of cryptorchidism in NRT users compared to non-smokers. However, neither of these studies reported the more relevant comparison with smokers not using NRT. A high quality randomised controlled trial found no difference in congenital abnormalities in babies born to women who used nicotine patches compared to women using placebo patches.

Overall, NRT in pregnant women is safer than smoking. However data from observational studies suggest that it is probably not entirely safe. It would appear that varenicline, which has no known teratogenic effects and is more effective than NRT, should be a better option for pregnant smokers. No study has examined its efficacy and safety in this population so far. This represents a gap in knowledge.

SYSTEMATIC REVIEWS

Coleman et al. (2010, systematic review ++) conducted a systematic review and meta-analysis of the efficacy and safety of NRT in pregnancy. The authors searched literature up to August 2009 and included only RCTs. Five studies were included (all have been described above). There were no significant differences in pregnancy outcomes, though several trends favoured NRT groups. Given that only a small minority of women used NRT as recommended (most use little NRT or none), the finding is encouraging. NRT vs. control groups: Mean birth weigh: difference=158g, CI:-53.13-369.52; Preterm birth: RR=0.78 (CI:0.39-1.56), perinatal mortality: RR=0.70, CI:0.14-3.60, post-randomisation foetal deaths RR=0.88 CI:0.30-2.56, NICU admissions RR=0.92 CI: 0.35-2.43, miscarriage and spontaneous abortion RR=1.04 95% CI:0.20-5.43. Low birth weight data could not be pooled because of heterogeneity, however pooling the data from the two placebo controlled trials (Wisborg et al. 2000 and Oncken et al. 2008) showed a lower proportion of LBW babies was observed in the NRT arms (RR=0.22, CI:0.07-0.72).

Lumley et al. (2009, systematic review ++) conducted the Cochrane Review of interventions promoting smoking cessation during pregnancy. The review included 72 RCTs. Only three of these studies, described above (Hegaard et al 2003; Pollack et al 2007; Wisborg et al 2000), concerned NRT trials that reported birth outcomes. Pooling their data showed no significant difference between the arms in birth weight, proportion of low birth weight babies, or preterm birth (OR=0.97, CI 0.61 to 1.53).

INTERPRETATION

The two reviews conclude that no experimental data are available to suggest that NRT poses risks in pregnancy. There is some evidence that NRT use improves birth weight. Such an effect could be mediated by reduction in smoking.

OTHER REVIEWS AND GUIDELINES

We found 28 non-systematic reviews of the effects of nicotine and the use nicotine replacement therapy in pregnancy. Most (n=20) recommend that NRT be considered in pregnancy for those women who have been unable to quit unaided (Benowitz 1991, Oncken 1996, Oncken et al 1998, Scalrea and Koren 1998, Benowitz et al 2000, McElhatton et al 2000, Bald et al 2000, Dempsey and Benowitz 2001, Koren 2001, Chan and Koren 2003, Fan 2003, Oncken and Kranzler 2003, Benowitz and Dempsey 2004, Rayburn and Bogenschutz 2004, Smith et al 2006, Coleman 2007, Coleman 2008, USDHHS 2008, American College of Obstetricians 2010, Treatobacco.net 2010, Clark and Nakad 2011). The advice to use NRT is based on animal data, the experimental data presented above, and on the low likelihood that NRT can cause any adverse effects over and above smoking.

The most widely used of these reviews is by Benowitz and Dempsey (2004). Its recommendations are similar to what other newer positive reviews recommend, i.e. that NRT be used in combination with behavioural support; the minimum effective dose should be used; the delivery system should be suitable for the individual's need; if a patch is preferred then 16 hour patch is recommended; and NRT should be started as early in the pregnancy as possible.

Two reviews did not provide recommendations (Wickstrom 2007, Oncken and Kranzler 2009) and six recommend that NRT should not be used in pregnancy (Slotkin 1998, Ginzel et al 2007, Pauly and Slotkin 2008, Slotkin 2008, Maritz 2009, Bruin et al 2010). Those who advise against using NRT (e.g. Pauly and Slotkin, 2008), argue that NRT efficacy in pregnant smokers is unproven, and that it is not known whether its use results in better outcomes than smoking. They suggest that other agents such as bupropion, varenicline or cytisine may be preferable and should be studied in this context.

Regarding UK recommendations, NICE public Health Guidance 26 (2010), 'How to stop smoking in pregnancy and following childbirth' concluded that there is insufficient evidence to show that NRT is effective in helping pregnant smokers quit and that there are insufficient data to confirm that NRT is safe to use in pregnant women. Subsequent recommendations were that (1) the risks and benefits of NRT use should be discussed with pregnant women who smoke; (2) NRT should only be used if smoking cessation without NRT has failed; (3) only prescribe NRT, in two week supplies, for use once women have stopped smoking; and (4) advise pregnant women to remove patches before going to bed.

CONCLUSIONS

In laboratory studies examining acute effects of NRT on the foetus, patches delivered similar amounts of nicotine as smoking, but the effects on foetus were mostly less and never more than the effects of smoking. Oral NRT products delivered substantially less nicotine than smoking and had only limited or no effects on the foetus.

In trials of NRT where women were able to use the drug throughout pregnancy, no adverse effects on pregnancy outcomes emerged.

Apart from experimental studies, which provide the cleanest evidence, some data were also provided by cohort studies. These are weaker as any associations can have a common cause or be related to external variables. E.g. women who opt to use NRT are likely to differ from women who do not on many variables including health concerns, degree of tobacco dependence, etc., and some of these differences could be related to pregnancy outcomes.

NRT use was not associated with stillbirth or low birth weight, but one study found more congenital malformations in NRT users than in non-smokers and another study found more cryptorchidism in NRT users than in non-smokers. With no comparison between NRT users and smokers presented, the results are difficult to interpret.

Two systematic reviews of this literature identified no risk of NRT for pregnancy. One review reported that NRT might help to reduce the incidence of LBW. Other reviews, opinion pieces and guidelines generally suggest that pregnant women should avoid nicotine, but if unable to stop smoking unaided, NRT should be considered. In such cases, overnight dosing should be avoided. A minority of the reviews advises against NRT use until there is better evidence that it is safe and that its use leads to outcomes that are more favourable than smoking.

Overall, the existing experimental literature did not identify any clear risks associated with NRT use in pregnancy compared to continuing smoking. This is consistent with the theoretical expectation that is unlikely that nicotine alone would pose more risk than the same drug delivered in the smoke form in higher doses together with a large number of other chemicals with known detrimental effects.

EVIDENCE STATEMENTS

The writers of this review interpret the available evidence as showing that NRT is safer than smoking, although probably not entirely safe. There are currently no safety reasons to withhold NRT from pregnant women who are unable to stop smoking without it. However, given the 'probably not entirely safe' verdict and the question marks about NRT efficacy, there would appear to be a strong rationale to examine safety and efficacy of varenicline in this population.

- **ES 3.1** There is strong evidence that in some conditions nicotine patches can deliver as much nicotine as smoking, but have overall smaller effects on foetal haemodynamics (Hackman et al. 1999, prospective cohort [-]; Ogburn et al. 1999, prospective cohort [+]; Schroeder et al. 2002, prospective cohort [+]; Oncken et al. 1997, randomised cross-over trial [+]; Wright et al. 1997, prospective cohort [+])
- **ES 3.2** There is strong evidence that oral NRT products deliver less nicotine than smoking and have smaller or no effect on foetal haemodynamics (Lehtovirta et al 1983, non-randomised trial [-]; Lindbald & Marsal 1987, randomised cross-over trial [+]; Lindbald et al. 1988, randomised cross-over trial [+]; Oncken et al. 1996, RCT [+]; Oncken et al. 2009, RCT [+])
- **ES 3.3** There is strong evidence that nicotine clearance is increased during pregnancy (Dempsey et al. 2002, experimental study [++])
- **ES 3.4** There is moderate evidence that there is minimal systemic uptake of nicotine in breast milk by the breastfed infant (llett et al. 2003, prospective cohort [+])

- **ES 3.5** No trial so far has identified any adverse pregnancy outcomes linked to NRT (Coleman et al. 2012 RCT [++]; Hegaard et al. 2003, RCT [+]; Hotham et al. 2006, RCT [-]; Kapur et al 2001, RCT [-]; Oncken et al. 2008, RCT [+]; Pollack et al. 2007, RCT [+]; Wisborg et al. 2000, RCT [+]; Lassen et al 2010, retrospective cohort [+]; Strandberg-Larsen et al. 2008, retrospective cohort [+])
- **ES 3.6** There is inconsistent evidence regarding positive effects of NRT on birth weight. Two studies found this (Wisborg et al. 2000, RCT [+]; Oncken et al. 2008, RCT [+]) but four studies found no effect (Gaither et al. 2009, retrospective cohort [-]; Lassen et al 2010, retrospective cohort [+]; Pollack et al. 2007, RCT [+]; Hegaard et al. 2003, RCT [+]).
- **ES 3.7** There is weak evidence that babies born to mothers who used NRT during pregnancy have an increased risk of musculoskeletal abnormalities compared to babies born to nonsmokers (Morales-Suarez-Varela et al. 2006, retrospective cohort [+]). The prevalence of musculoskeletal malformations was higher in children of NRT users (14/250, 5.6%) compared to non-smokers (1242/55,915, 2.2%), RPR=2.6, (CI: 1.53-4.52). When only major musculoskeletal malformations were considered, there was no significant difference (2.4% vs. 1.2%, RPR=2.05 (95% CI: 0.91–4.63). The findings are difficult to interpret because no comparison was made between NRT users and smokers not using NRT and the numbers of NRT users are so small. Data from high quality study (Coleman et al. 2012 [RCT ++]) failed to show any association between NRT use and congenial abnormalities.
- **ES 3.8** There is moderate evidence that babies born to mothers who used NRT during pregnancy had an increased risk of cryptorchidism compared to babies born to non-smokers (Damgaard et al. 2008, prospective cohort [+]). Smoking was not found to be a risk factor. However the study does not provide a comparison between smokers who did and smokers who did not use NRT, so the effects of smoking cannot be differentiated from any effects of NRT.

REFERENCES

References for included papers

- Coleman, T., C. Chamberlain, et al. (2011). "Efficacy and safety of nicotine replacement therapy for smoking cessation in pregnancy: systematic review and meta-analysis." <u>Addiction</u> 106(1): 52-61.
- Coleman, T., S. Cooper, et al. (2012). "A randomized trial of nicotine-replacement therapy patches in pregnancy." <u>New England Journal of Medicine</u> **366**(9): 808-818.
- Damgaard, I. N., T. K. Jensen, et al. (2008). "Risk factors for congenital cryptorchidism in a prospective birth cohort study." <u>PLoS ONE</u> **3**(8).
- Dempsey, D., P. Jacob, et al. (2002). "Accelerated metabolism of nicotine and cotinine in pregnant smokers." <u>Journal of Pharmacology and Experimental Therapeutics</u> **301**(2): 594-598.
- Gaither, K. H., L. R. Brunner Huber, et al. (2009). "Does the use of nicotine replacement therapy during pregnancy affect pregnancy outcomes?" <u>Maternal & Child Health Journal</u> **13**(4): 497-504.
- Hackman, R., B. Kapur, et al. (1999). "Use of the nicotine patch by pregnant women." <u>The New England Journal Of Medicine</u> **341**(22): 1700.
- Hegaard, H., H. Kjaergaard, et al. (2004). "Long-term nicotine replacement therapy." <u>Br J Midwifery</u> **12**(4).

- Hegaard, H. K., H. Kjaergaard, et al. (2003). "Multimodal intervention raises smoking cessation rate during pregnancy." <u>Acta Obstetricia Et Gynecologica Scandinavica</u> **82**(9): 813-819.
- Hotham, E. D., A. L. Gilbert, et al. (2006). "A randomised-controlled pilot study using nicotine patches with pregnant women." <u>Addictive Behaviors</u> **31**(4): 641-648.
- Ilett, K. F., T. W. Hale, et al. (2003). "Use of nicotine patches in breast-feeding mothers: Transfer of nicotine and cotinine into human milk." <u>Clinical Pharmacology &</u> Therapeutics **74**(6): 516-524.
- Kapur, B., R. Hackman, et al. (2001). "Randomized, double-blind, placebo-controlled trial of nicotine replacement therapy in pregnancy." <u>Current Therapeutic Research-Clinical and Experimental</u> **62**(4): 274-278.
- Lassen, T. H., M. Madsen, et al. (2010). "Maternal use of nicotine replacement therapy during pregnancy and offspring birthweight: a study within the Danish National Birth Cohort." <u>Paediatric and Perinatal Epidemiology</u> **24**(3): 272-281.
- Lehtovirta, P., M. Forss, et al. (1983). "Acute effects of nicotine on fetal heart rate variability." British Journal of Obstetrics and Gynaecology **90**(8): 710-715.
- Lindblad, A. and K. Marsál (1987). "Influence of nicotine chewing gum on fetal blood flow." Journal Of Perinatal Medicine **15**(1): 13-19.
- Lindblad, A., K. Marsál, et al. (1988). "Effect of nicotine on human fetal blood flow."

 <u>Obstetrics And Gynecology</u> **72**(3 Pt 1): 371-382.
- Lumley, J., C. Chamberlain, et al. (2009). "Interventions for promoting smoking cessation during pregnancy." <u>Cochrane Database of Systematic Reviews(3)</u>: 1055-1055.
- Morales-Suarez-Varela, M. M., C. Bille, et al. (2006). "Smoking habits, nicotine use, and congenital malformations." <u>Obstetrics & Gynecology</u> **107**(1): 51-57.
- Ogburn, P. L., R. D. Hurt, et al. (1999). "Nicotine patch use in pregnant smokers: Nicotine and cotinine levels and fetal effects." <u>American Journal of Obstetrics and Gynecology</u> **181**(3): 736-743.
- Oncken, C., W. Campbell, et al. (2009). "Effects of nicotine patch or nasal spray on nicotine and cotinine concentrations in pregnant smokers." <u>Journal of Maternal-Fetal & Neonatal Medicine</u> **22**(9): 751-758.
- Oncken, C., E. Dornelas, et al. (2008) "Nicotine gum for pregnant smokers: a randomized controlled trial." Obstetrics and gynecology, 859-867.
- Oncken, C. A., H. Hardardottir, et al. (1997). "Effects of transdermal nicotine or smoking on nicotine concentrations and maternal-fetal hemodynamics." Obstetrics And Gynecology **90**(4 Pt 1): 569-574.
- Oncken, C. A., D. K. Hatsukami, et al. (1996). "Effects of short-term use of nicotine gum in pregnant smokers." <u>Clinical Pharmacology And Therapeutics</u> **59**(6): 654-661.
- Pollak, K. I., C. A. Oncken, et al. (2007). "Nicotine Replacement and Behavioral Therapy for Smoking Cessation in Pregnancy." <u>American Journal of Preventive Medicine</u> **33**(4): 297-305.
- Schroeder, D. R., P. L. Ogburn, et al. (2002). "Nicotine patch use in pregnant smokers: Smoking abstinence and delivery outcomes." <u>Journal of Maternal-Fetal and Neonatal</u> Medicine **11**(2): 100-107.
- Strandberg-Larsen, K., M. Tinggaard, et al. (2008). "Use of nicotine replacement therapy during pregnancy and stillbirth: a cohort study." <u>BJOG: An International Journal of Obstetrics & Gynaecology</u> **115**(11): 1405-1410.
- Wisborg, K., T. B. Henriksen, et al. (2000). "Nicotine patches for pregnant smokers: A randomized controlled study." <u>Obstetrics and Gynecology</u> **96**(6): 967-971.
- Wright, L. N., J. M. Thorp, Jr., et al. (1997). "Transdermal nicotine replacement in pregnancy: Maternal pharmacokinetics and fetal effects." <u>American Journal of Obstetrics and</u> Gynecology **176**(5): 1090-1094.

References for excluded papers

- (2005). "ACOG Committee opinion, number 316, October 2005. Smoking cessation during pregnancy." Obstetrics & Gynecology **106**(4): 883-888.
- Andersen, A. M. N. and J. Olsen (2011). "The Danish National Birth Cohort: Selected scientific contributions within perinatal epidemiology and future perspectives." <u>Scandinavian Journal of Public Health</u> **39**: 115-120.
- Atkinson, E., L. Hotham, et al. (2003) "Nicotine replacement therapy as an adjunct to smoking cessation counselling in pregnancy a randomised study to evaluate efficacy in an antenatal clinic setting." <u>Australian and New Zealand Journal of Obstetrics and Gynaecology</u>, 175-187.
- Cesta, C. E., M. Bell, et al. (2008). "Effect of nicotine exposure during pregnancy and lactation on maternal, fetal and postnatal IGF-II processing." <u>Reproductive Sciences</u> **15**(2): 194A-194A.
- Coleman, T. (2005). "Nicotine replacement therapy in pregnancy: use or avoid?" <u>J Royal Society Promotion Health</u> **125**(5).
- Coleman, T., J. Thornton, et al. (2007). "Protocol for the Smoking, Nicotine and Pregnancy (SNAP) trial: double-blind, placebo-randomised, controlled trial of nicotine replacement therapy in pregnancy." <u>Bmc Health Services Research</u> **7**: 2-2.
- DiTommaso, S. (2002). "Nicotine patches and pregnancy." <u>Canadian Family Physician</u> **48**: 458-458.
- Dwyer, J. B., R. S. Broide, et al. "Nicotine and brain development." <u>Birth Defects Research.</u> Part C **84**(1): 30-44.
- Einarson, A. and S. Riordan (2009). "Smoking in pregnancy and lactation: a review of risks and cessation strategies." European Journal of Clinical Pharmacology **65**(4): 325-330.
- Fish, L. J., B. L. Peterson, et al. (2009). "Adherence to nicotine replacement therapy among pregnant smokers." Nicotine & Tobacco Research **11**(5): 514-518.
- Koren, G. (2002). "Nicotine patches and pregnancy Response." <u>Canadian Family Physician</u> **48**: 458-458.
- Low, J. A. (1997). "Transdermal nicotine replacement in pregnancy: Maternal pharmacokinetics and fetal effects Reply." <u>American Journal of Obstetrics and Gynecology</u> **176**(5): 1118-1118.
- Ogburn, P., K. Ramin, et al. (2001). "Long term nicotine patch use in pregnancy: Safety and effectiveness." <u>American Journal of Obstetrics and Gynecology</u> **185**(6): S120-S120.
- Oncken, C., B. Morris, et al. (2006). "Efficacy and safety of a fixed versus titrated dosage regimen of nicotine gum for smoking cessation or reduction in pregnancy." <u>American Journal of Obstetrics and Gynecology</u> **195**(6): S89-S89.
- Rigotti, N. A., E. R. Park, et al. (2008). "Smoking cessation medication use among pregnant and postpartum smokers." Obstetrics & Gynecology **111**(2 Part 1): 348-355.

Additional references

- American College of Obstetricians and Gynecologists (2010). "Smoking cessation during pregnancy Committee Opinion Number 417, November 2010." Obstetrics and Gynecology **116**(5): 1241-1244.
- Benowitz, N. L. (1991). "Nicotine replacement therapy during pregnancy." <u>Journal of the American Medical Association</u> **266**(22): 3174-3177.
- Benowitz, N. L. and D. A. Dempsey (2004). "Pharmacotherapy for smoking cessation during pregnancy." Nicotine & Tobacco Research 6: S189-S202.

- Benowitz, N. L., D. A. Dempsey, et al. (2000). "The use of pharmacotherapies for smoking cessation during pregnancy." <u>Tobacco Control</u> **9**: 91-94.
- Blood-Siegfried, J. and E. K. Rende (2010). "The Long-Term Effects of Prenatal Nicotine Exposure on Neurologic Development." <u>Journal of Midwifery & Women's Health</u> **55**(2): 143-152.
- Bruin, J. E., H. C. Gerstein, et al. (2010). "Long-Term Consequences of Fetal and Neonatal Nicotine Exposure: A Critical Review." Toxicological Sciences **116**(2): 364-374.
- Chan, B. and G. Koren (2003). "Pharmacological treatment for pregnant women who smoke cigarettes." <u>Tobacco Induced Diseases</u> **1**(3): 165-174.
- Clark, S. M. and R. Nakad (2011). "Pharmacotherapeutic management of nicotine dependence in pregnancy." <u>Obstetrics & Gynecology Clinics of North America</u> **38**(2): 297-311.
- Coleman, T. (2007). "Recommendations for the use of pharmacological smoking cessation strategies in pregnant women." <u>CNS Drugs</u> **21**(12): 983-993.
- Coleman, T. (2008). "Reducing harm from tobacco smoke exposure during pregnancy." <u>Birth Defects Research Part C Embryo Today: Reviews</u> **84**(1): 73-79.
- Dempsey, D. A. and N. L. Benowitz (2001). "Risks and benefits of nicotine to aid smoking cessation in pregnancy." <u>Drug Safety</u> **24**(4): 277-322.
- Fan, E. (2003). "Pregnancy and nicotine replacement therapy." <u>Canadian Pharmaceutical</u> <u>Journal</u> **136**(9): 37-38.
- Ginzel, K. H., G. S. Maritz, et al. (2007). "Critical Review: Nicotine for the Fetus, the Infant and the Adolescent?" <u>Journal of Health Psychology</u> **12**(2): 215-224.
- Hajek, P., R. West, et al. (2001). "Randomized controlled trial of a midwife-delivered brief smoking cessation intervention in pregnancy." <u>Addiction</u> **96**(3): 485-494.
- Koren, G. (2001). "Motherisk update Nicotine replacement therapy during pregnancy." Canadian Family Physician **47**: 1971-1972.
- Maritz, G. S. (2009). "Are nicotine replacement therapy, varenicline or bupropion options for pregnant mothers to quit smoking? Effects on the respiratory system of the offspring." Therapeutic Advances in Respiratory Disease **3**(4): 193-210.
- McElhatton, P. R., L. M. Bald, et al. (2000). "The use of nicotine replacement therapy in pregnancy." Pharmaceutical Journal **265**(7126): 863-865.
- National Institute for Health and Clinical Excellence (2010). NICE public health guidance 26: How to stop smoking in pregnancy and following childbirth. London, National Institute for Health and Clinical Excellence.
- Oncken, C. (1996). "Nicotine replacement therapy during pregnancy." <u>American Journal of Health Behavior</u> **20**(5): 300-303.
- Oncken, C. A., H. Hardardottir, et al. (1998). Human studies of nicotine replacement during pregnancy. <u>Nicotine Safety and Toxicity</u>: 107-116.
- Oncken, C. A. and H. R. Kranzler (2003). "Pharmacotherapies to enhance smoking cessation during pregnancy." <u>Drug and Alcohol Review</u> **22**(2): 191-202.
- Oncken, C. A. and H. R. Kranzler (2009). "What do we know about the role of pharmacotherapy for smoking cessation before or during pregnancy?" <u>Nicotine & Tobacco Research</u> **11**(11): 1265-1273.
- Pauly, J. R. and T. A. Slotkin (2008). "Maternal tobacco smoking, nicotine replacement and neurobehavioural development." <u>Acta Paediatrica</u> **97**(10): 1331-1337.
- Rayburn, W. F. and M. P. Bogenschutz (2004). "Pharmacotherapy for pregnant women with addictions." <u>American Journal of Obstetrics & Gynecology</u> **191**(6): 1885-1897.
- Scalera, A. and G. Koren (1998). "Rationale for treating pregnant smokers with nicotine patches." <u>Canadian Family Physician</u> **44**(AUG.): 1601-1603.
- Slotkin, T. A. (1998). "Fetal nicotine or cocaine exposure: Which one is worse?" <u>Journal of</u> Pharmacology and Experimental Therapeutics **285**(3): 931-945.

- Slotkin, T. A. (2008). "If nicotine is a developmental neurotoxicant in animal studies, dare we recommend nicotine replacement therapy in pregnant women and adolescents?" Neurotoxicology and Teratology **30**(1): 1-19.
- Smith, C. L., E. K. Rivard, et al. (2006). "Smoking cessation therapy in pregnancy." <u>Journal of Pharmacy Technology</u> **22**(3): 161-167.
- Treatobacco.net. (2010). "Key findings Safety in pregnancy." Retrieved 1/1/12.
- USDHHS (2008). Treating Tobacco Use and Dependence: 2008 Update. Rockville, MD, United States Department of Health and Human Services, Agency for Healthcare Research Quality.
- Wickstrom, R. (2007). "Effects of nicotine during pregnancy: Human and experimental evidence." <u>Current Neuropharmacology</u> **5**(3): 213-222.

DISCUSSION, GAPS AND RESEARCH RECOMMENDATIONS

The review concerned two main clinically relevant issues. The first is whether there are any populations or circumstances where NRT use may be unsafe; and the second is whether there are any populations or circumstances where acute tobacco abstinence may be unsafe.

Regarding the safety of NRT, the review did not identify any safety concerns related to its use for stopping smoking in cardiac patients or in any other group of secondary care users. No concerns were raised about NRT safety in mental health service users either, although it may not be effective in this population. Regarding pregnancy, any risks associated with NRT use are much smaller than those associated with smoking, and may be clinically negligible. Nevertheless, given uncertainty about NRT efficacy in pregnant smokers and the possibility that it is not totally harmless, there is a need for research into the safety and efficacy of other treatments such as varenicline.

The review identified one area of NRT use that does raise concerns. It seems that in some hospitals it became a common practice to put NRT patches on ICU and surgery patients deemed to present a risk of delirium. There is little evidence that tobacco deprivation contributes to delirium. There is also no evidence that NRT patches help and there is some evidence that they may be harmful in several ways, although some of these findings are likely to be due to patient selection. No controlled trial has examined this issue. This represents a gap in evidence that would be relatively easy to fill.

Regarding effects of acute tobacco abstinence, this may affect comfort of some hospitalised patients, and it increases systemic levels of a number of medications. This is of particular relevance to patients hospitalised in psychiatric hospitals. E.g. patients on olanzapine are likely to experience a significant weight gain and increased risk of diabetes due to their medications. When hospitalised and prevented from smoking, they are at risk of further weight gain due to tobacco withdrawal and some additional weight gain and other, potentially serious, adverse effects from an increase in systemic olanzapine levels. A recommendation should be considered for routine lowering of dosing in all smokers on these medications admitted to smoke-free wards. Some studies of the effect of smokefree policies on patient behaviour noted that NRT was made available to patients but none reported on the effects of NRT on patient behaviour and symptoms. Another research need is to investigate the effect of NRT, compared to an adequate control, on level of discomfort and psychiatric symptoms in smokers with mental health illness in smokefree environments.

There is one relevant area where more evidence is needed, concerning the timing of quit attempts in people undergoing treatment for drug and alcohol dependence. It is currently not known whether stopping smoking during such treatments facilitates or undermines drug and alcohol sobriety or has no effect on it.

Appendices

APPENDIX 1 - REVIEW PROTOCOL

Review Protocol

Smoking cessation in Secondary Care

Review 1 (Component 5)

Review of effects of nicotine in secondary care

Hayden McRobbie

Katie Myers

Peter Hajek

Final Version

22 December 2011

Review 1: Review of effects of nicotine in secondary care

Overview of project

The National Institute for Health and Clinical Excellence (NICE) has been asked by the Department of Health to develop two separate pieces of complementary guidance on:

- 'Smoking cessation in secondary care: acute and maternity services'
- 'Smoking cessation in secondary care: mental health services'.

The guidance will address smokefree policies and smoking cessation and make recommendations on approaches to help secondary care commissioners, professionals and managers (including patients and service users and their family or carers, visitors and staff) in hospitals and other acute, maternity or mental healthcare settings (including emergency care, planned specialist medical care or surgery, and maternity care provided in hospitals, outpatient clinics, community outreach and rural units, as well as intensive services in psychiatric units and secure hospitals).

There are five components of work associated with the guidance development:

- 1. Smoking cessation in acute and obstetric services: one review of effectiveness and one review of barriers and facilitators (reviews 2 & 3).
- 2. Smoking cessation in mental health services: one review of effectiveness and one review of barriers and facilitators (reviews 4 & 5).
- 3. Smokefree strategies and interventions in secondary care settings: one review of effectiveness and one review of barriers and facilitators (reviews 6 & 7).
- 4. An economic analysis (cost effectiveness review and economic model)
- 5. Review of effects of nicotine in secondary care (review 1)

The CPHE has commissioned the National Centre for Smoking Cessation and Training (NCSCT) to deliver four of these components (1,2,3 and 5).

This review protocol sets out the process for Component Five - Review of effects of nicotine in secondary care, referred to as Review 1.

The aim of this review is to ascertain the effects of nicotine in patients using secondary care services. Specifically this review seeks to ascertain:

- a) the effects of nicotine intake, or changes in levels of nicotine intake, on the mental and physical health of patients and service users who are on medication and receiving support from secondary care health services
- b) the effects of tobacco consumption, or changes in tobacco consumption, on the mental and physical health of patients who are on medication and receiving support from secondary care health services
- the effects of nicotine intake, or changes in levels of nicotine intake, on the mental and physical health of patients and users of secondary care health services

1.1 The Review Team

The review will be led by Dr McRobbie (Project Team Leader) who has 12 years experience of working in tobacco control and smoking cessation research. He has led a NICE systematic review (see McRobbie et al 2006(McRobbie, Hajek et al. 2006)) and is an author of two Cochrane Systematic Reviews(Whittaker, Borland et al. 2009; Barnes, Dong et al. 2010) and one recent systematic review investigating the effects of pre-operative smoking cessation on peri-operative outcome.(Myers, Hajek et al. 2011) Dr McRobbie was also the lead author of the literature review for the New Zealand Smoking Cessation Guidelines.(Ministry of Health 2008)

Ms Myers will assist Dr McRobbie with this review. Katie Myers has lead a NICE review of Relapse Prevention Interventions in pregnancy(Myers, West et al. 2009) and was the lead author on the pre-operative smoking cessation systematic review. (Myers, Hajek et al. 2011)

Professor Hajek will provide advice and mentoring for our Project Team and will contribute to the final report. He has a long history of working with NICE and extensive experience in systematic reviews.(Hajek and Stead 2006; McRobbie, Hajek et al. 2006; Hajek, Stead et al. 2009; Myers, West et al. 2009; Parsons, Shraim et al. 2009; Myers, Hajek et al. 2011)

Nigel Chee will provide expert project management support to the Project Team given the tight timeframes for this Component. He is an experienced manager with experience in managing large and complex health research, strategy, and policy and implementation projects. He will primarily focus on driving the process for the project to ensure timelines are met and will also manage the relationships between the key stakeholders (including the Project Team, Independent Information Specialist, collaborators, NCSCT and NICE).

1.1.1 Independent Information Specialist

In addition to the skills and experience of the Project Team an independent information specialist (Ms Claire Stansfield) from the Evidence for Policy and Practice Information and Co-ordinating Centre (EPPI-Centre) will provide advice on the search strategy and the approach to undertaking the literature search. Ms. Stansfield has extensive expertise in methods for identifying research for systematic reviews, is familiar with the syntax requirements of the databases used in NICE systematic reviews, and is a member of the Cochrane Collaboration's Information Retrieval Methods Group.

1.1.2 Collaborators

This review will also involve several other collaborators (listed below) who are leading components 2 and 3. The rationale for involving these wider collaborators is that we believe there are significant overlaps between the four components. Although each component "stands alone", we believe that working as a broader collective team will enable synergies across the work to be completed. The wider team is multi-disciplinary consisting of health and clinical psychologists, clinicians, research nurses, epidemiologists and medical statisticians and covers a wide range of specialist technical expertise including mental health care, secondary care and tobacco control research.

- Professor Ann McNeill (University of Nottingham);
- Dr Jo Leonardi-Bee (University of Nottingham);
- Dr Rachael Murray (University of Nottingham);
- Dr Elena Ratschen (University of Nottingham);
- Professor Sarah Lewis (University of Nottingham);
- Ms Kathryn Angus (University of Stirling); and

Mr Douglas Eadie (University of Stirling).

1.2 The review process

This review will involve the following steps, which are described further within this protocol.

- 1) Searching and retrieval of relevant evidence/studies as outlined in the search protocol and strategy (see Appendix 1)
- 2) Selecting relevant evidence/studies using appropriate title/abstract screening checklists (see Appendix 3). Titles/abstracts will be screened independently by two reviewers.
- 3) Retrieval of full papers assessed to be potentially relevant following title/abstract screening.
- 4) Full papers will be screened independently by two reviewers and quality assessed using the NICE quality appraisal checklists (see Appendices 4-6).
- 5) Data will be extracted from each paper and entered into data extraction tables (see Appendices 7 & 8).
- 6) Data will be collated and presented in evidence tables, narrative summaries, summary tables, graphical presentation, and meta-analysis where appropriate. Sensitivity analyses related to inequality measures will be carried out, where possible.
- 7) Evidence statements and applicability statements will be formulated.

1.3 Project deliverables

At the completion of this process the review team will

- 1 Submit a 1st draft of the review to the NICE Team by 27 January 2012
- 2 Undertake any amendments to the draft following NICE comments and provide a revised draft (2nd draft) by 20 February 2012
- 3 Present the review findings to the PDG meeting on 7 March 2012
- 4 Undertake any amendments to the reviews following comment from the PDG and summit a 3rd draft by 21 March 2012
- 5 Provision of written contributions and technical support during and after the completion of the reviews, as required during the development of the public health programme guidance. This will include:
 - Supporting the NICE Team in responding to any stakeholder comments on the reviews during the consultation on the draft guidance (consultation is currently planned for 5th April to 5th June 2013).
 - Attendance at PDG meetings as required (dates for these meetings are outlined in Annex 2).
- 6 Submit the **final review** following public consultation, by 31 July 2012

Background

Each year thousands of smokers are admitted to secondary care settings in the United Kingdom (UK) for treatment of smoking related diseases. For many of these people the admission and the illness represents a good motivator to stop, and brings them into contact with health care professionals who can help. Even for those people who are not ready to quit assistance may be required to help them abstain whilst in a smokefree environment.

Nicotine replacement therapy (NRT) is the most commonly used smoking cessation treatment in the secondary care setting, (NHS Centre for Smoking Cessation and Training 2011) and is effective at alleviating the symptoms of tobacco withdrawal and increases the chances of long-term abstinence. (Stead, Perera et al. 2008) There are currently seven products available on the worldwide market (patch, gum, lozenge, sublingual tablet, inhaler, nasal spray, and mouth spray). Traditionally NRT has been used primarily for smoking cessation but more recently its use has been extended to assist smoking reduction, temporary abstinence and use in combination with other NRT products.

Although NRT has a good safety profile there remains some concern about the safety of nicotine among smokers and healthcare professionals. One concern is the incorrect belief that nicotine is the main component in tobacco smoke responsible for smoking-related disease. Published data show that smokers believe that NRT products are just as likely as cigarettes to cause smoking related disease. (Bansal, Cummings et al. 2004; Shiffman, Ferguson et al. 2008) There is general agreement among experts that it is not nicotine that causes the adverse health effects associated with smoking. However health risks associated with nicotine cannot be ruled out completely. There are some data that suggest that nicotine might have adverse effects in pregnancy (Bruin, Gerstein et al. 2010) and that it might be involved in steps that increase the likelihood of some cells becoming cancerous although there is no evidence that nicotine induces cancer. (Thunnissen 2009) Other concerns focus on the adverse effects of nicotine on wound healing and the cardiovascular system.

Abstinence from smoking can result in adverse effects such as those associated with tobacco withdrawal (e.g. irritability and depression) and changes in plasma levels of some medications. (Zevin and Benowitz 1999; Hughes 2007) Smoking tobacco causes induction of the liver enzyme cytochrome P450 (CYP1A1, CYP1A2). (Zevin and Benowitz 1999) This is mainly the effect of the polycyclic aromatic hydrocarbons present in tobacco smoke. CYP1A2 is responsible for the breakdown of several medications (e.g. clozapine) and medications metabolised by this enzyme will be metabolised faster in smokers than in non-smokers. On a person's cessation of smoking these enzymes return to a normal level of activity which can result in a change in metabolism of several medications and subsequent dosage adjustments are often required. (Zevin and Benowitz 1999) These issues are relevant to many patients in secondary care settings but are pertinent important for patients with mental health illness.

Patients with mental health illness are of particular interest in the review. Not only are they more likely to be using medicines that are affected by the compounds in tobacco smoke, but there health may also be affected by the use and withdrawal of tobacco and/or nicotine. One of the hypotheses for why people with mental health illness may smoke more is that it may alleviate some psychiatric symptoms.(Glassman 1993) However, there is some evidence to suggest that smoking cessation improves some psychiatric symptoms such as anxiety and stress,(West and Hajek 1997; McNeill 2002) depressive symptoms,(Kahler, Brown et al. 2002) and lead to a general improvement in mental health.(Mino, Shigemi et al. 2000) Smoking may also reduce the side effects of some neuroleptic medications.(Lawn and

Pols 2005) It is also reported that nicotine may improve cognitive function.(Lawn and Pols 2005)

Aim

The aim of this review is to ascertain the effects of nicotine intake or changes in levels of nicotine intake including nicotine from tobacco, on the mental and physical health of people using secondary care services.

Scope

This review will be informed by the two scope documents:

- Smoking cessation: acute and maternity services http://guidance.nice.org.uk/PHG/Wave23/22/Scope/pdf/English
- Smoking cessation: mental health services http://guidance.nice.org.uk/PHG/Wave23/36/Scope/pdf/English

4.1 Groups that will be covered

This review will include evidence from studies of the following people of all ages who use tobacco (smoked or smokeless):

- Patients and users of acute and maternity services, including those who are in the process of being referred to hospital or have recently been discharged;
- Patients and users of secondary care mental health services, including those who are in the process of being referred to or have recently been discharged from:
 - Child, adolescent, adult and older people mental health services; and
 - Inpatient, residential and long-term care for severe mental illness in hospitals, psychiatric and specialist units and secure hospitals.

4.2 Activities / interventions that will be covered

This review will address the effects of nicotine use, or withdrawal in secondary care patients. This will include

- Interventions that help people stop smoking
- Intervention that help people temporarily abstain
- Interventions that enforce abstinence from smoking
- Smoked tobacco products
- Smokeless tobacco products
- Nicotine replacement therapy (NRT)
 - o Gum
 - Transdermal patches
 - Lozenges
 - Sublingual tablets
 - Inhalator/inhaler
 - Nasal spray
 - Mouth spray

4.3 Activities / interventions that will not be covered

This review will not consider evidence relating to the adverse effects of tobacco use on general health or the health benefits of quitting in secondary care patients.

PICO table to summarise the review scope

Population

This review will include evidence from studies of the following people of all ages who use tobacco (smoked or smokeless):

- Patients and users of acute and maternity services, including those who are in the process of being referred to hospital or have recently been discharged;
- Patients and users of secondary care mental health services, including those who are in the process of being referred to or have recently been discharged from:
 - Child, adolescent, adult and older people mental health services; and
 - Inpatient, residential and long-term care for severe mental illness in hospitals, psychiatric and specialist units and secure hospitals.

Intervention/Activity

This review will address the effects of nicotine use or withdrawal, and delivered via tobacco or pharmaceutical products, in secondary care patients. This will include

- Interventions that help people stop smoking
- Intervention that help people temporarily abstain
- Interventions that enforce abstinence from smoking
- Smoked tobacco products
- Smokeless tobacco products
- Nicotine replacement therapy (NRT)
 - o Gum
 - Transdermal patches
 - Lozenges
 - Sublingual tablets
 - Inhalator/inhaler
 - Nasal spray
 - Mouth spray

Comparison

Data from placebo controlled NRT trials

No intervention – data from studies of people who smoke

Data from studies of ex-smokers or never smokers

Data from studies of smoking restrictions and bans

Outcomes

The following factors and outcomes will be considered:

- Any (adverse or favourable) effects of nicotine and specific risks for secondary care patients; (note that this will not extend to the health risks associated with smoking)
- Any (adverse or favourable) effects of nicotine withdrawal for secondary care patients;
- Effects (adverse or favourable) of nicotine from NRT and nicotine withdrawal on drug interactions, specific risks and the frequency at which they occur;
- Interactions of nicotine and medication use in secondary care;
- Any effects on pharmacotherapeutic management.

It is known that the polyaromatic hydrocarbons contained within tobacco smoke also affects the metabolism of some medications therefore outcomes regarding the interactions of tobacco use and tobacco cessation will be considered.

4.4 Research questions

This review will answer the following three questions:

Question 1: What are the effects of nicotine intake, or changes in levels of nicotine intake, on the mental and physical health of people using secondary care services who are on medication?

Question 2: What are the effects of tobacco consumption, or changes in tobacco consumption, on the mental and physical health of people using secondary care services who are on medication?

Question 3: What are the effects of nicotine intake, or changes in levels of nicotine intake, on the mental and physical health of people using secondary care services?

Literature search protocol

5.1. Aims

The aim of this review is to answer three of the key questions in the final scopes for the two separate pieces of complementary guidance:

- 1. What are the effects of nicotine intake, or changes in levels of nicotine intake, on the mental and physical health of people using secondary care services who are on medication?
- 2. What are the effects of tobacco consumption, or changes in tobacco consumption, on the mental and physical health of people using secondary care services who are on medication?
- 3. What are the effects of nicotine intake, or changes in levels of nicotine intake, on the mental and physical health of people using secondary care services?

5.2 Search approach

This review will use a systematic approach to identify literature of the highest quality available that provides information on:

- a) the effects of nicotine intake, or changes in levels of nicotine intake, on the mental and physical health of patients and service users who are on medication and receiving support from secondary care health services
- b) the effects of tobacco consumption, or changes in tobacco consumption, on the mental and physical health of patients who are on medication and receiving support from secondary care health services
- c) the effects of nicotine intake, or changes in levels of nicotine intake, on the mental and physical health of patients and users of secondary care health services

The review will also attempt to draw out any specific issues for different groups. For example it will be important to examine the effects of nicotine use and withdrawal on people with mental health illness.

5.3 Search questions

The key search questions are as follows:

- What are the effects of nicotine use on mental and physical health of the patients?
 - What are the effects of nicotine withdrawal on mental and physical health of the patients?
- What are the effects of nicotine use and withdrawal on medications and required doses?
- What are the effects of tobacco use on the mental health of patients?
- What are the effects of tobacco use and withdrawal on medications and required doses?
- What are the effects of tobacco withdrawal on mental and physical health of the patients?

5.4 Developing the search strategy

The main search strategy has been developed to capture the following:

(1) Review population

This includes patients using secondary healthcare services. The review will all also capture the sub-population of people using medications. The following search terms will be used

Hospitalization/; Outpatients/; Outpatient clinics, Hospital/; Inpatients/ Child, Hopsitalized/; Adolescent, Hospitalised/; Hospital units/; Emergency medical services/; Emergency services, Psychiatric/; Pregnant women/; Obstetrics/; Obstetrics and gynaecology department, hospital/; Mental health services/ Patient admission/; inpatient*; outpatient*; patient*; rehabilitation; psychiatric; "day centres"; "day centers"; "day units"; "day centre"; "day center"; "day unit"; residential; "long term care"; "long-term care"; psychiatric; "mental health"; "emergency services"; "specialised care"; "special care"; "specialized care"; readmitted; "re-admitted" pregnancy/maternal medicine*; antenatal clinic.

(2) Nicotine use

Nicotine agonists/ Nicotine/ nicotine

(3) Tobacco use and cessation of tobacco use

Tobacco use cessation/; Tobacco use disorder/; Tobacco, smokeless/; Smoking cessation/; Smoking/; Tobacco/; Tobacco; cigar*; "hand-roll"; handroll*; "hand-rolls"; "hand-rolled"; bidi; bidis; beedi; beedis; rolie; rolies; paan; gutkha; snuff; betel; smoking cessation; stop* smoking; withdraw*; smoking quit*; smoking; reduce smoking; abstain smoking; temporary abstinence

(4) Use of medications and interactions

Prescription drugs/; Drug therapy/; Drug interactions/; Psychotropic drugs/; pharmacology; drugs; drug; prescribed; therapy; prescription; treatment; prescribed; therapy; therapeutic; prescription; treatment; "therapeutic drug"; "therapeutic drugs"; "drug interaction"; "drug interactions"; pharmacotherapy; adverse adj3 (event* or experience* or effect); side effect; drug therap*; pharmacolog*

5.4.1 Search strategy

The search strategy for Medline is shown in Appendix 1.

A systematic search of the grey literature will not be undertaken but hand searching of bibliographies of systematic reviews the meet the inclusion criteria will be carried out to ensure that relevant data are included in this review.

To supplement the search for evidence NICE may issue a call for evidence from registered stakeholders. Relevant evidence will be included in this review

5.4.2 Equality and Diversity

The search strategy will be inclusive and aims to capture a broad range of evidence across all ethnic and disadvantaged groups.

5.5 Electronic resources

5.5.1 Databases

The following list includes the electronic databases that will be searched

- AMED (Allied and Complementary Medicine)
- ASSIA (Applied Social Science Index and Abstracts)
- British Nursing Index
- CINAHL (Cumulative Index of Nursing and Allied Health Literature)
- Cochrane Central Register of Controlled Trials
- Cochrane Database of Systematic Reviews
- Database of Abstracts of Reviews of Effectiveness (DARE; 'other reviews' reviews' and Health Technology Assessment (HTA) database in the CRD database)
- Current Contents
- EMBASE
- HMIC (or King's Fund catalogue and DH data)
- Medline

- UK Clinical Research Network Portfolio Database
- PsycINFO
- Sociological Abstracts
- Social Policy and Practice
- Web of Knowledge (Science and Social Science Citation Indexes)
- CDC Smoking & Health Resource Library database
- Specialist (public health) systematic review registers
 - o EPPI Centre DoPHER
 - o Health Evidence ca

5.5.2 Websites

The following list includes the websites that will be searched

- Smoke free http://smokefree.nhs.uk
- NHS Centre for Smoking Cessation and Training http://www.ncsct.co.uk/,
- Action on Smoking and Health (ASH) http://www.ash.org.uk
- Treat tobacco.net http://www.treatobacco.net/en/index.php
- Society for Research on Nicotine and Tobacco http://www.srnt.org
- International Union against Cancer http://www.uicc.org
- WHO Tobacco Free Initiative (TIF) http://www.who.int/tobacco/en
- International Tobacco Control Policy Evaluation Project http://www.itcproject.org
- Tobacco Harm Reduction http://www.tobaccoharmreduction.org/index.htm
- Current controlled trials www.controlled-trials.com
- Association for the treatment of tobacco use and dependence (ATTUD) www.attud.org
- National Institute on drug abuse- the science of drug abuse and addiction http://www.nida.nih.gov/nidahome.html
- NICE
- Public health observatories
- Scottish Government
- Welsh Assembly Government
- NHS Evidence
- Joseph Rowntree Foundation
- The Centre for Tobacco Control Research (University of Stirling)
- UK Centre for Tobacco Control Studies
- Tobacco Control Research Group (University of Bath)
- http://www.controlled-trials.com

5.5.3 Other sources

- Medicines and Healthcare products regulatory agency (MHRA) http://www.mhra.gov.uk/index.htm
- US Food and Drug Administration (FDA) http://www.fda.gov/
- Drug Information Online http://www.drugs.com/
- Electronic Medicines Compendium (eMC) http://www.medicines.org.uk/emc/
- National electronic library for medicines http://www.nelm.nhs.uk/en/
- UK Medicines Information http://www.ukmi.nhs.uk/default.asp

5.6 Restrictions

The following inclusion and exclusion criteria will be applied to the searches.

5.6.1 Inclusion Criteria

The following will be included:

- Studies published from 1980 to the most recent available at the time if the search
- Contain information that addresses the review questions.
- Published in English

5.6.2 Exclusion Criteria

The following will be excluded:

- Animal studies; and
- Studies that do not primarily address the review questions.
- Studies not published in English

Gathering the evidence.

The search strategy will be translated for use, and then run on each of the various databases and websites.

6.1 Documenting the search process

At the completing of searching each database the following steps will be undertaken:

- Results from the database searches will be downloaded into 'Endnote'. Items which
 cannot be downloaded into bibliographic software will be recorded in a Word
 document
- 2. A word document containing the search strategies for each resource searched will be created. Each strategy will include audit information, as shown in appendix 2.
- 3. A final de-duplicated 'Reference manager database'.

Reference details for any studies which may be of relevance to the contractors who will be undertaking components 1 (Acute & Maternity reviews), component 2 (Mental Health reviews), component 3 (smokefree reviews) or component 4 (Cost effectiveness review and economic analysis) will be recorded in EndNote and provided to the NICE Team to pass these files onto the relevant contractors.

Reviewing the evidence

Reviewing of the scientific evidence will involve the following five steps:

- 1) Select the relevant evidence.
- 2) Assess its quality.
- 3) Extract, synthesise and present it.
- 4) Derive evidence statements.
- 5) Assess its applicability.

Studies will be selected on the basis of relevance to the scope of this review and consideration will given to:

- Relevance to the PICO table described above
- The hierarchy of evidence
- Availability of evidence if high quality evidence is not available then we will use the best available evidence.

7.1 Selecting the relevant evidence

7.1.1 Title/ abstract screening

All titles and abstracts obtained from the search will be independently screened by two members of our Project Team (Dr McRobbie and Ms Myers) using a screening checklist (a sample screening checklist is outlined in Appendix 3). Where there is disagreement the full paper will be obtained and resolved by discussion with the third member of our Project Team, Professor Hajek.

The following studies will be considered:

- Quantitative studies (both experimental and observational studies);
- Qualitative studies;
- Systematic reviews, reviews, reviews of reviews; and
- Information that addresses the review questions.

7.1.2 Full-paper screening

Full papers will be obtained for those abstracts that meet the criteria for inclusion and will be independently screened for inclusion by Dr McRobbie and Ms Myers. Any disagreement will be resolved with our third reviewer, Professor Hajek. The composite inter-rater reliability scores will be reported and the selection process will be summarised in a flow diagram. Each study excluded at the full-paper screening stage will be listed in the appendix of the review, along with the reason for its exclusion.

7.2 Assessment of study quality

The internal and external validity of studies will be assessed using quality appraisal checklists. The checklist for quantitative studies is provided in appendix 4, and that for qualitative studies in appendix 5. Reviews will be assessed using the checklist in appendix 6.

Each paper will be graded, by the lead reviewer (Dr McRobbie), using the rating scale summarised below. Quality of this process will be assessed by appraising 10% of papers by a second appraiser (Ms Myers) to check accuracy. Any disagreement will be resolved by a third appraiser (Professor Hajek). The composite inter-rater reliability scores will be reported. This approach was utilised in previous NICE systematic reviews completed by members of this review team.(McRobbie, Hajek et al. 2006; Myers, West et al. 2009)

7.2.1 Internal validity

The review team will use the checklists to ascertain if potential sources of bias have been minimised and to determine if its conclusions are open to any degree of doubt. Each study should be rated ('++', '+' or '-') to indicate its quality, where:

- ++ All or most of the checklist criteria have been fulfilled; where they have not been fulfilled the conclusions are very unlikely to alter.
- + Some of the checklist criteria have been fulfilled, where they have not been fulfilled, or not adequately described, the conclusions are unlikely to alter.
- Few or no checklist criteria have been fulfilled and the conclusions are likely or very likely to alter.

The reasons for the quality rating will be documented in the appraisal checklist.

7.2.2 External validity

The external validity of studies will be assessed by determining the extent to which the findings for the study population are generalisable to the whole 'source population'. A rating of EV++, EV+, or EV- will be applied to indicate the degree of quality.

7.3 data extraction and synthesis

7.3.1 Data extraction

A narrative summary and evidence table will be completed for each selected study. Data will be extracted into the evidence tables and will document data regarding the: aim; objectives; setting; target population; intervention (e.g. use of nicotine replacement products); outcomes; and assessment. The template that will be used for the evidence table is shown in Appendix 7, and is based on the recommendations of the NICE CPHE Methods Manual.(National Institute for Clinical Excellence 2009) For quantitative studies exact p-values (whether or not significant) and confidence Intervals, where available, will be reported. Separate evidence tables will be produced to summarise the evidence related to each review question.

For qualitative data, analysis of the themes will be presented in the evidence tables along with a brief narrative of the paper – see Appendix 8.

7.3.2 Data synthesis

Findings from the review will be grouped into sections that will answer each review question. Subsections will be created to summarise data related to particular sub-topics. Evidence statements will be provided for each subsection. Where data allows, meta-analyses will be undertaken. Qualitative data will be themed and summarised.

7.3.2.1 Meta-analyses

Meta-analyses will be conducted using RevMan software. A fixed effect model will be used, except in situations where there is statistical heterogeneity where a random effects model will be used. Forest plots will be presented for all meta-analyses.

7.3.2.1 Narrative summaries

Narrative summaries will be provided for included studies. These will include a brief description of the study design, methodology, population, setting, and outcomes.

7.4 Evidence statements

The proposed evidence statements to be used in this evidence review will follow NICE recommendations. Statements will contain a descriptor, strength, and direction (positive or negative) of the evidence. Quality ratings of studies will be used to formulate the strength. The overall strength will be summarised using the following:

- No evidence
- Weak evidence
- Moderate evidence
- Strong evidence
- Inconsistent evidence

Evidence statements will also be developed from qualitative data. These will summarise the quality, context and key findings, and state the degree of concurrence between studies.

7.5 Applicability statements

The degree of applicability of the evidence, summarised in each evidence statement in this review, to the UK setting will be assessed. For each study included the reviewers will assess characteristics of the population, setting, intervention and outcomes studied. An applicability statement, showing the applicability of the evidence to the UK setting will be formulated and presented after each evidence statement using the following terms:

- directly applicable
- partially applicable
- not applicable.

7.5.1 Issues related to Inequalities

Any issues related to inequalities that appear in the literature will be flagged and summarised in a separate section of the final report.

Review 1: Review of effects of nicotine in secondary care

References

- Aquilante, C. L., T. Y. Langaee, et al. (2006). "Influence of coagulation factor, vitamin K epoxide reductase complex subunit 1, and cytochrome P450 2C9 gene polymorphisms on warfarin dose requirements." <u>Clin Pharmacol Ther</u> **79**(4): 291-302.
- Bansal, M. A., K. M. Cummings, et al. (2004). "Stop-smoking medications: who uses them, who misuses them, and who is misinformed about them?" <u>Nicotine Tob Res</u> **6 Suppl 3**: S303-310.
- Barnes, J., C. Y. Dong, et al. (2010). "Hypnotherapy for smoking cessation." Cochrane Database Syst Rev(10): CD001008.
- Bruin, J. E., H. C. Gerstein, et al. (2010). "Long-term consequences of fetal and neonatal nicotine exposure: a critical review." Toxicol Sci.
- Gage, B. F., C. Eby, et al. (2008). "Use of pharmacogenetic and clinical factors to predict the therapeutic dose of warfarin." <u>Clinical Pharmacology and</u> Therapeutics **84**(3): 326-331.
- Glassman, A. H. (1993). "Cigarette smoking: implications for psychiatric illness." <u>Am</u> <u>J Psychiatry</u> **150**(4): 546-553.
- Hajek, P. and L. F. Stead (2006). "Aversive smoking for smoking cessation." Cochrane Database of Systematic Reviews(2).
- Hajek, P., L. F. Stead, et al. (2009). "Relapse prevention interventions for smoking cessation." <u>Cochrane Database of Systematic Reviews</u>(1): CD:003999.
- Hajek, P., R. West, et al. (2001). "Randomized controlled trial of a midwife-delivered brief smoking cessation intervention in pregnancy." <u>Addiction</u> **96**(3): 485-494.
- Hughes, J. R. (2007). "Effects of abstinence from tobacco: valid symptoms and time course." Nicotine Tob Res **9**(3): 315-327.
- Kahler, C. W., R. A. Brown, et al. (2002). "Negative mood, depressive symptoms, and major depression after smoking cessation treatment in smokers with a history of major depressive disorder." <u>Journal of Abnormal Psychology</u> **111**(4): 670-675.
- Lawn, S. and R. Pols (2005). "Smoking bans in psychiatric inpatient settings? A review of the research." <u>Aust N Z J Psychiatry</u> **39**(10): 866-885.
- Lee, V. W. Y., J. H. S. You, et al. (2005). "Factors affecting the maintenance stable warfarin dosage in Hong Kong Chinese patients." <u>Journal of Thrombosis and Thrombolysis</u> **20**(1): 33-38.
- Lenzini, P. A., G. R. Grice, et al. (2008). "Laboratory and clinical outcomes of pharmacogenetic vs. clinical protocols for warfarin initiation in orthopedic patients." <u>Journal of Thrombosis and Haemostasis</u> **6**(10): 1655-1662.
- McNeill, A. (2002). Smoking and Mental Health. London, ASH.
- McRobbie, H., P. Hajek, et al. (2006). "Rapid review of non-NHS treatments for smoking cessation." Retrieved 6 Oct 2011

 http://www.nice.org.uk/nicemedia/pdf/SmokingCessationNon-NHSFullReview.pdf.

 NHSFullReview.pdf.
- Meyer, J. M. (2001). "Individual changes in clozapine levels after smoking cessation: Results and a predictive model." <u>Journal of Clinical Psychopharmacology</u> **21**(6): 569-574.
- Millican, E. A., P. A. Lenzini, et al. (2007). "Genetic-based dosing in orthopedic patients beginning warfarin therapy." <u>Blood</u> **110**(5): 1511-1515.
- Ministry of Health (2008). Literature Review for the Revision of the New Zealand Smoking Cessation Guidelines. Wellington, Ministry of Health.
- Mino, Y., J. Shigemi, et al. (2000). "Does smoking cessation improve mental health? [In Process Citation]." <u>Psychiatry Clin Neurosci</u> **54**(2): 169-172.
- Myers, K., P. Hajek, et al. (2011). "Stopping Smoking Shortly Before Surgery and Postoperative Complications: A Systematic Review and Meta-analysis." <u>Arch Intern Med</u>: [Epub ahead of print].

- Myers, K., O. West, et al. (2009). A rapid review of interventions to prevent relapse in pregnant ex-smokers: A report to the National Institute for Health and Clinical Excellence. London.
- National Institute for Clinical Excellence (2009). Methods for the development of NICE public health guidance (second edition). London, NICE.
- NHS Centre for Smoking Cessation and Training (2011). Survey of activity and stop smoking support available in Acute Trusts. London, NCSCT.

 http://www.ncsct.co.uk/delivery/projects/secondary-care (Accessed 27 September 2011).
- Parsons, A. C., M. Shraim, et al. (2009). "Interventions for preventing weight gain after smoking cessation." <u>Cochrane Database Syst Rev(1)</u>: CD006219.
- Shiffman, S., S. G. Ferguson, et al. (2008). "Perceived safety and efficacy of nicotine replacement therapies among US smokers and ex-smokers: relationship with use and compliance." <u>Addiction</u> **103**(8): 1371-1378.
- Stead, L. F., R. Perera, et al. (2008). "Nicotine replacement therapy for smoking cessation." <u>Cochrane Database Syst Rev(1)</u>: CD000146.
- Thunnissen, F. B. (2009). "Acetylcholine receptor pathway and lung cancer." <u>J</u>

 <u>Thorac Oncol</u> **4**(8): 943-946.
- West, R. and P. Hajek (1997). "What happens to anxiety levels on giving up smoking?" Am J Psychiatry **154**(11): 1589-1592.
- Whitley, H. P., J. D. Fermo, et al. (2007). "Effect of patient-specific factors on weekly warfarin dose." Ther Clin Risk Manag **3**(3): 499-504.
- Whittaker, R., R. Borland, et al. (2009). "Mobile phone-based interventions for smoking cessation." Cochrane Database Syst Rev(4): CD006611.
- Zevin, S. and N. L. Benowitz (1999). "Drug Interactions with Tobacco Smoking." <u>Clin Pharmacokinetics</u> **36**: 425-438.
- Zevin, S. and N. L. Benowitz (1999). "Drug interactions with tobacco smoking. An update." <u>Clin Pharmacokinet</u> **36**(6): 425-438.

Appendix 1: Search strategy for Medline

MEDLINE strategy

No.	Database	Search term	Hits
1	MEDLINE	nicotine.ti,ab	<u>25887</u>
2	MEDLINE	NICOTINIC AGONISTS/ OR NICOTINE/	21319
3	MEDLINE	1 OR 2	<u>31267</u>
4	MEDLINE	PRESCRIPTION DRUGS/	<u>1583</u>
5	MEDLINE	pharmacology.sh	32243
6	MEDLINE	exp DRUG THERAPY/	971760
7	MEDLINE	exp DRUG INTERACTIONS/	132358
8	MEDLINE	exp PSYCHOTROPIC DRUGS/	305096
9	MEDLINE	"drug therapy".sh	33169
10	MEDLINE	((drug adj2 prescrib*) OR (drug adj2 therapy) OR (drug adj2 therapeutic) OR (drug adj2 prescription) OR (drug adj2 treatment) OR (drugs adj2 prescrib*) OR (drugs adj2 therapy) OR (drugs adj4 therapeutic) OR (drugs adj2 prescription) OR (drugs adj2 treatment) OR (drug adj2 therapies)).ti,ab	<u>85156</u>
11	MEDLINE	(medicines OR medication OR medicament OR medicaments OR medications).ti,ab	180623
12	MEDLINE	Pharmacotherapy.ti,ab	<u>15780</u>
13	MEDLINE	((adverse adj3 event) OR (adverse adj3 experience) OR (adverse adj3 experiences) OR (adverse adj3 effect) OR "side effect" OR "side effects" OR (adverse adj3 effects) OR (adverse adj3 events)).ti,ab	300409
14	MEDLINE	SUBSTANCE WITHDRAWAL SYNDROME/	<u>18188</u>
15	MEDLINE	"TOBACCO USE CESSATION"/ OR "TOBACCO USE DISORDER"/ OR TOBACCO, SMOKELESS/	9275
16	MEDLINE	SMOKING CESSATION/	<u>17086</u>
17	MEDLINE	SMOKING/	<u>107311</u>
18	MEDLINE	(tobacco OR cigar* OR "hand-roll" OR handroll* OR "hand-rolls" OR "hand-rolled" OR bidi OR bidis OR beedi OR beedis OR rolie OR rolies OR paan OR gutkha OR snuff OR betel).ti,ab	<u>94406</u>

No.	Database	Search term	Hits
19	MEDLINE	(((smoking adj2 cessation) OR (stop smoking) OR (stopped smoking) OR (stopping smoking) OR (smoking adj3 quit) OR (smoking adj3 quitting) OR (smoking adj3 abstain) OR (smoking adj3 abstinence) OR (smoking adj3 withdrawal) OR (smoking adj3 reduction) OR (smoking adj3 restriction) OR (smoking adj3 restrict) OR (smoking adj3 reduce) OR (smoking adj3 abstaining) OR (smoking adj3 withdraw) OR "temporary abstinence")).ti,ab	<u>20516</u>
20	MEDLINE	TOBACCO/	20769
21	MEDLINE	15 OR 16 OR 17 OR 18 OR 19 OR 20	<u>172181</u>
22	MEDLINE	(inpatient* OR outpatient*).ti,ab	134860
23	MEDLINE	exp HOSPITALIZATION/	<u>136755</u>
24	MEDLINE	exp OUTPATIENTS/	<u>7185</u>
25	MEDLINE	exp INPATIENTS/	<u>10316</u>
26	MEDLINE	"out-patient".ti,ab	<u>7789</u>
27	MEDLINE	CHILD, HOSPITALIZED/ OR ADOLESCENT, HOSPITALIZED/	<u>5777</u>
28		(hospitalised OR hospitalized).ti,ab	<u>59690</u>
29	MEDLINE	("in-patient" OR "in-patients" OR "out-patients").ti,ab	<u>968878</u>
30	MEDLINE	((day adj2 patients) OR (day adj2 patient)).ti,ab	<u>9231</u>
31	MEDLINE	"ill patients".ti,ab	20702
32	MEDLINE	PATIENT ADMISSION/	<u>16409</u>
33	MEDLINE	PREGNANT WOMEN/	<u>4564</u>
34	MEDLINE	PREGNANCY/ OR PREGNANCY IN ADOLESCENCE/	647893
35	MEDLINE	"acutely ill".ti,ab	<u>2598</u>
36	MEDLINE	(primip* OR primigravid*).ti,ab	<u>9636</u>
37	MEDLINE	22 OR 23 OR 24 OR 25 OR 26 OR 27 OR 28 OR 29 OR 30 OR 31 OR 32 OR 33 OR 34 OR 35 OR 36	<u>1878735</u>
38	MEDLINE	"secondary care".ti,ab	<u>2578</u>
39	MEDLINE	"secondary health".ti,ab	<u>367</u>
40	MEDLINE	discharged.ti,ab	<u>35970</u>
41	MEDLINE	(referred OR referral).ti,ab	<u>147118</u>
42	MEDLINE	(emergency OR emergencies OR admitted OR admissions OR admission).ti,ab	319133

No.	Database	Search term	Hits
43	MEDLINE	exp HOSPITALS/	183727
44	MEDLINE	HOSPITAL UNITS/	<u>8132</u>
45	MEDLINE	exp HOSPITAL UNITS/	<u>67581</u>
46	MEDLINE	EMERGENCY MEDICAL SERVICES/	<u>27979</u>
47	MEDLINE	EMERGENCY SERVICES, PSYCHIATRIC/ OR exp EMERGENCY SERVICE, HOSPITAL/	<u>42596</u>
48	MEDLINE	exp OUTPATIENT CLINICS, HOSPITAL/	<u>15023</u>
49	MEDLINE	(re-admission OR readmission).ti,ab	<u>6236</u>
50	MEDLINE	discharge.ti,ab	<u>98623</u>
51	MEDLINE	exp MATERNAL HEALTH SERVICES/	<u>28931</u>
52	MEDLINE	OBSTETRICS/	<u>14433</u>
53	MEDLINE	OBSTETRICS AND GYNECOLOGY DEPARTMENT, HOSPITAL/	2242
54	MEDLINE	((rehabilitation OR psychiatric OR (day adj3 centres) OR (day adj3 centres) OR (day adj3 units) OR (day adj3 centre) OR (day adj3 center) OR (day adj3 center) OR (day adj3 unit) OR residential OR "long term care" OR "long-term care" OR psychiatric OR "mental health" OR "emergency services" OR "specialised care" OR "special care" OR "specialized care" OR readmitted OR "re-admitted")).ti,ab	<u>294067</u>
55	MEDLINE	((day adj2 care)).ti,ab	<u>6110</u>
56	MEDLINE	DAY CARE/	<u>4484</u>
57	MEDLINE	MENTAL HEALTH SERVICES/	22852
58	MEDLINE	((accident adj3 unit) OR (accident adj3 department) OR (emergency ADJ unit) OR (emergency ADJ department) OR (surgical ward) OR (surgical wards) OR (surgery adj2 unit) OR (surgery adj2 department) OR (surgery adj2 department) OR (surgery adj2 department) OR (acute adj2 unit) OR (acute adj2 department) OR (acute adj2 units) OR (acute adj2 departments) OR (accident adj3 units) OR (accident adj3 departments) OR (emergency ADJ units) OR (emergency ADJ departments) OR (surgery adj2 units) OR "acute care" OR "secondary health service" OR "secondary health services" OR "acute health services" OR "acute setting" OR "acute settings").ti,ab	<u>59804</u>
59	MEDLINE	(nostdischerge OP "nost discherge" OP	<u>15821</u>

No.	□ Database	Search term	Hits
60	MEDLINE	(maternity OR "maternal health" OR obstetrics OR "prenatal care" OR "prenatal services" OR "antenatal care" OR "antenatal services" OR "obstetric care" OR "obstetric services" OR "perinatal care" OR "prenatal clinic" OR "prenatal clinics" OR "prenatal health" OR "prenatal service" OR "antenatal clinic" OR "antenatal clinics" OR "antenatal service" OR "antenatal clinics" OR "obstetric clinic" OR "obstetric clinic" OR "obstetric service" OR "obstetric health" OR "perinatal clinic" OR "perinatal clinics" OR "perinatal service" OR "perinatal services" OR "perinatal health" OR pregnancy OR "maternity healthcare" OR "obstetric healthcare" OR "prenatal healthcare" OR "maternal healthcare" OR "maternal services" OR "maternal services").ti,ab	<u>286096</u>
62	MEDLINE	((patient adj2 surgery) OR (patients adj2 surgery)).ti,ab	<u>45407</u>
63	MEDLINE	(maternity OR "maternal health" OR obstetrics OR "prenatal care" OR "prenatal services" OR "antenatal care" OR "antenatal services" OR "obstetric care" OR "obstetric services" OR "perinatal care" OR "prenatal clinic" OR "prenatal clinics" OR "prenatal clinics" OR "prenatal service" OR "antenatal clinic" OR "antenatal clinics" OR "antenatal service" OR "antenatal health" OR "obstetric clinic" OR "obstetric clinics" OR "obstetric service" OR "obstetric health" OR "perinatal clinic" OR "perinatal clinics" OR "perinatal service" OR "perinatal services" OR "perinatal health" OR pregnancy OR "obstetric healthcare" OR "prenatal healthcare" OR "maternal healthcare" OR "maternal services" OR "obstetric services").ti,ab	<u>286115</u>
65	☐ MEDLINE	38 OR 39 OR 40 OR 41 OR 42 OR 43 OR 44 OR 45 OR 46 OR 47 OR 48 OR 49 OR 50 OR 51 OR 52 OR 53 OR 54 OR 55 OR 56 OR 57 OR 58 OR 59 OR 60 OR 63	<u>1337813</u>
66	☐ MEDLINE	(hospital OR hospitals).af	<u>2522490</u>
67	MEDLINE	65 OR 66	<u>3278615</u>
68	MEDLINE	(smoker* OR (tobacco adj3 user) OR (tobacco adj3 users) OR (cigar* adj3 user) OR (cigar* adj3 users)).ti,ab	<u>51690</u>
69	MEDLINE	(patient OR patients).ti,ab	<u>3967960</u>
70	□ MEDLINE	PATIENTS/	<u>14572</u>

No.	Database	Search term	Hits
71	MEDLINE	69 OR 70	3973162
72	MEDLINE	67 AND 71	<u>1441140</u>
73	MEDLINE	67 AND 68	<u>13617</u>
74	MEDLINE	72 OR 73	<u>1448071</u>
75	MEDLINE	ANIMALS/ AND HUMANS/	<u>1321543</u>
76	MEDLINE	ANIMALS/	<u>4951979</u>
77	MEDLINE	pharmacol*.ti,ab	<u>211996</u>
78	MEDLINE	((favourabl* adj3 effect*)).ti,ab	<u>3315</u>
79	MEDLINE	((favorabl* adj3 effect*)).ti,ab	<u>5700</u>
80		((favorabl* adj3 event*) OR (favourabl* adj3 event*) OR (favorabl* adj3 experience) OR (favourabl* adj3 experiences)).ti,ab	<u>675</u>
81	MEDLINE	((adverse adj2 reaction) OR (adverse adj2 reactions) OR (adversely adj2 react)).ti,ab	<u>27801</u>
82	MEDLINE	((drug adj3 interact*) OR (drugs adj3 interact*)).ti,ab	<u>24996</u>
83	MEDLINE	patient.ti OR patients.ti	1102082
84	MEDLINE	(dosage OR dose OR doses).ti,ab	<u>968019</u>
85		(reaction* OR inhibit OR inhibitor* OR inhibits OR impair* OR interact*).ti,ab	<u>2720463</u>
86	MEDLINE	(adversely adj2 react*).ti,ab	<u>93</u>
88		((patient adj9 nicotine) OR (patients adj9 nicotine)).ti,ab	943
90	MEDLINE	(drug ADJ therap*).ti,ab	<u>28553</u>
91	MEDLINE	4 OR 6 OR 8 OR 9 OR 10 OR 11 OR 12 OR 84 OR 90	<u>2119326</u>
92	MEDLINE	7 OR 14 OR 82	<u>164213</u>
93	MEDLINE	((undesirabl* ADJ effect) OR (undesirabl* ADJ effects)).ti,ab	<u>1769</u>
94	MEDLINE	5 OR 13 OR 77 OR 78 OR 79 OR 80 OR 81 OR 85 OR 86 OR 93	3120930
95	MEDLINE	91 AND 94	<u>598459</u>
96	MEDLINE	92 OR 95	<u>717858</u>
97	MEDLINE	3 AND 96	<u>5852</u>
98	MEDLINE	76 NOT 75	<u>3630436</u>
99	MEDLINE	97 NOT 98	<u>3113</u>
103	MEDLINE	64 OR 83	<u>2527076</u>

No.	Database	Search term	Hits
106 🗖	MEDLINE	21 AND 72 AND 96	<u>819</u>
107 🗖	MEDLINE	73 AND 96	<u>829</u>
109 🗖	MEDLINE	102 OR 105 OR 106 OR 107 [Limit to: Publication Year 1990-Current]	<u>2572</u>
111 🗖	MEDLINE	((64 OR 73 OR 72 OR 83) AND 3)	<u>4626</u>
112 🗖	MEDLINE	111 OR 88	<u>4932</u>
113 🗖		112 NOT 98	<u>4272</u>
114 🗖	MEDLINE	(((pregnant adj3 women) OR (pregnant adj3 mothers) OR (pregnant adj3 adolescents))).ti,ab	<u>54166</u>
115 🗖	MEDLINE	5 OR 7 OR 14 OR 77 OR 82	<u>393883</u>
116 🗖	MEDLINE	95 OR 115	<u>876108</u>
117 🗖	MEDLINE	3 AND 116	<u>7383</u>
118 🗖	MEDLINE	117 NOT 98	<u>4016</u>
120 🗆	MEDLINE	118 [Limit to: Publication Year 1980-Current]	<u>3686</u>
121 🗆	MEDLINE	99 [Limit to: Publication Year 1980-Current]	<u>2973</u>
122 🗖	MEDLINE	120 NOT 121 [Limit to: Publication Year 1980-Current]	<u>713</u>
123 🗖	MEDLINE	37 OR 62 OR 114 OR 83	<u>2517618</u>
124 🗖	MEDLINE	21 AND 123	<u>26496</u>
125 🗖	MEDLINE	21 AND 72	<u>13492</u>
126 🗖	MEDLINE	73 OR 102 OR 124 OR 125 [Limit to: Publication Year 1990-Current]	<u>35131</u>
127 🗖	MEDLINE	126 AND 116 [Limit to: Publication Year 1990-Current]	<u>2951</u>
128 🗖	MEDLINE	127 NOT 98 [Limit to: Publication Year 1990-Current]	<u>2878</u>
129 🗆	MEDLINE	(123 OR 72 OR 73)	<u>3257143</u>
130 🗖	MEDLINE	3 AND 129	<u>4593</u>
131 🗖	MEDLINE	88 OR 130	<u>4899</u>
132 🗖	MEDLINE	131 NOT 98	<u>4254</u>
133 🗖	MEDLINE	132 [Limit to: Publication Year 1980-Current]	<u>4118</u>
138 🗖	MEDLINE	((patients adj9 cigar*) OR (patients adj9 tobacco*) OR (patients adj9 smok*) OR (patient adj9 cigar*) OR (patient adj9 tobacco*) OR (patient adj9 smok*)).ti,ab	<u>18988</u>
139 🗖	MEDLINE	124 OR 125 OR 73 OR 138	<u>49579</u>
140 🗖	MEDLINE	139 AND 118	<u>816</u>

Review 1: Review of effects of nicotine in secondary care

No.	Database	Search term	Hits
141 🗖	MEDLINE 139 AND 116		<u>3337</u>
142 🗖	MEDLINE 141 NOT 98		<u>3257</u>
143 🗖	MEDLINE 142 [Limit to: I	Publication Year 1980-Current]	<u>3214</u>
144 🗖	MEDLINE 120 OR 133 [L Current]	imit to: Publication Year 1980-	<u>6886</u>

Appendix 2: Audit information that will accompany each database and website search

Database name	
Search date	
Database host (name of host or environment in which the database was searched)	
Coverage dates	
Name of searcher	
Search strategy checked by	
Number of records retrieved	
Name of EndNote library	
Number of records loaded into EndNote library	
Reference numbers of records in EndNote library (range of unique reference numbers assigned to the records by EndNote)	
Number of records after deduplication in EndNote library	

Appendix 3: Title/Abstract Screening Checklist

1	Does the paper report on effects (adverse or	Yes – go to	No – exclude
	favourable) of nicotine replacement therapy	next	
	OR the effects (adverse or favourable) of	question	
	abstinence from tobacco?*		
2	Does the paper address /include the	Yes – go to	No – exclude
2	Does the paper address /include the relevant population?*	Yes – go to next	No – exclude
2	• • •	_	No – exclude

^{*}Where the assessor is unsure about a paper then the abstract will be discussed among all reviewers and a final decision made.

Appendix 4: Quality appraisal checklist for quantitative studies

Study identification:				
Study design:				
Assessed by:				
Section 1: Population				
 Is the source population or source area well described? Was the country (e.g. developed or nondeveloped, type of health care system), setting (primary schools, community centres etc.), location (urban, rural), population demographics etc. adequately described? Is the eligible population or area representative of the source population or area? Was the recruitment of individuals/clusters/areas well defined (e.g. advertisement, birth register)? Was the eligible population representative of the 	++	Comments:		
source? Were important Do the selected participants or areas represent the eligible population or area? Was the method of selection of participants from the eligible population well described? What % of selected individuals/clusters agreed to participate? Were there any sources of bias? Were the in-/exclusion criteria explicit and appropriate?	□ NA □ ++ □ + □ - □ NR □ NA			
Section 2: Method of Allocation to intervention (or con	mparison)			
 Allocation to intervention (or comparison). How was selection bias minimised? Was allocation to exposure and comparison randomised? Was it truly random ++ or pseudo-randomised + (e.g. consecutive admissions)? If not randomised, was significant confounding likely (-) or not (+)? 	□ ++ □ + □ - □ NR □ NA			
 If a cross-over, was order of intervention randomised? Were interventions (and comparisons) well described and appropriate? Were intervention/s & comparison/s described in sufficient detail (i.e. enough for study to be replicated)? Was comparison/s appropriate (e.g. usual practice rather than no intervention)? 	□ ++ □ + □ - □ NR □ NA			
 Was the allocation concealed? Could the person(s) determining allocation of participants/clusters to intervention or comparison groups have influenced the allocation? Adequate allocation concealment (++) would include centralised allocation or computerised allocation systems. 	□ ++ □ + □ - □ NR □ NA			
 Were participants and/or investigators blind to exposure and comparison? Were participants AND investigators – those delivering and/or assessing the intervention kept blind to intervention allocation? 	☐ ++ ☐ + ☐ - ☐ NR ☐ NA			

Review 1: Review of effects of nicotine in secondary care

		_	
	 Was the exposure to the intervention and comparison 	□ ++	
	adequate?	□ +	
	• Is reduced exposure to intervention or control related to		
	the intervention (e.g. adverse effects leading to reduced	I —	
	compliance) or fidelity of implementation (e.g. reduced	□ NR	
		□ NA	
	adherence to protocol)?		
ļ	 Was lack of exposure sufficient to cause important bias? 		
	 Was contamination acceptably low? 	□ ++	
	 Did any in the comparison group receive the 	□ +	
	intervention or vice versa?	- -	
	 If so, was it sufficient to cause important bias? 		
		☐ NR	
	If a cross-over trial, was there a sufficient wash-out a sign of the transport in the same of the transport is a sign of the transport in the same of the transport is a sign of the transport in the same of the transport is a sign of the transport in the same of the transport is a sign of the transport in the same of the transport is a sign of the transport in the same of the transport is a sign of the transport in the same of the transport is a sign of the transport in the same of the s	□ NA	
ŀ	period between interventions?	+_	
	Were other interventions similar in both groups?	□ ++	
	 Did either group receive additional interventions or 	□ +	
	have services provided in a different manner?	□ -	
	• Were the groups treated equally by researchers or other	□ NR	
	professionals?		
	 Was this sufficient to cause important bias? 	□ NA	
ŀ		п	
	Were all participants accounted for at study conclusion?		
	Were those lost-to-follow-up (i.e. dropped or lost pre-	🗆 +	
	/during/post-intervention) acceptably low (i.e. typically	□ -	
	<20%)?	□ NR	
	 Did the proportion dropped differ by group? For 	□ NA	
	example, were drop-outs related to the adverse effects		
	of the intervention?		
ŀ	Did the setting reflect usual UK practice?	□ ++	
	-	🗆 +	
	was delivered differ significantly from usual practice in	□ -	
	the UK?	□ NR	
	 For example, did participants receive intervention (or 	□ NA	
	comparison) condition in a hospital rather than a		
	community-based setting?		
ſ	• Did the intervention or control comparison reflect usual	□ ++	
	UK practice?	□ +	
	Did the intervention or comparison differ significantly		
	from usual practice in the UK?		
	For example, did participants receive intervention (or	☐ NR	
	comparison) delivered by specialists rather than GPs?	□ NA	
	·		
ŀ	Were participants monitored more closely?		
	Section 3: Outcomes		
ŀ			
	 Were outcome measures reliable? 	□ ++	
	 Were outcome measures subjective or objective (e.g. 	□ +	
	biochemically validated nicotine levels ++ vs self-	□ -	
	reported smoking -).	□ NR	
	 How reliable were outcome measures (e.g. inter- or 	□ NA	
		⊔ INA	
۱	intra-rater reliability scores)?		
	intra-rater reliability scores)?Was there any indication that measures had been		
	intra-rater reliability scores)?Was there any indication that measures had been validated (e.g. validated against a gold standard		
	 intra-rater reliability scores)? Was there any indication that measures had been validated (e.g. validated against a gold standard measure or assessed for content validity) 		
=	 intra-rater reliability scores)? Was there any indication that measures had been validated (e.g. validated against a gold standard measure or assessed for content validity) Were all outcome measurements complete? 	<u></u> ++	
=	 intra-rater reliability scores)? Was there any indication that measures had been validated (e.g. validated against a gold standard measure or assessed for content validity) Were all outcome measurements complete? Were all/most study participants who met the defined 		
=	 intra-rater reliability scores)? Was there any indication that measures had been validated (e.g. validated against a gold standard measure or assessed for content validity) Were all outcome measurements complete? Were all/most study participants who met the defined study outcome definitions likely to have been 	_	
=	 intra-rater reliability scores)? Was there any indication that measures had been validated (e.g. validated against a gold standard measure or assessed for content validity) Were all outcome measurements complete? Were all/most study participants who met the defined 	<u> </u>	
=	 intra-rater reliability scores)? Was there any indication that measures had been validated (e.g. validated against a gold standard measure or assessed for content validity) Were all outcome measurements complete? Were all/most study participants who met the defined study outcome definitions likely to have been 	□ + □ - □ NR	
=	 intra-rater reliability scores)? Was there any indication that measures had been validated (e.g. validated against a gold standard measure or assessed for content validity) Were all outcome measurements complete? Were all/most study participants who met the defined study outcome definitions likely to have been identified? 	□ + □ - □ NR □ NA	
=	 intra-rater reliability scores)? Was there any indication that measures had been validated (e.g. validated against a gold standard measure or assessed for content validity) Were all outcome measurements complete? Were all/most study participants who met the defined study outcome definitions likely to have been identified? Were all important outcomes assessed? 	☐ + ☐ - ☐ NR ☐ NA ☐ ++	
=	 intra-rater reliability scores)? Was there any indication that measures had been validated (e.g. validated against a gold standard measure or assessed for content validity) Were all outcome measurements complete? Were all/most study participants who met the defined study outcome definitions likely to have been identified? Were all important outcomes assessed? Were all important benefits and harms assessed? Was it 	□ + □ - □ NR □ NA	
=	 intra-rater reliability scores)? Was there any indication that measures had been validated (e.g. validated against a gold standard measure or assessed for content validity) Were all outcome measurements complete? Were all/most study participants who met the defined study outcome definitions likely to have been identified? Were all important outcomes assessed? 	☐ + ☐ - ☐ NR ☐ NA ☐ ++	

Review 1: Review of effects of nicotine in secondary care

•	Were outcomes relevant? Where surrogate outcome measures were used, did they measure what they set out to measure? Were there similar follow-up times in exposure and comparison groups?	NA	
•	Was follow-up time meaningful? Was follow-up long enough to assess longterm benefits/harms? Was it too long, e.g. participants lost to follow-up?	☐ ++ ☐ + ☐ - ☐ NR NA	
S	Section 4: Analyses		
•	Were exposure and comparison groups similar at baseline? If not, were these adjusted? Were there any differences between groups in important confounders at baseline? If so, were these adjusted for in the analyses (e.g. multivariate analyses or stratification). Were there likely to be any residual differences of relevance?	□ ++ □ + □ - □ NR □ NA	
•	Was Intention to treat (ITT) analysis conducted? Were all participants (including those that dropped out or did not fully complete the intervention course) analysed in the groups (i.e. intervention or comparison) to which they were originally allocated?	☐ ++ ☐ + ☐ - ☐ NR ☐ NA	
•	Was the study sufficiently powered to detect an intervention effect (if one exists)? Is a power calculation presented? If not, what is the expected effect size? Is the sample size adequate?	□ ++ □ + □ - □ NR □ NA	
	Were the estimates of effect size given or calculable? Were effect estimates (e.g. relative risks, absolute risks) given or possible to calculate?	□ ++ □ + □ - □ NR □ NA	
•	Were the analytical methods appropriate? Were important differences in follow-up time and likely confounders adjusted for? If a cluster design, were analyses of sample size (and power), and effect size performed on clusters (and not individuals)?	☐ ++ ☐ + ☐ - ☐ NR ☐ NA	
	Were subgroup analyses pre-specified?		
•	Was the precision of intervention effects given or calculable? Were they meaningful? Were confidence intervals and/or p-values for effect estimates given or possible to calculate?	□ ++ □ + □ - □ NR	
	Were CI's wide or were they sufficiently precise to aid decision-making? If precision is lacking is this because the study is under-	□ NA	
	If precision is lacking, is this because the study is underpowered?		

Review 1: Review of effects of nicotine in secondary care

Section 5: Summary			
Are the study results internally valid (i.e. unbiased)?	□ ++		
 How well did the study minimise sources of bias (i.e. 	□ +		
adjusting for potential confounders)?	□ -		
 Were there significant flaws in the study design? 	□ NR		
	□ NA		
Are the findings generalisable to the source population	++		
(i.e. externally valid)?	□ +		
 Are there sufficient details given about the study to 	□ -		
determine if the findings are generalisable to the source	□ NR		
population?	□ NA		
Consider: participants, interventions and comparisons,			
outcomes,			
Overall assessment	□ ++		
	□ +		
	□ -		
	□ NR		
	□ NA		

Appendix 5: Quality appraisal checklist for qualitative studies

Study identification		
Checklist completed by:		
Theoretical approach		
 Is a qualitative approach appropriate? 	Appropriate Inappropriate Not sure Clear	Comments:
 Is the study clear in what it seeks to do? 	Unclear Mixed	
Study Design		
 How defensible/rigorous is the research design/methodology? 	Defensible Indefensible Not sure	
Data collection		
How well was the data collection carried out?	Appropriately Inappropriately Not sure/ inadequately reported	
Trustworthiness		
 Is the role of the researcher clearly described? Does the paper describe how the research was explained and presented to the participants? 	Clearly described Unclear Not described	
 Is the context clearly described? Were observations made in a sufficient variety of circumstances? Was context bias considered 	Clear Unclear Not sure	
Were the methods reliable?Do the methods investigate what they claim to?	Reliable Unreliable Not sure	
Analysis		
 Is the data analysis sufficiently rigorous? How systematic is the analysis, is the procedure reliable/dependable? Is it clear how the themes and concepts were derived from the data? 	Rigorous Not rigorous Not sure/ not reported	
Is the data 'rich'?	Rich Poor Not sure/ not reported	
Is the analysis reliable?	Reliable Unreliable Not sure/ not reported	

Review 1: Review of effects of nicotine in secondary care

Are the findings convincing?	Convincing	
	Not	
	Convincing	
	Not sure	
Are the findings relevant to the aims of the	Relevant	
study?	Irrelevant	
	Partially	
	Relevant	
Conclusions		
 Does this enhance understanding of the 	Adequate	
research topic?	Inadequate	
 Are the implications of the research clearly defined? 	Not sure	
Is there adequate discussion of any		
limitations encountered?		
Ethics		
How clear and coherent is the reporting of	Appropriate	
ethics?	Inappropriate	
Was the study approved	Not sure/ not	
	reported	
Overall Assessment		
As far as can be ascertained from the paper,	++	
how well was the study conducted?	+	
	-	

Appendix 6: Review screening form

Study identification			
Checklist completed by:			
In a well-conducted systematic review:	In this i	eview this	criterion is met:
	(Circle questio	one option on)	for each
Does the review address an appropriate and clearly- focused question that is relevant to one or more of the guidance topic's key research question/s?	Yes	No	Unclear
Does the review include the types of study/s relevant to the key research question/s?	Yes	No	Unclear
Is the literature search sufficiently rigorous to identify all the relevant studies?	Yes	No	Unclear
Is the study quality of included studies appropriately assessed and reported?	Yes	No	Unclear
Is an adequate description of the analytical methodology used included, and are the methods used appropriate to the question?	Yes	No	Unclear
Overall Quality	Comme	ents	

Appendix 7: Data extraction form/Evidence Table for Quantitative studies

Study details	Population and setting	Method of allocation to intervention/control	Outcomes and methods of analysis	Results	Notes
Authors	Source populations	Method of allocation	Primary outcome	Primary outcome	Limitations identified by author
Year	-	Intervention description	Secondary outcomes	Secondary outcomes	Limitations identified by
Citation			outcomes	outcomes	review team
Aim of Study	Eligible population	Control/comparison			
Study design		Sample size	Follow-up periods	Attrition details	Evidence gaps
Quality score	Selected population	Any baseline differences?			
External validity		Study sufficient powered?	Method of analysis		Source of funding

Appendix 8: Data extraction form/Evidence Table for Qualitative studies

Authors	What was the research question?	What population were the sample recruited from:	Brief description of method and process of analysis:	Limitations identified by author
Year	_	How were they recruited:	-	
Citation	What theoretical approach does the study take (if specified):	How many participants were recruited:	Key themes relevant to this review:	Limitations identified by review team
	How were the data collected:	Were there specific exclusion criteria	-	Evidence gaps
Quality score	_	Were there specific inclusion criteria:	-	Source of funding

APPENDIX 2 – EXCLUDED PAPERS

Table 18: Full text papers relevant to chapter 1 that were excluded

Paper (n=55)	Reason
Afessa et al (2010)	Editorial on Lucidarme
Armstrong et al (2011)	Did not report on the effects of changes in nicotine or tobacco
Baron (1996)	Did not report on the effects of changes in nicotine or tobacco
Bernstein et al (2011)	Did not report on the effects of changes in nicotine or tobacco
Bize et al (2006)	Did not report on the effects of changes in nicotine or tobacco
Bock et al (2008)	Did not report on the effects of changes in nicotine or tobacco
Borowitz et al (2008)	Did not report on the effects of changes in nicotine or tobacco
Braganza 2008	Did not report on the effects of changes in nicotine or tobacco
Browman et al (2008)	Reported on outcomes of radiotherapy in smokers vs. non-
, ,	smokers. Not clear if related to changes in nicotine or tobacco
Campbell et al (1996)	Did not report on the effects of changes in nicotine or tobacco
Chen et al (2010)	Did not report on the effects of changes in nicotine or tobacco
Cropley et al (2008)	Did not report on the effects of changes in nicotine or tobacco
Eissenberg et al (2010)	Did not report on the effects of changes in nicotine or tobacco
Emmons et al (2000)	Did not report on the effects of changes in nicotine or tobacco
Feeney et al (2001)	Did not report on the effects of changes in nicotine or tobacco
Fiore et al (2000)	Did not report on the effects of changes in nicotine or tobacco
Freund et al (2009)	Did not report on the effects of changes in nicotine or tobacco
Gadomski et al (2010)	Did not report on the effects of changes in nicotine or tobacco
Gadomski et al. (2011)	Did not report on the effects of changes in nicotine or tobacco
Gothe et al (1985)	Did not report on the effects of changes in nicotine or tobacco
Gourlay (1994)	Did not report on the effects of changes in nicotine or tobacco
Gratziou (2009)	Did not report on the effects of changes in nicotine or tobacco
Hall (2007)	Did not report on the effects of changes in nicotine or tobacco
Hand et al (2002)	Did not report on the effects of changes in nicotine or tobacco
Hawkshaw et al (2005)	Did not report on the effects of changes in nicotine or tobacco
Hayes et al (2010)	Did not report on the effects of changes in nicotine or tobacco
Hays (2000)	Did not report on the effects of changes in nicotine or tobacco
Hunsballe et al (2001)	Population was not relevant (non smoking teenagers and adults
	with enuresis)
John et al (2009)	Did not report on the effects of changes in nicotine or tobacco
Labbate et al (1992)	Did not report on the effects of changes in nicotine or tobacco
McKee et al (2003)	Did not report on the effects of changes in nicotine or tobacco
Molyneux (2004)	Did not report on the effects of changes in nicotine or tobacco
Molyneux et al (2001)	Covered in molyneux 2003
Munafo et al (2001)	Did not report on the effects of changes in nicotine or tobacco
Ohare (1993)	Did not report on the effects of changes in nicotine or tobacco
Padula & Willey (1993)	Reports on tobacco withdrawal in 17 smokers in CCU, but no
	usable data.
Pbert (2006)	Did not report on the effects of changes in nicotine or tobacco
Pine & Hatterer (1994)	Did not report on the effects of changes in nicotine or tobacco
Quist-Paulsen et al (2005)	Did not report on the effects of changes in nicotine or tobacco
Reid et al (2003)	Did not report on the effects of changes in nicotine or tobacco
Reid et al (2010)	Did not report on the effects of changes in nicotine or tobacco
Reid et al (2011)	Did not report on the effects of changes in nicotine or tobacco
Rigotti et al (1999)	Did not report on the effects of changes in nicotine or tobacco
Rigotti et al (2006)	Did not report on the effects of changes in nicotine or tobacco
Rigotti et al (2007)	Did not report on the effects of changes in nicotine or tobacco
Rigotti et al (2008)	Did not report on the effects of changes in nicotine or tobacco
Rigotti et al (2009)	Did not report on the effects of changes in nicotine or tobacco

Review 1: Review of effects of nicotine in secondary care

Simon et al (2003)	Did not report on the effects of changes in nicotine or tobacco
Stead & Lancaster (2005)	Did not report on the effects of changes in nicotine or tobacco
Strassmann et al (2009)	Did not report on the effects of changes in nicotine or tobacco
Unkle et al (2011)	Editorial on Cartin Ceba (2011)
Van der Klauw et al (1996)	Reports on a case study of vasculitis in a patch user
Weiss (1996)	Discusses symptoms of nicotine overdose only
Wiggers et al (2003)	Did not report on the effects of changes in nicotine or tobacco
Wolfenden et al (2008)	Did not report on the effects of changes in nicotine or tobacco

Table 19: Full text papers relevant to chapter 2 that were excluded

Paper (n=55)	Reason
Anonymous (2007)	No data regarding the effects of changes in nicotine
Anonymous (1996)	No data regarding the effects of changes in nicotine
Anonymous (2011)	No data regarding the effects of changes in nicotine
Banham et al (2008)	No data regarding the effects of changes in nicotine
Bersani et al (2011)	General review on clozapine, reports on Meyer (2001)
Brown et al (2003)	No data regarding the effects of changes in nicotine
Campion et al (2008b)	General review on smoking cessation only
Connors et al (1996)	Not population of interest
Dalack et al (1997)	No data regarding the effects of changes in nicotine
Dalack and Meador-Woodruff (1999)	No data regarding the effects of changes in nicotine
Dingman et al (1988)	Paper could not be obtained in time and has no abstract
El-Guebaly et al (2002)	Review of smoking cessation approaches only
Elkader et al. (2009)	No data regarding the effects of changes in nicotine
Elliott (2009).	No data regarding the effects of changes in nicotine
Els (2004)	No data regarding the effects of changes in nicotine
Etter et al (2008)	No data regarding the effects of changes in nicotine
Fagerstrom and Aubin (2009).	No data regarding the effects of changes in nicotine
Garti et al (2002)	No extractable data
Gehricke et al (2009)	Not population of interest
Gralnick (1988)	No data regarding the effects of changes in nicotine
Greenwood-Smith et al (2003)	No data regarding the effects of changes in nicotine
Hall et al (1993)	No data regarding the effects of changes in nicotine
Hall et al (1996)	No data regarding the effects of changes in nicotine
Hall et al (2006)	No data regarding the effects of changes in nicotine
Hartman et al (1991)	Reports on smoking cessation outcome only
Hayes et al (2010)	No data regarding the effects of changes in nicotine
Hughes (1987)	No data regarding the effects of changes in nicotine
Jochelson & Majrowski (2006)	No data regarding the effects of changes in nicotine
Julyan (2006)	No data regarding the effects of changes in nicotine
Kalman et al (2001)	No extractable data
Kalman et al (2011)	No data regarding the effects of changes in nicotine
Karam-Hage et al (2011)	No data regarding the effects of changes in nicotine
Keizer et al (2009)	No data regarding the effects of changes in nicotine
Kisely & Campbell (2008)	No data regarding the effects of changes in nicotine
Knadler et al (2011)	No data regarding the effects of changes in nicotine
Kroger et al (2005)	No data regarding the effects of changes in nicotine
Kumari & Postma (2005)	No data regarding the effects of changes in nicotine
Lawn & Pols (2003)	No data regarding the effects of changes in nicotine
Levin and Rezvani (2007)	No data regarding the effects of changes in nicotine
Levin et al. (1996)	No data regarding the effects of changes in nicotine
Matthews et al (2011)	No data regarding the effects of changes in nicotine

Review 1: Review of effects of nicotine in secondary care

Nursing Standard (2009)	Editorial only
Prochaska et al (2004)	No data regarding the effects of changes in nicotine
Prochaska et al (2006)	Reports only on smoking cessation outcomes
Prochaska et al (2009)	No data regarding the effects of changes in nicotine
Punnoose & Belgamwar (2009)	No data regarding the effects of changes in nicotine
Saxon et al (1997)	No data regarding the effects of changes in nicotine
Scharf et al (2011)	Reposts on patterns of NRT prescribing only
Schwenger et al (2011)	No data regarding the effects of changes in nicotine
Strong et al (2004)	No data regarding the effects of changes in nicotine
Taylor et al (1993)	Reports on attitudes to a smoking ban only
Tidey et al (2008)	No data regarding the effects of changes in nicotine
Van Dongen et al (1999)	No data regarding the effects of changes in nicotine
Williams & Hughes (2003)	No data regarding the effects of changes in nicotine
Yeh and Lee (2009)	No data regarding the effects of changes in nicotine

Table 20: Full text papers relevant to chapter 3 that were excluded

Paper (n=15)	Reason
ACOG (2005)	Superseded by ACOG (2010)
Andersen and Olsen (2011)	Summarises Strandberg-Larsen (2008) and Lassen (2010)
Atkinson (2003)	Abstract of Hotham
Cesta et al (2008)	Presents animal data
Coleman (2005)	Opinion paper, information covered in Coleman 2008
Coleman et al (2007)	No relevant information on effects of changes in nicotine
DiTommaso (2002)	No relevant information on effects of changes in nicotine
Dwyer et al (2008)	Data from animal studies presented
Einarson and Riordan (2009)	No relevant information on effects of changes in nicotine
Fish et al (2009)	Covers data relating to adherence to NRT treatment
	provided in Pollack 2007
Koren (2002)	No relevant information on effects of changes in nicotine
Low (1997)	No relevant information on effects of changes in nicotine
Ogburn et al (2001)	Abstract containing data covered in Ogburn 1999 and
	Schroeder 2002
Oncken et al (2006)	Abstract only with no useable data
Rigotti et al (2008)	No relevant information on effects of changes in nicotine

Smoking cessation in Secondary Care

Review 2 (Component 1)

Smoking cessation interventions in acute and maternity services: Review of effectiveness

Report to National Institute for Health and Clinical Excellence

Final Draft

15 August 2012

Katie Myers, Hayden McRobbie and Peter Hajek

November 2021: NICE guidelines PH45 (June 2013) and PH48 (November 2013) have been updated and replaced by NG209. The recommendations labelled [2013] or [2013, amended 2021] in the updated guideline were based on these evidence reviews. See www.nice.org.uk/guidance/NG209 for all the current recommendations and evidence reviews.

CONTENTS

Table of Contents

Contents	2
Glossary	
List of abbreviations	
Evo autivo Cummany	O
Executive Summary	
IntroductionResearch questions	
Structure of the review	
METHODOLOGY	
Types of studies considered in this review	
V 1	
Categorising interventions by intensity Issues not covered in this review	
Outcomes and data extraction	
Evaluation of trial quality	
Data analysis	
Evidence Statements	
Search methodology	
Search results	
Chapter 1: Smoking Cessation Interventions in Acute Care So	ervices 11
Section 1: Efficacy of interventions delivered to non-surgery pa	
Subsection 1: Intervention intensity	
Part 2: Role of medication	
Subsection 2: Patient groups	
Conclusions	
Section 2: Efficacy of Interventions Delivered to Surgical Patien	
Conclusions	
Section 3: Efficacy of pharmacological interventions with hospi	
Conclusions	
Section 4: Efficacy of interventions with patients' relatives	
Conclusions	
Section 5: Efficacy of interventions with hospital staff	
Narrative summary	
Intervention intensity	
Patient groups	
Pharmacotherapy	
Patient relatives	
Hospital staff	
Impact of background of staff delivering the interventions	
Evidence Statements	
Chapter 2: Smoking Cessation Interventions with Users of M	
Services	
Section 1: Efficacy of behavioural interventions delivered during	
Part 1: Intervention intensity	
Section 1A: Effects of incentives	
Section 1B: Efficacy of interventions targeting partners	
Section 2: Efficacy of interventions delivered post-partum	
Section 3: Efficacy of pharmacotherapies	27

Section 4: Efficacy of interventions to prevent relapse	27
Narrative summary	27
Intervention intensity	27
Interventions using incentives contingent on abstinence	28
Efficacy of pharmacotherapy	28
Interventions with partners	28
Interventions to prevent relapse	28
Evidence Statements	28
Applicability Statement and research gaps	31
INTRODUCTION	33
Aim	33
Research questions	33
Structure of the review	
Types of studies considered in this review	35
Types of interventions considered in this review	35
Categorising interventions by intensity	35
Issues not covered in this review	36
Outcomes and data extraction	36
Evaluation of trial quality	36
Data analysis	37
Evidence Statements	37
Applicability statements	38
Search methodology	38
Search results	38
CHAPTER ONE	4.0
Smoking Cessation Interventions in Acute Services	
Introduction	
Structure of the Chapter	
Section 1: Efficacy of interventions delivered to non-surgery patients	
Part 1: Intervention intensity	
Part 2: Patient groups	
A. Patients with cardiovascular disease	
B. Patients with respiratory disease	
C. Patients with cancer	70
D. Unselected/other hospital patients	70
D. Patients receiving intervention after hospital discharge	71
Conclusions	
Section 2: Efficacy of interventions delivered to surgery patients	
Conclusions	
Section 3: Efficacy of pharmacological interventions with hospital patients	
Conclusions	
Section 4: Efficacy of interventions with patients' relatives	
Conclusions	
Section 5: Efficacy of interventions with hospital staff	
Conclusions	
Systematic reviews	
Narrative summary	
Intervention intensity	
Patient groups	
Pharmacotherapy	

Patient relatives	80
Hospital staff	
Impact of background of staff delivering the interventions	
Evidence Statements	81
Applicability Statements	84
CHAPTER TWO: Smoking Cessation Interventions with Users of Mater	nitv
Services	-
Introduction	
Structure of the Chapter	
Table 3: Summary of studies included in Chapter 2	87
Section 1: Efficacy of behavioural interventions delivered during pregnan	
Part 1: Intervention intensity	
Section 1A: Effects of incentives	117
Section 1B: Efficacy of interventions targeting partners	118
Section 3: Efficacy of pharmacotherapies	
Section 4: Efficacy of interventions to prevent relapse	
Systematic reviews:	
Narrative summary	
Intervention intensity	
Interventions using incentives contingent on abstinence	
Efficacy of pharmacotherapy	
Interventions to prevent relapse	
Evidence Statements	
Applicability Statement and research gaps	129
ReferencesReferences	131
References for included papers in chapter 1	
References for excluded papers in chapter 1	
References for included papers in chapter 2	
References for excluded papers in chapter 2	
Additional references	144
Appendices	145
Appendix 1: Review Protocol for Reviews 2 & 3	145
Appendix 2 - Papers unavailable for the hospital section (n=19)	172
Appendix 3 - Papers excluded from the hospital section (n=41)	
Appendix 4 - Papers unable to get for the maternity section (n=17)	
Appendix 5 - Papers excluded from the maternity section (n=35)	176

GLOSSARY

Abstinence

Throughout this review we refer to abstinence from smoking as abstinence. Rates of abstinence are also presented. See point prevalence abstinence, continuous abstinence, sustained abstinence and CO-validated abstinence.

Biochemically validated

Self-reported abstinence rates are often validated, or confirmed, by biochemical tests. These tests include measurement of CO in expired breath and cotinine in saliva, blood, and urine.

Bupropion

Bupropion or Zyban $^{\mathsf{TM}}$ is an atypical antidepressant that is also effective in helping people to stop smoking. In the UK it is only licensed as a smoking cessation aid

CO-validated abstinence

Measurement of carbon monoxide in expired breath is commonly used to validate self-reported abstinence. A cut-off of 10 ppm is routinely used, so if someone reports they have not smoked and have a CO reading of less than 10ppm then they would be considered to be a CO-validated abstainer.

Continuous abstinence

This measures continuous abstinence from smoking, either not a single puff or a small number of slips allowed (e.g. less than 5 cigarettes in total), from a pre-determined time point (e.g. Quit Date) to all follow-up points. Continuous abstinence rates are typically lower than point prevalence abstinence rates, but more likely to give a more accurate assessment of the effect of an intervention.

Nicotine replacement therapy

Nicotine replacement therapy is a licensed medicinal product to aid smoking cessation, smoking reduction and temporary abstinence. There are seven different formats: patch, gum, lozenge, sublingual tablet, nasal spray, mouth spray and inhalator.

Point prevalence abstinence

This measures abstinence from smoking at a particular time. 7-day point prevalence (i.e. not smoking at all over the past 7 days) is a commonly used measure.

Varenicline

Varenicline or Champix $^{\text{TM}}$ is a nicotine analogue that was developed specifically to help people stop smoking. It acts primarily to reduce the severity of tobacco withdrawal symptoms thus making quitting easier.

LIST OF ABBREVIATIONS

CABG/S	Coronary Artery Bypass Graft/Surgery
CAD	Coronary Artery Disease
СВТ	Cognitive Behavioural Therapy
CCU	Coronary Care Unit
CHD	Coronary Heart Disease
CHF	Congestive Heart Failure
CI	Confidence Interval
СО	Carbon Monoxide
COHb	Carboxyhaemoglobin
COPD	Chronic Obstructive Pulmonary Disease
CVD	Cardiovascular Disease
EDD	Estimated date of delivery
FTND	Fagerstrom Test for Nicotine Dependence
FU	Follow-up
HV	Health Visitor
ICU	Intensive Care Unit
ITT	Intention to treat
MI	Myocardial Infarction
MW	Midwife
NRT	Nicotine Replacement Therapy
OR	Odds Ratio
PP	Point Prevalence
PVD	Peripheral Vascular Disease
RCT	Randomised Controlled Trial
RR	Relative Risk
SC	Smoking cessation
SOC	Stage of Change

Review 2: Effectiveness of smoking cessation interventions in acute and maternity services

TQD	Target Quit Date
TTM	Transtheoretical Model

Executive Summary

INTRODUCTION

Each year thousands of UK smokers are admitted to acute care for treatment of smoking related diseases. Hospitalisation provides a good opportunity to stop smoking. Such patients are often highly motivated to quit, UK hospitals are smoke-free environments with no cues for smoking, and the hospital admission brings smokers into contact with healthcare professionals who can advise on giving up smoking and offer evidence-based treatment.

Pregnancy is another opportune moment for stopping smoking. Most women in the UK know that smoking in pregnancy is discouraged and many are aware of some of the risks it can pose to their unborn child. Midwives and other primary care workers provide encouragement and advice and most stop-smoking services offer specialist help.

This documents reviews the available evidence concerning efficacy of different types of smoking cessation interventions with hospital patients and their relatives and with pregnant women and their partners to help guide relevant clinical recommendations.

RESEARCH QUESTIONS

This review aims to answer the following two questions posed by NICE:

Question 1: How effective are smoking cessation interventions in helping people from the populations of interest?

Question 2: How effective are interventions for temporary abstinence in helping people from the populations of interest?

STRUCTURE OF THE REVIEW

The review is divided into two chapters that address the two populations of interest: (1) users of acute secondary care services and staff and visitors of these services, and (2) users of maternity services and their partners.

METHODOLOGY

Types of studies considered in this review

We included all randomised controlled trials of smoking cessation interventions with the populations of interest as well as trials with patients' relatives and with staff.

CATEGORISING INTERVENTIONS BY INTENSITY

A number of different types of behavioural interventions have been proposed to help smokers quit. They can be categorised according to their theoretical underpinning, use of treatment aids such as booklets, videos and biological feedback, background of the person delivering the intervention, etc. We used the approach of the Cochrane review of

interventions with hospital patients (Rigotti et al. 2007 [Systematic review, ++]) and categorised the interventions according to the length of time over which support was provided. Length of support is generally related to the cost of the intervention and also to its efficacy. Such approach seems practical for informing clinical recommendations.

The studies have been categorised into the following levels of intensity:

Intensity 1: Single contact with or without take-away written and other materials, no

follow-up support.

Intensity 2: One or more contacts with or without take-away written and other

materials up to but not beyond the target quit date (TQD)

Intensity 3: Any contact plus follow-up for up to but not beyond 4 weeks after TQD

Intensity 4: Any contact plus telephone/correspondence/e-mail etc. based follow-up for

> 1 month

Intensity 5: Any contact plus follow-up for > 1 month including at least one face-to-face

contact

We also considered whether the interventions work when they are and when they are not accompanied by pharmacological treatments.

ISSUES NOT COVERED IN THIS REVIEW

We excluded trials with psychiatric patients and did not consider evidence relating to the health benefits of stopping smoking.

OUTCOMES AND DATA EXTRACTION

For trials concerning secondary care, the principal outcome measure was abstinence from smoking at least six months after the start of the intervention. For trials concerning users of maternity services, the principal outcome measure was abstinence from smoking at the longest follow-up period up to and including delivery; and separately abstinence from smoking at the longest follow-up after delivery.

We extracted the most conservative measure of quitting at the longest follow up. Participants lost to follow up were counted as continuing smokers.

EVALUATION OF TRIAL QUALITY

Each of the included studies was rated ++, + or - to indicate its quality, as follows.

++	Self-reported abstinence was verified biochemically, sustained or continuous abstinence reported, no other risks of bias
+	Self-reported abstinence was verified biochemically, only point prevalence abstinence reported, no major risks of bias
_	Self-reported abstinence not validated and/or other major risks of bias (e.g. incomplete randomization, unclear N, unclear calculation of success rates)

DATA ANALYSIS

Where it was appropriate to pool studies, data were entered into RevMan 5. We pooled data using Mantel-Haenszel fixed-effect method, with 95% confidence intervals. To investigate statistical heterogeneity we used the I² statistic. Where there was substantial heterogeneity between studies we explored possible reasons for this using subgroup analyses. We express results as odds ratios (intervention odds/control odds) for achieving abstinence from smoking together with the 95% confidence interval for this estimate.

EVIDENCE STATEMENTS

Scoring the strength of evidence was based on the quality of the individual studies, the number of studies included in the meta-analysis, and the results of the meta-analysis.

The strength of evidence was classified as:

- No evidence
- Weak evidence: None of the included studies score [+] for quality and/or the result of the meta-analysis is only marginally significant
- Moderate evidence: One or more studies score [+] or [++] for quality and the result
 of the meta-analysis is significant, but most studies are of low quality and/or less
 than 3 studies are included and/or the results of the meta-analysis are
 heterogeneous
- Strong evidence: One or more studies score [+] and [++] for quality, the result of the
 meta-analysis is significant and homogenous, and there are more than two studies
 included in the meta-analysis

SEARCH METHODOLOGY

We systematically searched reviews and trials published between 1990 and December 2011 in the English language, but we also included literature published in early 2012 while we were working on the review. The searchable databases included ASSIA, MEDLINE, Cochrane Central Register of Controlled Trials, CINAHL and PsychINFO (a full list of the databases searched is included in the review protocol in Appendix 1). Several websites were also searched for relevant data these included NHS Centre for Smoking Cessation and Treatment, Action on Smoking and Health (ASH), Treat tobacco.net and WHO Tobacco Free Initiative (a full list of websites searched is included in Appendix 1). A systematic search of the grey literature was not undertaken but hand searching of bibliographies of systematic reviews that met the inclusion criteria was carried out to ensure that relevant data was included in this review. The search terms included for this review are also in the review protocol in Appendix 1).

SEARCH RESULTS

Searches of the databases returned 29,083 records. A total of 284 papers were identified for full text retrieval. A flow diagram illustrating the screening procedure is included in figure 1. Studies excluded are listed in the appendix 2, along with a brief reason for exclusion.

Chapter 1: Smoking Cessation Interventions in Acute Care Services

We found 75 trials evaluating smoking cessation interventions delivered in acute care settings that had follow-up periods of at least 6 months. The chapter is divided into five sections.

SECTION 1: EFFICACY OF INTERVENTIONS DELIVERED TO NON-SURGERY PATIENTS

SUBSECTION 1: INTERVENTION INTENSITY

We analysed first all available studies, and followed this by an analysis of only those which validated self-reported abstinence biochemically and were least vulnerable to bias.

Analysis of all available studies:

Intensity 1:

Three studies (Brandt et al 1997 [RCT +]; Hennrikus, et al 2005 [RCT +]; Papadakis et al 2011 [RCT +]) reported on the effects of one-off brief interventions (Intensity 1 and 2) with no follow-up. The results were homogenous and show no additional effect of such interventions compared to usual care (OR=1.26; 95% CI:0.89-1.78).

Intensity 2:

The results from six studies (Chouinard et al 2005 [RCT ++]; Hajek et al 2002 [RCT ++]; Molyneux et al 2003 [RCT ++]; Nagle et al 2005 [RCT +]; Pederson et al 1991 [RCT +]; Pelletier et al 1998 [RCT -]) which reported slightly more intensive interventions in hospital (a longer counselling session or two and booklets) with no further follow up were similar, showing no effect of such interventions (OR=1.04; 95%CI: 0.83-1.31). The results were again homogenous.

Intensity 3: Ten studies (Kim et al 2005 [RCT +]; Miller et al 1997 [RCT +]; Neuner et al 2009 [RCT -]; Ortigosa et al 2000 [RCT +]; Rigotti et al 1994 [RCT ++]; Rigotti et al 1997 [RCT +]; Schiebel et al 2007 [RCT -]; Stevens et al 1993 [RCT -]; Stevens et al 2000 [RCT -]; Wiggers et al 2006 [RCT +]) provided telephone support post-discharge for up to 4 weeks. This generated a marginally significant effect overall (OR=1.17; 95% CI: 1.01-1.36), but there was no effect when only studies which validated self-reported abstinence were included (see below). The studies were homogenous.

Intensity 4: There were 26 trials (British Thoracic Society B 1990 [RCT ++]; Chouinard et al 2005 [RCT ++]; De Busk et al 1994 [RCT ++]; Dornelas et al 2000 [RCT +]; Feeney et al 2001 [RCT ++]; Froelicher et al 2004 [RCT +]; Hasuo et al 2004 [RCT +]; Haug et al 2011 [RCT -]; Hennrikus et al 2005 [RCT +]; Horn et al 2008 [RCT -]; Lacasse et al 2008 [RCT -]; Li et al 2008 [RCT -]; Metz et al 2007 [RCT -]; Miller et al 1997 [RCT +]; Mosca et al 2010 [RCT +]; Quist-Paulsen et al 2003 [RCT +]; Reid et al 2003 [RCT +]; Reid et al 2007 [RCT -]; Smith et al 2009 [RCT -]; Smith et al 2011 [RCT +]; Taylor et al 1990 [RCT +]; Taylor et al 1996 [RCT +]; Wakefield et al 2004 [RCT ++]) that included telephone follow-ups for over 4 weeks. Such interventions were

effective (OR=1.54; 95%CI: 1.39-1.70). The studies were heterogeneous, with two outliers (Feeney et al 2001, [RCT ++]; Taylor et al 1996, [RCT +]). Removing them reduced the heterogeneity (p=0.24) with the result remaining significant (OR=1.48, 1.33-1.64).

Intensity 5: Ten studies (Bolman et al 2002 [RCT -]; Borglykke et al 2008 [RCT +]; British Thoracic Society A 1990 [RCT ++]; Carlsson et al 1997 [RCT -]; Hennrikus et al 2010 [RCT +]; Hilleman et al 2004 [RCT ++]; Lewis et al 2009 [RCT +]; Mohiuddin et al 2007 [RCT ++]; Pedersen et al 2005 [RCT -]; Vial et al 2002 [RCT-]) included at least one post-discharge face-to-face contact. They differed widely in the number of sessions and the nature of support provided. There were also substantial differences in the nature of the control interventions.. There was an overall significant effect (OR=1.66; 95%CI: 1.38-2.00), but the studies were heterogeneous. Removing the outliers, which provided intensive face-to-face treatment over extended periods of time (Hilleman et al. 2004, [RCT ++]; Mohiuddin et al 2007, [RCT ++]) reduced heterogeneity (p=0.19). The overall effect was reduced as well but it remained significant (OR=1.45, 1.19-1.76).

The analysis of studies which validated self-reported abstinence replicated the finding that only interventions of Intensity 4 and 5 which provide support to smokers over a period longer than 4 weeks showed efficacy.

PART 2: ROLE OF MEDICATION

Some of the interventions examined above included medications and some did not. The finding of differential effectiveness of interventions of different intensity could have been confounded by more intensive interventions being more likely to include pharmacotherapy.

We divided studies of each intensity into those that included medications (mostly NRT, sometimes with options including also bupropion and varenicline) and those that did not.

Intensity 1 – behavioural support only: Two studies (Brandt et al 1997 [RCT +]; Hennrikus, et al 2005 [RCT +]) included behavioural support only and this showed no effect on abstinence (OR=1.24; 95%CI: 0.87-1.76).

Intensity 1 – behavioural support plus medications: One study (; Papadakis et al 2011 [RCT +]) included medications. At this level of support, such interventions were not effective (OR=2.00; 95%CI: 0.30-13.26).

Intensity 2 – behavioural support only: Three studies (Hajek et al 2002 [RCT ++]; Pederson et al 1991 [RCT +]; Pelletier et al 1998 [RCT -]) included behavioural support only and pooled data show that this was not effective (OR=1.07; 95%CI: 0.79-1.45).

Intensity 2 – behavioural support plus medications: Three studies (Chouinard et al 2005 [RCT ++]; Molyneux et al 2003 [RCT ++]; Nagle et al 2005 [RCT +]) included medications. The interventions were not effective (OR=1.01; 95%CI: 0.71-1.42).

Intensity 3 – behavioural support only: Seven studies (Kim et al 2005 [RCT +]; Miller et al 1997 [RCT +]; Ortigosa et al 2000 [RCT +]; Rigotti et al 1994 [RCT +]; Schiebel et al 2007 [RCT -]; Stevens et al 1993 [RCT -]; Stevens et al 2000 [RCT -]) included behavioural support only and pooled data show that this was not effective (OR=1.17; 95%CI: 0.98-1.40).

Intensity 3 – behavioural support plus medications: Three studies (Neuner et al 2009 [RCT -]; Rigotti et al 1997 [RCT +]; Wiggers et al 2006 [RCT +]) included medications. At this level of support, such interventions were not effective (OR=1.19; 95%CI: 0.91-1.55).

Intensity 4 – behavioural support only: Eighteen studies (British Thoracic Society B 1990 [RCT ++]; Dornelas et al 2000 [RCT +]; Feeney et al 2001 [RCT ++]; Froelicher et al 2004 [RCT +]; Hasuo et al 2004 [RCT +]; Haug et al 2011 [RCT -]; Hennrikus et al 2005 [RCT +]; Horn et al 2008 [RCT -]; Li et al 2008 [RCT -]; Metz et al 2007 [RCT -]; Miller et al 1997 [RCT +]; Mosca et al 2010 [RCT +]; Rosal et al 1992 [RCT ++]; Sivarajan et al 2004 [RCT -]; Smith et al 2009 [RCT -; Smith et al 2011 [RCT +]; Taylor et al 1996 [RCT +]; Wakefield et al 2004 [RCT ++])) included behavioural support only and pooled data show this level of support was effective (OR=1.51; 95%CI: 1.35-1.69).

Intensity 4 – behavioural support plus medications: Eight studies (Chouinard et al 2005b [RCT ++]; De Busk et al 1994 [RCT ++]; Lacasse et al 2008 [RCT -]; ; Quist-Paulsen et al 2003 [RCT +]; Reid et al 2003 [RCT +]; Reid et al 2007 [RCT -]; Simon et al 2003 [RCT +]; Taylor et al 1990 [RCT +]) included medications. At this level of support, such interventions were effective (OR=1.66; 95%CI: 1.33-2.08).

Intensity 5 – behavioural support only: Three studies (Bolman et al 2002 [RCT +]; British Thoracic Society A 1990 [RCT ++]; Carlsson et al 1997 [RCT -]) included behavioural support only and pooled data showed borderline efficacy (OR=1.28; 95%CI: 1.01-2.63).

Intensity 5 – behavioural support plus medications: Eight studies (Borglykke et al 2008 [RCT +]; Hennrikus et al 2010 [RCT +]; Hilleman et al 2004 [RCT ++]; Lewis et al 2009 [RCT +]; Mohiuddin et al 2007 [RCT ++]; Pedersen et al 2005 [RCT -]; Tonnesen et al 2006 [RCT ++]; Vial et al 2002 [RCT -]) included medications. At this level of support, such interventions were effective (OR=2.26; 95%CI: 1.71-2.98).

Low intensity interventions were ineffective with or without medications. Interventions of Intensity 4 and 5 showed uncertain or modest efficacy without medications and good efficacy when medications were included. The analysis of studies which validated self-reported abstinence replicated these findings.

SUBSECTION 2: PATIENT GROUPS

There is little reason to expect that stop-smoking interventions targeting dependent smokers motivated to quit will differ in efficacy depending on smokers' physical illness. However, we analysed separately the interventions for the main groups of hospital patients.

A. Patients with cardiovascular disease

The results are the same as for all patient groups together, showing lack of efficacy for low intensity interventions, and significant effects of more intensive interventions.

Intensity 1: There were no such studies

Intensity 2: Pooled results from 3 studies (Chouinard et al 2005 [RCT ++]; Hajek et al 2002 [RCT ++]; Pelletier et al 1998 [RCT -]) showed no effect of this intensity (OR=1.11; 95%CI: 0.82-1.51).

Intensity 3: Pooled results from 4 studies (Miller et al 1997 [RCT +]; Ortigosa et al 2000 [RCT +]; Rigotti et al 1997 [RCT +]; Wiggers et al 2006 [RCT +]) showed no effect of this intensity (OR=1.12; 95%CI: 0.83-1.52).

Intensity 4: Pooled results from 16 studies (Chouinard et al 2005 [RCT ++]; De Busk et al 1994 [RCT ++]; Dornelas et al 2000 [RCT +]; Feeney et al 2001 [RCT ++]; Froelicher et al 2004 [RCT +]; Lacasse et al 2008 [RCT -]; Li et al 2008 [RCT -]; Miller et al 1997 [RCT +]; Mosca et al

2010 [RCT +]; Quist-Paulsen et al 2003 [RCT +]; Reid et al 2003 [RCT +]; Reid et al 2007 [RCT -]; Rosal et al 1992 [RCT ++]; Sivarajan et al 2004 [RCT -]; Smith et al 2009 [RCT -]; Taylor et al 1990 [RCT +]) showed that this level of intensity is effective in patients with CVD (OR=1.54; 95%CI: 1.34-1.76).

Intensity 5: Pooled results from 6 studies (Bolman et al 2002 [RCT -]; Carlsson et al 1997 [RCT -]; Hennrikus et al 2010 [RCT +]; Hilleman et al 2004 [RCT ++]; Mohiuddin et al 2007 [RCT ++]; Pedersen et al 2005 [RCT -]) showed that this level of intensity is effective in patients with CVD (OR=1.81; 95%CI: 1.42-2.32).

B. Patients with respiratory disease

The results are similar to those from other patient groups, showing lack of efficacy for low intensity interventions, and better effects of more intensive interventions, although in this group of studies, only interventions with post-discharge face-to-face contact achieved a significant effect.

Intensity 1: There was only one study offering this intensity of treatment (Brandt et al 1997 [RCT +]) that showed no significant effect (OR=2.83; 95%CI: 0.77-10.47).

Intensity 2: Similarly one study offering this intensity of treatment (Pederson et al 1991 [RCT +]) showed no significant effect (OR=1.22; 95%CI: 0.55-2.70).

Intensity 3: No studies were available

Intensity 4: Pooled results from one study (British Thoracic Society B 1990 [RCT ++]) showed no effect of this intensity in patients with respiratory illness (OR=1.78; 95%CI: 1.16-2.74).

Intensity 5: Pooled results from 3 studies (Borglykke et al 2008 [RCT +]; British Thoracic Society A 1990 [RCT ++]; Tonnesen et al 2006 [RCT ++]; showed that this level of intensity is effective in patients with respiratory illness (OR=1.50; 95%CI: 1.11-2.02).

C. Patients with cancer

There was only one study focusing on cancer patients. This was Intensity 4 with no medications and showed no intervention effect (Wakefield et al 2004, [RCT ++]).

D. Unselected/other hospital patients

The results are similar as for all patient groups together, showing lack of efficacy for low intensity interventions, and significant effects of Intensity 4 interventions, though the results of the three Intensity 5 interventions did not reach significance.

Intensity 1: Pooled results from 2 studies (Hennrikus, et al 2005 [RCT +]; Papadakis et al 2011 [RCT +]) showed no effect (OR=1.18; 95%CI: 0.83-1.70).

Intensity 2: Results from two studies (Molyneux et al 2003 [RCT ++]; Nagle et al 2005 [RCT +]) showed no effect (OR=0.90; 95%CI: 0.62-1.30).

Intensity 3: Pooled results from 7 studies (Kim et al 2005 [RCT +]; Miller et al 1997 [RCT +]; Neuner et al 2009 [RCT -]; Rigotti et al 1997 [RCT +]; Schiebel et al 2007 [RCT -]; Stevens et al

1993 [RCT -]; Stevens et al 2000 [RCT -]) showed a modest improvement in abstinence rates (OR=1.19; 95%CI: 1.02-1.40).

Intensity 4: Pooled results from 10 studies (Feeney et al 2001 [RCT ++]; Hasuo et al 2004 [RCT +]; Haug et al 2011 [RCT -]; Hennrikus et al 2005 [RCT +]; Horn et al 2008 [RCT -]; Metz et al 2007 [RCT -]; Miller et al 1997 [RCT +]; Simon et al 2003 [RCT +]; Smith et al 2011 [RCT +]; Taylor et al 1996 [RCT +]) showed a positive effect (OR=1.60; 95%CI: 1.38-1.84).

Intensity 5: Pooled results from 2 studies (Lewis et al 2009 [RCT +]; Vial et al 2002 [RCT-]) failed to show a significant effect (OR=1.43; 95%CI: 0.85-2.42).

D. Patients receiving intervention after hospital discharge

Three trials evaluated interventions delivered after hospital discharge. Briefer interventions without medications lacked efficacy (Schofield et al 1999 [RCT +] Intensity 1. One study of an intensity 4 intervention involving extended contact and NRT had a positive result (Caruthers et al 2005 [RCT +]) whilst another showed no effect (Hanssen et al 2008 [RCT -]). Pooling data from the intensity 4 interventions shows a lack of effect (OR=1.62, 95%CI: 0.87-3.03).

CONCLUSIONS

The overall picture emerges showing that brief interventions (Intensity 1 and 2) with users of acute care are not effective, even if they include medications. Interventions providing support for over 4 weeks have modest or uncertain effects if they do not include medications, but they have significant effects when medications are included.

SECTION 2: EFFICACY OF INTERVENTIONS DELIVERED TO SURGICAL PATIENTS

Seven trials evaluated interventions initiated prior to surgery. With one exception (Croghan et al 2005, [RCT +]), all trials included NRT.

Intensity 1: No studies were available

Intensity 2: Two trials (Croghan et al 2005 [RCT +]; Martucci et al 2010 [RCT +]) found mixed effects but the pooled result reached statistical significance (OR=1.97; 95% CI:1.04-3.75).

Intensity 3: One study (Thomsen et al 2010 [RCT +]) showed no effect (OR=1.42; 95%CI: 0.43-4.74).

Intensity 4: Two studies (Ratner et al 2004 [RCT +]; Simon et al. 1997 [RCT +]) showed no effect (OR=1.37; 95% CI:0.83-2.27).

Intensity 5: Two studies (Lindstom et al 2008 [RCT ++]; Moller et al 2002 [RCT ++]) showed a significant effect (OR=3.99; 95%CI: 1.83-8.70).

One trial (Rodriguez et al 2007 [RCT -]) evaluated effects of one session of stop-smoking messages delivered under deep sedation, but failed to show an effect of this type of intervention (OR=0.82; 95%CI: 0.30-2.25).

CONCLUSIONS

Brief interventions (Intensity 1 and 2) initiated prior to surgery lack efficacy even if accompanied by NRT. Extended support accompanied by medication is effective. Stopsmoking messages delivered under sedation are not effective.

SECTION 3: EFFICACY OF PHARMACOLOGICAL INTERVENTIONS WITH HOSPITAL PATIENTS

In this section, we covered trials that evaluated medications by comparing study arms which differed in whether or not they received active medication, but which received the same intensity of behavioural support.

Six trials (Campbell et al 1991 [RCT ++]; Campbell et al 1996 [RCT ++]; Hand et al 2002 [RCT ++]; Lewis et al 1998 [RCT +]; Tonnesen et al 2000 [RCT ++]; Tonnesen et al 2006 [RCT ++]) compared NRT accompanied by behavioural support (intensity 4 or 5 in all studies) with the same support delivered with placebo or with no medication. NRT was effective (OR=1.52; 95%CI: 1.07-2.17).

One trial (Tonnesen et al 2000 [RCT ++]) compared patch and inhaler alone with the two medications combined. The results showed that single NRTs were as effective as their combination (OR=0.50; 95% CI: 0.16-1.53).

Two trials (Rigotti et al 2006 [RCT ++]; Simon et al 2009 [RCT +]) compared bupropion and placebo. Both trials relied on telephone calls and neither offered any post-quit face-to-face support. The trials did not show the intervention effective (OR=1.17; 95%CI:0.67-2.07).

One small placebo controlled trial (Steinberg et al 2011 [RCT +]) evaluated varenicline accompanied by brief counselling session/sessions (it is not clear if there was one or more, but it was attended by 16 participants only). The trial did not find the treatment effective (OR=0.64; 95%CI: 0.22-1.80).

CONCLUSIONS

NRT accompanied by behavioural support is effective. A combination of patches and inhaler was not more effective than each medication on its own. Bupropion and varenicline provided without on-going face-to-face support lack efficacy.

SECTION 4: EFFICACY OF INTERVENTIONS WITH PATIENTS' RELATIVES

Three trials of intervention of Intensity 1 and 2 evaluated interventions with parents of children hospitalised on paediatric wards (Chan et al 2005, [RCT -]; Mahabee-Gittens et al

2008, [RCT -]; Ralston et al 2008, [RCT -]). The interventions overall lacked efficacy despite this group studies having shorter follow-ups (OR=2.85; 95%CI 0.92-8.81).

CONCLUSIONS

Brief interventions (Intensity 1 and 2) with parents of hospitalised children lack efficacy.

SECTION 5: EFFICACY OF INTERVENTIONS WITH HOSPITAL STAFF

We found only one study (Dalsgaro et al 2004 [RCT ++] evaluating an intervention with hospital employees. The trial showed bupropion with regular face-to-face support to be an effective treatment for hospital employees (OR=2.84; 95%CI: 1.28-6.30).

CONCLUSIONS

Bupropion accompanied by intensive support is an effective treatment for hospital employees.

NARRATIVE SUMMARY

INTERVENTION INTENSITY

A range of interventions aimed at helping smokers in acute care settings stop smoking has been proposed. Advice by doctors and nurses during a hospital visit, possibly repeated and reinforced during the hospital stay (if applicable) and accompanied by leaflets, is by far the simplest and least expensive option which could be provided routinely on a large scale. Unfortunately, there is no evidence that such interventions work. Smokers in acute care have usually received strong encouragements to stop smoking on a number of previous occasions and the fact that they continue to smoke despite high motivation to stop suggests a high level of dependence and a need for more intensive treatment.

The next level of intervention, which is still requiring modest resources is to reinforce the inhospital intervention by telephone calls over the first few weeks after discharge. This too was not shown effective.

For interventions with acute care patients to be effective, an extended support and stop smoking medication provided for over 4 weeks seem necessary. Face-to-face support may provide better results than support provided over telephone. Importantly, support alone without medications has only uncertain effects but it has good efficacy when provided together with smoking cessation medications.

PATIENT GROUPS

There is no a-priori reason to expect that smokers with different diagnoses would react differently to different interventions. We nevertheless analysed the main patient categories including patients with cardiovascular disease, respiratory disease, patients undergoing surgery, patients receiving intervention only after discharge, and general patient samples separately. The results broadly confirm the main findings. Only Intensity 5 interventions (over 4 weeks of face to face support) accompanied by medications were effective with patients undergoing surgery.

PHARMACOTHERAPY

NRT accompanied by extended multi-session support lasting over 4 weeks is effective in the acute services setting. A few small trials evaluated bupropion and varenicline accompanied by minimal support and did not find such treatments effective. NRT is known to be ineffective without support and follow-up and this is probably true for other stop-smoking medications as well.

PATIENT RELATIVES

Brief interventions (Intensity 1 and 2) with parents of hospitalised children did not show efficacy.

HOSPITAL STAFF

Bupropion with face-to-face support of over 4 weeks is an effective treatment for hospital staff.

IMPACT OF BACKGROUND OF STAFF DELIVERING THE INTERVENTIONS

We were unable to ascertain whether the background of the person providing the interventions affect outcomes, but given that extended support provided by staff other than doctors is effective, encouraging doctors to provide on-going telephone or face-to-face counselling sessions to smokers would not seem an economical approach. The professional background of stop-smoking advisors is likely to be of limited importance. The key ingredients of efficacy seem to be the length of support and inclusion of medications.

EVIDENCE STATEMENTS

Statements 1.1 to 1.5 concern non-surgical patients

ES 1.1: There is strong evidence from trials that validated self-reported abstinence rates that interventions with no follow-up (Intensity 1 and 2) are ineffective.

Two studies of level 1 intensity (Brandt et al 1997 [RCT +]; Papadakis et al 2011 [RCT +]), and five of level 2 intensity support (Chouinard et al 2005 [RCT ++]; Hajek et al 2002 [RCT ++]; Molyneux et al 2003 [RCT ++]; Nagle et al 2005 [RCT +]; Pederson et al 1991 [RCT +]) showed no effect. Pooled data from these studies confirm lack of effect: Intensity 1 OR=2.52 (95%CI: 0.86-7.40); Intensity 2 OR=0.96 (95%CI: 0.89-1.38)

ES 1.2: There is strong evidence from trials that validated self-reported abstinence rates that interventions delivered with telephone follow-ups for up to 4 weeks (Intensity 3) are not effective.

Six studies (Kim et al 2005 [RCT +]; Miller et al 1997 [RCT +]; Ortigosa et al 2000 [RCT +]; Rigotti et al 1994 [RCT ++]; Rigotti et al 1997 [RCT +]; Wiggers et al 2006 [RCT +]) showed no effect. Pooling these data give an odds ratio of 1.11 (95% CI: 0.89-1.38).

ES 1.3: There is strong evidence from trials that validated self-reported abstinence rates that interventions accompanied by on-going behavioural support for over 4 weeks in combination with smoking cessation medications are effective.

Of the eleven studies examining the efficacy of level 4 intensity interventions plus medication compared to usual care six showed a significant benefit (British Thoracic Society [RCT ++]; De Busk et al 1994 [RCT ++]; Feeney et al 2001 [RCT ++]; Miller et al 1997 [RCT +]; Quist-Paulsen et al 2003 [RCT +]; Taylor et al 1990 [RCT +]) and five did not (Chouinard et al 2005 [RCT ++]; Mosca et al 2010 [RCT +]; Rosal et al [RCT ++]; Smith et al 2011 [RCT +]; Wakefield et al 2004 [RCT ++]). When these studies are pooled there is evidence of a beneficial effect of this level of intervention (OR=1.65; 95%CI: 1.42-1.91). There were five studies examining level 5 intensity interventions with medication. Four showed a significantly positive effect (Borglykke et al 2008 [RCT +]; Hennrikus et al 2010 [RCT +]; Hilleman et al 2004 [RCT ++]; Mohiuddin et al 2007 [RCT ++]), and three did not (British Thoracic Society 1990 [RCT ++]; Lewis et al 2009 [RCT++]; Tonnesen et al 2006 [RCT ++]). When these studies are pooled there is evidence of a beneficial effect of this level of intervention (OR=1.87; 95%CI: 1.48-2.36).

ES 1.4: There is strong evidence that interventions with limited follow-up (Intensity 1-3) are not effective across non-surgical patient groups.

All interventions of intensity levels 1-3 were ineffective for patients with **cardiovascular disease** (Chouinard et al 2005 [RCT ++]; Hajek et al 2002 [RCT ++]; Pelletier et al 1998 [RCT -]; Miller et al 1997 [RCT +]; Ortigosa et al 2000 [RCT +]; Rigotti et al 1994 [RCT +]; Wiggers et al 2006 [RCT +]), **respiratory disease** (Brandt et al 1997 [RCT +]; Pederson et al 1991 [RCT +]), and **other groups of hospital patients** (Hennrikus, et al 2005 [RCT +]; Papadakis et al 2011 [RCT +]; Kim et al 2005 [RCT +]; Miller et al 1997 [RCT +]; Molyneux et al 2003 [RCT ++]; Nagle et al 2005 [RCT +]; Neuner et al 2009 [RCT -]; Rigotti et al 1997 [RCT +]; Schiebel et al 2007 [RCT -]; Steven et al 1997 [RCT]; Stevens et al 2000 [RCT -]).

ES 1.5: There is strong evidence that interventions with medications and follow-up of over 4 weeks are effective across non-surgical patient groups.

For patients with **cardiovascular disease** 8 trials of interventions for intensity 4-5 showed a positive effect (De Busk et al 1994 [RCT ++]; Feeney et al 2001 [RCT ++]; Hennrikus et al 2010 [RCT +]; Hilleman et al 2004 [RCT ++]; Mohiuddin et al 2007 [RCT ++] Quist-Paulsen et al 2003 [RCT +]; Smith et al 2011 [RCT +]; Taylor et al 1990 [RCT +]) and 14 did not (Bolman et al 2002 [RCT -]; Carlsson et al 1997 [RCT -]; Rosal 1992 [RCT ++]; Chouinard et al 2005 [RCT ++]; Dornelas et al 2000 [RCT +]; Froelicher et al 2004 [RCT +]; Lacasse et al 2008 [RCT -]; Li et al 2008 [RCT -]; Miller et al 1997 [RCT +]; Mosca et al 2010 [RCT +]; Pedersen et al 2005 [RCT -]; Reid et al 2003 [RCT +]; Reid et al 2007 [RCT -]; Sivarajan et al 2004 [RCT -]). When these studies are pooled there is evidence of a beneficial effect of this level of intervention. Intensity 4 OR=1.54 (95%CI: 1.34-1.76); Intensity 5 OR=1.81 (95%CI: 1.42-2.32).

For patients with **respiratory disease** 2 trials of interventions for intensity 4-5 showed a positive effect (British Thoracic Society B 1990 [RCT ++]; Borglykke et al 2008 [RCT ++]) and 2 showed no effect (British Thoracic Society A 1990 [RCT ++]; Tonnesen et al 2006 [RCT ++]). There was only one study of intensity 4 intervention (British Thoracic Society B 1990 [RCT ++]) that showed benefit (OR=1.78; 95% CI:1.16-2.74). Pooling the intensity 5 intervention studies also showed a beneficial effect (OR=1.50 95%CI: 1.11-2.02).

For other non-surgical groups of hospital patients 5 trials of interventions for intensity 4-5 showed a positive effect (Feeney et al 2001 [RCT ++]; Haug et al 2011 [RCT -]; Metz et al 2007 [RCT -]; Miller et al 1997 [RCT +]; Taylor et al 1996 [RCT +]) and 7 did not (Hasuo et al 2004 [RCT +]; Hennrikus et al 2005 [RCT +]; Horn et al 2008 [RCT -]; Lewis et al 2009 [RCT +]; Simon et al 2003 [RCT +]; Smith et al 2011 [RCT +]; Vial et al 2002 [RCT-]). Pooling the intensity 4 intervention studies also showed a beneficial effect (OR=1.60 95%CI: 1.38-1.84). However pooling the two Intensity 5 studies (Lewis et al 2009 [RCT +]; Vial et al 2002 [RCT-]) showed no significant effect (OR=1.43; 95%CI: 0.85-2.42).

ES 1.6: There is mixed evidence concerning the efficacy of brief interventions in patients undergoing surgery.

Only one (Martucci et al 2010 [RCT +]) of three studies (Croghan et al 2005 [RCT +]; Martucci et al 2010 [RCT +]; Thomsen et al 2010 [RCT +]) investigating the efficacy of level 2-3 preoperative smoking cessation interventions was positive. Pooling data from the intensity 2 studies (Croghan et al 2005 [RCT +]; Martucci et al 2010 [RCT +]) showed a borderline benefit of this level of intervention (OR=1.97; 95%CI: 1.04-3.75). The one study of intensity 3 interventions (Thomsen et al 2010 [RCT +]) showed no effect (OR=1.42; 95%CI: 0.42-4.74).

ES 1.7: There is moderate evidence that in patients undergoing surgery smoking cessation interventions relying mostly on telephone contact (intensity 4) are not effective.

Two trials (Ratner et al 2004 [RCT +]; Simon et al 1997 [RCT -]) showed no effect of this level of intervention. Pooled data gives an odds ratio of 1.37 (95%CI: 0.83-3.27).

ES 1.8: There is strong evidence that in patients undergoing surgery intensive interventions (intensity 5) alongside nicotine replacement therapy are effective.

Two trials (Lindstrom et al 2008 [RCT ++]; Moller et al 2002 [RCT ++]) show a positive effect. Pooled data gives an odds ratio of 3.99 (95%CI: 1.83-8.70).

ES 1.9: There is weak evidence that stop smoking messages delivered under deep sedation are not effective.

One trial (Rodriguez et al 2007 [RCT -]) showed no effect (OR=0.82; 95%CI: 0.30-2.25)

ES 1.10: There is strong evidence that nicotine replacement treatment accompanied by extended support is effective in general hospital patients.

Only one (Tonnesen et al 2006 [RCT ++]) of the six trials (Campbell et al 1991 [RCT ++]; Campbell et al 1996 [RCT ++]; Hand et al 2002 [RCT ++]; Lewis et al 1998 [RCT +]; Tonnesen et al 2000 [RCT ++]; Tonnesen et al 2006 [RCT ++]) examining the efficacy of NRT showed a positive effect. However pooling these data showed a benefit of NRT (OR=1.52; 95% CI: 1.07-2.17).

ES 1.11: There is moderate evidence that bupropion and varenicline provided without face-to-face support are ineffective in acute care non-surgical patients

Bupropion: two trials showed no effect (Rigotti et al 2006 [RCT ++]; Simon et al 2009 [RCT +]). Varenicline: one trial showed no effect Steinberg et al 2011 [RCT +]). The odds ratios (95% CI) for bupropion and varenicline are 1.17 (0.67-2.87) and 0.64 (0.22-1.80) respectively.

ES 1.12: There is weak evidence that low intensity interventions with smoking parents of hospitalised children lack efficacy.

Three trials (Chan et al 2005, [RCT -]; Mahabee-Gittens et al 2008, [RCT -]; Ralston et al 2008 [RCT -]) have all negative results. Pooling these data show no significant effect of such interventions (OR=2.85; 95%CI: 0.92-8.81). There were no studies investigating the efficacy of bupropion or varenicline combined with face-to-face support in acute care patients

ES 1.13: There is moderate evidence that treatment of hospital staff with bupropion combined with regular face-to-face support is effective.

One high quality trial (Dalsgaro et al 2004 [RCT ++]) found a positive effect.

Chapter 2: Smoking Cessation Interventions with Users of Maternity Services

We found 81 trials evaluating smoking cessation interventions with users of maternity services.

We were struck by the low quality of many of these studies, especially older ones. In many studies the denominators used to calculate success rates kept changing, key methodological details were not provided, validation results were not taken into account in calculating outcomes, comparison groups were clustered post-hoc, and papers convey a sense of a strenuous effort to come up with positive results.

The chapter is divided into five sections.

SECTION 1: EFFICACY OF BEHAVIOURAL INTERVENTIONS DELIVERED DURING PREGNANCY

PART 1: INTERVENTION INTENSITY

For each intensity of support, the results are presented separately for outcomes up to delivery, and outcomes post-delivery (usually from several months up to one year post-partum). We presented the results of all the studies first, and followed this with a meta-analysis including only trials which validated self-reported abstinence biochemically.

Intensity 1

Up to delivery: We found 17 studies that examined the effect of level 1 intensity interventions delivered during pregnancy on cessation rates up to delivery (Baric et al 1976 [RCT -]; Bauman et al 1983 [RCT -]; Dunkely et al 1997 [RCT -]; Hajek et al 2001 A [RCT ++]; Hjalmarson et al 1991 [RCT +]; Kendrick et al 1995 [RCT +]; Lowe et al 1998 A [RCT +]; Lowe et al 1998 B [RCT +]; MacArthur et al 1987 [RCT -]; Mayer et al 1990 [RCT -]; Moore et al 2002 [RCT +]; Petersen et al 1992 [RCT -]; Reading et al 1992 [RCT -]; Secker-Walker et al; 1997 [RCT +]; Windsor et al 1985 [RCT +]; Windsor et al 2000 [RCT +]; Windsor et al 1985 B [RCT +]. This type of intervention was not effective in increasing abstinence rates (OR=1.12; 95%CI:0.96-1.31).

Post partum: We found four studies that examined the efficacy of level 1 intensity intervenations on post-partum abstinence rates (Hajek et al 2001 [RCT ++]; Hjalmarson et al 1991 [RCT +]; Petersen et al 1992 [RCT -]; Strecher et al 2000 [RCT -]). The intervention had no effect on smoking cessation rates post-partum (OR=1.27; 95%CI: 0.91-1.78).

Conclusion: One-off interventions accompanied by written and other materials lack efficacy.

Intensity 2

Up to delivery: We found 2 studies that examined the effect of level 2 intensity interventions delivered during pregnancy on cessation rates in late pregnancy (Burling et al.)

1991 [RCT -]; Pbert et al 2004 [RCT -]). Pooling data from these studies showed a significant effect on abstinence rates (OR=2.08; 95%CI: 1.25-3.49), however given the low quality of these studies, the result should be interpreted with caution.

Post partum: Data from one study (Pbert et al 2004 [RCT -]) that examined the efficacy of level 2 intensity intervenations on post-partum abstinence rates showed a significant effect (OR=2.82; 1.21-6.57].

Conclusion: Two low quality studies evaluating intensity 2 interventions found an effect.

Intensity 3

Up to delivery: We pooled data from three studies (O'Connor et al 1992 [RCT +]; Tsoh et al 2010 [RCT -]; Valbo et al 1996 [RCT -]) that examined the effect of level 3 intensity smoking cessation interventions delivered during pregnancy on cessation rates in late pregnancy. The meta-analysis shows a benefit of such interventions (OR=1.48; 95% CI: 0.75-2.93).

Post partum: Two studies (O'Connor et al 1992 [RCT +]; Polanska et al 2004 [RCT -]) examined the efficacy of level 3 intensity intervenations on post-partum abstinence rates and pooled data showed a significant effect (OR=3.66; 95%CI: 2.28-5.87).

Conclusion: Four studies evaluating interventions that followed smokers up for up to 4 weeks found the interventions effective up to delivery. One study (O'Connor et al 1992 [RCT +]) with post-delivery follow-up found no long-term effect.

Intensity 4

Up to delivery: We found 13 studies (Bullock et al 1995 [RCT -]; Cinciripini et al 2000 [RCT +]; Dornelas et al 2006 [RCT +]; Ershoff et al 1989 [RCT ++]; Ershoff et al 1999 [RCT +]; Lilley et al 1986 [RCT -]; McBride et al 1999 [RCT -]; McLeod et al 2004 [RCT +]; Patten et al 2010 [RCT +]; Rigotti et al 2006 [RCT +]; Sexton et al 1984 [RCT +]; Solomon et al 2000 [RCT +]; Walsh et al 1997 [RCT +]) that examined the effect of level 4 intensity interventions delivered during pregnancy on cessation rates in late pregnancy. Pooling these data showed a significant effect of this type of intervention (OR=1.70; 95%CI: 1.43-2.01)

Post partum: Eight of the studies (Bullock et al 2009 [RCT +]; Cinciripini et al 2000 [RCT +]; Dornelas et al 2006 [RCT +]; McBride et al 1999 [RCT -]; McLeod et al 2004 [RCT +]; Rigotti et al 2006 [RCT +]; Stotts et al 2002 [RCT -]; Walsh et al 1997 [RCT +]) examined the effect of level 4 intensity intervenations on post-partum abstinence rates. The meta-analysis showed no effect of this level on intervention (OR=1.16; 95%CI: 0.87-1.55).

Conclusion: Intensity 4 interventions were effective up to delivery, but not after.

Intensity 5

Up to delivery: We found 17 studies that examined the effect of level 5 intensity interventions delivered during pregnancy on cessation rates in late pregnancy (Albrecht et al 1998 [RCT -]; Belizan et al 1995 [RCT -]; Cope et al 2003 [RCT -]; De Vries et al 2006 [RCT -]; Gielen et al 1997 [RCT +]; Hartman et al 1996 [RCT +]; Hegaard et al 2003 [RCT +]; Lawrence

et al 2003 [RCT +]; Loeb et al 1983 [RCT +]; Malchodi et al 2003 [RCT +]; Panjari et al 1999 [RCT +]; Secker-Walker et al 1994 [RCT -]; Tappin et al 2000 [RCT +]; Tappin et al 2005 [RCT +]; Thornton et al 1997 [RCT +]; Valbo et al 1994 [RCT -]; Windsor et al 1993 [RCT+]). Pooling data from these studies revealed a significant effect of this level of intervention (OR=1.51; 95% CI: 1.28-1.78).

Post partum: Pooling data from the four studies that examined the efficacy of level 5 intensity intervenations on post-partum abstinence rates (De Vries et al 2006 [RCT -]; Lawrence et al 2003 [RCT +]; Thornton et al 1997 [RCT +]; Valbo et al 1991 [RCT -]) showed no effect (OR=1.28; 95%CI: 0.90-1.81).

Conclusion: Intensity 5 interventions were also effective up to delivery, but not after.

Results of studies that validated self-reported abstinence

Intensity 1 - Validated

Up to delivery: Nine studies of level 1 intensity interventions delivered during pregnancy reported biochemically validated abstinence rates in late pregnancy (Hajek et al 2001 [RCT ++]; Hjalmarson et al 1991 [RCT +]; Kendrick et al 1995 [RCT +]; Lowe et al 1998 A [RCT +]; Lowe et al 1998 B [RCT +]; Moore et al 2002 [RCT +]; Secker-Walker et al; 1997 [RCT +]; Windsor et al 1985 B [RCT +]). Pooling data showed no effect of this type of intervention on abstinence rates (OR=1.01; 95%CI:0.85-1.19).

Post partum: Pooling data from the three studies (Hajek et al 2001 [RCT ++]; Hjalmarson et al 1991 [RCT +]; Strecher et al 2000 [RCT -]) that examined the efficacy of level 1 intensity interventions on post-partum biochemically validated abstinence rates showed no effect (OR=1.46; 95%CI: 0.98-2.17).

Intensity 2 - Validated

There were no studies of this kind.

Intensity 3 - Validated

Up to delivery and Post partum: Only one study of level 3 intensity interventions delivered during pregnancy reported biochemically validated abstinence rates in late pregnancy and post-partum (O'Connor et al 1992 [RCT +]). This study showed no effect at either time point (End of pregnancy OR=2.42; 95%CI: 0.82-7.12; Post-partum OR =2.65; 95%CI: 0.91-7.71).

Intensity 4 - Validated

Up to delivery: Eight studies of intensity 4 interventions delivered during pregnancy reported biochemically validated abstinence rates in late pregnancy (Cinciripini et al 2000 [RCT +]; Dornelas et al 2006 [RCT +]; Ershoff et al 1989 [RCT ++]; Ershoff et al 1999 [RCT +]; Patten et al 2010 [RCT +]; Rigotti et al 2006 [RCT +]; Solomon et al 2000 [RCT +]; Walsh et al 1997 [RCT +]). Only three of these studies showed a significant effect on their own, but

pooling the data showed that this type of intervention increased abstinence rates (OR=1.72; 95%CI:1.27-2.33).

Post partum: Pooling data from the six studies (Bullock et al 2009 [RCT +]; Cinciripini et al 2000 [RCT +]; Dornelas et al 2006 [RCT +]; Rigotti et al 2006 [RCT +]; Stotts et al 2002 [RCT -]; Walsh et al 1997 [RCT +]) that examined the efficacy of level 4 intensity interventions on post-partum biochemically validated abstinence rates did not show a significant effect (OR=1.27; 95%CI: 0.88-1.85).

Intensity 5 - Validated

Up to delivery: 12 studies of level 5 intensity interventions delivered during pregnancy reported biochemically validated abstinence rates in late pregnancy (Albrecht et al 1998 [RCT -]; Gielen et al 1997 [RCT +]; Hartman et al 1996 [RCT +]; Hegaard et al 2003 [RCT+]; Lawrence et al 2003 [RCT +]; Loeb et al 1983 [RCT +]; Malchodi et al 2003 [RCT +]; Panjari et al 1999 [RCT +]; Tappin et al 2000 [RCT +]; Tappin et al 2005 [RCT +]; Thornton et al 1997 [RCT +]; Windsor et al 1993 [RCT+]). Although only two of these studies showed a significant effect of the intervention on their own, pooling all the data showed a small but significant effect of this type of intervention on abstinence rates (OR=1.34; 95%CI:1.11-1.63).

Post partum: Two studies (Lawrence et al 2003 [RCT +], Thornton et al 1997 [RCT +]) examined the efficacy of level 5 intensity intervention on post-partum. They showed no significant effect (OR=0.93; 95%CI: 0.62-1.38), but note that this study showed no effect up to delivery either.

Background of advisors delivering the interventions

We compared validated studies evaluating interventions delivered by midwives and those delivered by advisors other than midwives.

There were four studies of intensity 1 interventions, three (Hajek et al 2001 [RCT ++]; Lowe et al 1998 A [RCT +]; Secker-Walker et al; 1997 [RCT +]) utilising midwives, and one (Windsor et al 1985 [RCT +]) using non-midwives. The one study using non-midwives showed an effect (OR=8.11, 95%CI: 1.79-36.68), the midwife delivered interventions did not (OR=1.02, 95%CI: 0.63-1.66).

There were nine studies of intensity 4 interventions, two utilising midwives (Solomon et al 2000 [RCT +]; Walsh et al 1997 [RCT +]), and seven that used non-midwives (Bullock et al 2009 [RCT +]; Cinciripini et al 2000 [RCT +]; Dornelas et al 2006 [RCT +]; Ershoff et al 1989 [RCT ++]; Patten et al 2010 [RCT +]; Rigotti et al 2006 [RCT +]; Stotts et al 2002 [RCT -]). Both showed a significant effect of this type of intervention (midwives OR=2.49, 95%CI: 1.19-5.24; non-midwives 1.40 95%CI: 1.02-1.92).

There were thirteen studies of intensity 5 interventions, six utilising midwives (Hegaard et al 2003 [RCT+]; Lawrence et al [RCT+]; Panjari et al 1999 [RCT+]; Tappin et al 2000 [RCT+]; Tappin et al 2005 [RCT+]; Thornton et al 1997 [RCT+]) and seven that used non-midwives Gielen et al 1997 [RCT+]; Hartman et al 1996 [RCT+]; Loeb et al 1983 [RCT+]; Lowe et al 1997 [RCT+]; Malchodi et al 2003 [RCT+]; Pollack 2007 et al, [RCT++]; Windsor et al 1993 [RCT+]). Both showed a significant effect of this type of intervention (midwives OR=1.33, 95%CI: 1.00-1.77; non-midwives 1.47 95%CI: 1.15-1.88).

The professional background of advisors delivering the intervention had no effect on outcome.

Conclusions

In studies that validated self-reported abstinence, brief one-off interventions (Intensity 1) were not effective. The only study of Intensity 3 interventions (O'Connor 1992, [RCT +]) did not detect a significant effect. Intensity 4 and 5 interventions showed efficacy during pregnancy and up to delivery. The effects did not extend into post-natal period. The professional background of advisors delivering the intervention had no effect on outcome.

SECTION 1A: EFFECTS OF INCENTIVES

There were 4 studies examining the effects of incentives contingent on abstinence (Donatelle et al 2000 [RCT ++]; Heil et al 2008 [RCT ++]; Higgins et al 2004 [RCT +]; Higgins et al 2010 [RCT +]. All validated self-reported abstinence biochemically. Pooling these data showed a significant effect both up to delivery (OR=5.77; 95%CI: 3.34-9.98) and post-partum (OR=5.86; 95%CI: 2.74-12.52).

Three of the studies followed up the participants after the incentives were discontinued (Heil et al 2008 [RCT ++]; Higgins et al 2004 [RCT +]; Higgins et al 2010 [RCT +]). Pooling data from these studies confirmed an ongoing benefit of incentives (OR=10.29; 95%CI: 2.75-38.51)

Conclusions

Provisions of incentives contingent on abstinence was effective in increasing cessation rates both pre-delivery and post-partum, and the effect was maintained even after the incentives were discontinued.

SECTION 1B: EFFICACY OF INTERVENTIONS TARGETING PARTNERS

We found only one study of a stop-smoking intervention targeting partners of pregnant women (De Vries 2006, [RCT -]). The study write-up does not allow data extraction, but the authors report that the intervention had no effect. Three other studies involved partners. Lilley et al. 1986 [RCT -] used leaflets directed at both the woman and her partner. Lowe et al. 1998 [RCT +] used an intervention which included a no-smoking contract between the woman and her partner. McBride et al. 2004 [RCT +] included partners as coaches and also provided support for partners who smoke. The studies do not allow data extraction on the partner component, but all three had overall negative results.

SECTION 2: EFFICACY OF INTERVENTIONS DELIVERED POST-PARTUM

Three trials studied interventions provided to women after delivery (Winickoff et al 2010 [RCT +]; Hannover et al 2009 [RCT -]; Wall et al 1995 [RCT -]). None of the trials validated

self-reported abstinence and only the highest intensity intervention (intensity 5) studied by Wall et al (1995) showed an effect.

SECTION 3: EFFICACY OF PHARMACOTHERAPIES

Nicotine replacement therapy is the only drug treatment that has been evaluated for use in pregnancy so far. All the trials validated self-reported abstinence biochemically at some time points at least. Four trials used patches (Coleman et al 2012, [RCT ++]; Hotham et al 2006 [RCT ++]; Kapur et al 2001, [RCT +]; Wisborg et al 2000, [RCT ++]), one used gum (Oncken et al 1998, [RCT +]) and one used a choice between patch, gum or lozenge (Pollack 2007 et al, [RCT ++]). The results were negative across the levels of support.

Nicotine replacement treatment did not show efficacy across the levels of support.

SECTION 4: EFFICACY OF INTERVENTIONS TO PREVENT RELAPSE

We found 14 studies (Ershoff et al 1995 [RCT +]; Hajek et al [RCT ++]; Hannover et al 2009 [RCT -]; Johnson et al 2000 [RCT +]; Lowe et al 1997 [RCT +]; McBride et al 1999 [RCT -]; McBride et al 2004 [RCT +]; Morasco et al 2006 [RCT +]; Pbert et al 2004 [RCT -]; Ratner et al 2000 [RCT -]; Reitzel et al 2010 [RCT ++]; Ruger et al 2008 [RCT -]; Secker-Walker et al 1995 [RCT +]; Secker-Walker et al 1998 [RCT ++]; Severson et al 1997 [RCT -]; Van't Hof et al 2000 [RCT-]) focused on women who stopped smoking, with the aim of helping them to prevent relapse during and after pregnancy.

Regardless of how the studies were grouped (time of intervention, intensity of intervention, validation of abstinence) the interventions showed no effect.

NARRATIVE SUMMARY

INTERVENTION INTENSITY

As with acute care smokers, a range of interventions aimed at users of maternity services has been proposed. Advice by midwives accompanied by leaflets is by far the simplest and least expensive option that could be provided routinely on a large scale. It has been evaluated in 20 randomised trials and pooling them together shows that such one-off interventions have little effect.

Pregnant smokers are likely to have received strong encouragements to stop smoking from their friends, families, and health care providers. Those who continue to smoke despite such advice may need more intensive help.

Interventions of Intensity 2 and 3 were evaluated in only a small number of trials. The results suggest that these are likely to have only limited, if any, effects. Interventions of Intensity 4 and 5 however show efficacy, although the effects are not maintained after delivery.

It is worth noting that unlike in studies of acute care interventions, there was no observable trend in favour of face-to-face contact compared to telephone support. This could be in part

at least due to difficulties reported in some studies in getting pregnant women to attend face-to-face sessions.

The only Intensity 1 trial with a positive result used non-midwifery advisors. The efficacy of interventions of Intensity 4 and Intensity 5 was similar regardless of the professional background of the person delivering the intervention. These results correspond with the results of a survey of UK services for pregnant smokers (Taylor and Hajek, 2001). Some services employed midwives to deliver specialist stop-smoking interventions while others employed advisors with different backgrounds. Advisor background had no effect on 4-week success rates.

The current practice within NHS is for pregnant smokers to receive multisession support and medication from stop smoking specialists employed by local stop smoking services. The key finding of this review supports this practice.

INTERVENTIONS USING INCENTIVES CONTINGENT ON ABSTINENCE

There is evidence that progressive reinforcement schedules using incentives contingent on abstinence are effective. It should be noted that the existing studies used carefully designed schedules where continuing abstinence was frequently checked and the rewards were progressive, with temporary lapses resetting the rewards to lower levels. This differs from some of the uncontrolled experiments conducted currently within the NHS. Implementing such interventions in routine care would be demanding. The staff would need to strictly adhere to schedules and frequent contacts from the above studies, and measures would need to be in place to try to limit a range of problems inherent in this approach.

EFFICACY OF PHARMACOTHERAPY

Nicotine replacement therapy in pregnancy is considered much safer than smoking (see Review 1) but only a few studies have evaluated its use in pregnancy and several of them were aborted due to concerns, which were in all cases shown unwarranted. As with other populations, NRT did not work when accompanied by minimal behaviour support. However, in this group, it did not show efficacy even when accompanied by more intensive support. Only a few studies with relatively small samples are available, the results go in the 'right' direction and it is possible that another large trial with the same trend would tip the pooled results over the significance line. It is also possible that NRT accompanied by home visits as provided by the UK services may be effective, but additional trials are needed to determine this (see Research Gaps below).

INTERVENTIONS WITH PARTNERS

We did not find any positive results of such interventions, but they were not extensively evaluated. Recruiting pregnant women is generally difficult, and large studies recruiting women plus smoking partners may not be practicable.

INTERVENTIONS TO PREVENT RELAPSE

Interventions to prevent relapse in women who stopped smoking recently show no effect, regardless of their timing (during pregnancy, at delivery, or post-partum).

EVIDENCE STATEMENTS

ES: 2.1: There is strong evidence from trials that validated self-reported abstinence rates that low intensity (intensity 1-3) smoking cessation interventions in pregnancy (i.e. those

that have minimal contact and follow-up for < 1 month following a target quit date) have no effect on abstinence rates in late pregnancy.

Only one study (Windsor et al 1985 [RCT +]) found an effect of a low intensity intervention (Intensity 1) whilst ten showed no effect (Hajek et al 2001 [RCT ++]; Hjalmarson et al 1991 [RCT +]; Kendrick et al 1995 [RCT +]; Lowe et al 1998 A [RCT +]; Lowe et al 1998 B [RCT +]; Moore et al 2002 [RCT +]; O'Connor et al 1992 [RCT +]; Secker-Walker et al; 1997 [RCT +]; Windsor et al 1985 [RCT +]; Windsor et al 1985 B [RCT +]). Pooling data from these studies showed no significant effect. Intensity 1 OR=1.01 (95%CI: 0.85-1.19); Intensity 3 OR=2.42 (95%CI: 0.82-7.12).

ES 2.2: There is moderate evidence from trials that validated self-reported abstinence rates that low intensity (intensity 1-3) smoking cessation interventions in pregnancy have no effect on abstinence rates post-partum.

Three studies (Hajek et al 2001 [RCT ++]; (O'Connor et al 1992 [RCT +]; Strecher et al 2000 [RCT -]) showed no effect and one (Hjalmarson et al 1991 [RCT +]) showed a modest benefit. Pooling data from these studies showed no significant effect. Intensity 1 OR=1.46 (95%CI: 0.98-2.17); Intensity 3 OR=2.65 (95%CI: 0.91-7.71).

ES 2.3: There is strong evidence from trials that validated self-reported abstinence rates that higher intensity (intensity 4-5) smoking cessation interventions in pregnancy (i.e. those that provide follow-up for > 1 month after a target quit date, either by telephone, written or electronic correspondence or face-to-face contact) increase abstinence rates in late pregnancy.

Six studies (Dornelas et al 2006 [RCT +]; Ershoff et al 1989 [RCT ++]; Walsh et al 1997 [RCT +]; Hartman et al 1996 [RCT +]; Hegaard et al 2003 [RCT+] Windsor et al 1993 [RCT+]) demonstrated efficacy of such interventions (Intensity 4-5), whilst 14 showed no effect (Albrecht et al 1998 [RCT -]; Cinciripini et al 2000 [RCT +]; Ershoff et al 1999 [RCT +]; Gielen et al 1997 [RCT +];; Lawrence et al [RCT +]; Loeb et al 1983 [RCT +]; Malchodi et al 2003 [RCT +]; Panjari et al 1999 [RCT +]; Patten et al 2010 [RCT +]; Rigotti et al 2006 [RCT +]; Solomon et al 2000 [RCT +]; Tappin et al 2000 [RCT +]; Thornton et al 1997 [RCT +]). Pooling data from these studies showed a significant effect. Intensity 4 OR=1.72 (95%CI: 1.27-2.33); Intensity 5 OR=1.34 (95%CI: 1.11-1.63).

ES 2.4: There is strong evidence from trials that validated self-reported abstinence rates that high intensity (intensity 4-5) smoking cessation interventions in pregnancy do not increase abstinence rates post-partum.

One RCT (Walsh et al 1997 [RCT +]) showed that this type of intervention retained its beneficial effect on abstinence rates into the post-partum period, however this finding was not replicated by others (Bullock et al 2009 [RCT +]; Cinciripini et al 2000 [RCT +]; Dornelas et al 2006 [RCT +]; Lawrence et al [RCT +]; Rigotti et al 2006 [RCT +]; Stotts et al 2002 [RCT -]; Thornton et al 1997 [RCT +]). Pooling data from these studies showed no significant effect. Intensity 4 OR=1.27 (95%CI: 0.88-1.85); Intensity 5 OR=0.93 (95%CI: 0.62-1.38).

ES 2.5: There is no evidence that interventions delivered by midwives are more effective than interventions delivered by other providers such as counsellors and health advisors.

Only one Intensity 1 trial had a positive result and this trial used a non-midwifery intervention (Windsor et al 1985 [RCT +]). The efficacy of interventions of Intensity 4 (Bullock et al 2009 [RCT +]; Cinciripini et al 2000 [RCT +]; Dornelas et al 2006 [RCT +]; Ershoff et al 1989 [RCT ++]; Patten et al 2010 [RCT +]; Rigotti et al 2006 [RCT +]; Stotts et al 2002 [RCT -]; Solomon et al 2000 [RCT +]; Walsh et al 1997 [RCT +]) and Intensity 5 (Gielen et al 1997 [RCT +]; Hartman et al 1996 [RCT +]; Loeb et al 1983 [RCT +]; Lowe et al 1997 [RCT +]; Malchodi et al 2003 [RCT +]; Pollak et al 2007 [RCT +]; Hegaard et al 2003 [RCT +]; Lawrence et al 2003 [RCT +]; Panjari et al 1999 [RCT +]; Tappin et al 2000 [RCT +]; Tappin et al 2005 [RCT +]; Thornton et al 1997 [RCT +]) were similar regardless of the professional background of the person delivering the intervention.

ES 2.6: There is strong evidence that the provision of financial incentives (vouchers redeemable for retail items for up to >\$1,000) contingent on abstinence is effective in increasing cessation rates in late pregnancy, post-partum, and after the incentives are discontinued.

All four studies identified that examined this type of intervention demonstrated efficacy at time points up to delivery (Donatelle et al 2000 [RCT ++]; Heil et al 2008 [RCT ++]; Higgins et al 2004 [RCT +]; Higgins et al 2010 [RCT +])

Three studies demonstrated efficacy post-partum (Donatelle et al 2000 [RCT ++]; Higgins et al 2004 [RCT +]; Higgins et al 2010 [RCT +]), whilst one did not (Heil et al 2008 [RCT ++]). Pooled results show efficacy (OR=5.86; 2.74-12.52)

Two studies demonstrated efficacy post-discontinuation (Higgins et al 2004 [RCT +]; Higgins et al 2010 [RCT +]), whilst one did not (Heil et al 2008 [RCT ++]). Pooled results show efficacy (OR=10.29; 95%CI: 2.75-38.51).

ES 2.7: There is weak evidence that smoking cessation interventions targeting partners of pregnant women are ineffective.

One study (De Vries et al 2006, [RCT-) found no effect of such intervention with partners but did see a significant effect on women smokers. The three others (Lilley et al. 1986 [RCT -]; Lowe et al. 1998 [RCT +]; McBride et a. 2004 [RCT +]), which included a partner component had overall negative results as well in terms of women or partner smoking.

ES 2.8: There is weak evidence that low intensity interventions delivered to women postpartum are not effective and high intensity interventions are effective.

One study (Winickoff et al 2010 [RCT +]) showed no effect of Intensity 1 intervention. One study of Intensity 4 intervention (Hannover et al 2009 [RCT -]) showed no effect, whilst another of intensity 5 (Wall et al 1996 [RCT -]) demonstrated efficacy.

ES 2.9: There is strong evidence from trials that validated self-reported abstinence rates that nicotine replacement therapy, when used in standard doses, is ineffective in helping pregnant women quit smoking during pregnancy.

Of the six studies, four examined the use of patches (Coleman et al 2012, [RCT ++]; Hotham et al 2006 [RCT ++]; Kapur et al 2001, [RCT +]; Wisborg et al 2000, [RCT ++]), one of gum (Oncken et al 1998, [RCT +]) and one of a choice between patch, gum or lozenge (Pollak 2007 et al, [RCT ++]). None demonstrated a significant benefit over placebo across levels of support. Pooling interventions of different intensity provided negative results as well: Intensity 3 OR=1.27 (95%CI: 0.82-1.96); Intensity 4 OR=8.20 (95%CI: 0.40-169.90); Intensity 5 OR=1.48 (95%CI: 0.96-2.28).

ES 2.10: There is strong evidence from trials that validated self-reported abstinence rates that nicotine replacement therapy, when used in standard doses, has no effect on abstinence rates post-partum.

Three trials (Oncken et al 1998, [RCT +]; Pollack 2007 et al, [RCT ++]; Wisborg et al 2000, [RCT ++]) failed to demonstrate long-term efficacy of NRT. Pooling data from these studies showed no significant effect. Intensity 5 OR=1.08 (95%CI: 0.65-1.79).

ES 2.11: There is strong evidence from trials that validated self-reported abstinence rates that interventions aimed to prevent relapse in women who stopped smoking during pregnancy are ineffective regardless of their timing.

All 9 studies that focused on relapse prevention during and after pregnancy failed to show any beneficial effect (Ershoff et al 1995 [RCT +]; Hajek et al [RCT ++]; Johnson et al 2000 [RCT +]; Lowe et al 1997 [RCT +]; McBride et al 2004 [RCT +]; Morasco et al 2006 [RCT +]; Reitzel et al 2010 [RCT ++]; Secker-Walker et al 1995 [RCT +]; Secker-Walker et al 1998 [RCT ++]). Pooling these data confirm a lack of effect (OR=1.15; 95%CI: 0.94-1.43)

APPLICABILITY STATEMENT AND RESEARCH GAPS

The NHS practice currently involves referral of pregnant women who smoke to specialist smoking cessation treatment that typically consists of multi-session behavioural support for at least 4-weeks following a target quit date supplemented by the use of NRT and usually also by home visits. This is more intensive than any of the interventions evaluated so far. Women are referred by midwives and the intervention is provided by specialist pregnancy advisors employed for this purpose. The service is expensive because only a relatively small number of pregnant smokers attend treatment and the success rates are lower than in the mainstream service, but it is felt that if pregnant smokers were referred to mainstream service instead, the proportion of women taking up the referral and the results would be even lower. In this sense, the current UK practice have overtaken research results

We identified four areas where more research is needed.

- 1. The reviewed evidence suggests that lower intensity interventions are effective and that NRT is not effective in this population. The UK advisors however provide a more intensive support than that examined in any of the studies reviewed. It is possible that NRT accompanied by this level of support is more effective than other options, but it is also possible that more economical interventions with a wider reach would provide the same or better results. Some of the minimal support studies reviewed above reported very high success rates (mostly studies with low quality rating), but overall the quit rates tended to be under 10%, and lower in studies which followed the women post-partum. A trial is needed comparing the current UK practice of intensive specialist support, home visits and medication with an Intensity 3 or 4 intervention which could be delivered routinely by midwives.
- 2. There is good evidence that incentives contingent on abstinence facilitate smoking cessation. It should be noted though that the procedure shown effective required frequent visits, progressive reinforcement, and re-setting the rewards after lapses. The NHS is currently experimenting with incentives schemes, but these are typically provided in a much looser way and their efficacy is not formally evaluated. There are potential problems with the approach as discussed in Myers at al (2009), but it may hold a promise. A randomised evaluation of its implementation in routine care would help to assess its practicality, cost, and likely impact.
- 3. Regarding the lack of efficacy of relapse prevention interventions, in this area, an additional problem is that pregnant women who stopped smoking are unlikely to use medications or attend treatment sessions. Opportunistic encouragements and written materials which until recently were the only practicable options are known to lack efficacy. Currently however, electronic media provide a new alternative. A relapse prevention intervention based on text messaging has been shown practicable and it currently awaits a formal evaluation. If proven effective in general population (where such evaluation would be much easier to implement than in pregnant smokers), the next step would be to evaluate such approach formally with users of maternity services as well.
- 4. Regarding stop smoking medications, two approaches await evaluation. A. Pregnant women metabolise nicotine about twice as fast as non-pregnant smokers. It is possible that NRT dosing which follows the standard labelling leads to under-dosing in pregnancy and that higher dosing may achieve better results. B. Varenicline has been shown effective with several hard to reach groups. It has no known teratogenic effects. Given the lack of evidence that NRT helps in pregnancy and the high priority of smoking cessation in pregnancy, studies are needed to determine safety and efficacy of varenicline in this group.

INTRODUCTION

Each year thousands of smokers are admitted to secondary care in the United Kingdom (UK) for treatment of smoking related diseases. Hospitalisation provides a unique opportunity for people to stop smoking. Smokers who are admitted to hospital are often highly motivated to quit and the hospital setting provides a potentially supportive environment to do so. Hospitals are smokefree environments and admission brings smkokers into direct contact with healthcare professionals who can advise on giving up smoking and offer evidence-based treatment.

Pregnancy is another opportune moment for stopping smoking. Most women in the UK know that smoking in pregnancy is discouraged and many are aware of some of the risks it can pose to their unborn child. Midwives and other primary care workers provide encouragement and advice and most stop-smoking services offer specialist help.

There exists extensive literature on interventions in these settings, which can contribute to guidelines on how best to support such smokers. The literature can be divided into trials which evaluate specific stop smoking interventions, and papers which concern barriers and facilitators to implementing specific treatments and overall smoke-free and tobacco control provision in acute services and within maternity care pathways.

This review concerns the efficacy of smoking cessation interventions with hospital patients and their relatives and with pregnant women and their partners. Review 3 addresses the barriers and facilitators and practical circumstances of delivering smoking cessation help to these groups.

Аім

The aim of this review is to examine the efficacy of smoking cessation interventions delivered in acute services (including patients, visitors, and staff) and to users of maternity services who smoke and their partners.

RESEARCH QUESTIONS

This review aims to answer the following two questions posed by NICE:

Question 1: How effective are smoking cessation interventions in helping people from the populations of interest?

Question 2: How effective are interventions for temporary abstinence in helping people from the populations of interest?

STRUCTURE OF THE REVIEW

The review is divided into two chapters that address the two populations of interest: (1) users of acute secondary care services and staff and visitors of these services, and (2) users of maternity services and their partners.

Chapter 1 concerns users of acute secondary care services and staff and visitors of these services and is divided into five sections.

Section 1 covers the efficacy of interventions delivered to non-surgical patients. This section concerns trials comparing interventions of different intensity with minimal support or usual care;

Section 2 covers the efficacy of interventions delivered to patients undergoing surgery;

Section 3 covers the efficacy of pharmacotherapies to aid smoking cessation in acute secondary care service users. This section concerns trials where comparison groups differed in the provision of medications but not in the level of behavioural support;

Section 4 covers the efficacy of interventions delivered to hospital employees;

Section 5 covers the efficacy of interventions delivered to parents of hospitalised children

Chapter 2 concerns the efficacy of interventions delivered to users of maternity services and their partners. It is divided into four sections.

Section 1 covers the efficacy of interventions delivered to pregnant women. This section concerns trials comparing interventions of different intensity with minimal support or usual care. Two separate subsections cover studies examining the efficacy of interventions based on incentives; and studies examining the efficacy of interventions targeting partners of pregnant women;

Section 2 covers the efficacy of interventions delivered post-partum;

Section 3 covers the efficacy of pharmacotherapies to aid smoking cessation in users of maternity services. This section concerns trials where study arms received the same intensity of behavioural support, but differed in receiving or not receiving active pharmacotherapy;

Section 4 covers efficacy of interventions to prevent relapse.

In both Chapters, each section includes meta-analyses and narrative summaries. An interpretative evaluation and evidence statements are at the end of the Chapters.

METHODOLOGY

Types of studies considered in this review

We included all randomised controlled trials with the populations of interest as well as trials with patients' relatives and with staff.

Types of interventions considered in this review

In the Chapter concerning acute secondary care services, we included any intervention that was initiated during hospitalisation and that aimed to assist clients in stopping or reducing smoking or in remaining abstinent. We also included studies where interventions started before and after hospitalisation, e.g. those commenced during pre-operative assessment or initiated after discharge, where such practice could be initiated by the secondary care teams. Studies of smoking interventions delivered as part of broader rehabilitation programmes were included if it was possible to extract data on the outcome of the smoking cessation component. We also included interventions that were delivered to staff and visitors of acute services. In the Chapter concerning pregnancy, any intervention that was initiated during are after pregnancy and that aimed to assist users of maternity services in stopping or reducing smoking or in remaining abstinent was included.

CATEGORISING INTERVENTIONS BY INTENSITY

A number of different types of behavioural interventions have been proposed to help smokers quit. They can be categorised according to their theoretical underpinning, use of treatment aids such as booklets, videos and biological feedback, background of the person delivering the intervention, etc. The Cochrane review of interventions with hospital patients (Rigotti et al. 2007 [Systematic review, ++]) categorised the interventions according to the length of time over which support was provided. Length of support is generally related to the cost of the intervention and also to its efficacy. Such approach seems practical for informing clinical recommendations and we used it throughout this review.

The studies have been categorised by the length of time over which support was provided, and whether extended contact was face-to-face or not, into the following levels of intensity:

- Intensity 1: Single contact with or without take-away written and other materials, no follow-up support.
- Intensity 2: One or more contacts with or without take-away written and other materials up to but not beyond the target quit date (TQD)
- Intensity 3: Any contact plus follow-up for up to but not beyond 4 weeks after TQD
- Intensity 4: Any contact plus telephone/correspondence/e-mail etc. follow-up for > 1 month
- Intensity 5: Any contact plus follow-up for > 1 month including at least one face-to-face contact

For the purposes of evidence statements, the term brief intervention will be used as a term to reflect both intensity 1 & 2 interventions. Intensive support will be used as a term for intensity 3-5 interventions.

We also considered whether the interventions work when they are and when they are not accompanied by pharmacological treatments.

ISSUES NOT COVERED IN THIS REVIEW

We excluded trials of interventions delivered entirely outside the secondary care and maternity care settings, and trials with psychiatric patients. This review did not consider evidence relating to the health benefits of stopping smoking. Interventions with health care professionals aimed at identifying smokers and referring them to treatment were initially scheduled as a part of this review. However, the consideration of such trials fits more closely into the forthcoming review of treatment barriers and facilitators.

OUTCOMES AND DATA EXTRACTION

For trials concerning secondary care, the principal outcome measure was abstinence from smoking at least six months after the start of the intervention. For trials concerning users of maternity services, the principal outcome measure was abstinence from smoking at the longest follow-up period up to and including delivery; and separately abstinence from smoking at the longest follow-up after delivery.

Regarding data extraction, we followed the approach used in the Cochrane reports and extracted data indicating the most conservative measure of quitting at the longest follow up. Biochemically validated quit rate was preferred to self-reported abstinence, continuous or sustained abstinence was preferred to point prevalence abstinence, and abstinence at later time-points was preferred to abstinence at shorter time points. Participants lost to follow up were counted as continuing smokers.

EVALUATION OF TRIAL QUALITY

In smoking cessation studies where study arms differ in patient contact, one of the main potential sources of bias is lack of validation of self-reported abstinence. This is because participants who receive more attention and resources can feel under greater pressure to report benefit. Another factor which has a potential to bias smoking cessation studies is the use of short-term 7-day 'point prevalence' abstinence reported long after the intervention finished, as opposed to sustained abstinence that traces the effects of the initial intervention. Not using ITT is the third major potential source of bias as patients failing in their quit attempt are more likely to drop out than those who are successful. We were able to largely remove this bias as most studies reported the original sample sizes and so we were able to re-calculate ITT results where needed. We also assessed randomization procedures and allocation concealment, but these features can be expected to have only limited impact on trials of smoking cessation interventions where there exist no strong predictors of outcome.

Each of the included studies was rated ++, + or - to indicate its quality. The quality of the included reviews was assessed using criteria outlined in NICE guidance. The quality of included trials was assessed as follows.

Table 1: Quality assessment ratings

++	Self-reported abstinence was verified biochemically, sustained or continuous abstinence reported, no other risks of bias
+	Self-reported abstinence was verified biochemically, only point prevalence abstinence reported, no major risks of bias
_	Self-reported abstinence not validated and/or other major risks of bias (e.g. incomplete randomization, unclear N, unclear calculation of success rates)

We rated the quality of reviews as ++ for systematic reviews showing awareness of key methodological features of stop-smoking studies, + for reviews which were less systematic and/or did not take into account the key quality aspects of included studies, and – for reviews which were selective and/or posed methodological problems.

DATA ANALYSIS

Where it was appropriate to pool studies, data were entered into RevMan 5. We pooled data using Mantel-Haenszel fixed-effect method, with 95% confidence intervals. To investigate statistical heterogeneity we used the I² statistic. Where there was substantial heterogeneity between studies we explored possible reasons for this using subgroup analyses. We express results as odds ratios (intervention odds/control odds) for achieving abstinence from smoking together with the 95% confidence interval for this estimate.

EVIDENCE STATEMENTS

Evidence statements used in this review contain a descriptor, strength, and direction of the evidence.

Scoring the strength of evidence was based on the quality of the individual studies, the number of studies included in the meta-analysis, and the results of the meta-analysis.

The strength of evidence was classified as:

- No evidence
- Weak evidence: None of the included studies score [+] for quality and/or the result of the meta-analysis is only marginally significant
- Moderate evidence: One or more studies score [+] or [++] for quality and the result
 of the meta-analysis is significant, but most studies are of low quality and/or less
 than 3 studies are included and/or the results of the meta-analysis are
 heterogeneous
- Strong evidence: One or more studies score [+] and [++] for quality, the result of the
 meta-analysis is significant and homogenous, and there are more than two studies
 included in the meta-analysis

APPLICABILITY STATEMENTS

The degree of applicability of the main conclusions to the UK setting is assessed in the narrative summary at the end of each Chapter.

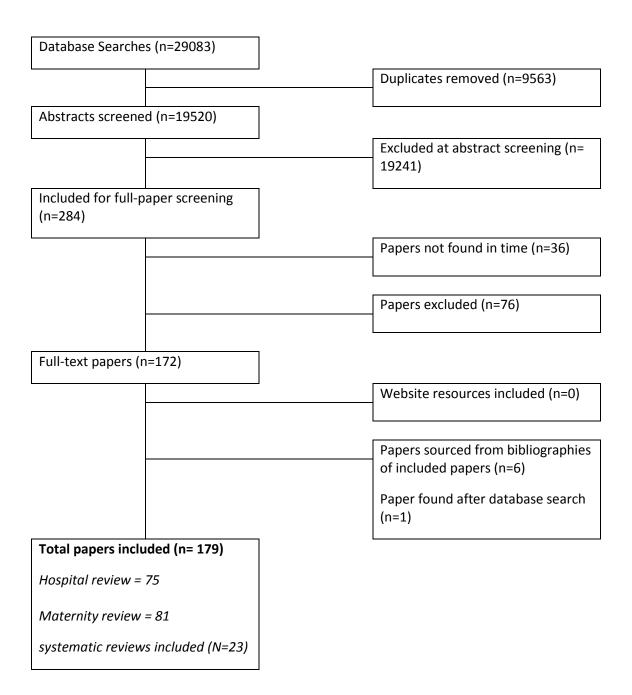
SEARCH METHODOLOGY

We systematically searched reviews and trials published between 1990 and December 2011 in the English language, but we also included literature published in early 2012 while we were working on the review. The searchable databases included ASSIA, MEDLINE, Cochrane Central Register of Controlled Trials, CINAHL and PsychINFO (a full list of the databases searched is included in the review protocol in Appendix 1). Several websites were also searched for relevant data these included NHS Centre for Smoking Cessation and Treatment, Action on Smoking and Health (ASH), Treat tobacco.net and WHO Tobacco Free Initiative (a full list of websites searched is included in Appendix 1). A systematic search of the grey literature was not undertaken but hand searching of bibliographies of systematic reviews that met the inclusion criteria was carried out to ensure that relevant data was included in this review. The search terms included for this review are also in the review protocol in Appendix 1).

SEARCH RESULTS

Searches of the databases returned 29,083 records. After duplicates were removed a total of 19,520 titles and abstracts were screened. Full papers were also obtained where there was no abstract and the relevance could not be assessed by the title alone. One member of the project team screened all titles and abstracts and a second member of the team re-screened 30% to check accuracy. Of the total number of abstracts 267 (1.4%) required review from a third member of the project team as to whether they should be included in the review. A total of 284 papers were identified for full text retrieval. A flow diagram illustrating the screening procedure is included in figure 1 below. Studies excluded at the full-paper screening stage are listed in the appendix 2, along with a brief reason for exclusion.

Figure 1: Flow diagram for papers



CHAPTER ONE

SMOKING CESSATION INTERVENTIONS IN ACUTE SERVICES

INTRODUCTION

Hospitalised smokers are often aware that their illness is related to their smoking. This is the case particularly for smokers with cardiovascular disease, respiratory illness and certain cancers. Being admitted to hospital with a smoking-related problem is likely to increase motivation to quit. The hospital stay also brings smokers into contact with health professionals who can provide further encouragement and help. Apart from routine encouragement and advice by doctors and nurses, many Specialist Stop Smoking Services in the UK employ staff who can provide specialist help and initiate stop-smoking interventions at bedside. In addition to this, UK hospitals are now smoke-free which means that smokers undergo a period of abstinence from smoking, without being exposed to the usual environmental cues and prompts to smoke. Such smokers are also often frightened and focused on their health problem, and so generally cope with tobacco abstinence during their hospital stay well, especially where hospitals provide nicotine replacement to those who need it. All these factors can be expected to encourage smoking cessation and to facilitate engagement in stop-smoking treatment in those who need help.

A large number of studies evaluated a range of stop-smoking interventions trying to use this window of opportunity and they are reviewed in this chapter. It is worth noting at this stage, that there are some problems in generalising the results of the majority of these studies to the UK setting. The NHS is now far ahead of the care for smokers available in most other countries, in that stop smoking medications are provided free of charge and there is also free access to specialist multi session face-to-face counselling. Most of the existing trials were conducted in environments and with methods, which were much less favourable to successful smoking cessation than the current UK routine practice. Nevertheless, the existing literature is extensive and it does provide some useful pointers.

Our brief was to review RCTs evaluating smoking cessation interventions and interventions aimed at facilitating temporary abstinence. We identified a relatively large number of studies seeking to determine the efficacy of smoking cessation interventions delivered to users of acute services, but we did not identify any studies evaluating interventions aimed at facilitating temporary abstinence.

STRUCTURE OF THE CHAPTER

We found 75 studies evaluating smoking cessation interventions with users of acute services which had follow-up periods of at least 6 months. The studies are summarised in Table 2.

Table 2: Summary of studies included in Chapter 1

Bolman et al 2002 Netherlands Participants: 789 inpatients recruited from cardiac wards across 11 hosp 2002 Netherlands Advice again in the outpatient clinic at 4.6 weeks port discharge. (Interest	oitals
Netherlands Intervention: Advice from a cardiologist and 15-30 min nurse counselling	
Advice again in the outpatient clinic at 4-6 weeks post discharge. (Intens	_
Control procedure: Usual care	
Outcomes: 12 month sustained abstinence	
Validation: None	
Quality: -	
Notes: Data from 25 deaths, 38 refusals, and 64 people with missing base excluded from analysis.	seline data were
Borglykke et Participants: 223 patients hospitalised with COPD al 2008	
Denmark Interventions: Standard information offered in hospital and group couns weeks, NRT offered (Intensity 5)	selling over 5
Control procedure: Standard information only	
Outcomes: PP at 12m	
Validation: Blood COHb	
Quality: +	
Notes: Blood samples assessed in 84% of patients	
Brandt Participants: 56 hospitalised COPD patients	
1997, Denmark Interventions: Smokers informed they have an illness called 'smokers lui	ng' (Intensity 1)
Control procedure: Smokers informed they have an illness called chroni	c bronchitis
Outcomes: 12 months (not specified)	
Validation: CO	
Quality: +	
British Participants: 1462 chest outpatients Thoracic	
Society A 1990, UK Interventions: advice + target quit day discussed, 5 letters and 2 HV conf	tacts (Intensity
Control procedure: Advice only	
Outcomes: 9 month continuous abstinence	

Review 2: Effectiveness of smoking cessation interventions in acute and maternity services

	Validation: Blood COHb
	Quality: ++
British Thoracic	Participants: 1392 chest outpatients
Society B 1990, UK	Interventions: (1) advice only; (2) advice + agreement to quit; (3) advice + 6 letters; and (4) advice + agreement + letters
	Outcomes: 6 month continuous abstinence
	Validation: Blood COHb
	Quality: ++
	Notes: We merged 1+2 (one-off intervention, Control) and 3+4 (extended contact; Intensity 4) for analysis
Campbell et	Participants: 212 in-patients with smoking-related diseases
al 1991, UK	Intervention: Physician advice plus a single session of inpatient counselling and nicotine gum for 3 months. Followed up at 2, 3, 5 weeks, 3 months, and 6 months by counsellor (Intensity 4)
	Control procedure: Same as intervention but with placebo gum
	Outcomes: 12 month sustained abstinence
	Validation: CO
	Quality: ++
Campbell et	Participants: 62 Inpatients with respiratory or cardiovascular disease
al 1996, UK	Intervention: Physician advice plus a single session of inpatient counselling and nicotine patch for 3 months. Outpatient follow-up by counsellor at 2, 4, 8, and 12 weeks (Intensity 4)
	Control procedure: Same as intervention but with placebo patch
	Outcomes: 12 months sustained abstinence
	Validation: CO
	Quality: ++
Carlsson	Participants: 168 MI patients, intervention after discharge
1997, Sweden	Interventions: CVD prevention programme with exercise, diet and stop-smoking advice (Intensity 5)
	Control procedure: Usual care via GP
	Outcomes: Abstinence from smoking at 1 year (not defined)
	Validation: none
	Quality: -
Caruthers 2005, USA	Participants: 80 smokers after discharge from hospital

	Interventions: 8 phone calls, some used medications (Intensity 4)
	Control procedure: Usual care
	Outcomes: 6 month PP
	Validation: CO validated
	Quality: +
	Notes: Unpublished PhD thesis. Controls for baseline differences not clear.
Chan et al 2005,	Participants: 80 smoking parents of sick children brought to hospital
Hong Kong	Interventions: Motivational interviewing and telephone reminders 1 week after intervention (Intensity 3)
	Control procedure: Healthy diet counselling
	Outcomes: 1 month PP
	Validation: None
	Quality: -
	Note: Intervention with parents of patients
	Participants: 168 inpatients with CVD or PVD
	Interventions: (a) Single session of inpatient nurse counselling plus pharmacotherapy (nicotine patches, gum and bupropion). (Intensity 2); (b) Same as intervention (a), but with 6 follow-up telephone calls over 2 months post discharge (Intensity 4)
	Control procedure: Cessation advice
	Outcomes: 6 month sustained abstinence
	Validation: Urine cotinine or CO
	Quality: ++
	Notes: 23% used pharmacotherapy.
Croghan et al 2005, USA	Participants: 30 smokers undergoing surgical resection of lung or oesophageal cancers
	Intervention: Advice from surgeons and study nurses and a single session of inpatient counselling (Intensity 2)
	Control procedure: Physician advice only
	Outcomes: 6 months 7-day PP
	Validation: CO or saliva tobacco alkaloid
	Quality: +
_	Participants: 336 hospital employees
	Interventions: 5 counselling sessions, 2 phone calls over 6 months, and 7 weeks Bupropion. (Intensity 5)

	Control procedure: Identical support + 7 weeks placebo
	Outcomes: 6 month continuous abstinence
	Validation: CO validated
	Quality: ++
	Notes: Hospital employees, not patients
De Busk et al 1994, USA	Participants: 252 inpatients with acute MI
di 1994, USA	Intervention: Physician advice plus single session of counselling and NRT. Self help materials and relaxation tapes were also provided. Follow-up at 48hrs, 1 weeks and then monthly for 6-months via telephone (Intensity 4)
	Control procedure: Advice only
	Outcomes: 12 months sustained abstinence
	Validation: CO and plasma cotinine.
	Quality: ++
	Notes: NRT was provided to only the 'highly-addicted' patients. Intervention post-discharge.
Dornelas et al 2000, USA	Participants: 100 smokers Inpatients with acute MI.
ai 2000, 03A	Intervention: Single inpatient counselling session followed by telephone calls at weeks 1, 4, 8, 12, 16, 20, and 26 (Intensity 4)
	Control procedure: Advice only
	Outcomes: 12 month PP
	Validation: Significant other
	Quality: -
	Note: Validation available for only 70% of cases
Feeney et al 2001,	Participants: 198 inpatients with acute MI
Australia,	Intervention: Physician advice to quit plus single session of nurse counselling. Outpatient telephone follow up at 1,2,3,4 weeks and 2,3,6,12 months (Intensity 4)
	Control procedure: Same as above but no proactive follow-up contact
	Outcomes: 12 month sustained abstinence
	Validation: Urinary cotinine
	Quality: ++
Froelicher	Participants: 277 inpatients with CVD or PVD from across 10 hospitals
et al 2004 USA	Intervention: Physician advice plus single session of nurse counselling. Then outpatient telephone follow-up at 2,7,21,28,90 days (Intensity 4)

	Control procedure: Physician advice + booklet
	Outcomes: 12 months 7-day PP
	Validation: Saliva cotinine OR verification by significant other
	Quality: +
Hajek et al 2002,	Participants: 540 inpatients with acute MI.
UK	Intervention: Nurse advice and single session of inpatient counselling with self-help materials (Intensity 2)
	Control procedure: Brief intervention (Intensity 1 and 2) and booklet
	Outcomes: 12 months continuous abstinence
	Validation: CO and salivary cotinine.
	Quality: ++
Hand et al	Participants: 245 hospital in-patients and outpatients with smoking related diseases
2002, UK	Interventions: Advice and support + 3 weeks use of nicotine patch and nicotine inhalator (Intensity 5)
	Control procedure: Advice and support only
	Outcomes: 1 year continuous abstinence
	Validation: CO validated
	Quality: ++
Hanssen et	Participants: 288 MI patients
al 2009, Norway	Interventions: pro-active telephone follow-up included smoking cessation advice (8 calls in 6 months + access to reactive line) (Intensity 4)
	Control procedure: No intervention
	Outcomes: 18 month (not defined if PP or continuous abstinence)
	Validation: None
	Quality: -
	Notes: 7 died in each group. Intervention was provided post-discharge
Hasuo et al	Participants: 120 inpatients with any diagnosis
2004, Japan	Intervention: 3 sessions of inpatient nurse counselling and then telephone follow up at 7, 21, 42 days (Intensity 4)
	Control procedure: Same as above, but no follow-up calls (intensity 2)
	Outcomes: 12 months – not defined
	Validation: urinary cotinine (not clear if results are self-report or cotinine validated)
	Quality: -
	1

Haus st!	Destining at 14.77 potion to in a robe bilitation control (fall and a section of the little of the l
Haug et al 2011,	Participants: 477 patients in a rehabilitation centre (following acute medical illnesses)
Germany	Interventions: Internet based smoking cessation intervention + 6 post discharge email invites to log on (Intensity 4)
	Control procedure: Baseline smoking assessment only
	Outcomes: 6 month PP
	Validation: None
	Quality: -
Hennrikus	Participants: 2095 inpatients (all diagnoses) from across 4 hospitals
et al 2005, USA	Interventions: (1) Physician advice and smoking cessation booklet with an additional booklet mailed after discharge (Intensity 1); (2) Physician advice plus single session of inpatient nurse counselling followed by 3-6 telephone calls over 6 months (Intensity 4)
	Control procedure: Smoking cessation booklet in hospital
	Outcomes: 12 month 7-day PP
	Validation: Saliva cotinine
	Quality: +
	Notes: 43% of counselling sessions in intervention 2 were conducted after discharge by telephone rather than at bedside
Hennrikus et	Participants: 124 outpatients with peripheral arterial disease
al 2010, USA	Interventions: minimum of 6 counselling sessions over 5 months + pharmacotherapy (a choice of NRT, bupropion or varenicline) (Intensity 5)
	Control procedure: Brief intervention (Intensity 1 and 2) and information about smoking cessation services
	Outcomes: 6 month PP
	Validation: CO validated or salivary cotinine
	Quality: +
Hilleman et	Participants: 39 smokers who had recently undergone CABG
al 2004, USA	Interventions: referred immediately to smoking cessation service for 8 week course + NRT (Intensity 5)
	Control procedure: Called monthly and if reported smoking then referred onto 8 week course
	Outcomes: 12 month continuous abstinence
	Validation: CO validated
	Quality: ++
Horn et al	Participants: 75 teenage smokers
2008, USA	Interventions: In-hospital counselling, audio workbook, personalised postcard sent after

Control procedure: Basic advice Outcomes: 6 month – asked, "did you smoke in the last month?" Validation: None Quality: - Kim 2005, South Korea Participants: 401 general outpatients Interventions: Nurse advice, stage matching, setting TQD, booklets, mailed reminders, phone calls at 1 week and 1 month (Intensity 3) Control procedure: Usual care Outcomes: Abstinence from smoking at 5 months ('since the last quit attempt') Validation: CO Quality: + Lacasse et al 2008, Canada Interventions: Psychological support and NRT + up to 4 phone calls within 6 weeks post discharge (Intensity 4) Control procedure: Usual care Outcomes: 1 year PP Validation: Urine cotinine, but not taken into account Quality: - Lewis 2009, UK Participants: 450 hospitalised smoker Interventions: (1) counselling + 4 weekly out-patients appointments and information about stop smoking services (Intensity 4); (2) as above but given an appointment at the stop smoking service (Intensity 5). Patients were recommended to use NRT or burpropion. Control procedure: brief intervention (Intensity 1 and 2) Outcomes: 1 year PP Validation: CO validated Quality: + Lewis et al 1998, USA Interventions: (1) Physician advice, a single session of counselling, nicotine patch for 6 weeks and self-help materials. Follow-up telephone calls at 1,3,6 weeks and 6 months. [Intensity 4]; (2) As above but with placebo patch (Intensity 4)		discharge and 3 FU calls (1, 3 and 6 months) (Intensity 4)
Outcomes: 6 month – asked, "did you smoke in the last month?" Validation: None Quality: - Kim 2005, South Korea Participants: 401 general outpatients Interventions: Nurse advice, stage matching, setting TQD, booklets, mailed reminders, phone calls at 1 week and 1 month (Intensity 3) Control procedure: Usual care Outcomes: Abstinence from smoking at 5 months ('since the last quit attempt') Validation: CO Quality: + Lacasse et al 2008, Canada Interventions: Psychological support and NRT + up to 4 phone calls within 6 weeks post discharge (Intensity 4) Control procedure: Usual care Outcomes: 1 year PP Validation: Urine cotinine, but not taken into account Quality: - Lewis 2009, UK Interventions: (1) counselling + 4 weekly out-patients appointments and information about stop smoking services (Intensity 4); (2) as above but given an appointment at the stop smoking service (Intensity 5). Patients were recommended to use NRT or bupropion. Control procedure: brief intervention (Intensity 1 and 2) Outcomes: 1 year PP Validation: CO validated Quality: + Lewis et al 1998, USA Interventions: (1) Physician advice, a single session of counselling, nicotine patch for 6 weeks and self-help materials. Follow-up telephone calls at 1,3,6 weeks and 6 months.		
Validation: None Quality: - Participants: 401 general outpatients Interventions: Nurse advice, stage matching, setting TQD, booklets, mailed reminders, phone calls at 1 week and 1 month (Intensity 3) Control procedure: Usual care Outcomes: Abstinence from smoking at 5 months ('since the last quit attempt') Validation: CO Quality: +		Control procedure: Basic advice
Rim 2005, Participants: 401 general outpatients Interventions: Nurse advice, stage matching, setting TQD, booklets, mailed reminders, phone calls at 1 week and 1 month (Intensity 3) Control procedure: Usual care Outcomes: Abstinence from smoking at 5 months ('since the last quit attempt') Validation: CO Quality: +		Outcomes: 6 month – asked, "did you smoke in the last month?"
Name 2005, South Korea Name 2005, South Ko		Validation: None
South Korea Interventions: Nurse advice, stage matching, setting TQD, booklets, mailed reminders, phone calls at 1 week and 1 month (Intensity 3) Control procedure: Usual care Outcomes: Abstinence from smoking at 5 months ('since the last quit attempt') Validation: CO Quality: + Lacasse et al 2008, Participants: 196 patients on cardio-pulmonary wards Interventions: Psychological support and NRT + up to 4 phone calls within 6 weeks post discharge (Intensity 4) Control procedure: Usual care Outcomes: 1 year PP Validation: Urine cotinine, but not taken into account Quality: - Lewis 2009, UK Interventions: (1) counselling + 4 weekly out-patients appointments and information about stop smoking services (Intensity 4); (2) as above but given an appointment at the stop smoking services (Intensity 4); (2) as above but given an appointment at the stop smoking services (Intensity 5). Patients were recommended to use NRT or bupropion. Control procedure: brief intervention (Intensity 1 and 2) Outcomes: 1 year PP Validation: CO validated Quality: +		Quality: -
Interventions: Nurse advice, stage matching, setting TQD, booklets, mailed reminders, phone calls at 1 week and 1 month (Intensity 3) Control procedure: Usual care Outcomes: Abstinence from smoking at 5 months ('since the last quit attempt') Validation: CO Quality: + Lacasse et al 2008, Canada Interventions: Psychological support and NRT + up to 4 phone calls within 6 weeks post discharge (Intensity 4) Control procedure: Usual care Outcomes: 1 year PP Validation: Urine cotinine, but not taken into account Quality: - Lewis 2009, UK Participants: 450 hospitalised smoker Interventions: (1) counselling + 4 weekly out-patients appointments and information about stop smoking services (Intensity 4); (2) as above but given an appointment at the stop smoking service (Intensity 5). Patients were recommended to use NRT or bupropion. Control procedure: brief intervention (Intensity 1 and 2) Outcomes: 1 year PP Validation: CO validated Quality: + Lewis et al 1998, USA Interventions: (1) Physician advice, a single session of counselling, nicotine patch for 6 weeks and self-help materials. Follow-up telephone calls at 1,3,6 weeks and 6 months.		Participants: 401 general outpatients
Outcomes: Abstinence from smoking at 5 months ('since the last quit attempt') Validation: CO Quality: + Lacasse et al 2008, Canada Participants: 196 patients on cardio-pulmonary wards 2008, Interventions: Psychological support and NRT + up to 4 phone calls within 6 weeks post discharge (Intensity 4) Control procedure: Usual care Outcomes: 1 year PP Validation: Urine cotinine, but not taken into account Quality: - Lewis 2009, UK Participants: 450 hospitalised smoker 2009, UK Interventions: (1) counselling + 4 weekly out-patients appointments and information about stop smoking services (Intensity 4); (2) as above but given an appointment at the stop smoking service (Intensity 5). Patients were recommended to use NRT or bupropion. Control procedure: brief intervention (Intensity 1 and 2) Outcomes: 1 year PP Validation: CO validated Quality: + Lewis et al 1998, USA Participants: 185 inpatients with any diagnosis except certain cardiac conditions Interventions: (1) Physician advice, a single session of counselling, nicotine patch for 6 weeks and self-help materials. Follow-up telephone calls at 1,3,6 weeks and 6 months.	South Korea	
Validation: CO Quality: +		Control procedure: Usual care
Lacasse et al 2008, Canada Participants: 196 patients on cardio-pulmonary wards Interventions: Psychological support and NRT + up to 4 phone calls within 6 weeks post discharge (Intensity 4) Control procedure: Usual care Outcomes: 1 year PP Validation: Urine cotinine, but not taken into account Quality: - Lewis 2009, UK Participants: 450 hospitalised smoker Interventions: (1) counselling + 4 weekly out-patients appointments and information about stop smoking services (Intensity 4); (2) as above but given an appointment at the stop smoking service (Intensity 5). Patients were recommended to use NRT or bupropion. Control procedure: brief intervention (Intensity 1 and 2) Outcomes: 1 year PP Validation: CO validated Quality: + Lewis et al 1998, USA Interventions: (1) Physician advice, a single session of counselling, nicotine patch for 6 weeks and self-help materials. Follow-up telephone calls at 1,3,6 weeks and 6 months.		Outcomes: Abstinence from smoking at 5 months ('since the last quit attempt')
Lacasse et al 2008, Canada Participants: 196 patients on cardio-pulmonary wards Interventions: Psychological support and NRT + up to 4 phone calls within 6 weeks post discharge (Intensity 4) Control procedure: Usual care Outcomes: 1 year PP Validation: Urine cotinine, but not taken into account Quality: - Lewis 2009, UK Interventions: (1) counselling + 4 weekly out-patients appointments and information about stop smoking services (Intensity 4); (2) as above but given an appointment at the stop smoking service (Intensity 5). Patients were recommended to use NRT or bupropion. Control procedure: brief intervention (Intensity 1 and 2) Outcomes: 1 year PP Validation: CO validated Quality: + Lewis et al 1998, USA Interventions: (1) Physician advice, a single session of counselling, nicotine patch for 6 weeks and self-help materials. Follow-up telephone calls at 1,3,6 weeks and 6 months.		Validation: CO
Interventions: Psychological support and NRT + up to 4 phone calls within 6 weeks post discharge (Intensity 4) Control procedure: Usual care		Quality: +
Interventions: Psychological support and NRT + up to 4 phone calls within 6 weeks post discharge (Intensity 4) Control procedure: Usual care Outcomes: 1 year PP Validation: Urine cotinine, but not taken into account Quality: - Lewis		Participants: 196 patients on cardio-pulmonary wards
Outcomes: 1 year PP Validation: Urine cotinine, but not taken into account Quality: - Lewis 2009, UK Participants: 450 hospitalised smoker Interventions: (1) counselling + 4 weekly out-patients appointments and information about stop smoking services (Intensity 4); (2) as above but given an appointment at the stop smoking service (Intensity 5). Patients were recommended to use NRT or bupropion. Control procedure: brief intervention (Intensity 1 and 2) Outcomes: 1 year PP Validation: CO validated Quality: + Lewis et al 1998, USA Participants: 185 inpatients with any diagnosis except certain cardiac conditions Interventions: (1) Physician advice, a single session of counselling, nicotine patch for 6 weeks and self-help materials. Follow-up telephone calls at 1,3,6 weeks and 6 months.		
Validation: Urine cotinine, but not taken into account Quality: - Lewis 2009, UK Interventions: (1) counselling + 4 weekly out-patients appointments and information about stop smoking services (Intensity 4); (2) as above but given an appointment at the stop smoking service (Intensity 5). Patients were recommended to use NRT or bupropion. Control procedure: brief intervention (Intensity 1 and 2) Outcomes: 1 year PP Validation: CO validated Quality: + Lewis et al 1998, USA Participants: 185 inpatients with any diagnosis except certain cardiac conditions Interventions: (1) Physician advice, a single session of counselling, nicotine patch for 6 weeks and self-help materials. Follow-up telephone calls at 1,3,6 weeks and 6 months.		Control procedure: Usual care
Lewis 2009, UK Participants: 450 hospitalised smoker 2009, UK Interventions: (1) counselling + 4 weekly out-patients appointments and information about stop smoking services (Intensity 4); (2) as above but given an appointment at the stop smoking service (Intensity 5). Patients were recommended to use NRT or bupropion. Control procedure: brief intervention (Intensity 1 and 2) Outcomes: 1 year PP Validation: CO validated Quality: + Lewis et al 1998, USA Interventions: (1) Physician advice, a single session of counselling, nicotine patch for 6 weeks and self-help materials. Follow-up telephone calls at 1,3,6 weeks and 6 months.		Outcomes: 1 year PP
Lewis 2009, UK Participants: 450 hospitalised smoker Interventions: (1) counselling + 4 weekly out-patients appointments and information about stop smoking services (Intensity 4); (2) as above but given an appointment at the stop smoking service (Intensity 5). Patients were recommended to use NRT or bupropion. Control procedure: brief intervention (Intensity 1 and 2) Outcomes: 1 year PP Validation: CO validated Quality: + Lewis et al 1998, USA Interventions: (1) Physician advice, a single session of counselling, nicotine patch for 6 weeks and self-help materials. Follow-up telephone calls at 1,3,6 weeks and 6 months.		Validation: Urine cotinine, but not taken into account
Interventions: (1) counselling + 4 weekly out-patients appointments and information about stop smoking services (Intensity 4); (2) as above but given an appointment at the stop smoking service (Intensity 5). Patients were recommended to use NRT or bupropion. Control procedure: brief intervention (Intensity 1 and 2) Outcomes: 1 year PP Validation: CO validated Quality: +		Quality: -
Interventions: (1) counselling + 4 weekly out-patients appointments and information about stop smoking services (Intensity 4); (2) as above but given an appointment at the stop smoking service (Intensity 5). Patients were recommended to use NRT or bupropion. Control procedure: brief intervention (Intensity 1 and 2) Outcomes: 1 year PP Validation: CO validated Quality: + Lewis et al 1998, USA Interventions: (1) Physician advice, a single session of counselling, nicotine patch for 6 weeks and self-help materials. Follow-up telephone calls at 1,3,6 weeks and 6 months.		Participants: 450 hospitalised smoker
Outcomes: 1 year PP Validation: CO validated Quality: + Lewis et al 1998, USA Interventions: (1) Physician advice, a single session of counselling, nicotine patch for 6 weeks and self-help materials. Follow-up telephone calls at 1,3,6 weeks and 6 months.		about stop smoking services (Intensity 4); (2) as above but given an appointment at the stop smoking service (Intensity 5). Patients were recommended to use NRT or
Validation: CO validated Quality: + Lewis et al 1998, USA USA Participants: 185 inpatients with any diagnosis except certain cardiac conditions Interventions: (1) Physician advice, a single session of counselling, nicotine patch for 6 weeks and self-help materials. Follow-up telephone calls at 1,3,6 weeks and 6 months.		Control procedure: brief intervention (Intensity 1 and 2)
Lewis et al 1998, USA		Outcomes: 1 year PP
Lewis et al 1998, USA Participants: 185 inpatients with any diagnosis except certain cardiac conditions Interventions: (1) Physician advice, a single session of counselling, nicotine patch for 6 weeks and self-help materials. Follow-up telephone calls at 1,3,6 weeks and 6 months.		Validation: CO validated
1998, USA Interventions: (1) Physician advice, a single session of counselling, nicotine patch for 6 weeks and self-help materials. Follow-up telephone calls at 1,3,6 weeks and 6 months.		Quality: +
USA Interventions: (1) Physician advice, a single session of counselling, nicotine patch for 6 weeks and self-help materials. Follow-up telephone calls at 1,3,6 weeks and 6 months.	1998,	Participants: 185 inpatients with any diagnosis except certain cardiac conditions
		weeks and self-help materials. Follow-up telephone calls at 1,3,6 weeks and 6 months.
Control procedure: Advice only		Control procedure: Advice only
Outcomes: 6 month PP		Outcomes: 6 month PP

Review 2: Effectiveness of smoking cessation interventions in acute and maternity services

	Validation: CO
	Quality: +
Li et al	Participants: 277 female smokers hospitalized with CVD
2008 USA	Interventions: Inpatient counselling + 5 follow up phone calls over 3 months (Intensity 4)
	Control procedure: Usual care
	Outcomes: 30 month PP
	Validation: None
	Quality: -
Lindström et	Participants: 117 smokers undergoing elective surgery
al 2008, Sweden	Interventions: Weekly sessions, face-to-face or by telephone and NRT, 4 week pre and post surgery (Intensity 5)
	Control procedure: Usual care
	Outcomes: Abstinence from 3 weeks pre to 4 weeks post surgery
	Validation: CO validation
	Quality: ++
Mahabee- Gittens et al 2008,	Participants: 365 smoking parents of paediatric patients admitted to the emergency department.
USA	Interventions: Brief intervention + fax referral to a quitline (Intensity 1)
	Control procedure: Usual care
	Outcomes: 3 month PP
	Validation: None
	Quality: -
	Notes: Parents of patients
Martucci et al 2010	Participants: 233 smokers undergoing bronchoscopy
Italy	Interventions: 15 minutes advice before and after surgery. Pharmacotherapy suggested but only prescribed on demand (Intensity 2)
	Control procedure: Usual care
	Outcomes: 12 month PP
	Validation: CO validation
	Quality: +
Metz et al	Participants: 307 smokers at a rehabilitation centre for acute and chronic disorders
2007, Germany	Interventions: CBT or Motivational Treatment in hospital + 5 telephone booster sessions

	(Intensity 4)
	Control procedure: CBT or Motivational Treatment in hospital + usual care
	Outcomes: 12 month PP
	Validation: None
	Quality: -
Miller et al	Participants: 1942 general hospital inpatients
1997, USA	Interventions: (1) Physician advice, single inpatient counselling session and self help materials. Telephone follow-up at 48 hours, 1, 3, and 12 weeks (Intensity 4); (2) As above by only one follow-up call (at 48 hours) (Intensity 3).
	Control procedure: Advice only
	Outcomes: 12 month sustained abstinence
	Validation: Plasma cotinine or family member corroboration
	Quality: +
Mohiuddin	Participants: 209 in-patients with acute coronary syndrome or decompensated CHF
et al 2007, USA	Intervention: Single session of inpatient counselling, self-help booklet, and NRT and/or bupropion. Outpatient follow-up consisted of weekly group meetings for up to 3m. (Intensity 5)
	Control procedure: Same as intervention but without any follow up (Intensity 2)
	Outcomes: 12 months sustained abstinence
	Validation: CO
	Quality: ++
	Notes: NRT or bupropion offered on individualized basis to both groups
Moller et al	Participants: 120 smokers undergoing surgery
2002, Denmark	Intervention: Weekly counselling initiated 6-8 week pre-operatively with NRT (type not specified). Abstinence or reduction option. (Intensity 5)
	Control procedure: Usual care
	Outcomes: 12 month sustained abstinence
	Validation: CO validation
	Quality: ++
Molyneux et al 2003, UK	Participants: 274 medical and surgical inpatients
	Interventions: (1) brief counselling plus a self-help booklet, no NRT and no follow up (Intensity 2); (2) brief counselling plus a self-help booklet and an offer of 6-week supply of NRT. No follow up (Intensity 2)
	Control procedure: Usual care

	Outcomes: 12 months sustained
	Validation: CO
	Quality: ++
	Notes: NRT offered= gum, patch, inhalator, lozenge, nasal spray; 96% used NRT
Mosca et al	Participants: 304 admitted to hospital with CHD
2010, USA	Interventions: Counselling during hospital + 3 FU calls (2, 4, 12 weeks) and a final visit/call at 6 weeks post discharge (Intensity 4)
	Control procedure: Usual care
	Outcomes: 6 month (not defined)
	Validation: CO validated
	Quality: +
Nagle et al	Participants: 1422 inpatients (all diagnoses, but those in ICU were excluded)
2005, Australia	Intervention: Two sessions of inpatient nurse counselling plus a booklet and offer of NRT in hospital and for 5 days post-discharge. There was no follow-up (Intensity 2)
	Control procedure: Physician advice and booklet
	Outcomes: 12 months 7-day PP
	Validation: Saliva cotinine
	Quality: +
Neuner et al	Participants: 1044 smokers at an emergency department
2009, Germany	Interventions: in-hospital counselling + telephone booster sessions (nicotine gum given to those who set a TQD) (Intensity 3)
	Control procedure: Usual care
	Outcomes: 12 month PP
	Validation: None
	Quality: -
Ortigosa <i>et</i>	Participants: 90 Inpatients with acute MI
<i>al</i> 2000, Spain	Intervention: Physician advice with telephone follow up at 2,3 and 4 weeks (Intensity 3)
	Control procedure: Usual care
	Outcomes: 12 month PP
	Validation: CO
	Quality: +
Papadakis	Participants: 28 patients at stroke prevention clinic
et al 2011,	Interventions: Breif counselling from a nurse specialist plus 4 weeks supply of free

Review 2: Effectiveness of smoking cessation interventions in acute and maternity services

Canada	smoking cessation medication (a choice of NRT, bupropion or varenicline) + a prescription for further supply (Intensity 1)
	Control procedure: Prescription only
	Outcomes: 6 month PP
	Validation: CO validated
	Quality: +
Pedersen <i>et</i>	Participants: 105 inpatients with CHD
al 2005, Denmark	Intervention: Advice to quit plus information about NRT (NRT was available). Patients attended 5 outpatient visits post discharge (Intensity 5)
	Control procedure: As above, but without follow-up
	Outcomes: 12 month PP
	Validation: None
	Quality: -
Pederson et	Participants: 74 inpatients with COPD.
<i>al</i> 1991, USA	Intervention: Physician advice (prior to admission), followed by 3-9 sessions of inpatient counselling and self help materials, but no outpatient follow-up (Intensity 2)
	Control procedure: Advice only
	Outcomes: 6 month PP
	Validation: Serum COHb
	Quality: +
	Notes: Only a subset validated
Pelletier et	Participants: 504 inpatients with acute MI.
<i>al</i> 1998, Canada	Intervention: Physician advice and self-help materials (Intensity 2)
	Control procedure: Usual care
	Outcomes: 12 months PP
	Validation: None
	Quality: -
	Note: Not fully randomised
Quist-	Participants: 240 inpatients admitted to a cardiac ward
Paulsen <i>et</i> al 2003, Norway	Intervention: 1-2 sessions of inpatient nurse counselling and advice on using NRT. Telephone follow up at 2,7 and 21 days and 3 and 5 months, with a clinic visit with a cardiac nurse at 6 weeks (Intensity 4)
	Control procedure: Advice to quit and self-help booklet

	Outcomes: 12 months PP							
	Validation: Urine cotinine							
	Quality: +							
	Notes: Nicotine gum or patch encouraged for patients with strong urges to smoke in hospital							
Ralston <i>et al</i> 2008, USA	Participants: 42 smoking caregivers of children admitted to hospital for respiratory illness							
OSA	Interventions: Counselling >30 minutes and offered NRT (Intensity 2)							
	Control procedure: Brief counselling							
	Outcomes: 6 month (not defined)							
	Validation: None							
	Quality: -							
Ratner et al 2004,	Participants: 237 patients awaiting surgery							
Canada	Interventions: Face-to-face counselling 1-3 weeks pre surgery and written materials, nicotine gum and smoking cessation hotline number. Post surgery counselling in hospital and via telephone (Intensity 4)							
	Control procedure: Usual care							
	Outcomes: Abstinence at 12 month (no definition provided)							
	Validation: CO validation or urine cotinine							
	Quality: +							
Reid et al 2003	Participants: 254 inpatients admitted with CVD							
Canada	Intervention: A single session of brief nurse counselling followed by telephone call at 4 weeks. If patients were smoking at this time they were offered 3 counselling sessions (weeks 4, 8 and 12) and nicotine patch for 8 weeks (Intensity 4)							
	Control procedure: Same as above, but without outpatient follow-up.							
	Outcomes: 12 month 7-day PP							
	Validation: CO validation in a random sample of 25 self-reported abstainers							
	Quality: +							
Reid et al 2007	Participants: 99 hospitalised smokers with CAD							
Canada	Interventions: Counselling in hospital and offer of NRT + interactive voice response follow up (contact patients at 3,14 and 30 days post discharge) (Intensity 4)							
	Control procedure: Counselling in hospital and offer of NRT + usual care							
	Outcomes: 12 month PP							
	Validation: None							

Review 2: Effectiveness of smoking cessation interventions in acute and maternity services

	Quality: -						
Rigotti <i>et al</i>	Participants: 615 inpatients in medical or surgical services.						
1997 USA	Intervention: Physician advice and a single session of inpatient counselling plus self-help materials. Telephone follow-up was provided weekly for 3 weeks post discharge. (Intensity 3)						
	Control procedure: Usual care						
	Outcomes: 6 month PP						
	Validation: Salivary cotinine.						
	Quality: +						
Rigotti et al	Participants: 87 inpatients scheduled for CABG surgery						
1994 USA	Intervention: 3 inpatient counselling sessions, plus self-help material, followed by one telephone call 1 week post discharge (Intensity 3)						
	Control procedure: Advice only						
	Outcomes: 12 month sustained abstinence						
	Validation: Salivary cotinine.						
	Quality: ++						
Rigotti <i>et al</i>	Participants: 254 inpatients with CVD or PVD from across 5 hospitals						
2006 USA	Intervention: Bupropion 150 mg b.d. for 12 weeks plus a single session of nurse counselling in hospital. Patients were also given a self-help booklet and received 5 follow up phone calls at 2,7,21 days, and 2 and 3 months (Intensity 4)						
	Control procedure: Same as above but with placebo						
	Outcomes: 12 months continuous abstinence						
	Validation: Saliva cotinine						
	Quality: ++						
Rodriguez et al 2007	Participants: 111 smokers undergoing deep sedation (for incision and drainage of abscess, or orthopaedic reduction or relocation)						
USA	Interventions: 30 minutes of music played during sedation + scripted smoking-cessation message (Intensity NA)						
	Control procedure: Music only						
	Outcomes: 2 week sustained abstinence						
	Validation: Self report						
	Quality: -						
	Notes: Study was stopped due to lack of effect						
Rosal et al 1992,	Participants: 267 inpatients (smokers or recent quitters) with coronary artery stenosis.						

USA	Intervention: 2 sessions of inpatient counselling, plus self help materials and relaxation tapes. Telephone follow up at 1, 3 weeks and 3 months if quit, or 2 and 4 months if did not quit (Intensity 4) Control procedure: Advice only Outcomes: 12 months sustained abstinence Validation: CO Quality: ++
Schiebel et al 2007 USA	Participants: 39 smokers at an emergency department Interventions: Advice to quit + proactive quitline intervention (baseline session + 4 FU calls around TQD) (Intensity 3) Control procedure: Advice to quit + self help manual Outcomes: 6 month PP Validation: None Quality: -
Schofield et al 1999, Australia	Participants: 4158 hospitalised smokers Interventions: Personalised letter urging them to quit from physician, sent 1-2 weeks post discharge (Intensity 1) Control procedure: Usual care Outcomes: 12 month PP Validation: Urine cotinine or CO validated Quality: +
Simon et al 2003, USA	Participants: 223 inpatients (all diagnoses) Intervention: A single session of nurse or health educator counselling and booklet, plus nicotine patch treatment for 8 weeks. Telephone follow-up conducted at 1 and 3 weeks and 1, 2, and 3 months (Intensity 4) Control procedure: A single session of nurse or health educator counselling and booklet, plus nicotine patch treatment for 8 weeks but no telephone contact Outcomes: 12 months 7-day PP Validation: Saliva cotinine OR report by spouse Quality: +
Simon et al 2009, USA	Participants: 85 smokers admitted to hospital for at least 24 hours Interventions: counselling and 5 FU calls +7 weeks Bupropion (Intensity 4) Control procedure: counselling and 5 FU calls + 7 weeks placebo

	Outcomes: 6 month PP							
	Outcomes. O month FF							
	Validation: Salivary cotinine							
	Quality: +							
Simon et al	Participants: 229 smokers undergoing non-cardiac surgery							
1997, USA	Intervention: Inpatient counselling (30-60 mins), self-help materials, video and nicotine gum (3mg) if no contraindications. Telephone FU 5 times in 1-3 weeks post discharge, 2m and 3m (Intensity 4)							
	Control procedure: Advice only							
	Outcomes: 12 month PP							
	Validation: CO or corroboration by significant other							
	Quality: -							
Sivarajan et	Participants: 277 women hospitalized with CVD							
al 2004, USA	Interventions: Counselling at bedside, tapes and booklets + 5 FU calls (Intensity 4)							
	Control procedure: Usual care							
	Outcomes: 30 month PP							
	Validation: None							
	Quality: -							
Smith et al	Participants: 276 patients admitted with MI or for a CABG							
2009, Canada	Interventions: Counselling, take home materials + 7 FU calls over 2 months post discharge (Intensity 4)							
	Control procedure: Advice from doctor/nurse + 2 pamphlets							
	Outcomes: 12 month PP							
	Validation: None							
	Quality: -							
Smith et al	Participants: 643 inpatients							
2011, Canada	Interventions: In-hospital education + multiple FU calls (up to 60 days post discharge) (Intensity 4)							
	Control procedure: Brief in-hospital advice + pamphlets							
	Outcomes: 12 month PP							
	Validation: Salivary cotinine							
	Quality: +							
Steinberg et	Participants: 79 hospitalised smokers							
al 2011, USA	Interventions: Brief behavioural support (5-10 mins) + varenicline. Data collection visits							

	at 4, 12 and 24 weeks (Intensity 5)							
	Control procedure: Support + placebo							
	Outcomes: abstinent at all time points 4, 12, 24 weeks PP							
	Validation: CO validated							
	Quality: +							
Stevens et al 1993,	Participants: 1119 general hospital inpatients admitted for >36 hours							
USA	Intervention: Single session of inpatient counselling supplemented by self-help materials. 1-2 telephone contacts were provided in the first 3 weeks of discharge (Intensity 3)							
	Control procedure: Usual care							
	Outcomes: 12 month sustained abstinence							
	Validation: None							
	Quality: -							
Stevens et	Participants: 1173 general hospital inpatients admitted for >36 hours							
al 2000, USA	Intervention: Single session of counselling supplemented by self-help materials, video. Follow up consisted of 1 telephone call at 1-week post discharge (Intensity 3)							
	Control procedure: Usual care							
	Outcomes: 12 month sustained abstinence							
	Validation: None							
	Quality: -							
Taylor et al	Participants: 173 inpatients with acute MI.							
1990, USA	Intervention: A single session of inpatient counselling supplemented by self-help materials and relaxation tapes. Nicotine gum was available. 6-7 telephone follow-up calls were undertaken over 4 months post discharge (Intensity 4)							
	Control procedure: Usual care							
	Outcomes: 12 month sustained abstinence							
	Validation: Serum thiocyanate and CO							
	Quality: +							
Taylor et al	Participants: 328 hospitalised smokers							
1996, USA	Interventions: 1 hour in-hospital counselling session + 4 FU calls after discharge (Intensity 4)							
	Control procedure: Brief intervention (Intensity 1 and 2) Outcomes: 1 year PP							
	Validation: plasma cotinine or family confirmation							
	I .							

Review 2: Effectiveness of smoking cessation interventions in acute and maternity services

	Quality: +							
Thomsen et	Participants: 130 female smokers undergoing breast cancer surgery							
al 2010, Denmark	Interventions: Single smoking cessation counselling session and NRT, 3-7 days pre surgery (Intensity 3)							
	Control procedure: Usual care							
	Outcomes: 12 month continuous							
	Validation: None							
	Quality: +							
Tonnesen et	Participants: 446 smokers referred to a lung clinic							
al 2000, Denmark	Interventions: 1) 15mg patch 2) nicotine inhaler 3) 15mg patch + inhaler for 3 months (Intensity 4)							
	Control procedure: 5mg patch "placebo" for 3 months							
	Outcomes: 12 month continuous abstinence							
	Validation: Salivary cotinine							
	Quality: ++							
Tonnesen et	Participants: 370 COPD patients							
al 2006, Denmark	Interventions: 12 week course of nicotine sublingual tablets with low (4 visits + 6 phone calls) or high (7 visits + 5 phone calls) intensity support (Intensity 5 for both)							
	Control procedure: 12 week course of placebo sublingual tablets with low (4 visits + 6 phone calls) or high (7 visits + 5 phone calls) intensity support							
	Outcomes: 1 year continuous abstinence							
	Validation: CO validated							
	Quality: ++							
Vial et al	Participants: 102 inpatients from medical and surgical wards							
2002, Australia	Interventions: (1) Pharmacist consultation about NRT use, supplemented by a booklet and up to 16 weeks of subsidized nicotine patches that could be obtained at weekly visits to the hospital pharmacist; (2) As above, but patches were obtained from a community pharmacists (Intensity 5)							
	Control procedure: advice to quit plus a booklet							
	Outcomes: 12 month sustained abstinence							
	Validation: CO test 'whenever possible'							
	Quality: -							
Wakefield	Participants: 137 cancer patients							
et al 2004, Australia	Interventions: Motivational intervention and a FU call (Intensity 4)							

Review 2: Effectiveness of smoking cessation interventions in acute and maternity services

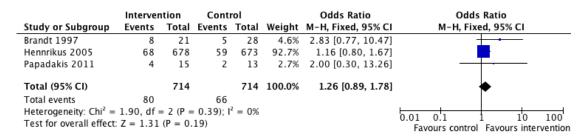
	Control procedure: Usual care
	Outcomes: 6 month continuous abstinence
	Validation: Urine cotinine or CO validated
	Quality: ++
Wiggers et al 2006,	Participants: 385 smokers at outpatient departments (vascular surgery, cardiology and vascular medicine)
Netherlands	Interventions: counselling, 8 weeks nicotine patches + a FU call (Intensity 3)
	Control procedure: Usual care
	Outcomes: 12 month PP
	Validation: Urine or Salivary cotinine
	Quality: +

SECTION 1: EFFICACY OF INTERVENTIONS DELIVERED TO NON-SURGERY PATIENTS

PART 1: INTERVENTION INTENSITY

Below we analyse all studies where more intensive support was compared with less intensive or no support. Drug trials where both study arms received the same intensity of behavioural support are analysed in Section 3.

Intensity 1 (Single contact in hospital lasting up to 15 minutes, no follow-up support)



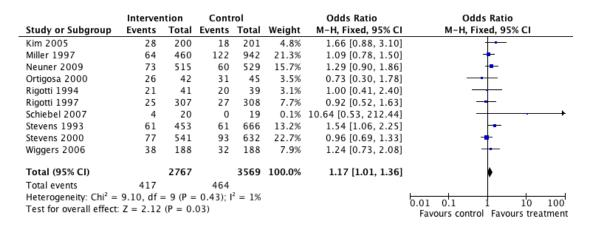
Three studies reported on the effects of one-off brief interventions (Intensity 1 and 2) with no follow-up. The results were homogenous and show no additional effect of such interventions compared to usual care.

Intensity 2 (One or more contacts in hospital lasting in total > 15 minutes, no follow-up support)

	Interver	ntion	Cont	rol		Odds Ratio	Odds Ratio
Study or Subgroup	Events	Total	Events	Total	Weight	M-H, Fixed, 95% CI	M-H, Fixed, 95% CI
Chouinard 2005	13	53	7	56	3.6%	2.27 [0.83, 6.24]	
Hajek 2002	94	254	102	251	45.2%	0.86 [0.60, 1.23]	-
Molyneux 2003	14	182	7	92	6.0%	1.01 [0.39, 2.60]	
Nagle 2005	48	698	54	696	35.2%	0.88 [0.59, 1.31]	-
Pederson 1991	10	35	6	31	3.2%	1.67 [0.53, 5.28]	
Pelletier 1998	63	412	7	92	6.8%	2.19 [0.97, 4.96]	 •
Total (95% CI)		1634		1218	100.0%	1.04 [0.83, 1.31]	+
Total events	242		183				
Heterogeneity: Chi2 =	7.95, df =	= 5 (P =	0.16); I	$^{2} = 379$	6		0.01 0.1 1 10 100
Test for overall effect:	Z = 0.35	(P = 0.	73)				Favours control Favours treatment

The results from six studies which reported slightly more intensive interventions in hospital (a longer counselling session or two and booklets) with no further follow up were similar, showing no effect of such interventions. The results were again homogenous.

Intensity 3 (Any hospital contact plus follow-up <=1 month)</pre>



Ten studies provided telephone support post-discharge for up to 4 weeks. This also did not generate a significant effect overall. The studies are homogenous. Only one study (Stevens et al 1993, [RCT -]) yielded a significant result. If there is an effect, it is likely to be small.

Intensity 4

	Interver	ntion	Cont	rol		Odds Ratio	Odds Ratio
Study or Subgroup	Events	Total	Events	Total	Weight	M-H, Fixed, 95% CI	M-H, Fixed, 95% CI
British Thoracic Soc 1990	61	702	35	690	5.2%	1.78 [1.16, 2.74]	-
Chouinard 2005b	13	55	7	56	0.9%	2.17 [0.79, 5.93]	
De Busk 1994	92	131	64	121	3.2%	2.10 [1.25, 3.52]	
Dornelas 2000	28	54	16	46	1.4%	2.02 [0.90, 4.53]	
Feeney 2001	31	102	1	96	0.1%	41.48 [5.53, 311.10]	
Froelicher 2004	71	142	68	135	5.7%	0.99 [0.62, 1.58]	+
Hasuo 2004	32	60	25	54	2.0%	1.33 [0.63, 2.77]	+-
Haug 2011	57	242	26	234	3.3%	2.46 [1.49, 4.08]	
Hennrikus 2005	66	666	59	673	8.6%	1.14 [0.79, 1.66]	+
Horn 2008	1	41	1	34	0.2%	0.82 [0.05, 13.70]	
Lacasse 2008	15	99	17	97	2.4%	0.84 [0.39, 1.79]	
Li 2008	83	142	74	135	5.1%	1.16 [0.72, 1.87]	 -
Metz 2007	36	116	33	191	2.8%	2.15 [1.25, 3.71]	
Miller 1997	100	540	122	942	11.8%	1.53 [1.14, 2.04]	-
Mosca 2010	95	151	101	153	6.1%	0.87 [0.55, 1.40]	-+
Quist-Paulsen 2003	57	115	44	120	3.5%	1.70 [1.01, 2.86]	├
Reid 2003	49	125	46	127	4.5%	1.14 [0.68, 1.89]	+
Reid 2007	23	50	17	49	1.5%	1.60 [0.71, 3.60]	+
Rosal 1992	44	133	28	123	3.2%	1.68 [0.96, 2.92]	 -
Simon 2003	30	102	21	107	2.4%	1.71 [0.90, 3.23]	
Sivarajan 2004	71	125	68	128	4.7%	1.16 [0.71, 1.90]	 -
Smith 2009	73	135	48	137	3.6%	2.18 [1.34, 3.56]	
Smith 2011	85	309	76	334	8.6%	1.29 [0.90, 1.84]	 -
Taylor 1990	47	72	20	58	1.3%	3.57 [1.73, 7.39]	
Taylor 1996	97	315	66	313	7.5%	1.67 [1.16, 2.39]	 -
Wakefield 2004	4	66	4	54	0.7%	0.81 [0.19, 3.39]	
Total (95% CI)		4790		5207	100.0%	1.54 [1.39, 1.70]	•
Total events	1361		1087				
Heterogeneity: $Chi^2 = 45.4$	2, df = 25	P = 0	.007); I2	= 45%			0.01 0.1 1 10 10
Test for overall effect: Z =	8.39 (P <	0.0000	1)				Favours control Favours treatm

The largest number of trials (26) included telephone follow-ups for over 4 weeks. Such interventions are effective. The studies were heterogeneous, with two outliers (Feeney et al 2001, [RCT ++]; Taylor et al 1996, [RCT +]). Removing them reduced the heterogeneity (p=0.06) with the result remaining significant (OR=1.48, 1.33-1.64).

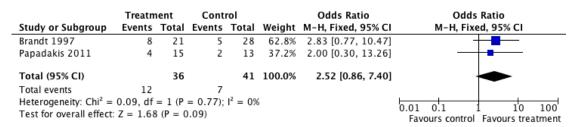
Control Odds Ratio Odds Ratio Intervention Events Total Weight M-H. Fixed, 95% CI M-H, Fixed, 95% CI Study or Subgroup Total Events 1.18 [0.86, 1.62] Bolman 2002 103 334 110 401 39.1% Borglykke 2008 121 5.6% 2.90 [1.44, 5.84] 36 13 102 British Thoracic Soc 1990 730 51 26.2% 1.33 [0.91, 1.94] 66 732 Carlsson 1997 3.8% 1.50 [0.57, 3.95] 16 32 14 35 Hennrikus 2010 59 3.72 [1.14, 12.19] 13 61 4 1.8% Hilleman 2004 17 26.44 [4.60, 152.13] 17 20 0.3% Lewis 2009 52 261 22 132 13.2% 1.24 [0.72, 2.15] Mohiuddin 2007 43 109 11 100 3.9% 5.27 [2.53, 10.99] Pedersen 2005 28 54 20 51 5.6% 1.67 [0.77, 3.62] Vial 2002 42 22 0.6% 5.73 [0.68, 48.54] 1764 Total (95% CI) 1651 100.0% 1.66 [1.38, 2.00] Total events 383 249 Heterogeneity: $Chi^2 = 31.47$, df = 9 (P = 0.0002); $I^2 = 71\%$ 0.01 0.1 10 100 Test for overall effect: Z = 5.41 (P < 0.00001) Favours control Favours treatment

Intensity 5 (Any hospital contact plus follow-up >1 month including at least one face-to-face session)

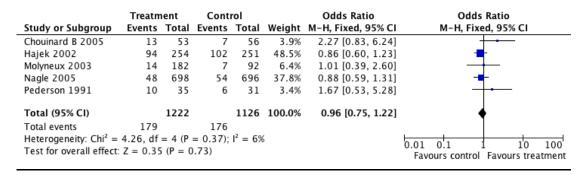
Ten studies included at least one post-discharge face-to-face contact. They differed widely in the number of sessions and the nature of support provided. There were also substantial differences in the nature of the control interventions, which ranged from minimal to Intensity 5. There was an overall significant effect, but the studies were heterogeneous. Removing the two outliers, which both provided intensive face-to-face treatment over extended periods of time (Hilleman et al 2004, [RCT ++]; Mohiuddin et al 2007, [RCT ++]) reduced heterogeneity (p=0.19). The overall effect was reduced as well but it remained significant (OR=1.45, 1.19-1.76).

We next re-ran the five analyses including only studies which validated self-reported abstinence.

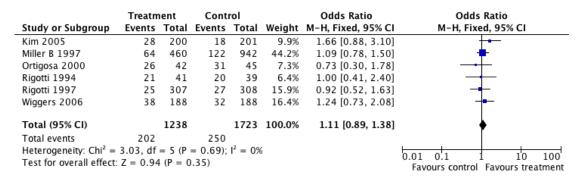
Validated studies of intensity 1



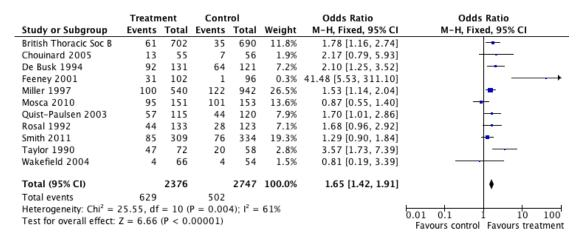
Validated studies of intensity 2



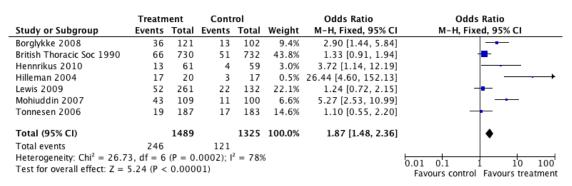
Validated studies of intensity 3



Validated studies of intensity 4



Validated studies of intensity 5

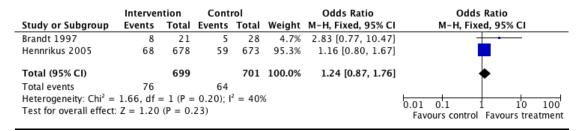


The results remain unaltered, showing a lack of efficacy for low intensity interventions, and significant effects of interventions providing follow-up support for the duration longer than four-weeks. They thus agree with the finding by Rigotti et al. (2007 [Systematic Review ++]).

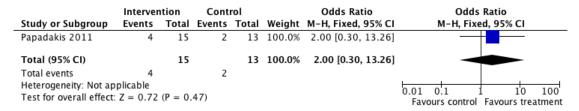
The next key question, not addressed in the previous meta-analyses, concerns the role of stop smoking medications. Some of the interventions examined in these studies included medications and some did not. The analyses presented above do not clarify whether significant effects can be achieved without medications, and whether the finding of differential effectiveness of interventions of different intensity is confounded by more intensive interventions being more likely to include pharmacotherapy. Clarifying this issue has obvious implications for recommended practice and for intervention costs.

We divided studies of each intensity into those which included medications and those that did not. The relevant meta-analyses are presented below. Medication was mostly NRT.

Intensity 1 - behavioural support only



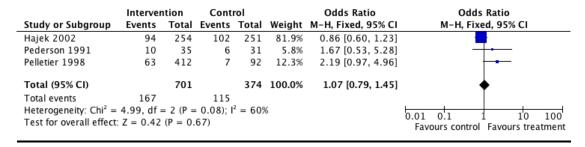
Intensity 1 – behavioural support plus medications



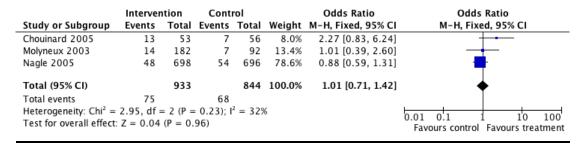
The study allowed a choice of NRT, bupropion or varenicline.

Intensity 1 interventions are ineffective with or without medications.

Intensity 2 - behavioural support only



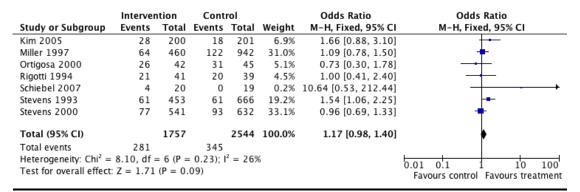
Intensity 2 - behavioural support plus medications



All studies used NRT.

Intensity 2 interventions are ineffective with or without medications.

Intensity 3 - behavioural support only



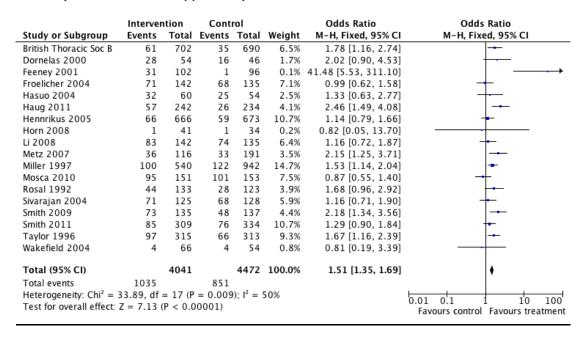
Intensity 3 – behavioural support plus medications

	Interver	ition	Cont	rol		Odds Ratio	Odds Ratio
Study or Subgroup	Events	Total	Events	Total	Weight	M-H, Fixed, 95% CI	M-H, Fixed, 95% CI
Neuner 2009	73	515	60	529	50.3%	1.29 [0.90, 1.86]	-
Rigotti 1997	25	307	27	308	24.5%	0.92 [0.52, 1.63]	-
Wiggers 2006	38	188	32	188	25.3%	1.24 [0.73, 2.08]	
Total (95% CI)		1010		1025	100.0%	1.19 [0.91, 1.55]	•
Total events	136		119				
Heterogeneity: Chi2 =	0.98, df :	= 2 (P =	0.61); I	$^{2} = 0\%$			0.01 0.1 10 100
Test for overall effect:	Z = 1.27	(P = 0.	20)				0.01 0.1 1 10 100 Favours control Favours treatment

All three studies used NRT.

Intensity 3 interventions are ineffective with or without medications. The results are homogenous.

Intensity 4 - behavioural support only



Intensity 4 – behavioural support plus medications

	Interver	ntion	Cont	rol		Odds Ratio	Odds Ratio
Study or Subgroup	Events	Total	Events	Total	Weight	M-H, Fixed, 95% CI	M-H, Fixed, 95% CI
Chouinard 2005b	13	55	7	56	4.4%	2.17 [0.79, 5.93]	+
De Busk 1994	92	131	64	121	16.4%	2.10 [1.25, 3.52]	
Lacasse 2008	15	99	17	97	12.1%	0.84 [0.39, 1.79]	
Quist-Paulsen 2003	57	115	44	120	18.0%	1.70 [1.01, 2.86]	-
Reid 2003	49	125	46	127	23.0%	1.14 [0.68, 1.89]	
Reid 2007	23	50	17	49	7.7%	1.60 [0.71, 3.60]	+•
Simon 2003	30	102	21	107	12.0%	1.71 [0.90, 3.23]	 • -
Taylor 1990	47	72	20	58	6.4%	3.57 [1.73, 7.39]	_
Total (95% CI)		749		735	100.0%	1.66 [1.33, 2.08]	*
Total events Heterogeneity: Chi ² =			0.01 0.1 1 10 100				
Test for overall effect:	Z = 4.49	(P < 0.	00001)				Favours control Favours treatment

All studies used NRT. Chouinard et al 2005 [RCT ++] included bupropion as well.

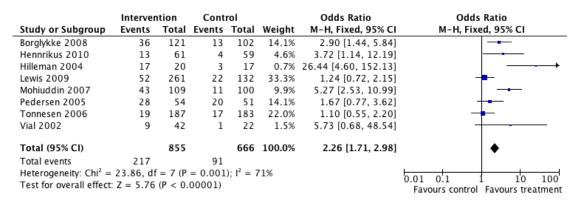
The results of the pooled behaviour support only studies were heterogenous. Removing the outlier (Feeny et al. 2001 [RCT ++]) reduces heterogeneity (p=0.10) with the result remaining significant (OR=1.43, 1.26-1.61).

Intensity 4 interventions are effective without medications and their efficacy further increases when medications are added.

Intensity 5 - behavioural support only

	Interver	ntion	Cont	rol		Odds Ratio	Odds Ratio
Study or Subgroup	Events	Total	Events	Total	Weight	M-H, Fixed, 95% CI	M-H, Fixed, 95% CI
Bolman 2002	103	334	110	401	57.6%	1.18 [0.86, 1.62]	-
British Thoracic Soc 1990	66	730	51	732	38.6%	1.33 [0.91, 1.94]	 -
Carlsson 1997	16	32	9	31	3.8%	2.44 [0.86, 6.92]	 • • • • • • • • • • • • • • • • • • •
Total (95% CI)		1096		1164	100.0%	1.28 [1.01, 1.63]	•
Total events	185		170				
Heterogeneity: Chi ² = 1.77	, df = 2 (F)	P = 0.43	1); $I^2 = 0$	%			0.01 0.1 1 10 100
Test for overall effect: Z = 1	2.07 (P =	0.04)					Favours control Favours treatment

Intensity 5 - behavioural support plus medications

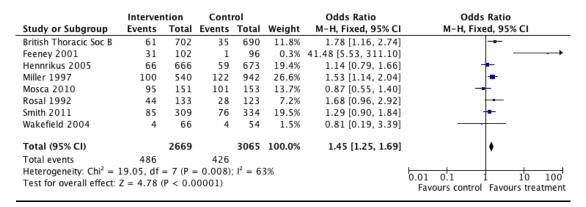


All studies used NRT, Mohiuddin et al 2007 [RCT ++] included bupropion as well and Hennrikus et al 2010 [RCT +] provided a choice of NRT, bupropion or varenicline.

Intensity 5 interventions without medications showed borderline effects, but with medications included, such interventions have good efficacy.

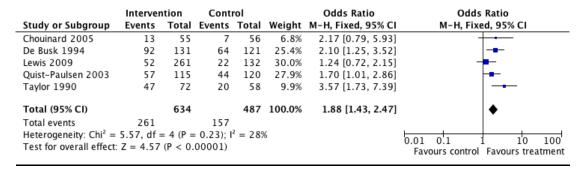
We next re-ran intensity 4 & 5 analyses including only studies which validated self-reported abstinence.

Intensity 4 – behavioural support only – validated



The results of the pooled validated behaviour support only studies were heterogenous. Removing the outlier (Feeny et al. 2001 [RCT ++]) reduces heterogeneity (p=0.28) with the result remaining significant (OR=1.35, 1.15-1.57).

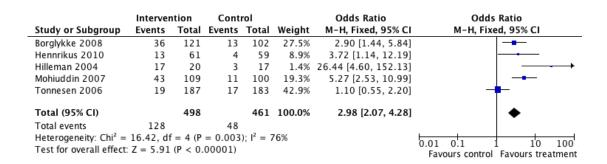
Intensity 4 -behavioural support plus medications - validated



Intensity 5 - behavioural support only - validated

	Interver	ntion	Cont	rol		Odds Ratio	Odds Ratio
Study or Subgroup	Events	Total	Events	Total	Weight	M-H, Fixed, 95% CI	M-H, Fixed, 95% CI
British Thoracic Soc 1990	66	730	51	732	100.0%	1.33 [0.91, 1.94]	
Total (95% CI)		730		732	100.0%	1.33 [0.91, 1.94]	•
Total events	66		51				
Heterogeneity: Not applical	ole						0.01 0.1 1 10 100
Test for overall effect: $Z = $	1.46 (P =	0.14)					Favours control Favours treatment

Intensity 5 - behavioural support plus medications - validated



The results of the pooled validated behaviour support plus medications studies were heterogenous. Removing the outlier (Tonnesen et al. 2006 [RCT ++]) reduces heterogeneity (p=0.13) with the result remaining significant (OR=4.39, 2.81-6.84).

The analyses including validated studies only show good efficacy of intensive interventions accompanied by medications, especially when support is provided face-to-face.

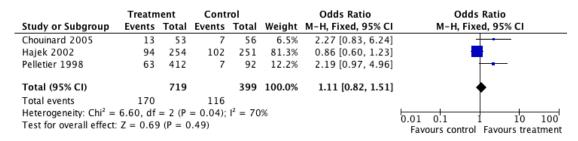
PART 2: PATIENT GROUPS

There is little reason to expect that stop-smoking interventions targeting dependent smokers motivated to quit will differ in efficacy depending on smokers' physical illness. However, we analysed separately the interventions for the main groups of hospital patients.

A. PATIENTS WITH CARDIOVASCULAR DISEASE

Intensity 1: There were no such studies

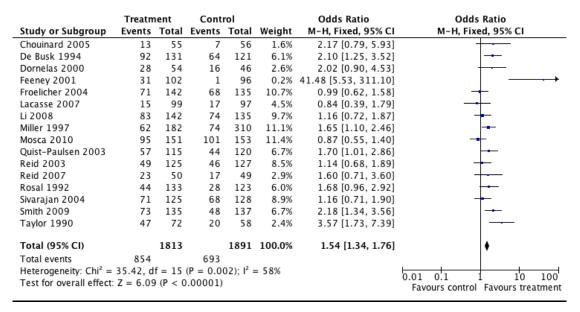
Intensity 2:

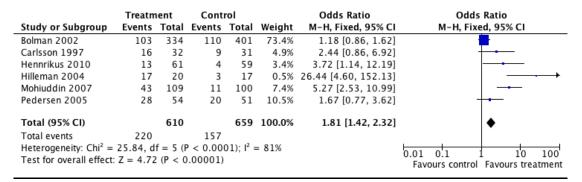


Intensity 3:

	Treatm	ient	Cont	rol		Odds Ratio	Odds Ratio
Study or Subgroup	Events	Total	Events	Total	Weight	M-H, Fixed, 95% CI	M-H, Fixed, 95% CI
Miller 1997	38	138	74	310	41.3%	1.21 [0.77, 1.91]	-
Ortigosa 2000	26	42	31	45	14.3%	0.73 [0.30, 1.78]	
Rigotti 1994	21	41	20	39	12.5%	1.00 [0.41, 2.40]	
Wiggers 2006	38	188	32	188	31.9%	1.24 [0.73, 2.08]	
Total (95% CI)		409		582	100.0%	1.12 [0.83, 1.52]	•
Total events	123		157				
Heterogeneity: Chi2 =	1.19, df	= 3 (P)	= 0.76);	$I^2 = 0$ %	6		0.01 0.1 10 100
Test for overall effect:	Z = 0.76	S (P = 0)).44)				Favours control Favours treatment

Intensity 4





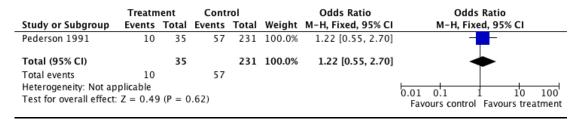
The results are the same as for all patient groups together, showing lack of efficacy for low intensity interventions, and significant effects of interventions providing support over periods longer than four weeks.

B. Patients with respiratory disease

Intensity 1

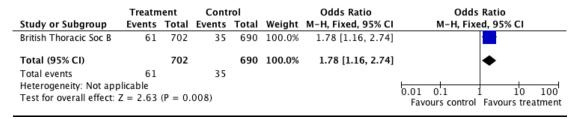
	Treatm	ent	Cont	rol		Odds Ratio	Odds Ratio
Study or Subgroup	Events	Total	Events	Total	Weight	M-H, Fixed, 95% CI	M-H, Fixed, 95% CI
Brandt 1997	8	21	5	28	100.0%	2.83 [0.77, 10.47]	
Total (95% CI)		21		28	100.0%	2.83 [0.77, 10.47]	-
Total events	8		5				
Heterogeneity: Not ap Test for overall effect:		6 (P = 0).12)				0.01 0.1 1 10 100 Favours control Favours treatment

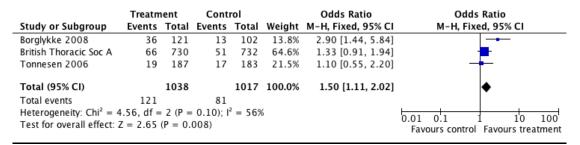
Intensity 2



Intensity 3: No studies were available

Intensity 4





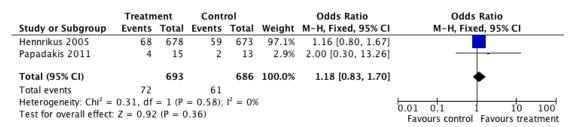
The results are similar to those from other patient groups, showing lack of efficacy for low intensity interventions, and better effects of more intensive interventions, although in this group of studies, only interventions with extended face-to-face support achieved a significant effect.

C. Patients with cancer

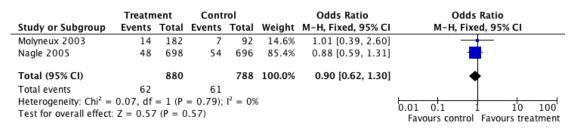
There was only one study focusing on cancer patients. This was Intensity 4 with no medications and showed no intervention effect (Wakefield et al 2004, [RCT ++]).

D. Unselected/other hospital patients

Intensity 1



Intensity 2

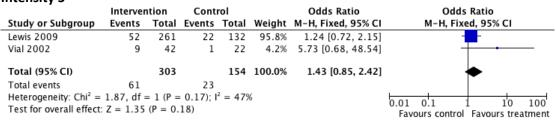


	Treatm	nent	Cont	rol		Odds Ratio	Odds Ratio
Study or Subgroup	Events	Total	Events	Total	Weight	M-H, Fixed, 95% CI	M-H, Fixed, 95% CI
Kim 2005	28	200	18	201	5.6%	1.66 [0.88, 3.10]	
Miller 1997	64	460	122	942	24.9%	1.09 [0.78, 1.50]	+
Neuner 2009	73	515	60	529	18.4%	1.29 [0.90, 1.86]	 • -
Rigotti 1997	25	307	27	308	9.0%	0.92 [0.52, 1.63]	+
Schiebel 2007	4	20	0	19	0.1%	10.64 [0.53, 212.44]	
Stevens 1993	61	453	61	666	15.4%	1.54 [1.06, 2.25]	 •
Stevens 2000	77	541	93	632	26.6%	0.96 [0.69, 1.33]	+
Total (95% CI)		2496		3297	100.0%	1.19 [1.02, 1.40]	•
Total events	332		381				
Heterogeneity: Chi2 =	7.84, df	= 6 (P)	= 0.25);	$I^2 = 23$	%		0.01 0.1 1 10 100
Test for overall effect:	Z = 2.17	7 (P = 0)).03)				Favours control Favours Intervention

Intensity 4

	Interver	ntion	Control		Odds Ratio		Odds Ratio
Study or Subgroup	Events	Total	Events	Total	Weight	M-H, Fixed, 95% CI	M-H, Fixed, 95% CI
Feeney 2001	31	102	1	96	0.2%	41.48 [5.53, 311.10]	
Hasuo 2004	23	60	25	54	5.5%	0.72 [0.34, 1.52]	
Haug 2011	57	242	26	234	6.9%	2.46 [1.49, 4.08]	
Hennrikus 2005	66	666	59	673	18.0%	1.14 [0.79, 1.66]	+
Horn 2008	1	41	1	34	0.4%	0.82 [0.05, 13.70]	
Metz 2007	36	116	33	191	5.9%	2.15 [1.25, 3.71]	
Miller 1997	100	540	122	942	24.6%	1.53 [1.14, 2.04]	-
Simon 2003	30	102	21	107	4.9%	1.71 [0.90, 3.23]	
Smith 2011	85	309	76	334	18.0%	1.29 [0.90, 1.84]	 -
Taylor 1996	97	315	66	313	15.6%	1.67 [1.16, 2.39]	- - -
Total (95% CI)		2493		2978	100.0%	1.60 [1.38, 1.84]	
Total events Heterogeneity: Chi ² = Test for overall effect:); I ² = 6	51%		0.01 0.1 1 10 100 Favours control Favours treatment

Intensity 5



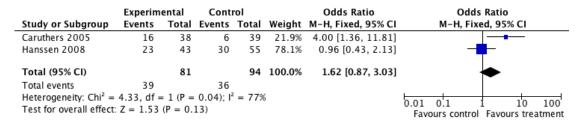
The results show lack of efficacy for low intensity interventions and significant effects of Intensity 4 interventions, though the results of the three Intensity 5 interventions did not reach significance (Lewis et al 2009 [RCT +]; Pedersen et al 2005 [RCT -]; Vial et al 2002 [RCT -]).

D. Patients receiving intervention after hospital discharge

Three trials evaluated interventions delivered after hospital discharge (i.e. patients did not receive any intervention whilst in hospital). We are including them because they target hospital patients and hospitals could in theory refer patients to such programmes. One trial (Carruthers et al 2005 [RCT +]) included NRT.

	Treatm	ent	Cont	rol		Odds Ratio	Odds Ratio
Study or Subgroup	Events	Total	Events	Total	Weight	M-H, Fixed, 95% CI	M-H, Fixed, 95% CI
Schofield 1999	155	2099	154	2059	100.0%	0.99 [0.78, 1.24]	
Total (95% CI)		2099		2059	100.0%	0.99 [0.78, 1.24]	+
Total events	155		154				
Heterogeneity: Not ap							0.01 0.1 1 10 100
Test for overall effect:	Z = 0.12	P = 0	.91)				Favours control Favours treatment

Intensity 4



Only one study evaluating the efficacy of extended support accompanied by NRT showed a significant effect.

CONCLUSIONS

The overall picture emerges showing that brief interventions (Intensity 1 and 2) with users of acute care are not effective, even if they include medications. Regarding interventions providing support for over 4 weeks, interventions with face-to-face support seem to achieve better results than interventions relying on phone calls, but without the addition of medications, any effects are modest. The inclusion of medications strongly enhances efficacy of these treatment.

Note on the impact of professional background of staff delivering stop-smoking interventions

We were unable to assess systematically any effects of the background of the person providing the advice. Brief intervention (Intensity 1 and 2) was provided mostly by doctors, while on-going interventions by telephone calls and face-to-face contacts were provided by trained stop-smoking advisors. It is unlikely that brief intervention (Intensity 1 and 2) by staff other than doctors would be effective. Given that extended support provided by staff other than doctors is effective, encouraging doctors to provide on-going telephone or face-to-face counselling sessions to smokers would not seem an economical use of their time. The professional background of stop-smoking advisors is likely to have limited relevance. The key ingredients of efficacy seem to be the length of support and inclusion of medications

SECTION 2: EFFICACY OF INTERVENTIONS DELIVERED TO SURGERY

PATIENTS

Six trials evaluated interventions initiated prior to surgery. With one exception (Croghan et al 2005 [RCT +]), all trials included NRT.

Intensity 1: There were no such trials

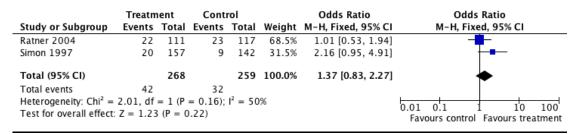
Intensity 2

	Treatment		Control		Odds Ratio		Odds Ratio
Study or Subgroup	Events	Total	Events	Total	Weight	M-H, Fixed, 95% CI	M-H, Fixed, 95% CI
Croghan 2005	11	19	8	11	31.6%	0.52 [0.10, 2.58]	
Martucci 2010	28	98	13	99	68.4%	2.65 [1.28, 5.49]	
Total (95% CI)		117		110	100.0%	1.97 [1.04, 3.75]	•
Total events	39		21				
Heterogeneity: Chi ² =				$I^2 = 70$)%		0.01 0.1 10 100
Test for overall effect:	Z = 2.07	P = 0	0.04)				Favours control Favours treatment

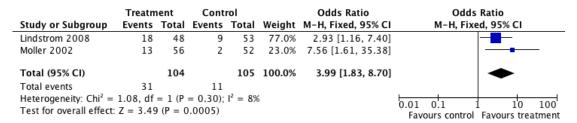
Intensity 3

	Treatment		Control		Odds Ratio		Odds Ratio
Study or Subgroup	Events	Total	Events	Total	Weight	M-H, Fixed, 95% CI	M-H, Fixed, 95% CI
Thomsen 2010	7	65	5	64	100.0%	1.42 [0.43, 4.74]	_
Total (95% CI)		65		64	100.0%	1.42 [0.43, 4.74]	-
Total events	7		5				
Heterogeneity: Not ap	plicable						0.01 0.1 1 10 100
Test for overall effect:	Z = 0.58	B (P = 0)).56)				Favours control Favours treatment

Intensity 4



Intensity 5

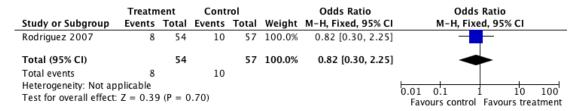


Of the two studies examining level 2 intensity interventions, one was positive and one was negative. As the larger study was positive, the pooled results reach statistical significance.

Review 2: Effectiveness of smoking cessation interventions in acute and maternity services

Both studies of Intensity 5 interventions provided face-to-face contact and NRT. Both showed good efficacy.

One trial (Rodriquez et al 2007 [RCT -]) evaluated effects of one session of stop-smoking messages delivered under deep sedation.



The intervention had no effect.

CONCLUSIONS

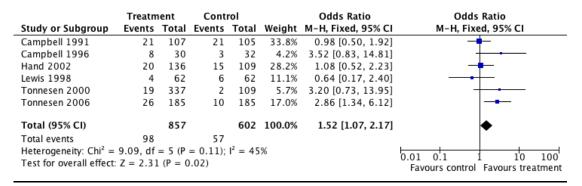
Brief interventions (Intensity 1 and 2) initiated prior to surgery lack efficacy even if accompanied by NRT. Face-to-face support lasting for over 4 weeks accompanied by NRT is effective.

Stop-smoking messages delivered under sedation are not effective.

SECTION 3: EFFICACY OF PHARMACOLOGICAL INTERVENTIONS WITH HOSPITAL PATIENTS

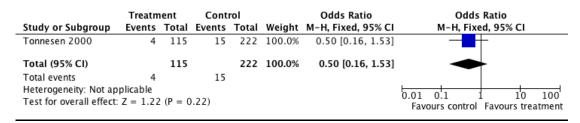
In this section, we cover trials which evaluated medications by comparing study arms with the same intensity of behavioural support which only differed in whether they received active medications or not.

Six trials compared NRT treatment accompanied by behavioural support with the same support delivered with placebo or with no medication. The intensity of behavioural support was 4 or 5 in all trials.



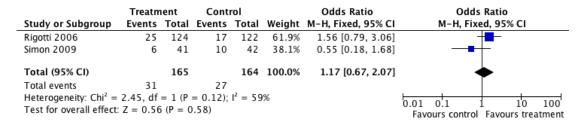
In this group of studies, NRT was effective.

One trial compared patch and inhaler alone with the two medications combined.



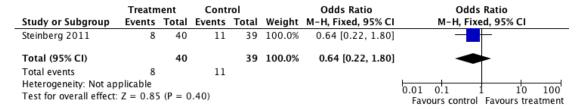
Single NRTs were as effective as their combination.

Two trials compared bupropion and placebo. Both trials relied on telephone calls and neither offered any post-quit face-to-face support.



The trials did not show the intervention effective.

One small placebo controlled trial evaluated varenicline accompanied by brief counselling session/sessions (it is not clear if there was one or more, but it was attended by 16 participants only).



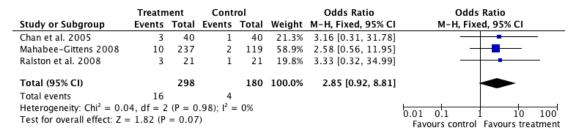
The trial did not find the treatment effective.

CONCLUSIONS

NRT accompanied by behavioural support extended over four weeks is effective. A combination of patches and inhaler was not more effective than each medication on its own. Bupropion and varenicline provided without on-going face-to-face support lack efficacy.

SECTION 4: EFFICACY OF INTERVENTIONS WITH PATIENTS' RELATIVES

Three trials evaluated interventions with parents of children hospitalised on paediatric wards. Two used one-off advice with a phone reminder (Chan et al 2005 [RCT -]) or fax referral to Quitline (Mahabee-Gittens et al 2008 [RCT -]) and one used >30 minutes of counselling and access to NRT for some participants (Ralston et al 2008 [RCT -], Intensity 2). This group of studies had shorter follow-ups (Chan one month, Mahabee-Gittens 3 months, Ralston 6 months).



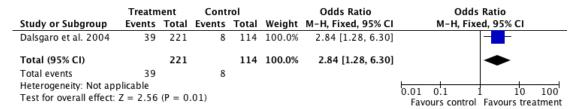
The interventions overall lacked efficacy despite a short follow-up. This is relevant because intervention effects often dissipate over time.

CONCLUSIONS

Brief interventions (Intensity 1 and 2) with parents of hospitalised children lack efficacy.

SECTION 5: EFFICACY OF INTERVENTIONS WITH HOSPITAL STAFF

We found only one study evaluating an intervention with hospital employees. It was a high-quality placebo controlled trial of bupropion with Intensity 5 support.



The trial showed bupropion with regular face-to-face support to be an effective treatment for hospital employees.

CONCLUSIONS

Bupropion accompanied by intensive support is an effective treatment for hospital employees.

SYSTEMATIC REVIEWS

We found two relevant Cochrane reviews. We discussed Rigotti et al. (2007 [systematic review, ++]) review earlier. Our conclusions in the areas covered by Rigotti et al. are similar. The same applies to the review by Thomsen et al. (2010 [systematic review, ++]) concerning surgery patients, also discussed above.

We identified 11 other reviews, listed below. We rated their quality as ++ for systematic reviews showing awareness of key methodological features of stop-smoking studies, + for reviews which were less systematic and/or did not take into account the key quality aspects of included studies, and – for reviews which were selective and/or posed methodological problems. All relevant and eligible studies included in these reviews are also included in our review.

Author	Aim	Number of studies	Findings	Quality
Aziz 2008	Effectiveness of smoking cessation intervention in hospitalised patients with cardiovascular disease	11	Significantly higher abstinence rates in patients receiving intervention in hospital continued post discharge for at least 3 months alongside NRT compared to usual care	+
Barth 2009	Effectiveness of behavioural interventions, telephone support and self-help interventions in people with coronary heart disease (CHD)	16	Positive effects of interventions on abstinence after 6 to 12 months	+
Mistiaen 2008	Effectiveness of follow – up telephone calls in the first month after discharge (not smoking specific)	33	Inconclusive evidence about the effectiveness of telephone FU	++
Munafo 2001	Effectiveness of interventions for hospitalised patients	15	High intensity behavioral support of at least 1 month of follow up contact is effective	++
Nayan 2011	Smoking cessation interventions and rates of smoking in cancer patients	8	No significant difference between interventions and usual care	++
Rice 2008	Effectiveness of nurse- delivered smoking cessation intervention	42	Slightly increased rate of quitting	++
Rice 2009	Effectiveness of nurse- delivered smoking cessation intervention – updated from Rice 2008	34	Interventions of high and low intensity provided by a nurse generated an increased rate of quitting	++
Rigotti 2008	Effectiveness of hospital interventions initiated during hospital stay	33	Counselling initiated during hospitalization with follow up of at least 1 month increased long term smoking cessation	++
Van der Meer 2009	Effectiveness of smoking cessation interventions in people with COPD	5	Interventions including medications were effective	++

Review 2: Effectiveness of smoking cessation interventions in acute and maternity services

Wagena 2004	Effectiveness of behavioural interventions for people with COPD	5	Intensive behavioral support + NRT increased abstinence rates. Bupropion did not increase abstinence rates.	++
Wiggers 2003	Effectiveness of smoking cessation interventions in cardiovascular patients	12	No evidence of effectiveness for pharmacotherapy, self help materials, group, individual or telephone counseling. Limited evidence for doctor or nurse delivered advice	+

NARRATIVE SUMMARY

INTERVENTION INTENSITY

A range of interventions aimed at helping smokers in acute care settings stop smoking has been proposed. Advice by doctors and nurses during a hospital visit, possibly repeated and reinforced during the hospital stay (if applicable) and accompanied by leaflets, is by far the simplest and least expensive option which could be provided routinely on a large scale. Unfortunately, there is no evidence that such interventions work. Smokers in acute care have usually received strong encouragements to stop smoking on a number of previous occasions and the fact that they continue to smoke despite high motivation to stop suggests a high level of dependence and a need for more intensive treatment.

The next level of intervention which is still requiring modest resources is to reinforce the inhospital intervention by telephone calls over the first few weeks after discharge. This too was not shown effective.

For interventions with acute care patients to be effective, an extended support and stop smoking medication provided for over 4 weeks seem necessary. Face-to-face support may provide better results than support provided over telephone. Importantly, support alone without medications has only uncertain effects but it has good efficacy when provided together with smoking cessation medications.

PATIENT GROUPS

There is no a-priori reason to expect that smokers with different diagnoses would react differently to different interventions. We nevertheless analysed the main patient categories including patients with cardiovascular disease, respiratory disease, and general patient samples separately. The results broadly confirm the main findings. Only Intensity 5 interventions (extended face to face support) accompanied by medications were effective with patients undergoing surgery.

PHARMACOTHERAPY

NRT accompanied by extended multi-session support lasting over 4 weeks is effective in the acute services setting. A few small trials evaluated bupropion and varenicline accompanied by minimal support and did not find such treatments effective. NRT is known to be ineffective without support and follow-up and this is probably true for other stop-smoking medications as well.

PATIENT RELATIVES

Brief interventions (Intensity 1 and 2) with parents of hospitalised children did not show efficacy.

HOSPITAL STAFF

Bupropion with regular face-to-face support is an effective treatment for hospital staff.

IMPACT OF BACKGROUND OF STAFF DELIVERING THE INTERVENTIONS

We were unable to ascertain whether the background of the person providing the interventions affect outcomes, but given that extended support provided by staff other than doctors is effective, encouraging doctors to provide on-going telephone or face-to-face counselling sessions to smokers would not seem an economical approach. The professional background of stop-smoking advisors is likely to be of limited importance. The key ingredients of efficacy seem to be the length of support and inclusion of medications.

EVIDENCE STATEMENTS

Statements 1.1 to 1.5 concern non-surgical patients

ES 1.1: There is strong evidence from trials that validated self-reported abstinence rates that interventions with no follow-up (Intensity 1 and 2) are ineffective.

Two studies of level 1 intensity (Brandt et al 1997 [RCT +]; Papadakis et al 2011 [RCT +]), and five of level 2 intensity support (Chouinard et al 2005 [RCT ++]; Hajek et al 2002 [RCT ++]; Molyneux et al 2003 [RCT ++]; Nagle et al 2005 [RCT +]; Pederson et al 1991 [RCT +]) showed no effect. Pooled data from these studies confirm lack of effect: Intensity 1 OR=2.52 (95%CI: 0.86-7.40); Intensity 2 OR=0.96 (95%CI: 0.89-1.38)

ES 1.2: There is strong evidence from trials that validated self-reported abstinence rates that interventions delivered with telephone follow-ups for up to 4 weeks (Intensity 3) are not effective.

Six studies (Kim et al 2005 [RCT +]; Miller et al 1997 [RCT +]; Ortigosa et al 2000 [RCT +]; Rigotti et al 1994 [RCT ++]; Rigotti et al 1997 [RCT +]; Wiggers et al 2006 [RCT +]) showed no effect. Pooling these data give an odds ratio of 1.11 (95% CI: 0.89-1.38).

ES 1.3: There is strong evidence from trials that validated self-reported abstinence rates that interventions accompanied by on-going behavioural support for over 4 weeks in combination with smoking cessation medications are effective.

Of the eleven studies examining the efficacy of level 4 intensity interventions plus medication compared to usual care six showed a significant benefit (British Thoracic Society [RCT ++]; De Busk et al 1994 [RCT ++]; Feeney et al 2001 [RCT ++]; Miller et al 1997 [RCT +]; Quist-Paulsen et al 2003 [RCT +]; Taylor et al 1990 [RCT +]) and five did not (Chouinard et al 2005 [RCT ++]; Mosca et al 2010 [RCT +]; Rosal et al [RCT ++]; Smith et al 2011 [RCT +]; Wakefield et al 2004 [RCT ++]). When these studies are pooled there is evidence of a beneficial effect of this level of intervention (OR=1.65; 95%CI: 1.42-1.91). There were five studies examining level 5 intensity interventions with medication. Four showed a significantly positive effect (Borglykke et al 2008 [RCT +]; Hennrikus et al 2010 [RCT +];

Hilleman et al 2004 [RCT ++]; Mohiuddin et al 2007 [RCT ++]), and three did not (British Thoracic Society 1990 [RCT ++]; Lewis et al 2009 [RCT++]; Tonnesen et al 2006 [RCT ++]). When these studies are pooled there is evidence of a beneficial effect of this level of intervention (OR=1.87; 95%CI: 1.48-2.36).

ES 1.4: There is strong evidence that interventions with limited follow-up (Intensity 1-3) are not effective across non-surgical patient groups.

All interventions of intensity levels 1-3 were ineffective for patients with **cardiovascular disease** (Chouinard et al 2005 [RCT ++]; Hajek et al 2002 [RCT ++]; Pelletier et al 1998 [RCT -]; Miller et al 1997 [RCT +]; Ortigosa et al 2000 [RCT +]; Rigotti et al 1994 [RCT +]; Wiggers et al 2006 [RCT +]), **respiratory disease** (Brandt et al 1997 [RCT +]; Pederson et al 1991 [RCT +]), and **other groups of hospital patients** (Hennrikus, et al 2005 [RCT +]; Papadakis et al 2011 [RCT +]; Kim et al 2005 [RCT +]; Miller et al 1997 [RCT +]; Molyneux et al 2003 [RCT ++]; Nagle et al 2005 [RCT +]; Neuner et al 2009 [RCT -]; Rigotti et al 1997 [RCT +]; Schiebel et al 2007 [RCT -]; Steven et al 1997 [RCT]).

ES 1.5: There is strong evidence that interventions with medications and follow-up of over 4 weeks are effective across non-surgical patient groups.

For patients with **cardiovascular disease** 8 trials of interventions for intensity 4-5 showed a positive effect (De Busk et al 1994 [RCT ++]; Feeney et al 2001 [RCT ++]; Hennrikus et al 2010 [RCT +]; Hilleman et al 2004 [RCT ++]; Mohiuddin et al 2007 [RCT ++] Quist-Paulsen et al 2003 [RCT +]; Smith et al 2011 [RCT +]; Taylor et al 1990 [RCT +]) and 14 did not (Bolman et al 2002 [RCT -]; Carlsson et al 1997 [RCT -]; Rosal 1992 [RCT ++]; Chouinard et al 2005 [RCT ++]; Dornelas et al 2000 [RCT +]; Froelicher et al 2004 [RCT +]; Lacasse et al 2008 [RCT -]; Li et al 2008 [RCT -]; Miller et al 1997 [RCT +]; Mosca et al 2010 [RCT +]; Pedersen et al 2005 [RCT -]; Reid et al 2003 [RCT +]; Reid et al 2007 [RCT -]; Sivarajan et al 2004 [RCT -]). When these studies are pooled there is evidence of a beneficial effect of this level of intervention. Intensity 4 OR=1.54 (95%CI: 1.34-1.76); Intensity 5 OR=1.81 (95%CI: 1.42-2.32).

For patients with **respiratory disease** 2 trials of interventions for intensity 4-5 showed a positive effect (British Thoracic Society B 1990 [RCT ++]; Borglykke et al 2008 [RCT +]) and 2 showed no effect (British Thoracic Society A 1990 [RCT ++]; Tonnesen et al 2006 [RCT ++]). There was only one study of intensity 4 intervention (British Thoracic Society B 1990 [RCT ++]) that showed benefit (OR=1.78; 95% CI:1.16-2.74). Pooling the intensity 5 intervention studies also showed a beneficial effect (OR=1.50 95%CI: 1.11-2.02).

For **other non-surgical groups of hospital patients** 5 trials of interventions for intensity 4-5 showed a positive effect (Feeney et al 2001 [RCT ++]; Haug et al 2011 [RCT -]; Metz et al 2007 [RCT -]; Miller et al 1997 [RCT +]; Taylor et al 1996 [RCT +]) and 7 did not (Hasuo et al 2004 [RCT +]; Hennrikus et al 2005 [RCT +]; Horn et al 2008 [RCT -]; Lewis et al 2009 [RCT +]; Simon et al 2003 [RCT +]; Smith et al 2011 [RCT +]; Vial et al 2002 [RCT-]). Pooling the intensity 4 intervention studies also showed a beneficial effect (OR=1.60 95%CI: 1.38-1.84). However pooling the two Intensity 5 studies (Lewis et al 2009 [RCT +]; Vial et al 2002 [RCT-]) showed no significant effect (OR=1.43; 95%CI: 0.85-2.42).

ES 1.6: There is mixed evidence concerning the efficacy of brief interventions in patients

undergoing surgery.

Only one (Martucci et al 2010 [RCT +]) of three studies (Croghan et al 2005 [RCT +]; Martucci et al 2010 [RCT +]; Thomsen et al 2010 [RCT +]) investigating the efficacy of level 2-3 preoperative smoking cessation interventions was positive. Pooling data from the intensity 2 studies (Croghan et al 2005 [RCT +]; Martucci et al 2010 [RCT +]) showed a borderline benefit of this level of intervention (OR=1.97; 95%CI: 1.04-3.75). The one study of intensity 3 interventions (Thomsen et al 2010 [RCT +]) showed no effect (OR=1.42; 95%CI: 0.42-4.74).

ES 1.7: There is moderate evidence that in patients undergoing surgery smoking cessation interventions relying mostly on telephone contact (intensity 4) are not effective.

Two trials (Ratner et al 2004 [RCT +]; Simon et al 1997 [RCT -]) showed no effect of this level of intervention. Pooled data gives an odds ratio of 1.37 (95%CI: 0.83-3.27).

ES 1.8: There is strong evidence that in patients undergoing surgery intensive interventions (intensity 5) alongside nicotine replacement therapy are effective.

Two trials (Lindstrom et al 2008 [RCT ++]; Moller et al 2002 [RCT ++]) show a positive effect. Pooled data gives an odds ratio of 3.99 (95%CI: 1.83-8.70).

ES 1.9: There is weak evidence that stop smoking messages delivered under deep sedation are not effective.

One trial (Rodriguez et al 2007 [RCT -]) showed no effect (OR=0.82; 95%CI: 0.30-2.25)

ES 1.10: There is strong evidence that nicotine replacement treatment accompanied by extended support is effective in general hospital patients.

Only one (Tonnesen et al 2006 [RCT ++]) of the six trials (Campbell et al 1991 [RCT ++]; Campbell et al 1996 [RCT ++]; Hand et al 2002 [RCT ++]; Lewis et al 1998 [RCT +]; Tonnesen et al 2000 [RCT ++]; Tonnesen et al 2006 [RCT ++]) examining the efficacy of NRT showed a positive effect. However pooling these data showed a benefit of NRT (OR=1.52; 95% CI: 1.07-2.17).

ES 1.11: There is moderate evidence that bupropion and varenicline provided without face-to-face support are ineffective in acute care non-surgical patients

Bupropion: two trials showed no effect (Rigotti et al 2006 [RCT ++]; Simon et al 2009 [RCT +]). Varenicline: one trial showed no effect Steinberg et al 2011 [RCT +]). The odds ratios (95% CI) for bupropion and varenicline are 1.17 (0.67-2.87) and 0.64 (0.22-1.80) respectively.

ES 1.12: There is weak evidence that low intensity interventions with smoking parents of hospitalised children lack efficacy.

Three trials (Chan et al 2005, [RCT -]; Mahabee-Gittens et al 2008, [RCT -]; Ralston et al 2008 [RCT -]) have all negative results. Pooling these data show no significant effect of such interventions (OR=2.85; 95%CI: 0.92-8.81). There were no studies investigating the efficacy of bupropion or varenicline combined with face-to-face support in acute care patients

ES 1.13: There is moderate evidence that treatment of hospital staff with bupropion combined with regular face-to-face support is effective.

One high quality trial (Dalsgaro et al 2004 [RCT ++]) found a positive effect.

APPLICABILITY STATEMENTS

The NHS practice currently involves interventions at bed-side accompanied by medications and/or referrals to specialist stop-smoking service for treatment after discharge which combines extended face-to-face support with smoking cessation medications. The reviewed evidence confirms that this is likely to be the optimal approach. The high cost of such approach is mitigated by the fact that the NHS provides centrally funded stop-smoking serviceswhich are proactively recruiting smokers and have ample capacity to accept such referrals and to treat them without further costs and without any delays.

CHAPTER TWO: Smoking Cessation Interventions with Users of Maternity Services

INTRODUCTION

Most pregnant smokers in the UK are aware that smoking is unhealthy for their unborn child and many are receptive to stop-smoking encouragement and advice. However, there are several negative prognostic factors present as well, such as young age and living with smokers. Given the potentially serious negative health consequences of smoking for the mother and the child, a provision of help to pregnant smokers is considered an important priority.

A question arises as to what form should such provision take. The options range from oneoff brief routine interventions through written materials and phone calls to intensive faceto-face treatments accompanied by medications. Such options differ in the likelihood of success, reach, attractiveness to smoker, and cost.

Due to the importance and emotional appeal of the topic, large investments have been made in the clinical practice but also in research in this area. More randomised trials have examined stop-smoking interventions with pregnant women than with any other single group. Their results can inform the best practice in this field.

This chapter reviews the existing experimental literature. As with the studies from acute care, caution is needed in generalising the results of many of the studies to the UK setting. The NHS actively promotes free specialist multi session face-to-face stop-smoking treatments accompanied by nicotine replacement medications, and it employs specialist staff to provide it. Most of the existing trials were conducted in environments and with methods that were much less favourable to successful smoking cessation than the current UK routine practice.

Our brief was to review RCTs evaluating smoking cessation interventions and interventions aimed at facilitating temporary abstinence. We identified a large number of studies seeking to determine the efficacy of smoking cessation interventions delivered to users of maternity services. We did not identify any studies of interventions aimed at facilitating temporary abstinence. Although changes in cigarette consumption in women who failed to stop smoking are sometimes reported, there is a general consensus that such outcomes have limited value. Given the large volume of material to review, tight time limits, and questionable value of such information, we did not attempt to systematically review the impact of stop-smoking interventions on cigarette consumption. The review focuses on stopping smoking as the key indicator of efficacy.

STRUCTURE OF THE CHAPTER

We found 81 studies evaluating smoking cessation interventions with users of maternity services that had follow-up periods of at least 6 months. The studies are summarised in e.g. the contents of leaflets).

Were were unable to retrieve three relevant studies on time (Secker-Walker et al 1994 [RCT -]; Thornton et al 1997 [RCT +]; Valbo et al 1994 [RCT -]. For these studies, we used data extraction from the Cochrane review. This is noted in the table summarising the included studies.

Table 3. They cover four different topics, which are addressed in the five separate sections.

- Section 1: Efficacy of behavioural interventions delivered during pregnancy. This
 section concerns trials where study arms differed in the intensity of behavioural
 support.
- Section 1A: Efficacy of interventions based on incentives
- Section 1B: Efficacy of interventions targeting partners
- Section 2: Efficacy of behavioural interventions delivered post-partum
- Section 3: Efficacy of pharmacotherapies delivered during and/or after pregnancy.
 This section concerns trials where study arms received the same intensity of behavioural support, but differed in receiving or not receiving active pharmacotherapy.
- Section 4: Efficacy of interventions to prevent relapse

An interpretative summary of findings is provided at the end of each section, and narrative summary and evidence statements are at the end of the Chapter.

Note on data extraction and the quality of relevant studies

In this field, full ITT analysis was rarely provided. Most studies excluded women with miscarriage, those who left their current health service provider, and usually also at least some of the women not available for follow-up. As these different categories were usually merged, we only had an option to go along with the reported sample, or include the full original sample. We opted for including the full sample.

We were struck by the low quality of many of these studies, especially older ones. The denominators used to calculate success rates kept changing, key methodological details were not provided, validation results were not taken into account in calculating outcomes, comparison groups were clustered post-hoc, and many papers convey a sense of a strenuous effort to come up with positive results. The Cochrane review of this literature (Lumley et al. 2009 [Systematic Review +]) is also of a lower standard than other Cochrane reviews, with limited attention paid to methodological considerations specific to smoking cessation research and categorisation of studies in a way that is not useful for practical considerations (e.g. the contents of leaflets).

Were were unable to retrieve three relevant studies on time (Secker-Walker et al 1994 [RCT -]; Thornton et al 1997 [RCT +]; Valbo et al 1994 [RCT -]. For these studies, we used data extraction from the Cochrane review. This is noted in the table summarising the included studies.

TABLE 3: SUMMARY OF STUDIES INCLUDED IN CHAPTER 2

Albrecht et al 1998,	Participants: 84 teenage smokers
US US	Interventions: 8 didactic group sessions (TFS) or same with one-to-one non-smoking peer buddy (TFSB) (Intensity 5)
	Control procedure: Usual care (30 minute individual session with nurse). TFS program adapted by one developed by American Cancer Society.
	Outcomes: 4-6 weeks post intervention
	Validation: CO
	Quality: -
	Note: Study poorly reported, focus on cigs/day, results massaged. 5 quitters in TFS and UC groups combined (so estimate 2 and 3, though it is possible the actual figures not reported because all 5 were in UC). Unclear who carried out intervention.
Baric et al 1976, UK	Participants: 110 smokers, recruited at first antenatal visit (<20 weeks gestation) (I: n=63, C: n=47)
	Interventions: one-to-one counselling from senior medical student. Strong encouragement to quit, or reduce to <5 cigs/day (Intensity 1)
	Control procedure: Usual care (advice at discretion of the doctor)
	Outcomes: 11 weeks after baseline visit
	Validation: none
	Quality: -
Bauman et al 1983	Participants: 170 pregnant women, 79 current smokers, in 1 st or 2 nd trimester
USA	Interventions: CO breath test plus anti-smoking advice delivered by the regular health educators at ante-natal clinics (Intensity 1)
	Control procedure: Anti-smoking advice only
	Outcomes: Self reported abstinence 6 weeks after intervention/advice
	Validation: none
	Quality: -
Belizan et al	Participants: 532 smokers
1995, Latin America (4 countries)	Interventions: 4-6 home visits at 22, 26, 30 and 34 weeks gestation attended by social worker or nurse and support person, booklets, 'antismoking program'. Specially trained

	female social workers or obstetrics nurses delivered the intervention (intensity 5)
	Control procedure: Usual care provided by physicians and nurses
	Outcomes: 14 weeks post start of intervention (36 weeks of gestation)
	Validation: none
	Quality: -
	Note: Smoking one of a range of health behaviour interventions, no quit rates reported, figures below derived from a table in the paper
Bullock et al 1995, New Zealand	Participants: 131 women (50% smokers) with telephone access, single or with unemployed partner
Zedidila	Intervention: Introduction pack plus weekly telephone call to provide support by trained volunteer until 12 weeks postpartum. (Intensity 4)
	Control procedure: Introduction pack and publicly available educational material
	Outcomes: 34/40 weeks of gestation
	Validation: none
	Quality: -
Bullock et al	Participants: 695 smokers
2009, USA	Interventions: 1) Booklets alone; 2) Social support alone (weekly calls and a beep to provide 24-7 contact with nurse if needed); 3) Social support + booklet (Intensity 4)
	Control procedure: Usual care (pamphlet)
	Outcomes: 6 week post partum, PP
	Validation: Salivary cotinine
	Quality: +
Burling et al	Participants: 139 smokers
1991, US	Interventions: Educational program by clinic nurse, personal letter from Chief of the Prenatal Clinic recommending quitting, CO feedback and 'Why Start Life Under a Cloud' booklet. Clinic nurse provided advice regarding health behaviours (including smoking).
	(Intensity 2)
	Control procedure: Usual care by nurse
	Outcomes: 34 weeks of gestation (not clear how long after intervention), not clear how smoking status established
	Validation: unclear (CO was measured by no mention of use to validate self-reports)
	Quality: -
	Note: Poorly reported, only % with little info on how calculated.
Cinciripini et al 2000, US	Participants: 82 smokers

	Interventions: Usual care with physician, mailed materials (Quit Calendar and Tip Guide) and 6 videos (Intensity 4)
	Control procedure: Usual care with physician and mailed materials only
	Outcomes: 4-5 post TQD and 1M post-partum, not clear how asked
	Validation: salivary cotinine at both time points
	Quality: +
	Note: Intervention to get staff involved had no effect on staff behaviour. Badly reported, figures do not tally.
Coleman et al 2012,	Participants: 1,050 smokers
UK	Interventions: 4 weeks nicotine patch 15mg/16 hours (plus another 4 weeks if abstinent one month after quit date) plus midwife counselling at baseline and 3 FU telephone calls (QD, 3 days post quit and at 4 weeks). 'Research midwife' specified, trained to provide behavioural support according to national standards (Intensity 3)
	Control procedure: As above but placebo patch
	Outcomes: Sustained abstinence, but allowing <5 cigs on up to 5 occasions
	Validation: CO or salivary cotinine
	Quality: ++
Cope et al	Participants: 280 smokers
2003, UK	Interventions: Feedback on urine cotinine test, leaflet, quit-date set, procedure repeated at each visit up to delivery (number of visits not given) with reinforcement of advice. Counselling about smoking in pregnancy from hospital midwife and obstetrician as part of usual care (Intensity 5)
	Control procedure: Routine counselling from doctor or midwife
	Outcomes: 36 weeks; not clear how asked
	Validation: not matched to self-report so classified as none (colourimetry)
	Quality: -
	Note: 'Validated' N larger than self-reported, and write-up unclear. It was also unclear who carried out intervention.
De Vries et	Participants: 328 smokers
al 2006, Netherlands	Interventions: Video, self-help guide, booklet on effects of remaining smoke free post-delivery, booklet for partners (see note below), monthly sessions with MWs providing brief health counselling (who discussed smoking at 3 and 8 months gestation). MW trained based on work with MIS protocol, dedicated 10mins of consultation to smoking cessation (Intensity 5)
	Control procedure: Usual care from MW
	Outcomes: 6 weeks post intervention (PP) and 6 weeks post-partum (PP at both time points)
L	ı

	Validation: Only 7 urine samples available post-partum, not taken into account
	Quality: -
	Note: Cluster randomised, no Ns given. Partner intervention is reported as having no effect, but no figures, % or Ns are provided.
Donatelle et al 2000, US	Participants: 309 smokers
ui 2000, 03	Interventions: Advice (delivered by WIC program or research staff) and self-help kit, designated supporter, monthly incentives for validated abstinence to both (\$50 for first and last quit month and \$25 for additional quit months), monthly phone calls for 10 months including 2M post-partum (intervention delivered by trained program or research staff) (Intensity 5).
	Control procedure: As above but no designated support. Brief intervention (Intensity 1 and 2) delivered by trained WIC program or SOS program research staff.
	Outcomes: 7-day PP at 8M gestation and 2M post-partum
	Validation: Salivary thiocyanate at all time points
	Quality: +
Dornelas et	Participants: 105 smokers
al 2006, US	Interventions: 1.5 hour counselling session and bi-monthly phone follow-up during pregnancy and monthly phone FU for 6 months post-delivery, conducted by a masters prepared mental health counsellor (Intensity 4)
	Control procedure: Usual care (standard cessation advice from a HCP)
	Outcomes: 7-day PP at delivery and 6M post-partum
	Validation: CO at all time points
	Quality: +
Dunkley et	Participants: 100 smokers
al. 1997, US	Interventions: Intervention midwives were trained to assess stage of change and provided a behavioural intervention (few details on intervention reported) (Intensity 1)
	Control procedures: Usual care
	Outcomes: 11-18 w and 37 w
	Validation: none
	Quality: -
	Notes: Includes care providers' views, include in review 3
Ershoff et al	Participants: 242 smokers
1989, US	Interventions: Advice from health educator, leaflet and first of 8 booklets, others mailed weekly. (Intensity 4)
	Control procedure: Advice and leaflet only from health educator

Review 2: Effectiveness of smoking cessation interventions in acute and maternity services

	Outcomes: Continuous abstinence from week 20 to delivery
	Validation: Urinary cotinine
	Quality: ++
Ershoff et al	Participants: 171 recent quitters
1995, US	Interventions: Advice from health educator, leaflet and 4 booklets with remaining 4 mailed at weekly intervals (Intensity 3) Intervention given during pregnancy
	Control procedure: 1 page tip sheet and behavioural technique for avoiding relapse
	Outcomes: 7-day PP during 3 rd trimester
	Validation: Cotinine
	Quality: +
Ershoff et al	Participants: 390 smokers
1999, US	Interventions: Booklet and 4-6 weekly proactive MI counselling sessions over phone with nurse (Intensity 4)
	Control procedure: 1) Tailored booklet; 2) Booklet plus access to automated phone messages, both by prenatal care providers (Intensity 1-2)
	Outcomes: 7–day PP at 34 weeks
	Validation: Urinary cotinine
	Quality: +
	Note: Very few phone messages were accessed, control procedure merged
Gielen et al	Participants: 391 smokers
1997, US	Interventions: Booklet, 2 letters of encouragement mailed 1-2 weeks after first visit, baseline session with peer advisor, advice at each pre-natal visit from RNs and MDs (Intensity 5)
	Control procedure: Usual care from nurse
	Outcomes: 7-day PP at third trimester
	Validation: Salivary cotinine
	Quality: +
	Note: Documents high misreport rate, salivary failures 7 (37%) in I and 10 (48%) in C.
Hajek et al	Participants: 871 smokers
2001 A, UK	Interventions: Baseline session with MW, tailored booklet ('How to stop smoking for good' or 'How to stay off smoking for good'), CO feedback plus invitation to pair with another pregnant smoker (Intensity 1)
	Control procedure: Usual care from MW
	Outcomes: 3M continuous abstinence at delivery and continuous abstinence 6M post-

	delivery
	Validation: CO
	Quality: ++
	Note: Cluster randomised
58 et al	Participants: 249 recent ex-smokers
2001 B, UK	Interventions: Baseline session with MW, tailored booklet ('How to stop smoking for good' or 'How to stay off smoking for good'), CO feedback plus invitation to pair with another pregnant smoker. (Intensity 1)
	Control procedure: Usual care from MW
	Outcomes: 3M continuous abstinence at delivery and continuous abstinence 6M post-delivery
	Validation: CO
	Quality: ++
	Note: Cluster randomised; MWs had difficulty recruiting pregnant women
Hannover et	Participants: 338 smokers
al 2009 A, Germany	Interventions: Counselling in mothers home by trained counsellor + FU calls (4 and 12 weeks). Four counsellors were trained and supervised by a member of the Motivational Interviewing Network of Trainers. (Intensity 4)
	Control procedure: Usual care and self help material for each parent.
	Outcomes: 24 month sustained abstinence
	Validation: None
	Quality: -
Hannover et al 2009 B,	Participants: 304 ex- smokers, post-partum women who were abstinent for 4 weeks at baseline
Germany	Interventions: as above.
	Control procedure: as above
	Outcomes: 24 month sustained abstinence since birth of baby
	Validation: None
	Quality: -
Hartman et al 1996, US	Participants: 207 smokers
	Interventions: Advice and goals by doctors at each ante-natal visit, letter of support from physician and monthly postcards, CO feedback, volunteer counsellors (Intensity 5)
	Control procedure: Standard care by doctor
	Outcomes: Abstinence (unspecified) at end of pre-natal care

	Validation: CO
	Quality: +
Hegaard et	Participants: 647 smokers
al 2003, Denmark	Interventions: MW counselling at prenatal visit, CO, offer of a smoking cessation program of 9 one-to-one or group sessions over 14 weeks chaired by MW plus offer of NRT (Intensity 5)
	Control procedure: Usual care by MW
	Outcomes: Abstinence at 37 weeks (not clear if PP or cont)
	Validation: salivary cotinine
	Quality: +
	Note: Over 50% misreport rate - self-reported 14.4% (N=47) vs. 5% (16); validated 7% vs. 2.2%
Heil et al	Participants: 82 smokers
2008, US	Interventions: Incentives contingent on abstinence (up to \$1,180) for up to 24w post-partum, incremental, re-set after lapses. Visits daily for days 1-5, 2 nd week twice weekly visit, week 3-7 once a week, biweekly until delivery (Intensity 5)
	Control procedure: Incentives to attend (\$15 per visit antepartum and \$20 per visit postpartum), non-contingent on abstinence
	Outcomes: Sustained abstinence at 28w or above; 7-day PP at 12 w and 24 w post partum.
	Validation: Urine cotinine
	Quality: +
	<i>Note:</i> Cluster randomised, cont. abstinence data collected but not reported for post-partum period. Unclear who provided the intervention (paper states 'clinic staff')
Higgins et al	Participants: 53 smokers
2004, US	Interventions: As in Heil (Intensity 5)
(pilot study for Heil et al. 2008)	Control procedure: Incentives to attend (\$11.50 per visit antepartum and \$20 per visit postpartum), non-contingent on abstinence.
	Outcomes: As in Heil, but PP only
	Validation: As in Heil
	Quality: -
	<i>Note:</i> Only partially randomised, the rest assigned 'as consecutive admissions' – not explained. Unclear who provided the intervention, possibly study staff in obstetric clinic.
Higgins et al	Participants: 166 smokers
2010, USA	Interventions: Abstinent contingent vouchers (\$35) – visits daily for 5 days, twice weekly in week 2 (for 7 weeks), then weekly for 4 weeks, every other week until delivery.

	Postpartum visit once weekly for the first 4 weeks then every other week to 12 weeks (Intensity 5)
	Control procedure: As above + non-contingent vouchers (\$35)
	Outcomes: end of pregnancy and 24 weeks post-partum, PP
	Validation: CO validated and urinary cotinine
	Quality: +
	Notes: Unclear who provided intervention
Hjalmarson et al 1991,	Participants: 653 smokers
Sweden	Interventions: Self-help manual delivered by obstetrician (Intensity 1)
	Control procedure: Usual care (information sheet from doctor)
	Outcomes: Continuous abstinence end-of-pregnancy and 8w post-partum
	Validation: Blood thiocyanate at all time points
	Quality: +
Hotham	Participants: 40 smokers
et al 2006, Australia	Interventions: 5 min counselling, quit brochure, set QD, 2 min supportive counselling given at all antenatal visits + Nicotine patches . Researchers officers were midwives who had undergone training with Quitline Staff (Intensity 4)
	Control procedure: As above but no offer of free NRT
	Outcomes: last antenatal visit
	Validation: CO and salivary cotinine
	Quality: ++
	Note: No data provided for post partum outcomes
Johnson	Participants: 254 ex-smokers
2000, Canada	Interventions: RP counselling in-hospital, self help materials, 8 telephone calls by the nurse who initiated counselling in-hospital (Intensity 4)
	Control procedure: Usual care
	Outcomes: 6 months post partum (not clear if PP or cont)
	Validation: CO validated
	Quality: +
Kapur et al	Participants: 30 smokers
2001, Canada	Interventions: Nicotine patch (daily, 18-hour patch 15mg for 8 weeks, 10mg for next 2 weeks and 5mg for last 2 weeks), 4 counselling sessions at baseline, 1, 4 and 8 weeks provided by the Motherisk Program plus weekly telephone contact with researcher

	(Intensity 5)
	Control procedure: Placebo gum, same support
	Outcomes: Abstinence in 2nd Trimester (not clear if PP or cont)
	Validation: Serum thiocyanate
	Quality: +
	Note: Study stopped when rapid foetal movement occurred 3h after stopping smoking in a woman on placebo.
Kendrick et	Participants: 5572 smokers
al 1995, USA	Interventions: Different "models" and focus in each state but all used counselling + written materials (Colorado intervention: 5-minute counselling sessions by the nurse, 8 brochures for pregnant smokers and 1 brochure for postpartum women; Maryland intervention: brief counselling with self-help materials; Missouri intervention: written materials plus emphasis on being a lifetime ex-smoker) (Intensity 1)
	Control procedure: Usual care
	Outcomes: Questionnaire at 8 month of pregnancy at 6-12 week post-partum visit (data for this not included). Not clear if PP or continuous.
	Validation: Urine cotinine
	Quality: -
	Note: Cluster randomised (prenatal clinics across 3 states). ITT cannot be calculated as total Ns for intervention and control were not reported. Unclear who provided intervention
Lawrence et	Participants: 918 smokers
al 2003, UK	Interventions: a) 6 TTM based self help manuals) b) TTM self help manual and support from MW + sessions with an interactive computer programme giving tailored SC advice (both conditions delivered by MW and had 3 face to face sessions to discuss manual) (Intensity 5)
	Control procedure: Standard care delivered by MW
	Outcomes: 28-30 week and 10 day postpartum continuous abstinence
	Validation: Urine cotinine
	Quality: +
	Note: Cluster randomised
Lilley et al	Participants: 151 smokers
1986, UK	Interventions: Individual counselling from doctor and leaflets directed at patient and partner, FU at 4 weeks at home, letter reinforcing advice to stop smoking 2 weeks after first visit (Intensity 4)
	Control procedure: Usual care
	Outcomes: 6 weeks after intervention (not clear if PP or cont)

Review 2: Effectiveness of smoking cessation interventions in acute and maternity services

	Validation: None
	Quality
	Quality: -
Loeb et al 1983, US	Participants: 963 smokers
1303, 03	Interventions: Letter of invitation, group meeting with short information session by physician, individual session with trained smoking counsellor, 6 weekly group sessions and follow up groups and calls (Intensity 5)
	Control procedure: Usual care
	Outcomes: Late pregnancy (not clear if PP or cont)
	Validation: Cord blood thiocyanate
	Quality: +
Lowe et al	Participants: 217 smokers
1998, a Australia	Interventions: 1 session with MW and self-help manual, signed contract to stop smoking between participant and partner and between participant and quit-smoking friend (Intensity 1)
	Control procedure: Manual alone
	Outcomes: 20 week antenatal visit, PP
	Validation: Urinary cotinine
	Quality: +
Lowe et al	Participants: 108 smokers
1998, b Australia	Interventions: 1 session with MW and self-help manual (Intensity 1)
	Control procedure: Usual care
	Outcomes: 20 week antenatal visit, PP
	Validation: Urinary cotinine
	Quality: +
	Note: Cluster randomised
Lowe et al	Participants: 78 pregnant ex-smokers
1997, Australia	Interventions: 10 minute counselling with health educator, RP materials, materials to enhance social support, chose "buddy". Reinforcement at routine visits by clinic staff (Intensity 5)
	Control procedure: Usual care including nurse advice
	Outcomes: Continued abstinence at end of pregnancy
	Validation: Saliva thiocyanate
	Quality: - (analysis does not include LTF as greater in control group)

Macarthur et al	Participants: 982 smokers
1987, UK	Interventions: Health education from obstetrician about smoking at clinic visit plus leaflet (or delivered by MW if overlooked by obstetrician) (Intensity 1)
	Control procedure: Usual care (routine advice)
	Outcomes: At delivery smoking status noted
İ	Validation: urinary cotinine obtained for some of the women but later abandoned
	Quality: -
Malchodi et	Participants: 142 pregnant smokers
al 2003, US	Interventions: usual care + peer-led smoking cessation programme from the clinic HCPs and smoking cessation counselling from lay community health outreach workers (8 face to face contacts) (Intensity 5)
	Control procedure: Usual care by doctors and nurses which included regular advice at each prenatal visit
	Outcomes: 36 week gestation
	Validation: CO and urinary cotinine, not clear if cont or PP
	Quality: +
Mayer et al 1990,	Participants: 219 smokers
USA	Interventions: A: 1 session (20 mins) and booklets on behavioural strategies plus contract with quit date; B: 1 session (10 mins) and booklets on risk to baby (both by health educator) (Intensity 1)
	Control procedure: Usual care (written materials plus clinic attendance)
	Outcomes: Abstinence at last month of pregnancy (not clear if PP or cont)
	Validation: No (partial, results not taken into account)
	Quality: -
	Note: Poorly reported study. Interventions did not differ but better than UC
McBride et	Participants: 897 (mixed smokers and recent quitters)
ur 1999, USA	Interventions: 1) Booklet plus pre-partum intervention: self-help booklet, mailed an RP kit, 3 pre-partum calls and a personalised letter; 2) Same plus 3 counselling calls within the first 4 months post-partum and newsletters at 2, 6 and 12 weeks post-partum (both Intensity 4)
	Control procedure: Self-help booklet only
	Outcomes: 7-day PP at 28 weeks of pregnancy and 12 months postpartum (longest F-U)
	Validation: Saliva samples (not consistent, outcomes based on self-reports)
	Quality: -

Ma Dudala	Doublein mate. 420 au amaliana at 2014 - francourant during francourant
McBride et al b 1999, US	Participants: 438 ex-smokers at 28W of pregnancy (mixture of smokers and ex-smokers at baseline, all received intervention, see McBride et al 1999a)
	Interventions: 3 counselling calls within the first 4 months post-partum and newsletters at 2, 6 and 12 weeks post-partum (Intensity 4)
	Control procedure: Prenatal intervention or prenatal routine care – nothing post partum, so merged
	Outcomes: 7-day PP 12 months postpartum
	Validation: Inconsistent and not taken into account
	Quality: -
McBride et al 2004, US	Participants: 316 ex-smokers
	Interventions: 1) 3 counselling calls in pregnancy; 3 postpartum, monthly. Motivational Interviewing. Late pregnancy RP kit. 2) Partner assisted – as 1 plus advice to use partner as coach + 6 calls to partner + cessation support for smoking partners (Intensity 4)
	Control procedure: Usual care (provider advice and mailed pregnancy specific S-H)
	Outcomes: 7-day PP at 28 weeks and 12 month postpartum
	Validation: Saliva cotinine
	Quality: +
	Notes: Combined interventions 1 and 2 versus control for analysis. Unclear who provided intervention
McLeod et al 2004, New Zealand	Participants: 297 smokers at time of conception
	Interventions: 1) Smoking Education Group: education and support for cessation and reduction by MW; 2) Breast-feeding Group: education and support for breast feeding women who smoked by MW; 3) Combined Group: MW implemented smoking education and breast-feeding programmes (Intensity 4)
	Control procedure: Usual care by MW
	Outcomes: 36 weeks gestation and 4 months post partum (not clear if PP or cont)
	Validation: Serum cotinine (not clear if all data is validated or takes into account positive results)
	Quality: +
	Note: Cluster randomised
Moore et al 2002, UK	Participants: 1527 smokers
	Interventions: Usual care plus first of 5 booklets provided by MW, remaining 4 mailed to women (Intensity 1)
	Control procedure: Usual care only by MW
	Outcomes: 7-day PP at smoking status at the end of the 2 nd trimester, PP
	Validation: Urinary cotinine

Review 2: Effectiveness of smoking cessation interventions in acute and maternity services

	Quality: +							
	Note: Cluster randomised							
Marassa at								
Morasco et al, 2006	Participants: 33 ex-smokers							
	Interventions: individual counselling, 90 minutes psychotherapy session and bimonthly phone calls from mental health counsellors (Intensity 4) Intervention given during pregnancy.							
	Control procedure: Usual care							
	Outcomes: 7-day PP at end of pregnancy and 6 month post partum							
	Validation: CO validation							
	Quality: +							
O'Connor et	Participants: 224 smokers							
al 1992, Canada	Interventions: Usual care plus a 20 minute one-to-one session with a public health nurse and a telephone FU (Intensity 3)							
	Control procedure: Usual care (included brief intervention (Intensity 1 and 2) from MW + 2 hour group session by research nurse plus 1 follow up session)							
	Outcomes: 7-day PP at 36 weeks gestation and 6 weeks postpartum, PP							
	Validation: Urinary cotinine							
	Quality: +							
Oncken et al	Participants: 194 smokers							
2008, US	Interventions: Individual counselling and 6 week treatment with nicotine gum (Intensity 5)							
	Control procedure: Same support with placebo gum							
	Outcomes: 7-day post-partum at 32-34 weeks of gestation and 6-12 weeks postpartum							
	Validation: Urinary cotinine and CO validated at both time points							
	Quality: +							
Panjari et al	Participants: 732 smokers							
1999, Australia	Interventions: Usual care plus 4 counselling sessions with same MW (first session 25 mins included video, subsequent sessions brief between 5-10 mins) up to 28w, booklets (Intensity 5)							
	Control procedure: Usual care							
	Outcomes: Abstinence at 34-36 weeks (not clear if PP or cont)							
	Validation: Urinary cotinine							
	Quality: +							
	Note: N kept changing in the report, N randomised and evaluable used for data							

Review 2: Effectiveness of smoking cessation interventions in acute and maternity services

	extraction.						
Patten et al	Participants: 35 smokers						
2010, USA	Interventions: counselling at baseline based on the 5A's, video + FU calls at 1, 2, 4 and 6 weeks by a female counsellor (Intensity 4)						
	Control procedure: Brief intervention (Intensity 1 and 2) based on the 5A's by a female counsellor and 4 pregnancy brochures						
	Outcomes: ≥ 60 days post randomisation (not clear if PP or cont)						
	Validation: Salivary cotinine						
	Quality: +						
	Note: \$25 gift certificate after each assessment						
Pbert et al	Participants: 392 smokers						
2004 A, USA	Interventions: Aimed at staff – to provide 4A support and booklets, elicit commitment to quit (Intensity 2)						
	Control procedure: usual care (no training)						
	Outcomes: 7-day PP pre-delivery (mixed with 1-M post-deliver 30-days) and 6M post-partum 7-day PP						
	Validation: Salivary cotinine, but inconsistent						
	Quality: -						
	Note: Cluster randomised. Unclear who provided intervention						
Pbert et al	Participants: 158 ex-smokers						
2004 B, US	Interventions: Aimed at staff – to provide 4A support and booklets, elicit commitment to maintain abstinence (Intensity 1)						
	Control procedure: usual care (no training)						
	Outcomes: 7-day PP pre-delivery (mixed with 1-M post-deliver 30-days) and 6M post-partum						
	Validation: Salivary cotinine at pre-delivery, not used consistently						
	Quality: -						
	Note: Same paper as above. Results strange, no effect 6M after intervention, but another 6M later there was an effect						
Petersen et	Participants: 1,439 current and recent smokers (quit in previous 3 months)						
al 1992 US	Intervention: Pregnancy-specific self-help manual, audiotape on safe aerobic exercise. (Intensity 1)						
	Control procedure: Routine obstetric care, mailed list of community-based smoking cessation resources and pregnancy-related materials						
	Outcomes: Mid pregnancy and 6 month postpartum (not clear if PP or cont)						

Review 2: Effectiveness of smoking cessation interventions in acute and maternity services

	Validation: Validation inconsistent						
	Quality: -						
Polanska et al 2004,	Participants: smokers or recently quit (within the month)						
USA	Interventions: 4 home visits by MW (with offer of extending to further 5 visits if not successfully abstinent on fourth visit) plus written materials and final visit post-delivery.						
	(Intensity 3)						
	Control procedure: Standard written materials about the health risks of smoking on the foetus plus MW home visit post-delivery						
	Outcomes: Smoking status shortly after delivery (not clear it PP or cont)						
	Validation: None						
	Quality: -						
	Note: Cluster randomised, data difficult to extract						
Pollak et al 2007, USA	Participants: 181 smokers						
2007, 03A	Interventions: CBT provided by support specialists (five face-to-face visits and one via telephone 48 hours after quit date) plus quit kit plus NRT (patch, lozenge or gum) (Intensity 5)						
	Control procedure: Same support but no NRT						
	Outcomes: 7-day PP at 7 weeks post randomisation and 3 months postpartum						
	Validation: salivary cotinine at all time points (paid \$10 for each sample)						
	Quality: +						
Ratner et al,	Participants: 251 post partum ex-smokers						
2000	Intervention: Counselling session in hospital by trained nurse counsellors + 8 telephone (weekly for 1 month and biweekly for 2 months) (Intensity 4)						
	Control procedures: Usual care						
	Outcomes: Continuous abstinence at 12 months post partum						
	Validation: CO validation only for those interviewed in person						
	Quality: -						
Reading et	Participants: 129 smokers						
al 1982, UK	Interventions: Real-time ultrasound high feedback (mothers could see image) (Intensity 1) (unclear who carried out intervention)						
	Control procedure: low feedback						
	Outcomes: asked at 16 week ultrasound appointment if any health behaviours have changed since the last visit						
	Validation: None						
L							

	Quality: -							
	Note: No baseline details given on smoking status							
	-							
Reitzel 2010, US	Participants: 251 ex-smokers							
	Interventions: 3 clinic visits (30-33 weeks pregnant, week 8 and 26 postpartum) and given incentives (\$40) at each visit, self help materials, 5-10 mins of RP counselling and either a) 6 telephone calls or b) all of the above plus 2 in-person counselling sessions (Intensity 5). Research personnel with Tobacco Treatment Specialist (TTS) training provided the brief intervention (Intensity 1 and 2) (usual care). Master's or doctoral-level couselors received MI, TTS and MAPS/MAPS+ protocol training							
	Control procedure: Usual care							
	Outcomes: Continuous abstinence at 26 weeks post partum							
	Validation: CO validated							
	Quality: ++							
Rigotti et al	Participants: 442 smokers							
2006, US	Interventions: Proactive telephone counselling (delivered by a trained counsellor) during pregnancy and over 2-months post-partum (mean of 5 calls totalling 68 minutes) + targeted self-help materials (Intensity 4)							
	Control procedure: One brief counselling call by trained counsellor+ self-help material							
	Outcomes: Self-reported abstinence (7-day pp) at the end of pregnancy and 3-months post partum. Sustained abstinence (abstinent at end of pregnancy and 3-months)							
	Validation: Salivary cotinine							
	Quality: +							
	Note: Authors excluded 21 women from analyses because they miscarried							
Ruger et al,	Participants: 57 ex-smokers							
2008	Interventions: Motivational Interviewing at home visits (average 3) with self-help materials (Intensity 5) Intervention given during pregnancy							
	Control procedure: Usual care							
	Outcomes: 6 months postpartum							
	Validation: none							
	Quality: -							
	Note: Timing of home visits and who provided intervention is not clear							
Secker-	Participants: 600 smokers							
Walker et al 1994, US	Interventions: Session with a trained health educator. Follow-up at 2 nd antenatal clinic, 36 week and 6 week post-partum (Intensity 5)							
	Control procedures: Usual care							

	Outcomes: 36 weeks' gestation (not clear if PP or cont)						
	Validation: Cotinine validated in only a subsample						
	Quality: -						
	Notes: Lumley data extraction used as paper could not be accessed.						
Secker-	Participants: 175 ex-smokers						
Walker et al 1995, US	Intervention: Individual counselling with health educator. Follow-up at 2 nd prenatal visit, 36w and 6w postpartum plus booklet (intensity 5)						
	Control procedures: Usual care						
	Outcomes: 36 week pregnancy and 6w postpartum (not clear if PP or cont)						
	Validation: Cotinine only at 36w pregnancy						
	Quality: +						
Secker- Walker et al	Participants: 60 smokers						
1997, US	Interventions: Brief intervention from obstetrician/MW and tip-sheet plus a video-tape showing the experience of 4 female smokers going through the quitting process (n=30) (Intensity 1)						
	Control procedure: Brief intervention (Intensity 1 and 2) from an obstetrician/MW and tip-sheet only (n=30)						
	Outcomes: Self-reported smoking status at 36 weeks (not clear if PP or cont)						
	Validation: CO						
	Quality: +						
Secker-	Participants: 116 ex-smokers						
Walker et al 1998, US	Interventions: Structured intervention from physician, individual counselling from nurse at 1 st , 2 nd , 3 rd , 5 th and 36w prenatal visits (Intensity 5)						
	Control procedure: Brief intervention (Intensity 1 and 2) from physician						
	Outcomes: Sustained abstinence from the 2 nd prenatal visit to 36w of pregnancy and 1 year postpartum						
	Validation: CO and urine cotinine at 36w						
	Quality: ++						
Severson et	Participants: 1026 mothers who were ex-smokers						
al (1997)	Intervention: Information pack including a letter from paediatrician and extended support (counselling plus FU at 2, 4 and 5m visits by paediatricians) and materials (Intensity 5)						
	Control procedures: Information pack only						
	Outcomes: Sustained abstinence at 12 months (PP at 6 and 12month)						
L	1						

Review 2: Effectiveness of smoking cessation interventions in acute and maternity services

	Validation: None							
	Quality: -							
Sexton et al	Participants: 935 smokers recruited from 52 obstetric providers							
1984, US	Interventions: At least one face-to-face visit with a trained advisor (one had experience in pregnancy counselling one with experience in smoking intervention) + monthly phone calls and mail contacts (included homework assignments) (Intensity 4)							
	Control procedure: Usual care (not specified)							
	Outcomes: 8 th month of pregnancy (not clear if PP or cont)							
	Validation: None							
	Quality: -							
Solomon et	Participants: 171 smokers recruited from a large obstetric practice							
al (2000), US	Interventions: Brief cessation advice from an obstetrician/midwife + written materials, plus telephone support delivered by an ex-smoker on a weekly basis (n=77) (Intensity 4)							
	Control procedure: Brief cessation advice from an obstetrician/MW + written materials at first 3 prenatal visits (n=74)							
	Outcomes: 7 day PP at week 34							
	Validation: Urinary cotinine							
	Quality: +							
	Note: Only 53% of women in the intervention group actually received the calls. Those who did receive calls had 13 on average.							
Stotts et al (2002), US	Participants: 269 women smoking in week 28 of pregnancy.							
(2002), 03	Interventions: Stage of Change-based personalized feedback letter and two sessions of MI delivered via telephone by trained counsellors and Nurse-educators within weeks 28-30 of pregnancy (Intensity 4)							
	Control procedure: Usual care							
	Outcomes: 34 weeks post partum (not clear if PP or cont)							
	Validation: Urinary cotinine at week 34, not with all self-reported abstainers							
	Quality: -							
	Note: Mixed non-smokers and light smokers in outcome measures. Urine samples only available for 175 women							
Strecher et	Participants: 173 smokers recruited from two obstetric clinics							
al (2000), US	Interventions: Series of tailored computer generated messages based on answers to questionnaires, sent through the mail (one after each prenatal visit) (n=88) (Intensity 1)							
	Control procedure: Self-help guide to quitting smoking (n=85)							
	Outcomes: 24 weeks gestation and 12 weeks post partum (not clear if PP or cont)							

	Validation: urinary cotinine						
	Quality: -						
	Note: There appear to be a number of errors in this paper, the numbers do not tally. Unsure who provided intervention.						
Tappin et al	Participants: 100 smokers						
(2000), UK	Interventions: MI (2-5 sessions, time over which these occurred is not stated) delivered at women's homes by a MW (Intensity 5)						
	Control procedure: Usual care						
	Outcomes: late pregnancy (not clear if PP or cont)						
	Validation: Serum cotinine						
	Quality: +						
Tappin et al	Participants: 762 smokers						
(2005), UK	Interventions: MI (2-5 sessions of 30 minutes) delivered at women's homes by a MW (n=351) (Intensity 5)						
	Control procedure: Usual care (advice from MW plus booklet providing information on smoking in pregnancy n=411)						
	Outcomes: Quitting defined as self report plus cotinine concentrations of < 13.7 ng/ml serum or < 14.2 ng/ml saliva at 36 weeks (not clear if PP or cont)						
	Validation: Plasma or salivary cotinine						
	Quality: +						
Thornton et	Participants: 418 pregnant women currently smoked or had recently quit						
al 1997, UK	Intervention: Routine advice from MW and obstetricians plus one-to-one counselling by a trained facilitator, invited to join a stop smoking support group, partner invited, CO monitoring (Intensity 5)						
	Control procedure: Routine prenatal advice						
	Outcomes: At delivery and 3 months postpartum (not clear if PP or cont)						
	Validation: CO						
	Quality: +						
	Notes: Lumley data extraction used as paper could not be accessed. Timing of intervention is not clear.						
Tsoh et al	Participants: 42 smokers						
2010, US	Interventions: 15 minute Video Doctor program (designed to simulate discussion with a prenatal HCP) + provider cueing sheet and educational worksheet for participant (Intensity 3)						
	Control procedure: Usual care						

	Outcomes: 30 day abstinence at 2 month FU						
	Validation: None						
	Quality: -						
	Note: All participants received gift cards at baseline, 1 and 2 months FU (\$30, £40 & \$50)						
Valbo et al	Participants: 200 smokers						
1991, Norway	Interventions: (I1) Smoking cessation group of 6 x 2hr sessions over 5 weeks delivered by a Clinical Psychologist (n=50) (Intensity 5); (I2) Information delivered from a doctor during a 1-hour session (Intensity 1); (I3) Pamphlet on risks of smoking and advice to quit (n=50) (Intensity 5)						
	Control procedure: No advice (n=50)						
	Outcomes: 7-day PP at 12 months post partum						
	Validation: None						
	Quality: -						
Valbo et al	Participants: 112 pregnant smokers						
1994, Norway	Interventions: Self-help manual for 10-day program. 2 week reminder, 32 week scan + reinforcement by obstetrician or MW (Intensity 5)						
	Control procedure: Information and encouragement to quit plus pamphlet by obstetrician or MW						
	Outcomes: Late pregnancy (not clear if PP or cont)						
	Validation: None						
	Quality: -						
	Notes: Lumley data extraction used as paper could not be accessed.						
Valbo et al 1996,	Participants: 158 smokers						
Norway	Interventions: Two hypnosis sessions (45 minutes each) over 2 weeks delivered by anaesthesiologist (n=52) (Intensity 3)						
	Control procedure: Routine care (n=78)						
	Outcomes: Continuous abstinence from 'quit day' at delivery.						
	Validation: None						
	Quality: -						
	Note: 80 women were randomised to the intervention, but only 52 participated (13 did not get an appointment in time and 15 did not attend).						
Van't Hof et	Participants: 287 mothers identified as non-smokers at time of delivery						
al 2000, US	Interventions: nurse counselling (15-30mins) at 2 week, 2 and 4 month well baby clinic visits (Intensity 5)						
	l						

	Control and additional and frame was district muscial and					
	Control procedure: Usual care from paediatric provider					
	Outcomes: 7-day PP at 6 months					
	Validation: None					
	Quality: -					
Wall et al 1995, US	Participants: 2901 mothers who reported smoking in the month prior to getting pregnant					
	Interventions: leaflet packs and personalised letter from paediatrician + group counselling by paediatrician at well baby visits at 2 weeks, 2, 4 and 6 months (4 in total) + watching a videotape (Intensity 5)					
	Control procedure: leaflet packs + personalised letter from paediatrician only					
	Outcomes: 7-day PP at 6 months					
	Validation: None					
	Quality: -					
Walsh et al	Participants: 253 smokers					
1997, Australia	Interventions: Advice from a doctor; information video; 10 minutes MW counselling, self-help manual, then 3 follow-up MW visits and brief risk advice from doctor, enrolment in lottery for confirmed abstainers at second visit and invitation for adult to attend program with patient (Intensity 4)					
	Control procedure: Brief intervention (Intensity 1 and 2) from a doctor and midwife plus anti-smoking materials					
	Outcomes: 34 th week of gestation and 6-12 weeks post-partum (not clear if PP or cont)					
	Validation: Urinary cotinine					
	Quality: +					
	Note: Ns unclear					
Windsor et	Participants: 309 smokers					
al 1985, US	Interventions: (1) 10 minute skills counselling session (delivered by health educators) + generic self-help guide + booklet (n=103) (Intensity 1); (2) 10 minute skills counselling session + pregnancy specific self-help guide +booklet (Intensity 1)					
	Control procedure: Usual care (2-3 minutes within a group prenatal education session at 1 st visit)					
	Outcomes: 7-day PP at mid and end of pregnancy					
	Validation: Salivary thiocyanate					
	Quality: +					
	Note: Unclear if Ns reported are at mid-pregnancy, end of pregnancy or both					
Windsor et	Participants: 994 smokers					
al 1993, US	Interventions: Brief nurse advice to quit, an initial 15 min counselling session (delivered					

	by a health counsellor) + self-help material (2 pamphlets), two follow-up visits (timing not specified), one of which included the provision of social support methods (a buddy letter, a buddy contract, and a buddy tip sheet) + quarterly newsletter with quitter testimonials (Intensity 5) Control procedure: Brief nurse advice to quit and self-help material Outcomes: Mid-pregnancy (4-8 weeks after 1 st visit) and after 32 weeks gestation (not clear if PP or cont) Validation: Salivary cotinine Quality: +						
	Note: Only one follow-up visit was given to women who enrolled late in pregnancy.						
al 2000, UK	Participants: 265 smokers Interventions: Video + guide to quitting smoking and a < 5 min counselling session . Patient education methods delivered by trained regular staff members (Intensity 1)						
	Control procedure: Risk education and advised to stop smoking						
	Outcomes: The first pre-natal visit after consent (not clear if PP or cont)						
	Validation: Salivary cotinine (not clear if used in calculating success rate)						
	Quality: -						
	Participants: 101 parents (mix baseline ex-smokers and smokers, and mothers and fathers)						
	Interventions: In-hospital counselling by trained study staff + quitline referral + letter to the newborn's paediatrician, parents primary care provider and mothers obstetrician recommending strategies to facilitate cessation (Intensity 1)						
	Control procedure: Usual care						
	Outcomes: 7-day PP at 3 months post-partum, PP						
	Validation: Saliva swab (for cotinine analysis) mailed to participants						
	Quality: +						
	Note: \$50 given as an incentive to return saliva swabs. For review 3 paper reports that hospital retained the question about fathers smoking status after the study finished because staff found it useful.						
Wisborg et al 2000,	Participants: 250 smokers						
Denmark	Interventions: Nicotine (15mg/16hr for 8 weeks, 10mg/16hr for 3 weeks) + 4 prenatal clinic visits (or telephone contact if did not attend clinic) with MW delivered counselling + pamphlet (Intensity 5)						
	Control procedure: Same support, placebo patches						
	Outcomes: Continuous abstinence 4-weeks prior to delivery and one year post partum						
	Validation: Salivary cotinine at 4 th visit						
	Quality: ++						

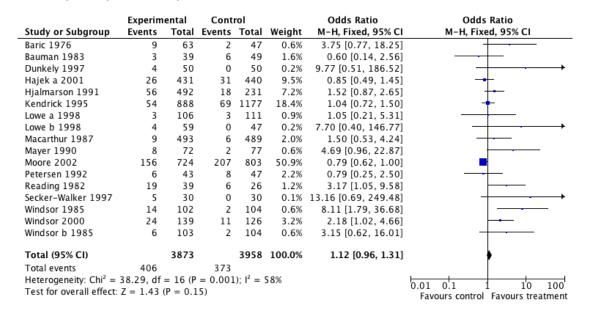
Review 2: Effectiveness of smoking cessation interventions in acute and maternity services				

SECTION 1: EFFICACY OF BEHAVIOURAL INTERVENTIONS DELIVERED DURING PREGNANCY

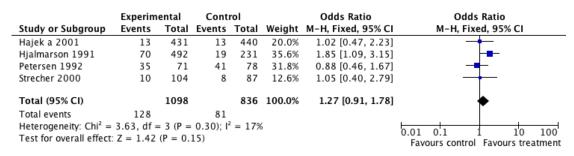
PART 1: INTERVENTION INTENSITY

Below we analyse all studies where more intensive behavioural support was compared with less intensive or no support. Drug trials where both study arms received the same intensity of behavioural support are analysed in Section 3. For each intensity of support, the results are presented separately for outcomes up to delivery, and outcomes post-delivery (usually from several months up to one year post-partum). We present the results of all the studies first, and follow this with a meta-analysis including only trials which validated self-reported abstinence biochemically. We also analysed separately studies in which interventions were delivered by midwives and those where the advisors had non-midwifery background.

Intensity 1 - Up to delivery



Intensity 1 - Post partum



One-off interventions accompanied by written and other materials lack efficacy.

Intensity 2 – Up to delivery

	Experim	ental	Conti	rol		Odds Ratio	Odds Ratio
Study or Subgroup	Events	Total	Events	Total	Weight	M-H, Fixed, 95% CI	M-H, Fixed, 95% CI
Burling 1991	9	70	4	69	17.0%	2.40 [0.70, 8.19]	+-
Pbert 2004	38	191	22	201	83.0%	2.02 [1.15, 3.57]	
Total (95% CI)		261		270	100.0%	2.08 [1.25, 3.49]	•
Total events	47		26				
Heterogeneity: $Chi^2 = 0.06$, $df = 1$ (P = 0.80); $I^2 = 0\%$				= 0%			0.01 0.1 1 10 100
Test for overall effect:	Z = 2.80	(P = 0.	005)				Favours control Favours treatment

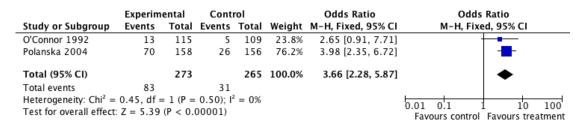
Intensity 2 - Post partum

	Experim	ental	Cont	rol		Odds Ratio	Odds Ratio
Study or Subgroup	Events	Total	Events	Total	Weight	M-H, Fixed, 95% CI	M-H, Fixed, 95% CI
Pbert 2004	20	191	8	201	100.0%	2.82 [1.21, 6.57]	
Total (95% CI)		191		201	100.0%	2.82 [1.21, 6.57]	•
Total events	20		8				
Heterogeneity: Not ap	plicable						0.01 0.1 1 10 100
Test for overall effect:	Z = 2.41	(P = 0.	02)				Favours control Favours treatment

Intensity 3 - Up to delivery

	Experim	ental	Cont	rol		Odds Ratio	Odds Ratio
Study or Subgroup	Events	Total	Events	Total	Weight	M-H, Fixed, 95% CI	M-H, Fixed, 95% CI
O'Connor 1992	12	115	5	109	33.3%	2.42 [0.82, 7.12]	 •
Tsoh 2010	6	23	2	19	11.7%	3.00 [0.53, 17.02]	
Valbo 1996	5	80	8	78	55.0%	0.58 [0.18, 1.87]	
Total (95% CI)		218		206	100.0%	1.48 [0.75, 2.93]	•
Total events	23		15				
Heterogeneity: Chi ² =	3.90, df =	= 2 (P =	0.14); I	2 = 49%	6		0.01 0.1 1 10 100
Test for overall effect:	Z = 1.13	(P = 0.	26)				Favours control Favours treatment

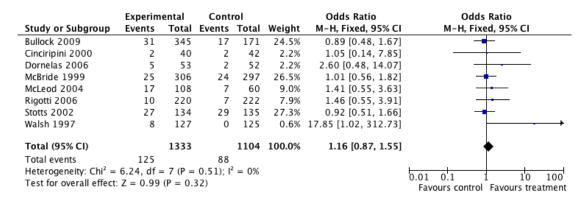
Intensity 3 – Post partum



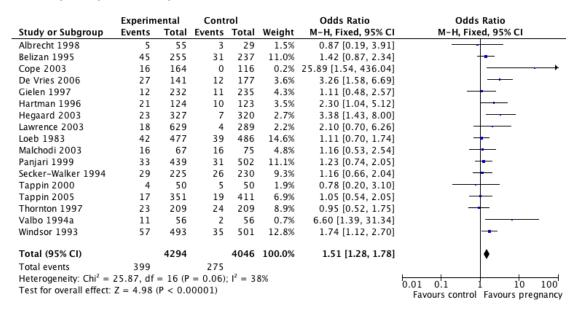
Intensity 4 - Up to delivery

	Experim	ental	Cont	rol		Odds Ratio	Odds Ratio
Study or Subgroup	Events	Total	Events	Total	Weight	M-H, Fixed, 95% CI	M-H, Fixed, 95% CI
Bullock 1995	29	65	30	66	7.8%	0.97 [0.49, 1.92]	+
Cinciripini 2000	3	40	3	42	1.3%	1.05 [0.20, 5.56]	
Dornelas 2006	15	53	5	52	1.7%	3.71 [1.24, 11.13]	
Ershoff 1989	28	165	10	158	4.0%	3.02 [1.42, 6.46]	
Ershoff 1999	21	126	45	264	11.5%	0.97 [0.55, 1.72]	+
Lilley 1986	4	77	1	74	0.5%	4.00 [0.44, 36.65]	- · · · · · · · · · · · · · · · · · ·
McBride 1999	145	600	71	297	34.2%	1.01 [0.73, 1.40]	+
McLeod 2004	23	108	7	60	3.4%	2.05 [0.82, 5.10]	+
Patten 2010	1	17	1	18	0.4%	1.06 [0.06, 18.45]	
Rigotti 2006	21	220	16	222	6.8%	1.36 [0.69, 2.68]	
Sexton 1984	167	463	79	472	23.8%	2.81 [2.06, 3.82]	-
Solomon 2000	14	77	11	74	4.4%	1.27 [0.54, 3.02]	
Walsh 1997	12	127	0	125	0.2%	27.16 [1.59, 464.00]	
Total (95% CI)		2138		1924	100.0%	1.70 [1.43, 2.01]	•
Total events Heterogeneity: Chi² = Test for overall effect:				03); l² =	= 67%		0.01 0.1 1 10 100 Favours control Favours treatment

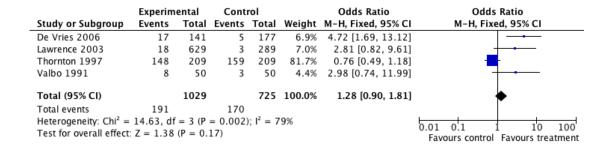
Intensity 4 - Post partum



Intensity 5 - Up to delivery



Intensity 5 - Post partum

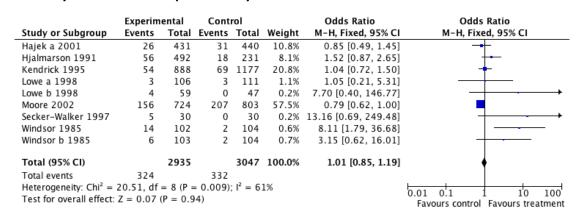


When all studies are included, apart from Intensity 1 (one-off interventions accompanied by written materials or videos), all intensities of intervention had a significant impact up to delivery. With the exception of Intensity 2 where a single study (Pbert et al 2004 [RCT -]) reported a significant result, no pooled results showed efficacy post-partum.

Results of studies that validated self-reported abstinence

Below are analyses including only studies that validated self-reported abstinence biochemically.

Intensity 1 - Validated - Up to delivery



Intensity 1 - Validated - Post partum

	Experim	ental	Cont	rol		Odds Ratio	Odds Ratio
Study or Subgroup	Events	Total	Events	Total	Weight	M-H, Fixed, 95% CI	M-H, Fixed, 95% CI
Hajek a 2001	13	431	13	440	29.3%	1.02 [0.47, 2.23]	-
Hjalmarson 1991	70	492	19	231	52.1%	1.85 [1.09, 3.15]	-
Strecher 2000	10	104	8	87	18.5%	1.05 [0.40, 2.79]	-
Total (95% CI)		1027		758	100.0%	1.46 [0.98, 2.17]	•
Total events	93		40				
Heterogeneity: Chi ² =	2.00, df =	= 2 (P =	0.37); I	2 = 0%			0.01 0.1 10 100
Test for overall effect:	Z = 1.87	(P = 0.	06)				Favours control Favours treatment

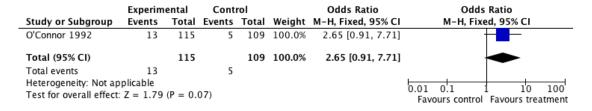
Intensity 2 - Validated

There were no studies of this kind.

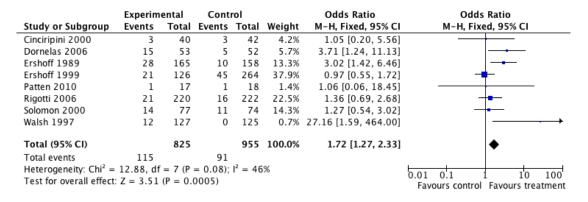
Intensity 3 - Validated - Up to delivery

	Experim	ental	Cont	rol		Odds Ratio	Odds Ratio
Study or Subgroup	Events	Total	Events	Total	Weight	M-H, Fixed, 95% CI	M-H, Fixed, 95% CI
O'Connor 1992	12	115	5	109	100.0%	2.42 [0.82, 7.12]	+
Total (95% CI)		115		109	100.0%	2.42 [0.82, 7.12]	-
Total events	12		5				
Heterogeneity: Not ap	plicable						0.01 0.1 10 100
Test for overall effect:	Z = 1.61	(P = 0.	11)				Favours control Favours treatment

Intensity 3 - Validated - Post partum



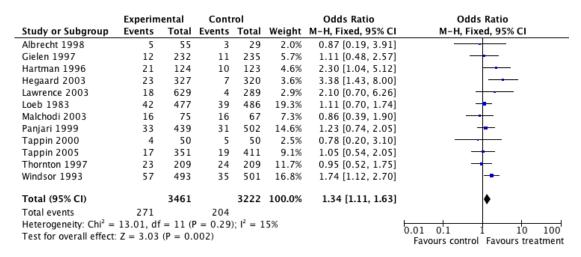
Intensity 4 - Validated - Up to delivery



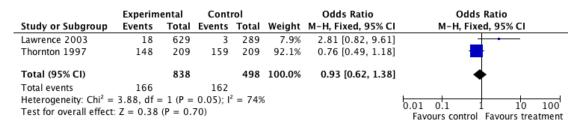
Intensity 4 - Validated - Post partum

	Experim	ental	Cont	rol		Odds Ratio	Odds Ratio
Study or Subgroup	Events	Total	Events	Total	Weight	M-H, Fixed, 95% CI	M-H, Fixed, 95% CI
Bullock 2009	19	179	17	171	31.5%	1.08 [0.54, 2.15]	+
Cinciripini 2000	2	40	2	42	3.8%	1.05 [0.14, 7.85]	
Dornelas 2006	5	53	2	52	3.7%	2.60 [0.48, 14.07]	
Rigotti 2006	10	220	7	222	13.5%	1.46 [0.55, 3.91]	
Stotts 2002	27	134	29	135	46.7%	0.92 [0.51, 1.66]	
Walsh 1997	8	127	0	125	1.0%	17.85 [1.02, 312.73]	
Total (95% CI)		753		747	100.0%	1.27 [0.88, 1.85]	•
Total events	71		57				
Heterogeneity: Chi2 =	5.44, df =	= 5 (P =	0.36); 1	$^{2} = 8\%$			0.01 0.1 1 10 100
Test for overall effect	Z = 1.26	(P = 0.	21)				Favours control Favours treatment

Intensity 5 - Validated - Up to delivery



Intensity 5 - Validated-Post partum



In studies that validated self-reported abstinence, brief one-off interventions (Intensity 1) and intervention with follow-up of up to 4 weeks (Intensity 3) were not effective during pregnancy or post-delivery. Interventions of Intensity 4 and Intensity 5, which provided support for longer than four weeks were effective during pregnancy but not post-partum.

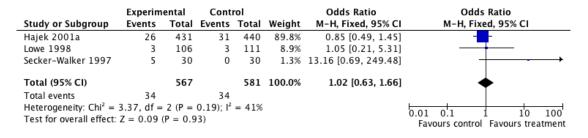
Background of advisors delivering the interventions

We compared validated studies evaluating interventions delivered by midwives and those delivered by advisors other than midwives.

Non-midwife - Intensity 1

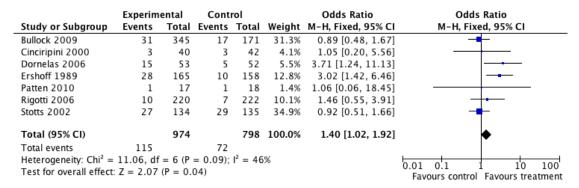
	Experim	ental	Cont	rol		Odds Ratio	Odds Ratio
Study or Subgroup	Events	Total	Events	Total	Weight	M-H, Fixed, 95% CI	M-H, Fixed, 95% CI
Windsor 1985	14	102	2	104	100.0%	8.11 [1.79, 36.68]	
Total (95% CI)		102		104	100.0%	8.11 [1.79, 36.68]	-
Total events	14		2				
Heterogeneity: Not ap	plicable						0.01 0.1 10 100
Test for overall effect:	Z = 2.72	(P = 0.	007)				Favours control Favours treatment

Midwife-Intensity 1

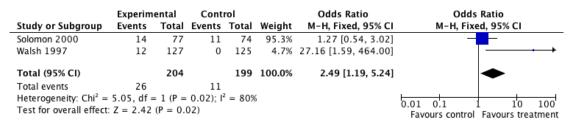


There were no eligible validated trials of Intensity 2 and no eligible MW interventions of Intensity 3

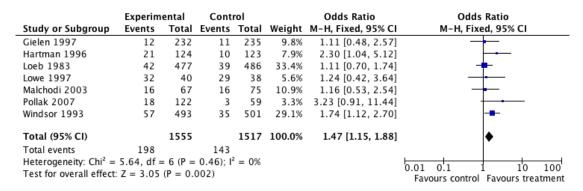
Non-midwife - Intensity 4



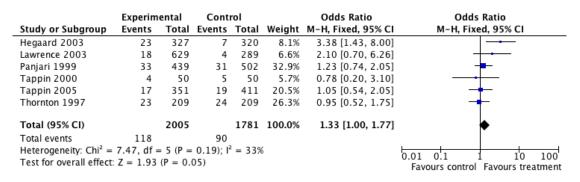
Midwife - Intensity 4



Non-midwife - Intensity 5



Midwife - Intensity 5



Intensity 1 interventions are ineffective and Intensity 4 and 5 interventions are effective regardless of the background of the advisors.

SECTION 1A: EFFECTS OF INCENTIVES

We analysed separately studies evaluating the effects of incentives as the presumed active ingredient in such interventions is different from the presumed active ingredient of other behavioural interventions.

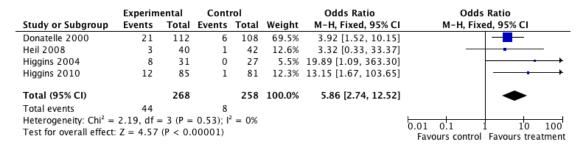
There were 4 US studies examining the effects of incentives contingent on abstinence. All validated self-reported abstinence biochemically. The interventions used incremental reinforcement schedules where women attended frequent check-ups with biochemical validation, and received increasing rewards that were re-set following lapses back to smoking. In three of the studies, the total rewards a woman could accumulate exceeded \$1,000.

We extracted data concerning effects during pregnancy, post-delivery, and also at least one month after the incentive scheme was discontinued.

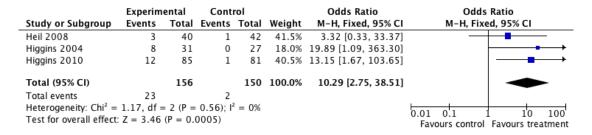
Effects of incentives - up to delivery

	Experim	ental	Conti	rol		Odds Ratio	Odds Ratio
Study or Subgroup	Events	Total	Events	Total	Weight	M-H, Fixed, 95% CI	M-H, Fixed, 95% CI
Donatelle 2000	32	112	9	108	51.4%	4.40 [1.98, 9.75]	-
Heil 2008	9	40	1	42	5.9%	11.90 [1.43, 98.97]	
Higgins 2004	11	31	2	27	10.8%	6.88 [1.36, 34.65]	
Higgins 2010	29	85	6	81	31.8%	6.47 [2.52, 16.65]	
Total (95% CI)		268		258	100.0%	5.77 [3.34, 9.98]	•
Total events	81		18				
Heterogeneity: Chi2 =	1.00, df =	3 (P =	0.80); I2	2 = 0%			0.01 0.1 1 10 100
Test for overall effect:	Z = 6.28	(P < 0.0)	00001)				Favours control Favours treatment

Effects of incentives - post-partum



Effects of incentives - after the scheme was discontinued



The provision of incentives contingent on abstinence was effective in increasing cessation rates both pre-delivery and post-partum, and the effect was maintained after the incentives were discontinued.

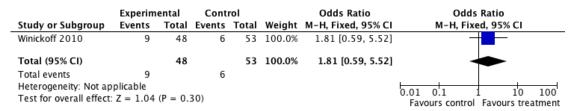
SECTION 1B: EFFICACY OF INTERVENTIONS TARGETING PARTNERS

We found only one study of stop-smoking intervention targeting partners of pregnant women (De Vries et al. 2006, [RCT -]). The study write-up does not allow data extraction, but the authors report that the intervention had no effect. Three other studies involved partners. Lilley et al. 1986 [RCT -] used leaflets directed at both the woman and her partner. Lowe et al. 1998 [RCT +] used an intervention which included a no-smoking contract between the woman and her partner. McBride et al. 2004 [RCT +] included partners as coaches and also provided support for partners who smoke. The studies do not allow data extraction on the partner component, but all three had overall negative results.

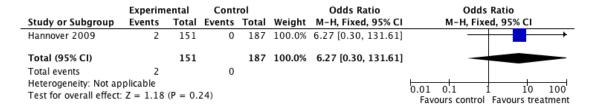
SECTION 2: EFFICACY OF INTERVENTIONS DELIVERED POST-PARTUM

Three trials studied interventions initiated after delivery. None of the trials validated self-reported abstinence.

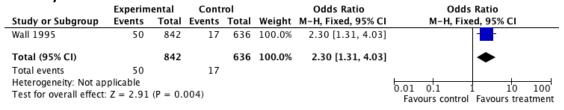
Intensity 1



Intensity 4



Intensity 5

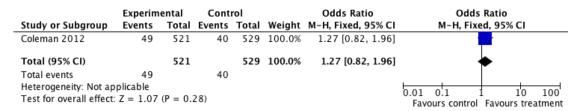


Only the Intensity 5 trial (Wall 1995, [RCT -]) showed a significant intervention effect.

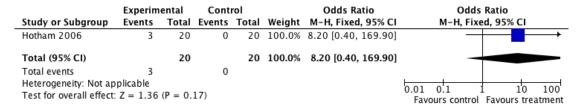
SECTION 3: EFFICACY OF PHARMACOTHERAPIES

Nicotine replacement therapy is the only treatment that has been evaluated for use in pregnancy so far. All the trials validated self-reported abstinence biochemically, though one (Wisborg et al 2000, [RCT ++]) which validated self-reported abstinence at earlier FU points did not do so at 1-year. Four trials used patches (Coleman et al 2012, [RCT ++]; Hotham et al 2006 [RCT ++]; Kapur et al 2001, [RCT +]; Wisborg et al 2000, [RCT ++]), one used gum (Oncken et al 1998, [RCT +]) and one used a choice between patch, gum or lozenge (Pollack 2007 et al, [RCT ++]).

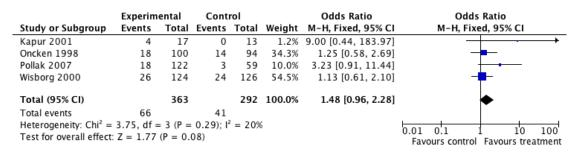
Intensity 3 - NRT effects during pregnancy



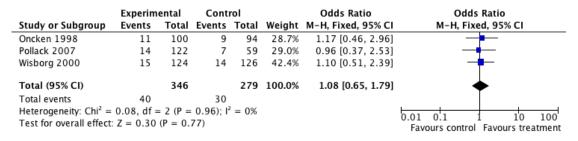
Intensity 4 - NRT effects during pregnancy



Intensity 5 - NRT effects during pregnancy



Intensity 5 – NRT effects post-partum



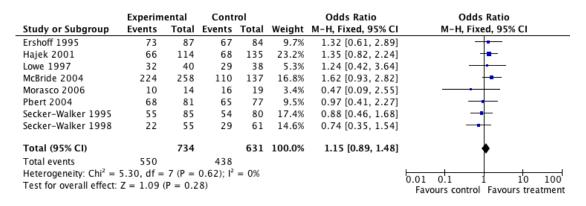
Nicotine replacement treatment did not show efficacy across the levels of support.

SECTION 4: EFFICACY OF INTERVENTIONS TO PREVENT RELAPSE

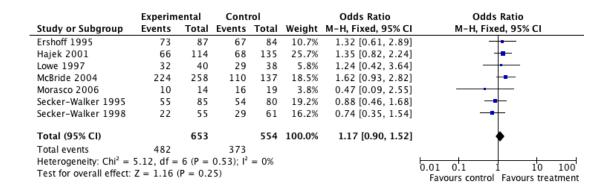
Fourteen studies focused on women who stopped smoking, with the aim of helping them to prevent relapse during and after pregnancy. We first pooled the studies according to the timing of the intervention and then analysed only studies which validated self-reported abstinence. Finally, we looked separately at interventions of different intensity.

Intervention delivered during pregnancy

Intervention delivered during pregnancy, effects up to delivery



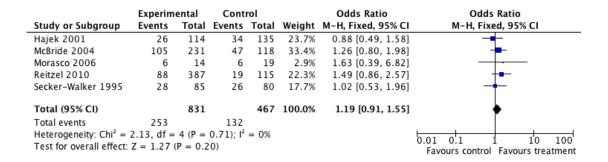
Intervention delivered during pregnancy, effects up to delivery - Validated only



Intervention delivered during pregnancy, effects post-partum

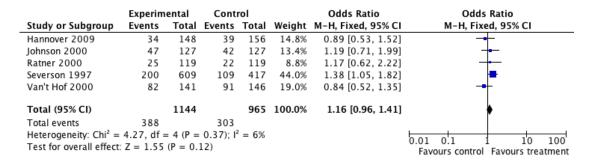
	Experim	ental	Cont	rol		Odds Ratio	Odds Ratio
Study or Subgroup	Events	Total	Events	Total	Weight	M-H, Fixed, 95% CI	M-H, Fixed, 95% CI
Hajek 2001	28	114	34	135	11.6%	0.97 [0.54, 1.72]	+
Hannover 2009	34	148	39	156	14.4%	0.89 [0.53, 1.52]	
McBride 1999	63	146	33	78	12.1%	1.04 [0.59, 1.80]	+
McBride 2004	105	231	47	118	16.7%	1.26 [0.80, 1.98]	 • -
Morasco 2006	6	14	6	19	1.4%	1.63 [0.39, 6.82]	
Pbert 2004	39	81	22	77	5.8%	2.32 [1.20, 4.49]	
Ratner 2000	25	119	22	119	8.6%	1.17 [0.62, 2.22]	 -
Reitzel 2010	88	387	19	115	11.2%	1.49 [0.86, 2.57]	 • -
Ruger 2008	9	24	5	33	1.3%	3.36 [0.95, 11.85]	
Secker-Walker 1995	28	85	26	80	8.9%	1.02 [0.53, 1.96]	+
Secker-Walker 1998	25	55	32	61	8.2%	0.76 [0.36, 1.57]	
Total (95% CI)		1404		991	100.0%	1.20 [0.99, 1.44]	.
Total events	450		285				
Heterogeneity: Chi2 =	11.00, df	= 10 (P	= 0.36)	$I^2 = 99$	%		0.01 0.1 1 10 100
Test for overall effect:	Z = 1.87	(P = 0.0)	(6)				Favours control Favours treatment

Intervention delivered during pregnancy, effects post-partum - Validated only

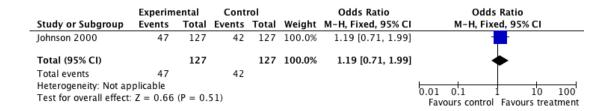


Intervention delivered post delivery

Interventions delivered post delivery, effects post-partum

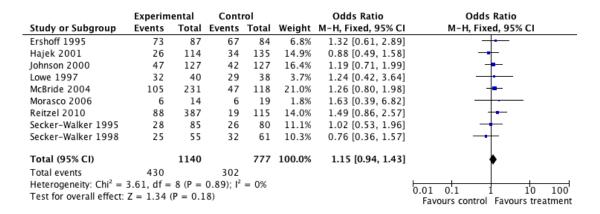


Interventions delivered post delivery, effects post-partum – Validated only

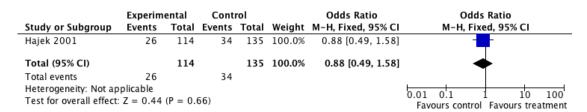


We repeated these analyses using validated studies only.

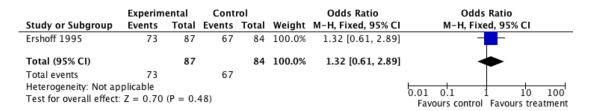
All validated studies



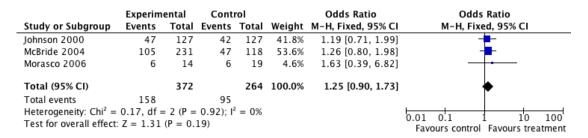
Validated studies of Intensity 1



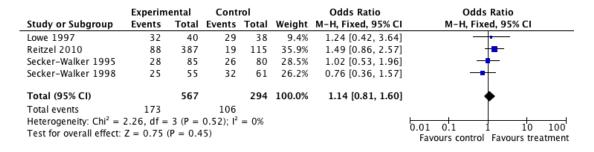
Validated studies of Intensity 3



Validated studies of Intensity 4



Validated studies of Intensity 5



Relapse prevention interventions with users of maternity service lack efficacy.

SYSTEMATIC REVIEWS:

We found two relevant Cochrane reviews. Lumley et al. (2009 [systematic review, +]) covers interventions with pregnant women and Hajek et al. (2009 [systematic review, ++]) covers relapse prevention interventions and includes a section on interventions with pregnant women. We also found one relevant report commissioned by NICE (Myers et al. 2009 [systematic review, ++]) on relapse preventions in pregnancy.

We identified 7 other reviews, listed below. All relevant and eligible studies included in these reviews are also included in our review.

Author	Summary
Dolan- Mullen et al 1994 Meta	Review and meta-analysis of 10 randomised trials of prenatal smoking cessation interventions. Found a positive effect. Quality: +
analysis	
Kelley et al. 2001 Meta analysis	Review of 36 studies assessing the effectiveness of prenatal interventions. Pooled 36 studies and concluded that interventions should employ further follow-up. Quality: ++
ariarysis	· '
Melvin et al 2000 Review	General review of smoking cessation interventions during pregnancy quoting a meta- analysis by Mullen (1999) that pooled data from 16 trials and found a significant effect.

Review 2: Effectiveness of smoking cessation interventions in acute and maternity services

	Quality: -
Mullen 1999	Paper on order
Naughton et al 2008 Meta- analysis	Review and meta-analysis. Meta-analysis of 15 randomised and quasi-randomised controlled trials of self-help intervention in pregnancy, found a significant effect. Quality: +
Windsor et al 1998 Review	Review of 23 randomised and quasi-randomised trials of smoking cessation interventions in pregnant women, reports a significant effect. Quality: +
Lumley et al 2000(Walsh & Redman, 1993) Systematic Review	Cochrane review of the efficacy of smoking cessation interventions in pregnancy. 45 RCTs, pooled data from 34, showed a significant effect. Quality +
Walsh & Redman 1993 Review	Review of 20 trials of interventions to help pregnant women stop smoking, not pooled. Quality +

All the reviews above report positive results. The reviews were generally less strict in data extraction and in outcome definitions than our review and they report larger effects, especially for brief interventions (Intensity 1 and 2), but overall their conclusions generally tally with our findings.

NARRATIVE SUMMARY

INTERVENTION INTENSITY

As with hospital patients, a range of interventions aimed at users of maternity services has been proposed. Advice by midwives accompanied by leaflets is by far the simplest and least expensive option that could be provided routinely on a large scale. It has been evaluated in 20 randomised trials and pooling them together shows that such one-off interventions have little effect.

Pregnant smokers are likely to have received strong encouragements to stop smoking from their friends, families, and health care providers. Those who continue to smoke despite such advice may need more substantial assistance.

Interventions of Intensity 2 and 3 were evaluated in only a small number of trials. The results suggest that these are likely to have only limited, if any, effects. Interventions of Intensity 4 and 5 however show efficacy, although the effects are not maintained after delivery.

It is worth noting that unlike in studies of acute care interventions, there was no observable trend in favour of face-to-face contact compared to telephone support. This could be in part at least due to difficulties reported in some studies in getting pregnant women to attend face-to-face sessions.

The only Intensity 1 trial with a positive result used non-midwifery advisors. The efficacy of interventions of Intensity 4 and Intensity 5 was similar regardless of the professional background of the person delivering the intervention. These results correspond with the results of a survey of UK services for pregnant smokers (Taylor and Hajek, 2001). Some services employed midwives to deliver specialist stop-smoking interventions while others employed advisors with different backgrounds. Advisor background had no effect on 4-week success rates.

The current practice within NHS is for pregnant smokers to receive multisession support and medication from stop smoking specialists employed by local stop smoking services. The key finding of this review supports this practice.

INTERVENTIONS USING INCENTIVES CONTINGENT ON ABSTINENCE

There is evidence that progressive reinforcement schedules using financial incentives contingent on abstinence are effective. It is possible that the frequent visits for verification of abstinence and collection of rewards provide an extra level of support, which contributes to the intervention effect. It should be noted that the existing studies used carefully designed schedules where continuing abstinence was frequently checked and the rewards were progressive, with temporary lapses resetting the rewards to lower levels. This differs from some of the uncontrolled experiments conducted currently within the NHS. Implementing such interventions in routine care would be demanding. The staff would need to strictly adhere to schedules and frequent contacts from the above studies, and measures would need to be in place to try to limit a range of problems inherent in this approach.

EFFICACY OF PHARMACOTHERAPY

Nicotine replacement therapy in pregnancy is considered much safer than smoking (see Review 1) but only a few studies have evaluated its use in pregnancy and several of them were aborted due to concerns, which were in all cases shown unwarranted. As with other populations, NRT did not work when accompanied by minimal behaviour support. However, in this group, it did not show efficacy even when accompanied by more intensive support. Only a few studies with relatively small samples are available, the results go in the 'right' direction and it is possible that another large trial with the same trend would tip the pooled results over the significance line. It is also possible that NRT accompanied by home visits as provided by the UK services may be effective, but additional trials are needed to determine this (see Research Gaps below).

INTERVENTIONS TO PREVENT RELAPSE

Interventions to prevent relapse in women who stopped smoking recently show no effect, regardless of their timing (during pregnancy, at delivery, or post-partum). This tallies with the general lack of efficacy of existing relapse prevention interventions.

EVIDENCE STATEMENTS

ES: 2.1: There is strong evidence from trials that validated self-reported abstinence rates that low intensity (intensity 1-3) smoking cessation interventions in pregnancy (i.e. those that have minimal contact and follow-up for < 1 month following a target quit date) have no effect on abstinence rates in late pregnancy.

Only one study (Windsor et al 1985 [RCT +]) found an effect of a low intensity intervention (Intensity 1) whilst ten showed no effect (Hajek et al 2001 [RCT ++]; Hjalmarson et al 1991 [RCT +]; Kendrick et al 1995 [RCT +]; Lowe et al 1998 A [RCT +]; Lowe et al 1998 B [RCT +];

Moore et al 2002 [RCT +]; O'Connor et al 1992 [RCT +]; Secker-Walker et al; 1997 [RCT +]; Windsor et al 1985 [RCT +]; Windsor et al 1985 B [RCT +]). Pooling data from these studies showed no significant effect. Intensity 1 OR=1.01 (95%CI: 0.85-1.19); Intensity 3 OR=2.42 (95%CI: 0.82-7.12).

ES 2.2: There is moderate evidence from trials that validated self-reported abstinence rates that low intensity (intensity 1-3) smoking cessation interventions in pregnancy have no effect on abstinence rates post-partum.

Three studies (Hajek et al 2001 [RCT ++]; (O'Connor et al 1992 [RCT +]; Strecher et al 2000 [RCT -]) showed no effect and one (Hjalmarson et al 1991 [RCT +]) showed a modest benefit. Pooling data from these studies showed no significant effect. Intensity 1 OR=1.46 (95%CI: 0.98-2.17); Intensity 3 OR=2.65 (95%CI: 0.91-7.71).

ES 2.3: There is strong evidence from trials that validated self-reported abstinence rates that higher intensity (intensity 4-5) smoking cessation interventions in pregnancy (i.e. those that provide follow-up for > 1 month after a target quit date, either by telephone, written or electronic correspondence or face-to-face contact) increase abstinence rates in late pregnancy.

Six studies (Dornelas et al 2006 [RCT +]; Ershoff et al 1989 [RCT ++]; Walsh et al 1997 [RCT +]; Hartman et al 1996 [RCT +]; Hegaard et al 2003 [RCT+] Windsor et al 1993 [RCT+]) demonstrated efficacy of such interventions (Intensity 4-5), whilst 14 showed no effect (Albrecht et al 1998 [RCT -]; Cinciripini et al 2000 [RCT +]; Ershoff et al 1999 [RCT +]; Gielen et al 1997 [RCT +];; Lawrence et al [RCT +]; Loeb et al 1983 [RCT +]; Malchodi et al 2003 [RCT +]; Panjari et al 1999 [RCT +]; Patten et al 2010 [RCT +]; Rigotti et al 2006 [RCT +]; Solomon et al 2000 [RCT +]; Tappin et al 2000 [RCT +]; Thornton et al 1997 [RCT +]). Pooling data from these studies showed a significant effect. Intensity 4 OR=1.72 (95%CI: 1.27-2.33); Intensity 5 OR=1.34 (95%CI: 1.11-1.63).

ES 2.4: There is strong evidence from trials that validated self-reported abstinence rates that high intensity (intensity 4-5) smoking cessation interventions in pregnancy do not increase abstinence rates post-partum.

One RCT (Walsh et al 1997 [RCT +]) showed that this type of intervention retained its beneficial effect on abstinence rates into the post-partum period, however this finding was not replicated by others (Bullock et al 2009 [RCT +]; Cinciripini et al 2000 [RCT +]; Dornelas et al 2006 [RCT +]; Lawrence et al [RCT +]; Rigotti et al 2006 [RCT +]; Stotts et al 2002 [RCT -]; Thornton et al 1997 [RCT +]). Pooling data from these studies showed no significant effect. Intensity 4 OR=1.27 (95%CI: 0.88-1.85); Intensity 5 OR=0.93 (95%CI: 0.62-1.38).

ES 2.5: There is no evidence that interventions delivered by midwives are more effective than interventions delivered by other providers such as counsellors and health advisors.

Only one Intensity 1 trial had a positive result and this trial used a non-midwifery intervention (Windsor et al 1985 [RCT +]). The efficacy of interventions of Intensity 4 (Bullock et al 2009 [RCT +]; Cinciripini et al 2000 [RCT +]; Dornelas et al 2006 [RCT +]; Ershoff

et al 1989 [RCT ++]; Patten et al 2010 [RCT +]; Rigotti et al 2006 [RCT +]; Stotts et al 2002 [RCT -]; Solomon et al 2000 [RCT +]; Walsh et al 1997 [RCT +]) and Intensity 5 (Gielen et al 1997 [RCT +]; Hartman et al 1996 [RCT +]; Loeb et al 1983 [RCT +]; Lowe et al 1997 [RCT +]; Malchodi et al 2003 [RCT +]; Pollak et al 2007 [RCT +]; Hegaard et al 2003 [RCT +]; Lawrence et al 2003 [RCT +]; Panjari et al 1999 [RCT +]; Tappin et al 2000 [RCT +]; Tappin et al 2005 [RCT +]; Thornton et al 1997 [RCT +]) were similar regardless of the professional background of the person delivering the intervention.

ES 2.6: There is strong evidence that the provision of financial incentives (vouchers redeemable for retail items for up to >\$1,000) contingent on abstinence is effective in increasing cessation rates in late pregnancy, post-partum, and after the incentives are discontinued.

All four studies identified that examined this type of intervention demonstrated efficacy at time points up to delivery (Donatelle et al 2000 [RCT ++]; Heil et al 2008 [RCT ++]; Higgins et al 2004 [RCT +]; Higgins et al 2010 [RCT +])

Three studies demonstrated efficacy post-partum (Donatelle et al 2000 [RCT ++]; Higgins et al 2004 [RCT +]; Higgins et al 2010 [RCT +]), whilst one did not (Heil et al 2008 [RCT ++]). Pooled results show efficacy (OR=5.86; 2.74-12.52)

Two studies demonstrated efficacy post-discontinuation (Higgins et al 2004 [RCT +]; Higgins et al 2010 [RCT +]), whilst one did not (Heil et al 2008 [RCT ++]). Pooled results show efficacy (OR=10.29; 95%CI: 2.75-38.51).

ES 2.7: There is weak evidence that smoking cessation interventions targeting partners of pregnant women are ineffective.

One study (De Vries et al 2006, [RCT-) found no effect of such intervention with partners but did see a significant effect on women smokers. The three others (Lilley et al. 1986 [RCT-]; Lowe et al. 1998 [RCT+]; McBride et a. 2004 [RCT+]), which included a partner component had overall negative results as well in terms of women or partner smoking.

ES 2.8: There is weak evidence that low intensity interventions delivered to women postpartum are not effective and high intensity interventions are effective.

One study (Winickoff et al 2010 [RCT +]) showed no effect of Intensity 1 intervention. One study of Intensity 4 intervention (Hannover et al 2009 [RCT -]) showed no effect, whilst another of intensity 5 (Wall et al 1996 [RCT -]) demonstrated efficacy.

ES 2.9: There is strong evidence from trials that validated self-reported abstinence rates that nicotine replacement therapy, when used in standard doses, is ineffective in helping pregnant women quit smoking during pregnancy.

Of the six studies, four examined the use of patches (Coleman et al 2012, [RCT ++]; Hotham et al 2006 [RCT ++]; Kapur et al 2001, [RCT +]; Wisborg et al 2000, [RCT ++]), one of gum (Oncken et al 1998, [RCT +]) and one of a choice between patch, gum or lozenge (Pollak 2007)

et al, [RCT ++]). None demonstrated a significant benefit over placebo across levels of support. Pooling interventions of different intensity provided negative results as well: Intensity 3 OR=1.27 (95%CI: 0.82-1.96); Intensity 4 OR=8.20 (95%CI: 0.40-169.90); Intensity 5 OR=1.48 (95%CI: 0.96-2.28).

ES 2.10: There is strong evidence from trials that validated self-reported abstinence rates that nicotine replacement therapy, when used in standard doses, has no effect on abstinence rates post-partum.

Three trials (Oncken et al 1998, [RCT +]; Pollack 2007 et al, [RCT ++]; Wisborg et al 2000, [RCT ++]) failed to demonstrate long-term efficacy of NRT. Pooling data from these studies showed no significant effect. Intensity 5 OR=1.08 (95%CI: 0.65-1.79).

ES 2.11: There is strong evidence from trials that validated self-reported abstinence rates that interventions aimed to prevent relapse in women who stopped smoking during pregnancy are ineffective regardless of their timing.

All 9 studies that focused on relapse prevention during and after pregnancy failed to show any beneficial effect (Ershoff et al 1995 [RCT +]; Hajek et al [RCT ++]; Johnson et al 2000 [RCT +]; Lowe et al 1997 [RCT +]; McBride et al 2004 [RCT +]; Morasco et al 2006 [RCT +]; Reitzel et al 2010 [RCT ++]; Secker-Walker et al 1995 [RCT +]; Secker-Walker et al 1998 [RCT ++]). Pooling these data confirm a lack of effect (OR=1.15; 95%CI: 0.94-1.43)

APPLICABILITY STATEMENT AND RESEARCH GAPS

The NHS practice currently involves referral of pregnant women who smoke to specialist smoking cessation treatment that typically consists of multi-session behavioural support for at least 4-weeks following a target quit date supplemented by the use of NRT and usually also by home visits. This is more intensive and sophisticated than any of the interventions evaluated so far. Women are referred by midwives and the intervention is provided by specialist pregnancy advisors employed for this purpose. The service is expensive because only a relatively small number of pregnant smokers attend treatment and the success rates are lower than in the mainstream service, but it is felt that if pregnant smokers were referred to mainstream service instead, the proportion of women taking up the referral would be even lower. In this sense, the current UK practice have overtaken research results

We identified four areas where more research is needed.

1. The reviewed evidence suggests that lower intensity interventions are effective and that NRT is not effective in this population. The UK advisors however provide a more intensive support than that examined in any of the studies reviewed. It is possible that NRT accompanied by this level of support is more effective than other options, but it is also possible that more economical interventions with a wider reach would provide the same or better results. Some of the minimal support studies reviewed above reported very high success rates (mostly studies with low quality rating), but overall the quit rates tended to be under 10%, and lower in studies which followed the women post-partum. A trial is needed comparing the current UK practice of intensive specialist support, home visits and

medication with an Intensity 3 or 4 intervention which could be delivered routinely by midwives.

- 2. There is good evidence that incentives contingent on abstinence facilitate smoking cessation. It should be noted though that the procedure shown effective required frequent visits, progressive reinforcement, and re-setting the rewards after lapses. The NHS is currently experimenting with incentives schemes, but these are typically provided in a much looser way and their efficacy is not formally evaluated. There are potential problems with the approach as discussed in Myers at al (2009), but it may hold a promise. A randomised evaluation of its implementation in routine care would help to assess its practicality, cost, and likely impact.
- 3. Regarding the lack of efficacy of relapse prevention interventions, in this area, an additional problem is that pregnant women who stopped smoking are unlikely to use medications or attend treatment sessions. Opportunistic encouragements and written materials which until recently were the only practicable options are known to lack efficacy. Currently however, electronic media provide a new alternative. A relapse prevention intervention based on text messaging has been shown practicable and it currently awaits a formal evaluation. If proven effective in general population (where such evaluation would be much easier to implement than in pregnant smokers), the next step would be to evaluate such approach formally with users of maternity services as well.
- 4. Regarding stop smoking medications, two approaches await evaluation. A. Pregnant women metabolise nicotine about twice as fast as non-pregnant smokers. It is possible that NRT dosing which follows the standard labelling leads to under-dosing in pregnancy and that higher dosing may achieve better results. B. Varenicline has been shown effective with several hard to reach groups. It has no known teratogenic effects. Given the lack of evidence that NRT helps in pregnancy and the high priority of smoking cessation in pregnancy, studies are needed to determine safety and efficacy of varenicline in this group.

References

REFERENCES FOR INCLUDED PAPERS IN CHAPTER 1

- British Thoracic Society (1990). "Smoking cessation in patients: two further studies by the British Thoracic Society. Research Committee of the British Thoracic Society." Thorax **45**(11): 835-840.
- Bolman, C., H. De, et al. (2002). "Evaluation of a nurse-managed minimal-contact smoking cessation intervention of cardiac inpatients." <u>Health Education Research</u> **17**(1).
- Borglykke, A., C. Pisinger, et al. (2008) "The effectiveness of smoking cessation groups offered to hospitalised patients with symptoms of exacerbations of chronic obstructive pulmonary disease (COPD)." The clinical respiratory journal, 158-165.
- Brandt, C. J. (1997). "Effect of diagnosis of "smoker's lung"." The Lancet 349: 253.
- Campbell, E., G. Villagra, et al. (1991). "Teaching and promoting smoking cessation counseling in primary care residencies: Description of a method." <u>Teaching and Learning in Medicine</u> **3**(1): 20-27.
- Campbell, I. A., R. J. Prescott, et al. (1996). "Transdermal nicotine plus support in patients attending hospital with smoking-related diseases: a placebo-controlled study."

 <u>Respiratory Medicine</u> **90**(1): 47-51.
- Carlsson, R., G. Lindberg, et al. (1997) "Influence of coronary nursing management follow up on lifestyle after acute myocardial infarction." <u>Heart (British Cardiac Society)</u>, 256-259.
- Caruthers, D. D. (2005). "Enhancing tobacco abstinence following hospitalization." NaN.
- Chan, S. S., T. H. Lam, et al. (2005) "A randomized controlled trial of an individualized motivational intervention on smoking cessation for parents of sick children: a pilot study." Applied nursing research: ANR, 178-181.
- Chouinard, M.C. and S. Robichaud-Ekstrand (2005). "The effectiveness of a nursing inpatient smoking cessation program in individuals with cardiovascular disease." Nursing Research 54(4): 243-254.
- Croghan, G. A. (2005). "Smoking cessation intervention and post-operative outcomes in esophageal and luncg cancer patients." <u>Society for research on nicotine and tobacco 11th annual meeting</u> **139**.
- Dalsgaro, O. J., N.C. G. Hansen, et al. (2004). "A multicenter, randomized, double-blind, placebo-controlled, 6-month trial of bupropion hydrochloride sustained-release tablets as an aid to smoking cessation in hospital employees." <u>Nicotine & Tobacco Research</u> 6(1): 55-61.
- DeBusk, R. F., N. H. Miller, et al. (1994). "A case-management system for coronary risk factor modification after acute myocardial infarction." <u>Annals Of Internal Medicine</u> **120**(9): 721-729.
- Dornelas, E. A., R. A. Sampson, et al. (2000). "A randomized controlled trial of smoking cessation counseling after myocardial infarction." <u>Preventive Medicine</u> **30**(4): 261-268.
- Feeney, G. F., A. McPherson, et al. (2001). "Randomized controlled trial of two cigarette quit programmes in coronary care patients after acute myocardial infarction." Internal Medicine Journal 31(8): 470-475.
- Froelicher, E. S. S., N. H. Miller, et al. (2004). "High rates of sustained smoking cessation in women hospitalized with cardiovascular disease The Women's Initiative for Nonsmoking (WINS)." <u>Circulation</u> **109**(5): 587-593.

- Hajek, P., T. Z. Taylor, et al. (2002). "Brief intervention during hospital admission to help patients to give up smoking after myocardial infarction and bypass surgery: randomised controlled trial." BMJ (Clinical Research Ed.) **324**(7329): 87-89.
- Hand, S., S. Edwards, et al. (2002). "Controlled trial of three weeks nicotine replacement treatment in hospital patients also given advice and support." Thorax **57**(8): 715-718.
- Hanssen, T. A., J. E. Nordrehaug, et al. (2009). "Does a telephone follow-up intervention for patients discharged with acute myocardial infarction have long-term effects on health-related quality of life? A randomised controlled trial." <u>Journal Of Clinical Nursing</u> **18**(9): 1334-1345.
- Hasuo, S., H. Tanaka, et al. (2004). "[Efficacy of a smoking relapse prevention program by postdischarge telephone contacts: a randomized trial]." [Nihon Koçsh Eisei Zasshi] Japanese Journal Of Public Health **51**(6): 403-412.
- Haug, S., C. Meyer, et al. (2011). "Efficacy of an internet program for smoking cessation during and after inpatient rehabilitation treatment: a quasi-randomized controlled trial." <u>Addictive Behaviors</u> **36**(12): 1369-1372.
- Hennrikus, D., A. M. Joseph, et al. (2010). "Effectiveness of a smoking cessation program for peripheral artery disease patients: a randomized controlled trial." <u>Journal Of The American College Of Cardiology</u> **56**(25): 2105-2112.
- Hennrikus, D. J., H. A. Lando, et al. (2005). "The TEAM project: the effectiveness of smoking cessation intervention with hospital patients." <u>Preventive Medicine</u> **40**(3): 249-258.
- Hilleman, D. E., S. M. Mohiuddin, et al. (2004). "Comparison of conservative and aggressive smoking cessation treatment strategies following coronary artery bypass graft surgery." Chest **125**(2): 435-438.
- Horn, K., G. Dino, et al. (2008). "Feasibility of a smoking cessation intervention for teens in the emergency department: reach, implementation fidelity, and acceptability."

 <u>American Journal Of Critical Care: An Official Publication, American Association Of Critical-Care Nurses</u> **17**(3): 205-216.
- Kim, H. S. (2005). "[Prospective study on the relating factors to the stages of change in smoking cessation and barriers in coronary artery disease patients]." <u>Taehan Kanho</u> Hakhoe Chi **35**(1): 27-36.
- Lacasse, Y., R. Lamontagne, et al. (2008) "Randomized trial of a smoking cessation intervention in hospitalized patients." <u>Nicotine & tobacco research : official journal of the Society for Research on Nicotine and Tobacco</u>, 1215-1221.
- Lewis, K. E., L. Durgan, et al. (2009). "Can smokers switch from a hospital-based to a community-based stop smoking service? an open-label, randomized trial comparing three referral schemes." <u>Nicotine & Tobacco Research: Official Journal Of The Society For Research On Nicotine And Tobacco</u> **11**(6): 756-764.
- Lewis, S. F., T. M. Piasecki, et al. (1998). "Transdermal nicotine replacement for hospitalized patients: a randomized clinical trial." <u>Preventive Medicine</u> **27**(2): 296-303.
- Li, W. W. and E. S. Froelicher (2008) "Predictors of smoking relapse in women with cardiovascular disease in a 30-month study: extended analysis." <u>Heart & lung : the journal of critical care</u>, 455-465.
- Lindstrom, D., O. Sadr Azodi, et al. (2008). "Effects of a perioperative smoking cessation intervention on postoperative complications: a randomized trial." <u>Annals Of Surgery</u> **248**(5): 739-745.
- Moller, A. M., N. Villebro, et al. (2002) "Effect of preoperative smoking intervention on postoperative complications: a randomised clinical trial." <u>Lancet</u>, 114-117.
- Mahabee-Gittens, M. E., J. S. Gordon, et al. (2008). "A smoking cessation intervention plus proactive quitline referral in the pediatric emergency." <u>Nicotine and Tobacco</u> <u>Research</u> **10**(12): 1745-1751.

- Martucci, P., P. Sestini, et al. (2010). "Smoking cessation in patients requiring bronchoscopy: the Bronchoscopy AntiSmoking Study (BASIS)." <u>Respiratory Medicine</u> **104**(1): 61-66.
- Metz, K., S. Fl^ter, et al. (2007) "Telephone booster sessions for optimizing smoking cessation for patients in rehabilitation centers." <u>Nicotine & tobacco research : official journal of the Society for Research on Nicotine and Tobacco</u>, 853-863.
- Miller, N. H., P. M. Smith, et al. (1997). "Smoking cessation in hospitalized patients. Results of a randomized trial." Archives Of Internal Medicine **157**(4): 409-415.
- Mohiuddin, S. M., A. N. Mooss, et al. (2007). "Intensive smoking cessation intervention reduces mortality in high-risk smokers with cardiovascular disease." Chest 131(2): 446-452.
- Molyneux, A., S. Lewis, et al. (2003). "Clinical trial comparing nicotine replacement therapy (NRT) plus brief counselling, brief counselling alone, and minimal intervention on smoking cessation in hospital inpatients." <a href="https://doi.org/10.1007/j.ncm.1007/j.ncm.10.1007/j.ncm.1007/j.ncm.10.1007/j.ncm.1007/j.ncm.1007/j.ncm.1007/j.ncm.10.1007/j.ncm.1007/j.ncm
- Mosca, L., A. H. Christian, et al. (2010). "A randomized clinical trial of secondary prevention among women hospitalized with coronary heart disease." <u>Journal Of Women's Health (2002)</u> **19**(2): 195-202.
- Nagle, A. L., M. J. Hensley, et al. (2005). "A randomised controlled trial to evaluate the efficacy of a nurse-provided intervention for hospitalised smokers." <u>Australian And New Zealand Journal Of Public Health</u> **29**(3): 285-291.
- Neuner, B., E. Weiss-Gerlach, et al. (2009). "Emergency department-initiated tobacco control: a randomised controlled trial in an inner city university hospital." <u>Tobacco Control</u> **18**(4): 283-293.
- Ortigosa, A., F. J. Ochoa Gomez, et al. (2000). "[Efficacy of an intervention in smoking cessation in patients with myocardial infarction]." <u>Medicina Clonica</u> **114**(6): 209-210.
- Papadakis, S., D. Aitken, et al. (2011). "A randomised controlled pilot study of standardised counselling and cost-free pharmacotherapy for smoking cessation among stroke and TIA patients." <u>BMJ Open</u> **1**(2).
- Pedersen, L., S. Johansen, et al. (2005). "[Smoking cessation among patients with acute heart disease. A randomised intervention project]." <u>Ugeskrift For Laeger</u> **167**(33): 3044-3047.
- Pedersen, L. L. (1991). "The effects of counselling on smoking cessation among patients hospitalised with chronic obstructive pulmonary disease: a randomised clinical trial." International journal of the addiction **26**(1): 107-119.
- Pelletier, J. G. and J. T. Moisan (1998). "[Smoking cessation for hospitalized patients: a quasiexperimental study in Quebec]." <u>Canadian Journal Of Public Health. Revue</u> <u>Canadienne De Santé Publique</u> **89**(4): 264-269.
- Quist-Paulsen, P. and F. Gallefoss (2003). "Randomised controlled trial of smoking cessation intervention after admission for coronary heart disease." <u>BMJ (Clinical Research Ed.)</u> **327**(7426): 1254-1257.
- Ralston, S. and M. Roohi (2008) "A randomized, controlled trial of smoking cessation counseling provided during child hospitalization for respiratory illness." Pediatric pulmonology, 561-566.
- Ratner, P. A., J. L. Johnson, et al. (2004). "Efficacy of a smoking-cessation intervention for elective-surgical patients." <u>Research In Nursing & Health</u> **27**(3): 148-161.
- Reid, R., A. Pipe, et al. (2003). "Stepped care approach to smoking cessation in patients hospitalized for coronary artery disease." <u>Journal Of Cardiopulmonary Rehabilitation</u> **23**(3): 176-182.
- Reid, R. D., A. L. Pipe, et al. (2007). "Interactive voice response telephony to promote smoking cessation in patients with heart disease: a pilot study." <u>Patient Education And Counseling</u> **66**(3): 319-326.

- Rigotti, N., R. Munafo' Marcus, et al. (2007) "Interventions for smoking cessation in hospitalised patients." <u>Cochrane Database of Systematic Reviews</u> DOI: 10.1002/14651858.CD001837.pub2.
- Rigotti, N. A., J. H. Arnsten, et al. (1997). "Efficacy of a smoking cessation program for hospital patients." <u>Archives Of Internal Medicine</u> **157**(22): 2653-2660.
- Rigotti, N. A., K. M. McKool, et al. (1994). "Predictors of smoking cessation after coronary artery bypass graft surgery. Results of a randomized trial with 5-year follow-up." Annals Of Internal Medicine **120**(4): 287-293.
- Rigotti, N. A., A. N. Thorndike, et al. (2006). "Bupropion for smokers hospitalized with acute cardiovascular disease." <u>The American Journal Of Medicine</u> **119**(12): 1080-1087.
- Rodriguez, R. M., O. Taylor, et al. (2007). "A Prospective, Randomized Trial in the Emergency Department of Suggestive Audio-Therapy under Deep Sedation for Smoking Cessation." The Western Journal Of Emergency Medicine 8(3): 79-83.
- Rosal, M. C. (1998). "Coronary Artery Smoking Intervention Study (CASIS): 5-year Follow-up." Health Psychology **17**(5): 476-478.
- Schiebel, N. E. E. and J. O. Ebbert (2007). "Quitline referral vs. self-help manual for tobacco use cessation in the Emergency Department: a feasibility study." <u>BMC Emergency Medicine</u> **7**: 15-15.
- Schofield, P. E., D. J. Hill, et al. (1999). "The effectiveness of a directly mailed smoking cessation intervention to Australian discharged hospital patients." <u>Preventive</u> Medicine **29**(6 Pt 1): 527-534.
- Simon, J. A., T. P. Carmody, et al. (2003). "Intensive smoking cessation counseling versus minimal counseling among hospitalized smokers treated with transdermal nicotine replacement: a randomized trial." <u>The American Journal Of Medicine</u> **114**(7): 555-562.
- Simon, J. A., C. Duncan, et al. (2009). "Sustained-release bupropion for hospital-based smoking cessation: a randomized trial." <u>Nicotine & Tobacco Research: Official Journal Of The Society For Research On Nicotine And Tobacco</u> **11**(6): 663-669.
- Simon, J. A., S. N. Solkowitz, et al. (1997). "Smoking cessation after surgery. A randomized trial." Archives Of Internal Medicine **157**(12): 1371-1376.
- Sivarajan Froelicher, E. S., N. H. Miller, et al. (2004). "High rates of sustained smoking cessation in women hospitalized with cardiovascular disease: the Women's Initiative for Nonsmoking (WINS)." <u>Circulation</u> **109**(5): 587-593.
- Smith, P. M. and E. Burgess (2009). "Smoking cessation initiated during hospital stay for patients with coronary artery disease: a randomized controlled trial." <u>CMAJ:</u>
 Canadian Medical Association Journal, Journal De L'association Medicale Canadienne **180**(13): 1297-1303.
- Smith, P. M., L. Corso, et al. (2011). "Nurse case-managed tobacco cessation interventions for general hospital patients: results of a randomized clinical trial." The Canadian Journal Of Nursing Research, Revue Canadienne De Recherche En Sciences Infirmi√ <u>**es**</u> **98-117**.
- Steinberg, M. B., J. Randall, et al. (2011). "Tobacco dependence treatment for hospitalized smokers: a randomized, controlled, pilot trial using varenicline." <u>Addictive Behaviors</u> **36**(12): 1127-1132.
- Stevens, V. J., R. E. Glasgow, et al. (1993). "A smoking-cessation intervention for hospital patients." <u>Medical Care</u> **31**(1): 65-72.
- Stevens, V. J., R. E. Glasgow, et al. (2000). "Implementation and effectiveness of a brief smoking-cessation intervention for hospital patients." <u>Medical Care</u> **38**(5): 451-459.
- Tonnesen, P., K. Mikkelsen, et al. (2006) "Nurse-conducted smoking cessation in patients with COPD using nicotine sublingual tablets and behavioral support." Chest, 334-342.

- Tonnesen, P. and K. L. Mikkelsen (2000) "Smoking cessation with four nicotine replacement regimes in a lung clinic." <u>The European respiratory journal : official journal of the European Society for Clinical Respiratory Physiology</u>, 717-722.
- Taylor, C. B., N. Houston-Miller, et al. (1990). "Smoking cessation after acute myocardial infarction: effects of a nurse-managed intervention." <u>Annals Of Internal Medicine</u> **113**(2): 118-123.
- Taylor, C. B., N. H. Miller, et al. (1996). "A nurse-managed smoking cessation program for hospitalized smokers." <u>American Journal Of Public Health</u> **86**(11): 1557-1560.
- Thomsen, T., H. Tonnesen, et al. (2010). "Brief smoking cessation intervention in relation to breast cancer surgery: A randomized controlled trial." <u>Nicotine & Tobacco Research</u> **12**(11): 1118-1124.
- Thomsen, T., N. Villebro, et al. (2010) "Interventions for preoperative smoking cessation." <u>Cochrane Database of Systematic Reviews</u> DOI: 10.1002/14651858.CD002294.pub3.
- Vial, R. J., T. E. Jones, et al. (2002). "Smoking cessation program using nicotine patches linking hospital to the community." <u>Journal of Pharmacy Practice and Research</u> **32**(1): 57-62.
- Wakefield, M., I. Olver, et al. (2004). "Motivational interviewing as a smoking cessation intervention for patients with cancer: randomized controlled trial." <u>Nursing Research</u> **53**(6): 396-405.
- Wiggers, L. C., E. M. Smets, et al. (2006) "The effect of a minimal intervention strategy in addition to nicotine replacement therapy to support smoking cessation in cardiovascular outpatients: a randomized clinical trial." European journal of cardiovascular prevention and rehabilitation: official journal of the European Society of Cardiology, Working Groups on Epidemiology & Prevention and Cardiac Rehabilitation and Exercise Physiology, 931-937.

REFERENCES FOR EXCLUDED PAPERS IN CHAPTER 1

- (2007). "Inpatient smoking-cessation programs get the job done." <u>AARC Times</u> **31**(10): 192-193.
- (2008). "Treating patients who use tobacco." Critical Care Nurse 28(5): 10-11.
- (2009). "Stop smoking hospitals pilots." Nursing Times 105(24): 2-3.
- (2010). "Thoracic surgeons can help patients stop smoking with a brief smoking cessation program." AHRQ Research Activities (360): 14-15.
- (2011). "Motivate patients to stop smoking." <u>Healthcare Benchmarks And Quality</u> Improvement **18**(1): 6-7.
- Allen, B., Jr., L. L. Pederson, et al. (1998). "Effectiveness of physicians-in-training counseling for smoking cessation in African Americans." <u>Journal Of The National Medical Association</u> **90**(10): 597-604.
- An, L. C., J. H. Bluhm, et al. (2008). "A randomized trial of a pay-for-performance program targeting clinician referral to a state tobacco quitline." <u>Archives Of Internal Medicine</u> **168**(18): 1993-1999.
- Bernstein, S. L., P. Bijur, et al. (2011). "A randomized trial of a multicomponent cessation strategy for emergency department smokers." <u>Academic Emergency Medicine:</u>
 Official Journal Of The Society For Academic Emergency Medicine **18**(6): 575-583.
- Canga, N., J. De Irala, et al. (2000). "Intervention study for smoking cessation in diabetic patients: a randomized controlled trial in both clinical and primary care settings." Diabetes Care **23**(10): 1455-1460.

- Carson, K. V., M. P. Brinn, et al. (2010) "Varenicline tartrate and counselling versus counselling alone in a randomised controlled trial for inpatient smoking cessation: 3 month interim results [abstract]." Respirology, A30.
- Choo, Y. M., K. C. Ong, et al. (2004) "Effectiveness of a smoking cessation program among hospitalized patients in Singapore." <u>Chest</u>, 713s.
- Dalton, J. A., I. Swenson, et al. (1991). "Counseling hospitalized patients to quit smoking-study of an educational intervention." <u>Journal Of Continuing Education In Nursing</u> **22**(5): 209-212.
- Fonteyn, M. E. (2004). "A nurse led smoking cessation intervention increased cessation rates after hospital admission for coronary heart disease." Evidence-Based Nursing 7(2): 46-46.
- Gies, C. E., D. Buchman, et al. (2008). "Effect of an inpatient nurse-directed smoking cessation program." Western Journal Of Nursing Research **30**(1): 6-19.
- Gritz, E. R., C. R. Carr, et al. (1991). "A smoking cessation intervention for head and neck cancer patients: trial design, patient accrual, and characteristics." <u>Cancer Epidemiology</u>, <u>Biomarkers & Prevention: A Publication Of The American Association For Cancer Research, Cosponsored By The American Society Of Preventive Oncology 1(1): 67-73.</u>
- Hanssen, T. A., J. E. Nordrehaug, et al. (2007). "Improving outcomes after myocardial infarction: a randomized controlled trial evaluating effects of a telephone follow-up intervention." <a href="European Journal Of Cardiovascular Prevention And Rehabilitation: Official Journal Of The European Society Of Cardiology, Working Groups On Epidemiology & Prevention And Cardiac Rehabilitation And Exercise Physiology 14(3): 429-437.
- Holmes-Rovner, M., M. Stommel, et al. (2008). "Does outpatient telephone coaching add to hospital quality improvement following hospitalization for acute coronary syndrome?" <u>Journal Of General Internal Medicine</u> **23**(9): 1464-1470.
- Jha, A. K. (2005). "In-hospital smoking cessation counseling after myocardial infarction." Journal of Clinical Outcomes Management **12**(5): 240-241.
- Joseph, A. M., S. M. Norman, et al. (1996) "The safety of transdermal nicotine as an aid to smoking cessation in patients with cardiac disease." <u>The New England journal of medicine</u>, 1792-1798.
- Lacasse, Y., R. Lamontagne, et al. (2005) "Randomized trial of a smoking cessation intervention in patients hospitalized in a cardio-respiratory institute." <u>Chest</u>, 204s.
- Lisspers, J., O. Sundin, et al. (1999). "Behavioral effects of a comprehensive, multifactorial program for lifestyle change after percutaneous transluminal coronary angioplasty: A prospective, randomized, controlled study." <u>Journal of Psychosomatic Research</u> **46**(2): 143-154.
- Mackay, M., A. Graham, et al. (2010). "12-MONTH EVALUATION OF A SMOKING CESSATION INTERVENTION FOR HOSPITALIZED CARDIAC PATIENTS." <u>Canadian Journal of</u> Cardiology **26**: 166D-166D.
- Maud-Christine, C. V. and S. Robichaud-Ekstrand (2005). "The effectiveness of a nursing inpatient smoking cessation program in individuals woith cardiovscular disease." Nursing Research **54**(4): 243-254.
- Mohjuddin, S. M., A. N. Mooss, et al. (2006) "Intensive multicomponent smoking cessation intervention decreases mortality in hospitalized high-risk cardiac smokers." <u>Journal of the American College of Cardiology</u>, 375a.
- Moller, A. M., T. Pedersen, et al. (2003). "Effect of smoking on early complications after elective orthopaedic surgery." <u>Journal of Bone & Joint Surgery, British Volume</u> **85B**(2): 178-182.

- Murray, E. W. (2002). "A preoperative smoking intervention decreased postoperative complications in elective knee or hip replacement." <u>Evidence Based Nursing</u> **5**(3): 84-85.
- Park, E. R., S. Japuntich, et al. (2011). "A smoking cessation intervention for thoracic surgery and oncology clinics: a pilot trial." <u>Journal Of Thoracic Oncology: Official Publication</u>
 Of The International Association For The Study Of Lung Cancer **6**(6): 1059-1065.
- Peterson, W. (2004). "A nurse managed smoking cessation and relapse prevention programme did not reduce smoking rates at 12 months beyond rates achieved by usual care in women with cardiovascular disease." Evidence Based Nursing 7(3): 83-84.
- Reid, R. D., D. A. Aitken, et al. (2011). "Randomized trial of an automated telephone followup system for smoking cessation in smokers with CHD." <u>Canadian Journal of</u> <u>Cardiology</u> **27**(5 SUPPL. 1).
- Richman, P. B., S. Dinowitz, et al. (2000). "The emergency department as a potential site for smoking cessation intervention: a randomized, controlled trial." <u>Academic Emergency Medicine: Official Journal Of The Society For Academic Emergency Medicine 7</u>(4): 348-353.
- Stainislaw, A. E. and M. E. Wewers (1994). "A SMOKING CESSATION INTERVENTION WITH HOSPITALIZED SURGICAL CANCER-PATIENTS A PILOT-STUDY." <u>Cancer Nursing</u> **17**(2): 81-86.
- Tan, S. T., K. Rajpal, et al. (2011). "Smoking cessation in patients undergoing treatment for head and neck cancer." <u>The New Zealand Medical Journal</u> **124**(1328): 130-131.
- Thorndike, A. N., S. Regan, et al. (2008). "Depressive symptoms and smoking cessation after hospitalization for cardiovascular disease." <u>Archives Of Internal Medicine</u> **168**(2): 186-191.
- Uzuner, O., I. Goldstein, et al. (2008). "Identifying patient smoking status from medical discharge records." <u>Journal of the American Medical Informatics Association</u> **15**(1): 14-25.
- van Elderen-van Kemenade, T., S. Maes, et al. (1994). "Effects of a health education programme with telephone follow-up during cardiac rehabilitation." The British Journal Of Clinical Psychology / The British Psychological Society 33 (Pt 3): 367-378.
- Vander Weg, M. W., R. C. Klesges, et al. (2008) "Trial design: blood pressure control and weight gain prevention in prehypertensive and hypertensive smokers: the treatment and prevention study." <u>Contemporary clinical trials</u>, 281-292.
- Volpp, K. G., A. Gurmankin Levy, et al. (2006). "A randomized controlled trial of financial incentives for smoking cessation." <u>Cancer Epidemiology, Biomarkers & Prevention: A Publication Of The American Association For Cancer Research, Cosponsored By The American Society Of Preventive Oncology</u> **15**(1): 12-18.
- Wolfenden, L., J. Wiggers, et al. (2008). "Pilot of a preoperative smoking cessation intervention incorporating post-discharge support from a Quitline." <u>Health Promotion Journal Of Australia: Official Journal Of Australian Association Of Health Promotion Professionals</u> **19**(2): 158-160.
- Wolfenden, L., J. Wiggers, et al. (2005). "Increasing smoking cessation care in a preoperative clinic: a randomized controlled trial." <u>Preventive Medicine</u> **41**(1): 284-290.
- Wong, K. W., K. Y. Wong, et al. (2005). "Effects of nurse-initiated telephone follow-up on self-efficacy among patients with chronic obstructive pulmonary disease." <u>Journal of Advanced Nursing</u> **49**(2): 210-222.

REFERENCES FOR INCLUDED PAPERS IN CHAPTER 2

- Albrecht, S., L. Payne, et al. (1998). "A preliminary study of the use of peer support in smoking cessation programs for pregnant adolescents." <u>Journal Of The American Academy Of Nurse Practitioners</u> **10**(3): 119-125.
- Baric, L. (1976). "A study of health education aspects of smoking in pregnancy." <u>International</u> Journal of Health Education **19**(2): 1-17.
- Bauman KE, K. G., Dent CW, Bryan ES. (1983). "The influence of observing carbon monoxide level on cigarette smoking by public prenatal patients. ." <u>American Journal of Public</u> Health **73**: 1089-1091.
- Belizan, J. M. (1995). "Impact of health education during pregnancy on behavior and utilization of health resources." <u>American Journal of Obstetrics and Gynecology</u> **173**: 894-899.
- Bullock, L., K. D. Everett, et al. (2009). "Baby BEEP: A randomized controlled trial of nurses' individualized social support for poor rural pregnant smokers." <u>Maternal And Child Health Journal</u> **13**(3): 395-406.
- Bullock LF, H. A., Duff GB, Wells JE. (1995). "Telephone support for pregnant women: outcome in late pregnancy." <u>New Zealand Medical Journal</u> **108**: 476-478.
- Burling, A., E. Bigelow, et al. (1991). "Smoking during pregnancy: Reduction via objective assessment and directive advice." Behavior Therapy **22**(1): 31-40.
- Cinciripini, Pm, et al. (2000) "An evaluation of videotaped vignettes for smoking cessation and relapse prevention during pregnancy: the very important pregnant smokers (VIPS) program." <u>Tobacco Control</u>, 61-63.
- Coleman, T., S. Cooper, et al. (2012). "A randomized trial of nicotine-replacement therapy patches in pregnancy." The New England Journal Of Medicine **366**(9): 808-818.
- Cope, G. F., P. Nayyar, et al. (2003). "Feedback from a point-of-care test for nicotine intake to reduce smoking during pregnancy." <u>Annals Of Clinical Biochemistry</u> **40**(Pt 6): 674-679.
- de Vries, H., M. Bakker, et al. (2006). "The effects of smoking cessation counseling by midwives on Dutch pregnant women and their partners." <u>Patient Education And</u> Counseling **63**(1-2): 177-187.
- Donatelle, R. J., S. L. Prows, et al. (2000). "Randomised controlled trial using social support and financial incentives for high risk pregnant smokers: significant other supporter (SOS) program." <u>Tobacco Control</u> **9 Suppl 3**: III67-III69.
- Dornelas, A. (2008). "Addictions to cocaine, alcohol, or cigarettes." <u>Psychotherapy with cardiac patients: Behavioral cardiology in practice.</u>: 157-172.
- Dornelas, E. A., J. Magnavita, et al. (2006). "Efficacy and cost-effectiveness of a clinic-based counseling intervention tested in an ethnically diverse sample of pregnant smokers." <u>Patient Education And Counseling</u> **64**(1-3): 342-349.
- Dunkley, J. (1997). "Training midwives to help pregnant women stop smoking." <u>Nursing</u> <u>Times</u> **93**(5): 64-66.
- Ershoff, D. H., V. P. Quinn, et al. (1999). "The Kaiser Permanente prenatal smoking-cessation trial: when more isn't better, what is enough?" <u>American Journal Of Preventive</u> Medicine **17**(3): 161-168.
- Ershoff, D. H., V. P. Quinn, et al. (1995). "Relapse prevention among women who stop smoking early in pregnancy: a randomized clinical trial of a self-help intervention." <u>American Journal Of Preventive Medicine</u> **11**(3): 178-184.
- Ershoff DH, Q. V., Mullen PD. (1989). "A randomized trial of a serialized self-help smoking cessation program for pregnant women in an HMO." <u>American Journal of Public Health</u> **79**(2): 182-187.
- Gielen, A. C., R. Windsor, et al. (1997) "Evaluation of a smoking cessation intervention for pregnant women in an urban prenatal clinic." <u>Health education research</u>, 247-254.

- Hajek, P., R. West, et al. (2001). "Randomized controlled trial of a midwife-delivered brief smoking cessation intervention in pregnancy." <u>Addiction (Abingdon, England)</u> **96**(3): 485-494.
- Hannover, W., J. R. Thyrian, et al. (2008) "Smoking during pregnancy and postpartum: Smoking rates and intention to quit smoking or resume after pregnancy." <u>Journal of</u> Womens Health, 631-640.
- Hartmann, K. E., J. M. Thorp, Jr., et al. (1996). "A randomized controlled trial of smoking cessation intervention in pregnancy in an academic clinic." <u>Obstetrics And Gynecology</u> **87**(4): 621-626.
- Hegaard, H. K., H. Kjaergaard, et al. (2003) "Multimodal intervention raises smoking cessation rate during pregnancy." <u>Acta obstetricia et gynecologica Scandinavica</u>, 813-819.
- Heil, S. H., S. T. Higgins, et al. (2008). "Effects of voucher-based incentives on abstinence from cigarette smoking and fetal growth among pregnant women." <u>Addiction</u> (Abingdon, England) **103**(6): 1009-1018.
- Higgins, S. T., I. M. Bernstein, et al. (2010). "Effects of smoking cessation with voucher-based contingency management on birth outcomes." <u>Addiction (Abingdon, England)</u> **105**(11): 2023-2030.
- Higgins, S. T., S. H. Heil, et al. (2004). "A pilot study on voucher-based incentives to promote abstinence from cigarette smoking during pregnancy and postpartum." <u>Nicotine & Tobacco Research: Official Journal Of The Society For Research On Nicotine And Tobacco 6(6): 1015-1020.</u>
- Hjalmarson, A. I., L. Hahn, et al. (1991). "Stopping smoking in pregnancy: effect of a self-help manual in controlled trial." <u>British Journal Of Obstetrics And Gynaecology</u> **98**(3): 260-264.
- Hotham, E. D., A. L. Gilbert, et al. (2006). "A randomised-controlled pilot study using nicotine patches with pregnant women." <u>Addictive Behaviors</u> **31**(4): 641-648.
- Johnson, J. L., P. A. Ratner, et al. (2000). "Preventing smoking relapse in postpartum women." Nursing Research **49**(1): 44-52.
- Kapur, B., R. Hackman, et al. (2001). "Randomized, double-blind, placebo-controlled trial of nicotine replacement therapy in pregnancy." <u>Current Therapeutic Research Clinical and Experimental</u> **62**(4): 274-278.
- Kendrick, J. S., S. C. Zahniser, et al. (1995). "Integrating smoking cessation into routine public prenatal care: the Smoking Cessation in Pregnancy project." <u>American Journal Of Public Health</u> **85**(2): 217-222.
- Lawrence, T., P. Aveyard, et al. (2003). "A cluster randomised controlled trial of smoking cessation in pregnant women comparing interventions based on the transtheoretical (stages of change) model to standard care." Tobacco Control 12(2): 168-177.
- Lilley J, F. D. (1986). "A randomised controlled trial of individual counselling of smokers in pregnancy." Public Health **100**: 309-315.
- Loeb BK, W. G., Bailey J. (1983). "Smoking intervention in pregnancy. Proceedings of the Fifth World Conference on Smoking and Health." <u>Winnipeg, Canada. Ottawa: Canadian</u> Council on Smoking and Health: 389-395.
- Lowe, J. B. and M. Wakefield (1998). "Smoking and pregnancy: time to implement evidence-based solutions." <u>Australian And New Zealand Journal Of Public Health</u> **22**(5): 523-524
- Lowe, J. B., R. Windsor, et al. (1997). "Smoking relapse prevention methods for pregnant women: a formative evaluation." <u>American Journal Of Health Promotion: AJHP</u> **11**(4): 244-246.

- MacArthur C, K. E., Newton JR. (1987). "Effect of anti-smoking health education on infant size at birth: a randomized controlled trial." <u>British Journal of Obstetrics and</u> Gynaecology **94**: 295-300.
- Malchodi, C. S., C. Oncken, et al. (2003). "The effects of peer counseling on smoking cessation and reduction." <u>Obstetrics And Gynecology</u> **101**(3): 504-510.
- Mayer, J. P., B. Hawkins, et al. (1990). "A randomized evaluation of smoking cessation interventions for pregnant women at a WIC clinic." <u>American Journal Of Public</u> Health **80**(1): 76-78.
- McBride, C. M., D. H. Baucom, et al. (2004). "Prenatal and postpartum smoking abstinence a partner-assisted approach." <u>American Journal Of Preventive Medicine</u> **27**(3): 232-238
- McBride, C. M., S. J. Curry, et al. (1999). "Prevention of relapse in women who quit smoking during pregnancy." <u>American Journal Of Public Health</u> **89**(5): 706-711.
- McLeod, D., S. Pullon, et al. (2004). "Can support and education for smoking cessation and reduction be provided effectively by midwives within primary maternity care?" Midwifery **20**(1): 37-50.
- Moore, L., R. Campbell, et al. (2002). "Self help smoking cessation in pregnancy: cluster randomised controlled trial." <u>BMJ (Clinical Research Ed.)</u> **325**(7377): 1383-1383.
- Morasco, B. J., E. A. Dornelas, et al. (2006). "Spontaneous smoking cessation during pregnancy among ethnic minority women: a preliminary investigation." <u>Addictive</u> Behaviors **31**(2): 203-210.
- O'Connor, A. M., B. L. Davies, et al. (1992). "Effectiveness of a pregnancy smoking cessation program." <u>Journal Of Obstetric, Gynecologic, And Neonatal Nursing: JOGNN / NAACOG</u> **21**(5): 385-392.
- Oncken, C., E. Dornelas, et al. (2008). "Nicotine gum for pregnant smokers: a randomized controlled trial." Obstetrics And Gynecology **112**(4): 859-867.
- Panjari, M., R. Bell, et al. (1999). "A randomized controlled trial of a smoking cessation intervention during pregnancy." <u>The Australian & New Zealand Journal Of Obstetrics</u> & Gynaecology **39**(3): 312-317.
- Patten, C. A., R. A. Windsor, et al. (2010). "Feasibility of a tobacco cessation intervention for pregnant Alaska Native women." <u>Nicotine & Tobacco Research: Official Journal Of The Society For Research On Nicotine And Tobacco</u> **12**(2): 79-87.
- Pbert, L., J. K. Ockene, et al. (2004) "A community health center smoking-cessation intervention for pregnant and postpartum women." <u>American journal of preventive medicine</u>, 377-385.
- Petersen, L., J. Handel, et al. (1992). "Smoking reduction during pregnancy by a program of self-help and clinical support." Obstetrics And Gynecology **79**(6): 924-930.
- Polanska K, H. W., Sobala W, Lowe JB. (2004). "Efficacy and Effectiveness of the smoking cessation program for pregnant women." <u>International Journal of Occupational</u> Medicine and Environmental Health **17**(3): 369-377.
- Pollak, K. I., C. A. Oncken, et al. (2007) "Nicotine replacement and behavioral therapy for smoking cessation in pregnancy." <u>American journal of preventive medicine</u>, 297-305.
- Reading AE, S. C., Cox DNB, Campbell S. (1982). "Health beliefs and health care behaviour in pregnancy." <u>Psychological Medicine</u> **12**: 379-383.
- Reitzel, L. R., J. I. Vidrine, et al. (2010). "Preventing postpartum smoking relapse among diverse low-income women: a randomized clinical trial." <u>Nicotine & Tobacco Research: Official Journal Of The Society For Research On Nicotine And Tobacco</u> **12**(4): 326-335.
- Rigotti, N. A., E. R. Park, et al. (2006). "Efficacy of telephone counseling for pregnant smokers: a randomized controlled trial." <u>Obstetrics And Gynecology</u> **108**(1): 83-92.

- Secker-Walker, R. H., L. J. Solomon, et al. (1994). "Individualized smoking cessation counseling during prenatal and early postnatal care." <u>American Journal Of Obstetrics</u> And Gynecology **171**(5): 1347-1355.
- Secker-Walker, R. H., L. J. Solomon, et al. (1995). "Smoking relapse prevention counseling during prenatal and early postnatal care." <u>American Journal Of Preventive Medicine</u> **11**(2): 86-93.
- Secker-Walker, R. H., L. J. Solomon, et al. (1998). "Reducing smoking during pregnancy and postpartum: physician's advice supported by individual counseling." Preventive Medicine 27(3): 422-430.
- Secker-Walker, R. H., L. J. Solomon, et al. (1997). "Modeling smoking cessation: exploring the use of a videotape to help pregnant women quit smoking." <u>Women & Health</u> **25**(1): 23-35.
- Severson, H. H., J. A. Andrews, et al. (1997). "Reducing maternal smoking and relapse: long-term evaluation of a pediatric intervention." <u>Preventive Medicine</u> **26**(1): 120-130.
- Sexton M, H. J. (1984). "A clinical trial of change in maternal smoking and its effect on birth weight." JAMA **251**: 911-915.
- Solomon, L. J., R. H. Secker-Walker, et al. (2000). "Proactive telephone peer support to help pregnant women stop smoking." <u>Tobacco Control</u> **9 Suppl 3**: III72-III74.
- Stotts, A. L., C. C. Diclemente, et al. (2002). "One-to-one: a motivational intervention for resistant pregnant smokers." <u>Addictive Behaviors</u> **27**(2): 275-292.
- Strecher, V. J., K. R. Bishop, et al. (2000). "Quit for keeps: tailored smoking cessation guides for pregnancy and beyond." <u>Tobacco Control</u> **9 Suppl 3**: III78-III79.
- Tappin, D. M., M. A. Lumsden, et al. (2005). "Randomised controlled trial of home based motivational interviewing by midwives to help pregnant smokers quit or cut down." BMJ (Clinical Research Ed.) **331**(7513): 373-377.
- Tappin, D. M., M. A. Lumsden, et al. (2000). "The effect of home-based motivational interviewing on the smoking behaviour of pregnant women: a pilot randomized controlled efficacy study." <u>Ambulatory Child Health</u> **6**: 34-36.
- Thornton, L. (1997). "Smoking and pregnancy: feasibility and effectiveness of a smoking intervention programme among pregnant women [thesis]." <u>Dublin: Dept of Public</u> Health.
- Tsoh, J. Y., M. A. Kohn, et al. (2010). "Promoting smoking cessation in pregnancy with Video Doctor plus provider cueing: a randomized trial." <u>Acta Obstetricia Et Gynecologica</u> Scandinavica **89**(4): 515-523.
- Valbo, A. and P. Schioldborg (1994). "Smoking cessation in pregnancy: The effect of self-help manuals." <u>Journal of Maternal-Fetal Investigation</u> **4**(3): 167-170.
- Valbo A, S. P. (1991). "Smoking cessation in pregnancy: mode of intervention and effect. ."

 <u>Acta Obstetricia et Gynecologica Scandinavica</u> **70**(309-13).
- Valbo, A., D. S. Thelle, et al. (1996). "Smoking cessation in pregnancy: A multicomponent intervention study." Journal of Maternal-Fetal Investigation **6**(1): 3-8.
- Van't Hof, S. M., M. A. Wall, et al. (2000) "Randomised controlled trial of a postpartum relapse prevention intervention." Tobacco control, Iii64-66.
- Wall, M. A., H. H. Severson, et al. (1995). "Pediatric office-based smoking intervention: impact on maternal smoking and relapse." <u>Pediatrics</u> **96**(4 Pt 1): 622-628.
- Walsh, R. A., S. Redman, et al. (1997). "A smoking cessation program at a public antenatal clinic." <u>American Journal Of Public Health</u> **87**(7): 1201-1204.
- Windsor, R. A. (2000). "Counselling smokers in Medicaid maternity care: the SCRIPT project." <u>Tobacco Control</u> **9 Suppl 1**: I62-I62.
- Windsor, R. A., C. Q. Li, et al. (1993). "The dissemination of smoking cessation methods for pregnant women: achieving the year 2000 objectives." <u>American Journal Of Public</u> Health **83**(2): 173-178.

- Windsor RA, S. D., Samuelsson C, Bartlett EE, Manzella B, Reese Y, et al. (1985). "The effectiveness of smoking cessation methods for smokers in public health maternity clinics: a randomized trial." American Journal of Public Health **75**: 1389-1392.
- Winickoff, J. P., E. A. Healey, et al. (2010). "Using the postpartum hospital stay to address mothers' and fathers' smoking: the NEWS study." <u>Pediatrics</u> **125**(3): 518-525.
- Wisborg, K., T. B. Henriksen, et al. (2000). "Nicotine patches for pregnant smokers: a randomized controlled study." <u>Obstetrics And Gynecology</u> **96**(6): 967-971.

REFERENCES FOR EXCLUDED PAPERS IN CHAPTER 2

- (1997). "Smoking cessation program focuses on pregnant women." <u>Healthcare Demand & Disease Management</u> **3**(11): 169-173.
- Albrecht, S. A., D. Caruthers, et al. (2006). "A randomized controlled trial of a smoking cessation intervention for pregnant adolescents." <u>Nursing Research</u> **55**(6): 402-410.
- Atkinson, E., L. Hotham, et al. (2003) "Nicotine replacement therapy as an adjunct to smoking cessation counselling in pregnancy a randomised study to evaluate efficacy in an antenatal clinic setting." <u>Australian and New Zealand Journal of Obstetrics and Gynaecology</u>, 175-187.
- Bauman KE, K. G., Dent CW, Bryan ES. (1983). "The influence of observing carbon monoxide level on cigarette smoking by public prenatal patients. ." <u>American Journal of Public</u> Health **73**: 1089-1091.
- Byrd, J. C. and C. D. Meade (1993). "Smoking cessation among pregnant women in an urban setting." Wisconsin Medical Journal **92**(11): 609-612.
- Campbell, E., R. A. Walsh, et al. (2006). "A group randomised trial of two methods for disseminating a smoking cessation programme to public antenatal clinics: effects on patient outcomes." <u>Tobacco Control</u> **15**(2): 97-102.
- Chen-Louie, T. (1993). "[Commentary on] Health education for pregnant smokers: its behavioral impact and cost benefit. Windsor RA, Lowe JB, Perkins LL et al. AM J PUBLIC HEALTH 1993;83(2):201-6." <u>AWHONN's Women's Health Nursing Scan</u> **7**(4): 12-13.
- de Weerd, S., C. M. Thomas, et al. (2001). "Maternal smoking cessation intervention: targeting women and their partners before pregnancy." <u>American Journal Of Public Health</u> **91**(11): 1733-1734.
- Donovan, J. W. (1996) "Randomised controlled trial of anti-smoking advice in pregnancy: 20 years on." <u>Journal of Epidemiology and Community Health</u>, 237-238.
- Donovan, J. W. (1996). "Randomised controlled trial of anti-smoking advice in pregnancy. 1977." <u>Journal Of Epidemiology And Community Health</u> **50**(3): 232-236.
- Edwards, N. and N. Sims-Jones (1998). "Smoking and smoking relapse during pregnancy and postpartum: results of a qualitative study." <u>Birth (Berkeley, Calif.)</u> **25**(2): 94-100.
- El-Mohandes, A., M. El-Khorazaty, et al. (2011). "Smoking Cessation and Relapse Among Pregnant African-American Smokers in Washington, DC." <u>Maternal & Child Health</u> Journal **15**: 96-106.
- Gadomski, A., L. Adams, et al. (2011). "Effectiveness of a combined prenatal and postpartum smoking cessation program." <u>Maternal And Child Health Journal</u> **15**(2): 188-197.
- Groner, J. A., K. Ahijevych, et al. (2000). "The impact of a brief intervention on maternal smoking behavior." <u>Pediatrics</u> **105**(1 Pt 3): 267-271.

- Haddow, J. E., G. J. Knight, et al. (1991). "Cotinine-assisted intervention in pregnancy to reduce smoking and low birthweight delivery." <u>British Journal Of Obstetrics And Gynaecology</u> **98**(9): 859-865.
- Health Technology, A. (2010) "A pragmatic randomized controlled trial of physical activity as an aid to smoking cessation during pregnancy (Project record)." <u>Health Technology</u> Assessment.
- Hennrikus, D., P. Pirie, et al. (2010). "Increasing support for smoking cessation during pregnancy and postpartum: results of a randomized controlled pilot study." <u>Preventive Medicine</u> **50**(3): 134-137.
- Hughes, E. G., D. A. Lamont, et al. (2000). "Randomized trial of a "stage-of-change" oriented smoking cessation intervention in infertile and pregnant women." <u>Fertility And Sterility</u> **74**(3): 498-503.
- Jehn, L., N. Lokker, et al. (2003). "First Breath prenatal smoking cessation pilot study: preliminary findings." <u>WMJ: Official Publication Of The State Medical Society Of</u> Wisconsin **102**(3): 29-34.
- Kendzor, D. E., M. S. Businelle, et al. (2010). "Breast feeding is associated with postpartum smoking abstinence among women who quit smoking due to pregnancy." <u>Nicotine & Tobacco Research: Official Journal Of The Society For Research On Nicotine And Tobacco 12</u>(10): 983-988.
- Lemola, S. and A. Grob (2008). "Smoking cessation during pregnancy and relapse after childbirth: the impact of the grandmother's smoking status." <u>Maternal And Child Health Journal</u> **12**(4): 525-533.
- Lillington, L., J. Royce, et al. (1995). "Evaluation of a smoking cessation program for pregnant minority women." <u>Cancer Practice</u> **3**(3): 157-163.
- Lowe, J. B., K. P. Balanda, et al. (2002). "Dissemination of an efficacious antenatal smoking cessation program in public hospitals in Australia: a randomised controlled trial." Health Education & Behavior **29**(5): 608-620.
- Pollak, K. I., C. M. McBride, et al. (2001). "Women's perceived and partners' reported support for smoking cessation during pregnancy." <u>Annals Of Behavioral Medicine: A</u> Publication Of The Society Of Behavioral Medicine **23**(3): 208-214.
- Roske, K., W. Hannover, et al. (2009). "Smoking Cessation Counselling for Pregnant and Postpartum Women among Midwives, Gynaecologists and Paediatricians in Germany." <u>International Journal of Environmental Research and Public Health</u> **6**(1): 96-107.
- Ruggiero, L., C. A. Redding, et al. (1997). "A stage-matched smoking cessation program for pregnant smokers." <u>American Journal of Health Promotion</u> **12**(1): 31-34.
- Sheahan, S. L. and S. M. Wilson (1997). "Smoking cessation for pregnant women and their partners: a pilot study." <u>Journal Of The American Academy Of Nurse Practitioners</u> **9**(7): 323-326.
- Stanton, W. R., J. B. Lowe, et al. (2004). "Randomised control trial of a smoking cessation intervention directed at men whose partners are pregnant." <u>Preventive Medicine</u> **38**(1): 6-9.
- Valanis, B., E. Lichtenstein, et al. (2001). "Maternal smoking cessation and relapse prevention during health care visits." <u>American Journal Of Preventive Medicine</u> **20**(1): 1-8.
- Windsor, R. A. (2000). "Counselling smokers in Medicaid maternity care: the SCRIPT project." <u>Tobacco Control</u> **9 Suppl 1**: I62-I62.
- Yilmaz, G., C. Karacan, et al. (2006) "Brief intervention on maternal smoking: a randomized controlled trial." Child: care, health and development, 73-79.

ADDITIONAL REFERENCES

- Dolan-Mullen, P., G. Ramirez, et al. (1994). "A meta-analysis of randomized trials of prenatal smoking cessation interventions." <u>American Journal Of Obstetrics And Gynecology</u> **171**(5): 1328-1334.
- Hajek, P., L. F. Stead, et al. (2005). "Relapse prevention interventions for smoking cessation." Cochrane Database Of Systematic Reviews (Online)(1): CD003999.
- Kelley, K., R. Bond, et al. (2001). "Effective approaches to persuading pregnant women to quit smoking: a meta-analysis of intervention evaluation studies." <u>British Journal Of Health Psychology</u> **6**(Pt 3): 207-228.
- Lumley, J., C. Chamberlain, et al. (2009). "Interventions for promoting smoking cessation during pregnancy." <u>Cochrane Database Of Systematic Reviews (Online)(3)</u>: CD001055.
- Lumley, J., S. Oliver, et al. (2000). "Interventions for promoting smoking cessation during pregnancy." Cochrane Database Of Systematic Reviews (Online)(2): CD001055.
- Melvin, C. L., P. Dolan-Mullen, et al. (2000). "Recommended cessation counselling for pregnant women who smoke: a review of the evidence." <u>Tobacco Control</u> **9 Suppl 3**: III80-III84.
- Mullen, P. D., I. Pollak, et al. (1999). "Success attributions for stopping smoking during pregnancy, self-efficacy, and postpartum maintenance." <u>Psychology of Addictive</u> Behaviors **13**(3): 198-206.
- Myers (2009). "Rapid review of interventions to prevent relapse in pregnant ex-smokers. Report to National Institute for Health and Clinical Excellence." <u>NICE</u>.
- Naughton, F., A. T. Prevost, et al. (2008). "Self-help smoking cessation interventions in pregnancy: a systematic review and meta-analysis." <u>Addiction (Abingdon, England)</u> **103**(4): 566-579.
- Taylor, T. H., P. (2001). "Smoking cessation services for pregnant women. Survey of English health Authorities." Report to Health Development Agency and Department of Health.
- Windsor, R. A., N. R. Boyd, et al. (1998). "A meta-evaluation of smoking cessation intervention research among pregnant women: improving the science and art." <u>Health Education Research</u> **13**(3): 419-438.

Appendices

APPENDIX 1: REVIEW PROTOCOL FOR REVIEWS 2 & 3

Overview of project

The National Institute for Health and Clinical Excellence (NICE) has been asked by the Department of Health to develop two separate pieces of complementary guidance on:

- 'Smoking cessation in secondary care: acute and maternity services'
- 'Smoking cessation in secondary care: mental health services'.

The guidance will address smokefree policies and smoking cessation and make recommendations on approaches to help secondary care commissioners, professionals and managers (including patients and service users and their family or carers, visitors and staff) in hospitals and other acute, maternity or mental healthcare settings (including emergency care, planned specialist medical care or surgery, and maternity care provided in hospitals, outpatient clinics, community outreach and rural units, as well as intensive services in psychiatric units and secure hospitals).

There are five components of work associated with the guidance development:

- 1. Smoking cessation in acute and obstetric services: one review of effectiveness and one review of barriers and facilitators (reviews 2 & 3).
- 2. Smoking cessation in mental health services: one review of effectiveness and one review of barriers and facilitators (reviews 4 & 5).
- 3. Smokefree strategies and interventions in secondary care settings: one review of effectiveness and one review of barriers and facilitators (reviews 6 & 7).
- 4. An economic analysis (cost effectiveness review and economic model)
- 5. Review of effects of nicotine in secondary care (review 1)

The CPHE has commissioned the National Centre for Smoking Cessation and Training (NCSCT) to deliver four of these components (1,2,3 and 5).

This review protocol sets out the process for Component One - Smoking cessation in acute and maternity services: one review of effectiveness (review 2) and one review of barriers and facilitators (review 3).

The aim of these reviews is to answer key questions as set out in the final scope document for the guidance on 'Smoking cessation in secondary care: acute and maternity services'.

The Review Team

This review will be led by Miss Katie Myers. She has led a NICE review of Relapse Prevention Interventions in Pregnancy¹ and was the lead author on the Pre-operative Smoking Cessation

systematic review². Ms Myers has experience in searching literature for systematic reviews and project management. Professor Hajek will lead on the writing of the review. He has a long history of working with NICE and extensive experience in systematic reviews¹⁻⁶. Dr McRobbie will assist the Project Team with literature screening and quality appraisal. He has led on a NICE systematic review (see McRobbie et al 2006³) and is an author of two Cochrane Systematic Reviews^{7 8} and another recent systematic review². Dr McRobbie was also a lead author of the literature review for the New Zealand Smoking Cessation Guidelines⁹.

Mr Nigel Chee will provide expert project management support to the Project Team given the tight timeframes for this Component. He is an experienced manager with experience in managing large and complex health research, strategy, policy and implementation projects. He is also a co-author of the Clinical Guidelines for Weight Management in New Zealand Adults and the Clinical Guidelines for Weight Management in New Zealand Children¹⁰. He will primarily focus on driving the process for the project to ensure timelines are met and will also manage the relationships between the key stakeholders (including the Project Team, Independent Information Specialist, collaborators, NCSCTC CIC and NICE).

Independent Information Specialist

In addition to the skills and experience of the Project Team an independent information specialist (Ms Claire Stansfield) from the Evidence for Policy and Practice Information and Co-ordinating Centre (EPPI-Centre) will provide advice on the search strategy and the approach to undertaking the literature search. Ms. Stansfield has extensive expertise in methods for identifying research for systematic reviews, is familiar with the syntax requirements of the databases used in NICE systematic reviews, and is a member of the Cochrane Collaboration's Information Retrieval Methods Group.

Collaborators

This review will also involve several other collaborators (listed below) who are leading components 2 and 3. The rationale for involving these wider collaborators is that we believe there are significant overlaps between the four components. Although each component "stands alone", we believe that working as a broader collective team will enable synergies across the work to be completed. The wider team is multi-disciplinary consisting of health and clinical psychologists, clinicians, research nurses, epidemiologists and medical statisticians and covers a wide range of specialist technical expertise including mental health care, secondary care and tobacco control research.

- Professor Ann McNeill (University of Nottingham);
- Dr Jo Leonardi-Bee (University of Nottingham);
- Dr Rachael Murray (University of Nottingham);
- Dr Elena Ratschen (University of Nottingham);
- Professor Sarah Lewis (University of Nottingham);
- Ms Kathryn Angus (University of Stirling); and
- Mr Douglas Eadie (University of Stirling).

The review process

This review will involve the following steps, which are described further within this protocol.

- 1) Searching and retrieval of relevant evidence/studies as outlined in the search protocol and strategy (see Appendix 1)
- 2) Selecting relevant evidence/studies using appropriate title/abstract screening checklists (see Appendix 2). Titles/abstracts will be screened independently by two reviewers.
- 3) Retrieval of full papers assessed to be potentially relevant following title/abstract screening.
- 4) Full papers will be screened independently by two reviewers and quality assessed using the NICE quality appraisal checklists (see Appendices 4-6).
- 5) Data will be extracted from each paper and entered into data extraction tables (see Appendices 7 & 8).
- 6) Data will be collated and presented in evidence tables, narrative summaries, summary tables, graphical presentation, and meta-analysis where appropriate. Sensitivity analyses related to inequality measures will be carried out, where possible.
- 7) Evidence statements and applicability statements will be formulated.

Project deliverables

Review 2

At the completion of this process the review team will:

- 1 Submit a 1st draft of the review to the NICE Team by 16 March 2012
- 2 Undertake any amendments to the draft following NICE comments and provide a revised draft (2nd draft) by 9 April 2012
- 3 Present the review findings to the PDG meeting on 25 April 2012
- 4 Undertake any amendments to the reviews following comment from the PDG and summit a **3**rd **draft by** 8 May 2012
- 5 Provision of written contributions and technical support during and after the completion of the reviews, as required during the development of the public health programme guidance. This will include:
 - Supporting the NICE Team in responding to any stakeholder comments on the reviews during the consultation on the evidence and draft guidance (consultation is currently planned for April to July 2013).
 - Attendance at PDG meetings as required (dates for these meetings are outlined in Annex 2).
- 6 Submit the **final review** following public consultation, by 31 July 2013

Review 3

At the completion of this process the review team will:

- 7 Submit a **1**st **draft of the review** to the NICE Team by 4 May 2012
- 8 Undertake any amendments to the draft following NICE comments and provide a revised draft (2nd draft) by 28 May 2012
- 9 Present the review findings to the PDG meeting on 13 June 2012
- 10 Undertake any amendments to the reviews following comment from the PDG and summit a **3**rd **draft by** 25 June 2012

- 11 Provision of written contributions and technical support during and after the completion of the reviews, as required during the development of the public health programme guidance. This will include:
 - Supporting the NICE Team in responding to any stakeholder comments on the reviews during the consultation on the evidence and draft guidance (consultation is currently planned for April to July 2013).
 - Attendance at PDG meetings as required (dates for these meetings are outlined in Annex 2).
- 12 Submit the **final review** following public consultation, by 31 July 2013

Background

Hospitalisation provides a unique opportunity for people to stop smoking. Smokers who are admitted to hospital are often highly motivated to quit and the hospital setting provides a potentially supportive environment to do so. Hospitals are smokefree environments and admission brings people into direct contact with healthcare professionals who can advise on giving up smoking and offer evidence-based treatment.

Smoking cessation counselling delivered in an acute hospital setting, combined with follow-up support on discharge, seems to increase smoking cessation rates¹¹. There are also data from systematic reviews to show that intensive smoking cessation interventions provided to pregnant women who smoke and delivered to people awaiting surgery can be effective in increasing long-term cessation rates. (Lumley et al., 2009; Moller & Villebro, 2009) However, this opportunity is often missed. Abstaining from smoking often results in a tobacco withdrawal syndrome (TWS) that comprises of a number of changes such as mood alterations, physical symptoms and signs, as well as biochemical and physiological changes. (Hughes, 2007) Not all smokers who are hospitalised will experience TWS but for those who do these symptoms can be managed. Current pharmacotherapies for smoking cessation, in particular fast acting nicotine replacement therapy (NRT) products, can be effective in alleviating tobacco withdrawal symptoms (NRT) and could be offered to assist patients to abstain during their hospital stay.

There seems to be a number of barriers to providing help to smokers in secondary care. For instance there is a widespread concern that stopping smoking shortly before surgery may have negative effects on surgery outcomes, hospital electronic records are often inflexible and make recording of patient smoking status difficult, staff do not see addressing smoking as a part of their core duties,. There is a need to systematically review not just the efficacy of stop smoking interventions, which are usually evaluated in a somewhat rarified research setting but also the barriers and facilitators of stop smoking activities in acute and maternity settings. There is a scope to systematically increase referrals and access to smoking cessation services across both acute and maternity hospital settings, which such a review could facilitate.

Aim

The review aims to address the research questions set out below.

Scope

Groups that will be covered

The review will include evidence from smokers of all ages who use acute and maternity services, including those who are in the process of being referred to hospital and those who have recently been discharged. The review will all also capture:

- People who live in the same household as someone who is using acute and maternity services, such as partners, parents and other family members and carers
- visitors to acute and maternity care settings
- staff working in acute or maternity care settings, in particular, those who have direct contact with people using the services (this includes support staff, volunteers, those working for agencies or as locums and people employed by contractors)

This review will not consider the following populations:

- users of primary care services;
- users of mental health services; and
- staff working in, and visitors to, secondary care mental health settings.

Activities / interventions that will be covered

This review will address the effectiveness and barriers and facilitators of smoking cessation interventions in acute and maternity services. This will include:

- Interventions that help the populations of interest stop smoking
- Interventions that help populations of interest temporarily abstain

Activities / interventions that will not be covered

This review will not consider evidence relating to cut down to quit programmes in acute and maternity care settings. It will also not consider evidence relating to interventions aimed at staff to improve identification and referral of smokers.

These reviews will not consider evidence relating to smoking cessation and temporary abstinence interventions in users of primary care services, mental health services and staff working in, and visitors to, secondary care mental health services.

PICO table to summarise the review scope

Population

The review will include evidence from smokers of all ages who use acute and maternity services, including those who are in the process of being referred to hospital and those who have recently been discharged. The review will all also capture any literature on:

- People who live in the same household as someone who is using acute and maternity services, such as partners, parents and other family members and carers
- visitors to acute and maternity care settings
- staff working in acute or maternity care settings, in particular, those who have direct

contact with people using the services (this includes support staff, volunteers, those working for agencies or as locums and people employed by contractors)

Intervention/Activity

This review will address the effectiveness and barriers and facilitators of smoking cessation interventions in acute and maternity services. This will include

- Interventions that help people stop smoking
- Interventions that help people temporarily abstain

Comparison

Data comparing pharmacological interventions with placebo or control procedures including no intervention, usual practice, or which compares two or more intervention types.

Data comparing behavioural interventions including face-to-face, self-help, telephone and internet interventions with control procedures

Data comparing other treatments (e.g. alternative medicine) with control procedures

The above comparisons will cover all studies concerning smoking cessation and temporary abstinence.

Data providing information on barriers and facilitators to smoking cessation in hospital and maternity service settings

Outcomes

Review 2

The following factors and outcomes will be considered in review 2:

- the effectiveness of smoking cessation interventions in acute and maternity service settings
- the effectiveness of temporary abstinence interventions in acute and maternity service settings

The key outcomes will include Russell Standard abstinence rates (continuous validated long-term abstinence rates based on ITT analysis). Where such strict outcomes are not available, other measures of outcome will be taken into account (e.g. point-prevalence short term unvalidated abstinence rates). Other outcomes will include use and uptake of stop-smoking services and medications, and adverse events.

Review 3

The following factors and outcomes will be considered in review 3:

How can community, primary, acute and maternity care providers collaborate more
effectively to provide joined up services for smoking cessation in terms of postdischarge care, sharing information on patients smoking status, advice and help

provided, treatment outcomes, and in using referral pathways to specialist treatment?

 What barriers and facilitators affect the delivery of effective interventions identified in review 2 from multiple perspectives?

Research questions

This review will attempt to answer the following six questions:

Question 1: How effective are smoking cessation interventions in helping people from the populations of interest?

Question 2: How effective are interventions for temporary abstinence in helping people from the populations of interest?

Question 3: How effective are the current approaches used by maternity care services to identify and refer smokers to stop-smoking services?

Question 4: How effective are the current approaches used by maternity care services to provide smokers with smoking cessation information, advice and support?

Question 5: How can community, primary, acute and maternity care providers collaborate more effectively to provide joined up services for smoking cessation?

Question 6: What barriers and facilitators affect the delivery of effective interventions?

Literature search protocol

Aims

The aim of the literature search is to identify evidence on the effectiveness and barriers and facilitators of smoking cessation interventions in acute and maternity services in the population of interest (see section 4.1 for further details).

Search approach

Review 2

This review will use a systematic approach to identify literature of the highest quality available that provides information on:

- a) the effectiveness of smoking cessation interventions in acute and maternity service settings
- b) the effectiveness of temporary abstinence interventions in acute and maternity service settings

- the effectiveness of current approaches used by maternity care services to identify and refer people to stop-smoking services, for example provided by public or private providers
- d) the effectiveness of current approaches used by maternity care services to identify and provide smoking cessation information, advice and support, for example by a nurse or physician
- e) the effective approaches to encourage maternity care professionals to record smoking status and refer to stop-smoking services

The review will also focus on literature that provides information on:

- how the effectiveness of interventions vary between different service users (including their family or people they live with), visitors and people that work in acute and maternity services and if they are more effective in combination
- deliverer, setting, timing, frequency duration and severity of dependence has on the impact and effectiveness of the intervention
- adverse events reported from smoking cessation and temporary abstinence interventions

Review 3

This review will use a systematic approach to identify literature that provides information on:

- How can community, primary, acute and maternity care providers collaborate more
 effectively to provide joined up services for smoking cessation, cessation in terms of
 sharing information on patient smoking status, advice and help provided, treatment
 outcomes, and in using referral pathways to specialist treatment?
- 2. What barriers and facilitators affect the delivery of effective interventions, for example the interventions identified in review 2?

The review will also focus on literature that provides information on:

- the views (knowledge, attitude, beliefs) of different population groups and service providers
- deliverer, setting, timing, frequency duration and severity of dependence has on the acceptability of the intervention
- adverse events reported from smoking cessation and temporary abstinence interventions

These reviews will not consider evidence relating to smoking cessation and temporary abstinence interventions in users of primary care services, mental health services and staff working in, and visitors to, secondary care mental health services. If a study concerns both primary and secondary care, evidence relevant to the search questions would be included.

Search questions

- 1: How effective are smoking cessation interventions in helping people from the populations of interest?
- 2: How effective are interventions for temporary abstinence in helping people from the populations of interest?
- 3: How effective are the current approaches used by maternity care services to identify and refer smokers to stop-smoking services?
- 4: How effective are the current approaches used by maternity care services to provide smokers with smoking cessation information, advice and support?
- 5: What are the barriers and facilitators to Joined up working / collaboration within or across settings, for example between primary and secondary care?
- 6: What barriers and facilitators affect the delivery of effective interventions?

Developing the search strategy

The main search strategy has been developed to capture the following:

(1) Review population and setting

The following search terms will be used

Patient admission/; hospitalization/; outpatients/ inpatients/; child, hospitalized/; adolescent, hospitalized/; Pregnant women/; patients/; patient#; (pregnant NS teens; teenager#; adolescent#; women; mothers); inpatient#, outpatient#; "out patients" inhospital; (day N2 patient#); ill patients; acutely ill; primip*; primigravid*; (patient# N2 surgery; operation; discharge#; readmission#; postdischarge#; emergency; emergencies; refer; refers; referral; referring; admit; admittance#; admitting; admission#; readmittance; readmitting; readmission#; postoperable; postoperative; admit; admits); maternity; maternal health; obstetrics; prenatal care; ("prenantal; antenatal; perinatal; obstetric; maternal AND service; services; clinic; clinics; health; healthcare"); hospitalised; hospitalized; secondary care; acute care; secondary health service; secondary health services; acute health service; acute health services; acute setting; acute settings; acute service; acute services; (acute; general; stay; staying W2 ward; wards); (accident; emergency; surgical; surgery; acute W unit; department); hospitals; hospital; (patient# N2 "post discharge"; maternal health services/; obstetric and gynecology department, hospital/; obstetrics/; hospitals+/; hospital units/; outpatient clinics, hospital/; emergency service, hospital; emergency medical services/; hospital staff/personnel/ W1 worker#; surgeon#; gyne#cologist#; obstetrician#; midwiv#; midwife; doctor#; nurse#; physician#; clinician#; pharmacist#; health W1 worker#; consultant#; medical W1 specialist#; medical W1 officer#

(2) Tobacco use

Tobacco use cessation/; Tobacco use disorder/; Tobacco, smokeless/; Smoking cessation/; Smoking/; Tobacco/; Tobacco; cigar*; "hand-roll"; handroll*; "hand-rolls"; "hand-rolled"; bidi; bidis; beedi; beedis; rolie; rolies; paan; gutkha; snuff; betel; cigar; cigars

(3) Smoking cessation

quit*; abstain*; abstinence; reduction; restrict*; reduce; cessation; (smoking; smoker#; tobacco; cigarette; cigarettes N2 quit; quitting; quitted; abstain; abstinence; reduction; reduces; reduce; abstaining); (tobacco; smoking; ADJ control); smoking services; smoking service; anti smoking; anti tobacco; temporary abstinence; (quit, abstain, abstinence, reduction, reduce, abstaining, ADJ2 tobacco, smoking, cigarette); (smoking, tobacco, cigarette#, smoker# N2 prevent; prevention; preventing; prevents; restrict#; restrict; restriction; restricted; restricts; restricting).

(4) Collaborative working

The following terms will be used to capture relevant literature on collaborative and joined up working in acute and maternity settings:

partnership#; "team work"; "teamwork"; teamworking; "team working"; cooperation; (cooperative W1 behavio#r); "integration"; "integrative approach"; "integrative approaches"; collaborat*; interagenc*; multiagenc*; "inter-institutional"; "inter-institutionally"; "inter-professional"; "inter-departmental"; "inter-departmentally"; interinstitutional*; interprofessional; interdepartmental*; "interprofessional relations"; "interprofessional relationships"; (multidisciplin*); "cross discipline"; "cross disciplinary"; (interagency); linkage#; "cross-discipline"; "cross-disciplinary".

Search strategy

The search strategy for Medline is shown in Appendix 1.

A systematic search of the grey literature will not be undertaken but hand searching of bibliographies of systematic reviews the meet the inclusion criteria will be carried out to ensure that relevant data are included in this review.

To supplement the search for evidence NICE may issue a call for evidence from registered stakeholders. Relevant evidence will be included in this review

Equality and Diversity

The search strategy will be inclusive and aims to capture a broad range of evidence across all ethnic and disadvantaged groups.

Electronic resources

Databases

The following list includes the electronic databases that will be searched

- AMED (Allied and Complementary Medicine)
- ASSIA (Applied Social Science Index and Abstracts)
- British Nursing Index
- CINAHL (Cumulative Index of Nursing and Allied Health Literature)
- Cochrane Central Register of Controlled Trials
- Cochrane Database of Systematic Reviews
- Database of Abstracts of Reviews of Effectiveness (DARE; 'other reviews' and Health Technology Assesment (HTA) database in CRD database)

- Current Contents
- EMBASE
- EPPI Centre TRoPHI
- HMIC (or King's Fund catalogue and DH data)
- Medline
- UK Clinical Research Network Portfolio Database
- PsycINFO
- Sociological Abstracts
- Social Policy and Practice
- Web of Knowledge (Science and Social Science Citation Indexes)
- CDC Smoking & Health Resource Library database
- Specialist (public health) systematic review registers
 - o EPPI Centre DoPHER
 - Health Evidence ca

Websites

A minimum of 10 Internet sites will be searched from the following:

- Smoke free http://smokefree.nhs.uk
- NHS Centre for Smoking Cessation and Training http://www.ncsct.co.uk/,
- Action on Smoking and Health (ASH) http://www.ash.org.uk
- Treat tobacco.net http://www.treatobacco.net/en/index.php
- Society for Research on Nicotine and Tobacco http://www.srnt.org
- International Union against Cancer http://www.uicc.org
- WHO Tobacco Free Initiative (TIF) http://www.who.int/tobacco/en
- International Tobacco Control Policy Evaluation Project http://www.itcproject.org
- Tobacco Harm Reduction http://www.tobaccoharmreduction.org/index.htm
- Current controlled trials www.controlled-trials.com
- Association for the treatment of tobacco use and dependence (ATTUD) www.attud.org
- National Institute on drug abuse- the science of drug abuse and addiction http://www.nida.nih.gov/nidahome.html
- NICE
- Public health observatories
- Scottish Government
- Welsh Assembly Government
- NHS Evidence
- Joseph Rowntree Foundation
- The Centre for Tobacco Control Research (University of Stirling)
- UK Centre for Tobacco Control Studies
- Tobacco Control Research Group (University of Bath)
- http://www.controlled-trials.com

Restrictions

The following inclusion and exclusion criteria will be applied to the searches.

Inclusion Criteria

The following will be included:

Review 2:

- Systematic reviews
- Controlled studies published from 1990 to the most recent available at the time of the search

Review 3:

- All relevant experimental, observational and qualitative studies
- Descriptive reports

Exclusion Criteria

The following will be excluded:

- Animal studies
- Studies that do not primarily address the review questions; and
- Studies not published in English

Gathering the evidence.

The search strategy will be translated for use, and then run on each of the various databases and websites.

Documenting the search process

At the completing of searching each database the following steps will be undertaken:

- Results from the database searches will be downloaded into 'Endnote'. Items which
 cannot be downloaded into bibliographic software will be recorded in a Word
 document
- 2. A word document containing the search strategies for each resource searched will be created. Each strategy will include audit information, as shown in appendix 2.
- 3. A final de-duplicated 'Reference manager database'.

Reference details for any studies which may be of relevance to the contractors who will be undertaking, component 2 (Mental Health reviews), component 3 (smokefree reviews) component 4 (Cost effectiveness review and economic analysis) or component 5 (nicotine review) will be recorded in EndNote and provided to the NICE Team to pass these files onto the relevant contractors.

Reviewing the evidence

Reviewing of the scientific evidence will involve the following five steps:

- 1) Select the relevant evidence.
- 2) Assess its quality.
- 3) Extract, synthesise and present it.
- 4) Derive evidence statements.
- 5) Assess its applicability.

Studies will be selected on the basis of relevance to the scope of this review and consideration will given to:

- Relevance to the PICO table described above
- The hierarchy of evidence
- Availability of evidence if high quality evidence is not available then we will use the best available evidence.

Selecting the relevant evidence

Title/ abstract screening

All titles and abstracts obtained from the search will be independently screened by members of our Project Team; using a screening checklist (a sample screening checklist is outlined in Appendix 3). Where there is disagreement the full paper will be obtained and resolved by discussion.

The following studies will be considered:

- Quantitative studies (both experimental and observational studies);
- Qualitative studies;
- Systematic reviews; and
- Information that addresses the review questions.

Full-paper screening

Full papers will be obtained for those abstracts that meet the criteria for inclusion and will be independently screened for inclusion by members of the project team. Any disagreement will be resolved via discussion. The composite inter-rater reliability scores will be reported and the selection process will be summarised in a flow diagram. Each study excluded at the full-paper screening stage will be listed in the appendix of the review, along with the reason for its exclusion.

Assessment of study quality

The internal and external validity of studies will be assessed using quality appraisal checklists provided in appendix 4.

Each paper will be graded using the rating scale summarised below. Quality of this process will be assessed by appraising 10% of papers by a second appraiser to check accuracy. Any disagreement will be resolved by a third appraiser. The composite inter-rater reliability scores will be reported. This approach was utilised in previous NICE systematic reviews completed by members of this review team.(McRobbie, Hajek, Bullen, & Feigen, 2006; Myers, West, & Hajek, 2009)

Internal validity

The review team will use the checklists to ascertain if potential sources of bias have been minimised and to determine if its conclusions are open to any degree of doubt. Each study should be rated ('++', '+' or '-') to indicate its quality, where:

- ++ All or most of the checklist criteria have been fulfilled; where they have not been fulfilled the conclusions are very unlikely to alter.
- + Some of the checklist criteria have been fulfilled, where they have not been fulfilled, or not adequately described, the conclusions are unlikely to alter.
- Few or no checklist criteria have been fulfilled and the conclusions are likely or very likely to alter.

The reasons for the quality rating will be documented in the appraisal checklist.

External validity

The external validity of studies will be assessed by determining the extent to which the findings for the study population are generalisable to the whole 'source population'. A rating of EV++, EV+, or EV- will be applied to indicate the degree of quality.

Data extraction and synthesis

Data extraction

A narrative summary and evidence table will be completed for each selected study. Data will be extracted into the evidence tables and will document data regarding the: population; intervention (e.g. use of nicotine replacement products); and outcomes. The template that will be used for the evidence table is shown in Appendix 6, and is based on the recommendations of the NICE CPHE Methods Manual. For quantitative studies exact p-values (whether or not significant) and confidence Intervals, where available, will be reported. Separate evidence tables will be produced to summarise the evidence related to each review question.

For qualitative data, analysis of the themes will be presented in the evidence tables along with a brief narrative of the paper – See Appendix 7.

Data synthesis

Findings from the review will be grouped into sections that will answer each review question. Subsections will be created to summarise data related to particular sub-topics. Evidence statements will be provided for each subsection.

Where data allows, meta-analyses will be undertaken.

Qualitative data will be themed and summarised. The main topics are likely to concern setting up systems for identification and referral of pregnant smokers, setting up systems for

Review 2: Effectiveness of smoking cessation interventions in acute and maternity services

treatment in both pregnancy and secondary care, and issues concerning follow-up/post discharge care.

Meta-analyses

Meta-analyses will be conducted using RevMan software. A fixed effect model will be used, except in situations where there is statistical heterogeneity where a random effects model will be used. Forest plots will be presented for all meta-analyses.

Narrative summaries

The key findings of evidence will be summarised in concise narrative summaries that relate to particular sub-topics.

Evidence statments

The proposed evidence statements to be used in this evidence review will follow NICE recommendations. Statements will contain a descriptor, strength, and direction (positive or negative) of the evidence. Quality ratings of studies will be used to formulate the strength. The overall strength will be summarised using the following:

- No evidence
- Weak evidence
- Moderate evidence
- Strong evidence

Evidence statements will also be developed from qualitative data. These will summarise the quality, context and key findings, and state the degree of concurrence between studies.

Applicability statements

The degree of applicability of the evidence, summarised in each evidence statement in this review, to the UK setting will be assessed. For each study included the reviewers will assess characteristics of the population, setting, intervention and outcomes studied. An applicability statement, showing the applicability of the evidence to the UK setting will be formulated and presented after each evidence statement using the following terms:

- directly applicable
- partially applicable
- not applicable.

Issues related to Inequalities

Any issues related to inequalities that appear in the literature will be flagged and summarised in a separate section of the final report.

References

- Hughes, J. R. (2007). Effects of abstinence from tobacco: valid symptoms and time course. *Nicotine Tob Res*, *9*(3), 315-327.
- Lumley, J., Chamberlain, C., Dowswell, T., Oliver, S., Oakley, L., & Watson, L. (2009). Interventions for promoting smoking cessation during pregnancy. *Cochrane Database Syst Rev*(3), CD001055.
- McRobbie, H., Hajek, P., Bullen, C., & Feigen, V. (2006). Rapid review of non-NHS treatments for smoking cessation Retrieved 6 Oct 2011

 http://www.nice.org.uk/nicemedia/pdf/SmokingCessationNon-NHSFullReview.pdf
- Moller, A., & Villebro, N. (2009). Interventions for preoperative smoking cessation. *Cochrane Database Syst Rev*(3).
- Myers, K., West, O., & Hajek, P. (2009). A rapid review of interventions to prevent relapse in pregnant ex-smokers: A report to the National Institute for Health and Clinical Excellence. London.
- Pollak, I., & Mullen, P. D. (1997). An exploration of the effects of partner smoking, type of social support, and stress on postpartum smoking in married women who stopped smoking during pregnancy. *Psychology of Addictive Behaviors*, 11(3), 182-189.
- Walsh, R., & Redman, S. (1993). Smoking cessation in pregnancy: Do effective programmes exist? *Health Promotion International, 8*(2), 111-127.
- West, R., & Shiffman, S. (2001). Effect of oral nicotine dosing forms on cigarette withdrawal symptoms and craving: a systematic review. *Psychopharmacology* (*Berl*), 155(2), 115-122.

Search strategy for Medline

Smoking cessation in acute and maternity services: one review of effectiveness and one review of barriers and facilitators

Platform: EBSCO

Search conducted by C. Stansfield on 4 January 2011

Results: 6634

#	Query	Results
S1	MH ("TOBACCO USE CESSATION+")	18854
S2	(MH "Smoking Cessation")	16197
S 3	(MH "Smoking/PC")	13139
S4	TI ("hand-roll" OR handroll* OR "hand-rolls" OR "hand-rolled" OR bidi OR bidis OR beedis OR rolie OR rolies OR paan OR gutkha OR snuff OR betel OR cigar OR cigars)	1331
S5	AB ("hand-roll" OR handroll* OR "hand-rolls" OR "hand-rolled" OR bidi OR bidis OR beedis OR rolie OR rolies OR paan OR gutkha OR snuff OR betel OR cigar OR cigars)	2629
S 6	TI (quit* OR abstain* OR abstinence OR reduction OR restrict* OR reduce OR cessation)	119903
S 7	AB (quit* OR abstain* OR abstinence OR reduction OR restrict* OR reduce OR cessation)	1167034
S 8	TI ((stop N2 smoking) OR (stopping N2 smoking) OR (stopped N2 smoking) OR (stoppage N2 smoking))	526
S 9	TI ((stop N2 cigarette) OR (stopping N2 cigarette) OR (stopped N2 cigarette) OR (stoppage N2 cigarette))	6
S10	AB ((stop N2 cigarette) OR (stopping N2 cigarette) OR (stopped N2 cigarette) OR (stoppage N2 cigarette))	63
S11	TI ((stop N2 cigarettes) OR (stopping N2 cigarettes) OR (stopped N2 cigarettes) OR (stoppage N2 cigarettes))	4
S12	AB ((stop N2 cigarettes) OR (stopping N2 cigarettes) OR (stopped N2 cigarettes) OR (stoppage N2 cigarettes))	39
S13	AB ((stop N2 tobacco) OR (stopping N2 tobacco) OR (stopped N2 tobacco) OR (stoppage N2 tobacco))	106
S14	TI ((stop N2 tobacco) OR (stopping N2 tobacco) OR (stopped N2 tobacco) OR (stoppage N2 tobacco))	28
S15	TI ((smoking N3 services) OR (smoking N3 service) OR (anti N1 smoking) OR (anti N1 tobacco))	531
S16	AB ((smoking N3 services) OR (smoking N3 service) OR (anti N1 smoking)	1348

	OR (anti N1 tobacco))	
S17	AB ((smoking N2 prevent) OR (smoking N2 prevention) OR (smoking N2 preventing) OR (smoking N2 prevents) OR (tobacco N2 prevent) OR (tobacco N2 prevent) OR (tobacco N2 prevent) OR (tobacco N2 prevent) OR (cigarette# N2 prevent) OR (smoker# N2 restrict) OR (smoker# N2 restrict) OR (smoker# N2 restrictor) OR (smoker# N2 restrictor) OR (cigarette# N2 restrict) OR (cigarette# N2 restrictor) OR (cigarette# N2 restrictor) OR (tobacco N2 restrict) OR (tobacco N2 restrictor) OR (tobacco N2 restrictor) OR (smoking N2 prevent) OR (cigarette# N2 prevent) OR (smoker# N2 restricted) OR (cigarette# N2 preventing) OR (smoker# N2 restricted) OR (cigarette# N2 restriction) OR (smoker# N2 restricted) OR (cigarette# N2 restriction) OR (smoker# N2 restriction) OR (cigarette# N2 restriction) OR (cigarette# N2 restriction) OR (cigarette# N2 restriction) OR (smoker# N2 restriction) OR (smoker# N2 restriction) OR (smoker# N2 restriction) OR (cigarette# N2 restriction) OR (smoker# N2 restriction) OR (smoking N2 restriction)	3480
S18	AB (temporary abstinence) OR TI (temporary abstinence)	34
S19	TI ((tobacco N2 quit) OR (tobacco N2 quitting) OR (tobacco N2 quitted) OR (tobacco N2 abstain) OR (tobacco N2 abstainence) OR (tobacco N2 reduction) OR (tobacco N2 reduces) OR (tobacco N2 reduce) OR (tobacco N2 abstaining))	269
S20	AB ((tobacco N2 quit) OR (tobacco N2 quitting) OR (tobacco N2 quitted) OR (tobacco N2 abstain) OR (tobacco N2 abstinence) OR (tobacco N2 reduction) OR (tobacco N2 reduces) OR (tobacco N2 reduce) OR (tobacco N2 abstaining))	1157
S21	TI ((smoking N2 quit) OR (smoking N2 quitting) OR (smoking N2 quitted) OR (smoking N2 abstain) OR (smoking N2 abstinence) OR (smoking N2 reduction) OR (smoking N2 reduces) OR (smoking N2 reduce) OR (smoking N2 abstaining))	1154
S22	AB ((smoking N2 quit) OR (smoking N2 quitting) OR (smoking N2 quitted) OR (smoking N2 abstain) OR (smoking N2 abstinence) OR (smoking N2 reduction) OR (smoking N2 reduces) OR (smoking N2 reduce) OR (smoking N2 abstaining))	6788
S23	TI ((cigarette N2 quit) OR (cigarette N2 quitting) OR (cigarette N2 quitted) OR (cigarette N2 abstain) OR (cigarette N2 abstinence) OR (cigarette N2 reduction) OR (cigarette N2 reduces) OR (cigarette N2 reduce) OR (cigarette N2 abstaining))	154
S24	AB ((cigarette N2 quit) OR (cigarette N2 quitting) OR (cigarette N2 quitted) OR (cigarette N2 abstain) OR (cigarette N2 abstinence) OR (cigarette N2 reduction) OR (cigarette N2 reduces) OR (cigarette N2 reduce) OR (cigarette N2 abstaining))	586

S25	TI ((cigarettes N2 quit) OR (cigarettes N2 quitting) OR (cigarettes N2 quitted) OR (cigarettes N2 abstain) OR (cigarettes N2 abstinence) OR (cigarettes N2 reduction) OR (cigarettes N2 reduces) OR (cigarettes N2 reduce) OR (cigarettes N2 abstaining))	30
S26	AB ((cigarettes N2 quit) OR (cigarettes N2 quitting) OR (cigarettes N2 quitted) OR (cigarettes N2 abstain) OR (cigarettes N2 abstinence) OR (cigarettes N2 reduction) OR (cigarettes N2 reduces) OR (cigarettes N2 reduce) OR (cigarettes N2 abstaining))	282
S27	TI ((smoking N2 cessation) OR (tobacco N2 cessation) OR (cigarettes N2 cessation) OR (cigarette N2 cessation))	6240
S28	AB ((smoking N2 cessation) OR (tobacco N2 cessation) OR (cigarettes N2 cessation) OR (cigarette N2 cessation))	12419
S29	TI ((smoker# N2 quit) OR (smoker# N2 quitting) OR (smoker# N2 quitted) OR (smoker# N2 abstain) OR (smoker# N2 abstaining) OR (smoker# N2 abstinence) OR (smoker# N2 reduction) OR (smoker# N2 reduce#) OR (smoker# N2 abstaining))	231
S30	AB ((smoker# N2 quit) OR (smoker# N2 quitting) OR (smoker# N2 quitted) OR (smoker# N2 abstain) OR (smoker# N2 abstaining) OR (smoker# N2 abstinence) OR (smoker# N2 reduction) OR (smoker# N2 reduce#) OR (smoker# N2 abstaining))	2118
S31	(S4 OR S5) AND (S6 OR S7)	530
S32	S1 or S2 or S3 or S8 or S9 or S10 or S11 or S12 or S13 or S14 or S15 or S16 or S17 or S18 or S19 or S20 or S21 or S22 or S23 or S24 or S25 or S26 or S27 or S28 or S29 or S30 or S31	36889
S33	(MH "Patient Admission")	16145
S34	(MH "Hospitalization+")	133618
S35	(MH "Outpatients")	6928
S36	(MH "Inpatients")	10026
S37	(MH "Child, Hospitalized")	5455
S38	(MH "Adolescent, Hospitalized")	376
S39	(MH "Pregnant Women")	4529
S40	(MH "Patients")	14318
S41	TI (patient#)	1076780
S42	TI ((pregnant N3 teens) OR (pregnant N3 teenage#) OR (pregnant N3 teenager#) OR (pregnant N3 adolescent#) OR (pregnant N3 women) OR (pregnant N3 mothers))	13792
S43	AB ((pregnant N3 teens) OR (pregnant N3 teenage#) OR (pregnant N3 teenager#) OR (pregnant N3 adolescent#) OR (pregnant N3 women) OR (pregnant N3 mothers))	45618
S44	TI (inpatient# OR outpatient# OR "out patient" OR "out patients" OR "inhospital" OR (day N2 patient#) OR "ill patients" OR "acutely ill" OR primip* OR primigravid*)	40738
S45	AB (inpatient# OR outpatient# OR "out patient" OR "out patients" OR "inhospital" OR (day N2 patient#) OR "ill patients" OR "acutely ill" OR primip* OR primigravid*)	169326

S46	TI ((patient# N2 surgery) OR (patient# N2 operation) OR (patient# N2 discharge#) OR (patient# N2 readmission#) OR (patient# N2 postdischarge#) OR (patient# N2 emergency) OR (patient# N2 emergencies))	14963
S47	AB ((patient# N2 surgery) OR (patient# N2 operation) OR (patient# N2 discharge#) OR (patient# N2 readmission#) OR (patient# N2 postdischarge#) OR (patient# N2 emergency) OR (patient# N2 emergencies))	119288
S48	TI ((patient# N2 referral#) OR (patient# N2 referring) OR (patient# N2 admittance#) OR (patient# N2 admitting) OR (patient# N2 admission#) OR (patient# N2 readmittance) OR (patient# N2 readmitting) OR (patient# N2 readmission#) OR (patient# N2 postoperable) OR (patient# N2 postoperative) OR (patient# N2 refer) OR (patient# N2 refers) OR (patient# N2 admit) OR (patient# N2 admits))	4715
S49	AB ((patient# N2 referral#) OR (patient# N2 referring) OR (patient# N2 admittance#) OR (patient# N2 admitting) OR (patient# N2 admission#) OR (patient# N2 readmittance) OR (patient# N2 readmitting) OR (patient# N2 readmission#) OR (patient# N2 postoperable) OR (patient# N2 postoperative) OR (patient# N2 refer) OR (patient# N2 refers) OR (patient# N2 admit) OR (patient# N2 admits))	46690
S50	TI (maternity OR "maternal health" OR obstetrics OR "prenatal care" OR "prenatal services" OR "antenatal care" OR "antenatal services" OR "obstetric care" OR "obstetric services" OR "perinatal care" OR "prenatal clinic" OR "prenatal clinics" OR "prenatal health" OR "prenatal service" OR "antenatal clinic" OR "antenatal clinics" OR "antenatal service" OR "antenatal health" OR "obstetric clinic" OR "obstetric clinics" OR "obstetric service" OR "obstetric health" OR "perinatal clinic" OR "perinatal clinics" OR "perinatal service" OR "perinatal service" OR "perinatal health" OR pregnancy OR "maternity healthcare" OR "obstetric healthcare" OR "prenatal healthcare" OR "antenatal healthcare" OR "maternal care" OR "maternal service" OR "maternal services" OR hospitalised OR hospitalized OR "secondary care" OR "acute care" OR "secondary health service" OR "secondary health services" OR "acute health service" OR "acute setting" OR "acute settings" OR "acute service" OR "acute s	157954
S51	AB (maternity OR "maternal health" OR obstetrics OR "prenatal care" OR "prenatal services" OR "antenatal care" OR "antenatal services" OR "obstetric care" OR "obstetric services" OR "perinatal care" OR "prenatal clinic" OR "prenatal clinics" OR "prenatal health" OR "prenatal service" OR "antenatal clinic" OR "antenatal clinics" OR "antenatal service" OR "antenatal health" OR "obstetric clinic" OR "obstetric clinics" OR "obstetric service" OR "obstetric health" OR "perinatal clinic" OR "perinatal clinics" OR "perinatal service" OR "perinatal service" OR "perinatal health" OR pregnancy OR "maternity healthcare" OR "obstetric healthcare" OR "prenatal healthcare" OR "antenatal healthcare" OR "maternal care" OR "maternal service" OR "maternal services" OR hospitalised OR hospitalized OR "secondary care" OR "acute care" OR "secondary health service" OR "secondary health services" OR "acute health service" OR "acute setting" OR "acute settings" OR "acute service" OR "acute s	255290
S52	TI ((acute W2 ward) OR (acute W2 wards) OR (general W2 ward) OR (general W2 wards) OR (stay W2 ward) OR (staying W2 ward) OR (staying W2 wards) OR (staying W2 wards))	677

S53	AB ((acute W2 ward) OR (acute W2 wards) OR (general W2 ward) OR (general W2 wards) OR (stay W2 ward) OR (staying W2 ward) OR (staying W2 wards) OR (staying W2 wards))	2962
S54	TI ((accident W3 unit) OR (accident W3 department) OR (emergency W1 unit) OR (emergency W1 department) OR (surgical W1 ward) OR (patient# N2 surgery) OR (surgery W2 unit) OR (surgery W2 department) OR (acute W2 unit) OR (acute W2 department))	23092
S55	AB ((accident W3 unit) OR (accident W3 department) OR (emergency W1 unit) OR (emergency W1 department) OR (patient# N2 surgery) OR (surgical W1 ward#) OR (surgery W2 unit) OR (surgery W2 department) OR (acute W2 unit) OR (acute W2 department))	108278
S56	TI (hospitals OR hospital OR (patient# N2 "post discharge"))	181415
S57	AB (hospitals OR hospital OR (patient# N2 "post discharge"))	493665
S58	(MH "Maternal Health Services+")	28351
S59	(MH "Obstetrics and Gynecology Department, Hospital")	2214
S60	(MH "Obstetrics")	14150
S61	(MH "Hospitals+")	180568
S62	(MH "Hospital Units+")	66597
S63	(MH "Outpatient Clinics, Hospital+")	14543
S64	(MH "Emergency Service, Hospital+")	40071
S65	(MH "Emergency Medical Services")	27584
S66	TI (("hospital staff") OR ("hospital personnel") OR (hospital W1 worker#) OR surgeon# OR gyne#cologist# OR obstetrician# OR midwiv* OR midwife)	25287
S67	AB (("hospital staff") OR ("hospital personnel") OR (hospital W1 worker#) OR surgeon# OR gyne#cologist# OR obstetrician# OR midwiv* OR midwife)	103541
S68	TI (hospital) OR AB (hospital)	533136
S69	TI (doctor# OR nurse# OR physician# OR clinician# OR pharmacist# OR health W1 worker# OR consultant# OR (medical W1 specialist#) OR (medical W1 officer#))	191646
S70	AB (doctor# OR nurse# OR physician# OR clinician# OR pharmacist# OR health W1 worker# OR consultant# OR (medical W1 specialist#) OR (medical W1 officer#))	412247
S71	S69 or S70	543647
S72	(S68 and S71)	67181
S73	AB (partnership# or "team work" or "teamwork" OR teamworking OR "team working" or cooperation or (cooperative W1 behavio#r) or "integration" or "integrative approach" OR "integrative approaches" or collaborat* or interagenc* or multiagenc* or "inter-institutional" or "inter-institutionally" or "inter-professional" or "inter-departmentally" or interinstitutional* or interprofessional or interdepartmental* or "interprofessional relations" or "interprofessional relationships" or (multidisciplin*) or "cross discipline" OR "cross disciplinary" or (interagency) OR linkage# OR "cross-discipline" OR "cross-disciplinary")	261508
S74	TI (partnership# or "team work" or "teamwork" OR teamworking OR "team	71666

Review 2: Effectiveness of smoking cessation interventions in acute and maternity services

	working" or cooperation or (cooperative W1 behavio#r) or "integration" or "integrative approach" OR "integrative approaches" or collaborat* or interagenc* or multiagenc* or "inter-institutional" or "inter-institutionally" or "inter-professional" or "inter-departmental" or "inter-departmentally" or interinstitutional* or interprofessional or interdepartmental* or "interprofessional relations" or "interprofessional relationships" or (multidisciplin*) or "cross discipline" OR "cross disciplinary" or (interagency) OR linkage# OR "cross-discipline" OR "cross-disciplinary")	
S75	(S33 or S34 or S35 or S36 or S37 or S38 or S39 or S40 or S41 or S42 or S43 or S44 or S45 or S46 or S47 OR S48 OR S49 OR S50 OR S51 OR S52 OR S53 or S54 or S55 or S56 or S57 or S58 or S59 or S60 or S61 or S62 or S63 or S64 or S65 or S66 or S67 or S68 or S72 or S73 or S74)	2614599
S76	S75 AND S32	7304
S77	MH ("Humans") AND MH ("Animals")	1253188
S78	MH ("Animals")	4777882
S79	S78 NOT S77	3524694
S80	S76 NOT S79	6634

Notes:

= wildcard of 1 or 0 characters

N2 = words within 2 places of each other in any order

W2 = words within 2 places of each other in the order written in the text

^{* =} truncation

Appendix 2: Audit information that will accompany each database and website search

Database name Search date Database host (name of host or environment in which the database was searched) Coverage dates Name of searcher Search strategy checked by Number of records retrieved Name of EndNote library Number of records loaded into EndNote library Reference numbers of records in EndNote library (range of unique reference numbers assigned to the records by EndNote) Number of records after deduplication in EndNote library		
Database host (name of host or environment in which the database was searched) Coverage dates Name of searcher Search strategy checked by Number of records retrieved Name of EndNote library Number of records loaded into EndNote library Reference numbers of records in EndNote library (range of unique reference numbers assigned to the records by EndNote) Number of records after deduplication in	Database name	
Database host (name of host or environment in which the database was searched) Coverage dates Name of searcher Search strategy checked by Number of records retrieved Name of EndNote library Number of records loaded into EndNote library Reference numbers of records in EndNote library (range of unique reference numbers assigned to the records by EndNote) Number of records after deduplication in		
in which the database was searched) Coverage dates Name of searcher Search strategy checked by Number of records retrieved Name of EndNote library Number of records loaded into EndNote library Reference numbers of records in EndNote library (range of unique reference numbers assigned to the records by EndNote) Number of records after deduplication in	Search date	
in which the database was searched) Coverage dates Name of searcher Search strategy checked by Number of records retrieved Name of EndNote library Number of records loaded into EndNote library Reference numbers of records in EndNote library (range of unique reference numbers assigned to the records by EndNote) Number of records after deduplication in		
in which the database was searched) Coverage dates Name of searcher Search strategy checked by Number of records retrieved Name of EndNote library Number of records loaded into EndNote library Reference numbers of records in EndNote library (range of unique reference numbers assigned to the records by EndNote) Number of records after deduplication in	Database host (name of host or environment	
Coverage dates Name of searcher Search strategy checked by Number of records retrieved Name of EndNote library Number of records loaded into EndNote library Reference numbers of records in EndNote library (range of unique reference numbers assigned to the records by EndNote) Number of records after deduplication in		
Name of searcher Search strategy checked by Number of records retrieved Name of EndNote library Number of records loaded into EndNote library Reference numbers of records in EndNote library (range of unique reference numbers assigned to the records by EndNote) Number of records after deduplication in	in which the database was searched)	
Search strategy checked by Number of records retrieved Name of EndNote library Number of records loaded into EndNote library Reference numbers of records in EndNote library (range of unique reference numbers assigned to the records by EndNote) Number of records after deduplication in	Coverage dates	
Search strategy checked by Number of records retrieved Name of EndNote library Number of records loaded into EndNote library Reference numbers of records in EndNote library (range of unique reference numbers assigned to the records by EndNote) Number of records after deduplication in		
Search strategy checked by Number of records retrieved Name of EndNote library Number of records loaded into EndNote library Reference numbers of records in EndNote library (range of unique reference numbers assigned to the records by EndNote) Number of records after deduplication in	Name of searcher	
Number of records retrieved Name of EndNote library Number of records loaded into EndNote library Reference numbers of records in EndNote library (range of unique reference numbers assigned to the records by EndNote) Number of records after deduplication in		
Number of records retrieved Name of EndNote library Number of records loaded into EndNote library Reference numbers of records in EndNote library (range of unique reference numbers assigned to the records by EndNote) Number of records after deduplication in	Search strategy checked by	
Name of EndNote library Number of records loaded into EndNote library Reference numbers of records in EndNote library (range of unique reference numbers assigned to the records by EndNote) Number of records after deduplication in	Search strategy checked by	
Name of EndNote library Number of records loaded into EndNote library Reference numbers of records in EndNote library (range of unique reference numbers assigned to the records by EndNote) Number of records after deduplication in		
Number of records loaded into EndNote library Reference numbers of records in EndNote library (range of unique reference numbers assigned to the records by EndNote) Number of records after deduplication in	Number of records retrieved	
Number of records loaded into EndNote library Reference numbers of records in EndNote library (range of unique reference numbers assigned to the records by EndNote) Number of records after deduplication in		
Reference numbers of records in EndNote library (range of unique reference numbers assigned to the records by EndNote) Number of records after deduplication in	Name of EndNote library	
Reference numbers of records in EndNote library (range of unique reference numbers assigned to the records by EndNote) Number of records after deduplication in	-	
Reference numbers of records in EndNote library (range of unique reference numbers assigned to the records by EndNote) Number of records after deduplication in	Number of records loaded into EndNote	
Reference numbers of records in EndNote library (range of unique reference numbers assigned to the records by EndNote) Number of records after deduplication in	library	
library (range of unique reference numbers assigned to the records by EndNote) Number of records after deduplication in	·	
Assigned to the records by EndNote) Number of records after deduplication in		
Number of records after deduplication in		
·		
EndNote library	Number of records after deduplication in	
	EndNote library	

Appendix 3: Title/Abstract Screening Checklist

Review 2

1	Does the paper report a controlled trial of a smoking	Yes – get	No –
	cessation intervention in acute and maternity services, or	full text	exclude
	a controlled trial of interventions to encourage staff to		
	identify pregnant smokers and provide advice or referral?		

Where the assessor is unsure about a paper then the abstract will be discussed among all reviewers and a final decision made.

Review 3

1	Does the paper report on smoking cessation in acute and maternity services?	Yes – go to next question	No – exclude
2	Does the paper provide information on barriers, facilitators or joined-up working?	Yes – get full text	No – exclude

Where the assessor is unsure about a paper then the abstract will be discussed among all reviewers and a final decision made.

Appendix 4: Quality appraisal checklist for quantitative studies

Study identification:				
Study design:				
Assessed by:				
Section 1: Population				
 Representative sample? (selection biases e.g. low proportion agreed to participate, highly selected subgroups) 	☐ ++ ☐ + ☐ - ☐ NR ☐ NA	Comments:		
Section 2: Methods				
Randomisation	□ ++ □ + □ - □ NR □ NA			
 Intervention delivery Intervention delivered to most patients in the intervention arm? Contamination between study arms? 	□ ++ □ + □ - □ NR			
Generalizability to UK • Setting and intervention relevant for UK practice?	□ NA □ ++ □ + □ - □ NR □ NA			
Section 3: Outcomes				
 Abstinence validated and validation results taken into account in outcome calculations? Reports continuous abstinence or only point prevalence abstinence? Participants lost to follow-up included as smoking? 	☐ ++ ☐ + ☐ - ☐ NR ☐ NA			
 Length of follow-up: under 1M=-, 1-5M=+, 6M or more=++ 	□ ++ □ + □ - □ NR □ NA			
Overall assessment ++=good sample and design, Russell Standard outcomes	□ ++ □ + □ - □ NR			
	□ NA			

Appendix 5: Review screening form

Study identification			
Checklist completed by:			
In a well-conducted systematic review:			
Is the literature search sufficiently rigorous to identify			
all the relevant studies?	Yes	No	Unclear
Overall Quality	Comme	ents	

Appendix 6: Data extraction form/Evidence Table for Quantitative studies

Study details	Population	Intervention	Outcomes	Results	Notes
Authors	Study population	Method of allocation	ІТТ?	Abstinence rates	Limitations
Year		Intervention	Validated?		
Citation			Continuous or PP?		
		Control/comparison	-		
Study design		Sample size	Follow-up periods		
Quality score		Baseline differences not controlled for?	-		
External validity					

Appendix 7: Data extraction form/Evidence Table for Qualitative papers

Study details	Population	Notes
Authors		
Year		
Citation		Key themes relevant to this
		review:

APPENDIX 2 – PAPERS UNAVAILABLE FOR THE HOSPITAL SECTION (N=19)

(1994) "Nicotine replacement therapy for patients with coronary artery disease. Working Group for the Study of Transdermal Nicotine in Patients with Coronary artery disease."	
(2010) "How one facility helps patients stop smoking."	
(2011) "How one facility helps patients stop smoking."	
Anders (2011)	
Bock (2008)	
Eisenberg (2011)	
Glavas (2003)	
Grandi (2011)	
Kapur (2004)	
Meysman (2010)	
Murphy (1994)	
Nett (1992)	
Rigotti (1996)	
Spencer (2004)	
Strayer (2004)	
Todd (1998)	
Weissfeld (1991)	
Wewers (1992)	
Wewers (1993)	

APPENDIX 3 – PAPERS EXCLUDED FROM THE HOSPITAL SECTION (N=41)

(2007). "Inpatient smoking-cessation programs get the job done."	Article not relevant
(2008). "Treating patients who use tobacco."	Article not relevant
(2009). "Stop smoking hospitals pilots."	Newspaper article
(2010). "Thoracic surgeons can help patients stop smoking with a brief smoking cessation program."	Link to another paper - Kozower 2010
(2011). "Motivate patients to stop smoking."	Not RCT
Allen (1998)	Excluded by Rigotti
An (2008)	Not RCT
Bernstein (2011)	Only 3 month FU
Canga (2000)	Not included as not in right setting
Carson (2010)	Conference paper preliminary data only
Choo (2004)	Only 1 month FU data available
Dalton (1991)	Psychiatric setting
Fonteyn (2004)	Commentary on Quist-Paulsen 2003, exclude
Gies (2008)	Not RCT
Gritz (1991)	Describes trial and SS but no results
Hanssen (2007)	2008 paper includes longest time FU - 18 months
Holmes-Rovner(2008)	Cannot extract data
Jha (2005)	Review of Taylor
Joseph (1996)	Study methods - get full paper
Lacasse (2005)	Conference report on Lacasse 2007 study
Lisspers (1999)	Cannot extract data
Moller (2003)	Different question but related to Moller 2002
Mackay (2010)	Poster - not RCT
Maud-Christine (2005)	Chouinard paper - already included in Rigotti
Mohjuddin (2006)	Summary of Mohiuddin (2007)

Review 2: Effectiveness of smoking cessation interventions in acute and maternity services

Murray (2002)	Commentary on 2002 paper
Park (2011)	Non-randomised
Peterson (2004)	Not relevant setting
Reid (2011)	Conference report
Richman (2000)	3 month FU only
Stainislaw (1994)	Only 5 week FU
Tan (2011)	Not RCT
1994) "Nicotine replacement therapy for patients with coronary artery disease. Working Group for the Study of Transdermal Nicotine in Patients with Coronary artery disease."	Not acute services setting
Thorndike (2008)	Secondary analysis of Rigotti paper
Uzuner (2008)	Review 3
van Elderen-van Kemenade (1994)	No detail on number of baseline smokers
Vander Weg (2008)	Not relevant setting
Volpp (2006)	Not relevant setting
Wolfenden (2005)	No data - include in review 3
Wolfenden (2008)	Less than 12 month follow up, results not clear
Wong (2005)	No data/focus on smoking cessation

APPENDIX 4 – Papers unable to get for the maternity section (N=17)

Alves (2011)
Chan (2008)
Health Technology (2006) Double-blind, randomised, placebo-controlled trial of nicotine replacement therapy (NRT) in pregnancy
Mullen (1999)
Smith (2006)
Stenchever (2003)
Valbo (1994)
Valbo (1996)
Windsor (2011)
Wisborg (1997)
King (1992)
Olds et al 1986
Price et al 1991
Rush et al 1992
Langford et al 1983
Gilles et al 1990
Messimer et al 1989

APPENDIX 5 – PAPERS EXCLUDED FROM THE MATERNITY SECTION (N=35)

(1997). "Smoking cessation program focuses on pregnant women."	Summary of McBride
Albrecht (2006)	Excluded from Lumley
Atkinson et al. (2003)	Abstract with no details
Bauman (1983)	Included in Lumley but data extraction could not be done
Byrd (1993)	No Ns for between groups
Campbell (2006)	Included in Lumley but not a trial of stop smoking interventions. Ns also difficult to extract
Chen-Louie (1993)	Commentary
Donovan (1996)	Commentary
Groner et al. (2000)	Focus on mothers (older children) and ETS
Health Technology (2010) A pragmatic randomized controlled trial of physical activity as an aid to smoking cessation during pregnancy	Project HTA grant
Hennrikus (2010)	No data on baseline or postpartum smoking rates
Hughes (2000)	Excluded from Lumley
Jehn (2003)	Not RCT
Lillington (1995)	Excluded from Lumley
Lowe (2002)	Excluded from Lumley
Röske (2009)	Equation modelling for Hannover - no data
Ruggiero (1997)	Not RCT

Review 2: Effectiveness of smoking cessation interventions in acute and maternity services

Sheahan (1997)	No data - use in review 3
Stanton (2004)	Excluded from Lumley
Yilmaz (2006)	Excluded from Lumley
Donovan (1996)	No cessation data
Haddow (1991)	No cessation data
Shakespeare (1990)	No cessation data
Lillington (1995)	Not RCT
Gebour (1998)	Not RCT
Windsor 2000	Brief report
Valanis et al 2001	Not RCT
Weerd et al 2001	letter commenting on Pollack et al 2001.
	Weerd et al cite a cohort study that they had completed. Since it was not a RCT it cannot be included.
Pollak et al 2001	letter commenting on Pollak (Pollak & Mullen, 1997) et al 2001.
Gulmezoglu et al 1997	Use systematic reviews to extract data
Ershoff et al 1990	This can be excluded as it reports only the economic evaluation of the 1989 trial.
El-Mohandes et al 2011	Unable to extract data
Gadomski et al 2011	Quasi randomised
Kendzor 2010	Not relevant analysis

Review 2: Effectiveness of smoking cessation interventions in acute and maternity services

Lemola et al 2008	No intervention included
Edwards et al 998	More relevant to review 3

Smoking cessation in Secondary Care

Review 3 (Component 1)

Smoking cessation interventions in acute and maternity services:

Review of Barriers and Facilitators

Report to National Institute for Health and Clinical Excellence

Final Draft

22 August 2012

Katie Myers, Hayden McRobbie, Oliver West and Peter Hajek

November 2021: NICE guidelines PH45 (June 2013) and PH48 (November 2013) have been updated and replaced by NG209. The recommendations labelled [2013] or [2013, amended 2021] in the updated guideline were based on these evidence reviews. See www.nice.org.uk/guidance/NG209 for all the current recommendations and evidence reviews.

TABLE OF CONTENTS

LIST OF ABBREVIATIONS	4
EXECUTIVE SUMMARY	6
Introduction	6
Results	7
EVIDENCE STATEMENTS	9
EVIDENCE STATEMENTS	12
Conclusion	13
BACKGROUND TO THE REVIEW	14
METHODOLOGY	15
SEARCH STRATEGY	15
Inclusion Criteria	15
SEARCH RESULTS	16
CHAPTER 1: BARRIERS AND FACILITATORS OF PROVIDING EFFECTIVE STOP-	
SMOKING TREATMENT IN ACUTE CARE	20
Introduction	
SECTION 1: SMOKING AMONG HOSPITAL STAFF	21
SECTION 2: OTHER BARRIERS TO STAFF ENGAGING IN STOP-SMOKING INTERVENTIONS	22
Barriers to providing stop-smoking intervention in parents of hospitalised childre	
Barriers to initiating stop-smoking medications	
Section 3: Identifying patients who smoke	
Staff training	
Prompts and reminders	
Automated systems	
Screening for tobacco use in parents of hospitalised children	
Section 3: Provision of stop-smoking interventions	
Staff training	
Effects of prompts and reminders	
Effects of feedback	
Effects of automated systems	
Section 4: Organisational factors	
Leadership	
Performance managementSection 5: Referral and collaboration with NHS SSS	
Section 6: Smoking cessation interventions with patients awaiting surgery	
	40
CHAPTER 2: BARRIERS AND FACILITATORS OF PROVIDING EFFECTIVE STOP-	
SMOKING TREATMENT IN MATERNITY SERVICES	
Section 1: Identification of pregnant women who smoke	43

Section 2: Provision of stop-smoking interventions	44
Training staff in stop-smoking interventions	47
SECTION 3: UK SERVICES FOR PREGNANT SMOKERS	
SUMMARY STATEMENTS	56
Overall Conclusion	57
REFERENCES	59
REFERENCES FOR INCLUDED STUDIES IN CHAPTER 1	59
REFERENCES FOR INCLUDED STUDIES IN CHAPTER 2	69
APPENDICES	
APPENDIX 1: REVIEW PROTOCOL FOR REVIEWS 2 & 3	76
APPENDIX 2 – SUMMARY OF STUDIES INCLUDED IN CHAPTER 1	102
APPENDIX 3 – SUMMARY OF STUDIES INCLUDED IN CHAPTER 2	119
APPENDIX 4 – TABLE OF EXCLUDED STUDIES	126
Appendix 5 – List Studies Unavailable	127

List of abbreviations

AAA	Ask, Advise, Act
AAAAA	Ask, Advise, Assess, Assist, Arrange
or 5As	
ABC	Ask, Brief Advice, Cessation Support
CADC/C	Company Antony Dynaso
CABG/S	Coronary Artery Bypass Graft/Surgery
	Grant/Surgery
CAD	Coronary Artery Disease
CBT	Cognitive Behavioural Therapy
CCU	Coronary Care Unit
CHD	Coronary Hoort Diagona
СПО	Coronary Heart Disease
CHF	Congestive Heart Failure
CI	Confidence Interval
СО	Carbon Monoxide
COHb	Carboxyhaemoglobin
COPD	Chronic Obstructive Pulmonary
	Disease
CVD	Cardiovascular Disease
ED	Emergency Department
	Emergency Department
EDD	Estimated date of delivery
FTND	Fagerstrom Test for Nicotine
	Dependence
FU	Follow-up
HCP	Health Care Professionals
HV	Health Visitor

Review 3: Barriers & facilitators for smoking cessation interventions in acute & maternity services

ICU	Intensive Care Unit
100	intensive Care Unit
ITT	Intention to treat
• • •	interner to trout
MI	Myocardial Infarction
	-
MW	Midwife
NRT	Nicotine Deplement Thereny
INKI	Nicotine Replacement Therapy
O&G	Obstetrics and Gynaecology
0 0.0	Section is and Syndosticgy
OR	Odds Ratio
PCT	Primary Care Trust
PP	Point Prevalence
	Form Frevalence
PVD	Peripheral Vascular Disease
	·
RCT	Randomised Controlled Trial
RR	Relative Risk
SC	Smoking cessation
30	Smoking cessation
SOC	Stage of Change
	3 3
SSS	Stop Smoking Services
TOD	T 10 10 1
TQD	Target Quit Date
TTM	Transtheoretical Model
I I IVI	าาสกรและบารแบล เพอนะเ

Glossary

Throughout the document, 'brief advice' is contrasted with more intensive stop smoking interventions. Brief advice normally involves recommending that the patient stops smoking, with the recommendation supported by information on health risks of smoking. This can be supplemented by written materials and tips and advice on smoking cessation. More intensive interventions involve repeated contacts set up specifically to assist patients with smoking cessation.

Executive Summary

Introduction

Smoking cessation counseling and medications delivered in an acute hospital setting, combined with follow-up support after discharge, increase smoking cessation rates (NICE Review 2). Similarly, extended multi-session interventions aimed at helping pregnant women to stop smoking are effective (NICE Review 2). In contrast with the high intensity interventions, brief one-off interventions which can be delivered with minimal costs and which would be easier to implement on a large scale are of limited or no efficacy (NICE review 2).

Despite strong evidence of the effectiveness of intensive interventions and the availability of NHS specialist stop-smoking services funded to provide them, such interventions are far from universal. There seems to be a number of barriers to providing help to smokers in both acute and maternity care.

This review was set up to answer the following two questions posed by NICE:

- 1. How can community, primary, acute and maternity care providers collaborate more effectively to provide joined up services for smoking cessation?
- 2. What barriers and facilitators affect the delivery of effective interventions?

Methodology

We systematically searched reviews and trials published between 1990 and December 2011 in English, but we also included literature published in early 2012 identified as relevant while work on the review was underway. The search terms and databases searched can be found in the review protocol in Appendix 1.

Search results

Searches of the databases returned 29083 records. A total of 163 papers were identified for full text retrieval.

Classifying papers included in the review

Papers were classified as:

- 1. **Studies (S)** papers, which include original data.
- Discussions (D) papers which do not present any new data but consist of descriptions of current practice, discussions of issues, or reviews of or commentaries on other papers.

Applicability to the UK setting

Each paper was rated 1, 2 and 3 according to their relevance for informing UK practice (1=low relevance; 3=high relevance).

Structure of the review

Chapter 1 addresses barriers and facilitators in acute care and Chapter 2 covers the barriers and facilitators to delivering smoking cessation interventions in maternity care. The Chapters are divided into sections accompanied by comments on the main findings. Summary statements are provided at the end of each chapter.

Results

advice.

The review identified several barriers and facilitators of implementing evidencebased stop-smoking interventions in acute care.

1. Smoking among health care staff is a barrier to engaging with smokers. Healthcare Professionals (HCPs) who smoke report feeling awkward and guilty when advising smokers, they rate risks of smoking and benefits of quitting as lower than non-smokers, and they are less likely to engage in stop-smoking

2. Lack of time, knowledge and skills are the most commonly cited barriers to acute care staff intervening with patients who smoke.

Smoking cessation interventions that are expected to be provided by frontline healthcare staff need to be brief and easy to deliver. Asking about smoking and making a strong recommendation to seek help from the NHS-SSS tied with a referral, is an example of an approach that would minimise these barriers.

- 3. Training healthcare professionals can have a positive effect on their practice. Acute care staff cannot provide intensive interventions of the type known to be effective, but they can be instructed to identify smokers, make a strong recommendation that patients accept an offer of help from specialist staff, and assist with initiating treatment where need. Training needs to be brief and focus on practical issues and skills (i.e. identifying smokers and motivating them to accept referral for multisession treatment).
- 4. Prompts, reminders, automated systems, and audit and feedback can assist HCPs in screening and offering smoking cessation treatment.

A range of prompts and reminders, from simple chart stickers to IT system prompts, aid HCPs to provide assistance to patients who smoke. Audit of patient records and patient review that is fed back to HCPs can also have a positive effect on practice.

- 5. Organisational support is a key facilitator of stop-smoking activities. Identification and referral of smokers with options of initiating treatment on wards cannot become a routine institution-wide strategy without the support from management.
- 6. Smokers awaiting surgery can be advised to stop at any time. The concerns that stopping smoking shortly before surgery may worsen surgery outcomes represents a common barrier to interventions with surgery patients. The concern is not warranted. Quitting early provides better health benefits,

but there is no evidence that stopping smoking within 8 weeks of surgery is associated with any adverse effects.

Evidence statements

- **E.S. 1.0** There is evidence that smoking among HCPs influences their knowledge and attitudes and represents a barrier to engagement with patients who smoke (O'Donovan 2009 [S-2], PEM 2005 [D-2], Slater 2006 [S-2], Xiao 2011 [S-1], Willaing 2004 [S-2], Bialous 2004 [S-1]).
- **E.S. 1.1** The main barriers to HCPs engagement with smokers include lack of time, knowledge, skills and viewing assisting smokers as being outside their job role (Bickerstaffe 2008 [S-3], May 2008 [S-2], McCarty 2001 [S-2], Thy 2007 [S-2], Warner 2004 [S-2], Warner 2008 [S-2]).
- **E.S. 1.2** Absence of stop-smoking medications on inpatient formulary, lack of chart reminders, and lack of staff knowledge represent commonly encountered barriers to prescribing stop-smoking medications within acute care (Goldstein 1999 [D-2]; Hawkshaw 2005 [S-2]; May 2008 [S-2]; Rigotti 1999 [S-2]; Vega 2010 [S-3]).
- **E.S. 1.3** There is evidence that identification of smokers can be improved by training HCPs (Carson 2012 [D-3]), Hill 2008 [S-3], Hodgson 2011 [S-3], Liu 2010 [S-3], Walsh 2007 [S-1], Ward 2003 [S-3]), introduction of prompts and reminders (Chang 1995 [S-3], Garrett-Szymanski 2006 [S-3], McDaniel 1999 [S-3], Nicholson 2000 [S-2]), and use of automated computer systems (Garret-Symanski 2006 [S-3]), Haile 2002 [S-2], Wolfenden 2007 [S-1]).
- **E.S. 1.4** There is evidence that training has a positive effect on staff practice in addressing smoking (Al-Alawy 2011 [S-3], Ballbe 2008 [S-2], Bryant 2008 [S-1], Freund 2009a [S-3], Gosselin 2011 [S-2], Kloss 2011 [S-3], Liu 2010 [S-3], Montner 1994 [S-1], Naudziunas 2005 [S-2], Vega 2010 [S-3], Walsh 2007 [S-1], Warner 2009 [S-1).

- Review 3: Barriers & facilitators for smoking cessation interventions in acute & maternity services
- **E.S. 1.5** Organisational support seems essential to implement institute-wide provision of stop-smoking support (Al-alawy 2011 [S-3], Bickerstaffe 2008 [S-3], Williams 2005 [S-1], Zhang 2005 [S-1]).
- **E.S. 1.6** Presentations and stands on wards and intensive involvement with hospital staff can improve awareness of SSS and increase referral rates (Hodgson 2011 [S-3], Hopkinson 2011 [S-3]).
- **E.S. 1.7** There is no evidence that the concern that stopping smoking only a few weeks prior to surgery might worsen clinical outcomes is justified (Myers 2011 [S-3]).

Chapter 2: Barriers and facilitators of providing effective stop-smoking treatment in maternity care

The review identified several barriers and facilitators of implementing evidencebased stop-smoking interventions in pregnancy.

- 1. There are no serious barriers to recording the smoking status of pregnant women and this is done generally well.
- 2. The main barriers to MWs engaging in stop-smoking interventions include perceived lack of time and skills, belief that their advice is ineffective, and fear of damaging relationship with patients. The existence of UK-SSS has been instrumental in overcoming these barriers, as MWs can be asked just to motivate and refer smokers.
- 3. Training all MWs to encourage and refer smokers to stop-smoking advisors is feasible and productive. MWs are generally not keen to engage in stop-smoking interventions themselves, and training them to do so has not been shown to improve quit rates. In contrast, a number of Primary Care Trusts (PCTs) have been successful in providing routine training to all MWs to motivate and refer smokers to SSS.
- 4. The key features of successful NHS pregnancy services include organisational support, brief training of midwives in motivating and referring smokers, and provision of intensive multisession treatment by NHS-SSS specialists. Dedicated pregnancy services have been funded by the NHS for the past 11 years. Two comprehensive surveys have evaluated their activities and they provide a wealth of data that can inform practical quidelines.
- 5. There are two models of care. Referring pregnant smokers to advisors employed to work only with pregnant smokers, and referring to

'mainstream' SSS. The latter achieves the same success rate at lower cost, but the former generates higher throughput

Evidence statements

- **E.S. 2.0** Midwives in the UK record smoking status of pregnant women routinely (Bryce 2009 [S-3]; Lee 2006 [S-3]; McGowan 2010 [S-3]; Taylor 2001 [S-3]).
- **E.S. 2.1** The main barriers to MWs engaging with smokers include perceived lack of time and skills, belief that their advice is ineffective, and fear of damaging relationship with patients (Abatemarco 2007 [S-3], Aquilino 2003 [S-2], Beenstock 2012 [S-1], Bishop 1998 [S-2]), Cooke 1996 [S-3], Cooke 1998 [S-3], Cooke 2000 [S-2], Hartmann 2007 [S-2], Herberts 2012 [S-3], Jordan 2006 [S-2], Valanis 2003 [S-3]).
- **E.S. 2.2** Regarding the perception by MWs that discussing smoking can be perceived by pregnant smokers as 'nagging', smoking women generally accept that smoking should be discussed as part of maternity care in both the pre- and postnatal periods (Groner 2005 [S-3], Wall 1995 [S-3], Winickoff 2010 [S-3], Herberts 2012 [S-3]).
- **E.S. 2.3** Monitoring and feedback on performance help to initiate and maintain desirable practice (Hyndman 2005 [S-3], Valanis 2003 [S-3]).
- **E.S. 2.4** Simple referral systems that involve minimal time and effort from midwives, are conducive to improved rates of advice and referral (Hartmann 2007 [S-2], Valanis 2003 [S-3], Windsor 2000 [S-2]).
- **E.S. 2.5** Training midwives in providing stop smoking interventions themselves (as opposed to referrals to specialist treatment) has limited impact on quit rates. (Albrecht 2011 [S-1], Bakker 2003 [S-1], Hyndman 2005 [S-3], Lin 2003 [S-NA], Wisborg 1998 [S-1]).
- **E.S. 2.6** Within the UK NHS, the best results are associated with PCTs which provide the following: Organisational support; brief but compulsory training of all

midwives to motivate smokers and refer them to SSS; specialist advisors offering multisession treatments accompanied by NRT; and provision of home visits where required (Bryce 2009 [S-3]; Lee 2006 [S-3]; McGowan 2010 [S-3]; Taylor 2001 [S-3]).

E.S. 2.7 There are two models of care. Referring pregnant smokers to advisors employed to work only with pregnant smokers, and referring to 'mainstream' SSS. The latter achieves the same success rate at lower cost, but the former generates higher throughput (Taylor 2001 [S-3]).

Conclusion

Most of the existing literature concerns health services with limited or no referral pathways to intensive treatments and it focuses on training front-line staff in brief routine interventions which are known to be ineffective. UK hospitals and maternity services have the option to refer smokers to specialist services and can in theory engage all staff in motivating and referring smokers. Such provision is currently in place in most maternity services. Within acute care however, this is not provided at all or provided inconsistently. The main barriers amenable to change include lack of organisational support, lack of clear referral pathways, and unrealistic training objectives.

Smoking cessation interventions in acute and maternity services:

Review of Barriers and Facilitators

Background to the review

Hospitalisation provides an opportunity for people to stop smoking. Smokers who are admitted to hospital are often highly motivated to quit and the hospital setting provides a potentially supportive environment to do so. Hospitals are smoke-free environments and admission brings people into direct contact with healthcare professionals who can advise on giving up smoking and offer evidence-based treatment. Similar considerations apply to pregnant smokers who use maternity services. Such smokers are usually motivated to stop smoking and their interaction with the maternity service offers ample opportunity to provide smoking cessation advice and treatment.

Smoking cessation counseling and medications delivered in an acute hospital setting, combined with follow-up support after discharge, increase smoking cessation rates. Smoking cessation interventions delivered to people awaiting surgery, which include follow-up care over several weeks, are also effective (NICE Review 2). Similarly, high intensity interventions aimed at helping pregnant women to stop smoking are effective (NICE Review 2). In contrast with the high intensity interventions, brief one-off interventions which can be delivered with minimal costs and which would be easier to implement on a large scale are of limited or no efficacy (NICE Review 2).

Despite strong evidence of the effectiveness of intensive interventions and the availability of NHS specialist stop-smoking services funded to provide them, such interventions are far from universal. There seems to be a number of barriers to providing help to smokers in both acute and maternity care. There is a need to systematically review not just the literature on the efficacy of stop smoking interventions, which are usually evaluated in a somewhat rarified research setting, but also the barriers and facilitators of stop smoking activities in real-life acute and maternity settings.

Aim of the review

This review addresses the barriers and facilitators of smoking cessation interventions in acute and maternity services. It considers the following two questions:

- 1. How can community, primary, acute and maternity care providers collaborate more effectively to provide joined up services for smoking cessation?
- 2. What barriers and facilitators affect the delivery of effective interventions?

Methodology

The review used a systematic approach to identify literature that provides information on the two questions above. The search also covered literature with information on the views (knowledge, attitude, beliefs) of service providers and service users, and any considerations of effects that the deliverer, setting, timing, frequency, duration of the intervention, as well as severity of dependence may have on the acceptability of the intervention.

The review does not cover literature relating to primary care unless acute care is involved, e.g. in referring patients. The review also does not cover mental health services.

Search strategy

The search strategy for Medline is shown in the review protocol (see Appendix 1). The review protocol also shows the list of electronic databases and websites that were searched. Other relevant references were identified from articles generated by the search and from our previous work in this area.

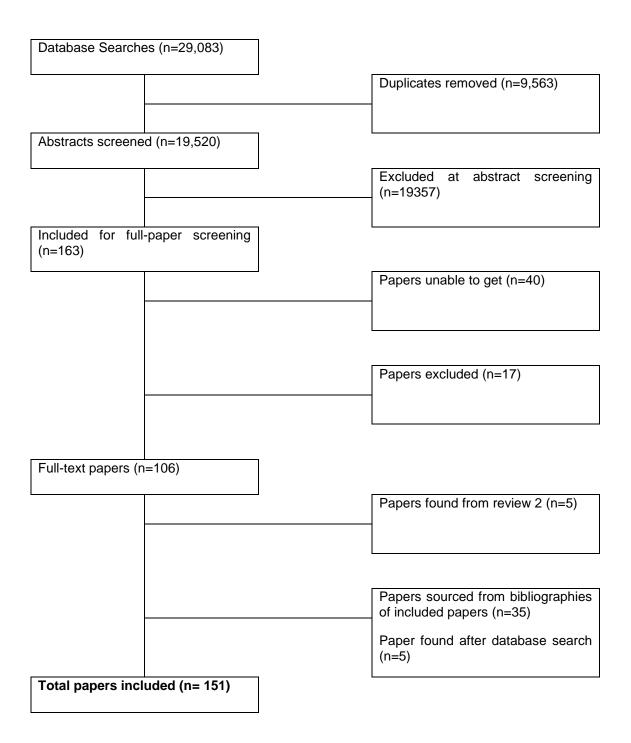
Inclusion Criteria

We included all relevant experimental, observational and qualitative studies, discussions, and descriptive reports published in English.

Search results

Searches of the databases returned 29,083 records. After duplicates were removed a total of 19,520 titles and abstracts were screened. Full papers were also obtained where there was no abstract and the relevance could not be assessed by the title alone. A total of 163 papers were identified for full text retrieval and 150 papers were included. A flow diagram illustrating the screening procedure is included in figure 1 below. Studies excluded at the full-paper screening stage are listed in appendix 4, along with a brief reason for exclusion.

Figure 1: Flow diagram of publications included in the review



Classifying papers included in the review

Papers were classified as:

Studies (S) – papers that include original data. These may be trials, surveys, metaanalyses, service audits or qualitative studies. S papers may be cited for their data, but also for issues flagged up in the discussion of the findings or implementation.

Discussions (D) – papers which do not present any new data but consist of descriptions of current practice, discussions of issues, or reviews of or commentaries on other papers

Applicability to the UK setting

Each paper was rated 1, 2 or 3 according to their relevance for informing UK practice (1=low relevance; 3=high relevance). This rating is not related to the quality of the papers. E.g. a paper from the 1980s reporting on smoking among staff in a Spanish hospital may be methodologically strong, but would be rated as 1 because it does not contain information useful in the current context. On the other hand, a news item in a UK nursing journal including an interview with a nurse describing problems with a local consultant who does not allow prescribing of NRT may be just an anecdotal report, but would be rated 3 as it flags up an issue relevant for the current NHS environment.

Data extraction

Due to the heterogeneous nature of the studies and the focus on qualitative issues concerning barriers and facilitators applicable to the UK health service, we only present one meta-analysis, concerning the impact of stopping smoking shortly before surgery on surgery outcomes.

Summary and evidence statements

Given the mostly qualitative and anecdotal nature of the reviewed material, a commentary is provided at the end of each section to discuss the findings.

We attempted to provide evidence statements where possible, but it is important to note that these are sometimes based on consensus and anecdotal observations rather than on robust data. Summary statements are provided at the end of each chapter.

Structure of the review

The results of the review are presented in two Chapters addressing the two settings of interest; acute care and maternity services.

Chapter 1 includes a separate section on smoking cessation interventions with patients awaiting elective and semi-elective surgery. This is because in this area a specific barrier was identified, i.e. a concern that stopping smoking within eight weeks of surgery increases risk surgery complications.

As in the area of smoking cessation help provided within health care systems, the UK is ahead of much of the international literature; both Chapters include separate sections on literature concerning current UK practice.

The Chapters are divided into sections accompanied by comments on the main findings. Summary and evidence statements are provided at the end of each chapter.

CHAPTER 1: BARRIERS AND FACILITATORS OF PROVIDING EFFECTIVE STOP-SMOKING TREATMENT IN ACUTE CARE

Introduction

While helping smokers is an important task for the health service in general, it is particularly relevant in acute care. Many patients access specialists and hospitals due to smoking related illness. Most of those who carry on smoking are highly dependent as otherwise, given their illness and the usual strong motivation to stop smoking; they would have quit by now. Smoking–related illness and hospitalisation are important windows of opportunity for smoking cessation interventions, and the close involvement with health care systems should make provision of such interventions relatively easy. Helping such smokers should be an important priority for health care staff, because in many cases stopping smoking facilitates recovery from illness and reduces the need for further demands on health service resources.

The UK health service is much more conducive to a successful adoption of the best practice by all staff than is the case in any other country. This is because the NHS established a Stop-Smoking Service (SSS) in 1999, and stop-smoking treatment is now widely available. This makes the task of the front line NHS staff much simpler than that of their counterparts in other countries. Staff need only advise smokers to quit and refer those who need help to the SSS. Even in such a simplified scenario however, there are a number of practical considerations, which influence practice. Our review focuses on issues identified in the UK and on international literature, which are relevant for NHS practice.

Identified literature

We found 112 studies that contained data relevant for this Chapter. These are summarised in Appendix 2.

Section 1: Smoking among hospital staff

Several studies highlight the relevance of staff smoking status. In the UK and Ireland, smoking among doctors is now rare, but smoking among nurses is similar to the smoking rate in the general population (Malek 2007, S-survey [1]; O'Donovan 2009, S-qualitative [2]) and smoking prevalence among psychiatric nurses can be as high as 47% (O'Donovan 2009, S-qualitative [2]). It is possible that smoking among health care staff is under-reported.

Healthcare Professionals (HCPs) who smoke report feeling awkward and guilty when advising smokers (Bialous 2004, S-qualitative [1]; PEM 2005, D [2]), they differ in their knowledge and attitudes regarding smoking from non-smokers (e.g. they rate risks of smoking and benefits of quitting as lower), and they are less likely to engage in stop-smoking advice (O'Donovan 2009, S-qualitative [2]; PEM 2005, D [2]; Slater 2006, S-survey [2]; Xiao 2011, S-service audit [1]; Willaing 2004, S-survey [2]). Exsmokers have higher self-rated qualifications for counselling patients on smoking than current and never-smokers, but fall in between the two groups in the frequency of providing smoking cessation advice (Willaing 2004, S-survey [2]). Apart from lowering the likelihood of intervening with smokers, it is also possible that smoking among HCPs may reduce the impact of general anti-smoking messages.

Smoking prevalence in pre-registration UK nurses is similar to their registered counterparts (Blake 2011, S-survey [2]). As many nurses start smoking at nursing school, prevention and cessation efforts should be focused there (Slater 2006, S-survey [2]).

Six studies reported that when acute health services were becoming smoke-free, the prevalence of smoking among staff decreased (Olive 1996, S-survey [1]; Longo 2001, S-service audit [2]; Becker 1989, S-survey [1]; Stillman 1990, S-survey [1]; Batlle 1991, S-survey [1]; Xiao 2011, S-service audit [2]). The findings are mostly based on a comparison of pre- and post-ban surveys and need to be interpreted with caution because the policy implementation process may have made smokers more likely to avoid the second survey, or increase the incidence of misreporting. Such

concerns of course affect all cross-sectional findings of lowering of smoking prevalence at a time of increasing social stigmatisation of smoking.

Comment

Smoking among HCPs presents a barrier to engagement with patients who smoke. In the UK, there are stop smoking interventions available, which have proven efficacy with health care staff (NICE Review 2). Regarding the effects of a transition to smoke-free health service on staff smoking, the NHS is now smoke-free and whatever effects the transition to the new norm may have had on smoking among staff, this has already happened.

E.S. 1.0 There is evidence that smoking among health care professionals (HCPs) influences their knowledge and attitudes and represents a barrier to engagement with patients who smoke (O'Donovan 2009 [S-2], PEM 2005 [D-2], Slater 2006 [S-2], Xiao 2011 [S-1], Willaing 2004 [S-2], Bialous 2004 [S-1]).

Section 2: Other barriers to staff engaging in stop-smoking interventions

Lack of time, knowledge and skills are among the most commonly cited barriers for intervening at any level (Bickerstaffe 2008, S-service audit [3]; Thy 2007, S-survey [2]; Warner 2004, S-survey [2]; Warner 2008, S-qualitative [2]).

Other barriers include short hospital stays; and patients leaving wards for investigations and interventions, which make on-ward stop-smoking sessions difficult to deliver (Goldstein 1999, D-Commentary [2]; Rigotti 1999, S-prospective [2]; Thompson 2006, S-RCT [2]; Vaughn 2002, S-survey [2]).

Three papers reported that HCPs felt it was not their role to provide stop smoking interventions (May 2008, S-qualitative [2]; Thy 2007, S-survey [2]; McCarty 2001, S-survey [2]). Staff who have a speciality related to smoking (e.g. cardiology), were more likely to report offering advice that those who did not (McCarty 2001, S-survey

[2]). However, as reported earlier the number of HCPs discussing options for quitting is low across specialties (Segaar 2007, S-survey [3]).

Barriers to providing stop-smoking intervention in parents of hospitalised children

Barriers to providing parents with smoking cessation support were identified by Geller 2011 (S-survey [2]). These included parents' resistance to discussions about their smoking, short hospital stays, and non-standardised care. Fifty seven per cent of respondents indicated that they were not trained to discuss smoking cessation with adults. Nurses working in hospitals with smoking cessation plans or cessation counselling services for parents had much higher rates of assessing willingness to quit and assisting with a quit plan.

Barriers to initiating stop-smoking medications

Absence of NRT on inpatient formulary, lack of chart reminders, and lack of staff knowledge about stop smoking medications have been identified as the common barriers in this area (Goldstein 1999, D-commentary [2]; Hawkshaw 2005, S-service audit [2]; May 2008, S-qualitative [2]; Rigotti 1999, S-prospective [2]; Vega 2010, S-service audit [3]).

May 2008 (S-qualitative [2]) interviewed 13 members of staff from an acute cardiac care unit in the Australia where NRT was not used at all. The key barriers included the fact that NRT was not on the formulary and staff lacked relevant knowledge. Related to the latter, there were concerns about NRT cost and its safety. Several of the doctors surveyed felt that the decision to commence NRT lay with the patient's general practitioner or other health care advisor (e.g. pharmacist) as it was felt that they had a greater knowledge concerning the indication of NRT and contraindications for its use.

E.S. 1.2 Absence of stop-smoking medications on inpatient formulary, lack of chart reminders, and lack of staff knowledge represent commonly encountered barriers to prescribing stop-smoking medications within acute care (Goldstein 1999 [D-2]; Hawkshaw 2005 [S-2]; May 2008 [S-2]; Rigotti 1999 [S-2]; Vega 2010 [S-3]).

Section 3: Identifying patients who smoke

The first necessary pre-requisite of any stop smoking intervention is identifying whether a patient smokes. Hospitals that are more likely to record smoking status have been shown to perform better on indices of smoking cessation counselling (Williams 2005, S-service audit [1]).

Several interventions have been shown effective in increasing the rates of identification of patients who smoke. These are summarised below.

Staff training

Staff training can increase the rate at which HCPs screen for tobacco use (Carson 2012, D-systematic review [3]; Hill 2008 S-pre-post [3]; Hodgson 2011, S-service audit [3]; Liu 2010, S-service audit [3]; Walsh 2007, S-survey [1]; Ward 2003, S-survey [3]).

Prompts and reminders

Introducing chart reminders can increase substantially the identification of patients who smoke (Chang 1995, S-pre-post [3]; Garrett-Szymanski 2006, S-service audit [3]; McDaniel 1999, S-service audit [3]; Nicholson 2000, S-survey [2]).

Removing such prompts have led to a return to poor practice (McDaniel 1999, S-service audit [3]).

Lack of prompts to remind staff to routinely check smoking status is one explanation for low delivery of smoking cessation interventions by physicians in the US (Goldstein 1999, D-commentary [2]; Wolfenden 2009, D-commentary [1]).

Automated systems

Three studies examined the effect of systematic screening tools (Garrett-Szymanski 2006, S-service audit [3]; Haile 2002, S-pilot [2]; Wolfenden 2007, S-survey [1]).

Garret-Symanski 2006 (S-service audit [3]) showed that daily lists compiled by nurses caught only a quarter of smokers, compared to room-by-room assessment by nursing students. However the implementation of a mandatory field on hospitals electronic admission screen got 90%. A list of smokers and their location within the hospital could be generated daily.

Haile 2002 (S-pilot [2]) examined a computerised screening and counselling tool in patients attending a surgical preadmission clinic. The intervention was acceptable to both staff and patients. The majority of patients reported that the preadmission clinic was an appropriate place to help them stop smoking. Similarly Wolfenden 2007 (S-survey [1]) reported that a self-assessment of smoking status via touch-screen computer at a pre-admission appointment was acceptable to both staff and patients.

Screening for tobacco use in parents of hospitalised children

Whilst it is common for HCPs to ask their patients about smoking, parents of sick children appear to be less frequently asked about their smoking status.

Hymowitz 2005 (S-survey [2]) surveyed parents/caregivers of sick children who were taking part in a doctor training intervention study. Only half of smokers reported that the doctor offered them help to quit, and 25% were offered advice on protecting their children from second hand smoke. A barrier to discussing parent's smoking seems to exist across health care systems. Chan 2011 (S-survey [1]) surveyed paediatric ward nurses in Malaysia and found that two thirds did not document parent's

smoking status. The ward nurses reported identification of smoking parents was dependent on the child's diagnosis (e.g. smoking related) on admission.

Who should screen for tobacco use?

Administration staff usually have contact with all patients admitted to hospital, making them a potential workforce to screen for tobacco use. Schofield 1999 (Sservice audit [3]) reported that only 63% of patients with urinary cotinine indicative of current smoking were actually recorded as a smoker by admin staff. However in most cases, clinical staff corrected the inaccuracy.

Although it may seem useful for administration staff to screen for tobacco use, it may be more clinically relevant for clinical staff to do this and to tie the screening question with the advice to quit and referral for treatment. Within the NHS, clinical staff could in theory initiate automated referrals to specialist advisors if the hospital systems allowed this.

Comment

Training staff in recording smoking status can be effective, but in practice it can also be demanding in terms of management, staff time, maintenance over staff changes, and monitoring. The most efficient and effective approach in health services where smokers can be referred for specialist treatment seems to be the use of automated systems, which can link smoker identification with triggering a referral.

E.S. 1.3 There is evidence that identification of smokers can be improved by training HCPs (Carson 2012 [D-3]), Hill 2008 [S-3], Hodgson 2011 [S-3], Liu 2010 [S-3], Walsh 2007 [S-1], Ward 2003 [S-3]), introduction of prompts and reminders (Chang 1995 [S-3], Garrett-Szymanski 2006 [S-3], McDaniel 1999 [S-3], Nicholson 2000 [S-2]), and use of automated computer systems (Garret-Symanski 2006 [S-3]), Haile 2002 [S-2], Wolfenden 2007 [S-1]).

Section 3: Provision of stop-smoking interventions

Staff training

A number of studies evaluated the impact of training staff in smoking cessation treatments on staff practices. Most of these studies were from health care systems with limited or no referral options and the focus was on getting doctors (and sometimes nurses) to treat smokers. Because hospital staff cannot provide multisession intensive interventions, the training typically focused on brief procedures, mostly of Intensity 1 and 2 (i.e. one or two sessions with no post-TQD follow-up). This poses a serious problem in that such interventions are known to have limited or no effect (NICE Review 2).

A number of papers reported on evaluations of such programmes (Al-alawy 2011, S-service audit [3]; Ballbe 2008, S-pre-post [2]; Bryant 2008, S-pre-post [1]; Freund 2009a, S-RCT [3]; Gosselin 2011, S-RCT [2]; Kloss 2011, S-service audit [3]; Liu 2010, S-service audit [3]; Montner 1994, S-pre-post [1]; Naudziunas 2005, S-survey [2]; Vega 2010, S-service audit [3]; Walsh 2007, S-survey [1]; Warner 2009, S-survey [1. This was usually done by testing knowledge and attitudes pre- and post-training (Ballbe 2008, S-pre-post [2]; Bryant 2008, S-pre-post [1]; Montner 1994, S-pre-post [1]; Vega 2010, S-service audit [3]; Walsh 2007, S-survey [1]; Warner 2009, S-survey [1]) by monitoring patient records for information on provision of interventions (Al-Alawy 2011, S-service audit [3]; Ballbe 2008, S-pre-post [2]; Kloss 2011, S-service audit [3]; Liu 2010, S-service audit [3]) and by interviewing patients (Freund 2009a, S-RCT [3]; Gosselin 2011, S-RCT [2]; Naudziunas 2005, S-Survey [2]). In most studies, training had an effect on staff practice, at least in a short term.

Interestingly, while staff self-appraisal can exaggerate their real activities (Palonen 2006, S-survey [2]), the opposite was also reported, i.e. staff reported knowing smoking status of 61% of patients, whereas 86% of patients reported being asked; staff said they advised 47% of patients to quit, whereas 55% of patients report receiving advice; and staff reported offering/providing NRT to 37% of patients, whilst 51% of patients said they were offered it; although only 23% reported receiving it (Freund 2009a, S-RCT [3]).

Regarding the question of what is a realistic duration of routine staff training, a survey of HCPs by Warner 2008 (S-qualitative [2]) found that US surgeons were willing to refer patients to local Quit lines and were amenable to receiving training, but this would need to be no more than 30 minutes long.

Bickerstaffe 2008 (S-service audit [3]) showed that using a work action group to champion smoking cessation training helped to promote it to staff.

Effects of prompts and reminders

Prompts such as stickers and chart reminders tend to increase the rate at which clinicians provide advice (Chang 1995, S-pre-post [3]; Cohen 1989, S-RCT [3]; Nicholson 2000, S-survey [2]). These findings are likely to be relevant in the UK setting where prompts and reminders could be used to increase rates of referrals.

Effects of feedback

Naudziunas 2005 (S-survey [2]) interviewed 56 CVD patients regarding the advice they received from their doctors on diet, monitoring, and relevant health behaviours including smoking. The results were then discussed with the doctors. This had a significant effect on doctors' practice. The following cohort of patients were much more likely to have their doctors discuss diet, cholesterol, smoking and relevant health behaviours with them.

Zhang 2005 (S-service audit [1]) tried to improve post-MI care in 38 hospitals by providing computerised data feedback to staff. This improved use of aspirin, beta-blockers etc. as well as delivery of stop-smoking advice.

Effects of automated systems

Koplan 2008 (S-service audit [3]) assessed the impact of adding a tobacco use template to a US hospital admission system. Coding a patient as 'smoker' prompted a drop-down menu of smoking cessation treatment and referral options for the physician to use. An audit of hospital records 4-months pre and post implementation of the template tool showed that it was used in 42% of all admissions and resulted in a small but significant increase in the proportion of patients that were referred for counselling (0.8 - 2.1%) and had NRT charted (1.6 - 2.5%).

Haile 2002 (S-pilot [2]) examined a computerised screening and counselling tool in patients attending a surgical preadmission clinic. The tool detected 56 smokers who went on to complete the interactive tailored (based on stage of change) cessation component. At follow-up 39% reported stopping smoking prior to surgery and the programme was rated as highly acceptable.

Wolfenden 2007 (S-survey [1]) reported that all the nurses and anaesthetists involved in a study using a patient self-assessment computer, found that the care prompts for smoking cessation that were automatically generated, very helpful. Staff found the system appropriate in offering pre-surgery patients stop smoking advice. The majority of the patients reported that the computerised counselling was easy to use and helpful alongside the provision of brief clinical advice and NRT.

How much can front-line staff do?

A consistent finding in the literature identified in this review is that the more HCPs are asked to do, the less likely they are to do it. HCPs are relatively good at screening for tobacco use and giving brief advice to quit, but are much less likely to provide further assistance (Schofield 1995, S-prospective [3]; Segaar 2007, S-survey [3]); Vaughn 2002, S-survey [2]; Vokes 2006, S-qualitative [3]; Von Garnier 2008, S-survey [3]; Von Garnier 2010, S-survey [3]; Warner 2009, S-survey [1]; Whyte 2006, S-qualitative [1]; Wilber 2011, S-service audit [2]).

Vokes 2006 (S-qualitative [3]) analysed audiotapes from doctor-patient interactions in an emergency department. Just over half were screened for smoking, with 56% of smokers given advice to quit, and 13% offered further help. Similarly in a survey of outpatients (Von Garnier 2008, S-survey [3]) contacted by phone within 24 hours after their hospital appointment, 81% were asked about smoking, 28% received advice on risks, 10% received advice to quit, and 9% were offered help to quit. Even in environments where HCPs may be more likely to act (e.g. cardiology nurses), although most (80%) assessed smoking status, less (60%) discussed options for quitting (Segaar 2007, S-survey [3]).

An obvious solution is to have dedicated staff providing treatment. Liu 2010 (S-service audit [3]) describes a dramatic improvement in a US hospital with poor record of addressing smoking. Each ward was allocated a stop-smoking advisor. Admission nurses only recorded smoking status and the advisors did the rest. Recording of smoking status and the provision of the intervention improved to some 90%.

Comment

The UK is now well ahead of the existing research in this area from countries where front line staff cannot refer smokers to specialists and so are trained to provide treatment themselves. Referral for smoking cessation treatment to carry on providing support after discharge from the hospital seems essential for the initial treatment to be effective. The meta-analyses undertaken in Review 2 demonstrated that hospital-based smoking cessation interventions are ineffective unless they include multi-session follow-up of 4-weeks or more post-discharge. Routine front line staff cannot take on the role of specialist advisors and organise extended support over a number of consultations set up just for this purpose. Even if they did, and such activities were given priority over their primary purpose, training tens of thousands of doctors and nurses in specialist interventions and supervising and monitoring them would be impracticable.

Since the establishment of the NHS Specialist Stop-Smoking Service (SSS), the task of front line staff in the UK is to motivate smokers to quit and refer them to SSS, rather than to take on the role of stop-smoking advisors.

The UK training or automated prompts can thus focus exclusively on motivating and referring smokers. There is evidence that a brief training (40 minutes) is effective in increasing referrals from UK GPs (McRobbie 2008). There is no reason to expect that the same approach would not work in acute care. Automated systems however should be much more cost effective and easier to implement. Such systems could also allow for easier and more consistent prescribing of smoking cessation medications for patients who need them. They would also allow performance management and timely feedback to staff. If a systematic approach to charting NRT is taken then it should be prescribed on an 'as required' (*pro re nata*; PRN) basis. Nursing staff may require some basic training in how to instruct patients to use these products.

Apart from organisational, financial, and time issues, we are aware of two other barriers to a routine implementation of training within acute care, which are not captured in the current literature. The notes below are only anecdotal, but they may be informative.

As a legacy from past initiatives, many PCTs continue to try to train front line staff in staging smokers using the trans-theoretical model and in smoking cessation interventions they are asked to provide themselves. Some others try to focus on the core tasks of motivating smokers and referring them on, but cannot resist including a host of marginal topics and making the training events unnecessarily long and demanding (e.g. half-day long). This makes such events expensive and poorly attended, without improving the chance that they will increase key activities more than a simple instruction. The key elements of effective training seems to be a briefing on encouraging patients to accept an offer of SSS treatment (backed by understanding of what SSS offers and of its efficacy), and arranging treatment at bedside or a post-discharge referral. We estimate that less than 30-minutes of training should be sufficient, especially if the hospital organisation is willing to include this as a part of compulsory induction of all new staff, and monitor the rates of

referrals for smoking cessation treatment and provide feedback to staff who underperform. Some approaches tried in the UK so far are described in the section on Referral and collaboration with SSS below.

Another barrier to implementing such a pragmatic approach is that there exists no clear template for what such training should involve. Perhaps the UK Centre for Tobacco Control Studies (UKCTCS) which includes specialists with direct experience of smoking cessation interventions in acute care can be commissioned to develop a simple and straightforward training content which would be easy to disseminate. One possible hurdle to such a plan is the lack of consistency in the way different SSS operate.

E.S. 1.4 There is evidence that training has a positive effect on staff practice in addressing smoking (Al-Alawy 2011 [S-3], Ballbe 2008 [S-2], Bryant 2008 [S-1], Freund 2009a [S-3], Gosselin 2011 [S-2], Kloss 2011 [S-3], Liu 2010 [S-3], Montner 1994 [S-1], Naudziunas 2005 [S-2], Vega 2010 [S-3], Walsh 2007 [S-1], Warner 2009 [S-1).

Section 4: Organisational factors

Several reports point out the importance of organisational support in facilitating staff involvement. This includes primarily the involvement of senior hospital management, so that recording of smoking status and referring smokers to treatment, establishment of routine referral pathways, and access to stop smoking medications do not rely on individual HCPs good will, but form a part of their official duties.

Leadership

Hospitals with a good track record of implementing smoking cessation strategies rely on a network of senior management and clinicians to develop and monitor

adherence to the relevant protocols (Al-Alawy 2011, S-service audit [3]; Williams 2005, S-service audit [1]; Zhang 2005, S-service audit [1]).

In the UK, an example of organisational effort spanning acute and primary care has been published describing an initiative at Rotherham Foundation Hospital Trust (Alalawy 2011 (S-service audit [3]). A steering group was set up comprising senior medical staff and PCT representatives. The main goals were setting up a new smokers' clinic, training front line staff in referral to the new clinic, setting up a patient group direction (PGD) to enable 'non-prescribers' to supply NRT, and review progress. There was some initial resistance from staff, due primarily to time constraints. Over 13 months, 269 front-line staff were trained (via professional development days or during staff handover), resulting in 890 referrals to the in-house stop smoking service, 414 quit dates, and 143 four-week quitters.

Having agreement from departmental leads to train all staff has been seen to increase the uptake of training in a pre-operative setting (Bickerstaffe 2008 (Sservice audit [3]).

Changeover in management positions, particularly senior medical officers, have been reported to hamper implementation of such programmes (Freund 2009a, S-RCT [3]).

Performance management

Automated feedback on performance at departmental level can play an important role in maintaining good rates of identification and referral (Zhang 2005, S-service audit [1]). The creation of a dedicated tobacco control group (comprised of front-line and senior physicians and nurses, and executive management) transformed the practices of one large US hospital, increasing recording of smoking status to 90% (Liu 2010, S-service audit [3]). Wards were allocated dedicated smoking cessation advisors, leaving recording of smoking status as the only task for admission nurses.

Comment

The organisational task in the current NHS environment seems simple. When patients are admitted on the ward, the computer system could prompt clinical staff to ask whether the patient smokes, and if so, whether they would be interested in receiving help in quitting. A mouse click could trigger a visit by a smoking cessation advisor at bedside to initiate treatment if the hospital has such a service in place, or charting of smoking cessation medications and automated referral to local SSS on discharge.

Our own experience at the Royal London Hospital illustrates some of the barriers encountered in the NHS. The hospital computer system there was commissioned from a private company which charges tens to hundreds of thousands of pounds for including any new item. Questions regarding smoking status, and an option to refer were eventually included, but they had to conform to an unsuitable and clumsy format, and had to be hidden in an area several screens away from the front screen. Staff needed training in how to use the system, which proved impracticable. Despite a series of meetings of senior management, PCT and SSS, computerized referrals to the specialist working in the hospital remain at a negligible trickle. The bulk of referrals is by phone and e-mail from a few keen members of staff.

E.S. 1.5 Organisational support seems essential to implement institute-wide provision of stop-smoking support (Al-alawy 2011 [S-3], Bickerstaffe 2008 [S-3], Williams 2005 [S-1], Zhang 2005 [S-1]).

Section 5: Referral and collaboration with NHS SSS

We identified several reports referring specifically to the NHS SSS.

Hodgson 2011 (S-service audit [3]) reported a positive result of a simple intervention. An audit at an acute medical unit in Brighton showed that only 4% of smokers received any cessation advice. From the respiratory wards, only seven patients were referred to SSS over 6 months. Presentations were made to ward nursing staff by

Review 3: Barriers & facilitators for smoking cessation interventions in acute & maternity services

the smoking cessation specialist nurse, and foundation trainees were nominated as 'smoking champions' to raise awareness among their peers. The respiratory wards referred 77 patients to the service over the next 6 months. Four-week cessation rate in these patients was reported to be remarkably high (82%).

A shared learning database page on NICE website includes a document describing hospital-based smoking cessation practice in Bolton Hospitals NHS Trust (Bickerstaffe 2008, S-service audit [3]). Hospital staff are receiving two types of training – Level 1, a brief intervention to motivate quit attempts (training takes 3 hours) and Level 2, an intermediate level assessment protocol to dispense NRT (training takes 6 hours). Patients need to be screened at both levels before receiving NRT. The training is being modified to include advice on diet, physicial activity and alcohol as well. Over a 6-year period, there were over 5,000 Level 1 referrals to SSS from some 1,000 staff who were trained to Level 1. Data are not available on how many of these referrals resulted in treatment attendance and successful quits. Over 4.5 years, there were 558 Level 2 assessments from 158 members of staff trained to Level 2. The document notes the concerns within the health service that quitting within 8 weeks of surgery may be detrimental to surgery outcomes due to increased mucus production (a common belief not supported by evidence – see Section 6). Training has been labour-intensive because staff finds it difficult to free the necessary amount of time and they are attending in only small batches. The document illustrates how enthusiastic individuals can drive desirable practice, but it also documents the common observation that local training programmes tend to be unnecessarily long.

Hopkinson 2011 (S-service audit [3]) designed a 'care bundle' for COPD patients discharged from a respiratory ward at a London hospital. This covered information on pulmonary rehabilitation, inhalers, follow-up appointments, COPD information and support resources, and referrals of smokers to community or clinic treatment. It was difficult for the staff to attend teaching sessions without impeding clinical work. Members of the team manned a stand on the ward providing teaching in a 'drop in' way. During the course of a shift all the nurses on the ward could be briefed with minimal disruption. Pharmacists involved in the project also taught staff daily. Regarding the smoking element of the Bundle, 25 smokers seen over 2 months were

all offered a referral for treatment (11 declined). The authors warn that educational efforts must be maintained because of staff turnover.

Comment

As discussed in the previous section, despite the potential simplicity of the UK system (staff can simply refer smokers to the NHS-SSS), many smokers are not offered such a referral. Presentations/stands on individual wards were successful. Some SSS employ advisors that can see patients on wards, but referring patients on discharge or from outpatient clinics to local SSS seems also a good option.

Under the pressure of local targets, some services have now dissolved specialist treatment provision, employ no dedicated stop-smoking clinicians, and rely instead on a large network of advisors such as pharmacists, health trainers, dentists, etc. The impact of this for acute care is that such services may have no specialists to whom acute care patients can be referred for multisession intensive treatment.

E.S. 1.6 Presentations and stands on wards and intensive involvement with hospital staff can improve awareness of SSS and increase referral rates (Hodgson 2011 [S-3], Hopkinson 2011 [S-3]).

Section 6: Smoking cessation interventions with patients awaiting surgery

A concern that has been circulating over the past two decades is that stopping smoking within a few weeks of surgery may not just be ineffective in reducing post-operative complications, but that it can contribute to them. It would appear that this concern originated from a 1989 paper that found postoperative pulmonary complications in 6 of 18 continuing smokers, compared to 12 of 21 ex-smokers who quit for less than 8 weeks prior to surgery (Warner 1989, S-retrospective [3]). The report did not include statistical analysis, but the authors suggested that losing the cough-promoting effect of cigarettes before any improvement in sputum clearance might predispose to retention of secretions and postoperative pulmonary

Review 3: Barriers & facilitators for smoking cessation interventions in acute & maternity services

complications. Although the difference between the two groups is not statistically significant (chi-square=2.2; p=0.2), the warning has in some instances become accepted as a proven fact.

For example, an influential guidance document from the London Health Observatory states that 'Cessation should occur at least 8 weeks prior to surgery to minimise the increase in pulmonary complications in recent quitters' (Furlong 2005). The eightweek cut off point has also been recommended by other sources (Bluman 1998; Khan 2005). Patients are often scheduled for operations at relatively short notice, and an opportunity to discuss smoking may arise fairly late. Clinicians faced with smoking patients, or even with patients who pro-actively ask for help with stopping smoking, are often unsure whether they should provide smoking cessation treatment shortly before an operation.

Our preparatory examination of the existing literature on this topic identified two important methodological issues. Firstly, most existing studies focus on comparisons of early quitters (usually those smoke-free for more than two months before their surgery) and recent quitters (those smoke-free for only a few weeks or up to two months before their surgery), with never smokers. Of these three groups, recent quitters often have the poorest outcomes. This seems to form one of the sources of warnings about recent quitting. However, showing that recent quitters have more complications than early quitters and/or never smokers may simply mean that recent quitting is less beneficial than early quitting. Only a comparison with continuing smokers can show whether recent quitting poses a risk.

The second issue concerns biochemical validation of self-reported abstinence. Hospital patients are often acutely aware of the fact that smoking may have contributed to their illness, worry about the disapproval of clinical staff, and tend to misreport their smoking status (Woodward 1992; Bittoun 1991). If the sample of patients classified as recent ex-smokers contains a proportion who are in fact still smoking, this is likely to dilute any potential risks or benefits of recent quitting. Compared to studies based on self-reported smoking status, studies which

objectively validate self-reported abstinence of smoking provide more reliable evidence.

We addressed this issue in an earlier report to NICE and published our analysis (Myers 2011, S-meta analysis [3]).

A search of electronic databases identified nine studies that allowed comparisons of post-operative complications rates in patients who stopped smoking shortly before surgery and those who continued to smoke. Only one study found a beneficial effect of stopping smoking compared with continuing to smoke, but none of the studies identified any detrimental effects.

Figure 2: All nine available studies (RQ= recent quitters)

Review: Does stopping smoking shortly before surgery increase post-operative complications? Comparison: 01 Complications 12 Recent Quitters Vs Smokers (All studies) Outcome: Study Recent Quitters Continued smokers RR (random) Weight RR (random) or sub-category 95% CI 95% CI n/N n/N % 88/156 60/124 19.23 Warner (1984) 1.17 [0.93, 1.46] Warner (1989) 12/21 6/18 1.71 [0.81, 3.63] 9.68 15/74 14/63 11.29 0.91 [0.48, 1.74] Glassman (2000) 4/40 32/68 0.21 [0.08, 0.56] 7.16 Moller (2002) 3/13 Barrera (2005) 9/39 5.61 1.00 [0.32, 3.15] Kuri (2005) 34/54 24/28 18.77 0.73 [0.57, 0.95] 10/19 21/31 14.10 0.78 [0.48, 1.27] Chan (2006) 5/29 27/73 0.47 [0.20, 1.09] Lindström (2008) 8.37 3/16 10/23 5.79 0.43 [0.14, 1.32] Groth (2009) Total (95% CI) 441 100.00 0.78 [0.57, 1.07] Total events: 180 (Recent Quitters), 197 (Continued smokers) Test for heterogeneity. Chi² = 23.61, df = 8 (P = 0.003), I^2 = 66.1% Test for overall effect: Z = 1.52 (P = 0.13) 0.2 0.5 0.1 Favours < risk in RQ Favours > risk in RQ

When all nine studies are combined there is no detrimental or beneficial effect of quitting shortly before surgery (RR, 0.78; 95% CI; 0.57-1.07).

Three studies, which had high quality scores and included validation of smoking status were combined.

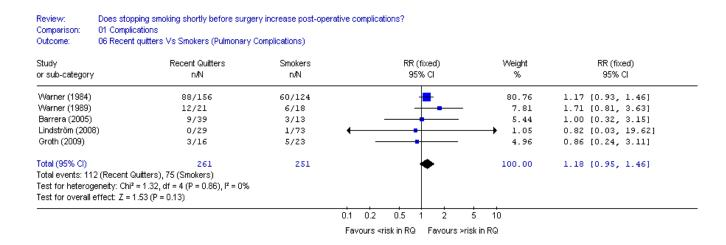
Figure 2: Studies with biochemical validation of self-reported abstinence

Review: Does stopping smoking shortly before surgery increase post-operative complications? Comparison: 01 Complications Outcome: 05 Recent Quitters Vs <8 week abstainers (validated) Recent Quitters Smokers RR (random) Weight RR (random) or sub-category n/N 95% CI 95% CI n/N Warner (1989) 12/21 6/18 34.56 1.71 [0.81, 3.63] 4/40 32/68 32.04 0.21 [0.08, 0.56] Moller (2002) 5/29 27/73 0.47 [0.20, 1.09] Lindström (2008) 33.40 100.00 0.57 [0.16, 2.01] Total (95% CI) 90 159 Total events: 21 (Recent Quitters), 65 (Smokers) Test for heterogeneity. Chi² = 13.21, df = 2 (P = 0.001), $I^2 = 84.9\%$ Test for overall effect: Z = 0.88 (P = 0.38) 0.1 0.2 0.5 1 2 5 10 Favours < risk RQ Favours > risk RQ

The results show no increase or decrease in overall postoperative complications (RR, 0.57; 95% CI; 0.16-2.01).

Four studies looked specifically at pulmonary complications.

Figure 3: Studies of pulmonary complications



Note: Groth 2009 (S-retrospective) [3]) lists number of complications rather than number of patients affected.

The results again show no increase or decrease in overall postoperative complications (RR, 1.18; 95% CI; 0.95-1.46).

Comment

Existing data indicate that the concern that stopping smoking only a few weeks prior to surgery might worsen clinical outcomes is unfounded. Patients should be advised to stop smoking as early as possible, but there is no evidence to suggest that health professionals should not be advising smokers to guit at any time prior to surgery.

E.S. 1.7 There is no evidence that the concern that stopping smoking only a few weeks prior to surgery might worsen clinical outcomes is justified (Myers 2011 [S-3]).

Summary Statements

The review identified several barriers and facilitators of implementing evidencebased stop-smoking interventions in acute care.

1. Smoking among health care staff is a barrier to engaging with smokers. Healthcare Professionals who smoke report feeling awkward and guilty when advising smokers, they rate risks of smoking and benefits of quitting as lower than non-smokers, and they are less likely to engage in stop-smoking advice.

2. Lack of time, knowledge and skills are the most commonly cited barriers to acute care staff intervening with patients who smoke.

Smoking cessation interventions that are expected to be provided by frontline healthcare staff need to be brief and easy to deliver. Asking about smoking and making a strong recommendation to seek help from the NHS-SSS tied with a referral, is an example of an approach that would minimise these barriers.

- 3. Training healthcare professionals can have a positive effect on their practice. Acute care staff cannot provide intensive interventions of the type known to be effective, but they can be instructed to identify smokers, make a strong recommendation that patients accept an offer of help from specialist staff, and assist with initiating treatment where need. Training needs to be brief and focus on practical issues and skills (i.e. identifying smokers and motivating them to accept referral for multisession treatment).
- 4. Prompts, reminders, automated systems, and audit and feedback can assist HCPs in screening and offering smoking cessation treatment.

A range of prompts and reminders, from simple chart stickers to IT system prompts, aid HCPs to provide assistance to patients who smoke. Audit of patient records and patient review that is fed back to HCPs can also have a positive effect on practice.

5. Organisational support is a key facilitator of stop-smoking activities. Identification and referral of smokers with options of initiating treatment on wards cannot become a routine institution-wide strategy without the support from management.

Review 3: Barriers & facilitators for smoking cessation interventions in acute & maternity services

6. Smokers awaiting surgery can be advised to stop at any time. The concerns that stopping smoking shortly before surgery may worsen surgery outcomes represents a common barrier to interventions with surgery patients. The concern is not warranted, Quitting early provides better health benefits, but there is no evidence that stopping smoking within 8 weeks of surgery is associated with any adverse effects.

CHAPTER 2: BARRIERS AND FACILITATORS OF PROVIDING EFFECTIVE STOP-SMOKING TREATMENT IN MATERNITY SERVICES

Smoking by pregnant women has a range of potential negative consequences for the unborn child. As with users of acute service, users of maternity services are mostly aware of the potential benefits of stopping smoking, find stopping smoking on their own difficult, and can benefit from specialist help. Assisting them would appear to be an important priority for all maternity service staff.

We found 39 studies relevant to this section. A summary of these studies can be found in appendix 3.

The chapter is divided into 3 sections: Identification of pregnant women who smoke, Provision of interventions, and UK services for pregnant smokers

Section 1: Identification of pregnant women who smoke

Most midwives (MWs) screen for smoking routinely (Abatemarco 2007, S-survey [3]; Hartmann 2007, S-survey [2]; McGowan 2010, S-survey [3]). Almost all MWs who responded to a survey in an American study reported that they routinely ask about smoking and give advice to quit (Abatemarco 2007, S-survey [3]). Over 60% of O&G consultants in an American study said that they ask about smoking status at each visit (Jordan 2006, S-survey [2]). In a survey of 844 US maternity care providers 98% report that they routinely ask about smoking (Hartman 2007, S-survey [2]). In the UK, the recording of smoking status of pregnant women is a part of normal antenatal care and is done routinely across the country (Bryce 2009, S-prospective [3]; Lee 2006, S-survey [3]; McGowan 2010, S-survey [3]; Taylor 2001, S-survey [3]).

Pregnant smokers are sometimes reluctant to admit smoking to health professionals. Among a random sample of 3,475 pregnant Scottish women, 839 declared that they were smokers. The analysis of serum cotinine showed that 1,046 women were in

fact smokers, i.e. 19.8% of smokers did not admit that they smoke (Shipton 2009, S-retrospective [3]).

Where women are aware that a test of their smoke intake will be performed, the concordance of self-reported smoking and biochemical verification can be relatively high as participants are trying to avoid the potential embarrassment of a discrepancy between the two measures. E.g. in a UK study (Owen 2001, S-survey [3]), 161 pregnant women self-reported smoking and another 17 of those who reported to be non-smokers had salivary cotinine levels indicating smoking (i.e. 10% misreport rate). Some UK maternity services require all midwives to routinely monitor all pregnant women with CO monitors. This is likely to improve identification of smokers, although it is not clear whether this improves willingness to accept treatment. Having all midwives monitoring CO levels is expensive and it can be difficult to implement (McGowan 2010 S-survey [3]).

E.S. 2.0 Midwives in the UK record smoking status of pregnant women routinely (Bryce 2009 [S-3]; Lee 2006 [S-3]; McGowan 2010 [S-3]; Taylor 2001 [S-3]).

Section 2: Provision of stop-smoking interventions

NICE review 2 describes in detail the efficacy of different types of smoking cessation interventions with pregnant smokers. In brief, low intensity interventions (advice and written materials without follow-up support), have no effect, whereas high intensity interventions (interventions with regular contacts over several weeks) do increase abstinence rates. The rest of this section focuses on the barriers in implementing effective smoking cessation interventions, and what might be done to improve current practice.

While most maternity workers are good at identifying smokers and many give brief advice, they less often provide stop-smoking treatment (in health care systems which expect them to do so) or, in the UK, refer smokers to specialist services (Abatemarco

2007, S-survey [3]; Cooke 1996, S-survey [3]; Cooke 1998, S-survey [3]; Hartmann 2007, S-survey [2]; Jordan 2006, S-survey [2]). The reasons maternity care workers cite for not routinely providing assistance or referring patients have been well documented. The same barriers emerge from each study.

The standard barriers include lack of time; lack of knowledge and skills; belief that midwife-delivered treatments are ineffective; lack of staff and physical resources; and, as with monitoring smoking status, fear of damaging relationship with patients (e.g. a belief that patients may not be receptive to advice and attempts to offer it will be perceived as 'nagging') (Abatemarco 2007, S-survey [3]; Aquilino 2003, S-qualitative [2]); Beenstock 2012, S-survey [1]; Bishop 1998, S-qualitative [2]; Cooke 1996, S-survey [3]; Cooke 1998, S-survey [3]; Cooke 2000, S-RCT [2]; Hartman 2007, S-survey [2]; Herberts 2012 S-qualitative [3]; Jordan 2006, S-survey [2]; Valanis 2003, S-prospective [3]).

Another potential barrier to engaging with smokers is staff smoking. This has not been explored in this setting, but has been shown to influence acute care staff (see Chapter 1). It is likely that smoking among Midwives has a similar impact on practice. Fortunately, the issue is less urgent here because smoking prevalence among UK midwives is only 3% (Beenstock 2012, S-survey [1]).

Midwives who see smoking cessation as part of their role are more likely to be positive about smoking cessation advice (Bakker 2005, S-survey [1]).

A recent focus group study found that most of the 15 interviewed London-based midwives assumed that women who continue smoking when pregnant would not want to quit. The patients, on the other hand, wanted to know the facts about smoking effects on the foetus, with half feeling that they received inconsistent and insufficient information from midwives (Herberts 2012 S-qualitative [3]).

As with interventions in acute care, it seems that the more complex an intervention or set of guidance and the more steps are involved, the less likely it is to be successfully implemented in routine care (Windsor 2000, S-survey [2]). It is therefore not surprising that having a simple system to refer smokers, with minimal time and effort needed from midwives, is associated with better adherence (Hartmann 2007,

S-survey [2]). Simple questions about smoking status and interest in referral included in routine evaluation forms can increase rates of advice and referral. The shorter and less cumbersome such documentation is, the better (Valanis 2003, S-prospective [3]).

McGowan (2010 S-survey [3]) describes a successful 'opt-out' model provided to all pregnant smokers in Glasgow. The 'opt-out' system means that all smokers are referred to one of two trained specialist advisors and receive a phone call. They can opt-out then.

Monitoring and feedback on performance help to initiate and maintain desirable practice (Hyndman 2005, S-RCT [3], Valanis 2003, S-prospective [3]). This has been achieved through survey and interviews with staff and using team meetings to discuss progress of services, give feedback and to allow problem solving among the providers. Permitting individual sites and departments to alter processes to meet with differing needs across different settings was also reported to be useful, so long as key personnel are kept abreast of such changes (Valanis 2003, S-prospective [3]).

Many UK services operate a system, which seems optimal given the current evidence. They train all midwives to provide brief advice and refer smokers for specialist treatment, provided mostly by dedicated advisors employed specifically to work with pregnant smokers (Battersby 2003, S-service audit [3]). Another more economical option is a referral to local 'mainstream' service (Taylor 2001, S-survey [3]).

The standard barriers to implementing smoking cessation systems in prenatal care (e.g. time constraints, lack of training, etc.) are equally applicable to the postnatal setting. On the topic of healthcare workers' fear of mothers' resistance to receiving advice, and the potential damage to their relationship, studies of postpartum interventions found that the majority of patients were receptive to advice and agreed it should be discussed (Groner 2005, S-service audit [3]; Wall 1995, S-RCT [3]; Winickoff 2010, S-RCT [3]). This is important because health visitors, MWs and

paediatricians might believe that women who did not manage to quit despite the motivation of pregnancy may be either 'untreatable' or simply unwilling to quit. In fact, such patients could be highly dependent and in need of specialist treatment. The addition of a single question about smoking status on mothers' post-partum medical records increased substantially referral rates to a quitline in the US. The effect lasted beyond the duration of study (Winickoff 2010, S-RCT [3]). The same study also found an increased referral of fathers to the quitline in response to including a question on paternal smoking status.

- **E.S. 2.1** The main barriers to MWs engaging with smokers include perceived lack of time and skills, belief that their advice is ineffective, and fear of damaging relationship with patients (Abatemarco 2007 [S-3], Aquilino 2003 [S-2], Beenstock 2012 [S-1], Bishop 1998 [S-2]), Cooke 1996 [S-3], Cooke 1998 [S-3], Cooke 2000 [S-2], Hartmann 2007 [S-2], Herberts 2012 [S-3], Jordan 2006 [S-2], Valanis 2003 [S-3]).
- **E.S. 2.2** Regarding the perception by MWs that discussing smoking can be perceived by pregnant smokers as 'nagging', smoking women generally accept that smoking should be discussed as part of maternity care in both the pre- and postnatal periods (Groner 2005 [S-3], Wall 1995 [S-3], Winickoff 2010 [S-3], Herberts 2012 [S-3]).
- **E.S. 2.3** Monitoring and feedback on performance help to initiate and maintain desirable practice (Hyndman 2005 [S-3], Valanis 2003 [S-3]).
- **E.S. 2.4** Simple referral systems that involve minimal time and effort from midwives, are conducive to improved rates of advice and referral (Hartmann 2007 [S-2], Valanis 2003 [S-3], Windsor 2000 [S-2]).

Training staff in stop-smoking interventions

Several studies evaluated staff training programmes. There is little evidence that such training improves cessation rate among patients. This is most likely because the training programmes focus on brief interventions which lack efficacy.

Albrecht (2011, S-retrospective [1]) trained staff in a US clinic in the 5As approach. A total of 144 smokers were recruited and 22 were 'able to abstain for at least part of the evaluation period'.

In a Dutch study, midwives were given an intervention manual, a prompt card, videos for clients, and either received training or not (this was not randomised). Midwives and clients were then asked to fill in questionnaires about practice. The trained midwives reported they provided interventions more frequently. Clients however did not corroborate this (Bakker 2003, S-survey [1]).

One study randomised hospitals to an intervention that aimed to increase adherence to clinical guidelines (academic detailing visits plus self-study package) or usual care. The intervention enhanced adherence to guidelines. It is not known if this had an effect on smoking cessation outcomes (Hyndman 2005, S-RCT [3]).

Lin (2003, S-service audit [NA]) reported on an intervention that trained staff in brief counselling. Pre-post analyses showed that training led to better records, but had no effect on smoking cessation rates among patients.

Wisborg (1998, S-RCT [1]) assessed the effect of training midwives on cessation using a quasi-random design. Training had no impact on cessation compared to non-trained midwives.

E.S. 2.5 Training midwives in providing stop smoking interventions themselves (as opposed to referrals to specialist treatment) has limited impact on quit rates. (Albrecht 2011 [S-1], Bakker 2003 [S-1], Hyndman 2005 [S-3], Lin 2003 [S-NA], Wisborg 1998 [S-1]).

Section 3: UK services for pregnant smokers

This is the key section of the present Chapter, because it covers the literature addressing specifically the provision of stop-smoking treatments in the UK setting.

From the year 2000, NHS-SSS received £3,000,000 per year to target pregnant smokers (Lee 2006). Two separate studies evaluated these dedicated pregnancy services. They generated a series of findings relevant for clinical guidelines.

Study 1 - Taylor (2001, S-survey [3])

When the initial funding was allocated to treat pregnant smokers, no guidelines or recommendations as to how this should be done were provided.

In 2001, the Health Development Agency commissioned a survey to examine how Health Authorities (HA) were using the funds, and to identify approaches which appear the most effective. At the time of the survey, England was divided into 99 HAs. All HAs responded to the initial short questionnaire. Thirty services that reported that they have been functioning for at least three months were visited and interviewed.

Staff: 25 services employed dedicated staff, the remaining 5 tried to include stopsmoking counselling in routine duties of all MWs.

Recruitment: Self-referrals via advertisements and GP referrals were unsuccessful. Asking MWs to verbally pass on client details to the advisors, and advisors waiting in antenatal clinics to pick up referrals opportunistically did not work either. The only approach which generated referrals consisted of midwives sending referral cards to advisors.

Treatment: 8 services were offering 1-3 sessions, 22 services offered 6+ sessions. Eleven services used 'Stages of Change' approach, 10 services used Withdrawal-Oriented Treatment, others used less common approaches generated by local enthusiasts including visualisation exercises, practicing stopping before the quit date, self-help books, and a computer-assisted package (purchased by the service for £25,000). 10 services gave pregnant smokers priority access to their mainstream clinics, rather than employing a separate advisor.

18 services used CO monitors, the rest felt that this implied mistrust in women, or did all sessions over the phone and had no face-to-face contact with smokers.

6 services did not use NRT, the others used it at least occasionally. They had to ask doctors to prescribe and this was sometimes refused. Interviewees felt that guidelines on NRT use in pregnancy are urgently needed.

Throughput and outcome: To calculate throughput and outcome, services data were scaled to the equivalent of one full-time staff member working for one year. Data problems were encountered which still persist. These included different definitions of outcome, inclusion of smokers who intended to quit or only smokers who actually made a quit attempt, 5 services reported as service successes all women who reported at the first contact with MW that they used to smoke but do not smoke any more (these 5 services were not included in figures below). One service did not ask smokers to set a quit date and only recorded a quit date if clients actually quit, resulting in 100% success rate. Another service had no figures at all.

Services with dedicated staff scaled to one full time advisor per year would treat 70 smokers per year (range 5-207) with 19 self-reported and 16 validated quitters at 4 weeks.

Two services were run by routine midwives expected to offer intermediate or intensive interventions (as opposed to brief one-off intervention). One could not provide interpretable data, in the other 21 women set a quit date and one managed self-reported abstinence at 4 weeks.

Intensive services set more quit dates (73 vs. 39) and generated more quitters (20 vs 9) than services using brief approaches.

Services run by advisors with other than MW background generated the same number of validated quitters as those where advisors were MWs (17 vs. 16).

The 10 services using mainstream clinics had lower throughput (17 vs. 42 women setting a quit date, with 6 vs. 11 self-reported 4-week quitters) but generated no extra cost.

Costs: The average staff salary cost per 4-week quitter was £3,309 (range £611 to £13,978), i.e. some £10,000+ per one-year quitter. This does not include management, medications, and running costs. It is not known how many of the women would quit smoking without SSS help.

Study 2 - Lee (2006, S-survey [3])

In 2004, the Health Development Agency commissioned another survey to identify examples of best practice in the by now fully developed field, with a view of developing guidance for practitioners.

As service reports were shown to have inconsistent reliability, the study involved a researcher familiar with both stop-smoking practices and with data collection and reporting methodology visiting the key sites to assess the quality of reported data and to describe practice details. Data were obtained from 245 PCTs. There were large differences in their reported throughput and outcome, suggesting differences not just in clinical practice but also in data reporting.

Two types of services were approached: Three services that reported the highest numbers of treatment successes in the DoH returns; and three services known in the field as examples of best practice, e.g. presenting at conferences and contributing to training initiatives ('beacon services').

Highest ranking services: The three highest scorers were marked by a combination of exceptionally high throughput (169 to 235 pregnant smokers treated per year) and success rates close to 100%. On closer examination it transpired that all three services counted women who reported at delivery to be smoking in the past but not now, as service successes. No useful lessons were derived from this other than a question mark about the accuracy of national data monitoring. One of these PCTs had a genuine dedicated service, with results similar to national average from the previous survey (51 smokers treated, 33% self-reported success rate at 4 weeks).

The beacon services: All three of these services provided genuinely exceptional output considerably above the national average found in the previous survey. They treated 120 – 267 smokers per year with 37% to 48% CO validated quit rates. The services differed in size (two of them covered 3 PCTs), staffing levels and other aspects of their activities, but they all shared several key elements, which were probably related to their success.

Recruitment: All three services received their referrals from local MWs. They all provided brief training sessions for MWs on how to refer pregnant smokers, rather than how to treat them. Two of them managed to make such training compulsory. All emphasized the crucial importance of having the full support of heads of midwifery. This corresponds with previous findings that relying on advertising to general public, self-referrals, and on trying to recruit smokers directly from surgeries is not productive.

Use of medications: All three services offered NRT to almost all pregnant smokers, and had an efficient system of providing the prescriptions. Although the evidence of NRT efficacy in pregnant smokers is lacking (see Review 2), it is possible that the efficacy is higher with intensive support. It is also likely that the presence of medication makes the service more attractive and stimulates confidence among both staff and patients.

Flexible home visits: All three services offered this. Although such provision is labour intensive, it was felt that it makes the services more attractive to users, and that it improves recruitment, patients' retention, and outcome. Inviting pregnant women to attend clinics generated a lower response.

Treatment format: All three services provided intensive multi-session treatment delivered by a small number of full-time staff. This tallies with previous findings that relying on brief advice by all primary care staff or training a large cohort of midwives to deliver interventions with their own patients is not productive.

The three services also differed in several aspects, as can be expected in an area where no practical guidance existed. Their data collection procedures and data quality differed, and there were large differences in costs. Scaled to common denominator, two full time advisors in one service were achieving the same results as four full time staff in another.

Other UK reports

We identified several other reports, which refer specifically to SSS.

McGowan (2010 S-survey [3]) describes a model service at 3 maternity units in Glasgow, which among them see some 12,000 pregnant women a year. The paper provides information about one reasonably successful model of the service. At maternity booking all women are expected to be asked by MWs to provide a CO reading. Smokers receive an 'opt-out' referral to one of two trained specialist advisors who provide NRT under PGD. The 'opt-out' system means that all smokers are referred and receive a phone call. They can opt-out then. Most other smoking cessation services for pregnant women are 'opt-in', i.e. women are asked if they want to be referred. One report suggests that about half accept the offer (Bryce 2009) S-prospective [3]). In the Glasgow service, the opt-out system generated a high rate of referrals. The added benefit of the system is the opportunity it provides for encouragement and motivation during the first telephone contact by a specialist. There were concerns that women may resent the phone calls, but the calls were generally well received and generated no complaints. The system is labour intensive - 2,500 telephone contacts were required for 370 women to join the treatment programme.

MWs had difficulty with including routine CO monitoring into their schedule. Compliance with CO monitoring was only 35%. However, in a hospital where this task was given to auxiliary nurses, 89% of women provided a breath sample.

Overall, of women referred, 19% (370) set a quit date and 117 (32%) were self-reported 4-week quitters. Treatment consisted of one face-to-face session followed by weekly phone calls. There was a concern that providing home visits is expensive and exposes midwives to at least the fear of assault from partners of pregnant smokers, particularly in areas of high deprivation.

A briefing paper by Jones (2012, Discussion [3]) provides an overview of the current service delivery in Wales. Core SSS is used rather than dedicated pregnancy advisors. Midwives refer pregnant smokers and specialist advisors contact clients twice by telephone, and send a letter if there is no response. Clients are fast tracked into an appointment to allow for the longest cessation period during their pregnancy. Clients are offered sessions for intensive support at existing community based groups, on a one to one basis at a clinic/venue where SSW usually hold sessions, or support over the phone. This seems to be an efficient and economical system, though the authors point out that women are not supported throughout their pregnancy and after delivery, and the service does not offer home visits. Regarding on-going 'maintenance' support, experience in the field suggests that very few clients attend follow-up appointments. Routine home visits by dedicated stop-smoking advisors are an expensive provision, unprecedented in behaviour change interventions, but they can enhance service reach.

Bryce (2009, S-prospective [3]) describes another Glasgow initiative (CATCH), which includes referrals of pregnant smokers to SSS by MWs. 152 smokers were referred during a 16-month period of whom 79 (52%) joined treatment. This time, treatment included home visits by trained MW who provided NRT under PGD. Treatment outcome was very good - 20% were validated abstainers at 3 months and 13% at 12 months.

The higher success rate of more intensive treatment tallies with the findings from randomised controlled trials. Such treatment, including home visits, was also provided by the 'beacon' services as described earlier.

E.S. 2.6 Within the UK NHS, the best results are associated with PCTs which provide the following: Organisational support; brief but compulsory training of all midwives to motivate smokers and refer them to SSS; specialist advisors offering multisession treatments accompanied by NRT; and provision of home visits where required (Bryce 2009 [S-3]; Lee 2006 [S-3]; McGowan 2010 [S-3]; Taylor 2001 [S-3]).

E.S. 2.7 There are two models of care. Referring pregnant smokers to advisors employed to work only with pregnant smokers, and referring to 'mainstream' SSS. The latter achieves the same success rate at lower cost, but the former generates higher throughput (Taylor 2001 [S-3]).

Comment

MWs and other health care staff are generally good at asking about smoking status of pregnant women, but they are less likely to engage in stop-smoking interventions. The common barriers include lack of time, knowledge and skills; belief that such interventions are ineffective; and concerns about damaging relationship with patients. MWs belief that their own brief interventions are not effective is actually probably an accurate perception. Review 2 reported that advice to pregnant smokers lack efficacy unless it is accompanied by extended multisession support.

Training MWs in providing stop-smoking interventions have not been shown productive. Training however influences practice, and training in encouraging and referring smokers (rather than in trying to treat them) seems to be a productive approach.

Most NHS SSS employ dedicated pregnancy advisors and they ask front-line midwives to motivate and refer smokers to the specialists rather than to provide treatment themselves.

The specialist pregnancy UK service started hesitantly. Lack of guidance meant that many local services were trying to implement approaches, which may appear sensible and economical, but were already known at the time to lack efficacy. The early experience was captured by an extensive survey, which confirmed the need for straightforward referral systems and specialist advisors. A later survey focused on best performing services. It identified a series of features associated with exceptional results. These included institutional support (i.e. collaboration of Heads of Midwifery to make MWs training and activities a routine part of their jobs), compulsory training of MWs in referring patients, provision of intensive multisession treatment by dedicated specialists, use of NRT (which may increase attractiveness of the service and confidence of patients and staff), and flexible home visits. Other publications covering UK services corroborate these findings.

Regarding the service configuration, most PCTs fund a dedicated pregnancy-only service, although some refer pregnant smokers to their mainstream services. The latter arrangement achieves the same success rate with little or no extra costs, but it generates a lower throughput. Recommending one approach over another depends on available funds and competing priorities. Perhaps both have their place within different local services.

Summary Statements

The review identified several barriers and facilitators of implementing evidencebased stop-smoking interventions in pregnancy.

- 1. There are no serious barriers to recording smoking status of pregnant women and this is done generally well.
- 2. The main barriers to MWs engaging in stop-smoking interventions include perceived lack of time and skills, belief that their advice is ineffective, and fear of damaging relationship with patients. The existence of UK-SSS has been instrumental in overcoming these barriers, as MWs can be asked just to motivate and refer smokers.

- 3. Training all MWs to encourage and refer smokers to stop-smoking advisors is feasible and productive. MWs are generally not keen to engage in stop-smoking interventions themselves, and training them to do so has not been shown to improve quit rates. In contrast, a number of PCTs have been successful in providing routine training to all MWs to motivate and refer smokers to SSS.
- 4. The key features of successful NHS pregnancy services include organisational support, brief training of midwives in motivating and referring smokers, and provision of intensive multisession treatment by NHS-SSS specialists. Dedicated pregnancy services have been funded by the NHS for the past 11 years. Two comprehensive surveys have evaluated their activities and they provide a wealth of data that can inform practical guidelines.
- 5. There are two models of care. Referring pregnant smokers to advisors employed to work only with pregnant smokers, and referring to 'mainstream' SSS. The latter achieves the same success rate at lower cost, but the former generates higher throughput

Overall Conclusion

Most of the existing world literature concerns health services with limited or no referral pathways to intensive treatments and it focuses on training front-line staff in brief routine interventions which are known to be ineffective. UK hospitals and maternity services have the option to refer smokers to specialist services and can in theory engage all staff in motivating and referring smokers. Such provision is currently in place in most maternity services. Within acute care however, this is not provided at all or provided inconsistently. The main barriers amenable to change include lack of organisational support, lack of clear referral pathways, and unrealistic training objectives.

References

References for included studies in chapter 1

- ANON 2005. Nurses say their smoking affects patient care: some less likely to intervene with smoking patients. *Patient Education Management*, 12, 79-82.
- ADRIAANSE, H. & VAN REEK, J. 1991. Tobacco prevention in hospitals needs prolonged and sustained effort. *British Journal Of Addiction*, 86, 703-704.
- ADSIT, R., FRASER, D., REDMOND, L., SMITH, S. & FIORE, M. 2005. Changing clinical practice, helping people quit: the Wisconsin Cessation Outreach model. *WMJ: Official Publication Of The State Medical Society Of Wisconsin*, 104, 32-36.
- AL-ALAWY, K., ROCHE, T. & ALWALI, W. 2011. Implementing public health in secondary care: a Rotherham perspective on strategy development and implementation. *Perspectives In Public Health*, 131, 137-143.
- AZIZ, O., SKAPINAKIS, P., RAHMAN, S., RAO, C., ASHRAFIAN, H., PANESAR, S. S., DARZI, A., FOALE, R. & ATHANASIOU, T. 2009. Behavioural interventions for smoking cessation in patients hospitalised for a major cardiovascular event. *International Journal Of Cardiology*, 137, 171-174.
- BALLBE, M., MONDON, S., NIEVA, G., WALTHER, M., SALTO, E. & GUAL, A. 2008. Evaluation of a training programme for health professionals on smoking cessation in hospitalized. *Adicciones*, 20, 125-129.
- BARRERA, R., SHI, W., AMAR, D., THALER, H. T., GABOVICH, N., BAINS, M. S. & WHITE, D. A. 2005. Smoking and timing of cessation: impact on pulmonary complications after thoracotomy. *CHEST*, 127, 1977-1984.
- BATLLE, E., BOIXET, M., AGUDO, A., ALMIRALL, J. & SALVADOR, T. 1991.

 Tobacco prevention in hospitals: long-term follow-up of a smoking control programme. *British Journal Of Addiction*, 86, 709-717.
- BECKER DM, C. H., WARANCH HR, STILLMAN F, PENNINGTON L, LEES PS, OSKI F. 1989. The impact of a total ban on smoking in the Johns Hopkins Children's Center. . *JAMA*, Aug.
- BIALOUS, S. A., SARNA, L., WEWERS, M. E., FROELICHER, E. S. & DANAO, L. 2004. Nurses' perspectives of smoking initiation, addiction, and cessation. *Nursing Research*, 53, 387-395.
- BICKERSTAFFE, G. 2008. Hospital based smoking cessation proactive including pre-operative assessment. *The National Institute for Health and Clinical Excellence.*
- BITTON, A. 2009. Intensive smoking cessation programs for hospitalized coronary patients: a proven intervention in need of implementation. *Journal of Clinical Outcomes Management*, 16, 398-400.

- Review 3: Barriers & facilitators for smoking cessation interventions in acute & maternity services
- BLAKE H, M. S., MO PK, PISANO C. 2011. 'Do as say, but not as I do': are next generation nurses role models for health? *Perspect Public Health.*, 131, 231-9.
- BOYLE, R., SOLBERG, L. & FIORE, M. 2011. Use of electronic health records to support smoking cessation. *Cochrane Database of Systematic Reviews* [Online]. Available:

 http://www.mrw.interscience.wiley.com/cochrane/clsysrev/articles/CD008743/frame.html.
- BRYANT, S. K. 2008. Smoking cessation strategies by nurses in an acute care setting. *Journal For Nurses In Staff Development: JNSD: Official Journal Of The National Nursing Staff Development Organization*, 24, 31-35.
- CARSON KV, V. M., CRONE MR, BRINN MP, ESTERMAN AJ, ASSENDELFT WJJ, SMITH BJ 2012. Training health professionals in smoking cessation (Review). *The Cochrane Collaboration*.
- CHAN, K. G., UPI, H., GANI, R. & CHANG, K. H. 2011. Paediatric ward nurses' action intentions and attitudes towards quit smoking interventions and their knowledge on second-hand smoke. *International Journal of Nursing Practice*, 17, 181-186.
- CHANG, H. C., ZIMMERMAN, L. H. & BECK, J. M. 1995. Impact of chart reminders on smoking cessation practices of pulmonary physicians. *American Journal Of Respiratory And Critical Care Medicine*, 152, 984-987.
- COHEN, S. J. S., G.K., KATZ, B. P, DROOK, C.A., SMITH, D.M. 1989. Encouraging primary care physicians to help smokers quit. A randomised controlled trial. *Ann Intern Med*, 110, 648-52.
- CORNUZ, J., HUMAIR, J.-P., SEEMATTER, L., STOIANOV, R., VAN MELLE, G., STALDER, H. & PéCOUD, A. 2002. Efficacy of resident training in smoking cessation: a randomized, controlled trial of a program based on application of behavioral theory and practice with standardized patients. *Annals Of Internal Medicine*, 136, 429-437.
- FOLAND, S. S. 2000. Smoking cessation interventions for patients with heart disease. *Tobacco Control*, 9 Suppl 1, I59-I59.
- FREUND, M., CAMPBELL, E., PAUL, C., SAKROUGE, R., LECATHELINAIS, C., KNIGHT, J., WIGGERS, J., WALSH, R. A., JONES, T., GIRGIS, A. & NAGLE, A. 2009a. Increasing hospital-wide delivery of smoking cessation care for nicotine-dependent in-patients: a multi-strategic intervention trial. *Addiction (Abingdon, England)*, 104, 839-849.
- FREUND, M., CAMPBELL, E., PAUL, C., SAKROUGE, R., MCELDUFF, P., WALSH, R. A., WIGGERS, J., KNIGHT, J. & GIRGIS, A. 2009b. Increasing smoking cessation care provision in hospitals: a meta-analysis of intervention effect. *Nicotine & Tobacco Research: Official Journal Of The Society For Research On Nicotine And Tobacco*, 11, 650-662.

- Review 3: Barriers & facilitators for smoking cessation interventions in acute & maternity services
- GARRETT-SYMANSKI, K., SMITH, P. R., MCCABE, J., SAMUELS, B., FYFFE, L. & ROSA, U. 2005. Impact of an inpatient smoking cessation program preliminary outcomes. *Chest*, 128, 204S-205S.
- GARRETT-SZYMANSKI, K. A., SMITH, P. R., MCCABE, J., SAMUELS, R., WILLIS, C., NAWAZ, I., RAFFERTY, M. & MATTHEWS, K. 2006. Inpatient smoking cessation programs (ISPCS) approaches to prompt identification of hospitalized smokers. *Chest*, 130, 268S-269S.
- GELLER, A. C., BROOKS, D. R., WOODRING, B., OPPENHEIMER, S., MCCABE, M., ROGERS, J., TIMM, A., RESNICK, E. A. & WINICKOFF, J. P. 2011. Smoking cessation counseling for parents during child hospitalization: a national survey of pediatric nurses. *Public Health Nursing (Boston, Mass.)*, 28, 475-484.
- GLASSMAN, S. D., ANAGNOST, S. C., PARKER, A., BURKE, D., JOHNSON, J. R. & DIMAR, J. R. 2000. The effect of cigarette smoking and smoking cessation on spinal fusion. *Spine*, 25, 2608-2615.
- GOLDSTEIN, M. G. 1999. Missed opportunities to assist hospitalized smokers. *American Journal Of Preventive Medicine*, 17, 317-318.
- GOMM, M., LINCOLN, P., EGELAND, P. & ROSENBERG, M. 2002. Helping hospitalised clients quit smoking: a study of rural nursing practice and barriers. *The Australian Journal Of Rural Health*, 10, 26-32.
- GOOD, M. J., FRAZIER, L. M., WETTA-HALL, R., ABLAH, E. & MOLGAARD, C. A. 2004. Kansas office-based nurses' evaluation of patient tobacco cessation activities. *Journal Of Community Health Nursing*, 21, 77-85.
- GOSSELIN, M.-H., MAHONEY, M. C., CUMMINGS, K. M., LOREE, T. R., SULLIVAN, M., KING, B. A., WARREN, G. & HYLAND, A. 2011. Evaluation of an intervention to enhance the delivery of smoking cessation services to patients with cancer. *Journal Of Cancer Education: The Official Journal Of The American Association For Cancer Education*, 26, 577-582.
- GRACE, D. M., PEDERSON, L., SPEECHLEY, K. N. & MCALPINE, D. 1990. A longitudinal study of smoking status and weight loss following gastroplasty in a group of morbidly obese patients. *International Journal Of Obesity*, 14, 311-317.
- GROTH SS, W. B., KUSKOWSKI MA, HOLM- STROM AM, RUBINS JB, KELLY RF. 2009. Impact of preop- erative smoking status on postoperative complication rates and pulmonary function test results 1-year following pulmonary resection for non- small cell lung cancer. . *Lung Cancer*, 64, 352-357.
- HAILE, M. J., WIGGERS, J. H., D SPIGELMAN, A., KNIGHT, J., CONSIDINE, R. J. & MOORE, K. 2002. Novel strategy to stop cigarette smoking by surgical patients: pilot study in a preadmission clinic. *ANZ Journal Of Surgery*, 72, 618-622.

- Review 3: Barriers & facilitators for smoking cessation interventions in acute & maternity services
- HAWKSHAW, B. A. & ZUO, Y. 2005. Audit of prescribed nicotine replacement therapy to hospital inpatients who smoke. *The Medical Journal Of Australia*, 182, 43-44.
- HEATH, J., KELLEY, F. J., ANDREWS, J., CROWELL, N., CORELLI, R. L. & HUDMON, K. S. 2007. Evaluation of a tobacco cessation curricular intervention among acute care nurse practitioner faculty members. *American Journal Of Critical Care: An Official Publication, American Association Of Critical-Care Nurses*, 16, 284-289.
- HILL, H. S., DIREKZE, S., HUSSEIN, S., BARMANIA, N., SAMUEL, J. T., MUKHERJEE, D. K. & YUNG, B. 2008. DOES INTENSE EDUCATION OF NURSING STAFF MAKE AN IMPACT ON SMOKING CESSATION ADVICE GIVEN TO INPATIENTS? *Thorax*, 63, A77-A77.
- HODGSON, L., FAIRHURST, A., THORBURN, P., FREW, A. F. & DOFFMAN, S. R. 2011. Improving smoking cessation advice through the implementation of a quality improvement intervention. *Thorax*, 66, A118-A119.
- HOPKINSON, N. S., ENGLEBRETSEN, C., COOLEY, N., KENNIE, K., LIM, M., WOODCOCK, T., LAVERTY, A., WILSON, S., ELKIN, S. L., CANEJA, C., FALZON, C., BURGESS, H., BELL, D. & LAI, D. 2011. Designing and implementing a COPD discharge care bundle. *Thorax*, 66.
- HOUGHTON, C. S., MARCUKAITIS, A. W., SHIRK MARIENAU, M. E., HOOTEN, M., STEVENS, S. R. & WARNER, D. O. 2008. Tobacco intervention attitudes and practices among certified registered nurse anesthetists. *Nursing Research*, 57, 123-129.
- HURT, R. D., CROGHAN, I. T., OFFORD, K. P., EBERMAN, K. M. & MORSE, R. M. 1995. Attitudes toward nicotine dependence among chemical dependence unit staff--before and after a smoking cessation trial. *Journal Of Substance Abuse Treatment*, 12, 247-252.
- HUSSAIN, S. F., TJEDER-BURTON, S., CAMPBELL, I. A. & DAVIES, P. D. 1993. Attitudes to smoking and smoking habits among hospital staff. *Thorax*, 48, 174-175.
- HYMOWITZ, N., SCHWAB, J., HADDOCK, C., PYLE, S., MOORE, G. & MESHBERG, S. 2005. The pediatric resident training on tobacco project: baseline findings from the Parent/Guardian Tobacco Survey. *Preventive medicine* [Online]. Available: http://www.mrw.interscience.wiley.com/cochrane/clcentral/articles/313/CN-00528313/frame.html.
- KANNEGAARD, P. N., KREINER, S., GREGERSEN, P. & GOLDSTEIN, H. 2005. Smoking habits and attitudes to smoking 2001 among hospital staff at a Danish hospital--comparison with a similar study 1999. *Preventive Medicine*, 41, 321-327.
- KATZ, A., GOLDBERG, D., SMITH, J. & TRICK, W. E. 2008. Tobacco, alcohol, and drug use among hospital patients: concurrent use and willingness to change.

- Review 3: Barriers & facilitators for smoking cessation interventions in acute & maternity services
 - Journal Of Hospital Medicine: An Official Publication Of The Society Of Hospital Medicine, 3, 369-375.
- KLOSS, B. T., COONEY, D. R., HART, D. M., WOJCIK, S. & LAGACE, R. E. 2011. Effects of resident education on smoking cessation counseling in the emergency department. *Annals of Emergency Medicine*, 58, S280-S281.
- KOPLAN, K. E., REGAN, S., GOLDSZER, R. C., SCHNEIDER, L. I. & RIGOTTI, N. A. 2008. A computerized aid to support smoking cessation treatment for hospital patients. *Journal Of General Internal Medicine*, 23, 1214-1217.
- KOTZ, D., VAN, W., VAN, R., VAN, C. P. & WESSELING, G. J. 2008. Smoking cessation treatment by Dutch respiratory nurses: Reported practice, attitudes and perceived effectiveness. *Patient Education and Counseling*, 70, 40-49.
- KURI, M., NAKAGAWA, M., TANAKA, H., HASUO, S. & KISHI, Y. 2005.

 Determination of the duration of preoperative smoking cessation to improve wound healing after head and neck surgery. *Anesthesiology*, 102, 892-896.
- LANCASTER, T. & FOWLER, G. 2000. Training health professionals in smoking cessation. *Cochrane Database of Systematic Reviews*, CD000214-NaN.
- LINDSTROM, D., SADR AZODI, O., WLADIS, A., TONNESEN, H., LINDER, S., NOSELL, H., PONZER, S. & ADAMI, J. 2008. Effects of a perioperative smoking cessation intervention on postoperative complications: a randomized trial. *Annals Of Surgery*, 248, 739-745.
- LIU, S. K., PRIOR, E., WARREN, C., BROWN, T., SNIDE, J. & BUTTERLY, J. R. 2010. Improving the quality of care for the hospitalized tobacco user--one institution's transformational journey. *Journal Of Cancer Education: The Official Journal Of The American Association For Cancer Education*, 25, 297-301.
- LONGO, D. R., JOHNSON, J. C., KRUSE, R. L., BROWNSON, R. C. & HEWETT, J. E. 2001. A prospective investigation of the impact of smoking bans on tobacco cessation and relapse. *Tobacco Control*, 10, 267-272.
- MALEK, S., MCLEAN, R. & WEBSTER, E. 2007. Analysis of recording and coding of smoking history for patients admitted to a regional hospital. *The Australian Journal of Rural Health*, 15, 65-66.
- MAY, F. C., STOCKS, N. & BARTON, C. 2008. Identification of barriers that impede the implementation of nicotine replacement therapy in the acute cardiac care setting. European Journal Of Cardiovascular Prevention And Rehabilitation: Official Journal Of The European Society Of Cardiology, Working Groups On Epidemiology & Prevention And Cardiac Rehabilitation And Exercise Physiology, 15, 646-650.
- MCCARTY, M. C., HENNRIKUS, D. J., LANDO, H. A. & VESSEY, J. T. 2001. Nurses' attitudes concerning the delivery of brief cessation advice to hospitalized smokers. *Preventive Medicine*, 33, 674-681.
- MCDANIEL, A. M., KRISTELLER, J. L. & HUDSON, D. M. 1999. Chart reminders increase referrals for inpatient smoking cessation intervention. *Nicotine* &

- Review 3: Barriers & facilitators for smoking cessation interventions in acute & maternity services
 - Tobacco Research: Official Journal Of The Society For Research On Nicotine And Tobacco, 1, 175-180.
- MOCHIZUKI, Y., WHILE, D. & CHARLTON, A. 1996. Medical students do not think they have authority to advise patients to stop smoking. *BMJ (Clinical Research Ed.)*, 313, 48-49.
- MOLLER, A. M., VILLEBRO, N., PEDERSEN, T. & T⁻ NNESEN, H. 2002. Effect of preoperative smoking intervention on postoperative complications: a randomised clinical trial. *Lancet* [Online]. Available:

 http://www.mrw.interscience.wiley.com/cochrane/clcentral/articles/602/CN-00371602/frame.html.
- MONTNER, P., BENNETT, G. & BROWN, C. 1994. An evaluation of a smoking cessation training program for medical residents in an inner-city hospital. *Journal Of The National Medical Association*, 86, 671-675.
- MYERS, K., HAJEK, P., HINDS, C. & MCROBBIE, H. 2011. Stopping smoking shortly before surgery and postoperative complications: a systematic review and meta-analysis. *Archives Of Internal Medicine*, 171, 983-989.
- NAUDZIUNAS, A., JANKAUSKIENE, L., KALINAUSKIENE, E. & PILVINIS, V. 2005. Implementation of the patient education about cardiovascular risk factors into a daily routine of the Cardiology Unit of the hospital. *Preventive Medicine*, 41, 570-574.
- NICHOLSON, J. M., HENNRIKUS, D. J., LANDO, H. A., MCCARTY, M. C. & VESSEY, J. 2000. Patient recall versus physician documentation in report of smoking cessation counselling performed in the inpatient setting. *Tobacco Control*, 9, 382-388.
- O'DONOVAN, G. 2009. Smoking prevalence among qualified nurses in the Republic of Ireland and their role in smoking cessation. *International Nursing Review*, 56, 230-236.
- OLIVE, K. E. & BALLARD, J. A. 1996. Changes in employee smoking behavior after implementation of restrictive smoking policies. *Southern Medical Journal*, 89, 699-706.
- PALONEN, K. P., ALLISON, J. J., HEUDEBERT, G. R., WILLETT, L. L., KIEFE, C. I., WALL, T. C. & HOUSTON, T. K. 2006. Measuring resident physicians' performance of preventive care. Comparing chart review with patient survey. *Journal Of General Internal Medicine*, 21, 226-230.
- PASSERA, A. 2010. Cardiac nurses give smokefree story to patients. *Kai Tiaki Nursing New Zealand*, 16, 33-34.
- POWER, L., BROWN, N. S. & MAKIN, G. S. 1992. Unsuccessful outpatient counselling to help patients with peripheral vascular disease to stop smoking. Annals Of The Royal College Of Surgeons Of England, 74, 31-34.
- PRATHIBA, B. V., TJEDER, S., PHILLIPS, C. & CAMPBELL, I. A. 1998. A smoking cessation counsellor: should every hospital have one? *The Journal Of The Royal Society For The Promotion Of Health*, 118, 356-359.

- Review 3: Barriers & facilitators for smoking cessation interventions in acute & maternity services
- REID, R. D., MULLEN, K.-A., SLOVINEC D'ANGELO, M. E., AITKEN, D. A., PAPADAKIS, S., HALEY, P. M., MCLAUGHLIN, C. A. & PIPE, A. L. 2010. Smoking cessation for hospitalized smokers: an evaluation of the "Ottawa Model". *Nicotine & Tobacco Research: Official Journal Of The Society For Research On Nicotine And Tobacco*, 12, 11-18.
- RIGOTTI, N. A., ARNSTEN, J. H., MCKOOL, K. M., WOOD-REID, K. M., SINGER, D. E. & PASTERNAK, R. C. 1999. The use of nicotine-replacement therapy by hospitalized smokers. *American Journal Of Preventive Medicine*, 17, 255-259.
- SARNA, L., WEWERS, M. E., BROWN, J. K., LILLINGTON, L. & BRECHT, M. 2001. Barriers to tobacco cessation in clinical practice: report from a national survey on oncology nurses. *Nursing Outlook*, 49, 166-173.
- SCHOFIELD, P. E. & HILL, D. J. 1999. How accurate is in-patient smoking status data collected by hospital admissions staff? *Australian And New Zealand Journal Of Public Health*, 23, 654-656.
- SCHOFIELD, P. E., HILL, D. J., JOHNSTON, C. I. & STREETON, J. A. 1995. Do doctors stop giving quit-smoking advice when other programs are reaching their patients? *Medical Care*, 33, 161-169.
- SEGAAR, D., BOLMAN, C., WILLEMSEN, M. & DE VRIES, H. 2007. Identifying determinants of protocol adoption by midwives: a comprehensive approach. *Health Education Research*, 22, 14-26.
- SLATER P, M. G., FLEMING P & MCKENNA H 2006. Nurses' smoking behaviour related to cessation practice. . *Nursing Times* 102, 32-37.
- STILLMAN, F. A., BECKER, D. M., SWANK, R. T., HANTULA, D., MOSES, H., GLANTZ, S. & WARANCH, H. R. 1990. Ending smoking at the Johns Hopkins Medical Institutions. An evaluation of smoking prevalence and indoor air pollution. *JAMA: The Journal Of The American Medical Association*, 264, 1565-1569.
- THOMPSON, K. M., CASLIN, E. K., MURRAY, P., ZISSIMOS, J., NEWHOUSE, R. & YUNG, R. 2006. Barriers to implementing nurse initiated inpatient smoking cessation [Abstract]. *Proceedings of the American Thoracic Society* [Online]. Available:

 http://www.mrw.interscience.wiley.com/cochrane/clcentral/articles/201/CN-00636201/frame.html.
- THY, T., BOKER, T., GALLEFOSS, F. & BAKKE, P. S. 2007. Hospital doctors' attitudes toward giving their patients smoking cessation help. *The Clinical Respiratory Journal*, 1, 30-36.
- UZUNER, O., GOLDSTEIN, I., LUO, Y. & KOHANE, I. 2008. Identifying patient smoking status from medical discharge records. *Journal of the American Medical Informatics Association*, 15, 14-25.
- VAUGHN, T. E., WARD, M. M., DOEBBELING, B. N., UDEN-HOLMAN, T., CLARKE, W. T. & WOOLSON, R. F. 2002. Organizational and provider

- Review 3: Barriers & facilitators for smoking cessation interventions in acute & maternity services
 - characteristics fostering smoking cessation practice guideline adherence: an empirical look. *The Journal Of Ambulatory Care Management*, 25, 17-31.
- VEGA, S. & STOLARE, I. 2010. Smoking cessation education increases interventions in a New Zealand hospital: World No Tobacco Day revisited. *The New Zealand Medical Journal*, 123, 35-40.
- VITAVASIRI, C. & PAUSAWASDI, S. 2010. Implementation of 100% smoke-free hospital in Thailand. *Journal Of The Medical Association Of Thailand* = *Chotmaihet Thangphaet*, 93, 860-864.
- VOKES, N. I., BAILEY, J. M. & RHODES, K. V. 2006. "Should I give you my smoking lecture now or later?" Characterizing emergency physician smoking discussions and cessation counseling. *Annals Of Emergency Medicine*, 48, 406.
- VON GARNIER, C., KOCHUPARACKAL, S., MIEDINGER, D., LEUPPI, J. R. D., TAMM, M., BATTEGAY, E. & ZELLER, A. 2008. Smoking cessation advice: Swiss physicians lack training. *Cancer Detection And Prevention*, 32, 209-214.
- VON GARNIER, C., MEYER, M., LEUPPI, J. R., BATTEGAY, E. & ZELLER, A. 2010. Smoking cessation counselling: impact of chart stickers and resident training. *Swiss Medical Weekly*, 140, 175-180.
- WALKER, N. M., MORRIS, S. A. C. & CANNON, L. B. 2009. The effect of preoperative counselling on smoking patterns in patients undergoing forefoot surgery. Foot And Ankle Surgery: Official Journal Of The European Society Of Foot And Ankle Surgeons, 15, 86-89.
- WALSH, S. E., SINGLETON, J. A., WORTH, C. T., KRUGLER, J., MOORE, R., WESLEY, G. C. & MITCHELL, C. K. 2007. Tobacco cessation counseling training with standardized patients. *Journal Of Dental Education*, 71, 1171-1178.
- WANG, W. D. 1994. Feasibility and effectiveness of a stages-of-change model in cigarette smoking cessation counseling. *Journal of the Formosan Medical Association = Taiwan yi zhi* [Online]. Available:

 http://www.mrw.interscience.wiley.com/cochrane/clcentral/articles/582/CN-00113582/frame.html.
- WARD, M., VAUGHN, E., UDEN-HOLMAN, T., DOEBBELING, N., CLARKE, R. & WOOLSON, F. 2002. Physician knowledge, attitudes and practices regarding a widely implemented guideline. *Journal of Evaluation in Clinical Practice*, 8, 155-162.
- WARD, M. M., DOEBBELING, B. N., VAUGHN, T. E., UDEN-HOLMAN, T., CLARKE, W. R., WOOLSON, R. F., LETUCHY, E., BRANCH, L. G. & PERLIN, J. 2003. Effectiveness of a nationally implemented smoking cessation guideline on provider and patient practices. *Preventive Medicine*, 36, 265-271.

- Review 3: Barriers & facilitators for smoking cessation interventions in acute & maternity services
- WARNER, D. O. 2009. Feasibility of tobacco interventions in anesthesiology practices: a pilot study. *Anesthesiology*, 110, 1223-1229.
- WARNER, D. O., KLESGES, R. C., DALE, L. C., OFFORD, K. P., SCHROEDER, D. R., SHI, Y., VICKERS, K. S. & DANIELSON, D. R. 2011. Clinician-delivered intervention to facilitate tobacco quitline use by surgical patients.

 Anesthesiology, 114, 847-855.
- WARNER, D. O., KLESGES, R. C., DALE, L. C., OFFORD, K. P., SCHROEDER, D. R., VICKERS, K. S. & HATHAWAY, J. C. 2008. Telephone quitlines to help surgical patients quit smoking patient and provider attitudes. *American Journal Of Preventive Medicine*, 35, S486-S493.
- WARNER, D. O., SARR, M. G., OFFORD, K. P. & DALE, L. C. 2004.

 Anesthesiologists, general surgeons, and tobacco interventions in the perioperative period. *Anesthesia And Analgesia*, 99, 1766.
- WARNER MA, D. M., TINKER JH. 1984. Preoperative cessation of smoking and pulmonary complications in coronary artery bypass patients. . *Anesthesiology*, 60, 380-383.
- WARNER MA, O. K., WARNER ME, LENNON RL, CONOVER MA, JANSSON-SCHUMACHER U. 1989. Role of pre-operative cessation of smoking and other factors in postoperative pulmonary complications: a blinded prospective study of coronary artery by- pass patients. . *Mayo Clin Proc.*, 64, 609-616.
- WATTS, S., CHRISSTOFFELS, P. & LEGGET, M. 2011. Improved intervention rates in a smoking cessation programme offered by nurses in CCU- An audit of 2008 and 2010 at Auckland City Hospital. *Heart Lung and Circulation*, 20, S230-S231.
- WHYTE, R. E., WATSON, H. E. & MCINTOSH, J. 2006. Nurses' opportunistic interventions with patients in relation to smoking. *Journal Of Advanced Nursing*, 55, 568-577.
- WICENTOWSKI, R. & SYDES, M. R. 2008. Using implicit information to identify smoking status in smoke-blind medical discharge summaries. *Journal of the American Medical Informatics Association*, 15, 29-32.
- WILBER, S. T., SULLIVAN, A. F., GAETA, T. J., WALTERS, E. L., CAMARGO, C. A. & BOUDREAUX, E. D. 2011. Emergency department provider survey on tobacco cessation interventions. *Academic Emergency Medicine*, 18, S218-S219.
- WILLAING, I. & LADELUND, S. 2004. Smoking behavior among hospital staff still influences attitudes and counseling on smoking. *Nicotine & Tobacco Research: Official Journal Of The Society For Research On Nicotine And Tobacco*, 6, 369-375.
- WILLETT, G., HOOD, E., BURNS, K., SWETLICK, L., WILSON, M., LANG, A. & LEVINSON, H. 2009. Clinical faxed referrals to a tobacco quitline: Reach, enrollment, and participant characteristics. *American Journal of Preventive Medicine*, 36, 337-340.

- Review 3: Barriers & facilitators for smoking cessation interventions in acute & maternity services
- WILLIAMS, S. C., MORTON, D. J., JAY, K. N., KOSS, R. G., SCHROEDER, S. A. & LOEB, J. M. 2005. Smoking cessation counseling in U.S. Hospitals: A comparison of high and low performers. *Journal of Clinical Outcomes Management*, 12, 345-352.
- WILSON, D. M., GELLATLY-FREY, H. & BAUMAN, H. C. 1998. Initial experience of McMaster SmokeStop. Smoking Cessation Clinic at McMaster Family Practice Unit. Canadian Family Physician Médecin De Famille Canadien, 44, 1310-1318.
- WOLFENDEN, L., DALTON, A., BOWMAN, J., KNIGHT, J., BURROWS, S. & WIGGERS, J. 2007. Computerized assessment of surgical patients for tobacco use: accuracy and acceptability. *Journal of Public Health*, 29, 183-186
- WOLFENDEN, L., WIGGERS, J., CAMPBELL, E. & KNIGHT, J. 2008. Pilot of a preoperative smoking cessation intervention incorporating post-discharge support from a Quitline. *Health Promotion Journal Of Australia: Official Journal Of Australian Association Of Health Promotion Professionals*, 19, 158-160.
- WOLFENDEN, L., WIGGERS, J., CAMPBELL, E., KNIGHT, J., KERRIDGE, R. & SPIGELMAN, A. 2009. Providing comprehensive smoking cessation care to surgical patients: the case for computers. *Drug And Alcohol Review*, 28, 60-65.
- WOLFENDEN, L., WIGGERS, J., KNIGHT, J., CAMPBELL, E., SPIGELMAN, A., KERRIDGE, R. & MOORE, K. 2005. Increasing smoking cessation care in a preoperative clinic: a randomized controlled trial. *Preventive Medicine*, 41, 284-290.
- XIAO, D., WANG, C., CHEN, H. & HAJEK, P. 2011. Establishing smoke-free hospitals in china: Pilot study in 41 hospitals. *Respirology*, 16.
- ZHANG, H., ALEXANDER, J. A., LUTTRELL, J., O'CONNOR, G. T., DALEY, J. & PARIS, M. 2005. Data feedback and clinical process improvement in acute myocardial infarction. *American Heart Journal*, 149, 856-861.

References for included studies in chapter 2

- ABATEMARCO, D. J., STEINBERG, M. B. & DELNEVO, C. D. 2007. Midwives' knowledge, perceptions, beliefs, and practice supports regarding tobacco dependence treatment. *Journal Of Midwifery & Women's Health*, 52, 451-457.
- ABRAHAMSSON, A., SPRINGETT, J., KARLSSON, L., H. KANSSON, A. & OTTOSSON, T. 2005. Some lessons from Swedish midwives' experiences of approaching women smokers in antenatal care. *Midwifery*, 21, 335-345.
- ALBRECHT, S., KELLY-THOMAS, K., OSBORNE, J. W. & OGBAGABER, S. 2011.
 The SUCCESS Program for Smoking Cessation for Pregnant Women.

 Journal Of Obstetric, Gynecologic, And Neonatal Nursing: JOGNN /

 NAACOG, 40, 520-531.
- AQUILINO, M. L., GOODY, C. M. & LOWE, J. B. 2003. WIC providers' perspectives on offering smoking cessation interventions. *MCN. The American Journal Of Maternal Child Nursing*, 28, 326-332.
- BAKKER, M. J., DE VRIES, H., MULLEN, P. D. & KOK, G. 2005. Predictors of perceiving smoking cessation counselling as a midwife's role: a survey of Dutch midwives. *European Journal Of Public Health*, 15, 39-42.
- BAKKER, M. J., MULLEN, P. D., DE VRIES, H. & VAN BREUKELEN, G. 2003. Feasibility of implementation of a Dutch smoking cessation and relapse prevention protocol for pregnant women. *Patient Education And Counseling*, 49, 35-43.
- BATTERSBY, T. A., FENDALL, L. & POUGHER, C. 2003. Self help smoking cessation in pregnancy. What does work in Doncaster. *BMJ (Clinical Research Ed.)*, 326, 446-446.
- BEENSTOCK, J., SNIEHOTTA, F.F., WHITE, M., BELL, R., MILNE, E AND ARAUJO-SOARES, J. 2012. What helps and hinders midwives in engaging with pregnant women about stopping smoking? A cross-sectional survey of perceived implementation difficulties among midwives in the northeast of England. *Implementation Science* 7.
- BISHOP, S., PANJARI, M., ASTBURY, J. & BELL, R. 1998. "A survey of antenatal clinic staff: some perceived barriers to the promotion of smoking cessation in pregnancy". *Australian College of Midwives Incorporated journal* [Online]. Available:

 http://www.mrw.interscience.wiley.com/cochrane/clcentral/articles/017/CN-
- BRYCE, A., BUTLER, C., GNICH, W., SHEEHY, C. & TAPPIN, D. M. 2009. CATCH: development of a home-based midwifery intervention to support young pregnant smokers to quit. *Midwifery*, 25, 473-482.

00000017/frame.html.

BULL, L. 2007. Smoking cessation intervention with pregnant women and new parents (part 2): A focus group study of health visitors and midwives working in the UK. *Journal of Neonatal Nursing*, 13, 179-185.

- Review 3: Barriers & facilitators for smoking cessation interventions in acute & maternity services
- COOKE, M. 2000. The dissemination of a smoking cessation program: Predictors of program awareness, adoption and maintenance. *Health Promotion International*, 15, 113-124.
- COOKE, M., MATTICK, R. P. & BARCLAY, L. 1996. Predictors of brief smoking intervention in a midwifery setting. *Addiction (Abingdon, England)*, 91, 1715-1725.
- COOKE, M., MATTICK, R. P. & CAMPBELL, E. 1998. The influence of individual and organizational factors on the reported smoking intervention practices of staff in 20 antenatal clinics. *Drug And Alcohol Review*, 17, 175-185.
- COOKE, M., MATTICK, R. P. & CAMPBELL, E. 1999. The dissemination of a smoking cessation program to 23 antenatal clinics: the predictors of initial program adoption by managers. *Australian and New Zealand journal of public health* [Online]. Available:

 http://www.mrw.interscience.wiley.com/cochrane/clcentral/articles/911/CN-00160911/frame.html.
- GRONER, J., FRENCH, G., AHIJEVYCH, K. & WEWERS, M. E. 2005. Process evaluation of a nurse-delivered smoking relapse prevention program for new mothers. *Journal Of Community Health Nursing*, 22, 157-167.
- HARTMANN, K. E., WECHTER, M. E., PAYNE, P., SALISBURY, K., JACKSON, R. D. & MELVIN, C. L. 2007. Best practice smoking cessation intervention and resource needs of prenatal care providers. *Obstetrics And Gynecology*, 110, 765-770.
- HASSEL, H. & VON, O. 2007. Training for midwives in motivational interviewing: Tailored intervention for smoking cessation in pregnancy. *Journal of Public Health*, 15, 441-445.
- HERBERTS, C. & SYKES, C. 2012. Midwives' perceptions of providing stop-smoking advice and pregnant smokers' perceptions of stop-smoking services within the same deprived area of london. *Journal Of Midwifery & Women's Health*, 57, 67-73.
- HERZIG, K., HUYNH, D., GILBERT, P., DANLEY, D. W., JACKSON, R. & GERBERT, B. 2006. Comparing prenatal providers' approaches to four different risks: alcohol, tobacco, drugs, and domestic violence. *Women & Health*, 43, 83-101.
- HYNDMAN, K. J. 2005. An evaluation of a dissemination intervention to enhance registered nurses' use of clinical practice guidelines related to tobacco reduction. NaN.
- JONES, S., TYLER, E., BRASSEY, J., DE SOUZA, S., REILLY, R., PARANJOTHY, S. 2012. Smoking in Pregnancy: Briefing Paper. Reproductive and Early Years Pathfinder Project. *Public Health Wales*.
- JORDAN, T. R., DAKE, J. A. & PRICE, J. H. 2006. Best practice for smoking cessation in pregnancy: Do obstetrician/gynecologists use them in practice? Journal of Women's Health, 15, 400-411.

- Review 3: Barriers & facilitators for smoking cessation interventions in acute & maternity services
- LEE, M., HAJEK, P., MCROBBIE, H. & OWEN, L. 2006. Best practice in smoking cessation services for pregnant women: results of a survey of three services reporting the highest national returns, and three beacon services. *The Journal Of The Royal Society For The Promotion Of Health*, 126, 233-238.
- LIN, L. P. M. C., GALVIN, S. L. & DIXON, S. D. 2003. Smoking cessation in an Ob/Gyn residency clinic. *Primary Care Update for Ob/Gyns*, 10, 265-269.
- MANTZARI, E., VOGT, F. AND MARTEAU, T 2012. The effectiveness of financial incentives for smoking cessation during pregnancy: is it from being paid or from the extra aid? *Eleni Mantzari, Florian Vogt and Theresa M Marteau*, BMC Pregnancy and Childbirth 24.
- MCGOWAN, A., HAMILTON, S., BARNETT, D., NSOFOR, M., PROUDFOOT, J. & TAPPIN, D. M. 2010. 'Breathe': the stop smoking service for pregnant women in Glasgow. *Midwifery*, 26, e1-e13.
- OWEN, L. & MCNEILL, A. 2001. Saliva cotinine as indicator of cigarette smoking in pregnant women. *Addiction (Abingdon, England)*, 96, 1001-1006.
- SHIPTON, D., TAPPIN, D. & VADIVELOO, T. 2009. Reliability of self reported smoking status by pregnant women for estimating smoking prevalence: a retrospective, cross-sectional study. *BMJ*, 339.
- TAYLOR TR, H. P. 2001. Smoking Cessation Services for Pregnant Women. Survey of English Health Authorities. . Report to Health Development Agency. London.
- VALANIS, B., LABUHN, K. T., STEVENS, N. H., LICHTENSTEIN, E. & BRODY, K. K. 2003. Integrating prenatal-postnatal smoking interventions into usual care in a health maintenance organization. *Health Promotion Practice*, 4, 236-248.
- VAN, T. F. M., BOERSMA, H., DE, D., DECKERS, J. W. & WOOD, D. 1999.

 Registration and management of smoking behaviour in patients with coronary heart disease. *European Heart Journal*, 20, 1630-1637.
- VELASQUEZ, M. M., HECHT, J., QUINN, V. P., EMMONS, K. M., DICLEMENTE, C. C. & DOLAN-MULLEN, P. 2000. Application of motivational interviewing to prenatal smoking cessation: training and implementation issues. *Tobacco Control*, 9 Suppl 3, III36-III40.
- WALL, M. A., SEVERSON, H. H., ANDREWS, J. A., LICHTENSTEIN, E. & ZOREF, L. 1995. Pediatric office-based smoking intervention: impact on maternal smoking and relapse. *Pediatrics*, 96, 622-628.
- WALSH, R. A., REDMAN, S. & ADAMSON, L. 1996. The accuracy of self-report of smoking status in pregnant women. *Addictive Behaviors*, 21, 675-679.
- WHITWORTH, M. & DOWSWELL, T. 2009. Routine pre-pregnancy health promotion for improving pregnancy outcomes. *Cochrane Database of Systematic Reviews* [Online]. Available:
 - http://www.mrw.interscience.wiley.com/cochrane/clsysrev/articles/CD007536/f rame.html.

- Review 3: Barriers & facilitators for smoking cessation interventions in acute & maternity services
- WINDSOR, R. A., WHITESIDE, H. P., JR., SOLOMON, L. J., PROWS, S. L., DONATELLE, R. J., CINCIRIPINI, P. M. & MCILVAIN, H. E. 2000. A process evaluation model for patient education programs for pregnant smokers. *Tobacco Control*, 9 Suppl 3, III29-III35.
- WINICKOFF, J. P., HEALEY, E. A., REGAN, S., PARK, E. R., COLE, C., FRIEBELY, J. & RIGOTTI, N. A. 2010. Using the postpartum hospital stay to address mothers' and fathers' smoking: the NEWS study. *Pediatrics*, 125, 518-525.
- WISBORG, K., HENRIKSEN, T. B. & SECHER, N. J. 1998. A prospective intervention study of stopping smoking in pregnancy in a routine antenatal care setting. *British Journal Of Obstetrics And Gynaecology*, 105, 1171-1176.

References for additional studies

- Bittoun R, McMahon M, Bryant DH. Smoking in hospitalised patients. *Addictive Behaviors* 1991;16(1-2):79-81.
- Bluman LG, Mosca L, Newman N, Simon DG. Preoperative smoking habits and postoperative pulmonary complications.[see comment]. *Chest* 1998;113(4):883-9.
- Furlong C. Preoperative smoking cessation: a model to estimate potential short term health gain and reductions in length of stay. London: London Health Observatory, 2005.
- Khan MA, Hussain SF, Khan MA, Hussain SF. Pre-operative pulmonary evaluation. *Journal of Ayub Medical College, Abbottabad: JAMC* 2005;17(4):82-6.
- McRobbie H, Hajek P, Feder G, Eldridge S. A cluster-randomised controlled trial of a brief training session to facilitate general practitioner referral to smoking cessation treatment. *Tobacco Control.* 2008;17(3):173-6.
- Woodward M, Tunstall-Pedoe H. Biochemical evidence of persistent heavy smoking after a coronary diagnosis despite self-reported reduction: analysis from the Scottish Heart Health Study. *European Heart Journal* 1992;13(2):160-5.

References for excluded studies

- 2011. Nurses need new skills to help patients who smoke. *Kai Tiaki Nursing New Zealand*, 17, 6-7.
- BECH, J., HELQVIST, S., HANSEN, H., FRIIS, J., JACOBSEN, J. & HILDEBRANDT, P. R. 1999. [Secondary prevention of ischemic heart disease. A questionnaire study and suggestions to improved cooperation between hospitals and general practice]. *Ugeskrift For Laeger*, 161, 3650-3654.
- BISHOP, S., PANJARI, M. & ASTBURY, J. 1999. A survey of antenatal clinic staff: some perceived barriers to the promotion of smoking cessation in pregnancy. *MIDIRS Midwifery Digest*, 9.
- CUMMINGS SR, C. T., RICHARD RJ, HANSEN B, ZAHND EG, VANDER MARTIN R, ET AL.T 1989a. raining physicians in counseling about smoking cessation. A randomized trial of the "Quit for Life" program. . *Ann Intern Med*, 110, 640-7.
- CUMMINGS SR, R. R., DUNCAN CL, HANSEN B, VANDER MARTIN R, GERBER B, ET AL. 1989b. Training physicians about smoking cessation: a controlled trial in private practice. . *J Gen Intern Med* 4, 482-9.
- HAFSTAD, A. & IVERSEN, O. E. 1995. [Smoking-free environment in the Norwegian delivery institutions--where are we now?]. *Tidsskrift For Den Norske Logeforening: Tidsskrift For Praktisk Medicin, Ny Rokke,* 115, 2110-2113.
- HASUO, S., TANAKA, H., WAKISAKA, S., YUASA, M., TOMONARI, K. & OSHIMA, A. 2004. [Efficacy of nurses' on the job training to better advise cessation among hospitalized smokers]. [Nihon Kōsh≈' Eisei Zasshi] Japanese Journal Of Public Health, 51, 496-506.
- HEGAARD, H. K., KJAERGAARD, H., M⁻LLER, L. F., WACHMANN, H. & OTTESEN, B. 2003. Multimodal intervention raises smoking cessation rate during pregnancy. *Acta obstetricia et gynecologica Scandinavica* [Online]. Available:
 - http://www.mrw.interscience.wiley.com/cochrane/clcentral/articles/299/CN-00450299/frame.html.
- HOUSTON, T. K., SADASIVAM, R. S., FORD, D. E., RICHMAN, J., RAY, M. N. & ALLISON, J. J. 2010. The QUIT-PRIMO provider-patient Internet-delivered smoking cessation referral intervention: a cluster-randomized comparative effectiveness trial: study protocol. *Implementation Science: IS*, 5, 87-87.

- Review 3: Barriers & facilitators for smoking cessation interventions in acute & maternity services
- JIMONEZ RUIZ, C. A., SOLANO REINA, S., FLOREZ, S., RAMOS, A. & RAMOS, L. 1994. [The nicotine patch. Short-term results in a group of hospital workers]. *Revista Clinica Espanola*, 194, 477-479.
- KOTTKE, E. 1998. Observing the delivery of smoking-cessation interventions. *American Journal of Preventive Medicine*, 14, 71-72.
- LENNOX, A., BAIN, N. & TAYLOR, R. 1998. Stages of Change training for opportunistic smoking intervention by the primary health care team, part 1: randomised controlled trial of the effect of training on patient smoking outcomes and health professional behaviour as recalled by patients. *Health Education J*, 57.
- SINCLAIR HK, B. C., LENNOX AS, SILCOCK J, WINFIELD AJ, DONNAN PT. 1998. Training pharmacists and pharmacy assistants in the stage-of-change model of smoking cessation: a randomised controlled trial in Scotland. . *Tob Control* 7, 253-261.
- STRECHER, V. J., O'MALLEY, M. S., VILLAGRA, V. G., CAMPBELL, E. E., GONZALEZ, J. J., IRONS, T. G., KENNEY, R. D., TURNER, R. C., ROGERS, C. S. & LYLES, M. F. 1991. Can residents be trained to counsel patients about quitting smoking? Results from a randomized trial. *Journal Of General Internal Medicine*, 6, 9-17.
- WAGNER, P. J., JESTER, D. M. & MOSELEY, G. C. 2002. Medical students as health coaches. *Academic Medicine: Journal Of The Association Of American Medical Colleges*, 77, 1164-1165.
- WOLFENDEN, L., WIGGERS, J., CAMPBELL, E., KNIGHT, J., KERRIDGE, R., MOORE, K., SPIGELMAN, A. & HARRISON, M. 2008. Feasibility, acceptability, and cost of referring surgical patients for postdischarge cessation support from a quitline. *Nicotine & Tobacco Research: Official Journal Of The Society For Research On Nicotine And Tobacco*, 10, 1105-1108.

Appendices

Appendix 1: Review Protocol for Reviews 2 & 3

Overview of project

The National Institute for Health and Clinical Excellence (NICE) has been asked by the Department of Health to develop two separate pieces of complementary guidance on:

- 'Smoking cessation in secondary care: acute and maternity services'
- 'Smoking cessation in secondary care: mental health services'.

The guidance will address smokefree policies and smoking cessation and make recommendations on approaches to help secondary care commissioners, professionals and managers (including patients and service users and their family or carers, visitors and staff) in hospitals and other acute, maternity or mental healthcare settings (including emergency care, planned specialist medical care or surgery, and maternity care provided in hospitals, outpatient clinics, community outreach and rural units, as well as intensive services in psychiatric units and secure hospitals).

There are five components of work associated with the guidance development:

- 1. Smoking cessation in acute and obstetric services: one review of effectiveness and one review of barriers and facilitators (reviews 2 & 3).
- 2. Smoking cessation in mental health services: one review of effectiveness and one review of barriers and facilitators (reviews 4 & 5).
- 3. Smokefree strategies and interventions in secondary care settings: one review of effectiveness and one review of barriers and facilitators (reviews 6 & 7).
- 4. An economic analysis (cost effectiveness review and economic model)
- 5. Review of effects of nicotine in secondary care (review 1)

The CPHE has commissioned the National Centre for Smoking Cessation and Training (NCSCT) to deliver four of these components (1,2,3 and 5).

This review protocol sets out the process for Component One - Smoking cessation in acute and maternity services: one review of effectiveness (review 2) and one review of barriers and facilitators (review 3).

The aim of these reviews is to answer key questions as set out in the final scope document for the guidance on 'Smoking cessation in secondary care: acute and maternity services'.

The Review Team

This review will be led by Miss Katie Myers. She has led a NICE review of Relapse Prevention Interventions in Pregnancy¹ and was the lead author on the Pre-operative Smoking Cessation systematic review². Ms Myers has experience in searching literature for systematic reviews and project management. Professor Hajek will lead on the writing of the review. He has a long history of working with NICE and extensive experience in systematic reviews¹⁻⁶. Dr McRobbie will assist the Project Team with literature screening and quality appraisal. He has led on a NICE systematic review (see McRobbie et al 2006³) and is an author of two Cochrane Systematic Reviews^{7 8} and another recent systematic review². Dr McRobbie was also a lead author of the literature review for the New Zealand Smoking Cessation Guidelines⁹.

Mr Nigel Chee will provide expert project management support to the Project Team given the tight timeframes for this Component. He is an experienced manager with experience in managing large and complex health research, strategy, policy and implementation projects. He is also a co-author of the Clinical Guidelines for Weight Management in New Zealand Adults and the Clinical Guidelines for Weight Management in New Zealand Children¹⁰. He will primarily focus on driving the process for the project to ensure timelines are met and will also manage the relationships between the key stakeholders (including the Project Team, Independent Information Specialist, collaborators, NCSCTC CIC and NICE).

Independent Information Specialist

In addition to the skills and experience of the Project Team an independent information specialist (Ms Claire Stansfield) from the Evidence for Policy and Practice Information and Co-ordinating Centre (EPPI-Centre) will provide advice on the search strategy and the approach to undertaking the literature search. Ms. Stansfield has extensive expertise in methods for identifying research for systematic reviews, is familiar with the syntax requirements of the databases used in NICE systematic reviews, and is a member of the Cochrane Collaboration's Information Retrieval Methods Group.

Collaborators

This review will also involve several other collaborators (listed below) who are leading components 2 and 3. The rationale for involving these wider collaborators is that we believe there are significant overlaps between the four components.

Although each component "stands alone", we believe that working as a broader collective team will enable synergies across the work to be completed. The wider team is multi-disciplinary consisting of health and clinical psychologists, clinicians, research nurses, epidemiologists and medical statisticians and covers a wide range of specialist technical expertise including mental health care, secondary care and tobacco control research.

- Professor Ann McNeill (University of Nottingham);
- Dr Jo Leonardi-Bee (University of Nottingham);
- Dr Rachael Murray (University of Nottingham);
- Dr Elena Ratschen (University of Nottingham);
- Professor Sarah Lewis (University of Nottingham);
- Ms Kathryn Angus (University of Stirling); and
- Mr Douglas Eadie (University of Stirling).

The review process

This review will involve the following steps, which are described further within this protocol.

- 1) Searching and retrieval of relevant evidence/studies as outlined in the search protocol and strategy (see Appendix 1)
- 2) Selecting relevant evidence/studies using appropriate title/abstract screening checklists (see Appendix 2). Titles/abstracts will be screened independently by two reviewers.
- 3) Retrieval of full papers assessed to be potentially relevant following title/abstract screening.
- 4) Full papers will be screened independently by two reviewers and quality assessed using the NICE quality appraisal checklists (see Appendices 4-6).
- 5) Data will be extracted from each paper and entered into data extraction tables (see Appendices 7 & 8).
- 6) Data will be collated and presented in evidence tables, narrative summaries, summary tables, graphical presentation, and meta-analysis where appropriate. Sensitivity analyses related to inequality measures will be carried out, where possible.
- 7) Evidence statements and applicability statements will be formulated.

Project deliverables

Review 2

At the completion of this process the review team will:

- 1 Submit a 1st draft of the review to the NICE Team by 16 March 2012
- 2 Undertake any amendments to the draft following NICE comments and provide a revised draft (2nd draft) by 9 April 2012

- 3 Present the review findings to the PDG meeting on 25 April 2012
- 4 Undertake any amendments to the reviews following comment from the PDG and summit a **3rd draft by** 8 May 2012
- 5 Provision of written contributions and technical support during and after the completion of the reviews, as required during the development of the public health programme guidance. This will include:
 - Supporting the NICE Team in responding to any stakeholder comments on the reviews during the consultation on the evidence and draft guidance (consultation is currently planned for April to July 2013).
 - Attendance at PDG meetings as required (dates for these meetings are outlined in Annex 2).
- 6 Submit the **final review** following public consultation, by 31 July 2013

Review 3

At the completion of this process the review team will:

- 7 Submit a 1st draft of the review to the NICE Team by 4 May 2012
- 8 Undertake any amendments to the draft following NICE comments and provide a revised draft (2nd draft) by 28 May 2012
- 9 Present the review findings to the PDG meeting on 13 June 2012
- 10 Undertake any amendments to the reviews following comment from the PDG and summit a **3rd draft by** 25 June 2012
- 11 Provision of written contributions and technical support during and after the completion of the reviews, as required during the development of the public health programme guidance. This will include:
 - Supporting the NICE Team in responding to any stakeholder comments on the reviews during the consultation on the evidence and draft guidance (consultation is currently planned for April to July 2013).
 - Attendance at PDG meetings as required (dates for these meetings are outlined in Annex 2).
- 12 Submit the **final review** following public consultation, by 31 July 2013

Background

Hospitalisation provides a unique opportunity for people to stop smoking. Smokers who are admitted to hospital are often highly motivated to quit and the hospital setting provides a potentially supportive environment to do so. Hospitals are smokefree environments and admission brings people into direct contact with healthcare professionals who can advise on giving up smoking and offer evidence-based treatment.

Smoking cessation counselling delivered in an acute hospital setting, combined with follow-up support on discharge, seems to increase smoking cessation rates¹¹. There are also data from systematic reviews to show that intensive smoking cessation interventions provided to pregnant women who smoke and delivered to people

awaiting surgery can be effective in increasing long-term cessation rates. (Lumley et al., 2009; Moller & Villebro, 2009) However, this opportunity is often missed. Abstaining from smoking often results in a tobacco withdrawal syndrome (TWS) that comprises of a number of changes such as mood alterations, physical symptoms and signs, as well as biochemical and physiological changes. (Hughes, 2007) Not all smokers who are hospitalised will experience TWS but for those who do these symptoms can be managed. Current pharmacotherapies for smoking cessation, in particular fast acting nicotine replacement therapy (NRT) products, can be effective in alleviating tobacco withdrawal symptoms (West & Shiffman, 2001) and could be offered to assist patients to abstain during their hospital stay.

There seems to be a number of barriers to providing help to smokers in secondary care. For instance there is a widespread concern that stopping smoking shortly before surgery may have negative effects on surgery outcomes, hospital electronic records are often inflexible and make recording of patient smoking status difficult, staff do not see addressing smoking as a part of their core duties,. There is a need to systematically review not just the efficacy of stop smoking interventions, which are usually evaluated in a somewhat rarified research setting but also the barriers and facilitators of stop smoking activities in acute and maternity settings. There is a scope to systematically increase referrals and access to smoking cessation services across both acute and maternity hospital settings, which such a review could facilitate.

Aim

The review aims to address the research questions set out below.

Scope

Groups that will be covered

The review will include evidence from smokers of all ages who use acute and maternity services, including those who are in the process of being referred to hospital and those who have recently been discharged. The review will all also capture:

- People who live in the same household as someone who is using acute and maternity services, such as partners, parents and other family members and carers
- visitors to acute and maternity care settings

 staff working in acute or maternity care settings, in particular, those who have direct contact with people using the services (this includes support staff, volunteers, those working for agencies or as locums and people employed by contractors)

This review will not consider the following populations:

- users of primary care services;
- users of mental health services; and
- staff working in, and visitors to, secondary care mental health settings.

Activities / interventions that will be covered

This review will address the effectiveness and barriers and facilitators of smoking cessation interventions in acute and maternity services. This will include:

- Interventions that help the populations of interest stop smoking
- Interventions that help populations of interest temporarily abstain

Activities / interventions that will not be covered

This review will not consider evidence relating to cut down to quit programmes in acute and maternity care settings. It will also not consider evidence relating to interventions aimed at staff to improve identification and referral of smokers.

These reviews will not consider evidence relating to smoking cessation and temporary abstinence interventions in users of primary care services, mental health services and staff working in, and visitors to, secondary care mental health services.

PICO table to summarise the review scope

Population

The review will include evidence from smokers of all ages who use acute and maternity services, including those who are in the process of being referred to hospital and those who have recently been discharged. The review will all also capture any literature on:

- People who live in the same household as someone who is using acute and maternity services, such as partners, parents and other family members and carers
- visitors to acute and maternity care settings
- staff working in acute or maternity care settings, in particular, those
 who have direct contact with people using the services (this includes
 support staff, volunteers, those working for agencies or as locums and

people employed by contractors)

Intervention/Activity

This review will address the effectiveness and barriers and facilitators of smoking cessation interventions in acute and maternity services. This will include

- Interventions that help people stop smoking
- Interventions that help people temporarily abstain

Comparison

Data comparing pharmacological interventions with placebo or control procedures including no intervention, usual practice, or which compares two or more intervention types.

Data comparing behavioural interventions including face-to-face, self-help, telephone and internet interventions with control procedures

Data comparing other treatments (e.g. alternative medicine) with control procedures

The above comparisons will cover all studies concerning smoking cessation and temporary abstinence.

Data providing information on barriers and facilitators to smoking cessation in hospital and maternity service settings

Outcomes

Review 2

The following factors and outcomes will be considered in review 2:

- the effectiveness of smoking cessation interventions in acute and maternity service settings
- the effectiveness of temporary abstinence interventions in acute and maternity service settings

The key outcomes will include Russell Standard abstinence rates (continuous validated long-term abstinence rates based on ITT analysis). Where such strict outcomes are not available, other measures of outcome will be taken into account (e.g. point-prevalence short term un-validated abstinence rates). Other outcomes will include use and uptake of stop-smoking services and medications, and adverse events.

Review 3

The following factors and outcomes will be considered in review 3:

- How can community, primary, acute and maternity care providers collaborate more effectively to provide joined up services for smoking cessation in terms of post-discharge care, sharing information on patients smoking status, advice and help provided, treatment outcomes, and in using referral pathways to specialist treatment?
- What barriers and facilitators affect the delivery of effective interventions identified in review 2 from multiple perspectives?

Research questions

This review will attempt to answer the following six questions:

Question 1: How effective are smoking cessation interventions in helping people from the populations of interest?

Question 2: How effective are interventions for temporary abstinence in helping people from the populations of interest?

Question 3: How effective are the current approaches used by maternity care services to identify and refer smokers to stop-smoking services?

Question 4: How effective are the current approaches used by maternity care services to provide smokers with smoking cessation information, advice and support?

Question 5: How can community, primary, acute and maternity care providers collaborate more effectively to provide joined up services for smoking cessation?

Question 6: What barriers and facilitators affect the delivery of effective interventions?

Literature search protocol

Aims

The aim of the literature search is to identify evidence on the effectiveness and barriers and facilitators of smoking cessation interventions in acute and maternity services in the population of interest (see section 4.1 for further details).

Search approach

Review 2

This review will use a systematic approach to identify literature of the highest quality available that provides information on:

- a) the effectiveness of smoking cessation interventions in acute and maternity service settings
- b) the effectiveness of temporary abstinence interventions in acute and maternity service settings
- the effectiveness of current approaches used by maternity care services to identify and refer people to stop-smoking services, for example provided by public or private providers
- d) the effectiveness of current approaches used by maternity care services to identify and provide smoking cessation information, advice and support, for example by a nurse or physician
- e) the effective approaches to encourage maternity care professionals to record smoking status and refer to stop-smoking services

The review will also focus on literature that provides information on:

- how the effectiveness of interventions vary between different service users (including their family or people they live with), visitors and people that work in acute and maternity services and if they are more effective in combination
- deliverer, setting, timing, frequency duration and severity of dependence has on the impact and effectiveness of the intervention
- adverse events reported from smoking cessation and temporary abstinence interventions

Review 3

This review will use a systematic approach to identify literature that provides information on:

- 1. How can community, primary, acute and maternity care providers collaborate more effectively to provide joined up services for smoking cessation, cessation in terms of sharing information on patient smoking status, advice and help provided, treatment outcomes, and in using referral pathways to specialist treatment?
- 2. What barriers and facilitators affect the delivery of effective interventions, for example the interventions identified in review 2?

The review will also focus on literature that provides information on:

- the views (knowledge, attitude, beliefs) of different population groups and service providers
- deliverer, setting, timing, frequency duration and severity of dependence has on the acceptability of the intervention
- adverse events reported from smoking cessation and temporary abstinence interventions

These reviews will not consider evidence relating to smoking cessation and temporary abstinence interventions in users of primary care services, mental health services and staff working in, and visitors to, secondary care mental health services. If a study concerns both primary and secondary care, evidence relevant to the search questions would be included.

Search questions

- **1:** How effective are smoking cessation interventions in helping people from the populations of interest?
- **2:** How effective are interventions for temporary abstinence in helping people from the populations of interest?
- **3:** How effective are the current approaches used by maternity care services to identify and refer smokers to stop-smoking services?
- **4:** How effective are the current approaches used by maternity care services to provide smokers with smoking cessation information, advice and support?
- **5:** What are the barriers and facilitators to Joined up working / collaboration within or across settings, for example between primary and secondary care?
- 6: What barriers and facilitators affect the delivery of effective interventions?

Developing the search strategy

The main search strategy has been developed to capture the following:

(1) Review population and setting

The following search terms will be used

Patient admission/; hospitalization/; outpatients/ inpatients/; child, hospitalized/; adolescent, hospitalized/; Pregnant women/; patients/; patient#; (pregnant NS teens; teenager#; adolescent#; women; mothers); inpatient#, outpatient#; "out patients" inhospital; (day N2 patient#); ill patients; acutely ill; primip*; primigravid*; (patient# N2 surgery; operation; discharge#; readmission#; postdischarge#; emergency; emergencies; refer; refers; referral; referring; admit; admittance#; admitting; admission#; readmittance; readmitting; readmission#; postoperable; postoperative; admit; admits); maternity; maternal health; obstetrics; prenatal care; ("prenantal; antenatal; perinatal; obstetric; maternal AND service; services; clinic; clinics; health; healthcare"); hospitalised; hospitalized; secondary care; acute care; secondary health service; secondary health services; acute health service; acute health services; acute setting; acute settings; acute service; acute services; (acute; general; stay; staying W2 ward; wards); (accident; emergency; surgical; surgery; acute W unit; department); hospitals; hospital; (patient# N2 "post discharge"; maternal health services/; obstetric and gynecology department, hospital/; obstetrics/; hospitals+/; hospital units/; outpatient clinics, hospital/; emergency service, hospital; emergency medical services/; hospital staff/personnel/ W1 worker#; surgeon#; gyne#cologist#; obstetrician#; midwiv#; midwife; doctor#; nurse#; physician#; clinician#; pharmacist#; health W1 worker#; consultant#; medical W1 specialist#; medical W1 officer#

(2) Tobacco use

Tobacco use cessation/; Tobacco use disorder/; Tobacco, smokeless/; Smoking cessation/; Smoking/; Tobacco/; Tobacco; cigar*; "hand-roll"; handroll*; "hand-rolled"; bidi; bidis; beedi; beedis; rolie; rolies; paan; gutkha; snuff; betel; cigar; cigars

(3) Smoking cessation

quit*; abstain*; abstinence; reduction; restrict*; reduce; cessation; (smoking; smoker#; tobacco; cigarette; cigarettes N2 quit; quitting; quitted; abstain; abstinence; reduction; reduces; reduce; abstaining); (tobacco; smoking; ADJ control); smoking services; smoking service; anti smoking; anti tobacco; temporary abstinence; (quit, abstain, abstinence, reduction, reduce, abstaining, ADJ2 tobacco, smoking, cigarette); (smoking, tobacco, cigarette#, smoker# N2 prevent; prevention; preventing; prevents; restrict#; restrict; restriction; restricted; restricts; restricting).

(4) Collaborative working

The following terms will be used to capture relevant literature on collaborative and joined up working in acute and maternity settings:

partnership#; "team work"; "teamwork"; teamworking; "team working"; cooperation; (cooperative W1 behavio#r); "integration"; "integrative approach"; "integrative approaches"; collaborat*; interagenc*; multiagenc*; "inter-institutional"; "inter-

institutionally"; "inter-professional"; "inter-departmental"; "inter-departmentally"; interinstitutional*; interprofessional; interdepartmental*; "interprofessional relations"; "interprofessional relationships"; (multidisciplin*); "cross discipline"; "cross disciplinary"; (interagency); linkage#; "cross-discipline"; "cross-disciplinary".

Search strategy

The search strategy for Medline is shown in Appendix 1.

A systematic search of the grey literature will not be undertaken but hand searching of bibliographies of systematic reviews the meet the inclusion criteria will be carried out to ensure that relevant data are included in this review.

To supplement the search for evidence NICE may issue a call for evidence from registered stakeholders. Relevant evidence will be included in this review

Equality and Diversity

The search strategy will be inclusive and aims to capture a broad range of evidence across all ethnic and disadvantaged groups.

Electronic resources

Databases

The following list includes the electronic databases that will be searched

- AMED (Allied and Complementary Medicine)
- ASSIA (Applied Social Science Index and Abstracts)
- British Nursing Index
- CINAHL (Cumulative Index of Nursing and Allied Health Literature)
- Cochrane Central Register of Controlled Trials
- Cochrane Database of Systematic Reviews
- Database of Abstracts of Reviews of Effectiveness (DARE; 'other reviews' and Health Technology Assesment (HTA) database in CRD database)
- Current Contents
- EMBASE
- EPPI Centre TRoPHI
- HMIC (or King's Fund catalogue and DH data)
- Medline
- UK Clinical Research Network Portfolio Database
- PsycINFO
- Sociological Abstracts
- Social Policy and Practice

- Web of Knowledge (Science and Social Science Citation Indexes)
- CDC Smoking & Health Resource Library database
- Specialist (public health) systematic review registers
 - o EPPI Centre DoPHER
 - o Health Evidence ca

Websites

A minimum of 10 Internet sites will be searched from the following:

- Smoke free http://smokefree.nhs.uk
- NHS Centre for Smoking Cessation and Training http://www.ncsct.co.uk/,
- Action on Smoking and Health (ASH) http://www.ash.org.uk
- Treat tobacco.net http://www.treatobacco.net/en/index.php
- Society for Research on Nicotine and Tobacco http://www.srnt.org
- International Union against Cancer http://www.uicc.org
- WHO Tobacco Free Initiative (TIF) http://www.who.int/tobacco/en
- International Tobacco Control Policy Evaluation Project http://www.itcproject.org
- Tobacco Harm Reduction http://www.tobaccoharmreduction.org/index.htm
- Current controlled trials www.controlled-trials.com
- Association for the treatment of tobacco use and dependence (ATTUD) www.attud.org
- National Institute on drug abuse- the science of drug abuse and addiction http://www.nida.nih.gov/nidahome.html
- NICE
- Public health observatories
- Scottish Government
- Welsh Assembly Government
- NHS Evidence
- Joseph Rowntree Foundation
- The Centre for Tobacco Control Research (University of Stirling)
- UK Centre for Tobacco Control Studies
- Tobacco Control Research Group (University of Bath)
- http://www.controlled-trials.com

Restrictions

The following inclusion and exclusion criteria will be applied to the searches.

Inclusion Criteria

The following will be included:

Review 2:

Systematic reviews

 Controlled studies published from 1990 to the most recent available at the time of the search

Review 3:

- All relevant experimental, observational and qualitative studies
- Descriptive reports

Exclusion Criteria

The following will be excluded:

- Animal studies
- Studies that do not primarily address the review questions; and
- Studies not published in English

Gathering the evidence.

The search strategy will be translated for use, and then run on each of the various databases and websites.

Documenting the search process

At the completing of searching each database the following steps will be undertaken:

- Results from the database searches will be downloaded into 'Endnote'. Items
 which cannot be downloaded into bibliographic software will be recorded in a
 Word document
- 2. A word document containing the search strategies for each resource searched will be created. Each strategy will include audit information, as shown in appendix 2.
- 3. A final de-duplicated 'Reference manager database'.

Reference details for any studies which may be of relevance to the contractors who will be undertaking, component 2 (Mental Health reviews), component 3 (smokefree reviews) component 4 (Cost effectiveness review and economic analysis) or component 5 (nicotine review) will be recorded in EndNote and provided to the NICE Team to pass these files onto the relevant contractors.

Reviewing the evidence

Reviewing of the scientific evidence will involve the following five steps:

1) Select the relevant evidence.

- 2) Assess its quality.
- 3) Extract, synthesise and present it.
- 4) Derive evidence statements.
- 5) Assess its applicability.

Studies will be selected on the basis of relevance to the scope of this review and consideration will given to:

- Relevance to the PICO table described above
- The hierarchy of evidence
- Availability of evidence if high quality evidence is not available then we will use the best available evidence.

Selecting the relevant evidence

Title/ abstract screening

All titles and abstracts obtained from the search will be independently screened by members of our Project Team; using a screening checklist (a sample screening checklist is outlined in Appendix 3). Where there is disagreement the full paper will be obtained and resolved by discussion.

The following studies will be considered:

- Quantitative studies (both experimental and observational studies);
- Qualitative studies:
- Systematic reviews; and
- Information that addresses the review questions.

Full-paper screening

Full papers will be obtained for those abstracts that meet the criteria for inclusion and will be independently screened for inclusion by members of the project team. Any disagreement will be resolved via discussion. The composite inter-rater reliability scores will be reported and the selection process will be summarised in a flow diagram. Each study excluded at the full-paper screening stage will be listed in the appendix of the review, along with the reason for its exclusion.

Assessment of study quality

The internal and external validity of studies will be assessed using quality appraisal checklists provided in appendix 4.

Each paper will be graded using the rating scale summarised below. Quality of this process will be assessed by appraising 10% of papers by a second appraiser to check accuracy. Any disagreement will be resolved by a third appraiser. The composite inter-rater reliability scores will be reported. This approach was utilised in previous NICE systematic reviews completed by members of this review team.(McRobbie, Hajek, Bullen, & Feigen, 2006; Myers, West, & Hajek, 2009)

Internal validity

The review team will use the checklists to ascertain if potential sources of bias have been minimised and to determine if its conclusions are open to any degree of doubt. Each study should be rated ('++', '+' or '-') to indicate its quality, where:

- ++ All or most of the checklist criteria have been fulfilled; where they have not been fulfilled the conclusions are very unlikely to alter.
- + Some of the checklist criteria have been fulfilled, where they have not been fulfilled, or not adequately described, the conclusions are unlikely to alter.
- Few or no checklist criteria have been fulfilled and the conclusions are likely or very likely to alter.

The reasons for the quality rating will be documented in the appraisal checklist.

External validity

The external validity of studies will be assessed by determining the extent to which the findings for the study population are generalisable to the whole 'source population'. A rating of EV++, EV+, or EV- will be applied to indicate the degree of quality.

Data extraction and synthesis

Data extraction

A narrative summary and evidence table will be completed for each selected study. Data will be extracted into the evidence tables and will document data regarding the:

population; intervention (e.g. use of nicotine replacement products); and outcomes. The template that will be used for the evidence table is shown in Appendix 6, and is based on the recommendations of the NICE CPHE Methods Manual. For quantitative studies exact p-values (whether or not significant) and confidence Intervals, where available, will be reported. Separate evidence tables will be produced to summarise the evidence related to each review question.

For qualitative data, analysis of the themes will be presented in the evidence tables along with a brief narrative of the paper – See Appendix 7.

Data synthesis

Findings from the review will be grouped into sections that will answer each review question. Subsections will be created to summarise data related to particular subtopics. Evidence statements will be provided for each subsection.

Where data allows, meta-analyses will be undertaken.

Qualitative data will be themed and summarised. The main topics are likely to concern setting up systems for identification and referral of pregnant smokers, setting up systems for treatment in both pregnancy and secondary care, and issues concerning follow-up/post discharge care.

Meta-analyses

Meta-analyses will be conducted using RevMan software. A fixed effect model will be used, except in situations where there is statistical heterogeneity where a random effects model will be used. Forest plots will be presented for all meta-analyses.

Narrative summaries

The key findings of evidence will be summarised in concise narrative summaries that relate to particular sub-topics.

Evidence statments

The proposed evidence statements to be used in this evidence review will follow NICE recommendations. Statements will contain a descriptor, strength, and direction (positive or negative) of the evidence. Quality ratings of studies will be

used to formulate the strength. The overall strength will be summarised using the following:

- No evidence
- Weak evidence
- Moderate evidence
- Strong evidence

Evidence statements will also be developed from qualitative data. These will summarise the quality, context and key findings, and state the degree of concurrence between studies.

Applicability statements

The degree of applicability of the evidence, summarised in each evidence statement in this review, to the UK setting will be assessed. For each study included the reviewers will assess characteristics of the population, setting, intervention and outcomes studied. An applicability statement, showing the applicability of the evidence to the UK setting will be formulated and presented after each evidence statement using the following terms:

- directly applicable
- partially applicable
- not applicable.

Issues related to Inequalities

Any issues related to inequalities that appear in the literature will be flagged and summarised in a separate section of the final report.

References

- Hughes, J. R. (2007). Effects of abstinence from tobacco: valid symptoms and time course. *Nicotine Tob Res*, *9*(3), 315-327.
- Lumley, J., Chamberlain, C., Dowswell, T., Oliver, S., Oakley, L., & Watson, L. (2009). Interventions for promoting smoking cessation during pregnancy. *Cochrane Database Syst Rev*(3), CD001055.
- McRobbie, H., Hajek, P., Bullen, C., & Feigen, V. (2006). Rapid review of non-NHS treatments for smoking cessation Retrieved 6 Oct 2011

http://www.nice.org.uk/nicemedia/pdf/SmokingCessationNon-NHSFullReview.pdf

- Moller, A., & Villebro, N. (2009). Interventions for preoperative smoking cessation. Cochrane Database Syst Rev(3).
- Myers, K., West, O., & Hajek, P. (2009). A rapid review of interventions to prevent relapse in pregnant ex-smokers: A report to the National Institute for Health and Clinical Excellence. London.
- Pollak, I., & Mullen, P. D. (1997). An exploration of the effects of partner smoking, type of social support, and stress on postpartum smoking in married women who stopped smoking during pregnancy. *Psychology of Addictive Behaviors*, 11(3), 182-189.
- Walsh, R., & Redman, S. (1993). Smoking cessation in pregnancy: Do effective programmes exist? *Health Promotion International, 8*(2), 111-127.
- West, R., & Shiffman, S. (2001). Effect of oral nicotine dosing forms on cigarette withdrawal symptoms and craving: a systematic review. *Psychopharmacology* (*Berl*), 155(2), 115-122.

Search strategy for Medline

Smoking cessation in acute and maternity services: one review of effectiveness and one review of barriers and facilitators

Platform: EBSCO

Search conducted by C. Stansfield on 4 January 2011

Results: 6634

#	Query	Results
S1	MH ("TOBACCO USE CESSATION+")	18854
S2	(MH "Smoking Cessation")	16197
S 3	(MH "Smoking/PC")	13139
S4	TI ("hand-roll" OR handroll* OR "hand-rolls" OR "hand-rolled" OR bidi OR bidis OR beedi OR beedis OR rolie OR rolies OR paan OR gutkha OR snuff OR betel OR cigar OR cigars)	1331
S5	AB ("hand-roll" OR handroll* OR "hand-rolls" OR "hand-rolled" OR bidi OR bidis OR beedi OR beedis OR rolie OR rolies OR paan OR gutkha OR snuff OR betel OR cigar OR cigars)	2629
S 6	TI (quit* OR abstain* OR abstinence OR reduction OR restrict* OR reduce OR cessation)	119903
S 7	AB (quit* OR abstain* OR abstinence OR reduction OR restrict* OR reduce OR cessation)	1167034
S 8	TI ((stop N2 smoking) OR (stopping N2 smoking) OR (stopped N2 smoking) OR (stoppage N2 smoking))	526
S 9	TI ((stop N2 cigarette) OR (stopping N2 cigarette) OR (stopped N2 cigarette) OR (stoppage N2 cigarette))	6
S10	AB ((stop N2 cigarette) OR (stopping N2 cigarette) OR (stopped N2 cigarette) OR (stoppage N2 cigarette))	63
S11	TI ((stop N2 cigarettes) OR (stopping N2 cigarettes) OR (stopped N2 cigarettes) OR (stoppage N2 cigarettes))	4
S12	AB ((stop N2 cigarettes) OR (stopping N2 cigarettes) OR (stopped N2 cigarettes) OR (stoppage N2 cigarettes))	39
S13	AB ((stop N2 tobacco) OR (stopping N2 tobacco) OR (stopped N2 tobacco)	106

Review 3: Barriers & facilitators for smoking cessation interventions in acute & maternity services

	OR (stoppage N2 tobacco))	
S14	TI ((stop N2 tobacco) OR (stopping N2 tobacco) OR (stopped N2 tobacco) OR (stoppage N2 tobacco))	28
S15	TI ((smoking N3 services) OR (smoking N3 service) OR (anti N1 smoking) OR (anti N1 tobacco))	531
S16	AB ((smoking N3 services) OR (smoking N3 service) OR (anti N1 smoking) OR (anti N1 tobacco))	1348
S17	AB ((smoking N2 prevent) OR (smoking N2 prevention) OR (smoking N2 preventing) OR (smoking N2 prevents) OR (tobacco N2 prevent) OR (tobacco N2 prevent) OR (tobacco N2 prevent) OR (tobacco N2 prevent) OR (cigarette# N2 prevent) OR (cigarette# N2 prevent) OR (cigarette# N2 preventing) OR (cigarette# N2 prevents) OR (smoker# N2 restrict) OR (smoker# N2 restrict) OR (smoker# N2 restrict) OR (cigarette# N2 restrict) OR (tobacco N2 restrict) OR (tobacco N2 restrict) OR (tobacco N2 restrict) OR (tobacco N2 restrict) OR (smoking N2 prevent) OR (cigarette# N2 restrict) OR (cigarette# N2 restrict) OR (cigarette# N2 restrict) OR (cigarette# N2 restrict) OR (cigarette# N2 restricting) OR (cigarette# N2 restriction) OR (cigarette# N2 restricting) OR (cigarette# N2 restriction) OR (cigarette# N2 restricting) OR (cigarette# N2 restri	3480
S18	AB (temporary abstinence) OR TI (temporary abstinence)	34
S19	TI ((tobacco N2 quit) OR (tobacco N2 quitting) OR (tobacco N2 quitted) OR (tobacco N2 abstain) OR (tobacco N2 abstinence) OR (tobacco N2 reduction) OR (tobacco N2 reduces) OR (tobacco N2 reduce) OR (tobacco N2 abstaining))	269
S20	AB ((tobacco N2 quit) OR (tobacco N2 quitting) OR (tobacco N2 quitted) OR (tobacco N2 abstain) OR (tobacco N2 abstinence) OR (tobacco N2 reduction) OR (tobacco N2 reduces) OR (tobacco N2 reduce) OR (tobacco N2	1157

Review 3: Barriers & facilitators for smoking cessation interventions in acute & maternity services

abstaining))	
TI ((smoking N2 quit) OR (smoking N2 quitting) OR (smoking N2 quitted) OR (smoking N2 abstain) OR (smoking N2 abstainence) OR (smoking N2 reduction) OR (smoking N2 reduces) OR (smoking N2 reduce) OR (smoking N2 abstaining))	1154
S22 AB ((smoking N2 quit) OR (smoking N2 quitting) OR (smoking N2 quitted) OR (smoking N2 abstain) OR (smoking N2 abstinence) OR (smoking N2 reduction) OR (smoking N2 reduces) OR (smoking N2 reduce) OR (smoking N2 abstaining))	6788
S23 TI ((cigarette N2 quit) OR (cigarette N2 quitting) OR (cigarette N2 quitted) OR (cigarette N2 abstain) OR (cigarette N2 abstinence) OR (cigarette N2 reduction) OR (cigarette N2 reduces) OR (cigarette N2 reduce) OR (cigarette N2 abstaining))	154
AB ((cigarette N2 quit) OR (cigarette N2 quitting) OR (cigarette N2 quitted) OR (cigarette N2 abstain) OR (cigarette N2 abstinence) OR (cigarette N2 reduction) OR (cigarette N2 reduces) OR (cigarette N2 reduce) OR (cigarette N2 abstaining))	586
S25 TI ((cigarettes N2 quit) OR (cigarettes N2 quitting) OR (cigarettes N2 quitted) OR (cigarettes N2 abstain) OR (cigarettes N2 abstinence) OR (cigarettes N2 reduction) OR (cigarettes N2 reduces) OR (cigarettes N2 reduce) OR (cigarettes N2 abstaining))	30
AB ((cigarettes N2 quit) OR (cigarettes N2 quitting) OR (cigarettes N2 quitted) OR (cigarettes N2 abstain) OR (cigarettes N2 abstinence) OR (cigarettes N2 reduces) OR (cigarettes N2 abstaining))	282
S27 TI ((smoking N2 cessation) OR (tobacco N2 cessation) OR (cigarettes N2 cessation) OR (cigarette N2 cessation))	6240
S28 AB ((smoking N2 cessation) OR (tobacco N2 cessation) OR (cigarettes N2 cessation) OR (cigarette N2 cessation))	12419
S29 TI ((smoker# N2 quit) OR (smoker# N2 quitting) OR (smoker# N2 quitted) OR (smoker# N2 abstain) OR (smoker# N2 abstaining) OR (smoker# N2 abstaining) OR (smoker# N2 reduce#) OR (smoker# N2 abstaining))	231
AB ((smoker# N2 quit) OR (smoker# N2 quitting) OR (smoker# N2 quitted) OR (smoker# N2 abstain) OR (smoker# N2 abstaining) OR (smoker# N2 abstainence) OR (smoker# N2 reduction) OR (smoker# N2 reduce#) OR (smoker# N2 abstaining))	2118
S31 (S4 OR S5) AND (S6 OR S7)	530

Review 3: Barriers & facilitators for smoking cessation interventions in acute & maternity services

S32	S1 or S2 or S3 or S8 or S9 or S10 or S11 or S12 or S13 or S14 or S15 or S16 or S17 or S18 or S19 or S20 or S21 or S22 or S23 or S24 or S25 or S26 or S27 or S28 or S29 or S30 or S31	36889
S33	(MH "Patient Admission")	16145
S34	(MH "Hospitalization+")	133618
S35	(MH "Outpatients")	6928
S36	(MH "Inpatients")	10026
S37	(MH "Child, Hospitalized")	5455
S38	(MH "Adolescent, Hospitalized")	376
S39	(MH "Pregnant Women")	4529
S40	(MH "Patients")	14318
S41	TI (patient#)	1076780
S42	TI ((pregnant N3 teens) OR (pregnant N3 teenage#) OR (pregnant N3 teenager#) OR (pregnant N3 adolescent#) OR (pregnant N3 women) OR (pregnant N3 mothers))	13792
S43	AB ((pregnant N3 teens) OR (pregnant N3 teenage#) OR (pregnant N3 teenager#) OR (pregnant N3 adolescent#) OR (pregnant N3 women) OR (pregnant N3 mothers))	45618
S44	TI (inpatient# OR outpatient# OR "out patient" OR "out patients" OR "inhospital" OR (day N2 patient#) OR "ill patients" OR "acutely ill" OR primip* OR primigravid*)	40738
S45	AB (inpatient# OR outpatient# OR "out patient" OR "out patients" OR "inhospital" OR (day N2 patient#) OR "ill patients" OR "acutely ill" OR primip* OR primigravid*)	169326
S46	TI ((patient# N2 surgery) OR (patient# N2 operation) OR (patient# N2 discharge#) OR (patient# N2 readmission#) OR (patient# N2 postdischarge#) OR (patient# N2 emergency) OR (patient# N2 emergencies))	14963
S47	AB ((patient# N2 surgery) OR (patient# N2 operation) OR (patient# N2 discharge#) OR (patient# N2 readmission#) OR (patient# N2 postdischarge#) OR (patient# N2 emergency) OR (patient# N2 emergencies))	119288
S48	TI ((patient# N2 referral#) OR (patient# N2 referring) OR (patient# N2 admittance#) OR (patient# N2 admitting) OR (patient# N2 admission#) OR (patient# N2 readmittance) OR (patient# N2 readmitting) OR (patient# N2 readmission#) OR (patient# N2 postoperable) OR (patient# N2 postoperative) OR (patient# N2 refer) OR (patient# N2 admit) OR (patient# N2 admits))	4715

Review 3: Barriers & facilitators for smoking cessation interventions in acute & maternity services

S49	AB ((patient# N2 referral#) OR (patient# N2 referring) OR (patient# N2 admittance#) OR (patient# N2 admitting) OR (patient# N2 admission#) OR (patient# N2 readmittance) OR (patient# N2 readmitting) OR (patient# N2 readmission#) OR (patient# N2 postoperable) OR (patient# N2 postoperative) OR (patient# N2 refer) OR (patient# N2 refers) OR (patient# N2 admit) OR (patient# N2 admits))	46690
S50	TI (maternity OR "maternal health" OR obstetrics OR "prenatal care" OR "prenatal services" OR "antenatal care" OR "antenatal services" OR "obstetric care" OR "obstetric services" OR "perinatal care" OR "prenatal clinic" OR "prenatal clinics" OR "prenatal clinics" OR "antenatal clinic" OR "antenatal clinic" OR "antenatal clinic" OR "antenatal clinic" OR "obstetric clinic" OR "obstetric clinics" OR "obstetric service" OR "obstetric health" OR "perinatal clinic" OR "perinatal clinics" OR "perinatal clinics" OR "perinatal service" OR "perinatal health" OR pregnancy OR "maternity healthcare" OR "obstetric healthcare" OR "prenatal healthcare" OR "maternal healthcare" OR "maternal healthcare" OR "maternal service" OR "maternal service" OR "maternal service" OR "secondary care" OR "acute care" OR "secondary health service" OR "secondary health services" OR "acute health services" OR "acute setting" OR "acute service" OR	157954
S51	AB (maternity OR "maternal health" OR obstetrics OR "prenatal care" OR "prenatal services" OR "antenatal care" OR "antenatal services" OR "obstetric care" OR "obstetric services" OR "perinatal care" OR "prenatal clinic" OR "prenatal clinics" OR "prenatal clinics" OR "prenatal service" OR "antenatal clinic" OR "antenatal clinics" OR "antenatal service" OR "antenatal clinic" OR "obstetric clinic" OR "obstetric clinics" OR "obstetric service" OR "obstetric health" OR "perinatal clinic" OR "perinatal clinics" OR "perinatal service" OR "perinatal service" OR "perinatal health" OR pregnancy OR "maternity healthcare" OR "obstetric healthcare" OR "prenatal healthcare" OR "antenatal healthcare" OR "maternal service" OR "maternal service" OR "maternal service" OR "maternal service" OR "secondary care" OR "acute care" OR "secondary health service" OR "acute health service" OR "acute health services" OR "acute setting" OR "acute service" OR "	
S52	TI ((acute W2 ward) OR (acute W2 wards) OR (general W2 ward) OR (general W2 wards) OR (stay W2 ward) OR (staying W2 ward) OR (staying W2 wards) OR (staying W2 wards))	677
S53	AB ((acute W2 ward) OR (acute W2 wards) OR (general W2 ward) OR	2962

Review 3: Barriers & facilitators for smoking cessation interventions in acute & maternity services

	(general W2 wards) OR (stay W2 ward) OR (staying W2 ward) OR (stay W2 wards) OR (staying W2 wards))	
S54	TI ((accident W3 unit) OR (accident W3 department) OR (emergency W1 unit) OR (emergency W1 department) OR (surgical W1 ward) OR (patient# N2 surgery) OR (surgery W2 unit) OR (surgery W2 department) OR (acute W2 unit) OR (acute W2 department))	23092
S55	AB ((accident W3 unit) OR (accident W3 department) OR (emergency W1 unit) OR (emergency W1 department) OR (patient# N2 surgery) OR (surgical W1 ward#) OR (surgery W2 unit) OR (surgery W2 department) OR (acute W2 unit) OR (acute W2 department))	108278
S56	TI (hospitals OR hospital OR (patient# N2 "post discharge"))	181415
S57	AB (hospitals OR hospital OR (patient# N2 "post discharge"))	493665
S58	(MH "Maternal Health Services+")	28351
S59	(MH "Obstetrics and Gynecology Department, Hospital")	2214
S60	(MH "Obstetrics")	14150
S61	(MH "Hospitals+")	180568
S62	(MH "Hospital Units+")	66597
S63	(MH "Outpatient Clinics, Hospital+")	14543
S64	(MH "Emergency Service, Hospital+")	40071
S65	(MH "Emergency Medical Services")	27584
S66	TI (("hospital staff") OR ("hospital personnel") OR (hospital W1 worker#) OR surgeon# OR gyne#cologist# OR obstetrician# OR midwiv* OR midwife)	25287
S67	AB (("hospital staff") OR ("hospital personnel") OR (hospital W1 worker#) OR surgeon# OR gyne#cologist# OR obstetrician# OR midwiv* OR midwife)	103541
S68	TI (hospital) OR AB (hospital)	533136
S69	TI (doctor# OR nurse# OR physician# OR clinician# OR pharmacist# OR health W1 worker# OR consultant# OR (medical W1 specialist#) OR (medical W1 officer#))	191646
S70	AB (doctor# OR nurse# OR physician# OR clinician# OR pharmacist# OR health W1 worker# OR consultant# OR (medical W1 specialist#) OR (medical W1 officer#))	412247
S71	S69 or S70	543647
S72	(S68 and S71)	67181
S 73	AB (partnership# or "team work" or "teamwork" OR teamworking OR "team	261508

Review 3: Barriers & facilitators for smoking cessation interventions in acute & maternity services

	working" or cooperation or (cooperative W1 behavio#r) or "integration" or "integrative approach" OR "integrative approaches" or collaborat* or interagenc* or multiagenc* or "inter-institutional" or "inter-institutionally" or "inter-professional" or "inter-departmentally" or interinstitutional* or interprofessional or interdepartmental* or "interprofessional relations" or "interprofessional relationships" or (multidisciplin*) or "cross discipline" OR "cross disciplinary" or (interagency) OR linkage# OR "cross-discipline" OR "cross-disciplinary")	
S74	TI (partnership# or "team work" or "teamwork" OR teamworking OR "team working" or cooperation or (cooperative W1 behavio#r) or "integration" or "integrative approach" OR "integrative approaches" or collaborat* or interagenc* or multiagenc* or "inter-institutional" or "inter-institutionally" or "inter-professional" or "inter-departmentally" or interinstitutional* or interprofessional or interdepartmental* or "interprofessional relations" or "interprofessional relationships" or (multidisciplin*) or "cross discipline" OR "cross disciplinary" or (interagency) OR linkage# OR "cross-discipline" OR "cross-disciplinary")	71666
S75	(S33 or S34 or S35 or S36 or S37 or S38 or S39 or S40 or S41 or S42 or S43 or S44 or S45 or S46 or S47 OR S48 OR S49 OR S50 OR S51 OR S52 OR S53 or S54 or S55 or S56 or S57 or S58 or S59 or S60 or S61 or S62 or S63 or S64 or S65 or S66 or S67 or S68 or S72 or S73 or S74)	
S76	S75 AND S32	
S77	7 MH ("Humans") AND MH ("Animals")	
S78	8 MH ("Animals")	
S79	S78 NOT S77	3524694
S80	S76 NOT S79	6634

Notes:

= wildcard of 1 or 0 characters

N2 = words within 2 places of each other in any order

W2 = words within 2 places of each other in the order written in the text

^{* =} truncation

Appendix 2 – Summary of Studies Included in Chapter 1

The table below summarises the studies included in Chapter 1.

Author	Summary
Adriaanse 1991, Spain Study (Service audit)	A 200 bed hospital implemented a smoke-free policy, prevalence of staff smoking declined from 51% to 40% (S-2)
Adsit 2005, USA Study (Service audit)	Wisconsin training programme trained over 10,000 HCPs in 4 years. Over this time Health Plans covering smoking cessation medications increased from 56% in 2002 to 74 in 2004 and those covering behavioural intervention from 58% to 76% (S-1)
Al-alawy 2011, UK Study (Service audit)	269 hospital staff from Rotherham trained in smoking cessation brief intervention Rotherham, Over 13 months 890 smokers referred to treatment; 414 set TQD; 143 4-week quitters. Of 50 hospital smokers, 28 advised and 11 referred. UK experience, and implementation details (S-3)
Aziz 2009, UK Study (Meta- Analysis)	Meta-analysis of 11 studies, concluded that a combination of extended follow-up and medications is effective in smoking cessation (S-3)
Ballbe 2008, Spain Study (Pre-post)	66 HCP trained in brief intervention, training improved their skills, but not their practice. 170 patients pre-training and 170 post-training received similar care (Only abstract is in English) (S-2)
Batlle 1991 Spain Study (Survey)	Hospital wide programme to (1) to reduce tobacco consumption among hospital staff and (2) to create an awareness of their exemplary role as health professionals. In order to achieve these aims, different activities were carried out: lectures on the consequences of smoking; restrictions on smoking in hospital areas; and smoking cessation help for those who wished to give up smoking. Survey taken in 1986 (N=298) and 1989 (N=304). A change in attitudes among the health professionals was seen, especially with regard to their disposition to give advice to stop smoking. The results show a reduction of the prevalence of smoking among the hospital staff and a positive change in their attitudes towards smoking (S-1).

Review 3: Barriers & facilitators for smoking cessation interventions in acute & maternity services

Barrera 2005, USA Study (Prospective)	Prospective study looking at post-operative pulmonary complication in patients undergoing thoracotomy for lung tumours. Not validated. Recent quitters defined as smoke free 1-2 weeks pre surgery. No significant difference in complications between the two groups (S-3)
Becker 1989	Smoke-free (S-1)
Study (Survey)	
Bialous 2004, USA	8 focus groups with current smoker or ex-smoker nurses. Current smokers feel guilty and want treatment (S-1)
Study (Qualitative)	
Bickerstaffe 2008, UK Study (service audit)	A service audit of hospital based smoking cessation services (including pre-operative assessment). Aim of programme to identify smokers in secondary care and to provide a continuation of support post-discharge. Patient management system used, chart listing NRT details for level 2 staff, departmental
	agreement to receive brief training. Positive feedback from patients (S-3)
Bitton 2009 Discussion (Commentary)	Commentary on Smith et al. (2009). RCT - counselling should be extended post-discharge via quitlines (D-1)
Blake 2011, UK Study (Survey)	Smoking prevalence in pre-registration UK nurses is similar to their registered counterparts. (S-2)
Boyle 2011, USA Discussion	Protocol for Cochrane review to assess electronic medical records-facilitated interventions – EMRs prompts to AAAA (D-1)
Bryant 2008, USA Study (Pre-post)	49 nurses received smoking cessation training. Post-training more felt they knew how to assess patients, document smoking, and 'knew the strategies' (S-1)
Carson 2012 (previously Lancaster 2000), UK Discussion	17 RCTs that focussed on training HCPs in smoking cessation (in range of activities training that included single session counselling, follow-up, NRT, self-help). Training intensity ranged from 40 minutes to 4-5 days. Only two studies included hospital physicians. Training had a significant effect on smoking

Review 3: Barriers & facilitators for smoking cessation interventions in acute & maternity services

(Systematic review)	cessation and professional practice. (D-3)
Chan 2006 Study (Retrospective)	Retrospective study looking at post-operative wound complications in patients undergoing bilateral breast reduction. Not validated. Recent quitters defined as smoke free less than 4 weeks before surgery. No significant difference in complications between the two groups (S-3)
Chan 2011, Malaysia Study (Survey)	Questionnaire administered to 267 paediatric ward nurses, 2% smoke, 66% do not document parent's smoking status, ½ not aware of any smokers clinics, training needed (S-1)
Chang 1995. USA Study (Pre-post)	Pulmonary physicians, chart reminders (bright stickers) improved recording of smoking stats from 33% to 83%, counselling 6-12%. Once identified, smokers almost always advised (S-3)
Cohen 1989, USA Study (RCT)	Physicians and their panel of patients were randomised to either training (advice, QD, FU check), Training and prompt (chart reminder), training and provision of NRT to patient or training, prompt and NRT. Training lasted 1 hour. PP at 12 months and CO validated. Prompted doctors were more likely to advise to quit (66% vs. 27%) and ask to set a QD (14% vs. 3%). 12 month quit rates were significantly higher for the prompted groups (7.9% vs. 1.5%) (S-3)
Cornuz 2002, Switzerland Study (RCT)	RCT looking at the efficacy of training residents in smoking cessation counselling (2.5 days training) on change in practice and abstinence rates. 1 year PP significantly increased in the intervention group (13% vs. 5%) (S-3)
Foland 2000, USA Discussion	MULTIFIT cardiac rehab program that included a component on smoking: physician advice, nurse counselling session, and telephone FU. 50%-60% quitters at 1 year (Seems similar to notreatment rates) (D-2)
Freund 2009a, Australia Study (RCT)	Four hospitals quasi-randomised. The intervention group (broad strategy involving: linking to existing practice; training; prompts and reminders; monitoring; management support): was more likely to prescribe NRT (16% vs. 4%), give out self-help booklets (11% vs. 2%), record of session (13 vs. 3). More patients than staff reported interventions (S-3)

Review 3: Barriers & facilitators for smoking cessation interventions in acute & maternity services

Freund, 2009b, Australia Study (Meta- analysis)	Meta analysis of effectiveness of interventions to increase smoking cessation care provision in hospitals. Included 25 studies but many lacked control arm and most included a multipronged approach. There was a 17% increase in the proportion of patients that were assisted to quit in the intervention vs. control groups (pooled risk difference = 16.6 95% CI: 4.9-28.3). There was no significant effect on assessment of smoking status, advice to quit or offer of NRT (S-3)
Garret-Symanski 2005, USA Study (Service audit)	421 smokers were seen by an inpatient smoking cessation counsellor, 129 contacted 1-6M later, 68 abstinent. (conference abstract) (S-1)
Garrett- Szymanski 2006, USA Study (Service audit)	Nurse-managers compiled daily roster –identified only ¼ of smokers (compared to room-by-room assessment by nursing students). A smoking query as mandatory field on hospitals electronic admission screen, got 90%. (S-3)
Geller 2011, USA Study (Survey)	888 paediatric nurses surveyed. 43% asked about household smokers, 25% advised to quit, 6% assisted with quit plan. 3% arranged FU. Asked if hospital admission assessment included it (S-2)
Glassman 2000, USA Study (Retrospective)	Retrospective study looking at post-operative wound complications in patients undergoing posterior instrumental infusion. Not validated. Recent quitters defined as smoke free up to 1 month before surgery. No significant difference in complications between the two groups (S-3)
Goldstein 1999, USA Discussion (Commentary)	Comment on Rigotti et al. 1999, NRT in hospitals underused, barriers: absence on inpatient formulary, lack of chart reminders, staff training (D-2)
Gomm 2002, Australia Study (Survey)	127 nurses completed a questionnaire. Most not confident about assisting patients to quit, though ½ thought it within their role (S-2)
Good 2004, USA	Nurses working in primary care were mailed a questionnaire. 51% reported documenting patients tobacco use, 35% provided

Review 3: Barriers & facilitators for smoking cessation interventions in acute & maternity services

Study (Survey)	brief advice and 23% recommended NRT. Barriers were disinterested patients, little time, skills and knowledge. Nurses with advance nursing qualifications were more likely to feel confident about their smoking compared to those with less education (S-3)
Gosselin 2011, USA Study (RCT)	Quazi-experimental; 1 hour staff training on smoking cessation counselling and pharmacotherapy given, 112 patients contacted at 1M. Results found more patients of trained nurses reported asked, advised, prescribed, and FU. No effect on quit attempts or quit rates (S-2)
Groth 2009, USA Study (Retrospective)	Retrospective study looking at all post-operative complications in patients undergoing pulmonary resection. Not validated. Recent quitters defined as smoke free up to 1 month before surgery. No significant difference in complications between the groups (S-3)
Haile 2002, Australia Study (Pilot)	Examined the effect of a computerised screening and counselling tool in 234 patients attending a surgical preadmission clinic. Tool detected 56 smokers who went on to complete the interactive tailored (based on stage of change) cessation component. 37 could be contacted at 9 months and 22 reported stopping smoking prior to surgery. It was low cost (AUD 10,000 to develop) and highly acceptable (S-2)
Hawkshaw 2005, Australia Study (Service audit)	Audit of NRT use. Results show that whilst 80% of records had information about smoking status, few (6.3%) had evidence that NRT was provided. Most patients who were prescribed NRT were also given a prescription for more on discharge. Cite lack of knowledge and systems as barriers (S-2)
Heath 2007, USA Study (Survey)	Pre-post (12 months apart) survey to examine the effect of a 2-day training the trainer programme to increase smoking cessation knowledge of nurse educators. Training increased the proportion of nurse educators who dedicated at least 3 hours to tobacco education in their classes (22.2% to 74.1%, p<0.01) (S-2)
Hill 2008, UK Study (Pre-post)	Pre-post intervention (intensive training on smoking cessation delivered to nurses on respiratory, cardiology, and endocrinology wards). Training improved screening and provision of advice (pre: 31% and post: 88% of smokers received smoking cessation advice). (S-3)

Review 3: Barriers & facilitators for smoking cessation interventions in acute & maternity services

Hodgson 2011, UK Study (Service audit)	Audit of 118 consecutive medical patients showed that only 1/25 current smokers' received advice. An educational programme was introduced as well as several foundation trainees were employed as smoking champions. Following this intervention documentation of smoking history increased from 0% to 68%. Prior to intervention 7 smokers on the respiratory ward were referred to treatment over a 6-month period. Post intervention this increased to 77 patients. 82% of those referred to cessation services were abstinent at 4-weeks (S-3)
Hopkinson 2011, UK Study (Service audit)	Implementation of a COPD discharge care bundle that included an offer of smoking cessation (referral). Utilised training that was provided on the ward in a 'drop in' way. Significant increase in compliance with offering smoking cessation referral (18.2% to 100%), although 11/24 smokers declined the offer. There was also a downward trend in readmission rates, although not significant and cannot be attributed only to the smoking cessation training (S-3)
Houghton 2008, USA Study (Survey)	439 (response rate 44%) certified registered nurse anaesthetists surveyed regarding their smoking cessation practice and attitudes. Most report screening for tobacco use, and think that advice to quit is important but few actually do this. Fewer offer treatment. Barriers included lacked time, lack of training (S-2)
Hurt 1995, USA Study (Pre-post)	Pre-post study that showed that having a smoking cessation intervention study that was conducted in a drug and alcohol service changed beliefs of staff members (S-1)
Hussain 1993, Wales Study (Survey)	Measured smoking prevalence and attitudes towards smoking in hospital staff. 5% of doctors and 20% of nurses smoked. 38% of respondents favoured hospital-wide smoking ban, 90% favoured ban in wards and labs.40% of smokers wanted help to stop (S-1)
Hymowitz 2005, USA Study (Survey)	Baseline survey of 1770 parents/caregivers of sick children who were taking part in a doctor training intervention study. 20% of parents reported smoking but only 10% of smokers reported that the doctor offered help to quit, and 25% reported that they were offered advice on stopping second hand smoke exposure (S-2)
Kannegaard, 2005, Denmark Study (Survey)	Report on staff smoking prevalence and attitudes. Follow-up and comparison to 1999 (unpublished study). Staff smoking prevalence decreased from 33% in 1999 to 26% in 2001. Current smokers less likely to accept cessation help. Fewer

Review 3: Barriers & facilitators for smoking cessation interventions in acute & maternity services

	concerned with passive smoke (S-1)
Katz 2008, USA Study (Survey)	Cross sectional survey of tobacco, alcohol, and drug use of patients (non-ICU) from two hospitals and their willingness to change. Prevalence of smoking was 70% in patients with at-risk drug and alcohol use compared to 24% in patients who did not use these substances. Most patients want to quit drug use (S-1)
Kloss 2011, USA Study (Service audit)	Brief training programme on how to provide smoking cessation counselling and referral was provided to ED doctors. Audit of hospital records 4-month pre- and post- training showed a significant increase in proportion of smokers counselled (1.4% to 4.5%, p<0.001) (S-3)
Koplan 2008, USA Study (Service audit)	Assessed the impact of adding a tobacco order template to the hospital admission system. Patients coded as 'smoker' prompted a drop-down menu of smoking cessation treatment and referral options. Audit of hospital records 4-month pre- and post- implementation of the tool showed that it was used in 42% of all admissions and resulted in a small but significant increase in the proportion of patients that were referred for counselling $(0.8-2.1\%)$ and had NRT charted $(1.6-2.5\%)$, p<0.001 for both changes (S-3)
Kotz 2008, Netherlands Study (Survey)	Survey of Dutch Respiratory Nurses' smoking cessation practice and attitudes before and after the introduction of a smoking cessation treatment protocol. In 2006, compared with 2000, nurses offered more intensive smoking cessation counselling to patients and 7/10 behaviour change techniques were being used by >94% of nurses. Low patient motivation was the most important perceived barrier for treatment (S-2)
Kuri 2005 Japan Study (RCT)	Retrospective study looking at post-operative wound complications in patients undergoing reconstructive head and neck surgery. Not validated. Recent quitters defined as smoke free up to 6 weeks before surgery. Beneficial effect seen in those who recently quit smoking compared to continuing to smoke (S-3)
Lancaster 2000, UK Discussion (Systematic	8 RCTs that focussed on training HCPs in smoking cessation (in range of activities training that included single session counselling, follow-up, NRT, self-help). Only one study included hospital physicians. Training had no effect on smoking cessation and professional practice. (D-3)

Review 3: Barriers & facilitators for smoking cessation interventions in acute & maternity services

review)	
Lindstrom 2008 Sweden Study (RCT)	RCT looking at all post-operative complications in patients undergoing hernia repair, laparoscopic cholecystectomy, hip and knee replacement. CO validated. Recent quitters defined as smoke free up to 3 weeks before surgery. No significant difference in complications between the groups (S-3)
Liu 2010, USA Study (Service audit)	US hospital with poor recording of smoking status, group formed with executive director, 1-2 hour training sessions in 5As, motivational interviewing and referrals. Barriers: time to ask, do and record, recording too many things already at admission. Each ward allocated advisor; admission nurse only records status and readiness to change, advisors do the rest. Recording of smoking status and record of intervention improved to some 90%. Effect on cessation not known (S-3)
Longo 2001, USA Study (Service audit)	Compared employees in smoke-free hospitals with groups in non-smoke-free workplaces. Bans led to quitting (though smokers may have avoided second survey or misreport) (S-2)
Malek 2007, Australia Study (Survey)	An Australian hospital's records surveyed for 100 consecutive patients, 84 had status recorded, there were some recording and coding errors (S-1)
May 2008, Australia Study (Qualitative)	Acute cardiac care, NRT not used, 13 staff members interviewed on NRT. Barriers: Cost, safety, lack of knowledge. Also not on the formulary (S-2)
McCarty 2001, USA Study (Survey)	397 nurses filled in a questionnaire. 59% thought quit advice is their obligation. Attitudes correlated with self-reported practice (S-2)
McDaniel 1999, USA Study (Service audit)	Memos displayed on wards to prompt referrals – 1/29 referred; put in charts – 18/52 referred, when prompts removed, referral dropped again. Barriers to referring: did not remember, too busy, patient not interested, patient too sick (Paper does not show what the chart reminder looked like) (S-3)
Mochizuki 1996, UK	621 students completed a questionnaire, most thought they do not have authority to advise patients on smoking (years 1-5

Review 3: Barriers & facilitators for smoking cessation interventions in acute & maternity services

Study (Survey)	included). 23% Males and 16% Females smoked (S-1)
Moller 2002, USA Study (RCT)	RCT looking at all post-operative complications in patients undergoing elective hip and knee alloplasty. CO validated. Recent quitters defined as smoke free up to 8 weeks before surgery. No significant difference in complications between the two groups (S-3)
Montner 1994, USA Study (Pre-post)	34 doctors had 2h training on health effects of smoking, counselling, and relapse prevention. Training improved self-reported attitudes, beliefs, knowledge and usual practice (evaluation items not included) (S-1)
Myers 2011, UK Study (Meta- analysis)	Nine RCTs looking at post-operative complications in continued and recently quit smokers (within 8 weeks of surgery). One study found a beneficial effect of recent quitting and none identified any detrimental effect (S-3)
Naudziunas 2005, Lithuania Study (Survey)	56 CVD patients answered a questionnaire regarding advice from their doctors. Results discussed with doctors. A subsequent cohort of patients (n=64) were surveyed, doctors now more often discussed smoking, diet, BP and cholesterol (S-2)
Nicholson 2000, USA Study (Survey)	Sticker prompts were introduced on charts in 4 hospitals. 682 patients answered a questionnaire and their charts reviewed. 71% said they were counselled, only 46% charts showed it (S-2)
O'Donovan 2009, Ireland Study (Qualitative)	430 nurses, 21% smoked. Psychiatric (47%) and coronary nurses (34%) smoked more. 14% trained in smoking cessation, lack of time and training barriers to giving advice (S-2)
Olive 1996, USA Study (Survey)	2,700 staff of 2 hospitals answered a questionnaire, only one reported smoking less at work, but 8-9% quit. Smoking bans in hospital may increase staff smoking (S-1)
Palonen 2006, USA Study (Survey)	70 doctors, 659 patient surveys and 761 chart reviews. Advice to quit was 66% in records but only 52% in patient surveys (discordance both ways in different studies) (S-2)
Passera 2010, New Zealand	Cardiac nurses in a hospital advise patients using ABC approach to smoking cessation (D-1)

Review 3: Barriers & facilitators for smoking cessation interventions in acute & maternity services

Discussion	
Patient Education Management 2005, USA	Nurses who smoke feel awkward, take more breaks, and are less likely to intervene with smokers. 16% of nurses in US smoke (no reference for this) (D-2)
Discussion	
Power 1992, UK Study (Prospective)	60 outpatients received advice and CO feedback (N=40) or usual care (N=20), this had no effect. (S-1)
Prathiba 1998, UK Study (Prospective)	663 patients received intensive treatment, 12M validated quit rate 21%. Estimated quit rate with physician advice only – 7.5%, cost per life year saved circa £400. Good investment (S-2)
Reid 2010, Canada Study (Service audit)	Implementation of 5As monitored, 6M quit rate up from 18% to 29% (S-1)
Rigotti 1999, USA Study (Prospective)	Prospective observational study within a randomized smoking-intervention trial. Inpatient pharmacy records of nicotine patch or gum use (n=650). Only 34 of 650 smokers (5.2%) received NRT during their hospital stay. NRT was more likely to be prescribed to patients with nicotine withdrawal (OR 2.23; 95% CI: 1.01, 4.90), a higher daily cigarette consumption (OR 1.04; 95% CI: 1.01, 1.06), and a longer hospitalization (OR 1.05; 95% CI: 1.00, 1.10) (S-2).
Sarna 2001, USA Study (Survey)	Survey sent to 4,000 oncology nurses (1508 responded). A subsample of 858 nurses with 'high' or 'low' barriers to delivering smoking cessation. High barriers group were more likely to be never or current smokers. They were also more likely to have less confidence and feel that they are harming their relationship with patients. Low patient motivation was the most commonly cited barrier. Others included lack of skill and knowledge (S-1)

Review 3: Barriers & facilitators for smoking cessation interventions in acute & maternity services

Schofield 1995,	515 doctors from two hospitals. One hospital implemented a
Australia	mail out of cessation advice to patients who were recorded as
0, 1	smokers, the other did not. Half of all doctors were surveyed
Study	pre-implementation and the other half post-implementation. Most
(Prospective)	(71%) doctors usually advise on the risks of smoking, less (21%)
	give advice to quit, and less refer to cessation services (5%) or
	prescribe NRT (1%). Doctors in the control hospital were more
	likely to report never giving advice on how to quit (p<0.05).
	Physicians were significantly more likely than surgeons to
	encourage patients to quit (p<0.0001). The mail out had no
	effect on advice from doctors (there was a concern that it might
	decrease the frequency at which doctors advise patients) (S-3)
Cabatiald 1000	Investigated assurably of desumentation of smalling status by
Schofield 1999, Australia	Investigated accuracy of documentation of smoking status by
Australia	administration staff. Only 63% of patients with urinary cotinine indicative of current smoking were actually recorded as a
Study (Service	smoker by admin staff. However clinical staff usually corrected
audit)	this. Relying on administrative staff to assess smoking status
	may not be ideal (S-3)
Segaar 2007,	Survey of 206 cardiology nurses to assess application of a
Netherlands	smoking cessation protocol. 94 nurses did not fully apply the
Study (Survey)	intervention outlined in the protocol. Most nurses (80%)
Clady (Carvey)	assessed smoking status, 70% discussed reasons to quit, and
	60% discussed options for quitting. The older and more
	experienced nurses were more likely to implement all steps.
	Lack of skills was cited as a common barrier. Having a smoking
	room on the ward also undermined efforts (S-3)
Slater 2006, UK	HCPs who smoke less likely to engage in stop-smoking advice
Study (Survey)	(S-2)
Study (Survey)	
Stillman 1990,	Smoke-free (S-1)
USA	
Ctudy (Comment)	
Study (Survey)	
Thompson, 2006,	45 smokers (in CCU or general medical unit) randomised to
USA	standard education; standard education + intensive inpatient
0, 1 (0.07)	intervention; the latter with additional monthly phone calls. All
Study (RCT)	were offered NRT. Barriers were: low enrolment; a need for
	dedicated nurses to deliver the intervention; short hospital stays

Review 3: Barriers & facilitators for smoking cessation interventions in acute & maternity services

	and patients leaving wards for other interventions meant that the intervention was difficult to deliver; inconsistent NRT prescribing. (S-2)
Thy 2007, Norway Study (Survey)	784 out of 1025 hospital doctors responded to a survey on helping their patients quit smoking. Lack of time, knowledge and skills were the most commonly cited barriers. 28% said that it was not their job to do this and 32% said that it was not worth the effort (S-2)
Uzuner 2008, USA Study (Service audit)	Investigated electronic tools for coding smoking status documented in discharge summaries. Showed that discharge summaries express smoking status in a limited number of ways and therefore should be easy for electronic tools to collect these data (S-3)
Vaughn 2002, USA Study (Survey)	Explored the relationship between organisation factors and doctors adherence to smoking cessation guidelines. 94% give advice to stop, 86% explain health risks, 57% refer patients to a cessation programme, 22% give written information, 16% write a prescription for NRT. Facilitators: leadership support, educational mechanisms, monitoring and feedback, better knowledge of guidelines. Barriers: time to intervene, restriction of smoking cessation medicines (S-2)
Vega 2010, NZ Study (Service audit)	Audit of NRT prescribing in hospital pre- and post training doctors. A 45-minute training session on how to prescribe NRT changed practice (a four fold increase in units of NRT prescribed) (S-3)
Vitavasiri 2010, Thailand Study (Survey)	Survey of hospitals following decision to have 100% smokefree hospitals. Facilitators included public display of non-smoking policy, arrangement of anti-smoking related activities, cessation services (staff cessation, identification of smokers, cessation clinics, research). Barriers: low support for policy, no penalty for smokers, low awareness of risks and treatment, lack of knowledge and skills of staff (S-2)
Vokes 2006, USA Study (Qualitative)	Descriptive analysis of audiotapes from 871 doctor-patient interactions in an emergency department. All patients were women and non-emergencies. 484 (56%) were screened for smoking, 56% of the 156 smokers were given advice to quit and

Review 3: Barriers & facilitators for smoking cessation interventions in acute & maternity services

	13% were referred for treatment. Screening was more likely in urban compared to suburban centres and more likely to occur if the person was presenting with a smoking related disease (S-3)
Von Garnier 2008, Switzerland Study (Survey)	314 outpatients contacted by phone with 24 hours post-appointment. Asked about advice from doctors. 81% asked about smoking, 28% received advice on risks, 10% got advice to quit, and 9% offered help to quit (S-3)
Von Garnier 2010, Switzerland Study (Survey)	Following on from 2008 study. Showed an improvement on training doctors. Doctors received half day training on smoking cessation counselling (motivational interviewing and the 5As and 5Rs approach). 272 outpatients contacted by phone with 24 hours post-appointment. 82% asked, 46% received advice on risks, 32% got advice to quit, and 23% offered help to quit (S-3)
Walker 2009, UK Study (Prospective)	25 orthopaedic patients advised to quit, then recommended to see GP for further help, pre-operatively. 16 stopped pre-surgery. 12 not smoking at 1 year. Self-report (S-1)
Walsh 2007, USA Study (Survey)	36 doctors/students, post-training felt more likely to Ask, Advise, Assist, had some improved smoking cessation knowledge (S-1)
Wang 1994, Taiwan Study (RCT)	27 physicians randomised to receive one of 3 conditions: training (2 lessons), poster reminder to give advice, or usual care. Self reported abstinence at 6 months was significantly higher in the trained group (28.6% vs 4.3%). Combination of primary physicians and internists.(Residents and physicians in family medicine – setting not reported) (S-1)
Ward 2002, USA Study (Survey)	879 ambulatory care physicians filled out Q. 62% received no training on smoking cessation guidelines; 44% unfamiliar with them. 93% always/usually suggest smoking cessation; 57% always/usually refer to specialist service (usually at hospital); 16% felt smokers greatly/very greatly receptive to advice; 30% did FU's about ½ the time (S-1)
Ward 2002 USA Study (Survey)	Evaluated the effect of the AHCPR smoking cessation guideline on provider practices with smokers and on patient smoking rates. Patient survey and chart review data from 138 Veterans Administration (VA) acute care medical centres. There was a significant increase in the percentage of patients in the VA who

Review 3: Barriers & facilitators for smoking cessation interventions in acute & maternity services

	were counselled about smoking and a significant decrease in the percentage of patients who smoke. (S-2)
Ward, 2003, USA Study (Survey)	Evaluated the effect of smoking cessation guidelines on practice via patient survey and audit of charts between 1996 and 1998. Chart audit showed a significant increase in screening of tobacco use (61%-95%; p=0.0001) and counselling (p<0001). Patient survey also showed that smokers were more likely to be counselled in 1998 (79%) than in 1996 (76%), p=0.0001 (S-3)
Warner 1984, USA Study (Retrospective)	Retrospective study looking at post-operative pulmonary complications in patients undergoing coronary artery bypass grafting (CABG). Not validated. Recent quitters defined as smoke free up to 8 weeks before surgery. No significant difference in complications between the two groups (S-3)
Warner 1989, USA Study (Retrospective)	Retrospective study looking at post-operative pulmonary complications in patients undergoing coronary artery bypass grafting (CABG). Urinary cotinine validated. Recent quitters defined as smoke free up to 8 weeks before surgery. No significant difference in complications between the two groups (S-3)
Warner 2004, USA Study (Survey)	328 anaesthesiologists (ANs), 299 surgeons (SGNs) surveyed. ~90% ANs and SGNs asked smoking status. 85% ANs and 40% SGN never/rarely provide help or refer. Barriers: interventions thought ineffective, time, lack of knowledge (S-2)
Warner 2008, USA Study (Qualitative)	19 surgical patients, 10 surgeons interviewed. Patients want more input from surgeons, knew little about quitlines but willing to call them. Most surgeons knew about quitlines, knew nothing else about them, but were willing to refer. Want max 30 mins training on them (S-2)
Warner 2009, USA Study (Survey)	14 anaesthesiology practices. 97 Anaesthesiology staff were surveyed. Post training, 87% Ask patients, 56% advise, 41% refer, 23% strongly agree/agree not enough time for AAR (S-1)
Warner 2011, USA Study (RCT)	300 pre-surgery patients randomised to quitline referral or 5As. 29/149 referral group had at least one quitline call; 0/151 control. No diff in self-report continuous abstinence at 1 or 3 months. No difference in NRT use, usefulness of advice from surgery doc.

Review 3: Barriers & facilitators for smoking cessation interventions in acute & maternity services

	79% of quitline contacts made post-op (S-3)
Watts 2011, NZ Study (Service audit)	Conference Abstract. CCU Nurses encouraged to do ~3As, to become 'quit nurse'. Over two years, Ask/Advise up to ~100%, assist/refer ~50%. 'Quit nurses' went from 6 to 12 (S-1)
Whyte 2006, UK Study (Qualitative)	12 nurses interviewed/patient interactions taped. Smoking discussed, rarely acted on, training needed. (S-1)
Wicentowski 2008, USA Study (Service audit)	Algorithm to identify smoking status using info from discharge chart missing smoking info was 50-90% precise (S-1)
Wilber 2011, USA Study (Service audit)	Conference abstract. 800 nurses/docs. 24% had training, 75% usually/always took smoke stat, 28% spent 3/more mins on advice. ~70% likely/very likely to give leaflet/phone number. 15% un/very unlikely to give meds/refer (S-2)
Willaing 2004, Denmark Study (Survey)	Of 1429 HCPs, 30% smoked, 26% ex-smokers. 2.4% had received smoking training. Smokers underestimate health risk, less likely to give advice. Lower self-confidence in skills=less frequent advice (stats unclear though) (S-2)
Willett 2009, USA Study (Service audit)	Staff at 43 hospitals, marketing at HCPs, and 9000 community staff trained to fax refer. Referrals/month went from 68 to 412 (1/3 from hospitals). Less than ¼ enrolled, 60% unreachable (S-2)
Williams 2005, USA Study (Service audit)	76 staff from hospitals with high rankings for smoking counselling compared to 37 staff from low ranked hospitals (113 hospitals total). High ranked hospitals were more likely to take smoking status, prescribe, refer, document things. No differences in barriers to providing counselling (S-1)
Wilson 1998, Canada Study (RCT)	83 family physicians randomised to receive either normal care, NRT and advice or NRT plus training (use of gum, 1-6 FU visits and QD). There were significant differences in sustained abstinence rates at 1 year (8.8% (I) vs 6.1% and 4.4%) between arms but not for 1 year PP (8.8% (I) vs. 6.1% vs 4.4%). Training (85%) and gum (70%) groups more likely to mention smoking

Review 3: Barriers & facilitators for smoking cessation interventions in acute & maternity services

	that usual care group (31%). Training group more likely to ask for a QD and arrange FU. Training (63%) and gum group (59%) more likely to suggest using gum than usual care group (9%) (S-2)
Wolfenden 2005, Australia Study (RCT)	Pre-operative patients were randomly assigned to an experimental group (EG; n=124) or usual cessation care group (UC; n=86). The EG intervention included the use of opinion leaders, consensus processes, computer-delivered cessation care, computer-generated prompts for care provision by clinic staff, staff training, and performance feedback. EG patients were significantly more likely than UC patients to report receiving brief advice by nursing (79% vs. 47%; P < 0.01) and anaesthetic (60% vs. 39%; P < 0.01) staff. EG patients who were nicotine dependent were also more likely to be offered preoperative nicotine replacement therapy (NRT) (82% vs. 8%; P < 0.01) and be prescribed postoperative NRT (86% vs. 0%; P < 0.01). The EG intervention was found to be acceptable by staff (S-2)
Wolfenden 2007, Australia Study (Survey)	1004 surgery patients self-assessed smoking via touchscreen computer. Patients and staff found this acceptable (S-1)
Wolfenden 2008, Australia Study (Survey)	Part of larger (unpublished) study. 23 of 67 pre-op smokers in fax referral group received call from quitline. Most patients thought quitline useful. 2 of 4 nurses felt referral too time-consuming. Cost of referral US\$2 (S-3)
Wolfenden 2009, Australia Discussion (Commentary)	Comment on previous studies, how they address barriers: lack of organisational support, perceived patient objection, lack of systems to identify smokers, lack of staff time and skill, perceived inability to change care practices, perceived lack of efficacy of cessation care and cost of providing care (D-1)
Xiao 2011, China Study (Service audit)	Implementing smoke-free in 41 hospitals in China, led to reduction in staff smoking, outside smoking areas helped, organisational change needed chief executives involved (S-1)
Zhang 2005, USA Study (Service audit)	38 hospitals to improve post-MI care, computerised data feedback, performance improvement teams, use of aspirin, beta-blockers etc. improved, stop-smoking advice increased from 35% to 81% (S-1)

Appendix 3 – Summary of Studies Included in Chapter 2

The table below summarises the studies included in Chapter 2.

Author	Summary
Abatemarco 2007, USA Study (Survey)	196 MWs responded to a clinical practice survey. 99% ask about smoking and advise to quit, 44% set TQD, 36% advise on meds, 24% offer FU, 38% refer, 75% check tobacco use at each visit. 11% smoke themselves, 21% had cessation training, 81% would want it. Barriers: 81% patients resistance, 78% lack of patient interest, 73% competing priorities, 73% lack of training, 63% lack of resources for referral, 49% lack of time (S-3)
Abrahamsson 2005, Sweden Study (Qualitative)	24 MWs interviewed, MW's experience described as 'avoiding', 'informing', 'friend-making', and 'co-operating'. Authors agenda is to move MWs role from expert advice to counselling mode to 'enable' and 'give the space to grow' (S-1)
Albrecht 2011, USA Study (Retrospective)	5A staff training programme, 144 smokers recruited, 78 participated (unclear), 22 'able to abstain for at least part of the evaluation period'. Of 326 smokers, 202 received cessation information, and 144 were willing to take part in the programme (S-1)
Aquilino 2003, USA Study (Qualitative)	Focus groups with 25 Women, Infants, and Children clinic staff (mix of nurses, dieticians, social workers). Relevant factors: time, priorities, approach to clients, training. Barriers: Not knowing if brief interventions work, booklets for clients, no mechanism to track outcome. Includes quotable staff quotes and details (S-2)
Bakker 2003, Netherland Study (Prospective)	118 MWs given intervention manual, card with 7 steps, videos for clients, and training or not (not randomised), about half filled in follow-up questionnaire, clients also. MWs reported they provide interventions a lot, less according to clients. (Unpublished outcome study showed short-term but no long-term effect of MW intervention on women, no effect on partners) (S-1)
Bakker 2005, Netherlands	237 MW filled in questionnaire. More active MW believe in the efficacy of their advice more (S-1)

Review 3: Barriers & facilitators for smoking cessation interventions in acute & maternity services

Study (Survey)	
Battersby 2003, UK Study (Service audit)	Doncaster service employs 2 specialists (MWs) and trains all MWs to refer. 150 quit in a year - an example of good practice (S-3)
Beenstock 2012, UK Study (Survey)	Midwives sent a survey to complete on implementation difficulties of NICE recommendations to ask, refer, advise and validate pregnant smokers. Midwives were not positive about the consequences of their actions on smoking cessation. Only 19% of respondents agreed that discussion of smoking with pregnant women was not usually perceived as nagging. Midwives also reported lack of resources to provide SC (S-1)
Bishop 1998, Australia Study (Qualitative)	Staff (unclear if specifically MWs) believe that counseling is not very successful, they lack skills, and have little time. Little structural support and unclear public health messages (S-2)
Bryce 2009, UK Study (Prospective)	Development, implementation and evaluation of an intervention to help young pregnant smokers. MWs willing to refer. Of 152 eligible clients referred within the 16-month period, 79 (52%) joined CATCH. Of those who joined, 18 (22.8%) were self-reported non-smokers at 3 months, of whom 16 (20.3%) were validated as non-smokers using carbon monoxide monitoring. Thirteen (16.5%) clients reported being smoke free at 12 months, of whom 10 (12.7%) were validated as non-smokers at 12 months (S-3).
Bull 2007, UK Study (Qualitative)	Two focus groups with MWs and HVs, felt women have reasons to smoke, need to be ready to quit and have multidisciplinary team to help. Not sure what works, lack of feedback, not sure about NRT, not clear if training needed (S-1)
Cooke 1996, Australia Study (Survey)	425 MWs responded to a questionnaire. Most provided brief advice occasionally, but not more intensive counselling and setting TQD. Barriers: Lack of policies, time, and ability to counsel (S-3)
Cooke 1998, Australia	203 MWs and doctors filled in a questionnaire. Most do not do much, lack of specific procedures, materials, time, training. Pessimism about effectiveness (S-3)

Review 3: Barriers & facilitators for smoking cessation interventions in acute & maternity services

Study (Survey)	
Cooke 1999, Australia Study (RCT)	23 clinics (12 and 11) randomised, simple (mail out) or intensive (personal training) dissemination of 'Fresh Start'. 7 and 9 clinics adopted the programme (S-2)
Cooke 2000, Australia Study (RCT)	Same study as above, managers listed barriers: negative client reaction; insufficient time; lack of support from colleagues; inability to provide follow-up to clients; staff turnover; poor access and storage of materials (S-2)
Groner 2005, USA Study (Service audit)	Seven home-health nurses (USA equivalent of health visitors) received 4h training, plus two sets of 2h booster session, in CBT-based relapse prevention for new mothers. Intervention delivered over four sessions (hospital, home, and phone contacts) during first two months post-partum. Of 121 mothers enrolled, 2/3 received at least one home visit; 85% recalled discussing smoking, ¾ had positive feelings about discussing smoking and only 4% had negative feelings. 43% felt the intervention was helpful. Four of the seven nurses believed patients were receptive to advice. No cessation data. (S-3)
Hartmann 2007, USA Study (Survey)	Survey of 844 (74% response rate) maternity care providers to assess the implementation of the 5As and barriers. The majority ask and advise, but less assess, assist and arrange. Most (71%) reported lack of time as a barrier, lack of patient interest (68%) and limited effectiveness (39%). Having a counseling resource was associated with better implementation of the 5As (S-2)
Hassel 2007, Germany Discussion (Systematic review)	A review on MI training – no useable information.
Herberts 2012, UK Study (Qualitative)	Three focus groups of 15 MWs from 2 acute NHS trusts in London, and 10 semi structured interviews with pregnant smokers. MWs report barriers that include: time, relationship with patient, and see smoking as the least of women's worries. Pregnant women perceive a feeling of 'hardship' (it's not fair to have to give up). However they expect to be asked about smoking. MWs assume that if women are still smoking they won't want to quit. Half of pregnant women said that had not

Review 3: Barriers & facilitators for smoking cessation interventions in acute & maternity services

	received consistent or sufficient information from their MW. MWs assume that they know the risks. Women want to know the "proper truth". Felt that an increase on visual information on the risks might encourage women to quit (S-3)
Herzig 2006, USA Study (Qualitative)	Focus groups of 49 O&G consultants and MWs to investigate methods of addressing alcohol use, drug use, smoking and domestic violence. Showed that maternity care providers found it easier to discuss smoking than the other issues (S-1)
Hyndman 2005, Canada Study (RCT)	138 nurses who provided routine pregnancy and post-partum care recruited from two hospitals. Hospitals were randomised to an intervention that aimed to increase adherence to clinical guidelines (academic detailing visits plus self-study package) or usual care. Multiple regression analysis showed that the intervention significantly enhanced adherence to practice guidelines (p<0.001) (S-3)
Jones 2012, UK Discussion	Core SSS is used rather than dedicated pregnancy advisors. Midwives refer pregnant smokers and specialist advisors contact clients twice by telephone, and send a letter if there is no response. Clients are fast tracked into an appointment to allow for the longest cessation period during their pregnancy. Ongoing 'maintenance' support, experience in the field suggests that very few clients attend follow-up appointments. Routine home visits by dedicated stop-smoking advisors are an expensive provision, unprecedented in behaviour change interventions, but they can enhance service reach (D-3).
Jordan 2006, USA Study (Survey)	125 O&G consultants (50% response rate) surveyed to assess perceptions and use of the 5As. Most always ask at each visit (62%) and advise (66%), fewer assess (42%) assist (29%) and arrange (6%). Barriers cited include lack of time, not knowing where to refer, pregnant smokers not responsive to suggestions, lack of reimbursement, previous failures, low confidence in ability to help, fear of offending women (S-2)
Lee 2006, UK Study (Survey)	Survey conducted on identifying examples of good practice in pregnancy services. Targeted services with the highest successes and found that they only had minimal genuine treatment in place. Three beacon service shared similar ingredients seen as necessary for such a service; training, NRT and multi session intervention (S-3)

Review 3: Barriers & facilitators for smoking cessation interventions in acute & maternity services

Lin 2003, USA Study (Service audit)	Training staff in brief counselling led to better records but no effect on smoking among patients. There was a reduction in self-reported cigs/day. Pre-post comparison (S-no rating as limited information given)
Mantzari 2012, UK Study (Qualitative)	36 women involved in an incentives study were interviewed about their experience. Those incentivised used the SSS more often, were motivated by regular contact and feedback (being monitored). Non-incentivised women reported difficulty in getting NRT, which had a detrimental effect on their quit rates. Incentives seen as added bonus rather than the reason for quitting (S-3)
McGowan 2010, UK Study (Survey)	Glasgow pregnancy service, all women CO, smokers referred on opt-out basis for specialist treatment (NRT, phones and 2 visits to clinic). CO difficult for MWs (35% done), fine for auxiliary nurses (89% done). Of some 12,000 pregnant women, 1936 smokers referred, 386 (20%) attended, 370 set TQD and 117 (32%) quit at 4 weeks (S-3)
Owen 2001, UK Study (Survey)	Assessed the use of saliva cotinine in pregnant women (N = 1009). Saliva cotinines revealed under-reporting among pregnant women by about 3% (S-3).
Shipton 2009,	Among a random sample of 3,475 pregnant Scottish women, 839 declared that they were smokers. The analysis of serum
UK	cotinine showed that 1,046 women were in fact smokers, i.e.
Study	19.8% of smokers did not admit that they smoke (S-3).
(Retrospective)	
Taylor 2001, UK	An evaluation of the UK pregnancy service which showed no
Study (Survey)	difference in efficacy of smoking cessation specialists who had or had not got a background in midwifery (S-3)

Review 3: Barriers & facilitators for smoking cessation interventions in acute & maternity services

Valanis 2003, USA Study (Prospective)	Research derived smoking cessation intervention (STORK programme) in prenatal clinics, inpatient post-partum services, and paediatric services. Intervention was based on SOC and MI (but encouraged cutting down for those who did not want or were unwilling to quit). Involved screening, advice to quit, and documenting what cessation support was provided and/or used. Clinicians were assisted by booking forms that contained smoking specific fields and assessment and counseling forms. Audit and feedback was also in place to promote clinicians to act. The intervention increased advice to quit from 83% to 94%, which was sustained over the 3-year study period. Smoking brochures were the most frequently used intervention. Advice to quit was less frequent in the paediatric/post-natal setting (increased from 44% to 61%). The offer of cessation support was less frequent than screening. Documentation was a problem. Barriers: staff low self-efficacy, concerns about patient response, time, lack of conviction that the intervention was effective. (S-3)
Van Berkel 1999, Netherlands Study (Qualitative)	569 of 4863 consecutive patients with CVD were interviews 1.6 years after discharge. Smoking status was documented in 82% of patients. Documentation was more common in certain groups (e.g. males, those booked for bypass surgery). 57% received advice to quit. 59% of smokers surveyed at follow-up had quit (S-3)
Velasquez 2000, USA Study (Survey)	Assessed the training and implementation issues associated with a brief MI intervention delivered by nurses, social workers, and case managers who provide pre-natal care. One of the main barriers was HCPs who did not embrace the interventions. The authors suggest that it may be better to train only those who are interested. Other barriers included limited follow-up of trainees, organisational factors and competing priorities (S-2)
Wall 1995, USA Study (RCT)	49 paediatric practices (128 practitioners) randomised to give either minimal (written information in hospital about passive smoking and advice to quit) or extended (minimal intervention plus brief oral (two minutes) and written advice at 2 week, 2, 4, and 6 month routine 'well baby' visits) intervention. Extended group practitioners received 45 minutes training in smoking cessation. Mothers in extended intervention more likely to receive more materials and advice. 2,901 mothers enrolled. In the extended group, self-reported quitting at 6m was higher

Review 3: Barriers & facilitators for smoking cessation interventions in acute & maternity services

	(4.7% v 2.1%), and relapse rates in recent quitters at enrolment were lower (53% v 63%). (S-3)
Walsh 1996, Australia Study (Prospective)	Of 204 MW-identified non-smokers, 166 gave urine samples. 13 had cotinine levels >282nmol/l suggesting that they were smokers (S-2)
Whitworth 2009, UK Discussion Discussion (Systematic review)	Cochrane Review on pre-conception health promotion on pregnancy outcomes. Only one study reported smoking cessation outcome. Overall there was no effect of intervention (D-3)
Windsor 2000, USA Study (Survey)	Used an evaluation template developed and applied to 4 published studies on smoking cessation in pregnancy. The greater the number of patient contacts required, the more problems there were. Staff motivation, low pay, no time/space a problem in one study. Regular training helped in another study (S-2)
Winickoff 2010, USA Study (RCT)	101 smoking parents of newborns. Parents in the intervention group received the in-hospital counseling session, 94% had a fax sent to a smoking cessation provider, and 36 (75%) accepted quitline enrolment. Of 36 parents who were reached at 3-month follow-up self-reported 24-hour quit attempts were higher in the intervention group versus control group (64% vs 18%; P = .005), and cotinine-confirmed 7-day abstinence rates were non-significantly higher in the intervention group (9%) compared to control (3%) (S-3)
Wisborg 1998, Denmark Study (RCT)	Quasi-random trial. Training MW had no impact on cessation, v non-trained MW. No process variables (S-1)

Appendix 4 – Table of Excluded Studies

The table below brief summarises the reasons for exclusion of studies.

Anon (Kai Tiaki Nursing Journal) (2011)	Setting is not in the scope of the review
Bech (1999)	Not available in English
Bishop (1999)	Duplicate of previous paper
Cummings (1989a)	Setting is not in the scope of the review
Cummings (1989b)	Setting is not in the scope of the review
Hafstad (1995)	Not available in English
Hasuo (2004)	Not available in English
Heegard (2001)	Commentary
Houston 2010	Setting is not in the scope of the review
Jimonez Ruiz (1994)	Not available in English
Kottke (1998)	Setting is not in the scope of the review
Lennox (1998)	Setting is not in the scope of the review
McAlpine (2008)	Survey of smoking cessation in UK hospitals only
Sinclair (1998)	Setting is not in the scope of the review
Strecher (1991)	Setting is not in the scope of the review
Wolfenden (2008)	Setting is not in the scope of the review
Wagner (2002)	Not smoking specific

Appendix 5 – List Studies Unavailable

The full text papers of the following studies could not be retrieved.

Anonymous (2004)
Allaway (1996)
Campbell (1991)
Campbell (2003)
Cohen (1987)
Gadomski (2010)
Giovino (1990)
Glover (2008)
Goldstein (1992)
Gordon (2011)
Grizeau (1998)
Gyenes (2005)
Haire-Joshu (1995)
Helwig (1998)
Hennrikus (2001)
Hodson (2002)
Holmes (2001)
Johnson (2006)
Latts (2002)
Lazenbatt (1991)
Lindsay (1989)
McCarty (2000)

Review 3: Barriers & facilitators for smoking cessation interventions in acute & maternity services

McDaniel (2000)
Merrill (2010)
Miedinger (2011)
Morgan (2005)
Ragucci (2009)
Ripley-Moffitt (2010)
Shaughnessy (1999)
Shi (2011)
Stansby (2006)
Vial (2002)
Waller (1996)
Ward (2003)
Werrett (2005)
Wewers (1994)
Wewers (1997)
Whincup (1992)
Winstanley (2008)
Zahnd (1990)







SMOKING CESSATION IN MENTAL HEALTH SERVICES

Review 4: Effectiveness of Smoking cessation interventions in Mental health

PRODUCED BY: UK Centre for Tobacco Control Studies (UKCTCS,

http://www.ukctcs.org/)

REVIEW TEAM: Dr Jo Leonardi-Bee, UKCTCS, University of Nottingham

Leah Jayes, UKCTCS, University of Nottingham

Alison O'Mara-Eves, EPPI-Centre, Institute of Education, University of

London

Claire Stansfield, EPPI-Centre, Institute of Education, University of

London

Kate Gibson, EPPI-Centre, Institute of Education, University of London

Dr Elena Ratschen, UKCTCS, University of Nottingham

Professor Ann McNeill, UKCTCS, University of Nottingham

DATE: 30 November 2012

VERSION: Draft 5.0

November 2021: NICE guidelines PH45 (June 2013) and PH48 (November 2013) have been updated and replaced by NG209.

The recommendations labelled [2013] or [2013, amended 2021] in the updated guideline were based on these evidence reviews.

See www.nice.org.uk/guidance/NG209 for all the current recommendations and evidence reviews.

CONTENTS PAGE

Acknowledgements	4
Tables Page	5
Figures page	6
Executive summary	7
Background	7
Aim of the review	7
Questions of the review	7
Methods	8
Results	9
Evidence Statements	10
Discussion	25
Abbreviations used	29
Introduction and background	30
Significance of smoking for mental health	30
Smoking in mental health settings: systemic issues	30
Treatment of smoking patients with severe mental illness	31
Aim of the review	31
Research questions addressed	32
Methods	33
Inclusion and exclusion criteria	33
Search strategy	35
Title and abstract screening	37
Full text screening	38
Data extraction and quality assessment	39
Data synthesis	39
Results	42
Overview of results from search	42
Overview of systematic studies identified from the search	44
Overview of primary evidence studies included in the review	44
Quality assessment	45
Question 1a. How effective are smoking cessation interventions in help the population of interest?	
Behavioural therapy interventions	46

Contingency payments	61
Pharmacotherapies	63
Combination pharmacotherapies	92
Combination of behavioural therapies and pharmacotherapies	97
Combination of contingency payments and pharmacotherapies	103
Question 1b. How effective are interventions for temporary abstinence in helpi people from the population of interest?	_
Subsidiary question 1a i) How does the effectiveness of smoking cessation and temporary abstinence interventions vary by mental health diagnosis, gender, so orientation, age, ethnicity, religion, socioeconomic status, disability, and by populations of interest (including patients, household members, visitors and status).	
Mental health diagnosis	110
Age	110
Subsidiary question 1a ii) Are there differences in the effectiveness of smoking cessation and temporary abstinence interventions by deliverer, timing (or poin care pathway), frequency, duration, and severity of dependence, and setting in the intervention is assessed, for example in-patients versus out-patient?	nt in the which
Setting in which the intervention is assessed	
Type of anti-psychotic medication used	
Subsidiary question 1a iii) What are the adverse events and other consequence associated with using smoking cessation and temporary abstinence intervention the populations of interest?	es ons in
Adverse events	115
Unintended consequences, including mental health related outcomes	123
Question 2. How effective are current strategies/approaches used by secondary mental health services for identifying and referring people from the population interest to stop smoking or hospital based stop smoking services?	ı of
Question 3. How effective are current strategies/approaches used by secondary mental health services for identifying and providing people from the population interest with smoking cessation information, advice and support?	n of
Question 4. Which strategies/approaches are effective in encouraging mental h care professionals to record smoking status and refer populations of interest to smoking services?	stop
Behavioural interventions	
Discussion	143
	147

ACKNOWLEDGEMENTS

The review team would like to thank Irene Kwan from the EPPI-Centre, Institute of Education, University of London, and Professor Sarah Lewis from the UK Centre for Tobacco Control Studies, University of Nottingham, for their contributions to the work within the report. We would also like to thank the members of the PDG and the team at NICE for their comments.

TABLES PAGE

Table 1	Summary evidence table for high intensity behavioural therapy
Table 2	Summary evidence table for low intensity behavioural therapy
Table 3	Summary evidence table for contingency payments
Table 4	Summary evidence table for bupropion
Table 5	Summary evidence table for clozapine
Table 6	Summary evidence table for fluoxetine
Table 7	Summary evidence table for galantamine
Table 8	Summary evidence table for naltrexone
Table 9	Summary evidence table for NRT
Table 10	Summary evidence table for varenicline
Table 11	Summary evidence table for combination of bupropion with NRT
Table 12	Summary evidence table for combination of high intensity behavioural therapy with bupropion
Table 13	Summary evidence table for combination of high intensity behavioural therapy with NRT
Table 14	Summary evidence table for combination of contingency payments with bupropion
Table 15	Summary evidence table for combination of contingency payments with NRT
Table 16	Summary evidence table for high intensity behavioural therapy for referral to stop smoking service

FIGURES PAGE

Figure 1	Flow chart of study selection
Figure 2	Meta-analysis of high intensity behavioural therapy for smoking cessation in PTSD
Figure 3	Meta-analysis of high intensity behavioral therapy for smoking cessation in schizophrenia
Figure 4	Meta-analysis of bupropion for smoking cessation (continuous abstinence) in schizophrenia
Figure 5	Meta-analysis of bupropion for smoking cessation (point prevalence abstinence) in schizophrenia
Figure 6	Meta-analysis of bupropion for 50% reduction in smoking in schizophrenia
Figure 7	Meta-analysis of combination of bupropion and NRT for smoking cessation in schizophrenia

EXECUTIVE SUMMARY

BACKGROUND

The strong relationship between smoking and severe mental illness, as well as the complexity of neurobiological, environmental and genetic factors contributing to it, are well recognised. Smoking prevalence among people diagnosed with a severe mental illness, such as schizophrenia, can reach 70% or more, by far exceeding prevalence in the general population (21%), and levels of tobacco dependency have also been found to be higher. Much of the excess mortality and morbidity in people with severe mental illness has been found to be associated with smoking related conditions, and rates of cardiovascular and respiratory diseases as well as cancers are increased compared to the general population. Although smoking has been identified as one of the major contributors to health inequalities in this population, smoking is still the norm in many mental health settings, and no best practice models for the provision of effective support in mental health settings have been identified.

AIM OF THE REVIEW

To assess the effectiveness of smoking cessation and temporary abstinence interventions in mental health services, including strategies for referring people to stop smoking or hospital based stop smoking services, for the populations of interest.

QUESTIONS OF THE REVIEW

The review will address the following key research questions:

- i) How effective are smoking cessation interventions in helping people from the populations of interest?
- ii) How effective are interventions for temporary abstinence in helping people from the populations of interest?
- iii) How effective are current strategies/approaches used by secondary care mental health services for identifying and referring people from the population of interest to stop smoking or hospital based stop smoking services?
- iv) How effective are current strategies/approaches used by secondary care mental health services for identifying and providing people from the population of interest with smoking cessation information, advice and support?
- v) Which strategies/approaches are effective in encouraging mental health care professionals to record smoking status and refer populations of interest to stop smoking services?

Subsidiary questions include:

- How does the effectiveness of smoking cessation and temporary abstinence interventions vary by mental health diagnosis, gender, sexual orientation, age, ethnicity, religion, socioeconomic status, disability, and by populations of interest (including patients, household members, visitors and staff)?
- Are there differences in the effectiveness of smoking cessation and temporary abstinence interventions by deliverer, timing (or point in the care pathway), frequency, duration, and severity of dependence, and setting in which the intervention is assessed, for example in-patients versus outpatient?
- What are the adverse events and other consequences associated with using smoking cessation and temporary abstinence interventions in the populations of interest?

METHODS

A comprehensive systematic review was conducted to address the questions of the review. A comprehensive search strategy of electronic databases, websites, and reference screening was performed, with searches being conducted in February 2012. We considered comparative epidemiological studies which include the following populations of interest of any age who smoke:

- All users of secondary care mental health services, including those who are in the process of being referred to or have recently been discharged from child, adolescent, adult or older people mental health services:
 - In-patient, residential and long-term care for severe mental illness in hospitals, psychiatric and specialist units and secure hospitals
 - Patients who are within the care of specialist community-based multidisciplinary mental health teams
- People living in the same household as a mental health service user, such as partners, parents, other family members and carers
- Visitors to secondary care mental health setting who are not receiving treatment or care, such
 as relatives or friends of patients or service users
- Staff (including support staff, volunteers, agency/locum staff and staff employed by contractors) working in secondary care mental health settings, in particular those who have direct contact with patients and service users

We included any pharmacological, psychological, behavioural, or self-help intervention that aims to assist with smoking cessation or temporary abstinence. We included any strategies, protocols or systems used by relevant health professionals to help identify smokers, record advice given and refer them to services, alone and share information between different groups of health professionals and across the care pathway. Primary outcomes of interest included the proportion of participants who made successful quit attempts; changes in mean biochemically validated levels of smoking from baseline; and self-reported cigarette consumption. Other outcomes included an assessment of current strategies using the number of referrals to and contacts with stop smoking services; a comparison of the number of smoking cessation referrals between mental health care and other settings; assessments of improvement in health (for example, recovery rates); changes in recording or referral procedures or care pathway development, following targeted interventions to

support the implementation of tobacco treatment services in mental health settings. Further outcomes of interest included measures of self-efficacy, nicotine dependence and withdrawal, motivation, confidence, where these were reported in addition to assessing smoking cessation ascertained as described above. We additionally assessed the proportion of populations of interest with adverse events.

Two reviewers independently screened 10% of titles and abstracts, and full texts to ensure high agreements between reviewers. The remaining titles and abstracts, and full texts were then screened by one of the reviewers. 10% of the included studies were independently data extracted and quality assessed by two reviewers to ensure high agreement; then the remaining papers were extracted by one of the reviewers. Meta-analyses were conducted using random effect models, with heterogeneity quantified using l^2 . Data are presented as odds ratios (OR) with 95% confidence intervals (CI). P values<0.05 were deemed statistically significant.

Evidence statements based on an aggregated summary of the available evidence were produced, which reflected the strength (quality, quantity and consistency) of the evidence and statements regarding its applicability were made. The quality of the evidence was categorised as strong (where statements were based on evidence from several high quality studies), moderate (where statements were based on evidence from high study, or a mixture of high and lower quality studies), weak (where statements were based on evidence from lower quality studies), or very weak (where statements were based on evidence from individual lower quality studies). Statements were also made where there is a lack of evidence. Statements regarding the applicability of the evidence to the UK setting were also reported and categorised as directly applicable, potentially applicable, or not applicable.

RESULTS

51 studies were included, with the majority focusing on populations with schizophrenia. The majority of studies were conducted in outpatient mental health populations, and most studies recruiting participants directly from the users of particular outpatient or in-patient mental health care clinics. 41 studies were based on USA populations. The sample size of the studies ranged from 5 to 943. The interventions for smoking cessation under assessment in the studies were behavioural therapy (high intensity, 11 studies; low intensity, 2 studies), nicotine replacement therapy (6 studies), bupropion (10 studies), clozapine (3 studies), or NRT with behavioural therapy (3 studies), combination of NRT with bupropion (3 studies), and four studies were identified which assessed the effectiveness of varenicline. Single studies assessed the effectiveness of contingency payments; fluoxetine, galantamine, naltrexone, contingency payments with either bupropion or NRT. The interventions in the studies which were specifically assessed for smoking reduction were bupropion (1 study), bupropion with behavioural therapy (1 study), and contingency payment with NRT (1 study). The majority of studies used a parallel group RCT design.

EVIDENCE STATEMENTS

i) How effective are smoking cessation interventions in helping people from the populations of interest? Subsidiary question includes: What are the adverse events and other consequences associated with using smoking cessation and temporary abstinence interventions in the populations of interest?

EVIDENCE STATEMENTS - HIGH INTENSITY BEHAVIOURAL THERAPY (WITHOUT PHARMACOTHERAPIES)

EFFECTIVENESS

ES1.1 There is moderate evidence from two trials (**McFall 2005** [**RCT, USA, +**]; **McFall 2010** [**RCT, USA, +**]) to suggest integrated tailored behavioural therapy was more effective for increasing smoking cessation in outpatients for PTSD in the short (pooled OR 3.04, 95% CI 1.65-5.60) and long (OR 1.83, 95% CI 1.26-2.66) term than usual standard of care (referral to a specialised smoking cessation clinic).

ES1.2 There is mixed weak evidence from four studies regarding the effectiveness of high intensity behavioural therapy in people with psychiatric disorders. One study (Currie 2008 [Quasi-RCT, Canada, +]) suggested high intensity behavioural therapy given for 8 weeks was marginally more effective than given for 4 weeks in outpatients; however no formal comparisons could be made to assess statistical significance. Evidence was mixed from two further studies where one study demonstrated no significant difference in abstinence between motivational interviewing or brief advice in 191 in-patients (Brown 2003 [RCT, USA, +]; long term outcome, OR 1.16, 95% CI 0.59-2.31), whereas the other demonstrated significantly fewer people smoked at short term follow-up in the high intensity behavioural therapy group compared to no intervention in 38 outpatients (Kisely 2003 [RCT, Australia, -]). However, there was evidence from one study of 123 outpatients (Morris 2011 [RCT, USA, +]) which suggested high intensity behavioural therapy in addition to a quit-line service was more effective than quit-line service alone for reducing cigarette consumption (OR 3.16, 95% CI 1.04-9.65).

ES1.3 There is moderate evidence from three studies (George 2000 [quasi-RCT, USA, +]; Wojtyna 2009 [NRCT, Poland, -]; Williams 2010 [RCT, USA, +]) to suggest high intensity behavioural therapy is no more effective than lower intensity behavioural therapy for smoking cessation in the short (Pooled OR 1.20, 95% CI 0.39-3.72) or medium (OR 0.56, 95% CI 0.10-3.15) term in in-patients and outpatients with schizophrenia. Please note that two of these studies (George 2000 [quasi-RCT, USA, +]; Williams 2010 [RCT, USA, +]) gave all participants NRT in addition to their behavioural therapy, and the intensity of the behavioural therapy in the control group of the Williams 2010 [RCT, USA, +] was relatively high.

The majority of evidence on high intensity behavioural therapy is directly applicable to the UK setting, as there is no reason to assume that the interventions could not be implemented in UK

outpatient and in-patient settings. Six of the studies were conducted in the USA, with individual studies being conducted in Australia, Canada, China, and Poland.

Unintended Consequences

ES19.1 There was moderate evidence from one trial (**McFall 2010 [RCT, USA, ++]**) to suggest smoking cessation arising from using high intensity behavioural therapy does not result in any adverse effects relating to psychiatric hospitalisation, cardiac or gastrointestinal related events in 943 outpatients with PTSD. This evidence is applicable to the UK setting.

ES24.1 There is moderate evidence from three trials in populations with mental health disorders (**Kisely 2003 [NRCT, Australia, -]; Currie 2008 [quasi-RCT, Canada, +]; Morris 2011 [RCT, USA, +]**) to suggest high intensity behavioural therapy programmes did not worsen mental health outcomes compared to standard behavioural therapy programmes on psychiatric symptoms.

ES24.2 There is moderate evidence from two trials focusing on populations with schizophrenia (**George 2000 [quasi-RCT, USA, +]; Williams 2010 [RCT, USA, +]**) to suggest high intensity behavioural therapy programmes did not worsen mental health outcomes compared to standard behavioural therapy programmes on psychiatric symptoms.

ES24.3 There is moderate evidence from two trials focusing on populations with PTSD (**McFall 2005** [**RCT, USA, +**]; **McFall 2010** [**RCT, USA, ++**]) to suggest high intensity behavioural therapy programmes did not worsen mental health outcomes compared to standard behavioural therapy programmes on psychiatric symptoms.

There is no reason to assume that unintended consequences related to the use of high intensity behavioural therapy programmes are not applicable to the UK setting.

EVIDENCE STATEMENTS - LOW INTENSITY BEHAVIOURAL THERAPY (WITHOUT PHARMACOTHERAPY)

EFFECTIVENESS

- **ES2.1** There is very weak evidence from one RCT in 128 mental health outpatients (**Axtmayer 2011** [RCT, USA, -]) to suggest brief intervention either from using a Quitline or a face-to-face counsellor resulted in a significant reduction in the number of cigarettes smoked per day from baseline (Mean reductions from 16.1 to 9.3 cigarettes/day, 17.9 to 11.1 cigarettes/day, respectively).
- **ES2.2** There is moderate evidence from one cluster RCT in 304 outpatients with schizophrenia or schizoaffective disorders (**Dixon 2009 [cluster RCT, USA, ++]**) to suggest low intensity behavioural support resulted in no significant difference in abstinence or smoking consumption.

The evidence from the two studies based on low intensity behavioural therapy is directly applicable to the UK setting as there is no reason to assume the interventions could not be implemented in UK outpatient and in-patient settings. Both studies were conducted in the USA.

EVIDENCE STATEMENT - CONTINGENCY PAYMENTS

EFFECTIVENESS

ES3.1 Weak evidence from one non-randomised within-subject reversal design trial (**Roll 1998** [**NRCT, USA, -**]) suggested contingency payments rewards significantly reduced expired CO levels in 11 outpatients undergoing treatment for schizophrenia or schizoaffective disorders.

The evidence for contingency payments as an intervention for smoking cessation is potentially applicable to the UK as intervention may be feasible to the UK setting; however, this does not reflect current clinical practice in the UK. The study was conducted in the USA.

EVIDENCE STATEMENTS - BUPROPION

EFFECTIVENESS

- **ES4.1** There is weak evidence from one trial (**Hertzberg 2001 [RCT, USA, +]**) to suggest bupropion (300mg/day) is not effective for smoking cessation at short term follow-up in 15 male outpatients with PTSD.
- **ES4.2** There is very weak evidence from one trial (**Weinberger 2008 [RCT, USA, -]**) to suggest bupropion (300mg/day) is not effective for smoking cessation at short term follow-up in 5 outpatients with bipolar disorder.
- ES4.3 There is strong evidence from pooled analyses comprising a total of five trials (George 2002 [RCT, USA, ++]; Weiner 2011b [RCT, USA, ++]; Evins 2007 [RCT, USA, ++]; Evins 2001 [RCT, USA, +]; Evins 2005 [RCT, USA, ++]) that bupropion (300mg/day) is effective for increasing smoking cessation in the short term in outpatients with schizophrenia (Pooled OR 3.80, 95% CI 1.58-9.15); but mixed strong evidence from pooled analyses comprising a total of three trials (Evins 2007 [RCT, USA, ++]; George 2002 [RCT, USA, ++]; Evins 2005 [RCT, USA, ++]) regarding the effectiveness of bupropion (300mg/day) for smoking cessation in the medium term in outpatients with schizophrenia (continuous abstinence, OR 3.00, 95% CI 1.29-7.00; point prevalence abstinence, pooled OR 2.80, 95% CI 0.51-15.53). Also, there is moderate evidence from one trial (Evins 2007 [RCT, USA, ++]) that bupropion is not effective for smoking cessation in the long term in outpatients with schizophrenia (OR 1.60, 95% CI 0.23-11.01).
- **ES4.4** There is moderate evidence from pooled analysis of two trials (**Evins 2007 [RCT, USA, ++]**; **Evins 2001 [RCT, USA, +]**) that bupropion (300mg/day) is effective for smoking reduction in the short term (Pooled OR 4.81, 95% CI 1.36-17.08) and medium (Pooled OR 5.11, 95% CI 1.28-20.39) term in outpatients with schizophrenia; however, there is very weak evidence from one trial (**Fatemi 2005 [RCT, USA, -]**) to suggest bupropion (dose not stated) had no significant effect on smoking reduction assessed as number of cigarettes per day smoked in outpatients with schizophrenia.

The evidence from the studies based on bupropion is potentially applicable to the UK setting as the intervention may be feasible to the UK setting; however, this does not reflect current clinical

prescribing practice in the UK. The majority of studies were conducted in the USA, with individual studies being conducted in China, Iran, and Israel.

ADVERSE EVENTS

ES20.1 There is strong evidence from 10 trials (George 2002 [RCT, USA, ++]; Weiner 2011b [RCT, USA, ++]; Bloch 2010 [RCT, Israel, -]; Evins 2007 [RCT, USA, ++]; Evins 2005 [RCT, USA, ++]; Evins 2001 [RCT, USA, +]; Li 2009 [RCT, China, -]; Tidey 2011 [RCT, USA, ++]; Fatemi 2005 [RCT, USA, -]; George 2008 [RCT, USA, ++]) to suggest that bupropion was well tolerated in participants diagnosed with schizophrenia or schizoaffective disorders, with expected side effects of bupropion being seen (relating to dry mouth, nausea and headaches).

ES20.2 There is weak evidence from one trial (**Hertzberg 2001 [RCT, USA, +]**) to suggest bupropion was well tolerated in 15 male outpatients with PTSD.

ES20.3 There is very weak evidence from one trial (**Weinberger 2008 [RCT, USA, –]**) to suggest bupropion was well tolerated in 5 outpatients diagnosed with bipolar disorder.

Adverse events related to the use of bupropion are likely to be applicable to the UK setting, as there are no reasons to assume otherwise.

UNINTENDED OUTCOMES

ES25.1 There is moderate evidence from eight trials (Hertzberg 2001 [RCT, USA, +]; George 2002 [RCT, USA, ++]; Arkbapour 2010 [RCT, Iran, +]; Weiner 2011b [RCT, USA, ++]; Evins 2007 [RCT, USA, ++]; Evins 2005 [RCT, USA, ++]; Evins 2001 [RCT, USA, +]; Fatemi 2005 [RCT, USA, -]) to suggest bupropion (predominately given at 300mg/day) did not worsen mental health outcomes in participants with schizophrenia or schizoaffective disorders.

ES25.2 There is moderate evidence from one trial (**George 2002 [RCT, USA, ++]**) to suggest that whilst bupropion (300mg/day) resulted in no significant difference in positive symptoms of schizophrenia, there was a significant reduction in negative symptoms of schizophrenia.

ES25.3 There is weak evidence from one trial (**Evins 2001 [RCT, USA, +]**) to suggest bupropion (150mg/day) significantly reduces weight in the short term in 18 outpatients diagnosed with schizophrenia.

ES25.4 There is very weak evidence from one trial (**Weinberger 2008 [RCT, USA, -]**) to suggest bupropion (300mg/day) has no detrimental effect on mood changes in 5 outpatients with bipolar disorder.

Unintended consequences related to the use of bupropion are likely to be applicable to the UK setting, as there are no reasons to assume otherwise.

EVIDENCE STATEMENT - CLOZAPINE

EFFECTIVENESS

Clozapine is an atypical (new generation) antipsychotic medication. Switching from typical antipsychotic medications to atypical antipsychotic medications has been suggested to reduce smoking.

ES5.1 There is moderate evidence from three trials (McEvoy 1995 [RCT, USA, -]; McEvoy 1999 [RCT, USA, +]; De Leon 2005 [RCT, USA, +]) suggesting higher doses of clozapine (350-600mg/day) in in-patients with schizophrenia or schizoaffective disorders may reduce the self-reported number of cigarettes smoked per day; however, no effects were seen on objective markers of smoking consumption (expired CO or plasma nicotine levels).

The evidence from the three studies based on clozapine as a smoking cessation medication is potentially applicable to the UK setting as there is no reason to assume that the intervention would not have the same outcome in a UK setting. All three studies were conducted in the USA.

UNINTENDED CONSEQUENCES

ES26.1 There is weak evidence from two trials (**McEvoy 1995** [**RCT, USA, -**]; **McEvoy 1999** [**RCT, USA, +**]) to support the assumption that moderate to high plasma levels (200-450ng/ml) of clozapine are significantly more likely to reduce psychiatric symptoms and severity of symptoms in schizophrenia than lower plasma levels (50-150ng/ml).

Unintended consequences as a result of using clozapine are likely to be applicable to the UK setting, as there is no reason to assume that this would not be the case.

EVIDENCE STATEMENT - FLUOXETINE

Fluoxetine is an antidepressant from the selective serotonin reuptake inhibitor (SSRI) class. It has been suggested that antidepressant, such as fluoxetine, may be effective for smoking cessation.

EFFECTIVENESS

ES6.1 There is weak evidence from one trial (**Cornelius 1997 [RCT, USA, +]**) of 25 in-patients with major depression suggested fluoxetine (40mg/day) had no significant effect on the number of cigarettes smoked per day in the short term.

The evidence from the individual study on fluoxetine as a smoking cessation medication is potentially applicable to the UK setting as the intervention may be feasible to the UK setting; however, this does not reflect current clinical prescribing practice in the UK. The study was conducted in participants with co-morbid alcohol dependence in the USA.

EVIDENCE STATEMENT - GALANTAMINE

Galantamine is an alkaloid that is used for the treatment of mild to moderate Alzheimer's disease and other memory impairments. It has been suggested that galantamine may be useful for smoking cessation.

EFFECTIVENESS

ES7.1 There is very weak evidence from one RCT of 42 inpatients and outpatients with schizophrenia (**Kelly 2008 [RCT, USA, -]**) of no effect of galantamine (maximum dose of 24mg/day) on self-reported and objective markers of cigarette use in the short term.

The evidence from the individual study on galantamine as a smoking cessation medication is potentially applicable to the UK setting as the intervention may be feasible to the UK setting; however, this does not reflect current clinical prescribing practice in the UK. The study was conducted in the USA.

EVIDENCE STATEMENT - NALTREXONE

Naltrexone is an opioid receptor antagonist which is used for the treatment of alcohol dependence and opioid dependence.

EFFECTIVENESS

ES8.1 There is moderate evidence from one RCT in 79 outpatients diagnosed with schizophrenia or schizoaffective disorders with co-morbid alcohol dependence that naltrexone (50g/day) had no significant effect on abstinence or self-reported numbers of cigarettes smoked per day (Szombathyne-Meszaros 2010 [RCT, USA, +]).

The evidence from the individual study on naltrexone as a smoking cessation medication is potentially applicable to the UK setting as the intervention may be feasible to the UK setting; however, this does not reflect current clinical prescribing practice in the UK. The study was conducted in participants with co-morbid alcohol dependence in the USA.

EVIDENCE STATEMENTS - NICOTINE REPLACEMENT THERAPY

EFFECTIVENESS

- **ES9.1** There is moderate evidence from one trial (**Hartman 1991 [RCT, USA, ++]**) to suggest NRT (8mg given once) is effective for smoking reduction in the very short term (7 hours follow-up) in 14 in-patients and outpatients with psychiatric disorders.
- **ES9.2** There is weak evidence from one trial (**Williams 2007 [RCT, USA, +]**) to suggest there is no significant benefit in smoking cessation from using high dose NRT (42mg patch) compared to standard dose NRT (21mg patch) in the short term in 51 outpatients with schizophrenia.
- **ES9.3** There is mixed very weak evidence from two trials (**Dalack 1999 [NRCT, USA, -]; Chou 2004** [**RCT, China, -]**) regarding the effectiveness of standard dose NRT (22mg/24hr or 14mg/day) for smoking reduction or cessation in schizophrenia, where a significant decrease in mean expired CO levels was seen on the day following the patch application, but no reduction in the number of cigarettes smoked in one trial (**Dalack 1999 [NRCT, USA, -]**). In the other trial (**Chou 2004 [RCT, China, -]**), significant reductions in expired CO levels, self-reported number of cigarettes smoked per day and point prevalence abstinence (bio-verified by CO<10ppm) were seen in the NRT patch compared to placebo.
- **ES9.4** There is mixed weak evidence from two trials (**Thorsteinsson 2001 [RCT, USA, +]; Hill 2007 [NRCT, USA, -]**) regarding the effectiveness of standard dose NRT (21mg/24hr or 14mg/day) for smoking reduction or cessation in major depression, where smoking cessation was significantly more likely in the short term in one study (**Thorsteinsson 2001 [RCT, USA, +]**), but no significant difference was seen in the number of cigarettes smoked in the short term in the other study (**Hill 2007 [NRCT, USA, -]**).

The evidence from the studies on NRT is applicable to the UK setting as the study was predominately based on outpatient populations with mental health disorders, and the intervention reflects current clinical prescribing practice in the UK for smoking cessation, and could be feasible within populations with mental health disorders. The studies were conducted predominately in the USA, with a further study being conducted in China.

ADVERSE EVENTS

- **ES21.1** There is moderate evidence from four trials (**George 2000 [quasi-RCT, USA, +]; Dalack 1999** [**NRCT, USA, +]; Williams 2007 [RCT, USA, +]; Tidey 2002 [NRCT, USA, -]**) to suggest standard dose NRT patches (21 or 22mg/day) are well tolerated in participants with schizophrenia or schizoaffective disorders, with expected side effects being reported (irritability at patch site).
- **ES21.2** There is weak evidence from one trial (**Williams 2007 [RCT, USA, +]**) to suggest high dose NRT patches (42mg/day) are well tolerated in schizophrenia and schizoaffective disorder.
- **ES21.3** There is weak evidence from two trials (**Hartman 1991 [RCT, USA, ++]; Saxon 2003 [NRCT, USA, -]**) to suggest NRT patches (8mg/day are well tolerated in participants with mental health disorders.

Adverse events related to the use of NRT are applicable to the UK setting as there is no reason to assume that this would not be the case.

Unintended consequences

ES27.1 There is very weak evidence from one trial (**Dalack 1999 [NRCT, USA, –]**) to suggest NRT patches (22mg/day) had no detrimental effect on psychiatric symptoms in 10 in-patients with schizophrenia.

ES27.2 There is very weak evidence from one trial (**Dalack 1999 [NRCT, USA, -]**) to suggest NRT patches (22mg/day) increased abnormal involuntary movements in those who used the patch whilst still smoking in 10 in-patients with schizophrenia.

ES27.3 There is very weak evidence from one trial (Hill 2007 [NRCT, USA, -]) to suggest NRT patches (14mg/day) had no detrimental effect on psychiatric symptoms in 9 participants with major depression.

Unintended consequences related to the use of NRT are applicable to the UK setting as there is no reason to assume that this would not be the case.

EVIDENCE STATEMENTS - VARENICLINE

EFFECTIVENESS

ES10.1 There is weak evidence from four trials (Dutra 2012 [UBA, USA, -]; Panchas 2012 [UBA, USA, -]; Smith 2009 [UBA, USA, -]; Weiner 2011a [RCT, USA, +]) that varenicline (2mg/day), in predominately outpatients with schizophrenia or schizoaffective disorders, may reduce smoking consumption, where significant reductions were seen in expired CO levels in three studies (Panchas 2012 [UBA, USA, -]; Smith 2009 [UBA, USA, -]; Weiner 2011a [RCT, USA, +]); however, no significant difference was seen in continuous abstinence (bio-verified by expired CO) in one trial as compared to placebo (Weiner 2011a [RCT, USA, +]).

The evidence from four studies on varenicline is directly applicable to the UK setting as the intervention reflects current clinical prescribing practice in the UK for smoking cessation, and could be feasible within populations with mental health disorders. All of the four studies studies were conducted in the USA.

ADVERSE EVENTS

ES22.1 There is weak evidence from three trials (**Panchas 2012 [UBA, USA, -]; Smith 1999 [UBA, USA, -]; Weiner 2011a [RCT, USA, +]**) to suggest varenicline did not lead to side effects in participants with schizophrenia or schizoaffective disorders; however, side effects were common, relating to nausea and insomnia.

Adverse events related to the use of varenicline are likely to be applicable to the UK setting as there is no reason to assume that this would not be the case.

Unintended consequences

ES28.1 There is weak evidence from four trials (**Dutra 2012** [**UBA, USA, -**]; **Panchas 2012** [**UBA, USA, -**]; **Smith 1999** [**UBA, USA, -**]; **Weiner 2011a** [**RCT, USA, +**]) to suggest varenicline (2mg/day) had no significant detrimental effect on psychiatric symptoms, cognitive function, or suicide ideation in predominately outpatients with schizophrenia.

Unintended consequences from using varenicline are likely to be applicable to the UK setting as there is no reason to assume that this would not be the case.

EVIDENCE STATEMENTS - BUPROPION WITH NRT

EFFECTIVENESS

ES11.1 There is very weak evidence from one trial (**Saxon 2003 [NRCT, USA, -]**) to suggest the combination of bupropion (300mg/day) and NRT (21mg/day) is effective for reducing smoking consumption and expired CO levels compared to mono-therapy or no pharmacotherapy in 115 psychiatric outpatients in the short term.

ES11.2 There is moderate evidence from a pooled analysis of two trials (**George 2008 [RCT, USA, ++]**; **Culhane 2008 [RCT, USA, -]**) to suggest the combination of bupropion (300mg/day) and NRT (21mg/day) is effective for smoking cessation in the short term in outpatients with schizophrenia (Pooled OR 9.95, 95% CI 2.15-46.12). However, there is moderate evidence from one trial (**George 2008 [RCT, USA, ++]**) to suggest the combination of bupropion (300mg/day) and NRT (21mg/day) is not effective for smoking cessation in the long term in 59 outpatients with schizophrenia.

The evidence from the studies based on the combination treatment of bupropion with NRT is potentially applicable to the UK setting as the intervention may be feasible to the UK setting; however, this does not reflect current clinical prescribing practice in the UK. All of the studies were conducted in the USA.

ADVERSE EVENTS

ES23.1 There is very weak evidence from one trial (**Saxon 2003 [NRCT, USA, -]**) to suggest combination treatments of bupropion and NRT patches are well tolerated in major mental health disorders (axis I psychiatric disorders).

Adverse events related to the use of the combination of bupropion with NRT are likely to be applicable to the UK setting as there is no reason why this would not be the case.

UNINTENDED CONSEQUENCES

ES29.1 There is moderate evidence from trial (**George 2008 [RCT, USA, ++]**) to suggest the combination of bupropion (300mg/day) and NRT patches (21mg/day) had no significant effect on psychiatric symptoms in 59 outpatients with schizophrenia.

Unintended consequences from using the combination of bupropion and NRT are likely to be applicable to the UK setting as there is no reason why this would not be the case.

Review 4: Effectiveness of smoking cessation interventions in mental health services

EVIDENCE STATEMENT - HIGH INTENSITY BEHAVIOURAL THERAPY WITH BUPROPION

EFFECTIVENESS

ES12.1 There was very weak evidence from one trial (**Weiner 2001 [UBA, USA, -]**) to suggest the combination of high intensity behavioural therapy with bupropion significantly reduced smoking consumption in 9 outpatients with schizophrenia from baseline to short term follow-up (mean expired CO levels reduced from 39.4 to 18.4 ppm).

The evidence from the individual study on the combination of high intensity behavioural therapy with bupropion is potentially applicable to the UK setting as the intervention may be feasible to the UK setting; however, this does not reflect current clinical prescribing practice in the UK. The study was conducted in the USA.

Unintended consequences

ES30.1 There is very weak evidence (**Weiner 2001 [UBA, USA, -]**) to suggest the combination of high intensity behavioural therapy with bupropion (300mg/day) for smoking reduction has no detrimental effect depression, anxiety, or psychiatric symptoms in 9 outpatients with schizophrenia; however, some evidence of an improvement was seen for alogia.

Unintended consequences from using the combination of high intensity behavioural therapy with bupropion are likely to be applicable to the UK setting as there is no reason why this would not be the case.

EVIDENCE STATEMENTS - HIGH INTENSITY BEHAVIOURAL THERAPY WITH NRT

EFFECTIVENESS

ES13.1 There is moderate evidence from one trial of 298 in-patients and outpatients with a diagnosis of non-acute psychotic disorders (**Baker 2006 [RCT, Australia, +]**) to suggest high intensity behavioural therapy (CBT with motivational interviewing) in addition to NRT (21mg/day) resulted in no significant effect on continuous smoking abstinence (bio-verified by CO<10ppm) at short (OR 2.95, 95% CI 0.83-10.53), medium (OR 2.84, 95% CI 0.48-16.67) and long (OR 5.28, 95% CI 0.31-90.20) term follow-ups.

ES13.2 There is weak evidence from two trials in participants with a diagnosis of non-acute psychotic disorders (Baker 2006 [RCT, Australia, +]; Baker 2009 [NRCT, Australia, -]) that high intensity (CBT with motivational interviewing) in addition to NRT (21mg/day or up to 42mg/day) reduced self-reported cigarette consumption. In one trial (Baker 2006 [RCT, Australia, +]) a 50% or more reduction in cigarette consumption was seen in the short (OR 3.89, 95% CI 1.9-7.89) and long (OR 2.09, 95% CI 1.03-4.27) term, but not at medium term follow-up (OR 1.88, 95% CI 0.92-3.82). In the other trial (Baker 2009 [NRCT, Australia, -]) a significant reduction in the number of cigarettes smoked per day was seen from baseline to short term follow-up (mean reduction from 30.8 to 17.2 cigarettes/day).

ES13.3 There is weak evidence from one trial of 322 outpatients with a diagnosis of depression (**Barnett 2008 [RCT, USA, +]**) to suggest high intensity behavioural support in addition to NRT (dose not stated) (and an offer of bupropion in those who continued to smoke) resulted in a higher proportion of participants being abstinent at long term follow-up (7 day point prevalence, bioverified by CO<10ppm, 24.6% versus 19.1%, p value not reported).

The evidence from the studies on the combination of high intensity behavioural therapy with NRT is directly applicable to the UK setting as the intervention reflects current clinical prescribing practice in the UK for smoking cessation, and could be feasible within populations with mental health disorders. Two of the studies were conducted in Australia which has a similar smoking treatment service to the UK; the remaining study was conducted in the USA.

Unintended consequences

ES31.1 There is very weak evidence from one trial (**Baker 2009 [NRCT, Australia, –]**) to suggest the combination of high intensity behavioural therapy with NRT patches (42mg/day) had no significant effect on psychiatric symptoms or quality of life in 48 outpatients with a non-acute psychotic disorder.

ES31.2 There is weak evidence from one trial (**Baker 2006 [RCT, Australia, +]**) to suggest the combination of high intensity behavioural therapy with NRT (21mg/day) had no significant effect on psychiatric symptoms, quality of life, depression, or anxiety in 298 in-patients an outpatients with schizophrenia.

ES31.3 There is weak evidence from one trial (**Barnett 2008 [RCT, USA, +]**) to suggest the combination of high intensity behavioural therapy with NRT (dose not stated) had no significant effect on depressive symptoms in 322 outpatients with major depression.

Unintended consequences as a result of using the combination of high intensity behavioural therapy with NRT are applicable to the UK setting as there is no reason why this would not be the case.

EVIDENCE STATEMENT - CONTINGENCY PAYMENTS WITH BUPROPION

EFFECTIVENESS

ES14.1 There is moderate evidence from one trial (**Tidey 2011 [RCT, USA, ++]**) to suggest contingency payments given in addition to bupropion (300mg/day) did not significantly reduce smoking, or have a detrimental effect on cigarette craving, in 57 outpatients with schizophrenia.

The evidence from the individual study on the combination of contingency payments with bupropion is potentially applicable to the UK as the intervention may be feasible to the UK setting; however, this does not reflect current clinical prescribing practice in the UK. The study was conducted in the USA.

Unintended consequences

ES32.1 There is moderate evidence from one trial (**Tidey 2011 [RCT, USA, ++]**) to suggest contingency payments given in addition to bupropion (300mg/day) does not have a detrimental effect on psychiatric symptoms in 57 outpatients with schizophrenia.

Unintended consequences as a result of using the combination of contingency payments with bupropion are likely to be applicable to the UK setting as there is no reason why this would not be the case.

EVIDENCE STATEMENTS - CONTINGENCY PAYMENTS WITH NRT

EFFECTIVENESS

ES15.1 There is very weak mixed evidence from one trial of 180 outpatients with schizophrenia or schizoaffective disorders (**Gallagher 2007 [RCT, USA, -]**) regarding the effectiveness of contingency payments, given in addition to NRT (21mg/day), on abstinence compared to self-quit interventions in the short term and at medium term. Significant increases in smoking cessation were observed when abstinence was bio-verified by CO≤10ppm (short term, OR 13.73, 95% CI 3.85-49.03; medium term, OR 7.87, 95% CI 2.72-22.79). No significant effects were seen when abstinence was bio-verified by saliva cotinine<15ng/ml at short term or medium term follow-up; however, it should be noted that salivary cotinine levels are higher than a non-smokers when NRT patches are used, therefore this is not an optimal method of bio-verification in this instance.

ES15.2 There is very weak evidence from one trial of smoking reduction (**Tidey 2002 [NRCT, USA, -]**) to suggest contingency payments with NRT patches resulted in significantly reduced levels of cigarette/tobacco consumption in 17 outpatients with schizophrenia (measured using expired CO and salivary cotinine levels), but did not have an effect on the anticipation of an immediate positive outcome from smoking or on relief of nicotine withdrawal symptoms.

The evidence from the studies on the combination of contingency payments with NRT is potentially applicable to the UK setting as the intervention may be feasible to the UK setting; however, this does not reflect current clinical prescribing practice in the UK. Both studies were conducted in the USA.

Unintended consequences

ES33.1 There is very weak evidence from one trial of 180 outpatients with schizophrenia or schizoaffective disorders (**Gallagher 2007 [RCT, USA, -]**) to suggest contingency payments given in addition to NRT (21mg/day) does not have detrimental effects on psychiatric symptoms in the short term and medium term.

Unintended consequences as a result of using the combination of contingency payments with NRT are likely to be applicable to the UK setting as there is no reason why this would not be the case.

ii) How effective are interventions for temporary abstinence in helping people from the populations of interest?

EVIDENCE STATEMENT - TEMPORARY ABSTINENCE INTERVENTIONS

ES16.1 No studies were identified which assessed the effectiveness of interventions for temporary abstinence in people with mental health illness.

• How does the effectiveness of smoking cessation and temporary abstinence interventions vary by mental health diagnosis, gender, sexual orientation, age, ethnicity, religion, socioeconomic status, disability, and by populations of interest (including patients, household members, visitors and staff)?

EVIDENCE STATEMENT - PROGRESS PLUS CRITERIA

EFFECTIVENESS

ES17.1 No studies were identified which assessed the differential effectiveness of smoking cessation interventions by mental health diagnosis, gender, sexual orientation, ethnicity, religion, socioeconomic status, disability, or in populations of interest other than patients (for example, household members, visitors or staff).

ES17.2 There is very weak evidence from one trial (**Brown 2003 [RCT, USA, -]**) to suggest high intensity behavioural therapy with NRT had no overall significant effect on smoking cessation in 191 adolescent psychiatric in-patients at short term and long (OR 1.16, 95% CI 0.59-2.31) term outcome timings.

The evidence from the individual study on high intensity behavioural therapy in adolescents is potentially applicable to the UK as there is no reason to assume that the interventions could not be implemented in UK outpatient and in-patient settings.

 Are there differences in the effectiveness of smoking cessation and temporary abstinence interventions by deliverer, timing (or point in the care pathway), frequency, duration, and severity of dependence, and setting in which the intervention is assessed, for example in-patients versus outpatient?

EVIDENCE STATEMENT - TYPE OF PSYCHOTIC MEDICATION

ES18.1 There is weak evidence from one trial (**George 2000 [quasi-RCT, USA, +]**) to suggest the effectiveness of high intensity behavioural therapy for smoking cessation was not significantly related to the type of antipsychotic medication used in schizophrenia.

ES18.2 There is contradictory strong evidence from three trials (**George 2002 [RCT, USA, ++]; Evins 2005 [RCT, USA, ++]; Evins 2007 [RCT, USA, ++]**) regarding the difference in effectiveness of bupropion for smoking cessation by the type of antipsychotic medication used in schizophrenia.

The evidence from the studies is potentially applicable to the UK as the interventions are feasible within the UK setting.

iii) How effective are current strategies/approaches used by secondary care mental health services for identifying and referring people from the population of interest to stop smoking or hospital based stop smoking services?

EVIDENCE STATEMENT

ES34.1 No studies were identified which assessed the effectiveness of current strategies or approaches used by secondary care mental health services for identifying and referring people from the population of interest to stop smoking or hospital based stop smoking services.

iv) How effective are current strategies/approaches used by secondary care mental health services for identifying and providing people from the population of interest with smoking cessation information, advice and support?

EVIDENCE STATEMENTS

ES35.1 No studies were identified which assessed the effectiveness of current strategies or approaches used by secondary care mental health populations for identifying and providing people from the population of interest with smoking cessation information, advice and support.

v) Which strategies/approaches are effective in encouraging mental health care professionals to record smoking status and refer populations of interest to stop smoking services?

EVIDENCE STATEMENTS

ES36.1 No studies were identified which assessed the effectiveness of current strategies or approaches used by secondary care mental health populations for recording smoking status in the population of interest.

ES36.2 No studies were identified which assessed the effectiveness of current strategies or approaches used by secondary care mental health populations for referring populations of interest to stop smoking services.

ES36.3 There is moderate evidence from one trial of 78 outpatients with schizophrenia (**Steinberg 2004 [RCT, USA, ++]**) to suggest that a single session of motivational interviewing resulted in a higher proportion of participants seeking referral for a stop smoking service compared to psychoeducational or brief intervention.

The evidence from the individual study of high intensity behavioural therapy as an intervention to increase referral to a stop smoking service is directly applicable to the UK as the study was based on an outpatient population with mental health disorders, and the intervention is feasible in the UK setting as it is currently used for smoking cessation in the general population. The study was conducted in the USA.

DISCUSSION

This review of smoking cessation in secondary mental health services comprises of a large body of evidence. Fifty-nine studies were identified, of which 10 were based on systematic or critical review methodology, and the remaining 49 were primary evidence which were included in this review. The majority of the studies assessed the effectiveness of interventions in schizophrenia, with only a few studies assessing outcomes in different mental health populations. Most interventions assessed included behavioural therapies, bupropion, NRT, varenicline. The majority of studies were conducted in the United States, with few studies from other countries, and no studies were identified from the UK. The methodological quality of the studies was very variable, with few studies being awarded the highest quality for both internal and external validity. The majority of studies presented smoking abstinence using bio-verification of either expired CO or cotinine levels.

Overall, the evidence from the review suggested:

BEHAVIOURAL THERAPY (WITH NO PHARMACOTHERAPY)

Very few well conducted high quality studies have been performed to assess the effectiveness of high intensity behavioural therapy for smoking cessation or reduction. However, the evidence to date suggests high intensity behavioural therapy may be effective in populations with specific mental health disorders.

- The effectiveness of high intensity behavioural therapy in people with psychiatric disorders is mixed and mostly based on weak evidence, where an effect was seen in the short term in adults for cessation and smoking reduction, but no effect on cessation was seen in the long term in adolescents. However, there was moderate evidence that integrated tailored behavioural therapy was more effective for smoking cessation in PTSD in the short and long term, than usual standard of care (referral to a specialised smoking cessation clinic)
- There was moderate evidence to suggest high intensity behavioural therapy did not appear to be more effective for smoking cessation than lower intensity behavioural therapy in the short term in schizophrenia on cessation; however, it should be noted that in one of the studies the intensity of the behavioural therapy in the control group was relatively high
- There was moderate evidence to suggest low intensity behavioural therapy was not effective for smoking cessation or reduction in schizophrenia; however, there was very weak evidence to suggest it may be effective for smoking reduction in other psychiatric populations
- There was moderate evidence to suggest motivational interviewing may be effective in increasing the number of people with mental health disorders to seek referral for a stop smoking service compared to psycho-educational or brief intervention.

BUPROPION

Several well conducted high quality studies have been performed to assess the effectiveness of bupropion for smoking cessation or reduction. The evidence to date suggests bupropion is effective for smoking cessation in the short term in populations with schizophrenia.

- There was strong evidence that bupropion was effective for increasing smoking cessation in the short term in schizophrenia, but the effect in the medium and long term is unclear
- There was moderate evidence to suggest bupropion was effective for smoking reduction in the short term in schizophrenia
- There was very weak evidence to suggest bupropion did not appear to be effective for smoking cessation in PTSD or bipolar

NICOTINE REPLACEMENT THERAPY (NRT)

Very few well conducted high quality studies have been performed to assess the effectiveness of NRT for smoking cessation or reduction. The evidence to date is mixed regarding whether NRT is effective in populations with mental health disorders.

• There was weak evidence to suggest high dose NRT may be more effective than standard dose NRT for cessation in schizophrenia

• There was mixed very weak evidence to suggest NRT regarding the effectiveness of NRT for smoking reduction or cessation in major depression or schizophrenia in the short term

VARENICLINE

No well conducted high quality studies have been performed to assess the effectiveness of varenicline for smoking cessation or reduction. The evidence to date suggests varenicline may have some effectiveness for reducing smoking.

• There was weak evidence to suggest varenicline may reduce smoking consumption, but was not effective for abstinence, in schizophrenia

OTHER PHARMACOTHERAPIES

Very few well conducted moderate to high quality studies have been performed to assess the effectiveness of other pharmacotherapies for smoking cessation or reduction. The evidence to date suggests clozapine (an atypical [new generation] antipsychotic medication) may be effective for reducing smoking.

- There was moderate evidence to suggest higher doses of clozapine (350-600mg/day) may be effective for smoking reduction, but no effect was seen for smoking cessation, in schizophrenia.
- There was very weak evidence to suggest fluoxetine did not appear to be effective for smoking reduction in major depression
- There was very weak evidence to suggest galantamine did not appear to be effective for smoking reduction in schizophrenia
- There was moderate evidence to suggest naltrexone was not effective for smoking cessation or reduction in consumption in schizophrenia

COMBINATIONS OF INTERVENTIONS

Very few well conducted high quality studies have been performed to assess the effectiveness of combinations of interventions as compared to control. The evidence to date suggests the combination of bupropion with NRT may be effective for smoking cessation.

- There was very weak evidence to suggest the combination of bupropion with NRT may be effective in reducing smoking consumption in psychiatric populations
- There was moderate evidence to suggest the combination of bupropion with NRT was effective for smoking cessation in the short term, but not in the long term, in schizophrenia
- There was very weak evidence to suggest the combination of high intensity behavioural therapy with bupropion may reduce smoking consumption in schizophrenia
- There was weak evidence to suggest the combination of high intensity behavioural therapy with NRT may be effective for reducing smoking consumption, but had no effect on cessation, in non-acute psychotic disorders or depression

CONTINGENCY PAYMENTS (WITH OR WITHOUT PHARMACOTHERAPIES)

Very few well conducted high quality studies have been performed to assess the effectiveness of contingency payment with or without pharmacotherapies for smoking cessation or reduction. The evidence to date suggests the combination of contingency payments with bupropion was effect for reducing smoking in specific mental health populations.

- There was weak evidence to suggest contingency payments may be effective for reducing smoking consumption in schizophrenia
- There was moderate evidence to suggest contingency payments with bupropion was effective on reducing smoking in schizophrenia
- There was very weak evidence to suggest contingency payments with NRT patches may be effective for a reduction in smoking consumption and smoking abstinence in schizophrenia

EFFECTIVENESS OF INTERVENTION BY TYPE OF ANTI-PSYCHOTIC MEDICATION

There were several well conducted high quality studies that have been performed to assess the difference in effectiveness of interventions for smoking cessation by the type of anti-psychotic medication used. The evidence to date is mixed regarding whether the effectiveness differs between using typical and atypical antipsychotic medication.

• There was mixed moderate evidence regarding the difference in effectiveness of high intensity behavioural therapy or bupropion for smoking cessation by the type of anti-psychotic medication used in schizophrenia.

No studies were identified which assessed:

- The effectiveness of interventions for temporary abstinence in people with mental health illness.
- The effectiveness of current strategies or approaches used by secondary care mental health services for identifying and referring people from the population of interest to stop smoking or hospital based stop smoking services.
- The effectiveness of current strategies or approaches used by secondary care mental health populations for identifying and providing people from the population of interest with smoking cessation information, advice and support.
- The effectiveness of current strategies or approaches used by secondary care mental health populations for referring populations of interest to stop smoking services.

This review highlights the urgent need for further high quality research to be performed in the areas of smoking cessation and smoking reduction in secondary care mental health service settings in the majority of the identified areas, and particularly in the UK.

ABBREVIATIONS USED

BDS/I Beck Depression Scale or Inventory

CBT Cognitive behavioural therapy

CI Confidence Interval

CO Carbon Monoxide

FTND Fagerstrom Test for Nicotine Dependence

NRCT Non-Randomised Controlled Trial

NRT Nicotine Replacement Therapy

OR Odds Ratio

PANSS Positive and Negative Symptoms scale for Schizophrenia

PPM parts per million

PTSD Post-Traumatic Stress Disorder

RCT Randomised Controlled Trial

SR Standard Release (for bupropion)

UBA Uncontrolled Before and After study

INTRODUCTION AND BACKGROUND

SIGNIFICANCE OF SMOKING FOR MENTAL HEALTH

The significance of tobacco smoking in the context of severe mental illness is substantial. Patients diagnosed with severe mental illness are up to three times more likely to be smokers than the general population, with smoking prevalence reaching figures of up to 70% for certain sub groups, such as in-patients, and patients with schizophrenia [1]. Smokers with mental illness have also been found to display patterns of heavy smoking and severe nicotine dependence [2], as well as higher nicotine and cotinine levels that are attributable to increased nicotine intake per cigarette [3]. The disproportionately high rates of smoking have been identified as causes of the increased risk of tobacco-related morbidity and excess mortality in this population (with cancers, respiratory and cardiovascular disease prevalence being high) [4], thus constituting a major contributor to health inequalities in this population. The importance of addressing the issue is increasingly being recognised and has been acknowledged in a range of seminal documents, such as the recent governmental tobacco control plan *Healthy lives, healthy people* (2011), and the mental health strategy plan *No health without mental health* (2011).

The underlying reasons for the strong relationship between smoking and mental illness are complex and vary across diagnoses. Factors contributing to increased smoking have been found to be neurobiological, psychosocial, and genetic in nature [5, 6]. Nicotine interacts with several neurotransmitter systems in the brain and mediates the release of neurotransmitters such as dopamine, noradrenaline and serotonin, which affect mood, cognitive functioning, attention, and memory. Self-medication for and self-regulation of symptoms of mental illness has therefore been proposed as a potential explanation for frequent and heavy smoking among individuals with mental illness [4]. It has also been emphasised that smoking often constitutes a means of social interaction, reducing social inhibition and isolation frequently encountered in this population [5]. Smoking is also relevant from a clinical perspective, as hydrocarbon agents in tobacco smoke induce liver enzymes responsible for drug clearance, thus affecting drug levels of antipsychotic medication. Patients who smoke consequently require higher doses of medication, as their drug metabolism is accelerated by smoking. Hence, tobacco abstinence or quitting requires monitoring of blood levels of medications such as clozapine, as decelerated clearance can potentially lead to toxicity [6].

SMOKING IN MENTAL HEALTH SETTINGS: SYSTEMIC ISSUES

Despite the complexities that mark smoking as a matter of particular importance in the context of mental illness, tobacco dependence constitutes a largely neglected issue in mental health settings, with smoking being historically deeply embedded in the culture of treatment environments [7], and clinicians being reluctant to address the issue proactively as an integral part of treatment [8]. While a societal change towards reducing smoking and the exposure to tobacco smoke in public and work places has taken place in the UK over recent years, smoking is still largely condoned across psychiatric settings, and many mental health professionals perceive it as an important coping mechanism for patients [9]. Smoking has, furthermore, transpired to be a frequently used means of reward or punishment in achieving compliance with treatment, and to play an important part in the context of social interaction between patients and staff [10]. Of particular importance in this context

is the smokefree policy that has been implemented in mental health settings in July 2008. Whilst this is a potential avenue towards health protection and promotion in a vulnerable population, it has since been shown that there is cause for concern, as policies appear to be implemented incoherently, with smoking still being facilitated on a regular basis and viewed as the norm rather than the exception [11]. Furthermore, striking deficiencies in clinical staff knowledge with regard to smoking and its links with mental illness, including metabolic interactions with medication and use of pharmacotherapy for smoking cessation, have been identified, which arguably pose challenges to the appropriate support of patient smokers admitted to treatment environments in which their smoking behaviour is likely to change [12].

TREATMENT OF SMOKING PATIENTS WITH SEVERE MENTAL ILLNESS

Contrary to common perception, patients with severe mental illness are frequently willing to quit smoking [13] provided they receive tailored support, though success in quitting appears to be only half of that in the general population [14], and relapse rates are higher [7]. Pharmacological treatment with both NRT and bupropion (the most recent pharmacological treatment, varenicline, is currently being trialed for safety in the psychiatric population), given separately or in combination, has proven effective and well-tolerated in psychiatric populations [15]. Additional cognitive behavioural support in groups, which has been shown to have potentially beneficial outcomes on quitting attempts in the normal population [16], has been integrated into tailored behavioural programmes for patients with severe mental illness successfully [17]. As many mental health patients are severely dependent on tobacco, and typically experience changing levels of motivation to stop smoking depending on their perceived ability to address their addiction in the light of mental resources, it has been proposed that in this population, smoking reduction may be a viable route towards harm reduction and eventual abstinence [18].

However, clear guidance with regard to treatment models, including the integration of tobacco dependence treatment in care pathways and consideration of smokefree policy implementation in treatment settings, is to date missing. In view of the importance of the issue from public health, clinical, economic, sociological, and policy perspectives, this is a shortcoming that should urgently be addressed.

AIM OF THE REVIEW

To assess the effectiveness of smoking cessation and temporary abstinence interventions in mental health services, including strategies for referring people to stop smoking or hospital based stop smoking services, for the populations of interest.

RESEARCH QUESTIONS ADDRESSED

The review will address the following key research questions:

- i) How effective are smoking cessation interventions in helping people from the populations of interest?
- ii) How effective are interventions for temporary abstinence in helping people from the populations of interest?
- iii) How effective are current strategies/approaches used by secondary care mental health services for identifying and referring people from the population of interest to stop smoking or hospital based stop smoking services?
- iv) How effective are current strategies/approaches used by secondary care mental health services for identifying and providing people from the population of interest with smoking cessation information, advice and support?
- v) Which strategies/approaches are effective in encouraging mental health care professionals to record smoking status and refer populations of interest to stop smoking services?

Subsidiary questions include:

- How does the effectiveness of smoking cessation and temporary abstinence interventions vary by mental health diagnosis, gender, sexual orientation, age, ethnicity, religion, socioeconomic status, disability, and by populations of interest (including patients, household members, visitors and staff)?
- Are there differences in the effectiveness of smoking cessation and temporary abstinence interventions by deliverer, timing (or point in the care pathway), frequency, duration, and severity of dependence, and setting in which the intervention is assessed, for example in-patients versus outpatient?
- What are the adverse events and other consequences associated with using smoking cessation and temporary abstinence interventions in the populations of interest?

METHODS

INCLUSION AND EXCLUSION CRITERIA

TYPES OF STUDY DESIGNS

We included reviews of reviews, systematic reviews and guidelines (including NICE guidelines), randomised controlled trials, and non-randomised controlled trials. Controlled before and after studies, interrupted time series and uncontrolled before and after studies were also considered for potential relevance.

TYPES OF PARTICIPANTS

We considered studies which include the following populations of interest of any age who smoke:

- All users of secondary care mental health services, including those who are in the process of being referred to or have recently been discharged from child, adolescent, adult or older people mental health services:
 - In-patient, residential and long-term care for severe mental illness in hospitals, psychiatric and specialist units and secure hospitals
 - Patients who are within the care of specialist community-based multidisciplinary mental health teams
- People living in the same household as a mental health service user, such as partners, parents, other family members and carers
- Visitors to secondary care mental health setting who are not receiving treatment or care, such as relatives or friends of patients or service users
- Staff (including support staff, volunteers, agency/locum staff and staff employed by contractors)
 working in secondary care mental health settings, in particular those who have direct contact
 with patients and service users

We did not consider users of primary care services, users of secondary care services other than mental health services; and their parents, carers and other family members; staff working in, and visitors to, secondary care services other than mental health.

TYPES OF INTERVENTIONS

ACTIVE INTERVENTIONS:

We included any pharmacological, psychological, behavioural, or self-help intervention that aims to assist with smoking cessation or temporary abstinence. Interventions of relevance included pharmacological interventions, administered alone or in combination with other interventions; psychological interventions, including behavioural support, counselling and advice (with and without a pharmacological intervention); self-help approaches to smoking cessation or temporary abstinence without additional support. Behavioural therapy was categorised into high or low intensity as defined empirically by the included studies; with high intensity therapies typically involving at least

30 minutes of face-to-face contact if only one session was delivered, or at least 20 minutes of face-to-face contact where more than one session was delivered. Psychological and behavioural interventions could include concomitant use of pharmacological interventions to assist with cessation prior to the target quit date; however, in this case, use of pharmacological interventions needed to be equivalent in the active and comparator groups before and after cessation. Similarly, pharmacological interventions could include psychological or behavioural interventions; however, in this case, the type and intensity of support needed to be comparable between the active and comparator groups. Pharmacological interventions not currently licensed for temporary abstinence were also eligible for inclusion. We included any strategies, protocols or systems used by relevant health professionals to help identify smokers, record advice given and refer them to services, alone and share information between different groups of health professionals and across the care pathway.

COMPARATORS:

We included comparisons of interventions with each other (administered alone or in combination), placebo or usual care. Self-help interventions were compared to not using a self-help intervention. Approaches to improve identification, recording of advice and referrals were compared with usual care.

TYPES OF OUTCOME MEASURES

Primary outcomes of interest included the proportion of participants who made successful quit attempts; changes in mean biochemically validated levels of smoking from baseline; and self-reported cigarette consumption. Where studies presented more than one type of abstinence measure, we used prolonged or continuous abstinence in preference to point prevalence abstinence. Additionally, we used biochemical validated abstinence (such as exhaled carbon monoxide or saliva cotinine levels) in preference to self-reported abstinence, where data were available. We included studies which report the follow-up within 10 years of the completion on the intervention.

Other outcomes included an assessment of current strategies using the number of referrals to and contacts with stop smoking services; a comparison of the number of smoking cessation referrals between mental health care and other settings; assessments of improvement in health (for example, recovery rates); changes in recording or referral procedures or care pathway development, following targeted interventions to support the implementation of tobacco treatment services in mental health settings.

Further outcomes of interest included measures of self-efficacy, nicotine dependence and withdrawal, motivation, confidence, where these were reported in addition to assessing smoking cessation ascertained as described above. We additionally assessed the proportion of populations of interest with adverse events.

EXCLUSION CRITERIA

We did not consider smoking cessation or temporary abstinence interventions in primary care, medical and surgical care or obstetric care. We also did not consider policy or legislative interventions, or interventions aimed at preventing of uptake of tobacco use. We additionally excluded studies assessing the effectiveness of interventions in substance abuse (drug and alcohol).

SEARCH STRATEGY

Sensitive search strategies were developed by an information specialist in conjunction with the research team and peer-reviewed by information specialists at NICE using a combination of controlled vocabulary and free-text terms. The search strategy was initially developed in MEDLINE and was then adapted to meet the syntax and character restrictions of each included database.

The ICD-10 Classification of Mental health and Behavioural Disorders diagnostic criteria was used to refine the populations of interest to aid with searching for relevant disorders. The search strategy focused on the following ICD-10 diagnoses, for each of which we developed detailed search terms as demonstrated in the example of the search strategy:

F00-F09	Organic, including symptomatic, mental disorders
F10-F19	Mental and behavioural disorders due to psychoactive substance use
F20-F29	Schizophrenia, schizotypal and delusional disorders
F30-F39	Mood (affective) disorders
F40-F48	Neurotic, stress-related and somatoform disorders
F50	Eating disorders
F60-F62	Specific personality disorders, Mixed and other personality disorders, Enduring personality changes
F84	Pervasive developmental disorders
F90-F92	Hyperkinetic disorder, Conduct disorder, Mixed disorders of conduct and emotions

In our judgement, the search for specific terms related to the following diagnoses would not yield meaningful outcomes (owing to the fact that the respective populations are highly unlikely to constitute target groups of tobacco related research), therefore we did not to develop detailed search terms for those, but to imply inclusion of these groups through the identification of studies that include populations of 'smokers treated in mental health settings' more generically.

F51-F59 The excluded syndromes refer to nonorganic sleep disorders, sexual dysfunction (not caused by organic disorder or disease), mental and behavioural disorders associated with the puerperium, and abuse of non-dependence-producing substances

F63-F69 The excluded disorders refer to habit and impulse disorders, gender identity disorders, disorders of sexual preference, and psychological and behavioural disorders associated with sexual development and orientation

F70-F79 The excluded diagnoses refer to mental retardation

F80-F89 The excluded disorders refer to specific developmental disorders of speech and language, scholastic skills, motor function (excluding F84)

F93-F99 The excluded disorders refer to emotional disorders, social functioning, nonorganic enuresis and nonorganic encopresis with onsets specific to childhood, and tic disorders

Literature searches were conducted from 1985 onwards. The full search strategies for each database source can be found in Appendix 1. The following databases were searched:

- AMED (Allied and Complementary Medicine)
- ASSIA (Applied Social Science Index and Abstracts)
- British Nursing Index
- o CDC Smoking & Health Resource Library database
- o CINAHL (Cumulative Index of Nursing and Allied Health Literature)
- Cochrane Central Register of Controlled Trials
- Cochrane Database of Systematic Reviews (CDSR)
- o Cochrane Tobacco Addiction group Specialist Register
- Conference Papers Index (years: 2008-2012)
- o Database of Abstracts of Reviews of Effectiveness (DARE; 'other reviews' in CDSR database)
- o Database of Promoting Health Effectiveness Reviews (EPPI Centre DoPHER)
- o EMBASE
- o Health Evidence Canada
- o Health Technology Assessment (HTA) database in the CDSR database
- o HMIC
- o International Bibliography of Social Sciences
- o Medline, including Medline in Process
- o PsycINFO
- Social Policy and Practice
- Social Science Citation Index and Conference Proceedings Citation Index
- Sociological Abstracts
- o Trials Register of Promoting Health Interventions (EPPI Centre TRoPHI)
- UK Clinical Research Network Portfolio Database

The following websites were also searched for research papers relevant to the review questions:

- Smoke free http://smokefree.nhs.uk
- NHS Centre for Smoking Cessation and Training http://www.ncsct.co.uk/
- o Action on Smoking and Health (ASH) http://www.ash.org.uk
- Treat tobacco.net http://www.treatobacco.net/en/index.php
- Society for Research on Nicotine and Tobacco http://www.srnt.org
- o International Union against Cancer http://www.uicc.org
- o WHO Tobacco Free Initiative (TIF) http://www.who.int/tobacco/en
- International Tobacco Control Policy Evaluation Project http://www.itcproject.org
- o Tobacco Harm Reduction http://www.tobaccoharmreduction.org/index.htm
- o Current controlled trials <u>www.controlled-trials.com</u>
- o Association for the treatment of tobacco use and dependence (ATTUD) www.attud.org
- National Institute on drug abuse- the science of drug abuse and addiction http://www.nida.nih.gov/nidahome.html
- NICE http://www.nice.org.uk/
- Public health observatories http://www.apho.org.uk/resource/advanced.aspx
- Scottish Government http://www.scotland.gov.uk/topics/research
- Welsh Assembly Government http://wales.gov.uk/
- NHS Evidence https://www.evidence.nhs.uk/
- Joseph Rowntree Foundation http://www.jrf.org.uk/publications
- UK Centre for Tobacco Control Studies http://www.ukctcs.org/ukctcs/index.aspx

We electronically searched the World Conference on Tobacco or Health proceedings in years 2006, 2009 and 2012 (the conference is held every three years) to identify further potentially eligible papers, as this conference is not included in the databases and websites above. We also checked reference lists of included previous reviews to identify further potentially eligible studies. Additionally, we screened the electronic files of papers identified from Reviews 1, 2, 3, 6, and 7 for studies that had potential relevance.

Studies were managed during the review using the EPPI-Centre's online review software EPPI-Reviewer (version 4.0).

TITLE AND ABSTRACT SCREENING

All records from the searches were uploaded into a database and duplicate records were removed. Where no abstract was available, a web search was first undertaken to locate one; if no abstract could be found, records were screened on title alone and full-text documents were retrieved where there was any doubt.

To trial the inclusion criteria, a pilot round of screening was conducted on a random selection of 30 document titles and abstracts. Piloting was conducted by three reviewers. A reconciliation meeting was then held to discuss disagreements and suggest changes to the inclusion criteria.

Following the pilot screening, 1,143 records (10%) were double screened. The inter-rater agreement rate for double-screening was 97.7%, which was considered by the project team and NICE to be sufficiently high. As such, the remaining documents were split between two reviewers who independently screened their allocated records. Of the double-screened items, any disagreements were resolved by a third reviewer. Throughout the entire process, the reviewers discussed difficult and ambiguous records to ensure consistency.

The final inclusion criteria are presented below (also see Appendix 2 for detailed guidance and definitions used for each criterion). The criteria were applied in a hierarchical fashion.

- The document must be published during or after 1985
- o The document must report on a piece of empirical research
- o The title and/or abstract must refer to smoking cessation interventions/ services
- The study (or a component of it) must be conducted in a mental health secondary care setting, or include patients or workers in mental health services, or family/friends/visitors of mental health patients.
- The study design must involve a comparison (e.g., controlled trials, before-and-after) and/or views or process evaluation (e.g., interviews, surveys)

If the study met the above criteria and evaluated the effectiveness of an intervention, it was marked as relevant to Review 4. If the study met the above criteria and included evidence on barriers or facilitators (including knowledge, attitudes and beliefs) of using or implementing smoking cessation interventions/ services, it was marked as relevant to Review 5.

FULL TEXT SCREENING

Once all of the titles and abstracts were screened, the full-text documents were retrieved for those records marked for inclusion. The retrieved documents were then re-screened on the basis of the detail available in the full-text article by Ms Jayes using a previously piloted screening checklist (Appendix 3). A random selection of a minimum of 30% of the full-text documents was double-screened by the Ms Jayes and Dr Leonardi-Bee. The first 134 articles were double screened based on full text, and we reviewers agreed on 94%, which was deemed sufficiently high. Any disagreements

were discussed and, if necessary, resolved by Dr Ratschen. Those documents that passed the inclusion criteria on the basis of the full-text screening were included in the review.

DATA EXTRACTION AND QUALITY ASSESSMENT

Data extraction and appraisal of the quality of the included studies was performed by Dr Leonardi-Bee, with a random selection of 10% being double-assessed by Professor McNeill. Data were extracted using previously piloted data extraction forms which followed the methods as outlined in the methods manual www.nice.org.uk/phmethods2009, and PROGRESS-Plus criteria (age, sex, sexual orientation, disability, ethnicity, religion, place of residence, occupation, education, socioeconomic position and social capital) was noted. Any difference in assignment of quality was resolved through discussion. Internal and external validity of the studies was rated using the previously piloted quality appraisal checklists which followed the methods as outlines in the methods manual, with each study being coded as either ++, +, or -. ++ indicated a high quality score for internal and external validity, where the study demonstrated all or most of the checklist criteria had been fulfilled, and where these had not been fulfilled, the conclusions of the study were unlikely to alter, had this been the case. + indicated moderate quality for internal and external validity, where the study demonstrated some of the checklist criteria had been fulfilled, and where they had not been fulfilled, or not adequately described, the conclusions of the study were unlikely to alter. indicated a low quality score for internal and external validity, where the study demonstrated few or none of the checklist criteria had been fulfilled and the conclusions of the study were likely or very likely to alter, had this been the case. Composite inter-rater agreement (the per cent agreement) was calculated and reported.

DATA SYNTHESIS

The results from the studies were expressed as odds ratios (OR) with 95% confidence intervals (CI) for dichotomous outcomes; or as mean differences (MD) with 95% CIs for continuous outcomes. Where raw data were extracted which contained zero cells, to enable estimation of odds ratios, 1 was added to each cell of the 2x2 table. Where possible, we performed random effects meta-analysis to estimate weighted intervention effects across studies, and presented results using forest plots. For psychological interventions, we anticipated using technique-based meta-regression methods to classify interventions into component techniques; however, due to insufficient number of comparable studies this was not performed. Where there were insufficient studies to perform a meta-analysis, studies were described individually.

TIMING OF OUTCOME MEASURES

The timing of the follow-ups were grouped into categories to reflect the impact of the intervention at different time points; temporary (during a stay or visit at a mental health care setting), short term (outcome closest to 1 month, permitted range 1-5 months), medium term (outcome closest to 6 months, permitted range 6-11 months), long term (outcome closest to 12 months, permitted range 12-23 months), and elongated terms (outcome closest to 5 years, permitted range 2 to 10 years).

ASSESSMENT OF HETEROGENEITY

Statistical heterogeneity was quantified using recognised methods (I²).

ANALYSES TO EXPLORE REASONS FOR HETEROGENEITY

We anticipated using subgroup and sensitivity analyses and meta-regression to explore heterogeneity, for example based on class of pharmacological intervention, methodological quality, study design, length of the intervention, type and intensity of psychological intervention, measure of abstinence and validation of abstinence; but insufficient numbers of comparable studies were included in the review, thus further analysis was not permissible.

We anticipated using further subgroup analysis to assess the impact of the interventions on the gender, sexual orientation, age, ethnicity, religion, socioeconomic status, mental health diagnosis, disability, and population of interest (including patients, household members, visitors and staff); and whether the intervention varied by deliverer, timing (or point in the care pathway), frequency, duration, and severity of dependence, and setting in which the intervention was assessed, for example in-patients versus out-patient, however, this assessment was limited due to insufficient number of comparable studies.

METHODS FOR DEALING WITH MISSING DATA

Where participant drop-out lead to missing outcome data, we attempted to perform an intention-to-treat analysis using the Russell Standard.

ASSESSMENTS OF PUBLICATION BIAS

Due to insufficient numbers of comparable studies we were unable to perform funnel plots to assess publication bias (small study bias).

ADVERSE EVENT OUTCOMES

Data relating to adverse events were described qualitatively.

SOFTWARE

Data were analysed using Review Manager (version 5.1).

EVIDENCE TABLES

Evidence tables were completed for each included study.

EVIDENCE STATEMENTS

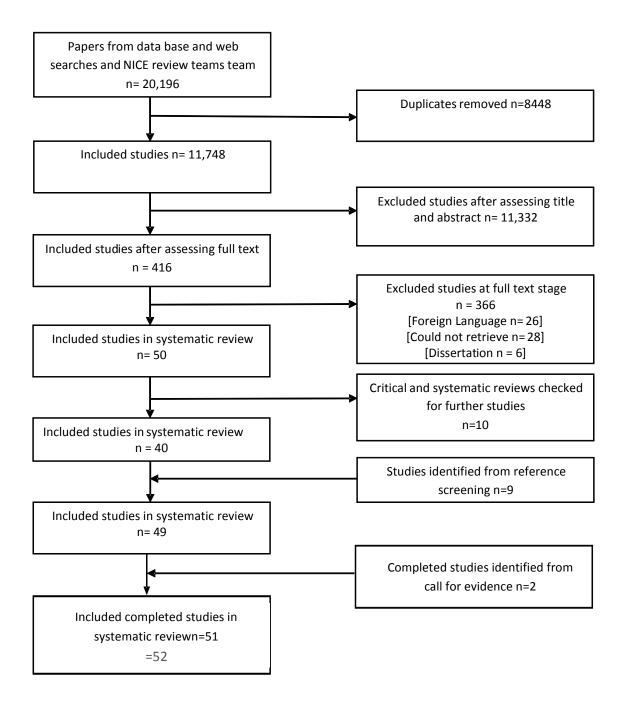
Evidence statements based on an aggregated summary of the available evidence were produced, which reflected the strength (quality, quantity and consistency) of the evidence and statements regarding its applicability were made. The quality of the evidence was categorised as strong (where statements were based on evidence from several high quality studies), moderate (where statements were based on evidence from high study, or a mixture of high and lower quality studies), weak (where statements were based on evidence from lower quality studies), or very weak (where statements were based on evidence from individual lower quality studies). Statements were also made where there is a lack of evidence. Statements regarding the applicability of the evidence to the UK setting were also reported and categorised as directly applicable, potentially applicable, or not applicable.

RESULTS

OVERVIEW OF RESULTS FROM SEARCH

20,196 references were identified from the search strategy, comprising of 20,058 references from the databases searched, 35 references located through web searches, and 103 references located through other NICE review teams. Following removal of 8,448 references due to duplication, a total of 11,748 references were screened based on their title and abstract. Of these, 11,332 references were deemed not eligible for inclusion, thus a total of 416 were screened based on their full text. We excluded a total of 366 of the full-text papers with the majority being excluded due to not fulfilling the inclusion criteria; however 26 of these were excluded due to translations not being available, 6 due to the dissertation not being available and 28 due to the full text paper being irretrievable. 10 papers were excluded from the review due to being systematic reviews or critical reviews; however, the reference lists of these reviews were screened for further studies. Additionally, we identified a further 9 eligible papers from reference scanning of identified reviews. A high inter-rater agreement rate of 83% was found between the reviewer based on data extraction and quality assessment. Following the call for evidence, we identified two further studies assessing varenicline for smoking cessation in patients with schizophrenia, and one ongoing randomised placebo-controlled multicenter trial assessing the safety and efficacy of 1mg varenicline (twice per day) given for 12 weeks for smoking cessation in 525 adult smokers with either a current or past diagnosis of major depressive disorder without psychotic features (ClinicalTrials.gov identifier: NCT01078298, sponsor Pfizer). The study was due to complete in June 2012; however, no findings from this study have been presented or published yet. Thus a total of 51 completed studies were deemed eligible for inclusion into the review (Figure 1).

Figure 1 Flow chart of study selection



OVERVIEW OF SYSTEMATIC STUDIES IDENTIFIED FROM THE SEARCH

Ten studies identified from the searches used a systematic or critical review methodology (Appendix 4), with the majority of these focusing on interventions for smoking cessation in people with schizophrenia (Bradshaw 2005, Ferron 2009, Tsio 2010a, Tsio 2010b, El-Guebaly 2002, Kisely 2008). Three focused on depression and mood disorders (El-Guebaly 2002, Hitsman 2003, Kisely 2008), and four focused on any non-organic psychiatric disorders and other disorders (Banham 2010, Heckman 2010, Bryant 2011, Kisely 2008). A summary of the reviews are presented in Appendix 5. However, because the reviews were published several years ago, and the papers included in the reviews were also identified from the search strategy, we elected to focus on presenting evidence from individual studies rather than the summarised findings from the reviews. Thus, the reviews below are not presented using evidence tables.

OVERVIEW OF PRIMARY EVIDENCE STUDIES INCLUDED IN THE REVIEW

A total of 51 primary studies were included in the review (Appendix 6), with the majority focusing on interventions for smoking cessation in people with schizophrenia. The remaining studies assessed interventions for smoking cessation in people with post-traumatic stress disorder (PTSD) (3 studies), bipolar (1 study), major depression (4 studies), or encompassed a range of mental health disorders (10 studies).

SETTINGS OF THE STUDIES

The majority of the included studies were conducted in outpatient (community) mental health populations (32 studies), with only 10 conducted in in-patients mental health populations and three conducted in both in-patient and outpatients. Six further studies were unclear with regard to their populations. Most of the studies recruited participants directly from the users of particular outpatient or in-patient mental health care clinics. The majority of the included studies were conducted in the United States (41 studies), with only a small number being conducted elsewhere in the world (Australia [3 studies], Canada [1 study], China [2 studies], Iran [1 study], Israel [1 study], Poland [1 study], and Taiwan [1 study]). The sample sizes of the included studies varied from 5 to 943. One study failed to report the sample size of the two RCTs included in the report (Culhane 2008).

INTERVENTIONS ASSESSED

A wide range of single interventions and combinations of interventions for smoking cessation were assessed within the studies, and included behavioural and pharmacotherapies given singularly or in combination. The most commonly used interventions for the smoking cessation trials were behavioural therapy (high intensity, 11 studies; low intensity, 2 studies), nicotine replacement therapy (6 studies), bupropion (10 studies), clozapine (3 studies), or NRT with behavioural therapy (3 studies), combination of NRT with bupropion (3 studies), and four studies were identified which assessed the effectiveness of varenicline. Individual studies assessed the effectiveness of contingency payments; fluoxetine, galantamine, naltrexone, contingency payments with bupropion, contingency payments with NRT. The interventions assessed for smoking reduction were bupropion

(1 study), bupropion with behavioural therapy (1 study), and contingency payment with NRT (1 study).

DESIGNS OF THE STUDIES

The majority of studies used a parallel group RCT design (35 studies); however, a small number of studies used designs based on a quasi-randomised trial (2 studies); a non-randomised trial (2 studies), cross-over design trial (4 studies), randomised before and after trial (1 study), or a non-randomised before and after trial (6 studies), or described the study as an interrupted time series design (1 study, this study appeared to be a RCT from the methods section of the paper).

OUTCOMES ASSESSED

All of the included studies assessed smoking cessation as self-reported quit, with most bioverification of smoking status either using expired CO, and/or saliva and/or urinary cotinine levels. However, different cut-off levels were used in the studies to determine bio-verified cessation; with the majority using an expired CO level ≤10ppm, whilst others commonly used ≤8ppm. Most of the successful quit attempts were assessed either short term (1-5 months post quit date) or medium term (6-11 months post quit date), with few assessing long term (12-23 months post quit date), and none assessing elongated term (2-10 years post quit date). A few studies reported temporary smoking status (during a stay or visit at a mental health care setting).

One study assessed the effectiveness of interventions for referring the population of interest to a stop smoking or hospital based stop smoking service. None of the studies included in the review assessed the effectiveness of current strategies used by secondary care mental health services for identifying, documenting smoking status and advice given, or the effectiveness of integrating smoking cessation support within care pathways to provide collaborative services across community, primary, mental health care providers. However, information on the barriers and facilitators affecting these outcomes are presented in the Barriers and Facilitators review (R5).

Other outcome measures assessed and included were the number of cigarettes smoked per day, either collected using self-report or the study researcher counting the number of cigarette butts. A wide range of treatment-related outcomes were assessed and included psychiatric symptoms, anxiety, depression, cognitive function, and quality of life measures.

QUALITY ASSESSMENT

The overall quality of the included studies varied, with 10 (20%) and 12 (24%) being awarded the highest quality score for internal and external validity, respectively; which indicated that the study demonstrated all or most of the checklist criteria had been fulfilled, and where these had not been fulfilled, the conclusions of the study were unlikely to alter, had this been the case. 18 (35%) and 26 (51%) were awarded medium quality score for internal and external validity, respectively; which indicated that the study demonstrated some of the checklist criteria had been fulfilled, and where they had not been fulfilled, or not adequately described, the conclusion of the study were unlikely to alter. Finally, 23 (45%) and 13 (25%) were awarded the lowest quality score for internal and external

validity, respectively; which indicated that few or none of the checklist criteria had been fulfilled and the conclusions of the study were likely or very likely to alter, had this been the case.

QUESTION 1A. HOW EFFECTIVE ARE SMOKING CESSATION INTERVENTIONS IN HELPING PEOPLE FROM THE POPULATION OF INTEREST?

46 primary studies were identified and included in the review which addressed this question. These studies are summarised in details in the evidence tables in Appendix 7. The findings from these studies are presented below and structured based on the type of intervention assessed, followed by the population of interest. The study design, country and internal validity quality score for each study is presented in parentheses following the citation.

BEHAVIOURAL THERAPY INTERVENTIONS

HIGH INTENSITY BEHAVIOURAL THERAPY INTERVENTIONS

Brown 2003 (RCT, USA, +) A RCT was conducted that assessed the effectiveness of motivational interviewing in 191 psychiatric in-patients aged 13-17 years who smoked at least one cigarette per week. Eligible diagnoses included mood (n=84), anxiety (n=105), disruptive behaviour (n=150), and substance related (n=136) disorders (participants could have dual disorders); however, participants with current psychotic disorders were excluded. Participants were randomised to motivational interviewing or brief advice. The motivational interviewing group received two 45-minute individual therapy sessions during hospitalisation, and following discharge they were offered NRT patches if they desired to quit smoking and smoked 10+ cigarettes per day. The brief advice group received 5-10 minutes of smoking cessation advice by the study therapist and a self-help pamphlet, and following discharge they were also offered NRT patches if they desired to quit and smoked 10+ cigarettes per day.

SMOKING CESSATION OUTCOMES

The study demonstrated no significant difference between the treatment groups on the number of cigarettes smoked per day at 12 months follow-up (p=0.74). Additionally, 7 day point prevalence (bio-verified with expired CO<10ppm and saliva cotinine<15ng/ml) was not significantly difference at one month (11.0% versus 11.0%), 6 months (13.3% versus 8.5%), or 12 months (14.0% versus 9.9%) follow-up (all p>0.30). Over the 12 month follow-up, no significant difference was seen in the odds of abstinence between the treatment groups (OR 1.16, 95% CI 0.59-2.31; p=0.38); however, the study reported having an anxiety disorder was associated with a higher odds of abstinence (OR 4.71, 95% CI 2.19-10.12; p=0.0001). On discharge, participants in the motivational interviewing group had significantly higher self-efficacy (confidence in ability to refrain from smoking) compared to those receiving brief advice (p=0.04).

Currie 2008 (quasi-RCT, Canada, +) A quasi-RCT was conducted which compared the effectiveness of 8 sessions of a smoking cessation programme as compared to only using 4 sessions in 85 out-patients participants with severe and persistent mental illness who had an interest in

quitting smoking. Both treatment groups used the same smoking cessation programme which was based on popular treatment protocol "Freedom from smoking" particularly tailored for persons with mental illness; participants were randomised to receive either the 4 session version or the 8 session version. The target quit dates was session 3 for the 4 session version, and session 4 for the 8 session version. All participants were encouraged to use NRT gum or patches.

SMOKING CESSATION OUTCOMES

The study reported 7 day point prevalence abstinence, bio-verified by expired CO, was higher in the 8 session version than the 4 session version at each time points (post-treatment, 13% versus 21%; 3 months, 15% versus 24%; 6 months, 8% versus 29%; 12 months, 21% versus 27%; no p values could be determined for the comparisons). Additionally, the study reported post-treatment 7 day point prevalence was higher in makes than females (69% versus 31%, p<0.01).

Kisely 2003 (NRCT, Australia, -) A non-randomised cross-over design study was conducted to assess the effectiveness of behavioural group therapy as compared to no intervention in an outpatient mental health population who were asked to set initial and long term goals for smoking reduction and cessation. Following baseline measurements, all participants initially received a control phase of no intervention for 8 weeks while they were on a waiting list. The intervention phase was then conducted over the next 8 weeks, which comprised of 8 weekly 1.5 hour sessions, where the intervention was conducted by a psychologist and an additional facilitator as needed. The content of the early sessions focused on developing knowledge and motivation surrounding the positive and negative effects of smoking, including short and long term benefits of stopping; with subsequent sessions covering different methods for stopping, dealing with difficult situations, relapse prevention and a smoke-free lifestyle, using CBT methods. Thirty-eight participants were recruited who had a range of mental health outcomes including schizophrenia (n=17), mood disorders (n=16), organic mental health disorder (n=4) or personality disorder (n=1).

SMOKING CESSATION OUTCOMES

The findings from the study demonstrated smoking at 8 weeks follow up, ascertained using case notes, was significantly more likely at the end of the control period than at the end of the intervention period (control, 19/19 versus intervention, 14/19; p=0.02). Half of the participants (n=10) from the cross-over trial were followed-up to three months, at which only 3 participants continued to smoke (p<0.05). The study also demonstrated at the end of the 8 weeks intervention period as compared to the control period significantly lower cotinine levels (p=0.046) and significantly lower FTND scores (p=0.002).

Morris 2011 (RCT, USA, +) A randomised controlled pilot trial was conducted to assess the effectiveness of a tobacco cessation group in addition to a quit-line service in 123 outpatients with psychiatric diagnoses who were interested in quitting regardless of their motivational readiness to quit. Participants were randomised to receive up to 10 sessions of a community based tobacco cessation group facilitated by mental health clinicians with group therapy experience in addition to a

quit-line service, or the quit-line service only. The quit-line service comprised of 5 proactive telephone calls to assist with quitting, promote healthier lifestyles and prevent relapse. All participants were entitled to up to 12 weeks of free NRT patches (21mg/day for weeks 1-6, 14mg/day for weeks 7-8, 7mg/day for weeks 9-12); however, no information was given in the paper regarding usage. The quit-line was facilitated by counsellors who were trained to assist participants with psychiatric disorders.

SMOKING CESSATION OUTCOMES

The study demonstrated participants who had received the group therapy in addition to the quit-line were significantly more likely to achieve 50% reduction in the self-reported number of cigarettes smoked per day at 6 months compared to those who solely received the quit-line (21% versus 8%; Adjusted OR 3.16, 95% CI 1.04-9.65; p=0.045).

McFall 2005 (RCT, USA, +) A RCT was conducted to assess the effectiveness of integrated care in 66 outpatients under treatment for PTSD. Participants were randomised to integrated care or usual standard of care. The integrated care comprised of 5 individual behavioural counselling sessions once a week on a weekly basis (lasting approximately 20 minutes each) and one follow-up contact. The counselling components included education about the health risks of smoking and the benefits of quitting, motivational interventions, coping strategies, and self-help reading materials. The counselling was administered by PTSD clinic prescribers and case managers. The control group received usual standard of care in which they were referred to a smoking cessation clinic, where the participant could attend one group orientation class, followed by individual sessions in which they received medications and behavioural counselling. All participants included in the trial could access the usual standard of care offered to the control group. However, the participants in the control group received no tobacco-cessation interventions from their PTSD clinic providers.

SMOKING CESSATION OUTCOMES

This study demonstrated at each assessment time (2, 4, 6 and 9 months follow-up), participants receiving integrated care were significantly more likely to be abstinent (7 day point prevalence) compared to participants receiving standard care (OR 5.23, 95% CI 1.76 to 15.54; p<0.002).

McFall 2010 (RCT, USA, ++) A RCT was conducted to assess the effectiveness of integrated care in 943 outpatients under PTSD care. All participants had PTSD related to military service. Participants were randomised to integrated care or usual standard of care. The integrated care comprised of 5 weekly individual tobacco cessation therapy sessions which focused on tobacco use education, behavioural skills for quitting, and relapse prevention. These core sessions were then followed by three follow-up visits for those who continued to smoke, and booster sessions could be administered monthly if needed. The control group received usual standard of care in which they were referred to a specialised cessation clinic, and treatment was received within 6 weeks of the referral and smoking cessation medication were prescribed either directly by the clinic staff or through the participant's general practitioner.

SMOKING CESSATION OUTCOMES

The study demonstrated bio-verified point prevalence at 6 months follow-up was significantly higher in the integrated care group compared to the usual standard care group (7 day point prevalence, 78/472 versus 34/471, p<0.001; 30 day point prevalence, 65/472 versus 28/471, p=0.001). Self-reported prolonged abstinence bio-verified by expired CO at 12 months follow-up was significantly more likely in the integrated care group compared to the usual standard care group (Adjusted OR 2.26, 95% CI 1.30 - 3.91). The treatment effect was reported to be consistent across all subgroups considered. At 18 months follow-up, bio-verified point prevalence abstinence was significantly more likely in the integrated care group compared to the usual standard care group (7 day point prevalence, 86/472 versus 51/471, p<0.001; 30 day point prevalence, 80/472 versus 44/471, p<0.001).

Chen 2002 (RCT, China, -) A RCT was conducted to assess the effectiveness of a high intensity behavioural therapy programmes on changes in health beliefs of smoking cessation in 65 outpatients diagnosed with schizophrenia or schizoaffective disorders. Participants were randomised to either a closed smoking cessation programme, consisting of 2 sessions per week for 4 weeks (duration of 1 hour each), or a control group which received no intervention. The smoking cessation programmes focused on information, motivation, strategy, and maintenance.

SMOKING CESSATION OUTCOMES

The study demonstrated 8% and 16% 7 day point prevalence quit rates in the smoking cessation programme group at week 4 and week 8. Insufficient details were given regarding the quit rates of the control group.

George 2000 (quasi-RCT, USA, +) A quasi-RCT was conducted to assess the effectiveness of a specialised schizophrenia group therapy programme as compared to a standard therapy programme in 45 participants with schizophrenia or schizoaffective disorders who were motivated to quit smoking. All participants were given nicotine replacement therapy patches (21mg/24hr) for 6 weeks starting on the target quit date (week 3), decreasing to 14mg weeks 7-10, and 7mg weeks 11 and 12. The intervention group received weekly group therapy for 10 weeks, which was based on 3 weeks of motivational enhancement therapy, followed by 7 weeks of psycho-education, social skills training, and relapse prevention strategies. The control group received 7 weeks of manualised behaviour group therapy and supportive group counselling during the 3 remaining weekly group sessions, with each session lasting 60 minutes.

SMOKING CESSATION OUTCOMES

A borderline significant difference was detected for continuous abstinence (weeks 8-12, with expired CO bio-verification) in favour of the specialised schizophrenia group therapy (32.1% versus 23.5%; p=0.06). However, at 6 months follow-up a significantly greater proportion of participants in the standard therapy program were likely to be abstinent (point prevalence) than compared to the

specialised therapy group (17.6% versus 10.7%; p<0.03). Analysis of weekly expired CO levels demonstrated similar findings.

Williams 2010 (RCT, USA, +) A RCT was conducted to assess the effectiveness of a high intensity behavioural counselling programme in 100 outpatients diagnosed with schizophrenia or schizoaffective disorders, who were motivated to quit smoking. Participants were randomised to one of two high intensity programmes, the study labeled these as 'high intensity' and 'medium intensity'; however, both can be regarded as high intensity as defined by this review in the methods section. For ease, we have elected to use the labels as reported in the paper. The high intensity programme consisted of 24 sessions (45 minute duration each), whereas the medium intensity programme consisted of nine sessions (20 minute duration each); both were given over 26 weeks. The high intensity treatment comprised of a blended approach of motivational interviewing skills and CBT relating to social skills training and relapse prevention, and education relating to NRT. The medium intensity programme focused on smoking cessation, compliance with medication and education relating to NRT, monitoring psychiatric symptoms and education relating to interactions between psychiatric medications and tobacco. Target quit date was during week 5, from which all participants received NRT patches (21mg for 12 weeks, reducing to 14mg for 4 weeks) for 16 weeks.

SMOKING CESSATION OUTCOMES

The study demonstrated no significant difference in continuous abstinence (bio-verified by CO) at 12 weeks after target quit date between the high intensity and medium intensity programmes (15.6% versus 26.2%; p=0.22). Similar non-significant findings were seen at 26 weeks post target quit date (p=0.67) and at one year (p=0.78). No significant differences were seen from baseline to week 12 post target quit date between the high and medium intensity programmes for CO reduction (p=0.76) or the number of cigarettes smoked per day (p=0.35). A survival analysis assessing the time to first cigarette lapse was not significantly difference between the high and medium intensity programmes in a subset of 69 participants (mean 5.1 versus 6.3 days; p=0.32).

Wojtyna 2009 (NRCT, Poland, -)A non randomised pilot trial was conducted to assess the effectiveness of CBT in 44 heavy smoking in-patients who had a diagnosis of schizophrenia or depression. Participants received CBT or educational training for 12 weeks. The CBT group received 2 hour weekly therapeutic sessions which focused on enhancing self-esteem and weekly sessions on educational training. The study was reported in abstract format, with little details given about the interventions.

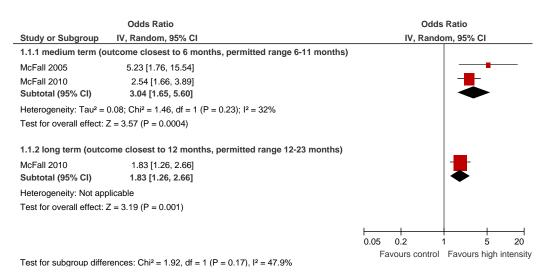
SMOKING CESSATION OUTCOMES

The study demonstrated participants in the CBT group were significantly more likely to report stopping smoking compared to the education training only group (OR 3.64, 95% CI 1.04-12.80; p=0.04). After treatment was completed, the study reported the CBT group smoked less than the education training only group.

META- ANALYSES OF HIGH INTENSITY BEHAVIOURAL THERAPY INTERVENTIONS

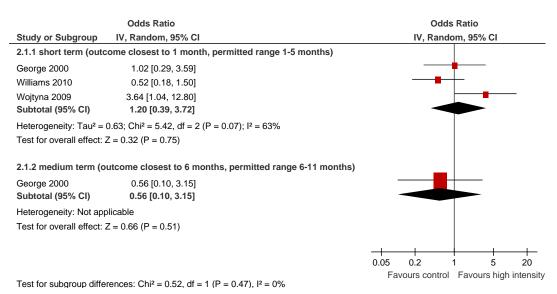
A random effects meta-analysis was conducted to assess the effect of high intensity behavioural therapy compared to control on point prevalence smoking cessation in PTSD. In a pooled analysis of two comparable studies in terms of package and delivery (McFall 2005 [RCT, USA, +]; McFall 2010 [RCT, USA, ++]), high intensity behavioural therapy significantly was effective for smoking cessation in the medium term (pooled OR 3.04, 95% CI 1.65-5.60, I²=32%; Figure 2), and long term (OR 1.83, 95% CI 1.26-2.66; Figure 2) in PTSD. A similar significant effect was seen for continuous abstinence at long term follow-up (OR 2.26, 95% CI 1.30-3.91; McFall 2010 [RCT, USA, ++]).

Figure 2 Meta-analysis of high intensity behavioural therapy for smoking cessation in PTSD



A random effects meta-analysis was conducted to assess the effect of high intensity behavioural therapy compared to control on smoking cessation in schizophrenia. In a pooled analysis of three studies (George 2000 [quasi-RCT, USA, +]; Wojtyna 2009 [NRCT, Poland -]; Williams 2010 [RCT, USA, +]), high intensity behavioural therapy was no more effective for smoking cessation in the short term (pooled OR 1.20, 95% CI 0.39-3.72, I²=63%; Figure 3), or in the medium term (OR 0.56, 95% CI 0.10-3.15; George 2000 [quasi-RCT, USA, +]; Figure 3) than control in schizophrenia. Please note for the Williams 2010 (RCT, USA, +) trial we have compared the effectiveness of high intensity versus medium intensity as defined empirically by the trial.

Figure 3 Meta-analysis of high intensity behavioral therapy for smoking cessation in schizophrenia



EVIDENCE STATEMENTS

ES1.1 There is moderate evidence from two trials (McFall 2005 [RCT, USA, +]; McFall 2010 [RCT, USA, +]) to suggest integrated tailored behavioural therapy was more effective for increasing smoking cessation in outpatients for PTSD in the short (pooled OR 3.04, 95% CI 1.65-5.60) and long (OR 1.83, 95% CI 1.26-2.66) term than usual standard of care (referral to a specialised smoking cessation clinic).

ES1.2 There is mixed weak evidence from four studies regarding the effectiveness of high intensity behavioural therapy in people with psychiatric disorders. One study (Currie 2008 [Quasi-RCT, Canada, +]) suggested high intensity behavioural therapy given for 8 weeks was marginally more effective than given for 4 weeks in outpatients; however no formal comparisons could be made to assess statistical significance. Evidence was mixed from two further studies where one study demonstrated no significant difference in abstinence between motivational interviewing or brief advice in 191 in-patients (Brown 2003 [RCT, USA, +]; long term outcome, OR 1.16, 95% CI 0.59-2.31), whereas the other demonstrated significantly fewer people smoked at short term follow-up in the high intensity behavioural therapy group compared to no intervention in 38 outpatients (Kisely 2003 [RCT, Australia, -]). However, there was evidence from one study of 123 outpatients (Morris 2011 [RCT, USA, +]) which suggested high intensity behavioural therapy in addition to a quit-line service was more effective than quit-line service alone for reducing cigarette consumption (OR 3.16, 95% CI 1.04-9.65).

ES1.3 There is moderate evidence from three studies (George 2000 [quasi-RCT, USA, +]; Wojtyna 2009 [NRCT, Poland, -]; Williams 2010 [RCT, USA, +]) to suggest high intensity behavioural therapy is no more effective than lower intensity behavioural therapy for smoking cessation in the short (Pooled OR 1.20, 95% CI 0.39-3.72) or medium (OR 0.56, 95% CI 0.10-3.15) term in in-patients and outpatients with schizophrenia. Please note that two of these studies (George 2000 [quasi-RCT, USA, +]; Williams 2010 [RCT, USA, +]) gave all participants NRT in addition to their behavioural therapy, and the intensity of the behavioural therapy in the control group of the Williams 2010 [RCT, USA, +] was relatively high.

The majority of evidence on high intensity behavioural therapy is directly applicable to the UK setting, as there is no reason to assume that the interventions could not be implemented in UK outpatient and in-patient settings. Six of the studies were conducted in the USA, with individual studies being conducted in Australia, Canada, China, and Poland.

Table 1 Summary evidence table for high intensity behavioural therapy

Study details	Location and setting	Description of population	Outline of study	Internal validity score
Brown 2003 RCT, n=191	Location: USA Setting: In-patient	13-17 year olds, reporting smoking at least one cigarette per week for 4 weeks before hospitalisation, access to phone, DSM-IV criteria for anxiety disorder, disruptive and behavioural disorder, substance related disorder Motivation: Not reported	Intervention: Motivational interviewing, two 45 minute individual sessions while hospitalised. Following discharge received 2 NRT patch in those desired to quit, medically eligible, and smoked 10+ cigarettes per day. Control: Brief advice, 5-10 minutes of advice to quit smoking by study therapist. A copy of "I Quit!" self help pamphlet given too. NRT patch regimen allowed once after discharge Outcome: Point prevalence abstinence (7 day bio-verified by CO<10ppm and saliva cotinine <15ng/ml), number of cigarettes smoked per day, self-efficacy	Limitations: High participation refusal rate, caution needed to how generalisable the results are to general population of adolescent smokers, level of contact different between groups so difference may be due to this rather than content of treatment, specific to inpatients
Chen 2002 ITS, n=65	Location: China Setting: Outpatient	DSM — IV criteria for schizophrenia or schizoaffective disorder, 20+ cigarettes per day, participants who could stay for at least 60 minutes to participate in study, literate, willing to complete questionnaire Motivation: Not reported	Intervention: Smoking cessation programme – closed and time limited format. 8 sessions twice per week of 1 hour duration per session Control: No intervention Outcome: Point prevalence smoking abstinence (7 day)	Limitations: : One psychiatric hospital, methods very unclear, no bio-verified smoking abstinence, control group had no intervention, short outcome
Currie 2008 Quasi-RCT, n=85	Location: Canada Setting: Outpatient	Severe and persistent mental illness (schizophrenia, mood disorders, other conditions), on one or more psychotic medications including antipsychotics, mood stabilizers, anxiolytics, antidepressants Motivation: Interest in quitting smoking	Intervention: 8 session version of smoking cessation program. NRT patches and gum encouraged Control: 4 session version of smoking cessation program. NRT patches and gum encouraged Outcome: Point prevalence abstinence (7 days, bio-verified with expired CO<10ppm), number of cigarettes per day in non-quitters	+ Limitations: Non-random assignment, different program lengths, low quit rate, lack of continuous abstinence

Review 4: Effectiveness of smoking cessation interventions in mental health services

George 2000 Quasi-RCT, n=45	Location: USA Setting: Unclear	DSM-IV criteria for schizophrenia or schizoaffective disorder, and nicotine dependence, FTND≥5 Motivation: Motivated to quit smoking	Intervention: Specialised schizophrenia group therapy treatment, weekly group therapy for 10 weeks, comprising of 3 weeks of motivational enhancement therapy, and 7 weeks of psychoeducation, social skills training, relapse prevention strategies + NRT (21mg/day) Control: American Lung Association Programme, 7 weeks motivated behaviour group therapy programme and supportive group counselling during the remaining 3 weekly group sessions. Each session 60 minutes duration + NRT (21mg/day) Outcome: Point prevalence abstinence, continuous abstinence (weeks 8 to 12), expired CO levels	Limitations: Small sample size, not truly randomised with significant baseline differences, post-hoc analyses for atypical versus typical comparisons, setting unclear, no psychological outcomes assessed
Kisely 2003 UBA, n=38	Location: Australia Setting: Outpatient	10+ cigarettes smoked per day, 18-65 years of age, clinically stable, psychiatric diagnosis Motivation: Not reported	Intervention: 8 weekly 1.5 hour sessions behavioural therapy Control: No intervention Outcome: Retrieved case notes to assess the number of times tobacco use was recorded in the notes, FTND scores, urinary cotinine	Limitations: High attrition rate, non-blinded assessment of outcome, no blinding of treatments, no control, short term follow-up, non-randomised design
Morris 2011 RCT, n=123	Location: USA Setting: Outpatient	Psychiatric diagnoses and continued to receive treatment as usual during the course of the study, at least 5 cigarettes per day, 18+ years of age, informed consent and participation in groups, English speaking Motivation: Interested in quitting regardless of motivational readiness to quit	Intervention: Quitline service and community tobacco cessation group, up to 10 sessions based on "Smoking Cessation for Persons with Schizophrenia" Control: Quitline service only, through fax referral Outcome: Point prevalence abstinence (7 day, bio-verified by CO<6ppm), 50% reduction in self reported number of cigarettes smoked from baseline	Limitations: Small sample size, drop-out related to psychiatric diagnosis (highest in those with depression), training may have been insufficient for mental health illness population, no results reported for cessation for each treatment group, difference intensity of treatment for behavioural support which may be related to differences in outcome, rather than the content of the sessions

McFall 2005 RCT, n=66	Location: USA Setting: Outpatient	DSM-IV criteria for PTSD, 10+ cigarettes smoked per day Motivation: Willing to receive smoking cessation treatment	Intervention: Integrated care — 5 individual behaviour counselling cessations, once a week and one follow-up contact, duration about 20 minutes each Control: Usual standard of care — referred to Veterans Affairs Puget Sound Health Care Systems Smoking cessation clinic, one group orientation class, individual session in which receive treatment and behavioural counselling, received no tobacco-cessation interventions from PTSD clinic provider Outcome: Point prevalence abstinence (7 day, expired CO≤10ppm)	Limitations: No clearly demarcated quit date or end of intervention period, no biomarkers on long term smoking cessation, small sample size, different number of sessions between intervention and control, therefore differences may be due to number of contacts rather than content
McFall 2010 RCT, n=943	Location: USA Setting: Outpatient	DSM-IV diagnosis for PTSD, engaged in outpatient PTSD care, PTSD related to military service, 10+ cigarettes smoked per day on at least 15 out of 30 days before screening Motivation: Consented to receive cessation interventions	Intervention: Integrated care — PTSD clinicians delivered individual sessions based on 5 weekly core tobacco cessation sessions focusing on tobacco use education, behavioural skills for quitting smoking, setting a quit date and relapse prevention. Cessation medications allowed. Three follow-up monthly booster visits re-applied smoking cessation treatment to continued smokers Control: Usual standard of care - referral to specialised cessation clinics at each site, treatment within 6 weeks of referral, prescribed medications directly or through general practitioners Outcome: Prolonged abstinence (self-report and bio-verified by CO≤8ppm and urine cotinine<100ng/ml), point prevalence abstinence (7 day and 30 day)	Limitations: Selected sample of predominately older male Vietnam-era veterans with chronic PTSD and co-occurring depression, lack of blinding for outcome assessor, number of session differed between the groups, therefore difference could be related to higher contact rather than content of sessions
Williams 2010 RCT, n=100	Location: USA Setting: Outpatient	DSM-IV criteria for schizophrenia or schizoaffective disorder, more than 10 cigarettes smoked per day, atypical antipsychotic medication Motivation: Motivated to quit smoking	Intervention: Behavioural counselling — Treatment of Addiction to Nicotine in Schizophrenia (TANS) — high intensity treatment of 24 sessions (45 minutes duration each) + NRT patches (21mg/day) Control: Medication management (MM) — moderate intensity treatment of 9 sessions (20 minutes duration each) + NRT patches (21mg/day) Outcome: Continuous abstinence (bio-verified by	+ Limitations: Clinicians in trial were trained and delivered both TANS and MM treatments which could have blurred the distinction between the two treatments, NRT medication may have minimized the

Review 4: Effectiveness of smoking cessation interventions in mental health services

			CO<10ppm), point prevalence abstinence (7 day), time to first lapse to smoking	behavioural therapy differences, different number
				of sessions, so difference may be due to number of contacts
				rather than content of sessions
Wojtna	Location: Poland	Mentally ill heavy smokers	Intervention: CBT, 12 weekly 2 hour therapeutic sessions	-
2009 NRCT, n=44	Setting: In-patient	(diagnoses included schizophrenia and depression) Motivation: Not reported	concentrating on enhancing self-esteem, and 12 weekly educational sessions Control: Education training sessions only Outcome: Smoking abstinence, self-reported number of cigarettes smoked per day	Limitations: : Lack of randomisation, lack of blinding, no intention to treat analysis, lack of information about population and methods

LOW INTENSITY BEHAVIOURAL THERAPY INTERVENTIONS

Axtmayer 2011 (RCT, USA, -) A randomised controlled pilot trial was conducted to assess the effectiveness of a telephone care coordination programme in 128 outpatients who were referred by their mental health providers. Participants were randomised to receive telephone counselling from a State Quitline, or face-to-face counselling from a specialist stop smoking advisor.

SMOKING CESSATION OUTCOMES

The study reported a significant reduction in the number of cigarettes smoked from baseline to follow-up at 2 months for participants who received at least one counselling session in both the State Quitline (mean 16.1 versus 9.3 cigarettes/day; p<0.0009) and Veteran Affairs counsellor (mean 17.9 versus 11.1 cigarettes/day; p=0.001) groups. No comparisons were made between treatment groups.

Dixon 2009 (cluster RCT, USA, ++) A cluster RCT was conducted to assess the effectiveness of a low intensity behavioural intervention in 304 outpatients with schizophrenia or schizoaffective disorders from mental health clinics. The low intensity behavioural intervention was implemented either immediately in 3 mental health clinics, or delayed for 6 months in 3 other mental health clinics. The intervention consisted of the '5 A's', based on i) assessing whether the participant smoked, ii) advising identified smokers to quit immediately, iii) assess the willingness of the participant to make a quit attempt within the next 30 days, iv) assist those identified as willing to make optimal quitting plans, which included provision of education handouts, v) arrange for next visit, which was likely to include group behavioural therapy.

SMOKING CESSATION OUTCOMES

The study demonstrated no significant difference from baseline to 6 months follow-up for whether the participant had smoked in the last 7 days between the immediate and delayed implementation groups (self-report smoking status, p=0.73; expired CO<10ppm, p=0.14). Additionally, no significant difference was seen from baseline to 6 months follow-up for in the number of cigarettes smoked in the last 7 days between the immediate and delayed implementation groups (p=0.36).

EVIDENCE STATEMENTS

- **ES2.1** There is very weak evidence from one RCT in 128 mental health outpatients (**Axtmayer 2011** [RCT, USA, -]) to suggest brief intervention either from using a Quitline or a face-to-face counsellor resulted in a significant reduction in the number of cigarettes smoked per day from baseline (Mean reductions from 16.1 to 9.3 cigarettes/day, 17.9 to 11.1 cigarettes/day, respectively).
- **ES2.2** There is moderate evidence from one cluster RCT in 304 outpatients with schizophrenia or schizoaffective disorders (**Dixon 2009 [cluster RCT, USA, ++]**) to suggest low intensity behavioural support resulted in no significant difference in abstinence or smoking consumption.

The evidence from the two studies based on low intensity behavioural therapy is directly applicable to the UK setting as there is no reason to assume the interventions could not be implemented in UK outpatient and in-patient settings. Both studies were conducted in the USA.

Table 2 Summary evidence table for low intensity behavioural therapy

Study details	Location and setting	Description of population	Outline of study	Internal validity score
Axtmayer 2011 RCT, n=128	Location: USA Setting: Outpatient	Smokers with mental illness Motivation: not reported	Intervention: Telephone care coordination programme with counselling from a State Quitline Control: Face-to-face counselling from a Veterans Affairs counsellor Outcome: Number of cigarettes smoked per day	Reasons: Insufficient details given in abstract, small sample size, criteria for mental health disorder not provided, only performed within group comparisons, no bioverification of smoking status
Dixon 2009 Cluster RCT, n=304	Location: USA Setting: Outpatient	DSM-IV criteria for schizophrenia spectrum disorder or affective psychoses or other psychoses, 18-64 years, at least 1 cigarette per month, English speaking, at least 2 appointments with psychiatrist in past 6 months, informed consent Motivation: Not reported	Intervention: Clinics wide immediate implementation of the 5 A's (i. assessing whether the participant smoked, ii. advising identified smokers to quit immediately, iii. assess the willingness of the participant to make a quit attempt within the next 30 days, iv. assist those identified as willing to make optimal quitting plans, which included provision of education handouts, v. arrange for next visit, which was likely to include group behavioural therapy) Control: Delayed implementation of 5 A's for 6 months, then implemented after delay Outcome: Point prevalence (7 day, bio-verified by expired CO<10ppm), self-report number of cigarettes smoked per week	Limitations: Relatively short term follow-up, participants not selected based on motivation, sites may have varied

CONTINGENCY PAYMENTS

CONTINGENCY PAYMENTS

Roll 1998 (USA, -) A non-randomised within-subject reversal design (Active →Control→Active) was conducted to assess the effectiveness of contingency payments in 11 outpatients undergoing treatment for schizophrenia or schizoaffective disorders, of which none considered ceasing their smoking upon entering the trial. During the baseline phases at weeks 1 and 3, participants were visited once per day in the afternoon and given \$5 US for their participation. During the treatment phase in week 2, participants were visited three times per day and received cash payments if they were deemed abstinent as assessed by expired CO levels≤11ppm. \$3 US was given for the first reading below the cut-off, and \$0.50 for each subsequent reading throughout the week. Participants also received \$10 US bonuses whenever three consecutive reading were below the cut-off in addition to their scheduled payments. Thus the total amount that could be received across all three conditions was \$147 US.

SMOKING CESSATION OUTCOMES

There was a significant difference in the mean expired CO levels across the three conditions (mean 35.9 versus 15.9 versus 25.9ppm; p<0.05). Additionally, the total numbers of expired CO levels≤11pppm between the baseline phases and the active phase were significantly different (baseline 1 versus active, p=<0.05; baseline 2 versus active, p<0.05); however, no significant difference was seen between the baseline phases (p>0.05).

EVIDENCE STATEMENT

ES3.1 Weak evidence from one non-randomised within-subject reversal design trial (**Roll 1998** [**NRCT, USA, -**]) suggested contingency payments rewards significantly reduced expired CO levels in 11 outpatients undergoing treatment for schizophrenia or schizoaffective disorders.

The evidence for contingency payments as an intervention for smoking cessation is potentially applicable to the UK as intervention may be feasible to the UK setting; however, this does not reflect current clinical practice in the UK. The study was conducted in the USA.

Table 3 Summary evidence table for contingency payments

Study details	Location and setting	Description of population	Outline of study	Internal validity score
Roll	Location: USA	DSM –IV schizophrenia or	Intervention: Contingency payment, week 2 of trial, visited	-
1998	Setting: Outpatient	schizoaffective disorder,	three times per day, if expired CO was ≤11pm, they received	Limitations: More visits in the
Within		undergoing treatment for	payment. Total amount if abstinent on all 15 reading for the	intervention phase than control
participant		schizophrenia, current cigarette	week was \$147 US	phase, small sample size,
reversal		smokers, 18+ years of age,	Control: Week 1 and 3, visited once per day, received \$5 US	abstinence not assessed, short
design, n=11		expired CO≥18ppm	for each day irrespective of CO reading	follow-up
		Motivation: None considering	Outcome: Number of expired CO readings≤11ppm, mean	
		quitting cigarette smoking up	expired CO levels	
		on entering the study		

PHARMACOTHERAPIES

BUPROPION

Hertzberg 2001 (RCT, USA, +) A RCT was conducted to assess the effectiveness of bupropion in 15 male combat veterans outpatients who had a primary diagnosis of PTSD. Participants were randomised to bupropion SR (initial dose 150mg every morning for 3-4 days, increasing to 150mg given twice daily) or a matching placebo, for 12 weeks. The target quit date was set for at least one week post commencement of treatment. The study assessed outcomes at week 2, week 8, week 12 and 6 months. Sustained abstinence bio-verified by expired CO was measured, however no formal analyses were conducted due to 80% (4 out of 5 participants) of the placebo group failing to stop smoking or sustain their cessation and through not completing the 12 week trial.

SMOKING CESSATION OUTCOMES

At 12 weeks follow-up, no significant difference in sustained abstinence was seen between the groups (6/10 versus 1/5; p=0.282).

Weinberger 2008 (RCT, USA, -) A randomised controlled pilot trial was conducted to assess the effectiveness of bupropion for smoking cessation in 5 outpatients with a diagnosis of bipolar. Participants were randomised to receive bupropion intermediate release formulation (75mg once/day for 3 days increasing to 150mg [SR formulation] orally once/day for 4 days, increasing to 150mg orally twice/day by day 15), or a placebo, for a total of 10 weeks. All of the participants received weekly manualised behavioural group therapy session.

SMOKING CESSATION OUTCOMES

One out of the 2 patients randomised to bupropion achieved self-reported smoking abstinence with bio-verification using expired CO compared to none of the 3 participants in the placebo group.

Akbarpour 2010 (RCT, Iran, +) A RCT was conducted to assess the effectiveness of bupropion in 32 male in-patients diagnosed with schizophrenia. Participants were randomised to bupropion SR (150mg/day orally for 3 days, increasing to 300mg/day orally), or placebo, for 8 weeks.

SMOKING CESSATION OUTCOMES

The study demonstrated a significant reduction in the number of cigarettes smoked per day from baseline to week 8 in the bupropion group (mean 15.0 versus 11.1; p=0.008), but no significant reduction in the placebo group (mean 13.1 versus 13.4; p=0.72). A multivariable analysis demonstrated bupropion was significantly associated with increased likelihood of smoking abstinence at 12 weeks compared to placebo (p=0.03, data were not presented in a useable format for meta-analysis).

Bloch 2010 (RCT, Israel, -) A RCT was conducted to assess the effectiveness of bupropion in 61 outpatients with diagnoses of schizophrenia or schizoaffective disorders, who expressed a strong desire to quit or at least significantly reduce the number of cigarettes smoked. Participants received either bupropion at an initial dose of 150mg/day for 3 days increasing to 150mg twice per day, or placebo, for 14 weeks following a 2 week medication stabilisation period. All participants received 15 sessions of CBT over a 14 week period.

SMOKING CESSATION OUTCOMES

The study reported no significant treatment effect was seen for the self-reported number of cigarettes smoked per day between the bupropion and placebo groups at the end of 14 weeks (p>0.1); however, a significant reduction in the number of cigarettes smoked was seen when comparing baseline to week 14 (p<0.001).

Evins 2001 (RCT, USA, +) A RCT was conducted which assessed the effectiveness of bupropion in 18 outpatients diagnosed with schizophrenia, who had a desire to quit smoking. All participants received brief advice about smoking cessation, and were then randomised to bupropion SR (150mg/day), or placebo, for 12 weeks. Participants received CBT group therapy (9 weekly sessions, 1 hour duration each).

SMOKING CESSATION OUTCOMES

The study demonstrated no significant difference in abstinence from smoking (bio-verified by expired CO levels or serum cotinine) between the bupropion and placebo groups on the target quit date (3/9 versus 1/9; p=0.58), and at week 12 (sustained abstinence, 1/9 versus 0/9). However, at week 12, some evidence of a significant difference was seen between the treatment groups for those who achieved at least a 50% reduction in the number of self-reported cigarettes smoked per day (bio-verified with 30% reduction in expired CO levels) (6/9 versus 1/9; p=0.05); but no significant effect was seen between the treatment groups at the 6 month follow-up (3/9 versus 1/9). Levels of expired CO were significantly more reduced from baseline in the bupropion group as compared to placebo at week 12 (mean difference, 14.8ppm; p<0.01) and week 24 (mean difference, 14.3ppm; p=0.03). Additionally, the change in serum cotinine levels from baseline to week 12 were lower in the bupropion group compared to placebo (mean difference, 108ng/ml).

Evins 2005 (RCT, USA, ++) A RCT was conducted to assess the effectiveness of bupropion in 57 outpatients diagnosed with schizophrenia or schizoaffective disorders, who were willing to set a smoking quit date. Participants were randomised to bupropion (150mg/day for 7 days, if tolerated medication okay, then dose was increased to 150mg twice/day for 11 weeks), or placebo, for 12 weeks. All participants received 12 weekly sessions of CBT.

SMOKING CESSATION OUTCOMES

The study demonstrated those taking bupropion were significantly more likely to achieve continuous abstinence compared to placebo at 1 week immediately following target quit date, where 7 day point prevalence abstinence (bio-verified by CO<9ppm) was 36% versus 7%, respectively (p=0.016).

The significant difference in 7 day point prevalence abstinence was maintained to week 12 (16% versus 0%; p=0.043); however, no significant difference between the treatment groups was seen at week 14 (8% versus 3.6%) or at week 24 (4.0% versus 3.6%). From weeks 4-12, expired CO levels were significantly lower in the bupropion group compared to placebo (p=0.029), with mean reductions in expired CO levels significantly different from baseline to week 12 (mean reduction, 44% versus 20%), but not significant difference was seen in mean reductions of expired CO levels for weeks 14 to 24. Mean duration of abstinence was significantly longer in the bupropion group compared to placebo (mean, 2.0 versus 0.25 weeks; p=0.005). The change from baseline in the self-reported number of cigarettes smoked per day between the bupropion and placebo groups was significantly different at week 12 (mean reduction, 26.5 versus 10.2 cigarettes/day; p=0.002), and week 14 (p=0.018); but the difference was not statistically significant at week 18 or week 24.

Evins 2007 (RCT, USA, ++) A RCT was conducted which assessed the effectiveness of bupropion in 51 outpatients diagnosed with schizophrenia, who were willing to set a smoking quit date. Participants were randomised to receive bupropion (150mg per day for 7 days, increasing to twice daily for 11 weeks), or placebo (using the regimen as the active group), for 12 weeks. All participants additionally received 12 one hour weekly smoking cessation programme sessions. Following setting a target quit date; all participants received NRT patches (21mg/day for 4 weeks, decreasing to 14mg/day for 2 weeks, decreasing to 7mg/2 weeks). NRT gum (2mg) was used as needed up to a maximum dose of 18mg/day.

SMOKING CESSATION OUTCOMES

The study demonstrated 4 week abstinence (week 4-8) was significantly more likely in the bupropion group compared to the placebo group (52% versus 19%; OR 4.6, 95% CI 1.3-16; p=0.014); however, differences between the groups after week 8 became non-significant (week 12 [bio-verified by CO], OR 2.4, 95% CI 0.66-8.4; 3 months follow-up, OR 3.0, 95% CI 0.92-7; 12 month follow-up, OR 1.6, 95% CI 0.25-11). Significant differences were seen in the proportion of participants achieving at least a 50% reduction in smoking (week 12, 60% versus 31%, OR 3.4, 95% CI 1.1-10, p=0.036; week 24, 32% versus 7.7%, OR 5.7, 95% CI 1.1-30, p=0.039); however no significant difference was seen between the groups at short term follow-up (8 weeks, 60% versus 35%, OR 2.8, 95% CI 0.91-8.8). The study also reported differences in the number of cigarettes smoked per day between the bupropion and placebo groups at week 12 (mean difference, -21 versus -11 cigarettes/day) and at week 24 (mean difference, -9.5 versus -2.9 cigarettes/day); however no significance levels were reported. Expired CO levels were significantly lower in the bupropion group compared to placebo from weeks 4-24 (mean difference, -7.6ppm; p=0.006), and at each time point (p=0.002).

Fatemi 2005 (RCT, USA, -) A randomised controlled cross-over trial was conducted to assess the effectiveness of bupropion for smoking reduction in 10 outpatients with a diagnosis of schizophrenia or schizoaffective disorders, who were encouraged to reduce their smoking consumption rather than cease smoking entirely. Participants were randomised to bupropion (dose not stated), or placebo, in a cross-over design with a one week washout period between treatments.

The treatment phases were given for three weeks and outcome measures were taken at the end of the third week.

SMOKING CESSATION OUTCOMES

The study reported no difference in the self-reported number of cigarettes smoked per day between the bupropion and placebo groups; however, there appeared to be reductions from baseline to week 3 in expired CO levels, urine cotinine and metabolite levels during the bupropion phase, whereas these measures all increased during the placebo phase from baseline to week 3.

George 2002 (RCT, USA, ++) A RCT was conducted to assess the effectiveness of bupropion in 32 outpatients with schizophrenia or schizoaffective disorders who expressed a strong desire to quit smoking. Participants were randomised to bupropion SR (initial dose 150mg orally daily for 3 days increasing to 150mg orally twice per day), or matching placebo, for 10 weeks. All participants additionally received smoking cessation group therapy for 10 weeks on a weekly basis with each session lasting 60 minutes. The target quit date was during the 3rd group therapy session on week 3.

SMOKING CESSATION OUTCOMES

At 10 weeks follow-up, the study demonstrated bupropion was significantly more likely to result in continuous abstinence (week 7-10, bio-verified by CO<10ppm) compared to placebo (37.5% versus 6.3%; p<0.05). However at 6 month follow-up, no significant difference was seen in the 7 day point prevalence estimates between the bupropion and placebo groups (18.8% versus 6.3%; p=0.29). Bupropion significantly reduced CO levels compared with placebo (p<0.05), and a significant reduction in the self-reported number of cigarettes smoked per day in the bupropion groups as compared to placebo (p<0.05).

Li 2009 (RCT, China, -) A RCT was conducted to assess the effectiveness of bupropion in 69 male in-patients who were diagnosed with schizophrenia. Participants received bupropion (75mg twice/day for 1 week, increasing to 150mg twice/day for 3 weeks), or placebo, for 4 weeks.

SMOKING CESSATION OUTCOMES

The study reported a significant decrease in the number of cigarettes used per day between the bupropion and placebo groups at the end of the first week of treatment (p<0.01), at the end of week 4 (p<0.01), and at the end of the trial (week 8, p<0.01).

Weiner 2011b (RCT, USA, ++) A RCT was conducted to assess the effectiveness of bupropion in 46 outpatients diagnosed with schizophrenia or schizoaffective disorders, who were interested in quitting or cutting down their smoking. Participants were randomised to receive bupropion SR (150mg/day for 3 days, increasing to 150mg twice/day), or placebo, for 12 weeks. The randomised treatments started on week 2. Participants additionally received 9 week support group smoking programme, with NRT being offered to all, from baseline (week 0).

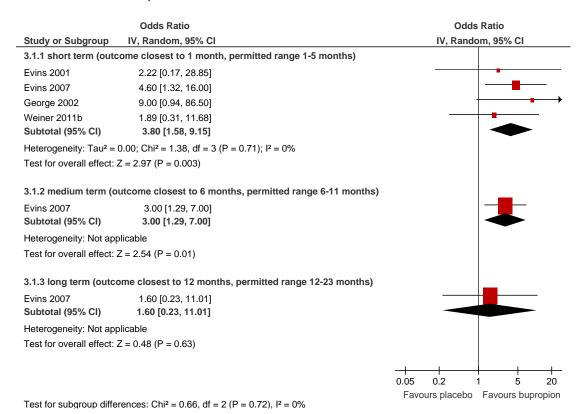
SMOKING CESSATION OUTCOMES

The study demonstrated no significant difference in sustained abstinence (week 10-14, bio-verified by CO<10ppm) between the bupropion and placebo groups (18% versus 11%; p=0.67). Weekly point prevalence abstinence numerically favoured the bupropion group over the course of the trial; however, no statistically significant difference was detected (p=0.29). Additionally, no significant differences were seen between the treatment groups over the course of the trial for expired CO levels (p=0.54), FTND scores (p=0.16), or urinary cotinine levels (p=0.13).

META-ANALYSIS FOR BUPROPION

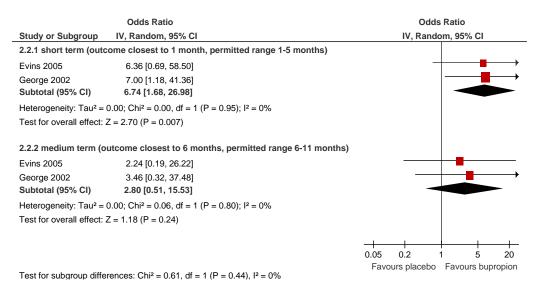
A random effects meta-analysis was conducted to assess the pooled effectiveness of bupropion as compared to placebo on **continuous abstinence** at short, medium and long term outcomes in schizophrenia or schizoaffective disorders. A pooled analysis of 4 studies demonstrated bupropion was effective for short term smoking cessation (OR 3.80, 95% CI 1.58-9.15, I²=0%; Figure 4). Findings from one study suggested bupropion was effective at medium term (OR 3.00, 95% CI 1.29-7; Figure 4); however, there was no evidence that it was effective at long term (OR 1.60, 95% CI 0.23-11.01; Figure 4). Please note that all the participants in two of the trials in the meta-analysis received NRT (**Evins 2007 [RCT, USA, ++]**; **Weiner 2011b [RCT, USA, ++]**).

Figure 4 Meta-analysis of bupropion for smoking cessation (continuous abstinence) in schizophrenia



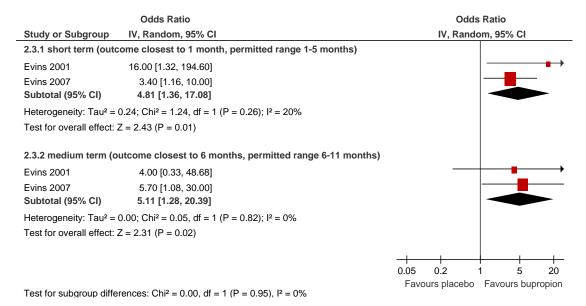
A random effects meta-analysis was conducted to assess the pooled effectiveness of bupropion as compared to placebo on **7 day point prevalence** abstinence at short and medium outcomes in schizophrenia or schizoaffective disorders. A pooled analysis of 2 studies demonstrated bupropion was effective for short term smoking cessation (OR 6.74, 95% CI 1.68-26.98, I^2 =0%; Figure 5), but not at medium term outcome (OR 2.80, 95% CI 0.51-15.53, I^2 =0%; Figure 5).

Figure 5 Meta-analysis of bupropion for smoking cessation (point prevalence abstinence) in schizophrenia



A random effects meta-analysis was conducted to assess the pooled effectiveness of bupropion as compared to placebo on **smoking reduction** of at least 50% in the number of cigarettes smoked per day (bio-verified by at least 30% or 40% reduction in expired CO levels) at short and medium outcomes in schizophrenia or schizoaffective disorders. A pooled analysis of 2 studies demonstrated bupropion was effective for short term smoking reduction (OR 4.81, 95% CI 1.36-17.08, I²=20%; Figure 6) and at medium term (OR 5.11, 95% CI 1.28-20.39, I²=0%; Figure 6). Please note that all of the participants received NRT in one of the trials included in the meta-analysis (**Evins 2007 [RCT, USA, ++]**).

Figure 6 Meta-analysis of bupropion for 50% reduction in smoking in schizophrenia



EVIDENCE STATEMENTS

- **ES4.1** There is weak evidence from one trial (**Hertzberg 2001 [RCT, USA, +]**) to suggest bupropion (300mg/day) is not effective for smoking cessation at short term follow-up in 15 male outpatients with PTSD.
- **ES4.2** There is very weak evidence from one trial (**Weinberger 2008 [RCT, USA, -]**) to suggest bupropion (300mg/day) is not effective for smoking cessation at short term follow-up in 5 outpatients with bipolar disorder.
- ES4.3 There is strong evidence from pooled analyses comprising a total of five trials (George 2002 [RCT, USA, ++]; Weiner 2011b [RCT, USA, ++]; Evins 2007 [RCT, USA, ++]; Evins 2001 [RCT, USA, +]; Evins 2005 [RCT, USA, ++]) that bupropion (300mg/day) is effective for increasing smoking cessation in the short term in outpatients with schizophrenia (Pooled OR 3.80, 95% CI 1.58-9.15); but mixed strong evidence from pooled analyses comprising a total of three trials (Evins 2007 [RCT, USA, ++]; George 2002 [RCT, USA, ++]; Evins 2005 [RCT, USA, ++]) regarding the effectiveness of bupropion (300mg/day) for smoking cessation in the medium term in outpatients with schizophrenia (continuous abstinence, OR 3.00, 95% CI 1.29-7.00; point prevalence abstinence, pooled OR 2.80, 95% CI 0.51-15.53). Also, there is moderate evidence from one trial (Evins 2007 [RCT, USA, ++]) that bupropion is not effective for smoking cessation in the long term in outpatients with schizophrenia (OR 1.60, 95% CI 0.23-11.01).
- **ES4.4** There is moderate evidence from pooled analysis of two trials (**Evins 2007 [RCT, USA, ++]**; **Evins 2001 [RCT, USA, +]**) that bupropion (300mg/day) is effective for smoking reduction in the short term (Pooled OR 4.81, 95% CI 1.36-17.08) and medium (Pooled OR 5.11, 95% CI 1.28-20.39) term in outpatients with schizophrenia; however, there is very weak evidence from one trial (**Fatemi 2005 [RCT, USA, -]**) to suggest bupropion (dose not stated) had no significant effect on smoking reduction assessed as number of cigarettes per day smoked in outpatients with schizophrenia.

The evidence from the studies based on bupropion is potentially applicable to the UK setting as the intervention may be feasible to the UK setting; however, this does not reflect current clinical prescribing practice in the UK. The majority of studies were conducted in the USA, with individual studies being conducted in China, Iran, and Israel.

Table 4 Summary evidence table for bupropion

Study details	Location and setting	Description of population	Outline of study	Internal validity score
Akbarpour,	Location: Iran	Male smoking with	Intervention: Bupropion SR (300mg/day)	+
2010 RCT, n=32	Setting: In-patients	schizophrenia (DSM-IV-TR) Motivation: not reported	Control: Placebo Outcome: Self-reported smoking cessation	Limitations: Unclear methods used for randomization, unclear
NC1, 11-32		Motivation: not reported	Outcome: Sen-reported smoking cessation	ITT analysis, small sample size,
				short follow-up, no bio-
				verification of abstinence
Bloch	Location: Israel	DSM-IV-TR criteria for	Intervention: Following 2 week stabilisation period,	-
2010	Setting: Outpatient	schizophrenia or	Bupropion SR (300mg/day) and CBT	Limitations: Small sample size,
RCT, n=61		schizoaffective disorder,	Control: Placebo and CBT	self-report outcome,
		clinically stable, stable dose or	Outcome: Self-reported cigarette consumption	completers analysis when high
		anti-psychotic drug at least one		drop-out rate, short follow-up
		month prior to start date, stable cigarette habits		
		Motivation: Expressed strong		
		desire to quit or at least		
		significantly reduce the number		
		of cigarettes smoked		
		_		
Evins	Location: USA	DSM-IV diagnosis of	Intervention: Bupropion SR (150mg/day) + CBT	+
2001	Setting: Outpatient	schizophrenia, stable dose of	Control: Placebo + CBT	Limitations: Small sample size,
RCT, n=18		antipsychotic medication for at	Outcome: Point prevalence abstinence (bio-verified by	insufficient information
		least 4 weeks, reported	CO<9ppm or serum cotinine<14ng/ml), 50% reduction from	regarding population
		cigarette use greater than half a packet per day	baseline in self-reported cigarettes smoked per day (bioverified by at least 30% reduction in expired CO), expired CO	
		Motivation: Desire to quit	levels	
		smoking	levels	
Evins	Location: USA	DSM-IV criteria for	Intervention: Bupropion SR (300mg/day) + CBT	++
2005	Setting: Outpatient	schizophrenia or	Control: Placebo + CBT	Limitations: Intention to treat
RCT, n=57		schizoaffective disorder,	Outcome: Point prevalence and continuous abstinence from	analysis not used
		depressed type, stable	smoking in past 7 days (bio-verified by CO<9ppm), self-	
		symptoms and a stable dose of	reported number of cigarettes smoked in past 7 days ,	

		antipsychotic medication for 30 days, baseline Hamilton Depression score<20, smoked 10+ cigarettes per day Motivation: Willing to set a quit date within 4 weeks of enrolment	expired CO levels, duration of abstinence	
Evins 2007 RCT, n=51	Location: USA Setting: Unclear	Adults with schizophrenia DSM-IV, capacity to consent, stable psychiatric symptoms and antipsychotic dose for 30 days or more, smoked 10+ cigarettes per day for past year Motivation: Willing to set a smoking quit date within 4 weeks of enrolment	Intervention: Bupropion SR (300mg/day) + behavioural support + NRT patches (21mg/day) + NRT gum (as needed) Control: Placebo + behavioural support + NRT patches (21mg/day) + NRT gum (as needed) Outcome: Smoking cessation at 3 months, continuous abstinence (bio-verified by CO, cut off not reported), 50% reduction in smoking compared to baseline by self-report (bio-verified by at least 40% reduction in expired CO levels), number of cigarettes smoked per day, expired CO levels	++ Limitations: Small sample size, insufficient information regarding source population and setting
Fatemi 2005 RCT, n=10	Location: USA Setting: Outpatient	DSM-IV criteria for schizophrenia or schizoaffective disorder and nicotine dependence. Motivation: Encouraged to reduce smoking rates rather than quit entirely	Intervention: Bupropion HCL (dose not stated) Control: Placebo Outcome: Self-reported number of cigarettes smoked per day, expired CO levels, urine cotinine levels	Limitations: Small sample size, short intervals between outcome timings, outcomes measured at several time points, but only selected ones reported in paper, no statistical results presented, insufficient details regarding dose of treatment
George 2002 RCT, n=32	Location: USA Setting: Outpatient	DSM-IV criteria for schizophrenia or schizoaffective disorders with nicotine dependence, FTND≥5, CO≥10ppm, plasma cotinine≥150ng/ml, clinically stable on psychotic and affective symptomatology Motivation: Expressed a strong	Intervention: Bupropion (300mg/day) + smoking cessation group therapy Control: Placebo + smoking cessation group therapy Outcome: Point prevalence abstinence (7 day, bio-verified by CO<10ppm), continuous abstinence (weeks 7 to 10, bio-verified by CO<10ppm), CO levels, number of cigarettes smoked per day	++ Limitations: Small sample size, lack of objective assessment of compliance with study medications

Review 4: Effectiveness of smoking cessation interventions in mental health services

		desire to quit smoking		
Hertzberg	Location: USA	DSM-IV for primary diagnosis of	Intervention: Bupropion (300mg/day)	+
2001	Setting: Outpatient	PTSD, no psychotropic	Control: Placebo	Limitations: Small sample size,
RCT, n=15		medication or stable psychotic	Outcome: Sustained abstinence	limited outcomes, funded by
		regimen, same dose and drug		pharmaceutical company
		for 6 months		
		Motivation: Not reported		
Li	Location: China	Male participants with	Intervention: Bupropion (300mg/day)	-
2009	Setting: In-patient	schizophrenia, but criteria for	Control: Placebo	Limitations: Short follow up,
RCT, n=69		diagnosis not reported	Outcome: Self-reported number of cigarettes smoked per	insufficient methodological
		Motivation: Not reported	day	details, lack of bio-verified
				smoking status
Weinberger	Location: USA	DSM-IV diagnosis of bipolar	Intervention: Bupropion SR (300mg/day)	-
2008	Setting: Outpatient	disorder and nicotine	Control: Placebo	Limitations: Eligible subjects
RCT, n=5		dependent cigarette smokers,	Outcome: Smoking abstinence (bio-verified with expired	difficult to recruit, very small
		10+ cigarettes per day, expired	CO<10ppm)	sample size, high drop-out rate
		CO>10ppm, clinically stable		
		Motivation: Not reported		
Weiner	Location: USA	DSM-IV diagnosis schizophrenia	Intervention: Bupropion (300mg/day)	++
2011b	Setting: Outpatient	or schizoaffective disorder,	Control: Placebo	Limitations: Small sample size,
RCT, n=46		clinically stable, ≥10 cigarettes	Outcome: Sustained abstinence (weeks 10-14, bio-verified	short follow-up
		per day	by CO<10ppm), point prevalence abstinence, expired CO	
		Motivation: Interested in	levels, urine cotinine levels, FTND	
		quitting or cutting down		

CLOZAPINE

Clozapine is an atypical antipsychotic medication. Switching from typical antipsychotic medications to atypical antipsychotic medications has been suggested to reduce smoking.

McEvoy 1995 (RCT, USA, -) A randomised controlled three-arm pilot trial was conducted to assess the effectiveness of the atypical antipsychotic clozapine for smoking cessation in 12 chronically hospitalised in-patients diagnosed with chronic schizophrenia. All participants initially received haloperidol (typical antipsychotic) (20mg/day) for 2 weeks; then participants were randomised to clozapine either at a low plasma level range (50-150ng/ml), medium plasma level range (200-300ng/ml), or high plasma level range (350-450ng/ml), for 12 weeks. Participants were normally only allowed to smoke one cigarette per hour on the wards of the hospital; however, during the trial they were allowed free access to cigarettes over a 120 minute period in the afternoon when outcome measures were collected.

SMOKING CESSATION OUTCOMES

The study demonstrated significant reductions in the change from baseline to week 12 in number of cigarettes smoked per 120 minute period (p=0.02), and significant reductions in the levels of expired CO at 12 weeks (p=0.04); however, only the medium range group was associated with a significantly greater decline in expired CO than compared to the low range group.

McEvoy 1999 (RCT, USA, +) A randomised controlled three-arm trial was conducted to assess the effectiveness of clozapine in 55 smoking and 15 non-smoking in-patients with schizophrenia who had previously failed to respond to adequate treatment regimens of at least two atypical antipsychotic medications. Participants were initially measured at baseline for 1-2 weeks whilst they received haloperidol or fluphenazine (typical antipsychotics, mean dose 21mg/day, range 5-60mg/day) and an anti-cholinergic, anti-Parkinson's disease drug. Following baseline measurements, participants were randomised to receive clozapine either at a low plasma level range (50-150ng/ml), medium plasma level range (200-300ng/ml), or high plasma level range (350-450ng/ml), for 12 weeks. Participants were normally only allowed to smoke one cigarette per hour on the wards of the hospital; however, during the trial they were allowed free access to cigarettes over a 120 minute period in the afternoon when outcome measures were collected.

SMOKING CESSATION OUTCOMES

In the 55 smokers, participants receiving higher plasma level doses (combination of medium and high plasma level groups) were significantly more likely to have a greater reduction in the number of cigarettes smoked during the 120 minutes between baseline and 12 weeks compared to the low plasma level group (p=0.005). However, no significant differences were seen between the higher plasma level groups compared to the low plasma level group in the change from baseline to week 12 for expired CO levels (p=0.24), plasma nicotine levels (p=0.57), or plasma cotinine levels (p=0.27).

De Leon 2005 (RCT, USA, +) A RCT was conducted to assess the effectiveness of clozapine in 50 smoking and non-smoking in-patients with moderate severity of schizophrenia or schizoaffective disorders, which had not shown a satisfactory clinical response to at least 3 neuroleptic drugs. Participants initially receive haloperidol (10mg/day) for 4 weeks; and then were randomised to receive clozapine either at 100mg/day, 300mg/day or 600mg/day doses, for 16 weeks. Participants who were non-responsive were included in a second and/or third 16 week double blind trial where they received the remaining doses. For the 38 current smokers, cigarettes were provided free of charge to the participants at standard smoking time in the unit.

SMOKING CESSATION OUTCOMES

The study demonstrated no significant changes in plasma nicotine from baseline to week 16 in the 100 mg/day (p=0.7), 300 mg/day (p=0.4), 600 mg/day (p=0.6) treatment groups.

EVIDENCE STATEMENT

Clozapine is an atypical (new generation) antipsychotic medication. There is emerging evidence that switching from typical antipsychotic medications to atypical antipsychotic medications reduces smoking.

ES5.1 There is moderate evidence from three trials (**McEvoy 1995** [**RCT, USA, -**]; **McEvoy 1999** [**RCT, USA, +**]; **De Leon 2005** [**RCT, USA, +**]) suggesting higher doses of clozapine (350-600mg/day) in in-patients with schizophrenia or schizoaffective disorders may reduce the self-reported number of cigarettes smoked per day; however, no effects were seen on objective markers of smoking consumption (expired CO or plasma nicotine levels).

The evidence from the three studies based on clozapine as a smoking cessation medication is potentially applicable to the UK setting as there is no reason to assume that the intervention would not have the same outcome in a UK setting. All three studies were conducted in the USA.

Table 5 Summary evidence table for clozapine

Study details	Location and setting	Description of population	Outline of study	Internal validity score
De Leon	Location: USA	DSM-III-R schizophrenia or	Intervention 1: Clozapine (600mg/day)	+
2005	Setting: In-patient	schizoaffective disorder, not shown	Intervention 2: Clozapine (300mg/day)	Limitations: Type II error (lack
RCT, n=50		satisfactory clinical response to	Control: Clozapine (100mg/day)	of power), only within group
		treatment with at least three	Outcome: Plasma cotinine levels (ng/ml)	tests performed
		neuroleptic drugs, had Clinical Global		
		Impression Scale of moderately ill,		
		had Brief Psychiatric Rating Scale		
		total of at least 45		
		Motivation: Not reported		
McEvoy	Location: USA	DSM-III-R criteria for chronic	Intervention 1: Clozapine (high plasma range, 350-450	-
1995	Setting: In-patient	schizophrenia, smoked cigarettes,	ng/ml)	Limitations: Very small sample
RCT, n=12		clinically hospitalised for substantial	Intervention 2: Clozapine (medium plasma range, 200-	size, baseline expired CO levels
		persistent psychopathology	300ng/ml)	lower in low plasma group as
		Motivation: Not reported	Control: Clozapine (low plasma range, 50-150ng/ml)	compared to intervention
			Outcome: Number of cigarettes smoked per day,	groups, no measure of
			expired CO levels	abstinence, short follow-u
McEvoy	Location: USA	DSM-III-R criteria for schizophrenia,	Intervention 1: Clozapine (high plasma range, 350-450	+
1999	Setting: Unclear	all previously failed to respond to	ng/ml)	Limitations: Small sample size
Randomised	(seems like in-	adequate trials of at least 2	Intervention 2: Clozapine (medium plasma range, 200-	in whom serum nicotine and
BA, n=55	patient)	conventional antipsychotic	300ng/ml)	cotinine were measured, no
smokers		medications	Control: Clozapine (low plasma range, 50-150ng/ml)	stratification by smoking status,
		Motivation: Not reported	Outcome: Research staff counted number of cigarette	short follow-up
			butts smoked by participation during 120 minutes of	
			free available cigarette smoking cessation, expired CO	
			level, serum nicotine and cotinine levels at end of 120	
			minute session	

FLUOXETINE

Fluoxetine is an antidepressant from the selective serotonin reuptake inhibitor (SSRI) class.

Cornelius 1997 (RCT, USA, +) A RCT was conducted to assess the effectiveness of fluoxetine in 25 in-patients of a psychiatric hospital diagnosed with co-morbid major depression (severe to very severe levels) and alcohol dependence. Participants were randomised to receive fluoxetine (20mg capsule, increasing to 2 capsules after 2 weeks if substantial residual depression symptoms persisted) or placebo, for 12 weeks. All participants received usual care as outpatients following discharge from the hospital, which comprised of weekly supportive psychotherapy sessions.

SMOKING CESSATION OUTCOMES

The study demonstrated self-reported number of cigarettes smoked per day was fewer in the fluoxetine group compared to placebo (mean 16.2 versus 22.3 cigarettes/day) across the 12 weeks; however, the difference when comparing the treatment groups was not statistically significant.

EVIDENCE STATEMENT

Fluoxetine is an antidepressant from the selective serotonin reuptake inhibitor (SSRI) class. It has been suggested that antidepressant, such as fluoxetine, may be effective for smoking cessation.

ES6.1 There is weak evidence from one trial (**Cornelius 1997 [RCT, USA, +]**) of 25 in-patients with major depression suggested fluoxetine (40mg/day) had no significant effect on the number of cigarettes smoked per day in the short term.

The evidence from the individual study on fluoxetine as a smoking cessation medication is potentially applicable to the UK setting as the intervention may be feasible to the UK setting; however, this does not reflect current clinical prescribing practice in the UK. The study was conducted in participants with co-morbid alcohol dependence in the USA.

Review 4: Effectiveness of smoking cessation interventions in mental health services

Table 6 Summary evidence table for fluoxetine

Study details	Location and setting	Description of population	Outline of study	Internal validity score
Cornelius	Location: USA	Co-morbid depression and	Intervention: Fluoxetine, one capsule (20mg/day), could be	+
1997	Setting: In-patient	alcohol dependence, DSM-III-R,	increased to 2 capsules per day after 2 weeks if substantial	Limitations: Modest sample
RCT, n=25		10+ cigarettes per day	residual depressive symptoms persisted (however, this was	size, lack of long term follow-
		Motivation: Not reported	rare).	up, self-reported outcome
			Control: Placebo capsule	
			Outcome: Self-reported number of cigarettes per day	

GALANTAMINE

Galantamine is an alkaloid that is used for the treatment of mild to moderate Alzheimer's disease and other memory impairments.

Kelly 2008 (RCT, USA, -) A RCT was conducted to assess the effectiveness of galantamine in 86 smoking or non-smoking participants with schizophrenia or schizoaffective disorders who were being treated either as in-patients or outpatients. Participants were randomised to galantamine (initial dose of 8mg/day given twice daily with an increase of 8mg/day every 4 weeks to a maximum dose of 24mg/day) or a matching placebo, for 12 weeks.

SMOKING CESSATION OUTCOMES

The study demonstrated at the end of the 12 weeks that smokers who were randomised to galantamine (n=18) had non-significantly different expired CO levels to smokers randomised to placebo (n=24) (p=0.40). Additionally, no significant difference was seen in the number of cigarettes smoked at the end of the 12 weeks between the two treatment groups (p=0.11).

EVIDENCE STATEMENT

Galantamine is an alkaloid that is used for the treatment of mild to moderate Alzheimer's disease and other memory impairments. It has been suggested that galantamine may be useful for smoking cessation.

ES7.1 There is very weak evidence from one RCT of 42 inpatients and outpatients with schizophrenia (**Kelly 2008 [RCT, USA, -]**) of no effect of galantamine (maximum dose of 24mg/day) on self-reported and objective markers of cigarette use in the short term.

The evidence from the individual study on galantamine as a smoking cessation medication is potentially applicable to the UK setting as the intervention may be feasible to the UK setting; however, this does not reflect current clinical prescribing practice in the UK. The study was conducted in the USA.

Table 7 Summary evidence table for galantamine

Study details	Location and setting	Description of population	Outline of study	Internal validity score
Kelly	Location: USA	Smokers, DSM-IV diagnosis for	Intervention: Galantamine (max 24mg/day)	-
2008	Setting: In-patient	schizophrenia or	Control: Placebo	Limitations: Lack of objective
RCT, n=43	and outpatient	schizoaffective disorder, 18-60	Outcome: Number of cigarettes smoked per day, expired CO	measure of abstinence, lack of
smokers		years of age, chronically stable,	levels	bio-verified outcome,
		antipsychotic agent other than		randomised smokers and non-
		clozapine, Simpson-Angus		smokers, small sample size,
		Extrapyramidal symptoms		excluded participants from
		score≤4		analysis that did not adhere to
		Motivation: Not reported		randomised medication

NALTREXONE

Naltrexone is an opioid receptor antagonist which is used in alcohol dependence and opioid dependence.

Szombathyne-Meszaros 2010 (RCT, USA, +)A RCT was conducted to assess the effectiveness of naltrexone in 79 outpatients diagnosed with schizophrenia or schizoaffective disorders with co-morbid alcohol dependence. Participants were randomised to receive oral naltrexone at an equivalent dose of 50mg/day (100mg on Monday's, 100mg on Wednesday's, and 150mg on Friday's), or placebo, for 12 weeks.

SMOKING CESSATION OUTCOMES

No significant difference was seen in the proportion of participant's achieving cessation at the end of 12 weeks between the naltrexone and placebo groups (2/41 versus 2/38). Additionally, no significant differences were seen in the number of cigarettes smoked per day from baseline to week 12 between the naltrexone and placebo groups; however, significantly lower numbers of cigarettes were smoked within each treatment group from baseline to week 12 (naltrexone, baseline: 126 versus end of trial: 101 cigarettes/day; placebo, baseline: 121 versus end of trial: 103 cigarettes/day).

EVIDENCE STATEMENT

Naltrexone is an opioid receptor antagonist which is used for the treatment of alcohol dependence and opioid dependence.

ES8.1 There is moderate evidence from one RCT in 79 outpatients diagnosed with schizophrenia or schizoaffective disorders with co-morbid alcohol dependence that naltrexone (50g/day) had no significant effect on abstinence or self-reported numbers of cigarettes smoked per day (**Szombathyne-Meszaros 2010 [RCT, USA, +]**).

The evidence from the individual study on naltrexone as a smoking cessation medication is potentially applicable to the UK setting as the intervention may be feasible to the UK setting; however, this does not reflect current clinical prescribing practice in the UK. The study was conducted in participants with co-morbid alcohol dependence in the USA.

Review 4: Effectiveness of smoking cessation interventions in mental health services

Table 8 Summary evidence table for naltrexone

Study details	Location and setting	Description of population	Outline of study	Internal validity sc	ore
Szombathyne-	Location: USA	Schizophrenia or	Intervention: Naltrexone (50mg/day)	+	
Meszaros	Setting: Outpatient	schizoaffective disorder with	Control: Placebo	Limitations:	Insufficient
2010		co-morbid alcohol and nicotine	Outcome: Smoking cessation, number of cigarettes smoked	methodological	details in
RCT, n=79		dependence	adjusted for baseline	abstract	
		Motivation: Not reported			

NICOTINE REPLACEMENT THERAPY

Dalack 1999 (NRCT, USA, -) A non-randomised cross-over trial was conducted to assess the effectiveness of NRT in 10 in-patients of a general psychiatry unit who were diagnosed with schizophrenia or schizoaffective disorders. Participants received either a NRT patch (22mg/24hr) or a placebo patch on the morning of day 1, and were left to smoke as much as they preferred, with measurements being taken in the afternoon. On day 2, study personnel replaced the patch with the same treatment condition and the protocol followed that of day 1. After a five day wash-out period, participants received the other condition on days 8 and 9, following the same protocol as one day 1.

SMOKING CESSATION OUTCOMES

The study demonstrated that while the mean expired CO levels decreased by 15% during the active compared to the placebo patch condition, this was not statistically significant (p=0.14). Additionally, similar numbers of cigarettes were smoked per day on NRT compared to placebo (mean 25.3 versus 26.1 cigarettes per day).

Hartman 1991 (RCT, USA, ++) A randomised cross-over controlled trial was conducted to assess the effectiveness of NRT in 3 in-patients and 11 outpatients who were receiving psychiatric services. Participants were randomised to receive a 24µl solution containing either 30% nicotine base (8mg) or water (placebo). The solutions were applied in the morning and covered with a polyethylene wrap and secured with surgical tape. Participants were instructed to smoke as much of their preferred brand of cigarettes as they wanted for 7 hours, and the number of cigarettes smoked was observed and recorded by study personnel. One week later the participants received the other solution.

SMOKING CESSATION OUTCOMES

The study demonstrated participants smoked significantly less cigarettes during the 7 hour period when they were wearing the nicotine patch compared to placebo patch (mean 9.9 versus 11.8 cigarettes smoked, p<0.04).

Chou 2004 (RCT, China, -) A RCT was conducted to assess the effectiveness of NRT in 68 participants with schizophrenia attending a day care ward at a psychiatric hospital. Participants were randomised to receive NRT patch (14mg/day for weeks 1-6, decreasing to 7mg/day for weeks 7-8), or a control group, for 8 weeks.

SMOKING CESSATION OUTCOMES

The study demonstrated significantly greater reductions in the NRT patch group from the end of the first week of patch use for expired CO levels (p<0.0001) and self-reported number of cigarettes smoked per day (p<0.001), and continued being reduced through to 3 months follow-up (CO levels, p<0.0001; self-reported number of cigarettes smoked per day, p<0.0001) compared to placebo. Additionally, point prevalence abstinence (bio-verified by CO<10ppm) were higher in the NRT patch group (26.9%) as compared to placebo (0%) at 3 months follow-up.

Williams 2007 (RCT, USA, +) A RCT was conducted to assess the effectiveness of high dose NRT in 51 outpatients diagnosed with schizophrenia or schizoaffective disorders. Participants were randomised to high dose NRT (42mg patch), or standard dose (21mg patch), for 8 weeks.

SMOKING CESSATION OUTCOMES

The study reported no significant difference in 7 day point prevalence abstinence between the high dose and standard dose treatment groups at 8 weeks (8/25 versus 6/26; p=0.48). Additionally, time to first relapse back to smoking was reported to be not significantly different between the treatment groups.

Hill 2007 (NRCT, USA, -) A non-randomised pilot study was conducted to assess the effectiveness of adding nicotine replacement therapy to CBT in 9 participants with major depressive disorders who were interested in smoking cessation. CBT was given to both treatment groups and consisted of 8 weekly group sessions lead by the study physician. The group sessions last for 60 minutes each and were focused on monitoring of thoughts, daily activities, interpersonal contacts, and mood. The intervention group additionally received nicotine replacement therapy (14mg) patches daily for 8 weeks. The target quit date was set for 8 days post start of CBT, and follow-ups were monitored monthly.

SMOKING CESSATION OUTCOMES

The study demonstrated no significant difference between the treatment groups on the number of cigarettes smoked per day at 3 months follow-up.

Thorsteinsson 2001 (RCT, USA, +) A randomised mixed-design controlled trial was conducted which assessed the effectiveness of NRT patches in 38 outpatients with un-medicated major depression who were motivated to quit. The participants were randomised to NRT patches (21mg/24hr) for 2 weeks followed by placebo for one week, or placebo patches for 2 weeks followed by placebo for 1 week. The placebo patches contained 22mg of nicotine but has a barrier to prevent absorption. The participants were allowed to smoke for the first 8 days of the study at the end of which the target quit date was set, followed by 14 days of the assigned intervention, followed by 7 days of placebo, and 6 days of follow-up, thus the total length of the study was 29 days.

SMOKING CESSATION OUTCOMES

The study demonstrated self-reported abstinence was significantly more likely in the NRT group compared to the placebo group (78% versus 50%; one sided p<0.05) at day 29. No significant interaction was detected on the average total withdrawal ratings (assessed using the Nicotine symptoms Checklist and Hughes-Hatsukami Withdrawal Questionnaire).

EVIDENCE STATEMENTS

- **ES9.1** There is moderate evidence from one trial (**Hartman 1991 [RCT, USA, ++]**) to suggest NRT (8mg given once) is effective for smoking reduction in the very short term (7 hours follow-up) in 14 in-patients and outpatients with psychiatric disorders.
- **ES9.2** There is weak evidence from one trial (**Williams 2007 [RCT, USA, +]**) to suggest there is no significant benefit in smoking cessation from using high dose NRT (42mg patch) compared to standard dose NRT (21mg patch) in the short term in 51 outpatients with schizophrenia.
- **ES9.3** There is mixed very weak evidence from two trials (**Dalack 1999 [NRCT, USA, -]; Chou 2004 [RCT, China, -]**) regarding the effectiveness of standard dose NRT (22mg/24hr or 14mg/day) for smoking reduction or cessation in schizophrenia, where a significant decrease in mean expired CO levels was seen on the day following the patch application, but no reduction in the number of cigarettes smoked in one trial (**Dalack 1999 [NRCT, USA, -]**). In the other trial (**Chou 2004 [RCT, China, -]**), significant reductions in expired CO levels, self-reported number of cigarettes smoked per day and point prevalence abstinence (bio-verified by CO<10ppm) were seen in the NRT patch compared to placebo.
- **ES9.4** There is mixed weak evidence from two trials (**Thorsteinsson 2001 [RCT, USA, +]; Hill 2007 [NRCT, USA, -]**) regarding the effectiveness of standard dose NRT (21mg/24hr or 14mg/day) for smoking reduction or cessation in major depression, where smoking cessation was significantly more likely in the short term in one study (**Thorsteinsson 2001 [RCT, USA, +]**), but no significant difference was seen in the number of cigarettes smoked in the short term in the other study (**Hill 2007 [NRCT, USA, -]**).

The evidence from the studies on NRT is applicable to the UK setting as the study was predominately based on outpatient populations with mental health disorders, and the intervention reflects current clinical prescribing practice in the UK for smoking cessation, and could be feasible within populations with mental health disorders. The studies were conducted predominately in the USA, with a further study being conducted in China.

Table 9 Summary evidence table for NRT

Study details	Location and setting	Description of population	Outline of study	Internal validity score
Chou 2004 RCT, n=68	Location: China Setting: Unclear	18+ years, 15+ cigarettes per day for at least one years, at least 45.4 kg weight Motivation: Not reported	Intervention: NRT patch (14 mg/day) Control: No description Outcome: Continuous and point prevalence abstinence (bio-verified by CO<10ppm), expired CO levels, self-reported cigarettes per day	Limitations: Almost completely male smoker, small sample size, short follow-up, insufficient details regarding population of control group. Control group had no intervention
Dalack 1999 NRCT, n=10	Location: USA Setting: Outpatient	DSM-III-R criteria for schizophrenia or schizoaffective disorder, moderate to severe nicotine dependence, absence of current non-nicotine substance use disorder, no history of serious medical illness Motivation: Not trying to cut down or quit	Intervention: NRT patch (22mg/day) Control: Placebo patch Outcome: Self-reported number of cigarettes per day, expired CO levels	Limitations: Population not trying to cut down or quit, short follow-up, small sample size, not randomised
Hartman 1991 RCT, n=14	Location: USA Setting: In-patient and outpatient	Psychiatric patients voluntary receiving psychiatric service, smoked at least 10 cigarette per day, free of substantial cardiovascular disease and pulmonary disease, no current substance use disorder Motivation: Did not have to indicate any desire to quit	Intervention: 24µl solution containing 30% nicotine base (8mg) Control: 24µl solution containing water Outcome: Observed number of cigarette butts smoked	++ Limitations: Very short follow- up, lack of bio-verified outcome
Hill 2007 NRCT, n=9	Location: USA Setting: Outpatient	Smokers, aged 22-65 years, smoked at least 15 cigarettes per day, with major depressive disorder Motivation: Interested in smoking cessation	Intervention: NRT patches (14mg/day) + CBT Control: Not treatment + CBT Outcome: Self-reported number of cigarettes smoked per day	Limitations: Small sample size, lack of randomisation, high attrition, lack of objective outcome, short term follow-up
Thorsteinsson 2001 RCT, n=38	Location: USA Setting: Outpatient	18+ years of age, un-medicated outpatient, cigarette smoker with major depression without psychotic features as specified in the DSM-III-R, ≥14 on Hamilton Rating Scale for Depression, ≥1 cigarette pack/day for at least one year, biochemically confirmed	Intervention: NRT patches (21mg/day) Control: placebo patch Outcome: Self-reported smoking, withdrawal	+ Limitations: Drop-out rate substantially higher in placebo (50%) than intervention group (22%), underpowered study, lack of objective measure of

Review 4: Effectiveness of smoking cessation interventions in mental health services

		CO≥15ppm, willingness to comply with study demands Motivation: Motivation to quit,		abstinence, short follow-up
Williams 2007 RCT, n=51	Location: USA Setting: Outpatient	Participants with schizophrenia or schizoaffective disorder Motivation: Wanted to quit smoking	Intervention: NRT patch (42mg/day) Control: NRT patch (21mg/day) Outcome: Point prevalence abstinence (7 day), time to first relapse to smoking	Limitations: Insufficient information in abstract regarding population and methods, short follow-up, small sample size

VARENICLINE

Dutra 2012 (UBA, USA, -) An uncontrolled before and after study was conducted to assess the effectiveness of varenicline in 102 outpatients diagnosed with schizophrenia or schizoaffective disorder, who were willing to set a quit date within the next 2-3 weeks. All participants received varenicline at a dose of 0.5mg per day for three days, then 0.5mg twice/day for four days, and 1mg twice/day for 11 weeks. Patients also received group cognitive behavioural therapy intended to promote smoking cessation for 12 weekly one-hour sessions.

SMOKING CESSATION OUTCOMES

The study demonstrated 60.4% achieved 14-day point prevalence abstinence at 12 weeks (bioverified with CO<9ppm).

Panchas 2012 (UBA, USA, -) An uncontrolled before and after study was conducted to assess the effectiveness of varenicline in 112 outpatients diagnosed with schizophrenia or schizoaffective disorder, who had a desire to quit smoking. All participants received varenicline at a dose of 0.5mg per day for three days, then 0.5mg twice/day for four days, and 1mg twice/day for 11 weeks. Patients also received weekly one-hour manualised cognitive behavioural therapy for smoking cessation which had been tailored for people with schizophrenia.

SMOKING CESSATION OUTCOMES

The study demonstrated 47.3% achieved at least 2 weeks continuous abstinence and 34% achieved at least 4 weeks continuous abstinence at week 12 (bio-verified with CO<9ppm). Significant reductions in expired CO levels were also demonstrated from baseline to week 12 (p<0.01).

Smith 2009 (UBA, USA, -) An uncontrolled before and after study was conducted to assess the effectiveness of varenicline in 14 male in-patients and outpatients diagnosed with schizophrenia or schizoaffective disorders, of which most did not have a strong preference to definitely cease smoking. All participants received no intervention for 3 to 4 weeks before treatment commenced. Varenicline was given at doses for 0.5-1mg/day during the first week of treatment, increasing to 1mg twice/day for weeks 2-5 of treatment. Doses could be reduced if necessary to 1mg/day for side effects. Participants then received no interventions for 3 weeks.

SMOKING CESSATION OUTCOMES

The study demonstrated no significant difference in the number of cigarettes smoked per day between the before and after phases of the trial (mean, 36.5 versus 12.5 cigarettes/day; p=0.12). However, significant differences were seen between the before and after phases of the trial for expired CO levels (mean 8.97 versus 4.85ppm; p=0.005) and plasma cotinine levels (mean, 238.6 versus 129.8; p=0.001).

Weiner 2011a (RCT, USA, +) A randomised controlled pilot trial was conducted to assess the effectiveness of varenicline in 9 outpatients who had symptomatic schizophrenia or schizoaffective disorders. Participants were randomised to varenicline (1mg twice per day), or placebo, for 12 weeks. All of the participants received individual smoking cessation counselling. Participants had two counselling session before starting study treatments at week 0. The target quit date was following their week 1 visit at the end of the third counselling session.

SMOKING CESSATION OUTCOMES

The study demonstrated no significant difference in continuous abstinence (weeks 8-12, bio-verified with expired CO) between the participants taking varenicline compared to placebo (75% versus 0%; p=0.14). However, expired CO levels were significantly lower in the varenicline group compared to placebo after 4 weeks of medication till the end of the trial (p=0.02).

EVIDENCE STATEMENTS

ES10.1 There is weak evidence from four trials (Dutra 2012 [UBA, USA, -]; Panchas 2012 [UBA, USA, -]; Smith 2009 [UBA, USA, -]; Weiner 2011a [RCT, USA, +]) that varenicline (2mg/day), in predominately outpatients with schizophrenia or schizoaffective disorders, may reduce smoking consumption, where significant reductions were seen in expired CO levels in three studies (Panchas 2012 [UBA, USA, -]; Smith 2009 [UBA, USA, -]; Weiner 2011a [RCT, USA, +]); however, no significant difference was seen in continuous abstinence (bio-verified by expired CO) in one trial as compared to placebo (Weiner 2011a [RCT, USA, +]).

The evidence from four studies on varenicline is directly applicable to the UK setting as the intervention reflects current clinical prescribing practice in the UK for smoking cessation, and could be feasible within populations with mental health disorders. All of the four studies studies were conducted in the USA.

Table 10 Summary evidence table for varenicline

Study details	Location and setting	Description of population	Outline of study	Internal validity score
Dutra 2012	Location: USA	DSM-IV criteria for	Intervention: Varenicline (2mg/day)	-
UBA, n=102	Setting: Outpatient	schizophrenia or schizoaffective disorder by SCID interview and chart review, clinically stable, stable dose of antipsychotic medication for at least one month, not acutely at risk of suicide, at least 10 cigarettes smoked per day for 6 months, expired CO level>9ppm or salivary cotinine>20ng/ml	Control: Baseline, no intervention Outcome: 14 day point prevalence at 12 weeks	Limitations: Small sample size, concurrent administration of varenicline and cognitive behavioural therapy, no control group, concurrent medications for schizophrenia
		Motivation: Willing to set a quit date within the next 2-3 weeks		
Pacras 2012 UBA, n=112	Location: USA Setting: Outpatient	DSM-IV,-TR diagnosis of schizophrenia or schizoaffective disorder, smoked at least 10 cigarettes per day, stable dose of antipsychotic medication for at least one month, expired CO>9ppm Motivation: Desire to quit smoking	Intervention: Varenicline (2mg/day) Control: Baseline, no intervention Outcome: At least 2 weeks biochemically verified continuous abstinence, at least 4 weeks biochemically verified continuous abstinence, at 12 weeks	Limitations: Small sample size, no control group, many participants terminated treatment early (33%)
Smith 2009 UBA, n=14	Location: USA Setting: In-patient and outpatient	Schizophrenia or schizoaffective disorder, long history of smoking cigarettes Motivation: Agreed to trial antismoking drug for cigarette	Intervention: Varenicline (2mg/day) Control: Baseline, no intervention Outcome: Number of cigarettes smoked per day, expired CO levels	Limitations: Small sample size, lack of direct placebo control, in-patient hospital setting with smoking restrictions, lack of

Review 4: Effectiveness of smoking cessation interventions in mental health services

		smoking habit although most did not have a strong personal desire to definitely stop smoking		uniformly strong desire to quit smoking, lack of randomisation, short follow-up, lack of abstinence outcome
Weiner	Location: USA	DSM-IV-TR criteria for	Intervention: Varenicline (2mg/day)	+
2011a	Setting: Outpatient	schizophrenia or	Control: Placebo	Limitations: Small sample size
RCT, n=9		schizoaffective disorder for	Outcome: Continuous smoking abstinence (week 8-12, bio-	
		over 3 years, clinically stable,	verified by CO≤10ppm), expired CO levels	
		but still symptomatic, regular		
		smoker at least 10 cigarettes		
		smoked per day, smoked for at		
		least one year, FTND score≥4		
		Motivation: Not reported		

COMBINATION PHARMACOTHERAPIES

NICOTINE REPLACEMENT THERAPY AND BUPROPION

Saxon 2003 (NRCT, USA, -)

A non-RCT was conducted to assess the effectiveness of NRT as compared to bupropion and the combination of NRT and bupropion in 115 outpatients who were diagnosed with an Axis 1 psychiatric disorder who were motivated to quit smoking. Eligible psychiatric disorders included PTSD, major depression, psychotic disorder, bipolar, and other anxiety disorders; 75% of participants additionally had substance dependence. Participants attended a smoking cessation program consisting of weekly group sessions followed by weekly group sessions with expired CO monitoring, and were expected to attend a minimum of 8 sessions. The content of the sessions focused on psycho-education and relapse prevention. Treatment assignment (no pharmacotherapy, NRT patches [21mg/day], bupropion SR [150mg/day for 3 days increasing to 150mg twice/day], or combination of the two was given based on the participants and clinicians' preferences, with the dosage adjusted to participant's response and side effects.

SMOKING CESSATION OUTCOMES

The study demonstrated participants who received the combination treatment were significantly more likely to have a greater reduction in the self-reported number of cigarettes smoked per day (p=0.004) and expired CO levels (p<0.001) than compared to the other treatment groups.

Culhane 2008 (RCT, USA, -) The findings from two RCTs were amalgamated and reported to assess the effectiveness of NRT in combination with bupropion in a total of 114 outpatients diagnosed with schizophrenia or schizoaffective (depressive type) disorders, who were willing to set a quit date within four weeks of enrolment. All participants received 12 weekly sessions of CBT as part of a smoking cessation group programme. Participants were randomised to receive bupropion SR (150mg twice per day); a combination of bupropion SR (150mg twice a day) and NRT patch (21mg/day for 4 weeks, decreasing to 7mg/day for 2 weeks, then 7mg/day for 2 weeks; additionally, 2mg of NRT gum could be used as required up to 9 pieces per day); or placebo. The placebo group also consisted of an extra 10 participants who were not medically eligible for bupropion SR (and thus could not be randomised), but who received open NRT patches and CBT as describe above.

SMOKING CESSATION OUTCOMES

The amalgamated findings from the two studies reported no significant differences in continuous abstinence (weeks 9-12, bio-verified by CO<9ppm) between the treatment groups; however, a reanalysis focusing on comparing the combination group and placebo groups, found the combination of bupropion and NRT patches were significantly more likely to be abstinent (weeks 9-12, bio-verified by CO<9ppm) compared to placebo (OR 9.16, 95% CI 1.02-82.2; p=0.04); however, no significant difference in abstinence (week 9-12, bio-verified by CO<9ppm) was detected for single treatment of bupropion or NRT patches compared to placebo (OR 5.27, 95% CI 0.64-43.2; p=0.16).

George 2008 (RCT, USA, ++) A RCT was conducted to assess the effectiveness of bupropion given in combination with nicotine replacement therapy in 59 outpatient participants with schizophrenia

or schizoaffective disorders. All participants received nicotine replacement therapy patches (21mg/24 hours) which were applied at day 15 to coincide with the target quit date. Participants were randomised to receive bupropion SR (initially 150mg/day orally once a day for 3 days, increasing to 150mg twice a day), or a matching placebo, until day 70.

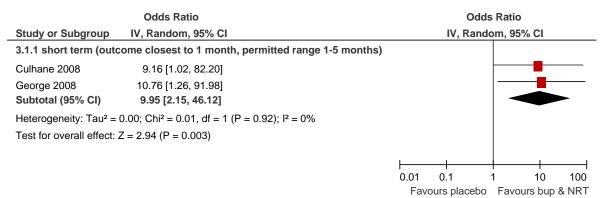
SMOKING CESSATION OUTCOMES

The study demonstrated participants randomised to bupropion were significantly more likely to achieve continuous abstinence (days 43 to 70, bio-verified by expired CO) compared to the placebo group (27.6% versus 3.4%; OR 10.76, 95% CI 1.24 to 91.98; p<0.03). However, in terms of long term point prevalence abstinence at day 70, no significant difference was seen between the groups (13.8% versus 0%; p=0.11).

META-ANALYSIS FOR COMBINATION OF NICOTINE REPLACEMENT THERAPY AND BUPROPION

A random effects meta-analysis was conducted to assess the pooled effects of the combination of bupropion and NRT on smoking cessation. The pooled result from two trials demonstrated the combination of bupropion and NRT was significantly effective for short term smoking cessation (pooled OR 9.95, 95% CI 2.15-46.12, $I^2=0\%$; Figure 7).

Figure 7 Meta-analysis of combination of bupropion and NRT for smoking cessation in schizophrenia



Test for subgroup differences: Not applicable

EVIDENCE STATEMENTS

ES11.1 There is very weak evidence from one trial (**Saxon 2003 [NRCT, USA, -]**) to suggest the combination of bupropion (300mg/day) and NRT (21mg/day) is effective for reducing smoking consumption and expired CO levels compared to mono-therapy or no pharmacotherapy in 115 psychiatric outpatients in the short term.

ES11.2 There is moderate evidence from a pooled analysis of two trials (**George 2008 [RCT, USA, ++]**; **Culhane 2008 [RCT, USA, -]**) to suggest the combination of bupropion (300mg/day) and NRT (21mg/day) is effective for smoking cessation in the short term in outpatients with schizophrenia (Pooled OR 9.95, 95% CI 2.15-46.12). However, there is moderate evidence from one trial (**George 2008 [RCT, USA, ++]**) to suggest the combination of bupropion (300mg/day) and NRT (21mg/day) is not effective for smoking cessation in the long term in 59 outpatients with schizophrenia.

The evidence from the studies based on the combination treatment of bupropion with NRT is potentially applicable to the UK setting as the intervention may be feasible to the UK setting; however, this does not reflect current clinical prescribing practice in the UK. All of the studies were conducted in the USA.

Table 11 Summary evidence table for combination of bupropion with NRT

Study details	Location and setting	Description of population	Outline of study	Internal validity score
Culhane	Location: USA	Adults with schizophrenia or	Intervention 1: Bupropion SR (300mg/day) + CBT	-
2008 RCTs, n=not reported	Setting: Outpatient	schizoaffective disorder (depressive type), DSM-IV criteria, stable symptoms, stable dose of antipsychotic medication for 30 days, smoked 10+ cigarettes per day Motivation: Willing to set quit date within 4 weeks of enrolment	Intervention 2: Bupropion SR (300mg/day) + CBT + NRT patch (initiated on quit date) 21 mg/day for 4 weeks, decreasing to 14mg/day for 2 weeks, decreasing to 7 mg/day for 2 weeks). NRT gum (2mg used a required up to 9 pieces per day) Control: Placebo (no further description). Outcome: Continuous abstinence (week 9-12, bio-verified by CO<9ppm)	Limitations: Small sample size, small number achieving continuous abstinence, not generalisable to larger population of outpatients with schizophrenia who are trying to stop smoking, short follow-up, methods unclear, influence of extra 10 participants not clear
Saxon 2003 UBA, n=115	Location: USA Setting: Outpatient	Dual diagnosis of alcohol and drug dependence, 74.8% had Axis I psychiatric diagnosis in addition to substance dependence Motivation: Motivated to quit but not required to set a target quit date	Intervention: Compares NRT, bupropion and combination of NRT and bupropion, no doses or lengths of treatment described, doses based on response and side effect experience Control: N/A Outcome: Self-reported number of cigarettes smoked per day, expired CO levels	Limitations: Lack of control group, heterogeneity of participants in regards to baseline diagnoses and medications, non-blinded treatment assignment, lack of data on drop outs, lack of randomisation, short follow-up, insufficient information regarding doses of treatments given
George 2008 RCT, n=59	Location: USA Setting: Outpatient	SCID-IV criteria for schizophrenia or schizoaffective disorder, nicotine dependence, 10+ cigarettes per day, CO≥10ppm, clinically stable, total PANSS score<70 at study entry, stable	Intervention: Bupropion (300mg/day) + NRT patches (21mg/day) + smoking cessation therapy Control: Placebo + NRT patches (21mg/day) + smoking cessation therapy Outcome: Continuous abstinence (day 43-70), point prevalence abstinence (day 70 and 6 months)	Limitations: Small sample size, lack of applicability to typical outpatient smoker with schizophrenia since participants were highly motivated to quit

Review 4: Effectiveness of smoking cessation interventions in mental health services

dose of antipsychotic	
medication for at least one	
month and continued on same	
medication during trial	
Motivation: Baseline	
motivation quit scale indicating	
willingness to quit in next 30	
days or less on contemplation	
ladder	

COMBINATION OF BEHAVIOURAL THERAPIES AND PHARMACOTHERAPIES

HIGH INTENSITY BEHAVIOURAL THERAPY AND BUPROPION

Weiner 2001 (UBA, USA, -) An uncontrolled before and after study was conducted to assess the effectiveness of bupropion with high intensity behavioural support for smoking reduction in 9 outpatients diagnosed with schizophrenia or schizoaffective disorders. Following a 2 week stabilisation period where no treatment was delivered, participants then received 9 weekly sessions of group therapy, and adjunctive bupropion therapy SR was started on the third week of group therapy (dose of 150mg once/day for 3 days, increasing to 150mg twice/day for 12 weeks), over a 14 week period.

SMOKING CESSATION OUTCOMES

The study demonstrated a significant decrease in expired CO levels from baseline to week 14 (mean, 39.4 versus 18.4ppm; p<0.05).

EVIDENCE STATEMENT

ES12.1 There was very weak evidence from one trial (**Weiner 2001 [UBA, USA, -]**) to suggest the combination of high intensity behavioural therapy with bupropion significantly reduced smoking consumption in 9 outpatients with schizophrenia from baseline to short term follow-up (mean expired CO levels reduced from 39.4 to 18.4 ppm).

The evidence from the individual study on the combination of high intensity behavioural therapy with bupropion is potentially applicable to the UK setting as the intervention may be feasible to the UK setting; however, this does not reflect current clinical prescribing practice in the UK. The study was conducted in the USA.

Table 12 Summary evidence table for combination of high intensity behavioural therapy with bupropion

Study details	Location and setting	Description of population	Outline of study	Internal validity score
Weiner	Location: USA	DSM-IV schizophrenia or	Intervention: 14 week treatment period – 9 sessions of	-
2001	Setting: Outpatient	schizoaffective disorder,	weekly group therapy + bupropion (300mg/day)	Limitations: Small sample size,
UBA, n=9		medically stable, stable	Control: 2 week stabilisation period (baseline)	open-label design, lack of strict
		cigarette smoking habits, high	Outcome: Expired CO levels	inclusion criteria regarding
		nicotine dependence		smoking consumption, lack of
		Motivation: Expressed interest		randomisation, lack of control
		in decreasing their smoking,		group, lack of abstinence as an
				outcome, incorrect statistical
				analysis performed

HIGH INTENSITY BEHAVIOURAL THERAPY AND NICOTINE REPLACEMENT THERAPY

Baker 2006 (RCT, Australia, +) A RCT was conducted to assess the effectiveness of a high intensity behavioural therapy programme with NRT in 298 in-patients and outpatients with a diagnosis of a non-acute psychotic disorder (57% had schizophrenia or schizoaffective disorders), who had an interest in quitting smoking. The high intensity behavioural therapy programme consisted of 8 one hour individual sessions on motivational interviewing and CBT, and participants randomised to this group could also use NRT (21mg for 6 weeks, decreasing to 14mg for 2 week, then 7mg for 2 weeks) in addition to the treatment given to the control group. Participants in the control group receive treatment as usual which included access to their general practitioner and publicly funded community health teams; additionally, participants received booklets on smoking cessation.

SMOKING CESSATION OUTCOMES

The study demonstrated no significant difference between the high low intensity behavioural therapy programme with NRT and the low intensity programme on continuous abstinence (bioverified by expired CO<10ppm) at three months (OR 2.95, 95% CI 0.83-10.53), 6 months (OR 2.84, 95% CI 0.48-16.67), or 12 months (OR 5.28, 95% CI 0.31-90.20) follow-up. Similar non-significant findings were seen for 7 day point prevalence abstinence (3 months, OR 2.78, 95% CI 0.96-8.07; 6 months, OR 2.54, 95% CI 0.70-9.28; 12 months, OR 1.72, 95% CI 0.58-5.09). However, participants in the high intensity programme with NRT were significantly more likely to have reduced their smoking by 50% or more relative to baseline at 3 months (OR 3.89, 95% CI 1.9-7.89) and 12 months (OR 2.09, 95% CI 1.03-4.27); but no significant effect was seen at 6 months follow-up (OR 1.88, 95% CI 0.92-3.82).

Baker 2009 (NRCT, Australia, -) A non-randomised uncontrolled before and after study was conducted to assess the effectiveness of motivational interviewing, CBT, plus NRT in 48 outpatients with a diagnosis of a non-acute psychotic disorder (79% had schizophrenia or schizoaffective disorders). Following the baseline phase of the trial, participants received 6 weekly sessions (1 hour duration each) and 3 fortnightly booster sessions, of a healthy lifestyle intervention programme which used motivational interviewing and CBT delivered individually to participants. Additionally, up to 42mg NRT was provided by per day. Follow-up was at a mean of 19.6 weeks following the commencement of treatment.

SMOKING CESSATION OUTCOMES

The study demonstrated significant reductions in the number of cigarettes smoked per day from baseline to post-treatment assessment (mean 30.8 versus 17.2; p<0.001). 11.6% of the participants were continuously abstinent (bio-verified with expired CO levels<10ppm), and 18.6% achieved 7 day point prevalence abstinence, from guit date to the post-treatment assessment.

Barnett 2008 (RCT, USA, +) A RCT was conducted to assess the cost-effectiveness of a high intensity behavioural intervention with NRT in 322 outpatients with a current diagnosis of uni-polar depression who were being treated for their disorder. Participants were randomised to either a high

intensity behavioural therapy programme with NRT (dose not stated) (programme called 'stepped care'), or brief contact, and assessed over an eighteen month period. The stepped care programme initially consisted of three scheduled assessments to identify which participants were ready to quit smoking. Once participants were identified as contemplating quitting, or wanted treatment, 6 sessions of psychological counselling and up to 10 weeks of NRT patches were given. In those who continued to smoke after this treatment, participants were offered bupropion and two additional counselling sessions. Participants in the control group received a printed stop smoking guide and a list of smoking cessation programme.

SMOKING CESSATION OUTCOMES

The study demonstrated participants who received stepped care were more likely to be abstinent from smoking at the end of the 18 months follow-up than those in the brief contact group (7 day point prevalence, bio-verified by CO<10ppm) 24.6% versus 19.1%; p value not reported).

EVIDENCE STATEMENTS

ES13.1 There is moderate evidence from one trial of 298 in-patients and outpatients with a diagnosis of non-acute psychotic disorders (**Baker 2006 [RCT, Australia, +]**) to suggest high intensity behavioural therapy (CBT with motivational interviewing) in addition to NRT (21mg/day) resulted in no significant effect on continuous smoking abstinence (bio-verified by CO<10ppm) at short (OR 2.95, 95% CI 0.83-10.53), medium (OR 2.84, 95% CI 0.48-16.67) and long (OR 5.28, 95% CI 0.31-90.20) term follow-ups.

ES13.2 There is weak evidence from two trials in participants with a diagnosis of non-acute psychotic disorders (**Baker 2006 [RCT, Australia, +]**; **Baker 2009 [NRCT, Australia, -]**) that high intensity (CBT with motivational interviewing) in addition to NRT (21mg/day or up to 42mg/day) reduced self-reported cigarette consumption. In one trial (**Baker 2006 [RCT, Australia, +]**) a 50% or more reduction in cigarette consumption was seen in the short (OR 3.89, 95% CI 1.9-7.89) and long (OR 2.09, 95% CI 1.03-4.27) term, but not at medium term follow-up (OR 1.88, 95% CI 0.92-3.82). In the other trial (**Baker 2009 [NRCT, Australia, -]**) a significant reduction in the number of cigarettes smoked per day was seen from baseline to short term follow-up (mean reduction from 30.8 to 17.2 cigarettes/day).

ES13.3 There is weak evidence from one trial of 322 outpatients with a diagnosis of depression (**Barnett 2008 [RCT, USA, +]**) to suggest high intensity behavioural support in addition to NRT (dose not stated) (and an offer of bupropion in those who continued to smoke) resulted in a higher proportion of participants being abstinent at long term follow-up (7 day point prevalence, bioverified by CO<10ppm, 24.6% versus 19.1%, p value not reported).

The evidence from the studies on the combination of high intensity behavioural therapy with NRT is directly applicable to the UK setting as the intervention reflects current clinical prescribing practice

Review 4: Effectiveness of smoking cessation interventions in mental health services

in the UK for smoking cessation, and could be feasible within populations with mental health disorders. Two of the studies were conducted in Australia which has a similar smoking treatment service to the UK; the remaining study was conducted in the USA.

Table 13 Summary evidence table for combination of high intensity behavioural therapy with NRT

Study details	Location and setting	Description of population	Outline of study	Internal validity score
Baker, 2006 RCT, n=298	Location and setting Location: Australia Setting: Outpatient	Description of population Smokers with non-acute psychotic disorders, 18+ years, 15+ cigarettes per day, ICD 10 diagnosis of psychotic disorder Motivation: not reported	Outline of study Intervention: Eight one hour individual sessions of motivational interviewing and CBT plus NRT in addition to treatment as usual Control: Treatment as usual included access to general practitioner and publicly funded community health teams Outcome: Continuous abstinence (bio-verified by expired CO<10ppm), point prevalence smoking abstinence, smoking reduction	+ Limitations: No control for therapy time
Baker 2009 UBA, n=48	Location: Australia Setting: Outpatient	18+ years, 15+ cigarettes per day, ICD 10 diagnosis of non- acute psychotic disorder Motivation: Not reported	Intervention: Nine sessions of treatment programme based on healthy lifestyle intervention with motivational interviewing Control: Pre-treatment programme baseline, no intervention	Limitations: Absence of control group, no longer term follow-up, UBA study, different length of time for before and after phases
Barnett 2008 RCT, n=322	Location: USA Setting: Outpatient	Current diagnosis of uni-polar depressions, smoked at least one cigarette per day Motivation: Participants did not need to be interested in quitting smoking	Intervention: Stepped care: Six sessions of psychological counselling and up to 10 weeks of NRT with dermal patch. Those who continued to smoke after this treatment were offered bupropion SR and two additional counselling sessions Control: Brief contact: receive printed top-smoking guide and a list of smoking cessation programmes from the smoking study staff Outcome: Point prevalence abstinence (7 day, bio-verified by CO<10ppm)	+ Limitations: Insufficient methods about the trial was the paper focuses on cost-effective rather than effectiveness of treatment

COMBINATION OF CONTINGENCY PAYMENTS AND PHARMACOTHERAPIES

CONTINGENCY PAYMENTS AND BUPROPION

Tidey 2011 (RCT, USA, ++)

A randomised controlled four-arm trial was conducted to assess the effectiveness of contingency payments in addition to bupropion SR in 57 outpatients with a diagnosis of schizophrenia or schizoaffective disorder, who indicated they planned to quit smoking in the next 6 months. Participants were randomised to receive either contingency payments with bupropion (n=12), contingency payment with placebo (n=16), non-contingent payment with bupropion (n=11), or non-contingent payment with placebo (n=13). Contingency payments comprised of a \$25 US gift card for attendance and an additional cash bonus of \$5 US could be earned if urinary cotinine levels were reduced by 25% to the previous sample given or if the reading was <80 ng/ml. Non-contingent payments comprised of a \$25 US store card for attending the session and providing a urine sample, an additional cash bonus of \$5 US was given regardless of the results of the urinary cotinine levels measured in the sample. Participants randomised to bupropion were given bupropion SR 150 ng/day orally for days 1-3, increasing to 150 ng/day twice a day orally for days 4-22. A matching placebo was given orally for 22 days.

SMOKING CESSATION OUTCOMES

Bupropion did not significantly reduce smoking by itself or increase the effectiveness of the contingent payment intervention. However, the study did report that participants receiving contingent payments had lower cotinine levels (p<0.001), lower expired CO levels (p<0.01), and reduced number of cigarettes smoked per day (p<0.01) compared to non-contingent payments at weeks 3 and 4 compared to weeks 1 and 2. No significant difference was detected between the treatment groups for cigarette craving (Questionnaire on Smoking Urges, p<0.05).

EVIDENCE STATEMENT

ES14.1 There is moderate evidence from one trial (**Tidey 2011 [RCT, USA, ++]**) to suggest contingency payments given in addition to bupropion (300mg/day) did not significantly reduce smoking, or have a detrimental effect on cigarette craving, in 57 outpatients with schizophrenia.

The evidence from the individual study on the combination of contingency payments with bupropion is potentially applicable to the UK as the intervention may be feasible to the UK setting; however, this does not reflect current clinical prescribing practice in the UK. The study was conducted in the USA.

Table 14 Summary evidence table for combination of contingency payments with bupropion

Study details	Location and setting	Description of population	Outline of study	Internal validity score
Tidey	Location: USA	DSM-IV-TR diagnosis of	Intervention 1: Contingency payment with bupropion	++
2011	Setting: Outpatient	schizophrenia or	(300mg/day)	Limitations: Short treatment
RCT, n=57		schizoaffective disorder, 18+	Intervention 2: Contingency payment with placebo	period, small sample size, self-
		years of age, 20+ cigarettes per	Intervention 3: Non-contingent payment with bupropion	reported compliance of
		day, FTND score≥6, clinically	(300mg/day)	medication
		stable psychoactive medication	Control: Non-contingency payment with placebo	
		for at least 2 months	Outcome: Number of cigarettes smoked in past week,	
		Motivation: 4+ score on	cotinine levels	
		contemplation ladder		
		indicating some interest in		
		quitting in next 6 months		

CONTINGENCY PAYMENTS AND NICOTINE REPLACEMENT THERAPY

Tidey 2002 (NRCT, USA, -) A non-randomised within-subject repeated measures design was conducted to assess the effectiveness of monetary payments for smoking reduction with NRT in 17 outpatients diagnosed with schizophrenia or schizoaffective disorders, who were not actively trying to quit smoking during the study. Three conditions were tested within the participants; i) contingency payment with NRT patch (21mg/24 hours); ii) contingency payment with placebo patch; iii) non-contingent payment with placebo patch. The sequence of assignment to the three conditions was ordered across the participants to ensure similar numbers of participants were exposed to the conditions at each phase of the study. The patch condition was applied the day before the contingency payment condition was commenced, and participants received \$10 US for attending this visit. Visits were then made three times a day for the next 5 days. Participants in the contingency payment condition who met the cut-off for expired CO levels≤11ppm at each visit received \$3 US for their first reading, increasing by \$0.50 for each subsequent reading below the cut-off, with a bonus \$10 US for every third consecutive reading below the cut-off. Thus, the maximum total available cash that could be received was \$147.50 US. Participants in the non-contingent payment condition receive \$9.80 per visit regardless of their expired CO levels, so that the total cash received for this condition match that from the contingency payment condition.

SMOKING CESSATION OUTCOMES

The study demonstrated significantly different mean expired CO level between the three conditions (mean, contingency payment with NRT 19.4ppm versus contingency payment with placebo 20.5ppm versus non-contingent payment with placebo 28.0ppm; p<0.05). Post-hoc analyses indicated significantly higher expired CO levels in the non-contingent payment with placebo group than compared to contingency payment with placebo or contingency payment with NRT; however, no significant differences were seen between the contingency payment conditions with NRT and contingency payment with placebo. Salivary cotinine levels were significantly different between the three conditions (p<0.05); with post-hoc analyses revealing significantly higher levels in the non-contingent payment with placebo and contingency payment with NRT compared to contingent payment with placebo. Significant differences in nicotine withdrawal was seen between the three conditions with significantly lower levels being observed in the non-contingent payment with placebo condition than compared to the other two conditions (assessed using the Minnesota Nicotine Withdrawal Scale). No significant differences between the conditions was seen for anticipation of immediate positive outcome from smoking subscale and for anticipation of relief from negative affect relating to nicotine withdrawal subscale (Questionnaire on Smoking Urges).

Gallagher 2007 (RCT, USA, -) A randomised controlled three-arm trial was conducted to assess the effectiveness of contingency payments in addition to NRT in 180 outpatients who had schizophrenia or schizoaffective disorder that resulted in long term illness. Participants didn't have to commit to quitting, but 48% expressed an interest, and 50% were interested in reducing smoking consumption. Participants were randomised to contingency payments with NRT, contingency payments only, or a minimal self-quit intervention group. Contingency payments comprised of the participants earning \$25 US for completing the baseline and follow-up visits, and \$5 US for each regular visit; additionally, they could earn bonus payments for each visit if their expired CO level was <10ppm (\$20 US for weeks 2-4, \$40 US for bimonthly visits week 6-12, \$60US for monthly visits weeks 16-24, and \$80 US for follow-up visit at week 36; total of 12 visits). NRT patches were given at a dose of 21mg for 16 weeks from baseline. The self-quit intervention group had a minimal (brief advice) intervention which comprised of 3 visits, in which they were encouraged to use available community resources and received smoking cessation literature focusing on tobacco and cessation related education and motivational support, and were allowed to use NRT patches (21mg for 16 weeks).

SMOKING CESSATION OUTCOMES

The study demonstrated abstinence (bio-verified by expired CO≤10ppm) at week 20 was significantly more likely in participants receiving contingency payments (OR 11.59, 95% CI 3.23-41.61) and participants receiving contingency payments with NRT (OR 13.73, 95% CI 3.85-49.03) compared to the self-quit intervention group (p=0.001). Similar significant findings were also seen at week 36 (contingency payments, OR 4.37, 95% CI 1.49-12.81; contingency payments with NRT, OR 7.87, 95% CI 2.72-22.79; compared to self-quit intervention group, p=0.001). However, when abstinence was bio-verified by saliva cotinine levels (<15ng/ml), contradictory findings were reported where no significant difference was seen at week 20 (p=0.08) or at week 36 (p=0.92); however, it should be noted that salivary cotinine levels are higher than a non-smokers when NRT patches are used, therefore this is not an optimal method of bio-verification in this instance. Reduced smoking (based on cotinine levels, but definition of thresholds were not clear) was significantly more likely at week 20 in the contingency payment and contingency payment with NRT groups compared to self-quit intervention group (32% versus 12% versus 4%; p=0.02); however, no significant effect was seen at week 36.

EVIDENCE STATEMENTS

ES15.1 There is very weak mixed evidence from one trial of 180 outpatients with schizophrenia or schizoaffective disorders (**Gallagher 2007 [RCT, USA, -]**) regarding the effectiveness of contingency payments, given in addition to NRT (21mg/day), on abstinence compared to self-quit interventions in the short term and at medium term. Significant increases in smoking cessation were observed when abstinence was bio-verified by CO≤10ppm (short term, OR 13.73, 95% CI 3.85-49.03; medium term, OR 7.87, 95% CI 2.72-22.79). No significant effects were seen when abstinence was bio-verified by saliva cotinine<15ng/ml at short term or medium term follow-up; however, it should be noted that salivary cotinine levels are higher than a non-smokers when NRT patches are used, therefore this is not an optimal method of bio-verification in this instance.

ES15.2 There is very weak evidence from one trial of smoking reduction (**Tidey 2002 [NRCT, USA, -]**) to suggest contingency payments with NRT patches resulted in significantly reduced levels of cigarette/tobacco consumption in 17 outpatients with schizophrenia (measured using expired CO and salivary cotinine levels), but did not have an effect on the anticipation of an immediate positive outcome from smoking or on relief of nicotine withdrawal symptoms.

The evidence from the studies on the combination of contingency payments with NRT is potentially applicable to the UK setting as the intervention may be feasible to the UK setting; however, this does not reflect current clinical prescribing practice in the UK. Both studies were conducted in the USA.

Table 15 Summary evidence table for combination of contingency payments with NRT

Study details	Location and setting	Description of population	Outline of study	Internal validity score
Gallagher	Location: USA	DSM-IV criteria for Axis I	Intervention 1: Contingent payment (earned progressively	-
2007	Setting: Outpatient	psychotic spectrum or affective	more money for each visit is expired CO<10ppm, \$25 US for	Limitations: Attrition high, quit
RCT, n=180		disorder that resulted in long	completing baseline and follow-up visits, and \$5 US per	rates low, small sample size,
		term illness, significant	regular visit, maximum of \$580 US over the trial)	non-blinding of research staff
		symptoms and functional	Intervention 2: Contingent payment (as above) with NRT	and outcome assessors, length
		impairments due to disorder.	patches (21mg)	of treatment varied between
		18+ years, 10+ cigarettes per	Control: Self-quit (minimal intervention)	intervention and control
		day, smoked for at least 3	Outcome: Point prevalence abstinence (bio-verified by	groups, those on NRT patches
		years, expired CO>10ppm,	expired CO≤10ppm)	were told not to use patch if
		saliva cotinine>15ng/ml, orally		returned to smoking
		English		
		Motivation: Didn't have to		
		commit to quitting but 48%		
		expressed an interest, and 50%		
		were interested in reducing		
		smoking consumption		
Tidey	Location: USA	Schizophrenia or	Intervention 1: Contingency payments for smoking	-
2002	Setting: Outpatient	schizoaffective disorder	reduction with NRT patch (21mg/24 hours). Maximum total	Limitations: Short term
NRCT (within		confirmed by board-certified	payment possible was \$147.50 US	outcomes, small sample size,
participant),		psychiatrist, regular smoker,	Intervention 2: Contingency payments for smoking	lack of randomisation
n=17		CO≥18ppm	reduction with placebo patch. Maximum total payment	
		Motivation: Not actively trying	possible was \$147.50 US	
		to quit during study	Control: Non-contingent payment and placebo patch.	
			Participants received \$9.80 US for each visit regardless of CO	
			reading	
			Outcome: Smoking reduction (bio-verified by CO≤11ppm)	

QUESTION 1B. HOW EFFECTIVE ARE INTERVENTIONS FOR TEMPORARY ABSTINENCE IN HELPING PEOPLE FROM THE POPULATION OF INTEREST?

No studies were identified which assessed the effectiveness of interventions for temporary abstinence in the population of interest.

EVIDENCE STATEMENT

ES16.1 No studies were identified which assessed the effectiveness of interventions for temporary abstinence in people with mental health illness.

SUBSIDIARY QUESTION 1A I) HOW DOES THE EFFECTIVENESS OF SMOKING CESSATION AND TEMPORARY ABSTINENCE INTERVENTIONS VARY BY MENTAL HEALTH DIAGNOSIS, GENDER, SEXUAL ORIENTATION, AGE, ETHNICITY, RELIGION, SOCIOECONOMIC STATUS, DISABILITY, AND BY POPULATIONS OF INTEREST (INCLUDING PATIENTS, HOUSEHOLD MEMBERS, VISITORS AND STAFF)?

The included studies only reported findings for two of the above categories, mental health diagnosis and age. All of the included studies assessed the effectiveness of smoking cessation treatments in patients, none of them focused on household members, visitors or staff.

MENTAL HEALTH DIAGNOSIS

The majority of the studies included in the review assessed the effectiveness of interventions for smoking cessation in participants with schizophrenia or schizoaffective disorders. Only a few studies looked at the effectiveness of interventions in different subgroups (PTSD [3 studies], bipolar [1 study], or major depression [4 studies]). None of the included studies directly compared the effectiveness in different populations; therefore further analysis of specific interventions by mental health diagnosis was not performed due to substantial differences in the protocols of the included studies.

AGE

All of the included studies except one looked at adult mental health populations; however none of these reported the effectiveness of treatments broken down into age categories. Only one study included in the review used a non-adult mental health population.

Brown 2003 (RCT, USA, +) assessed the effectiveness of motivational interviewing in 191 psychiatric in-patients aged 13-17 years who smoked at least one cigarette per week, using a RCT design. Eligible diagnoses included mood (n=84), anxiety (n=105), disruptive behaviour (n=150), and substance related (n=136) disorders (participants could have dual disorders); however, participants with current psychotic disorders were excluded. Participants were randomised to motivational interviewing or brief advice. The motivational interviewing group comprised two 45-minute individual therapy sessions during hospitalization. Following discharge patients were offered NRT patches if they desired to quit smoking and smoked 10+ cigarettes per day. The brief advice group received 5-10 minutes of smoking cessation advice by the study therapist and a self-help pamphlet, and following discharge they were also offered NRT patches if they desired to quit and smoked 10+ cigarettes per day.

SMOKING CESSATION OUTCOMES

The study demonstrated no significant difference between the treatment groups on the number of cigarettes smoked per day at 12 months follow-up (p=0.74). Additionally, 7 day point prevalence (bio-verified with expired CO<10ppm and saliva cotinine<15ng/ml) was not significantly difference at one month (11.0% versus 11.0%), 6 months (13.3% versus 8.5%), or 2 months (14.0% versus 9.9%) follow-up (all p>0.30). Over the 12 month follow-up, no significant difference was seen in the odds of abstinence between the treatment groups (OR 1.16, 95% CI 0.59-2.31; p=0.38); however, the study reported having an anxiety disorder was associated with a higher odds of abstinence (OR 4.71, 95% CI 2.19-10.12; p=0.0001). On discharge, participants in the motivational interviewing group had significantly higher self-efficacy (confidence in ability to refrain from smoking) compared to those receiving brief advice (p=0.04).

EVIDENCE STATEMENT

ES17.1 No studies were identified which assessed the differential effectiveness of smoking cessation interventions by mental health diagnosis, gender, sexual orientation, ethnicity, religion, socioeconomic status, disability, or in populations of interest other than patients (for example, household members, visitors or staff).

ES17.2 There is very weak evidence from one trial (**Brown 2003 [RCT, USA, -]**) to suggest high intensity behavioural therapy with NRT had no overall significant effect on smoking cessation in 191 adolescent psychiatric in-patients at short term and long (OR 1.16, 95% CI 0.59-2.31) term outcome timings.

The evidence from the individual study on high intensity behavioural therapy in adolescents is potentially applicable to the UK as there is no reason to assume that the interventions could not be implemented in UK outpatient and in-patient settings.

SUBSIDIARY QUESTION 1A II) ARE THERE DIFFERENCES IN THE EFFECTIVENESS OF SMOKING CESSATION AND TEMPORARY ABSTINENCE INTERVENTIONS BY DELIVERER, TIMING (OR POINT IN THE CARE PATHWAY), FREQUENCY, DURATION, AND SEVERITY OF DEPENDENCE, AND SETTING IN WHICH THE INTERVENTION IS ASSESSED, FOR EXAMPLE INPATIENTS VERSUS OUT-PATIENT?

The included studies only allowed for sensitivity analyses based on the setting in which the interventions were assessed, and the type of anti-psychotic medication used.

SETTING IN WHICH THE INTERVENTION IS ASSESSED

The majority of the included studies looked at out-patients populations (30 studies), 10 assessed in-patients population only, and three assessed the interventions in in-patients and outpatients. The setting was unclear in 6 of the included studies. However, comparisons in effectiveness of interventions could not be performed due to the differences in protocols between the studies which solely assessed in-patients and those assessing outpatients. In the three studies which assessed in-patients and outpatients the results were not compared between the two sub-populations.

Type of anti-psychotic medication used

HIGH INTENSITY BEHAVIOURAL THERAPY

One study compared the effectiveness of the high intensity behavioural therapy by the type of antipsychotic medication being used to treat schizophrenia or schizoaffective disorders.

George 2000 (quasi-RCT, USA, +) A quasi-RCT was conducted to assess the effectiveness of a specialised schizophrenia group therapy programme as compared to a standard therapy programme in 45 participants with schizophrenia or schizoaffective disorders who were motivated to quit smoking. All participants were given nicotine replacement therapy patches (21mg/24hr) for 6 weeks starting on the target quit date (week 3), decreasing to 14mg weeks 7-10, and 7mg weeks 11 and 12. The intervention group received weekly group therapy for 10 weeks, which was based on 3 weeks of motivational enhancement therapy, followed by 7 weeks of psycho-education, social skills training, and relapse prevention strategies. The control group received 7 weeks of manualised behaviour group therapy and supportive group counselling during the 3 remaining weekly group sessions, with each session lasting 60 minutes.

SMOKING CESSATION OUTCOMES

When comparing cessation outcomes according to patients' antipsychotic treatment regime, the study demonstrated that those taking atypical antipsychotic medication were significantly more likely to achieve abstinence at 12 weeks than compared to those on typical antipsychotic medication (55.6% versus 22.2%; p<0.01); however, the potential interaction between therapy programme assignment and type of antipsychotic medication was not statistically assessed.

BUPROPION

Three studies compared the effectiveness of the bupropion by the type of antipsychotic medication being used to treat schizophrenia or schizoaffective disorders.

Evins 2005 (RCT, USA, ++) A RCT was conducted to assess the effectiveness of bupropion in 57 outpatients diagnosed with schizophrenia or schizoaffective disorders, who were willing to set a smoking quit date. Participants were randomised to bupropion (150mg/day for 7 days, if medication was tolerated well, then dose increased to 150mg twice/day for 11 weeks), or placebo, for 12 weeks. All participants received 12 weekly sessions of CBT.

SMOKING CESSATION OUTCOMES

The study reported there was no significant effect of antipsychotic medications were seen on abstinence outcomes (atypical versus typical); however, no formal statistical assessment on the interaction between bupropion and type of antipsychotic medication was reported.

Evins 2007 (RCT, USA, ++) A RCT was conducted which assessed the effectiveness of bupropion in 51 outpatients diagnosed with schizophrenia, who were willing to set a smoking quit date. Participants were randomised to receive bupropion (150mg per day for 7 days, increasing to twice daily for 11 weeks), or placebo (using the regimen as the active group), for 12 weeks. All participants additionally received 12 one hour weekly smoking cessation programme sessions. Following setting a target quit date; all participants received NRT patches (21mg/day for 4 weeks, decreasing to 14mg/day for 2 weeks, decreasing to 7mg/2 weeks). NRT gum (2mg) was used as needed up to a maximum dose of 18mg/day.

SMOKING CESSATION OUTCOMES

No significant differences in continuous abstinence outcomes (bio-verified by CO) were seen by the type of antipsychotic medication being used by the participants (typical versus atypical).

George 2002 (RCT, USA, ++) A RCT was conducted to assess the effectiveness of bupropion in 32 outpatients with schizophrenia or schizoaffective disorders who expressed the desire to quit smoking. Participants were randomised to bupropion SR (initial dose 150mg orally daily for 3 days

increasing to 150mg orally twice per day), or matching placebo, for 10 weeks. All participants additionally received smoking cessation group therapy for 10 weeks on a weekly basis with each session lasting 60 minutes. The target quit date was during the 3rd group therapy session on week 3.

SMOKING CESSATION OUTCOMES

A subgroup analysis based on the type of antipsychotic medication was being used by the participants (atypical [ATP] or typical [TYP]) revealed those on atypical antipsychotic medication who received bupropion were significantly more likely to quit smoking at week 10 (bio-verified by CO<10ppm) as compared to the other groups (bupropion + ATP 66.7% versus bupropion + TYP 0% versus placebo +ATP 20% versus placebo + TYP 0%; p<0.01).

EVIDENCE STATEMENT

ES18.1 There is weak evidence from one trial (**George 2000 [quasi-RCT, USA, +]**) to suggest the effectiveness of high intensity behavioural therapy for smoking cessation was not significantly related to the type of antipsychotic medication used in schizophrenia.

ES18.2 There is contradictory strong evidence from three trials (**George 2002** [RCT, USA, ++]; Evins **2005** [RCT, USA, ++]; Evins **2007** [RCT, USA, ++]) regarding the difference in effectiveness of bupropion for smoking cessation by the type of antipsychotic medication used in schizophrenia.

The evidence from the studies is potentially applicable to the UK as the interventions are feasible within the UK setting.

SUBSIDIARY QUESTION 1A III) WHAT ARE THE ADVERSE EVENTS AND OTHER CONSEQUENCES ASSOCIATED WITH USING SMOKING CESSATION AND TEMPORARY ABSTINENCE INTERVENTIONS IN THE POPULATIONS OF INTEREST?

ADVERSE EVENTS

Adverse events were primarily reported in studies which assessed the effectiveness of a pharmacological medication; however, not all trials assessing pharmacological intervention reported adverse events. Only 21 of the studies included in the review reported details regarding adverse events, which are categorised into behavioural and pharmacological interventions, and summarised below.

ADVERSE EVENTS RELATING TO HIGH INTENSITY BEHAVIOURAL THERAPY INTERVENTIONS

Only one of the studies included in the review assessed the adverse events of high intensity behavioural therapy for smoking cessation.

POST-TRAUMATIC STRESS DISORDER

McFall 2010 (RCT, USA, ++) reported no significant differences were observed between the integrated care or usual standard of care groups in 943 outpatients under PTSD care (p=0.49), relating to psychiatric hospitalisations, life-threatening or potentially jeopardising psychiatric conditions not resulting in hospitalisation, and cardiac or gastrointestinal related events.

EVIDENCE STATEMENT

ES19.1 There was moderate evidence from one trial (**McFall 2010 [RCT, USA, ++]**) to suggest smoking cessation arising from using high intensity behavioural therapy does not result in any adverse effects relating to psychiatric hospitalisation, cardiac or gastrointestinal related events in 943 outpatients with PTSD.

This evidence is applicable to the UK setting.

ADVERSE EVENTS RELATED TO BUPROPION

Twelve studies included in the review assessed the adverse events of bupropion.

SCHIZOPHRENIA AND SCHIZOAFFECTIVE DISORDER

Bloch 2010 (RCT, Israel, –) assessed the effectiveness of bupropion (300mg) in 61 outpatients with a diagnosis of schizophrenia or schizoaffective disorder. The study did not report adverse events in the paper; however the authors stated that participant drop out was not related to side effects.

Evins 2001 (RCT, USA, +) assessed the effectiveness of bupropion (150mg) in 18 outpatients diagnosed with schizophrenia. The study reported there were no serious adverse events during the trial.

Evins 2005 (RCT, USA, ++) assessed the effectiveness of bupropion (300mg) in 57 outpatients diagnosed with schizophrenia or schizoaffective disorders. The study reported three serious adverse events during the trial which required discontinuation of study treatment. One participant had an allergic reaction to bupropion resulting in hives, urticaria, and wheezing. Two participants in the placebo group experienced suicide ideation during the trial.

Evins 2007 (RCT, USA, ++) assessed the effectiveness of bupropion (300ng) in 51 outpatients diagnosed with schizophrenia. The study reported that no serious adverse events were seen during the trial; however 4 participants stopped their assigned medication due to adverse events (2 participants in bupropion group [1 in week 4 for insomnia, 1 in week 9 for dizziness]; 2 participants in placebo group [1 in week 2 for insomnia and palpitations, 1 in week 11 for insomnia, indigestion and weight loss]).

Fatemi 2005 (RCT, USA, –) assessed the effectiveness of bupropion (dose unknown) for smoking reduction in 10 outpatients with a diagnosis of schizophrenia or schizoaffective disorders. The study reported there were decreases in side effect symptoms in both the active and placebo phases of the trial as compared to baseline measurements.

George 2002 (RCT, USA, ++) assessed the effectiveness of bupropion (300mg) in 32 outpatients with schizophrenia or schizoaffective disorders. The study reported the experience of dry mouth was significantly more likely in the bupropion group compared to placebo (62.5% versus 25.0%, p<0.05); however, no significant difference were seen for headache, difficulty falling asleep, memory problems, blurred vision, irregular heartbeat, nausea, diarrhoea, anxiety/agitation, or tremor.

George 2008 (RCT, USA, ++) assessed the effectiveness of bupropion (300mg) (given in combination with NRT patches [21mg]) in 59 participants with schizophrenia or schizoaffective disorders. The study reported significant increases in side effects in the bupropion group as compared to placebo, relating to lack of concentration, jitteriness, light headedness, muscle stiffness, frequent nocturnal wakening. Additionally, 3 serious adverse events involving psychotic decompensation (2 placebo, 3 bupropion); however, these events were deemed to be unrelated to the study medication.

Li 2009 (RCT, China, –) assessed the effectiveness of bupropion (300mg) in 69 male in-patients diagnosed with schizophrenia. The paper reported significantly higher numbers of side effects in the bupropion group as compared to placebo (p<0.05), primarily relating to insomnia, dry mouth, restlessness, headache, nausea, diaphoresis (excessive sweating).

Tidey 2011 (RCT, USA, ++) assessed the effectiveness of bupropion (300mg) in addition to contingency payments in 57 outpatients diagnosed with schizophrenia or schizoaffective disorders. The study reported no significant differences between the bupropion and placebo groups for the following events all reported at least once by the participants; insomnia (41% versus 57%), restlessness (50% versus 46%), dry mouth (54% versus 38%), anxiety (36% versus 54%), headache (41% versus 38%), nausea (41% versus 31%), diarrhoea (23% versus 39%), chest pain (27% versus 19%), blurred vision (18% versus 15%), memory problems or confusion (19% versus 12%), racing heartbeat (9% versus 12%). Most events were mild to moderate in severity. Other events occurred <5%. No seizures of suicidal behaviours were noted.

Weiner 2011b (RCT, USA, ++) assessed the effectiveness of bupropion (300mg) in 46 outpatients diagnosed with schizophrenia or schizoaffective disorders. The study reported five participants in the bupropion group had adverse events relating to restlessness/anxiety (2 participants at week 1), mild exacerbations of psychosis (1 participant at baseline), rash (1 participants at week 2), and seizure due to hyponatraemia (low sodium concentration in serum of the blood) (1 participant at week 13). Two participants in the placebo group had adverse events relating to worsening of anxiety and restlessness (1 participant at week 4), and non-specific complaints of sedation and malaise (general uneasiness).

POST-TRAUMATIC STRESS DISORDER

Hertzberg 2001 (RCT, USA, +) assessed the effectiveness of bupropion (300mg) in 15 male combat veterans with a primary diagnosis of PTSD. The study reported adverse events in one participant randomised to bupropion relating to ataxia (lack of voluntary coordination of muscle movements), headaches, and jitteriness.

BIPOLAR DISORDER

Weiberger 2008 (RCT, USA, –) assessed the effectiveness of bupropion (300mg) in 5 outpatients with a diagnosis of bipolar. The study reported one of the participants (placebo) had increased distractibility and sexual inappropriateness; and another participant (placebo) had difficulty sleeping and increased energy. However, no side effects were reported in the participants on bupropion.

EVIDENCE STATEMENTS

ES20.1 There is strong evidence from 10 trials (George 2002 [RCT, USA, ++]; Weiner 2011b [RCT, USA, ++]; Bloch 2010 [RCT, Israel, -]; Evins 2007 [RCT, USA, ++]; Evins 2005 [RCT, USA, ++]; Evins 2001 [RCT, USA, +]; Li 2009 [RCT, China, -]; Tidey 2011 [RCT, USA, ++]; Fatemi 2005 [RCT, USA, -]; George 2008 [RCT, USA, ++]) to suggest that bupropion was well tolerated in participants diagnosed with schizophrenia or schizoaffective disorders, with expected side effects of bupropion being seen (relating to dry mouth, nausea and headaches).

ES20.2 There is weak evidence from one trial (**Hertzberg 2001 [RCT, USA, +]**) to suggest bupropion was well tolerated in 15 male outpatients with PTSD.

ES20.3 There is very weak evidence from one trial (**Weinberger 2008 [RCT, USA, –]**) to suggest bupropion was well tolerated in 5 outpatients diagnosed with bipolar disorder.

Adverse events related to the use of bupropion are likely to be applicable to the UK setting, as there are no reasons to assume otherwise.

ADVERSE EVENTS RELATING TO NRT

Six studies, categorized by population, included in the review reported adverse events relating to NRT use.

MENTAL HEALTH DISORDER

Hartman 1991 (RCT, USA, ++) assessed the effectiveness of NRT patches in 3 in-patients and 11 outpatients receiving care from psychiatric services using a cross-over design. No differences in irritation at the patch site, taste or smell were noted in the participants.

Saxon 2003 (NRCT, USA, –) assessed the effectiveness of NRT patches (21mg) given in combination with bupropion (300mg) in 115 outpatients diagnosed with an axis I psychiatric disorder. Adverse events were not formally collected by the study; however, 3 participants reported adverse events when using NRT relating to i) dizziness, shortness of breath and chest pain, ii) light headedness, chest pain and nausea, iii) dizziness and disorientation.

SCHIZOPHRENIA AND SCHIZOAFFECTIVE DISORDERS

George 2000 (quasi-RCT, USA, +) assessed the effectiveness of NRT (21mg) given in combination with high intensity behavioural therapy in 45 participants with schizophrenia or schizoaffective disorders. The study reported no significant differences in medication side effects of NRT between the treatment groups over the 6 weeks of use.

Dalack 1999 (NRCT, USA, +) assessed the effectiveness of NRT patches (22mg) in 10 in-patients diagnosed with schizophrenia or schizoaffective disorder using a cross-over design. The study reported one participant had nausea which was self-limiting whilst on the placebo condition. No side effects were noted during the NRT condition.

Williams 2007 (RCT, USA, +) assessed the effectiveness of high dose NRT patches (42mg) compared to standard patch (21mg) in 51 outpatients with a diagnosis of schizophrenia or schizoaffective disorders, for 8 weeks. The abstract reported high dose and standard dose NRT patches were tolerated well by the participants.

Tidey 2002 (NRCT, USA, –) assessed the effectiveness of contingency payments with NRT patches (21mg) for smoking reduction in 17 outpatients diagnosed with schizophrenia or schizoaffective disorders. The study reported itchiness or irritability at the patch site in 6 participants during the active NRT patch condition; however 5 of these participants also reported itchiness or irritability during the placebo patch condition. Problems sleeping or unusual dreams were reported in 4 participants during the contingency payment with NRT condition; and only one of these participants reported this event during the placebo condition too. One participant reported tiredness, cramping of the arm, and nausea. The study reported no evidence of nicotine toxicity even though the participants continued to smoke while wearing the patch.

EVIDENCE STATEMENT

ES21.1 There is moderate evidence from four trials (**George 2000 [quasi-RCT, USA, +]; Dalack 1999** [**NRCT, USA, +]; Williams 2007 [RCT, USA, +]; Tidey 2002 [NRCT, USA, -])** to suggest standard dose NRT patches (21 or 22mg/day) are well tolerated in participants with schizophrenia or schizoaffective disorders, with expected side effects being reported (irritability at patch site).

ES21.2 There is weak evidence from one trial (**Williams 2007 [RCT, USA, +]**) to suggest high dose NRT patches (42mg/day) are well tolerated in schizophrenia and schizoaffective disorder.

ES21.3 There is weak evidence from two trials (**Hartman 1991 [RCT, USA, ++]; Saxon 2003 [NRCT, USA, -]**) to suggest NRT patches (8mg/day are well tolerated in participants with mental health disorders.

Adverse events related to the use of NRT are applicable to the UK setting as there is no reason to assume that this would not be the case.

ADVERSE EVENTS RELATING TO VARENICLINE

Three of the four studies included in the review reported adverse events in the trial.

SCHIZOPHRENIA AND SCHIZOAFFECTIVE DISORDER

Panchas 2012 (UBA, USA, -) assessed the effectiveness of varenicline with weekly cognitive behavioural therapy in 112 outpatients with schizophrenia or schizoaffective disorders. The study reported nausea was common; however, there 12 cases of serious adverse events leading to discontinuation of medication relating to nausea (5 participants), anxiety (1 participant), weight gain (1 participant), depressed mood (1 participant), paranoid (1 participant), suicide ideation (1 participant), and non-tobacco substance use (1 participant)

Smith 1999 (UBA, USA, –) assessed the effectiveness of varenicline in 14 male in-patients and outpatients diagnosed with schizophrenia or schizoaffective disorders. The study reported no adverse events; however, side effects were common, where two participants withdrew consent during the study due to side effects of varenicline. Throughout the study, 8 participants complained at least once of nausea, vomiting, shaking, dry mouth, tiredness-sleepiness, and cramps.

Weiner 2011a (RCT, USA, +) assessed the effectiveness of varenicline in 9 outpatients with schizophrenia or schizoaffective disorders. The study reported no adverse events; however, side effects were common. Side effects relating to constipation (2 participants), insomnia (3 participants), and nausea (3 participants) were reported in the varenicline group; and insomnia (1 participants), and nausea (1 participants) were reported in the placebo group.

EVIDENCE STATEMENT

ES22.1 There is weak evidence from three trials (**Panchas 2012 [UBA, USA, -]; Smith 1999 [UBA, USA, -]; Weiner 2011a [RCT, USA, +]**) to suggest varenicline did not lead to side effects in participants with schizophrenia or schizoaffective disorders; however, side effects were common, relating to nausea and insomnia.

Adverse events related to the use of varenicline are likely to be applicable to the UK setting as there is no reason to assume that this would not be the case.

ADVERSE EVENTS RELATING TO COMBINATION TREATMENT OF BUPROPION AND NRT

One of the trials included in the review reported on the adverse events relating to combination of bupropion and NRT.

MENTAL HEALTH DISORDER

Saxon 2003 [NRCT, USA, –] assessed the effectiveness of the combination of bupropion (300mg) and NRT patches (21mg) in 115 outpatients with an axis I psychiatric disorder. Adverse events were not formally collected by the study; however, no adverse events were reported for the combination treatment.

EVIDENCE STATEMENT

ES23.1 There is very weak evidence from one trial (**Saxon 2003 [NRCT, USA, -]**) to suggest combination treatments of bupropion and NRT patches are well tolerated in major mental health disorders (axis I psychiatric disorders).

Adverse events related to the use of the combination of bupropion with NRT are likely to be applicable to the UK setting as there is no reason why this would not be the case.

Unintended consequences, including mental health related outcomes

Unintended consequences, including outcomes referring to participants' mental health condition, were reported in 28 studies which are categorised into behavioural and type of pharmacological medication, and summarised below.

HIGH INTENSITY BEHAVIOURAL THERAPY INTERVENTIONS

Five studies included in the review assessed the impact of unintended consequences of high intensity behavioural therapy interventions.

MENTAL HEALTH DISORDERS

Currie 2008 (quasi-RCT, Canada, +) assessed the effectiveness of eight sessions of a smoking cessation programme compared to using four sessions in 85 participants with severe and persistent mental illness. The study reported no significant differences between quitters and non-quitter from baseline to 12 month for a range of psychiatric symptoms scales (Brief Psychiatric Rating Scale thought differences, Brief Symptom Inventory, Global Assessment of Functioning). The Brief Psychiatric Rating Scale affective distress score decreased significantly over time (p<0.05), however this was independent of whether the participants quit or not.

Kisely 2003 (NRCT, Australia, -) assessed the effectiveness of a high intensity behavioural group therapy in 38 outpatients with a range of psychiatric disorders. The study reported no significant effect was seen of high intensity behavioural group therapy on psychiatric symptoms, as assessed using the General Health Questionnaire (p=0.238).

Morris 2011 (RCT, USA, +) assessed the effectiveness of a tobacco cessation group therapy programme in addition to a quit-line service in 123 outpatients with psychiatric diagnoses. For each treatment group from baseline to 6 months follow-up, significant reduction were seen for psychiatric symptoms scales (Hamilton Depression Scale, p<0.01; Brief Psychiatric Rating Scale, p<0.01); significantly lower levels were seen for nicotine dependence (FTND, p<0.0001); and significant improvements were seen for quality of life (Short Form health survey, p<0.0001). However, no significant differences were detected in the change scores between the treatment groups for the above scales (all p>0.05).

SCHIZOPHRENIA AND SCHIZOAFFECTIVE DISORDERS

George 2000 (quasi-RCT, USA, +) assessed the effectiveness of a specialised schizophrenia group therapy programme compared to standard therapy programme in 45 participants with schizophrenia or schizoaffective disorders. No significant differences were seen in psychiatric symptoms; however, the psychological symptoms of nicotine abstinence (assessed using the psychological subscale of the

Shiffman-Jarvik Nicotine Withdrawal Scale) significantly increased in those who were abstinent compared to non-abstinent participants at week 4 (p<0.01).

Williams 2010 (RCT, USA, +) assessed the effectiveness of a high intensity behavioural counselling programme compared to a medium intensity programme in 100 outpatients with schizophrenia or schizoaffective disorders. No significant differences were seen for changes from baseline to week 12 post target quit date for positive symptoms (assessed using PANSS, p=0.90), negative symptoms (assessed using PANSS, p=0.49), or for depression (Becks Depression Inventory, p=0.41). Additionally, no significant differences in these scales were seen between those who had and had not achieved abstinence. The study reported no evidence of worsening of psychosis or mood symptoms in participants who took part in the trial.

POST-TRAUMATIC STRESS DISORDER

McFall 2005 (RCT, USA, +) assessed the effectiveness of integrated care in 66 outpatients under treatment for PTSD. The study reported no significant changes in mental health symptoms from baseline to 6 or 9 months follow-up in a sample as a whole (all p>0.05).

McFall 2010 (RCT, USA, ++) assessed the effectiveness of integrated care in 943 outpatients with PTSD. Over the 18 months trial, no significant difference was seen between the integrated care and usual standard care groups for psychiatric symptoms (PTSD Checklist and Patient Health Questionnaire); however, the PTSD severity was noted to improve in both of the treatment groups by approximately 10% (Clinician Administered PTSD Scale).

EVIDENCE STATEMENTS

ES24.1 There is moderate evidence from three trials in populations with mental health disorders (**Kisely 2003 [NRCT, Australia, -]; Currie 2008 [quasi-RCT, Canada, +]; Morris 2011 [RCT, USA, +]**) to suggest high intensity behavioural therapy programmes did not worsen mental health outcomes compared to standard behavioural therapy programmes on psychiatric symptoms.

ES24.2 There is moderate evidence from two trials focusing on populations with schizophrenia (**George 2000 [quasi-RCT, USA, +]; Williams 2010 [RCT, USA, +]**) to suggest high intensity behavioural therapy programmes did not worsen mental health outcomes compared to standard behavioural therapy programmes on psychiatric symptoms.

ES24.3 There is moderate evidence from two trials focusing on populations with PTSD (**McFall 2005** [**RCT, USA, +**]; **McFall 2010** [**RCT, USA, ++**]) to suggest high intensity behavioural therapy programmes did not worsen mental health outcomes compared to standard behavioural therapy programmes on psychiatric symptoms.

There is no reason to assume that unintended consequences related to the use of high intensity behavioural therapy programmes are not applicable to the UK setting.

BUPROPION

Nine of the trials included in the review assessed the impact of unintended consequences of bupropion.

SCHIZOPHRENIA AND SCHIZOAFFECTIVE DISORDERS

Akbarpour 2010 (RCT, Iran, +) assessed the effectiveness of bupropion (300mg) in 32 male inpatients diagnosed with schizophrenia. Bupropion was significantly associated with enhancement of cognitive function at 12 weeks compared to placebo (p=0.014).

Evins 2001 (RCT, USA, +) assessed the effectiveness of bupropion (150mg) in 18 outpatients diagnosed with schizophrenia. Significant decreases in psychiatric symptoms were seen between the bupropion and placebo groups from baseline to week 12 (Brief Psychiatric Rating Scale, p=0.03) and from week 14-24 (p=0.02). Detailed analysis revealed the differences were primarily related to significant differences in the subscales assessing positive symptoms of psychosis (hallucinations, delusions, and formal thought disorder) and depressive symptoms; however, no significant differences were seen for negative symptoms (baseline to week 12, p=0.17; week 14-24, p=0.08). Depression scores were significantly different between the treatment groups from baseline to week 12 (Hamilton Rating Scale for Depression, p<0.01), but no significant difference was seen from week 14-24 (p=0.06). No differences were seen at the end of week 12 or week 24 for extrapyramidal symptoms (Simpson-Angus Scale) or akathisia (restless leg syndrome assessed using the Hillside Akathisia Scale). Significant reductions in weight were seen in favour of the bupropion group compared to placebo (p=0.02) from baseline to week 12; however no significant difference remained by the end of week 24.

Evins 2005 (RCT, USA, ++) assessed the effectiveness of bupropion (300mg) in 57 outpatients diagnosed with schizophrenia or schizoaffective disorder. A significant difference in the reduction from baseline to week 12 between the bupropion and placebo groups was seen for the cognitive subscale of the PANSS (p=0.029); however, no other significant reductions between the treatment groups were seen for other psychopathology outcomes or their subscales (Scale for Assessment of Negative Symptoms, Hamilton Depression Rating Scale, Hamilton Anxiety Scale, total score for PANSS or its other subscales). No significant reductions were seen in the bupropion group from baseline to week 12 for the psychopathology outcomes or their subscales. No significant differences were seen from baseline to week 12 for within or between treatment group differences (Wisconsin Smoking Withdrawal Scale).

Evins 2007 (RCT, USA, ++) assessed the effectiveness of bupropion (300mg) in 51 outpatients diagnosed with schizophrenia. The study reported no significant differences in psychopathological outcomes relating to negative symptoms (Scale for Assessment of Negative Symptoms), positive or negative symptoms (PANSS), anxiety (State Trait Anxiety Scale), or abnormal involuntary movements (Abnormal Involuntary Movements Scale).

Fatemi 2005 (RCT, USA, –) assessed the effectiveness of bupropion (dose not stated) for smoking reduction in 10 outpatients with schizophrenia or schizoaffective disorders. The study reported there were non-significant decreases in both positive and negative symptoms during the active and placebo phases of the trial as compared to baseline measurements (assessed using the PANSS).

George 2002 (RCT, USA, ++) assessed the effectiveness of bupropion (300mg) in 32 outpatients with schizophrenia or schizoaffective disorders. No significant differences were seen between the groups on positive symptoms of schizophrenia (PANSS); however, there was a reduction in the negative symptoms (p<0.05). No significant effects were seen though for craving (Tiffany Questionnaire for Smoking Urges), depression (BDI; p=0.27), dyskinetic (Abnormal Involuntary Movement Scale), or extrapyramidal symptoms (Webster Extrapyramidal Scale).

Hertzberg 2001 (RCT, USA, +) assessed the effectiveness of bupropion (300mg) in 15 male combat veteran outpatients with PTSD. No significant changes were seen from baseline to 12 weeks in the bupropion treatment group for a range of self-reported symptoms scales: Davidson Trauma Scale, Pittsburgh Sleep Quality Index, Hamilton Rating Scale for Depression, Clinician Global Impressions Scale, and Hughes Withdrawal Symptoms Checklist. However, a significant difference was seen for the Questionnaire on Smoking Urges scale suggesting bupropion had decreased the urge to smoke (p<0.0001).

Weiner 2011b (RCT, USA, ++) assessed the effectiveness of bupropion (300mg) in 46 outpatients diagnosed with schizophrenia or schizoaffective disorders. No significant differences were seen between the bupropion and placebo groups for positive symptoms items of the Brief Psychiatric Rating Scale (p=0.29), anxiety/depression items of the Brief Psychiatric Rating Scale (p=0.64), or negative symptoms (Scale for the Assessment of Negative Symptoms, p=0.30). Additionally, no significant effect was seen on the effect of bupropion on impairment of cognitive function compared with placebo at week 14 (battery of neuropsychological tests were used; p=0.34).

BIPOLAR DISORDER

Weinberger 2008 (RCT, USA, –) assessed the effectiveness of bupropion (300mg) in 5 outpatients with a bipolar disorder. No significant mood changes were noted in the participants receiving bupropion (Young Mania Rating Scale, BDI and Hamilton Depression Rating Scale).

EVIDENCE STATEMENTS

ES25.1 There is moderate evidence from eight trials (Hertzberg 2001 [RCT, USA, +]; George 2002 [RCT, USA, ++]; Arkbapour 2010 [RCT, Iran, +]; Weiner 2011b [RCT, USA, ++]; Evins 2007 [RCT, USA, ++]; Evins 2005 [RCT, USA, ++]; Evins 2001 [RCT, USA, +]; Fatemi 2005 [RCT, USA, -]) to suggest bupropion (predominately given at 300mg/day) did not worsen mental health outcomes in participants with schizophrenia or schizoaffective disorders.

ES25.2 There is moderate evidence from one trial (**George 2002 [RCT, USA, ++]**) to suggest that whilst bupropion (300mg/day) resulted in no significant difference in positive symptoms of schizophrenia, there was a significant reduction in negative symptoms of schizophrenia.

ES25.3 There is weak evidence from one trial (**Evins 2001 [RCT, USA, +]**) to suggest bupropion (150mg/day) significantly reduces weight in the short term in 18 outpatients diagnosed with schizophrenia.

ES25.4 There is very weak evidence from one trial (**Weinberger 2008 [RCT, USA, -]**) to suggest bupropion (300mg/day) has no detrimental effect on mood changes in 5 outpatients with bipolar disorder.

Unintended consequences related to the use of bupropion are likely to be applicable to the UK setting, as there are no reasons to assume otherwise.

CLOZAPINE

Two trials assessed the impact of unintended consequences of clozapine.

SCHIZOPHRENIA OR SCHIZOAFFECTIVE DISORDERS

McEvoy 1995 (RCT, USA, –) assessed the effectiveness of different plasma levels of clozapine in 12 chronically hospitalised in-patients with schizophrenia. The medium (200-300ng/ml) and higher (250-450ng/ml) range groups were associated with significantly greater improvements in psychiatric symptoms compared to the lower range group (50-150ng/ml) (Brief Psychiatric Scale, p=0.02; Clinical Global Impressions severity items, p=0.005).

McEvoy 1999 (RCT, USA, +) assessed the effectiveness of different plasma levels of clozapine in 55 smoking and 15 non-smoking in-patients with schizophrenia. Psychiatric symptoms in the 70 participants were significantly more likely to be reduced in the higher dose group (200-450ng/ml, combination of medium and high plasma level groups) than compared to the low plasma level group (50-150ng/ml) (Brief Psychiatric Rating Scale, p=0.003).

EVIDENCE STATEMENT

ES26.1 There is weak evidence from two trials (**McEvoy 1995** [**RCT, USA, -**]; **McEvoy 1999** [**RCT, USA, +**]) to support the assumption that moderate to high plasma levels (200-450ng/ml) of clozapine are significantly more likely to reduce psychiatric symptoms and severity of symptoms in schizophrenia than lower plasma levels (50-150ng/ml).

Unintended consequences as a result of using clozapine are likely to be applicable to the UK setting, as there is no reason to assume that this would not be the case.

NICOTINE REPLACEMENT THERAPY

Two studies included in the review assessed the impact of unintended consequences of NRT.

SCHIZOPHRENIA OR SCHIZOAFFECTIVE DISORDERS

Dalack 1999 (NRCT, USA, –) assessed the effectiveness of NRT patch (22mg) in 10 in-patients diagnosed with schizophrenia or schizoaffective disorders. No significant differences in psychiatric symptoms or antipsychotic-induced Parkinsonism were noted between the two treatment conditions (Brief Psychiatric Rating Scale, Scale for Assessment of Negative Symptoms, Hamilton Depression Scale, Simpson-Angus Scale); however, abnormal involuntary movements increased with the NRT patch plus smoking, where 6 of the 10 participants had an increase (Abnormal Involuntary Movements Scale, p<0.05).

DEPRESSIVE DISORDERS

Hill 2007 (NRCT, USA, –) assessed the effectiveness of NRT patch (14mg) in 9 participants with major depressive disorders. No significant differences were seen between the treatment groups for depression (BDI; p=0.47) or for withdrawal (Minnesota Nicotine Withdrawal Scale, MNWS; p=0.23).

EVIDENCE STATEMENT

ES27.1 There is very weak evidence from one trial (**Dalack 1999 [NRCT, USA, –]**) to suggest NRT patches (22mg/day) had no detrimental effect on psychiatric symptoms in 10 in-patients with schizophrenia.

ES27.2 There is very weak evidence from one trial (**Dalack 1999 [NRCT, USA, -]**) to suggest NRT patches (22mg/day) increased abnormal involuntary movements in those who used the patch whilst still smoking in 10 in-patients with schizophrenia.

ES27.3 There is very weak evidence from one trial (Hill 2007 [NRCT, USA, -]) to suggest NRT patches (14mg/day) had no detrimental effect on psychiatric symptoms in 9 participants with major depression.

Unintended consequences related to the use of NRT are applicable to the UK setting as there is no reason to assume that this would not be the case.

VARENICLINE

All four of the trials included in the review assessed the impact on intended consequences of varenicline.

SCHIZOPHRENIA AND SCHIZOAFFECTIVE DISORDERS

Dutra 2012 (UBA, USA, -) assessed the effectiveness of varenicline (2mg) in 102 outpatients diagnosed with schizophrenia or schizoaffective disorders. No significant change from baseline to 12 weeks was seen in the total scores or subscales of the Scale for the Assessment of Negative Symptoms (SANS, p>0.05).

Panchas 2012 (UBA, USA, -) assessed the effectiveness of varenicline (2mg) in 112 outpatients diagnosed with schizophrenia or schizoaffective disorders. Significant improvements from baseline to week 12 or early termination was seen for psychosis (measured using the Brief Psychiatric Rating Scale, BPRS).

Smith 1999 (UBA, USA, –) assessed the effectiveness of varenicline (2mg) in 14 male in-patients and outpatients diagnosed with schizophrenia or schizoaffective disorders. No significant increases were seen for positive symptoms (PANSS positive symptoms, p=0.08), negative symptoms (PANSS negative symptoms, p=0.64), or depression (PANSS depression, p=0.70), or for the overall PANSS score (p=0.69). Suicide ideation or clinically significant depression remained absent during the trial. No significant effect was seen on cognitive function when assessed using the total score for the Repeatable Battery for Assessment of Neuropsychological Status (p=0.67); however significant increases were seen for some components of the battery relating to list learning (p=0.005), language index (p=0.003), and list recall (p=0.03); and significant decreases in visual spatial construction (p=0.03).

Weiner 2011a (RCT, USA, +) assessed the effectiveness of varenicline (2mg) in 9 outpatients with schizophrenia or schizoaffective disorders. No significant difference was seen on positive psychiatric symptoms (Brief Psychiatric Rating Scale, p=0.29) or anxiety/depression scores (Brief Psychiatric Rating Scale, p=0.99) between the varenicline and placebo groups. Suicide ideation remained absent during the trial, and the study reported no significant exacerbations of psychotic, depressive or other psychiatric symptoms in any participants.

EVIDENCE STATEMENTS

ES28.1 There is weak evidence from four trials (**Dutra 2012** [**UBA**, **USA**, -]; **Panchas 2012** [**UBA**, **USA**, -]; **Smith 1999** [**UBA**, **USA**, -]; **Weiner 2011a** [**RCT**, **USA**, +]) to suggest varenicline (2mg/day) had no significant detrimental effect on psychiatric symptoms, cognitive function, or suicide ideation in predominately outpatients with schizophrenia.

Unintended consequences from using varenicline are likely to be applicable to the UK setting as there is no reason to assume that this would not be the case.

COMBINATION OF NICOTINE REPLACEMENT THERAPY AND BUPROPION

One trial included in the review assessed the impact of unintended consequence of the combination treatment of NRT and bupropion.

SCHIZOPHRENIA AND SCHIZOAFFECTIVE DISORDERS

George 2008 (RCT, USA, ++) assessed the effectiveness of the combination of bupropion (300mg) and NRT patches (21mg) in 59 outpatients with schizophrenia or schizoaffective disorders. No significant differences were noted relating to positive or negative symptoms of schizophrenia assessed using the PANSS, or depression as assessed using the BDI.

EVIDENCE STATEMENT

ES29.1 There is moderate evidence from trial (**George 2008 [RCT, USA, ++]**) to suggest the combination of bupropion (300mg/day) and NRT patches (21mg/day) had no significant effect on psychiatric symptoms in 59 outpatients with schizophrenia.

Unintended consequences from using the combination of bupropion and NRT are likely to be applicable to the UK setting as there is no reason why this would not be the case.

COMBINATION OF HIGH INTENSITY BEHAVIOURAL THERAPY WITH BUPROPION

One study included in the review assessed the impact of unintended consequences of the combination of high intensity behavioural therapy with bupropion.

SCHIZOPHRENIA AND SCHIZOAFFECTIVE DISORDERS

Weiner 2001 (UBA, USA, –) assessed the effectiveness of high intensity behavioural therapy with bupropion (300mg) for smoking reduction in 9 outpatients with schizophrenia or schizoaffective disorders. The study found no significant changes from baseline to week 14 in positive symptoms of scores (mean, 10.6 versus 10.6), anxiety scores (mean, 2.6 versus 1.9), or depression scores (mean, 1.6 versus 1.8) (assessed using the Brief Psychiatric Rating Scale); negative symptom scores (Scale for the Assessment of Negative Symptoms, mean, 29.4 versus 24.1; p=0.12); or changes on any cognitive measure (p>0.05). However, the study did demonstrate a significant reduction in alogia (inability to speak) factor scores from baseline to week 14 (Scale for the Assessment of Negative Symptoms, mean, 3.0 versus 1.1; p<0.05).

EVIDENCE STATEMENT

ES30.1 There is very weak evidence (**Weiner 2001 [UBA, USA, -]**) to suggest the combination of high intensity behavioural therapy with bupropion (300mg/day) for smoking reduction has no detrimental effect depression, anxiety, or psychiatric symptoms in 9 outpatients with schizophrenia; however, some evidence of an improvement was seen for alogia.

Unintended consequences from using the combination of high intensity behavioural therapy with bupropion are likely to be applicable to the UK setting as there is no reason why this would not be the case.

HIGH INTENSITY BEHAVIOURAL THERAPY AND NICOTINE REPLACEMENT THERAPY

Three trials included in the review assessed the impact of unintended consequences of high intensity behavioural therapy in addition to nicotine replacement therapy.

MENTAL HEALTH DISORDERS

Baker 2009 (NRCT, Australia, –) assessed the effectiveness of CBT and MI with NRT (42mg) patches in 48 outpatients with a non-acute psychotic disorder. No significant changes were seen from baseline to post-treatment assessment for quality of life (Short Form survey, mental components: p=0.13; physical health components: p=0.89), depression (BDI, p=0.96), or psychotic symptoms (Brief Psychiatric Rating Scale, p=0.51).

SCHIZOPHRENIA AND SCHIZOAFFECTIVE DISORDERS

Baker 2006 (RCT, Australia, +) assessed the effectiveness of a CBT and MI with NRT patches (21mg) in 298 in-patients and outpatients with a diagnosis of schizophrenia or schizoaffective disorders. No significant differences were seen between the treatment groups for overall psychopathology (Brief Psychiatric Scale), quality of life (physical components of Short Form survey), anxiety (State-Trait Anxiety Inventory), or depression (BDI). However within the groups, significant reductions were seen for anxiety from baseline to 6 months (p<0.001), depression from baseline to all three outcome timings (3 months, p<0.001; 6 months, p<0.001; 12 months, p<0.001), and the mental components of the quality of life scale (Short Form survey) from baseline to all three outcome timings (3 months, p<0.001; 12 months, p<0.001).

MAJOR DEPRESSION

Barnett 2008 (RCT, USA, +) assessed the effectiveness of a high intensity behavioural programme with NRT (dose not given) in 322 outpatients with uni-polar depression. No significant difference in depression was seen between the stepped care and brief contact groups (assessed using the BDI).

EVIDENCE STATEMENT

ES31.1 There is very weak evidence from one trial (**Baker 2009 [NRCT, Australia, –]**) to suggest the combination of high intensity behavioural therapy with NRT patches (42mg/day) had no significant effect on psychiatric symptoms or quality of life in 48 outpatients with a non-acute psychotic disorder.

ES31.2 There is weak evidence from one trial (**Baker 2006 [RCT, Australia, +]**) to suggest the combination of high intensity behavioural therapy with NRT (21mg/day) had no significant effect on psychiatric symptoms, quality of life, depression, or anxiety in 298 in-patients an outpatients with schizophrenia.

ES31.3 There is weak evidence from one trial (**Barnett 2008 [RCT, USA, +]**) to suggest the combination of high intensity behavioural therapy with NRT (dose not stated) had no significant effect on depressive symptoms in 322 outpatients with major depression.

Unintended consequences as a result of using the combination of high intensity behavioural therapy with NRT are applicable to the UK setting as there is no reason why this would not be the case.

COMBINATION TREATMENT OF CONTINGENCY PAYMENTS AND BUPROPION

One trial included in the review assessed the impact of unintended consequences of the combination of contingency payments and bupropion.

SCHIZOPHRENIA AND SCHIZOAFFECTIVE DISORDERS

Tidey 2011 (RCT, USA, ++) assessed the effectiveness of contingency payment with bupropion (300mg) in 57 outpatients with a diagnosis of schizophrenia or schizoaffective disorders. No significant differences were detected between the treatment groups for psychopathology related outcomes (PANSS, Motor Examination section of the Unified Parkinson's Disease Rating Scale, Abnormal Involuntary Movements Scale, all p<0.05); however, across the treatment groups all of these outcomes significantly reduced from baseline (week 1) (Questionnaire on Smoking Urges, p<0.001; PANSS, p<0.001; Motor Examination section of the Unified Parkinson's Disease Rating Scale, p<0.001; Abnormal Involuntary Movement Scale, p<0.001).

EVIDENCE STATEMENT

ES32.1 There is moderate evidence from one trial (**Tidey 2011 [RCT, USA, ++]**) to suggest contingency payments given in addition to bupropion (300mg/day) does not have a detrimental effect on psychiatric symptoms in 57 outpatients with schizophrenia.

Unintended consequences as a result of using the combination of contingency payments with bupropion are likely to be applicable to the UK setting as there is no reason why this would not be the case.

COMBINATION OF CONTINGENCY PAYMENTS AND NICOTINE REPLACEMENT THERAPY

One trial included in the review assessed the impact of unintended consequences of the combination treatment of contingency payments with NRT.

SCHIZOPHRENIA OR SCHIZOAFFECTIVE DISORDERS

Gallagher 2007 (RCT, USA, –) assessed the effectiveness of contingency payments with NRT (21mg) in 180 outpatients diagnosed with schizophrenia or schizoaffective disorders. No significant changes from baseline to week 20 or week 36 were seen in self-reported psychiatric symptoms (Brief Symptoms Inventory).

EVIDENCE STATEMENT

ES33.1 There is very weak evidence from one trial of 180 outpatients with schizophrenia or schizoaffective disorders (**Gallagher 2007 [RCT, USA, -]**) to suggest contingency payments given in addition to NRT (21mg/day) does not have detrimental effects on psychiatric symptoms in the short term and medium term.

Unintended consequences as a result of using the combination of contingency payments with NRT are likely to be applicable to the UK setting as there is no reason why this would not be the case.

QUESTION 2. How effective are current strategies/approaches used by secondary care mental health services for identifying and referring people from the population of interest to stop smoking or hospital based stop smoking services?

No studies were identified which assessed the effectiveness of current strategies or approaches used by secondary care mental health services for identifying and referring people from the population of interest to stop smoking or hospital based stop smoking services. However, information relating to the barriers and facilitators of current strategies and approaches used are presented in Review 5.

EVIDENCE STATEMENT

ES34.1 No studies were identified which assessed the effectiveness of current strategies or approaches used by secondary care mental health services for identifying and referring people from the population of interest to stop smoking or hospital based stop smoking services.

QUESTION 3. How effective are current strategies/approaches used by secondary care mental health services for identifying and providing people from the population of interest with smoking cessation information, advice and support?

No studies were identified which assessed the effectiveness of current strategies or approaches used by secondary care mental health populations for identifying and providing people from the population of interest with smoking cessation information, advice and support. However, information relating to the barriers and facilitators of current strategies and approaches used are presented in Review 5.

EVIDENCE STATEMENT

ES35.1 No studies were identified which assessed the effectiveness of current strategies or approaches used by secondary care mental health populations for identifying and providing people from the population of interest with smoking cessation information, advice and support.

QUESTION 4. WHICH STRATEGIES/APPROACHES ARE EFFECTIVE IN ENCOURAGING MENTAL HEALTH CARE PROFESSIONALS TO RECORD SMOKING STATUS AND REFER POPULATIONS OF INTEREST TO STOP SMOKING SERVICES?

No studies were identified which assessed the effectiveness of strategies for encouraging mental health professional to record smoking status, or refer populations of interest to stop smoking services. However, one primary study was identified which assessed the effectiveness of an intervention for encouraging the participants with mental health illness to refer to a stop smoking service. The study was summarised in detail in the evidence table in Appendix 7. The findings from this study are presented below. The internal validity quality score for the study is presented in parentheses following the citation.

BEHAVIOURAL INTERVENTIONS

HIGH INTENSITY BEHAVIOURAL THERAPY INTERVENTIONS

Steinberg 2004 (RCT, USA, ++) A RCT was performed to assess the effectiveness of high intensity behavioural therapy programme for motivating 78 outpatient smokers with schizophrenia or schizoaffective disorders for referral to stop smoking service. Participants were randomised to one of three groups, and each received only one therapy session. The first treatment group used a high

intensity behavioural programme based on motivation interviewing (duration 40 minutes) and included personalized feedback. The second treatment group used psycho-educational intervention where participants discussed the general benefits of quitting and harmful effects of smoking (duration 40 minutes). The third treatment group used a brief intervention (duration 5 minutes). At the end of the sessions, all participants were given advice concerning quitting smoking and were referred to a specialised stop smoking service.

REFERRING TO STOP SMOKING SERVICES

The study demonstrated a higher proportion of participants sought treatment at the stop smoking service in the motivational interviewing group (25.8%) compared to the psycho-educational (0%) and brief intervention (0%) groups at one week post-therapy session. Similar effects were reported at one month post therapy session (MI, 32.3% versus psycho-educational, 11.8% versus brief intervention, 0%).

EVIDENCE STATEMENTS

ES36.1 No studies were identified which assessed the effectiveness of current strategies or approaches used by secondary care mental health populations for recording smoking status in the population of interest.

ES36.2 No studies were identified which assessed the effectiveness of current strategies or approaches used by secondary care mental health populations for referring populations of interest to stop smoking services.

ES36.3 There is moderate evidence from one trial of 78 outpatients with schizophrenia (**Steinberg 2004 [RCT, USA, ++]**) to suggest that a single session of motivational interviewing resulted in a higher proportion of participants seeking referral for a stop smoking service compared to psychoeducational or brief intervention.

The evidence from the individual study of high intensity behavioural therapy as an intervention to increase referral to a stop smoking service is directly applicable to the UK as the study was based on an outpatient population with mental health disorders, and the intervention is feasible in the UK setting as it is currently used for smoking cessation in the general population. The study was conducted in the USA.

Table 16 Summary evidence table for high intensity behavioural therapy for referral to stop smoking service

Study details	Location and setting	Description of population	Outline of study	Internal validity score
Steinberg	Location: USA	At least 10 cigarette per day,	Intervention: Motivational interviewing group –	++
2004	Setting: Outpatient	diagnosis of schizophrenia or	personalised feedback based on assessment interview,	Limitations: Self-selected
RCT, n=78		schizoaffective disorder	duration approximately 40 minutes and concluded with	participants, lead researcher
		Motivation: Didn't require	advice to quit smoking and with a referral for treatment to a	delivered interventions,
		participants to quit smoking	specialised tobacco dependence treatment programme	participants charts relied on for
			Control: Psycho-educational intervention – engaged in brief	diagnoses, unknown quit rate,
			psycho-educational discussion on general benefits of	minimal intervention had much
			quitting and the deleterious health effects of smoking based	less contact so comparisons
			on standard protocol, predominately didactic but	with this could be related to
			encouraged discussion (40 minute intervention). Concluded	contact rather than content,
			intervention with advice to quit and referral for treatment	but the other treatment groups
			Outcome: Referral to stop smoking service	were comparable

DISCUSSION

This review of smoking cessation in secondary mental health services comprises of a large body of evidence. Fifty-nine studies were identified, of which 10 were based on systematic or critical review methodology and the remaining 49 were primary evidence. The majority of the studies assessed the effectiveness of interventions in schizophrenia, with only a few studies assessing outcomes in different mental health populations. Most interventions assessed included behavioural therapies, bupropion, NRT, varenicline. The majority of studies were conducted in the United States, with few studies from other countries, and no studies were identified from the UK. The methodological quality of the studies was very variable, with few studies being awarded the highest quality for both internal and external validity. The majority of studies presented smoking abstinence using bioverification of either expired CO or cotinine levels.

Overall, the evidence from the review suggested:

BEHAVIOURAL THERAPY (WITH NO PHARMACOTHERAPY)

Very few well conducted high quality studies have been performed to assess the effectiveness of high intensity behavioural therapy for smoking cessation or reduction. However, the evidence to date suggests high intensity behavioural therapy may be effective in populations with specific mental health disorders.

- The effectiveness of high intensity behavioural therapy in people with psychiatric disorders is mixed and mostly based on weak evidence, where an effect was seen in the short term in adults for cessation and smoking reduction, but no effect on cessation was seen in the long term in adolescents. However, there was moderate evidence that integrated tailored behavioural therapy was more effective for smoking cessation in PTSD in the short and long term, than usual standard of care (referral to a specialised smoking cessation clinic)
- There was moderate evidence to suggest high intensity behavioural therapy did not appear to be more effective for smoking cessation than lower intensity behavioural therapy in the short term in schizophrenia on cessation; however, it should be noted that in one of the studies the intensity of the behavioural therapy in the control group was relatively high
- There was moderate evidence to suggest low intensity behavioural therapy was not effective for smoking cessation or reduction in schizophrenia; however, there was very weak evidence to suggest it may be effective for smoking reduction in other psychiatric populations
- There was moderate evidence to suggest motivational interviewing may be effective in increasing the number of people with mental health disorders to seek referral for a stop smoking service compared to psycho-educational or brief intervention.

BUPROPION

Several well conducted high quality studies have been performed to assess the effectiveness of bupropion for smoking cessation or reduction. The evidence to date suggests bupropion is effective for smoking cessation in the short term in populations with schizophrenia.

- There was strong evidence that bupropion was effective for increasing smoking cessation in the short term in schizophrenia, but the effect in the medium and long term is unclear
- There was moderate evidence to suggest bupropion was effective for smoking reduction in the short term in schizophrenia
- There was very weak evidence to suggest bupropion did not appear to be effective for smoking cessation in PTSD or bipolar

NICOTINE REPLACEMENT THERAPY (NRT)

Very few well conducted high quality studies have been performed to assess the effectiveness of NRT for smoking cessation or reduction. The evidence to date is mixed regarding whether NRT is effective in populations with mental health disorders.

- There was weak evidence to suggest high dose NRT may be more effective than standard dose NRT for cessation in schizophrenia
- There was mixed very weak evidence to suggest NRT regarding the effectiveness of NRT for smoking reduction or cessation in major depression or schizophrenia in the short term

VARENICLINE

No well conducted high quality studies have been performed to assess the effectiveness of varenicline for smoking cessation or reduction. The evidence to date suggests varenicline may have some effectiveness for reducing smoking.

• There was weak evidence to suggest varenicline may reduce smoking consumption, but was not effective for abstinence, in schizophrenia

OTHER PHARMACOTHERAPIES

Very few well conducted moderate to high quality studies have been performed to assess the effectiveness of other pharmacotherapies for smoking cessation or reduction. The evidence to date suggests clozapine (an atypical [new generation] antipsychotic medication) may be effective for reducing smoking.

- There was moderate evidence to suggest higher doses of clozapine (350-600mg/day) may be
 effective for smoking reduction, but no effect was seen for smoking cessation, in
 schizophrenia.
- There was very weak evidence to suggest fluoxetine did not appear to be effective for smoking reduction in major depression
- There was very weak evidence to suggest galantamine did not appear to be effective for smoking reduction in schizophrenia
- There was moderate evidence to suggest naltrexone was not effective for smoking cessation or reduction in consumption in schizophrenia

COMBINATIONS OF INTERVENTIONS

Very few well conducted high quality studies have been performed to assess the effectiveness of combinations of interventions as compared to control. The evidence to date suggests the combination of bupropion with NRT may be effective for smoking cessation.

- There was very weak evidence to suggest the combination of bupropion with NRT may be effective in reducing smoking consumption in psychiatric populations
- There was moderate evidence to suggest the combination of bupropion with NRT was effective for smoking cessation in the short term, but not in the long term, in schizophrenia
- There was very weak evidence to suggest the combination of high intensity behavioural therapy with bupropion may reduce smoking consumption in schizophrenia
- There was weak evidence to suggest the combination of high intensity behavioural therapy with NRT may be effective for reducing smoking consumption, but had no effect on cessation, in non-acute psychotic disorders or depression

CONTINGENCY PAYMENTS (WITH OR WITHOUT PHARMACOTHERAPIES)

Very few well conducted high quality studies have been performed to assess the effectiveness of contingency payment with or without pharmacotherapies for smoking cessation or reduction. The evidence to date suggests the combination of contingency payments with bupropion was effect for reducing smoking in specific mental health populations.

- There was weak evidence to suggest contingency payments may be effective for reducing smoking consumption in schizophrenia
- There was moderate evidence to suggest contingency payments with bupropion was effective on reducing smoking in schizophrenia
- There was very weak evidence to suggest contingency payments with NRT patches may be effective for a reduction in smoking consumption and smoking abstinence in schizophrenia

EFFECTIVENESS OF INTERVENTION BY TYPE OF ANTI-PSYCHOTIC MEDICATION

There were several well conducted high quality studies that have been performed to assess the difference in effectiveness of interventions for smoking cessation by the type of anti-psychotic medication used. The evidence to date is mixed regarding whether the effectiveness differs between using typical and atypical antipsychotic medication.

• There was mixed moderate evidence regarding the difference in effectiveness of high intensity behavioural therapy or bupropion for smoking cessation by the type of anti-psychotic medication used in schizophrenia.

No studies were identified which assessed:

- The effectiveness of interventions for temporary abstinence in people with mental health illness.
- The effectiveness of current strategies or approaches used by secondary care mental health services for identifying and referring people from the population of interest to stop smoking or hospital based stop smoking services.
- The effectiveness of current strategies or approaches used by secondary care mental health populations for identifying and providing people from the population of interest with smoking cessation information, advice and support.

• The effectiveness of current strategies or approaches used by secondary care mental health populations for referring populations of interest to stop smoking services.

This review was conducted to a high methodological quality by performing a comprehensive and systematic search strategy which was based on searching multiple electronic databases, websites, and reference screening. Additionally, double screening of titles, abstracts and full texts were performed independently, and high agreements rates were seen for screening, data extraction and quality assessments. However, the review is not without limitations. The majority of the studies included in the review were conducted in the USA, with no studies being identified from the UK; therefore, the applicability of the evidence and generalisability from these other settings to the UK needs to be considered. However, while idiosyncrasies in the structure of mental health service provision in different countries need to be acknowledged, there is no reason to believe that interventions which are effective in one country would not be in another, assuming similar patient characteristics Since none of the studies included in this review was conducted in high secure (forensic) service settings, the findings from this review are only generalisable to inpatient settings of low to medium (and often mixed open/secure) security; however, it would be of interest in the future for studies to assess the effectiveness of interventions, in particular relating to temporary abstinence, in high security inpatient settings. Most of the studies included in this review included patients whose conditions was assessed as stable. Therefore, it is unclear whether the interventions would be of similar effectiveness for patients in the acute phase of illness. In the future, studies should consider assessing the effectiveness of smoking cessation and temporary abstinence interventions in this group of patients (for example on assessment wards and intensive care units); however, this patient group would be very challenging to study due to complex practical and ethical implications of conducting research in a group of acutely ill patients. Additionally when conducting future studies, researchers need to consider the attitudes of staff and the historic culture of smoking in mental health settings, since these can often undermine change in these settings (please refer to Review 5: Barriers and Facilitators for smoking cessation interventions in mental health). The review is also subject to methodological limitations primarily relating to tight time constraints, where authors of the original studies could not be contacted to provide further information where necessary. Additionally, few meta-analyses could be performed due to the differences in interventions, study design, mental health populations, and outcome measures; therefore the evidence from this review is based predominately on a narrative summary, with the studies providing evidence that was inconclusive regarding the effectiveness of several interventions. However, this review highlights the urgent need for further high quality research to be performed in the areas of smoking cessation and reduction, and temporary abstinence in secondary care mental health service settings in the majority of the identified areas, and particularly in the UK.

REFERENCES

- 1. Kelly, C. and R. McCreadie, *Cigarette smoking and schizophrenia*. Advances in psychiatric treatment, 2000. **6**: p. 327-331.
- 2. de Leon, J. and F. Diaz, A meta-analysis of worldwide studies demonstrates an association between schizophrenia and tobacco smoking behaviors. Schizophrenia Research, 2005. **76**: p. 135-157.
- 3. Williams, J., D. Ziedonis, F. Abanyie, et al., *Increased nicotine and cotinine levels in smokers with schizophrenia and schizoaffective disorder is not a metabolic effect.* Schizophrenia Research, 2005. **79**: p. 323-335.
- 4. Ziedonis, D., B. Hitsman, J. Beckham, et al., *Tobacco use and cessation in psychiatric disorders: National Institute of Mental Health report.* Nicotine and Tobacco Research, 2008. **10**: p. 1691-1715.
- 5. El-Guebaly, N., J. Cathcart, S. Currie, et al., *Public health and therapeutic aspects of smoking bans in mental health and addiction settings.* Psychiatr Serv, 2002. **53**(12): p. 1617-22.
- 6. Olivier, D., D. Lubman, and R. Fraser, *Tobacco smoking within psychiatric inpatient settings: biopsychosocial perspective.* Australian and New Zealnd Journal of Psychiatry, 2007. **41**: p. 572-580.
- 7. McNeill, A., *Smoking and mental health: a review of the literature.* Smokefree London Programme, 2001.
- 8. Glassman, A.H., *Psychiatry and Cigarettes.* . Arch Gen Psychiatry, 1998. **55**: p. 692-693.
- 9. Lawn, S. and J. Condon, *Psychiatric nurses' ethical stance on cigarette smoking by patients: determinants and dilemmas in their role in supporting cessation.* International Journal of Mental Health Nursing, 2006. **15**: p. 118.
- 10. Lawn, S., Systemic factors that perpetuate smoking among community and institutionalised public mental health service populations. Australia: Department of social administration and social work, Faculty of Social Sciences, Flinders University, 2001.
- 11. Ratschen, E., J. Britton, G.A. Doody, et al., *Smoke-free policy in acute mental health wards:* avoiding the pitfalls. Gen Hosp Psychiatry, 2009. **31**(2): p. 131-6.
- 12. Ratschen, E., J. Britton, G.A. Doody, et al., *Tobacco dependence, treatment and smoke-free policies: a survey of mental health professionals' knowledge and attitudes.* Gen Hosp Psychiatry, 2009. **31**(6): p. 576-82.
- 13. Siru, R., G.K. Hulse, and R.J. Tait, *Assessing motivation to quit smoking in people with mental illness: a review.* Addiction, 2009. **104**(5): p. 719-33.
- 14. Williams, J. and J. Foulds, *Successful Tobacco Dependence Treatment in Schizophrenia*. American Journal of Psychiatry, 2007. **164**: p. 222-227.
- 15. Banham, L. and S. Gilbody, *Smoking cessation in severe mental illness: what works?* (Structured abstract). Addiction, 2010. **105**(7): p. 1176-1189.
- 16. Stead, L. and T. Lancaster, *Group behaviour therapy programmes for smoking cessation* Cochrane Database of Systematic Reviews, 2005. **Issue 2**: p. John Wiley & Sons , Ltd Chichester, UK DOI: 10 1002 /14651858 CD001007 pub2.
- 17. Addington, J., *Group treatment for smoking cessation among persons with schizophrenia.* Psychiatric Services (Washington, D.C.), 1998. **49**(7): p. 925-928.
- 18. Williams, J. and D. Ziedonis, *Addressing tobacco among individuals with a mental illness or an addiction.* Addictive Behaviors, 2004. 29: p. 1067-1083.







SMOKING CESSATION IN MENTAL HEALTH SERVICES

Review 4: Effectiveness of Smoking Cessation Interventions in Mental Health

APPENDICES

PRODUCED BY: UK Centre for Tobacco Control Studies (http://www.ukctcs.org/)

REVIEW TEAM: Dr Jo Leonardi-Bee, UKCTCS, University of Nottingham

Leah Jayes, UKCTCS, University of Nottingham

Alison O'Mara-Eves, EPPI-Centre, Institute of Education, University of

London

Claire Stansfield, EPPI-Centre, Institute of Education, University of

London

Irene Kwan, EPPI-Centre, Institute of Education, University of London

Kate Gibson, EPPI-Centre, Institute of Education, University of London

Dr Elena Ratschen, UKCTCS, University of Nottingham

Professor Ann McNeill, UKCTCS, University of Nottingham

DATE: 30 November 2012

VERSION: Draft 5.0

November 2021: NICE guidelines PH45 (June 2013) and PH48 (November 2013) have been updated and replaced by NG209.

The recommendations labelled [2013] or [2013, amended 2021] in the updated guideline were based on these evidence reviews.

See www.nice.org.uk/guidance/NG209 for all the current recommendations and evidence reviews.

CONTENTS PAGE

Appendix 1a.	Search strategy	4		
AMED (Allied	d and Complementary Medicine)	4		
ASSIA (Applie	ed Social Science Index and Abstracts)	6		
British Nursing Index				
CDC Smoking	g and Health Resource Library database	13		
CINAHL (Cun	nulative Index of Nursing and Allied Health Literature)	14		
	ntral Register of Controlled Trials, Cochrane Database of Systematic Reviews, Datab Reviews of Effectiveness, Health Technology Assessment databases			
Conference F	Papers Index	21		
	Promoting Health Effectiveness Reviews (DoPHER) and Trials Register of Promoting s (TRoPHI)			
EMBASE		25		
Health Evide	nce Canada	29		
HMIC		30		
Internationa	l Bibliography of Social Sciences	32		
Medline, including Medline in Process				
PsycINFO				
Sociological A	Abstracts	43		
Social Policy	and Practice	47		
	e Citation Index and Conference Proceedings Citation Index, (science, and social scie			
UK Clinical R	esearch Network Portfolio database	51		
Appendix 1b.	Websites search summary	52		
Appendix 2.	Inclusion decision questions applied at title and abstract screening stage	53		
Appendix 3.	Checklist for screening of full text articles and data extraction form	56		
Checklist for	screening of full text articles	56		
DATA EXTRA	CTION FORM	57		
Appendix 4.	References to identified reviews and their excluded studies	66		
References t	o identified reviews	66		

Review 4: Appendices

References to studies excluded from identified reviews			
Appendix 5.	Summary of the identified reviews	70	
Schizophreni	a and schizoaffective disorders	70	
Depressive and mood disorders			
All non-organ	nic psychiatric disorders and other disorders	72	
Appendix 6.	References to included studies	73	
Appendix 7.	Evidence table for included studies	78	
Appendix 8.	Collaborators	1566	

APPENDIX 1A. SEARCH STRATEGY

AMED (ALLIED AND COMPLEMENTARY MEDICINE)

Database host: OVID

Database coverage dates: 1985-current

Search date: 3/2/2012 Number of records: 53 Date limits: 1985-2012

- 1 SMOKING CESSATION/ 135
- 3 SMOKING/ 245
- 4 1 OR 3 364
- 5 NEUROTIC DISORDERS/ OR PSYCHOTIC DISORDERS/ OR SCHIZOPHRENIA/ OR DELIRIUM/ OR AMNESIA/ OR ADJUSTMENT DISORDERS/ OR MENTAL DISORDERS/ OR exp PERSONALITY DISORDERS/ OR exp SOMATOFORM DISORDERS/ OR exp EATING DISORDERS/ OR exp DISSOCIATIVE DISORDERS/ OR exp DEMENTIA/ OR exp COGNITION DISORDERS/ OR exp CHILD MENTAL DISORDERS/ OR exp ANXIETY DISORDERS/ OR exp AFFECTIVE DISORDERS/ 16325
- 6 RETT SYNDROME/ 37
- 7 REHABILITATION CENTERS/ 258
- 8 MENTAL HEALTH/ 996
- 9 MENTAL HEALTH SERVICES/ OR COMMUNITY MENTAL HEALTH SERVICES/ 1152
- 10 ALZHEIMERS DISEASE/ 705
- 12 COGNITION DISORDERS/ 1495
- 13 ATTENTION DEFICIT DISORDER WITH HYPERACTIVITY/ 515
- 14 CHILD BEHAVIOR DISORDERS/ 362
- 15 MOTOR SKILLS DISORDERS/ 108
- 16 DYSLEXIA/ 230
- 17 5 OR 6 OR 7 OR 8 OR 9 OR 10 OR 12 OR 13 OR 14 OR 15 OR 16 18234
- 18 (("mentally ill" OR "obsessive compulsive" OR "panic disorder" OR "panic disorders" OR "pervasive developmental" OR "post traumatic" OR "seasonal affective" OR (affective ADJ1 disorder\$) OR (avoidant ADJ1 personalit*) OR (behavio* problem\$) OR (behavio* ADJ1 disorder\$) OR (conversion ADJ1 disorder\$) OR (eating ADJ1 behavio*) OR (eating ADJ1 disorder\$) OR (overactive ADJ1 disorder\$) OR (personality ADJ3 disorder\$) OR agoraphobia OR Alzheimer* OR (anankastic ADJ1 person*) OR (antisocial ADJ1 person*) OR anxiety OR anxious OR (person* ADJ1 asocial) OR Asperger* OR autism OR autistic OR (person* ADJ1 avoidant) OR bipolar* OR (borderline ADJ1 personalit*) OR bulimia OR catatonia OR catatonic OR compulsion* OR (compulsive ADJ1 person*) OR (conversion ADJ1 disorder\$) OR cyclothymia OR delusion* OR (dependent ADJ1 personalit*) OR depersonali?ation OR depression* OR depressive OR dereali?ation OR disintegrative OR (person* ADJ1 dissocial) OR dissociation* OR dissociative OR dysthym* OR fugue OR hallucination* OR hebephreni* OR (person* ADJ1 histrionic))).ti,ab 11528 19 (((histrionic ADJ1 person*) OR hyperkinetic OR hypomania OR hysteria OR mania* OR manic* OR (narcissistic ADJ1 person*) OR (person* ADJ1 narcissistic) OR neurasthenia OR neurosis OR neurot* OR (person* ADJ1 obsessive) OR (obsessive ADJ1 person*) OR oligophreni* OR paranoia OR paranoid OR (person* ADJ1 passive-aggressive) OR (passive-aggressive ADJ1 person*) OR phobia\$ OR phobic OR posttraumatic OR psychiatr* OR psychopath* OR psychos* OR psychot* OR rett OR (rett ADJ2 s) OR retts OR schiz* OR sociopath* OR somati?ation OR somatoform OR (secure ADJ1 unit\$) OR (secure ADJ1 hospital\$) OR amnesi* OR hypomania OR cyclothymia OR dysthymia

- OR dementia OR delirium OR hallucinosis OR delusional OR (mood ADJ2 disorder\$) OR asthenic OR "emotionally labile" OR postencephalitic OR postconcussion* OR (trance ADJ1 disorder\$) OR (possession ADJ1 disorder\$) OR obsessional OR "severe stress" OR (adjustment ADJ1 disorder\$) OR dissociate OR "multiple personality" OR neurasthenia OR (psychological ADJ1 disturbance\$) OR (psychologically ADJ1 disturbed) OR suicid* OR parasuicid*)).ti,ab 12423
- 20 (((self ADJ1 harm*) OR (self ADJ1 injur*) OR comorbid* OR bulimi* OR anorexi* OR neuros* OR OCD OR "psychological stress" OR "psychological distress" OR "mental stress" OR "adjustment disorder\$" OR "mental health" OR "mental healthcare")).ti,ab 5250
- 21 (((anankastic ADJ personalit*) OR "anorexia nervosa" OR (antisocial ADJ personalit*) OR ("attention deficit" ADJ disorder\$) OR "body dysmorphic" OR "conduct disorder" OR "conduct disorders" OR (cyclothymic ADJ personalit*) OR "endogenous depression" OR "folie a deux" OR "mental disorder" OR "mental disorders" OR "mental illnesses" OR "mental problem" OR "mental problems")).ti,ab 1637
- 22 17 OR 18 OR 19 OR 20 OR 21 32825
- 23 ("temporary abstinence" OR (temporar* ADJ1 abstain*) OR (abstain* ADJ1 temporar*) OR (controlled ADJ1 smoking)).ti,ab 0
- 24 ((fading ADJ2 smok*) OR (temporary ADJ2 smok*) OR (cessat* ADJ2 smok*) OR (withdraw* ADJ2 smok*) OR (ceas* ADJ2 smok*) OR (stop* ADJ2 smok*) OR (schedul* ADJ2 smok*) OR (quit ADJ2 smok*) OR (quits ADJ2 smok*) OR (quits ADJ2 smok*) OR (reduc* ADJ2 smok*) OR (abstain* ADJ2 smok*) OR (prevent* ADJ2 smok*) OR (abstinence ADJ2 smok*) OR (restrict* ADJ2 smok*)).ti,ab 247
- 25 ((fading ADJ2 tobacco) OR (temporary ADJ2 tobacco) OR (cessat* ADJ2 tobacco) OR (withdraw* ADJ2 tobacco) OR (ceas* ADJ2 tobacco) OR (stop* ADJ2 tobacco) OR (schedul* ADJ2 tobacco) OR (quit ADJ2 tobacco) OR (quits ADJ2 tobacco) OR (quits* ADJ2 tobacco) OR (reduc* ADJ2 tobacco) OR (abstain* ADJ2 tobacco) OR (prevent* ADJ2 tobacco) OR (restrict* ADJ2 tobacco)).ti,ab 17
- 26 ((fading ADJ2 cigarette\$) OR (temporary ADJ2 cigarette\$) OR (cessat* ADJ2 cigarette\$) OR (withdraw* ADJ2 cigarette\$) OR (ceas* ADJ2 cigarette\$) OR (stop* ADJ2 cigarette\$) OR (schedul* ADJ2 cigarette\$) OR (quit ADJ2 cigarette\$) OR (quits ADJ2 cigarette\$) OR (quitt* ADJ2 cigarette\$) OR (reduc* ADJ2 cigarette\$) OR (abstain* ADJ2 cigarette\$) OR (prevent* ADJ2 cigarette\$) OR (abstain* ADJ2 cigarette\$) OR (restrict* ADJ2 cigarette\$)
- 27 (fading OR temporary OR cessat* OR withdraw* OR ceas* OR stop* OR schedul* OR quit\$ OR quit\$ OR quit\$ OR reduc* OR abstain* OR prevent* OR abstinence OR restrict*).ti,ab 28635
- 28 ("hand-roll" OR handroll* OR "hand-rolls" OR "hand-rolled" OR bidi OR bidis OR beedi OR beedis OR rolie OR rolies OR paan OR gutkha OR snuff OR betel OR cigar OR cigars).ti,ab 28 29 27 AND 28 3
- 30 ("hand-roll" OR handroll* OR "hand-rolls" OR "hand-rolled" OR bidi OR bidis OR beedi OR beedis OR rolie OR rolies OR paan OR gutkha OR snuff OR betel OR cigar* OR smok* OR tobacco).ti,ab 1106
- 31 ("give up" OR "gives up" OR "giving up").ti,ab 750
- 32 30 AND 31 2
- 33 4 OR 23 OR 24 OR 25 OR 26 OR 29 OR 32 449
- 34 22 AND 33 53
- 35 34 [Limit to: Publication Year 1985-Current] 53

ASSIA (APPLIED SOCIAL SCIENCE INDEX AND ABSTRACTS)

Database host: CSA Illumina

Database coverage dates: 1987-current

Search date: 31/1/2012 Number of records: 458 Date limits: 1985-2012

Search guery: (((DE=("tobacco" or "cigarettes" or "cigars" or "snuff" or "ex smokers" or "heavy smoking" or "light smokers" or "moderate smoking" or "occasional smoking" or "smokers" or "smoking" or "tobacco smoke")) and(DE="cessation")) or((TI=("hand-roll" OR handroll* OR "hand-rolls" OR "hand-rolled" OR bidi OR bidis OR beedi OR beedis OR rolie OR rolies OR paan OR gutkha OR snuff OR betel OR cigar OR cigars) OR AB=("hand-roll" OR handroll* OR "hand-rolls" OR "hand-rolled" OR bidi OR bidis OR beedi OR beedis OR rolie OR rolies OR paan OR gutkha OR snuff OR betel OR cigar OR cigars)) and(TI=(fading OR temporary OR (give* up) OR "giving up" OR cessat* OR withdraw* OR ceas* OR stop* OR schedul* OR quit OR quitt* OR quits OR reduc* OR abstain* OR prevent* OR abstinence OR restrict*) OR AB=(fading OR temporary OR (give* up) OR "giving up" OR cessat* OR withdraw* OR ceas* OR stop* OR schedul* OR guit OR guitt* OR guits OR reduc* OR abstain* OR prevent* OR abstinence OR restrict*))) or(TI=(tobacco WITHIN 1 control) OR (smoking WITHIN 1 control) OR (smoking WITHIN 3 services) OR (smoking WITHIN 3 service) OR (anti WITHIN 1 smoking) OR (anti WITHIN 1 tobacco) OR (control WITHIN 1 tobacco) OR (control WITHIN 1 smoking) OR (smoking WITHIN 1 anti) OR (tobacco WITHIN 1 anti) OR AB=(tobacco WITHIN 1 control) OR (smoking WITHIN 1 control) OR (smoking WITHIN 3 services) OR (smoking WITHIN 3 service) OR (anti WITHIN 1 smoking) OR (anti WITHIN 1 tobacco) OR (control WITHIN 1 tobacco) OR (control WITHIN 1 smoking) OR (smoking WITHIN 1 anti) OR (tobacco WITHIN 1 anti)) or(TI=("temporary abstinence") OR (temporar* WITHIN 1 abstain*) OR (abstain* WITHIN 1 temporar*) OR AB=("temporary abstinence") OR (temporar* WITHIN 1 abstain*) OR (abstain* WITHIN 1 temporar*)) or(TI=("controlled smoking") OR AB=("controlled smoking")) or(TI=((fading OR temporary OR (give* up) OR "giving up" OR cessat* OR withdraw* OR ceas* OR stop* OR schedul* OR quit OR quits OR quitt* OR reduc* OR abstain* OR prevent* OR abstinence OR restrict*) WITHIN 2 (smok* OR tobacco OR cigarette*))) or(AB=((fading OR temporary OR (give* up) OR "giving up" OR cessat* OR withdraw* OR ceas* OR stop* OR schedul* OR quit OR quits OR quitt* OR reduc* OR abstain* OR prevent* OR abstinence OR restrict*) WITHIN 2 (smok* OR tobacco OR cigarette*)))) and((((DE=("psychiatric disorders" or "mental health" or "psychiatric nurses" or "psychiatric nursing" or "psychiatric social workers" or "mental illness" or "acrophobia" or "acute stress disorder" or "adjustment disorder" or "affective disorders" or "affective psychoses" or "agoraphobia" or "akathisia" or "alcoholic psychoses" or "alexithymia" or "anhedonia" or "animal phobias" or "anorexia nervosa" or "anthropophobia" or "anxiety disorders" or "asperger s syndrome" or "attachment disorders" or "attention deficit disorder" or "attention deficit hyperactivity disorder" or "autism" or "autistic spectrum disorders" or "behaviour

disorders" or "binge eating" or "bipolar affective disorder" or "bulimia nervosa" or "cacodemonomania" or "capgras syndrome" or "catatonia" or "cenesthopathy" or "character disorders" or "childhood depression" or "childhood disintegrative disorder" or "childhood separation anxiety" or "chronic posttraumatic stress disorder" or "chronic psychiatric disorders" or "chronic schizophrenia" or "claustrophobia" or "combat disorders" or "combat related posttraumatic stress disorder" or "communication disorders" or "community psychiatric nurses" or "community psychiatric nursing" or "compulsive buying" or "compulsive eating" or "compulsive foraging behaviour" or "conduct disorders" or "confusional states" or "conversion disorder" or "coprophagia" or "cotard s syndrome" or "death depression" or "delusional depression" or "delusional disorders" or "demonomania" or "dental phobia" or "depersonalization disorder" or "depression" or "disruptive behaviour disorders" or "dissociative disorders" or "dysmorphophobia" or "dysphagia" or "eating disorders" or "emotional disorders" or "erotophobia" or "folie a deux" or "forensic psychiatric nurses" or "forensic psychiatric nursing" or "fregoli syndrome" or "generalized anxiety disorders" or "head banging" or "heller s syndrome" or "hyperphagia" or "hypomania" or "impulse control disorders" or "infantile autism" or "insanity" or "koro" or "korsakoff's syndrome" or "liaison psychiatric nurses" or "liaison psychiatric nursing" or "litigious delusional disorders" or "mania" or "mass psychogenic illness" or "maternal depression" or "medium security units" or "melancholia" or "military psychiatric hospitals" or "mood incongruent psychoses" or "movement disorders" or "neurasthenia" or "neuroleptic malignant syndrome" or "neuroses" or "neuroticism" or "nocturnal panic disorder" or "obsessive compulsive neuroses" or "oppositional defiant disorder" or "organic mood syndrome" or "panic disorders" or "paranoia" or "paranoid schizophrenia" or "paranoid states" or "paraphrenia" or "parental depression" or "paternal depression" or "personality disorders" or "pervasive developmental disorders" or "phobias" or "pica" or "postabortion syndrome" or "postnatal depression" or "posttraumatic stress disorder" or "private psychiatric hospitals" or "psychiatric clinics" or "psychiatric day centres" or "psychiatric day hospitals" or "psychiatric hospitals" or "psychiatric morbidity" or "psychiatric nurse patient interactions" or "psychiatric services" or "psychiatric social work" or "psychiatric staff nurses" or "psychiatric units" or "psychogenic aspects" or "psychogenic polydipsia" or "psychoses" or "psychotic mood disorders" or "psychoticism" or "puerperal psychosis" or "purging" or "querulous paranoia" or "rapid eating" or "refractory depression" or "restlessness" or "rett syndrome" or "schizoaffective disorder" or "schizophrenia" or "schizophreniform disorder" or "school phobia" or "seasonal affective disorders" or "sectioned patients" or "selective mutism" or "separation anxiety" or "shared paranoid disorder" or "snake phobia" or "social phobia" or "somatoform disorders" or "special hospitals" or "spider phobia" or "stage fright" or "thought disorder" or "transference neuroses" or "travelling psychiatric day hospitals" or "unipolar disorders" or "vascular depression" or "weight phobia")) or (DE=("community mental health professionals" or "community mental health services" or "managed mental health care" or "mental health" or "mental health care" or "mental

health perspectives" or "mental health professionals" or "mental health promotion" or "mental health services" or "mental illness" or "preventive mental health care" or "primary mental health care" or "student mental health services" or "anxiety" or "anxiety depression" or "childhood depression" or "death depression" or "delusional depression" or "depression" or "neuroticism" or "outpatient commitment" or "phobic anxiety" or "psychiatric services" or "psychiatric units" or "psychological services" or "psychoticism" or "sectioned patients" or "sectioning" or "social anxiety" or "support bed units"))) or(TI=((anankastic WITHIN 1 personalit*) OR "anorexia nervosa" OR (antisocial WITHIN 1 personalit*) OR ("attention deficit" WITHIN 1 disorder*) OR "body dysmorphic" OR "conduct disorder" OR "conduct disorders" OR (cyclothymic WITHIN 1 personalit*) OR "endogenous depression" OR "folie a deux" OR "mental disorder" OR "mental disorders" OR "mental illness" OR "mental illnesses" OR "mental problem" OR "mental problems") OR AB=((anankastic WITHIN 1 personalit*) OR "anorexia nervosa" OR (antisocial WITHIN 1 personalit*) OR ("attention deficit" WITHIN 1 disorder*) OR "body dysmorphic" OR "conduct disorder" OR "conduct disorders" OR (cyclothymic WITHIN 1 personalit*) OR "endogenous depression" OR "folie a deux" OR "mental disorder" OR "mental disorders" OR "mental illness" OR "mental illnesses" OR "mental problem" OR "mental problems")) or(TI=("mentally ill" OR "obsessive compulsive" OR "panic disorder" OR "panic disorders" OR "pervasive developmental" OR "post traumatic" OR "seasonal affective" OR (affective WITHIN 1 disorder*) OR (avoidant WITHIN 1 personalit*) OR (behavio* problem*) OR (behavio* WITHIN 1 disorder*) OR (conversion WITHIN 1 disorder*) OR (eating WITHIN 1 behavio*) OR (eating WITHIN 1 disorder*) OR (overactive WITHIN 1 disorder*) OR (personality WITHIN 3 disorder*) OR agoraphobia OR Alzheimer* OR (anankastic WITHIN 1 person*) OR (antisocial WITHIN 1 person*) OR anxiety OR anxious OR (person* WITHIN 1 asocial) OR Asperger* OR autism OR autistic OR (person* WITHIN 1 avoidant) OR bipolar* OR (borderline WITHIN 1 personalit*) OR bulimia OR catatonia OR catatonic OR compulsion* OR (compulsive WITHIN 1 person*) OR (conversion WITHIN 1 disorder*) OR cyclothymia OR delusion* OR (dependent WITHIN 1 personalit*) OR depersonali?ation OR depression* OR depressive OR dereali?ation OR disintegrative OR (person* WITHIN 1 dissocial) OR dissociation* OR dissociative OR dysthym* OR fugue OR hallucination* OR hebephreni* OR (person* WITHIN 1 histrionic)) OR AB=("mentally ill" OR "obsessive compulsive" OR "panic disorder" OR "panic disorders" OR "pervasive developmental" OR "post traumatic" OR "seasonal affective" OR (affective WITHIN 1 disorder*) OR (avoidant WITHIN 1 personalit*) OR (behavio* problem*) OR (behavio* WITHIN 1 disorder*) OR (conversion WITHIN 1 disorder*) OR (eating WITHIN 1 behavio*) OR (eating WITHIN 1 disorder*) OR (overactive WITHIN 1 disorder*) OR (personality WITHIN 3 disorder*) OR agoraphobia OR Alzheimer* OR (anankastic WITHIN 1 person*) OR (antisocial WITHIN 1 person*) OR anxiety OR anxious OR (person* WITHIN 1 asocial) OR Asperger* OR autism OR autistic OR (person* WITHIN 1 avoidant) OR bipolar* OR (borderline WITHIN 1 personalit*) OR bulimia OR catatonia OR catatonic OR compulsion* OR (compulsive WITHIN 1 person*) OR (conversion WITHIN 1 disorder*) OR cyclothymia OR delusion* OR (dependent WITHIN 1 personalit*) OR depersonali?ation OR depression* OR depressive

OR dereali?ation OR disintegrative OR (person* WITHIN 1 dissocial) OR dissociation* OR dissociative OR dysthym* OR fugue OR hallucination* OR hebephreni* OR (person* WITHIN 1 histrionic))) or(TI=((histrionic WITHIN 1 person*) OR hyperkinetic OR hypomania OR hysteria OR mania* OR manic* OR (narcissistic WITHIN 1 person*) OR (person* WITHIN 1 narcissistic) OR neurasthenia OR neurosis OR neurot* OR (person* WITHIN 1 obsessive) OR (obsessive WITHIN 1 person*) OR oligophreni* OR paranoia OR paranoid OR (person* WITHIN 1 passive-aggressive) OR (passive-aggressive WITHIN 1 person*) OR phobia* OR phobic OR posttraumatic OR psychiatr* OR psychopath* OR psychos* OR psychot* OR rett OR "rett's" OR retts OR schiz* OR sociopath* OR somati?ation OR somatoform OR (secure WITHIN 1 unit) OR (secure WITHIN 1 units) OR (secure WITHIN 1 hospital*) OR amnesi* or hypomania OR cyclothymia or dysthymia or dementia OR delirium OR hallucinosis OR delusional OR (mood WITHIN 2 disorder*) OR asthenic OR "emotionally labile" OR postencephalitic OR postconcussion* OR (trance WITHIN 1 disorder*) OR (possession WITHIN 1 disorder*) OR obsessional OR "severe stress" OR (adjustment WITHIN 1 disorder*) OR dissociate OR "multiple personality" OR neurasthenia OR (psychological WITHIN 1 disturbance*) OR (psychologically WITHIN 1 disturbed) OR suicid* OR parasuicid*) OR AB=((histrionic WITHIN 1 person*) OR hyperkinetic OR hypomania OR hysteria OR mania* OR manic* OR (narcissistic WITHIN 1 person*) OR (person* WITHIN 1 narcissistic) OR neurasthenia OR neurosis OR neurot* OR (person* WITHIN 1 obsessive) OR (obsessive WITHIN 1 person*) OR oligophreni* OR paranoia OR paranoid OR (person* WITHIN 1 passive-aggressive) OR (passive-aggressive WITHIN 1 person*) OR phobia* OR phobic OR posttraumatic OR psychiatr* OR psychopath* OR psychos* OR psychot* OR rett OR "rett's" OR retts OR schiz* OR sociopath* OR somati?ation OR somatoform OR (secure WITHIN 1 unit) OR (secure WITHIN 1 units) OR (secure WITHIN 1 hospital*) OR amnesi* or hypomania OR cyclothymia or dysthymia or dementia OR delirium OR hallucinosis OR delusional OR (mood WITHIN 2 disorder*) OR asthenic OR "emotionally labile" OR postencephalitic OR postconcussion* OR (trance WITHIN 1 disorder*) OR (possession WITHIN 1 disorder*) OR obsessional OR "severe stress" OR (adjustment WITHIN 1 disorder*) OR dissociate OR "multiple personality" OR neurasthenia OR (psychological WITHIN 1 disturbance*) OR (psychologically WITHIN 1 disturbed) OR suicid* OR parasuicid*)) or(TI=((self WITHIN 1 harm*) OR (self WITHIN 1 injur*) OR comorbid* OR bulimi* OR anorexi* OR neuros* OR OCD OR "psychological stress" OR "psychological distress" OR "mental stress" OR "adjustment disorder" OR "adjustment disorders" OR "mental health" OR "mental healthcare") OR AB=((self WITHIN 1 harm*) OR (self WITHIN 1 injur*) OR comorbid* OR bulimi* OR anorexi* OR neuros* OR OCD OR "psychological stress" OR "psychological distress" OR "mental stress" OR "adjustment disorder" OR "adjustment disorders" OR "mental health" OR "mental healthcare"))) or(DE=("rehabilitation units" or "homeless mentally ill men" or "homeless mentally ill people" or "homeless mentally ill women" or "homeless mentally ill young people" or "insane people" or "long term mentally ill people" or "longterm mentally ill people" or "mentally ill boys" or "mentally ill children" or "mentally ill deaf children" or "mentally ill deaf people" or "mentally ill elderly men" or "mentally ill elderly people" or "mentally ill elderly women" or "mentally ill men" or

"mentally ill mothers" or "mentally ill older people" or "mentally ill parents" or "mentally ill people" or "mentally ill women" or "mentally ill young adults" or "mentally ill young children" or "mentally ill young people" or "psychopaths" or "violent mentally ill people")))

BRITISH NURSING INDEX

Database host: OVID

Database coverage dates: 1985-current

Search date: 13/2/2012 Number of records: 127 Date limits: 1985-2012

- 92 ((((histrionic ADJ1 person*) OR hyperkinetic OR hypomania OR hysteria OR mania* OR manic* OR (narcissistic ADJ1 person*) OR (person* ADJ1 narcissistic) OR neurasthenia OR neurosis OR neurot* OR (person* ADJ1 obsessive) OR (obsessive ADJ1 person*) OR oligophreni* OR paranoia OR paranoid OR (person* ADJ1 passive-aggressive) OR (passive-aggressive ADJ1 person*) OR phobia\$ OR phobic OR posttraumatic OR psychiatr* OR psychopath* OR psychos* OR psychot* OR rett OR (rett ADJ2 s) OR retts OR schiz* OR sociopath* OR somati?ation OR somatoform OR (secure ADJ1 unit\$) OR (secure ADJ1 hospital\$) OR amnesi* OR hypomania OR cyclothymia OR dysthymia OR dementia OR delirium OR hallucinosis OR delusional OR (mood ADJ2 disorder\$) OR asthenic OR "emotionally labile" OR postencephalitic OR postconcussion* OR (trance ADJ1 disorder\$) OR (possession ADJ1 disorder\$) OR obsessional OR "severe stress" OR (adjustment ADJ1 disorder\$) OR dissociate OR "multiple personality" OR neurasthenia OR (psychological ADJ1 disturbance\$) OR (psychologically ADJ1 disturbed) OR suicid* OR parasuicid*))).ti,ab 15217
- 93 ((((self ADJ1 harm*) OR (self ADJ1 injur*) OR comorbid* OR bulimi* OR anorexi* OR neuros* OR OCD OR "psychological stress" OR "psychological distress" OR "mental stress" OR "adjustment disorder\$" OR "mental health" OR "mental healthcare" AND))).ti,ab 11002
- 94 ((((anankastic ADJ personalit*) OR "anorexia nervosa" OR (antisocial ADJ personalit*) OR ("attention deficit" ADJ disorder\$) OR "body dysmorphic" OR "conduct disorder" OR "conduct disorders" OR (cyclothymic ADJ personalit*) OR "endogenous depression" OR "folie a deux" OR "mental disorder" OR "mental disorders" OR "mental illnesses" OR "mental problem" OR "mental problems" AND))).ti,ab 1801
- 95 (("mentally ill" OR "obsessive compulsive" OR "panic disorder" OR "panic disorders" OR "pervasive developmental" OR "post traumatic" OR "seasonal affective" OR (affective ADJ1 disorder\$) OR (avoidant ADJ1 personalit*) OR (behavio* ADJ1 problem\$) OR (behavio* ADJ1 disorder\$) OR (conversion ADJ1 disorder\$) OR (eating ADJ1 behavio*) OR (eating ADJ1 disorder\$) OR (overactive ADJ1 disorder\$) OR (personality ADJ3 disorder\$) OR agoraphobia OR Alzheimer* OR (anankastic ADJ1 person*) OR (antisocial ADJ1 person*) OR anxiety OR anxious OR (person* ADJ1 asocial) OR Asperger* OR autism OR autistic OR (person* ADJ1 avoidant) OR bipolar* OR (borderline ADJ1 personalit*) OR bulimia OR catatonia OR catatonic OR compulsion* OR (compulsive ADJ1 personalit*) OR (conversion ADJ1 disorder\$) OR cyclothymia OR delusion* OR (dependent ADJ1 personalit*) OR depersonali?ation OR depression* OR depressive OR dereali?ation OR disintegrative OR (person* ADJ1 dissocial) OR dissociation* OR dissociative OR dysthym* OR fugue OR hallucination* OR hebephreni* OR (person* ADJ1 histrionic))).ti,ab 9380 96 92 OR 93 OR 94 OR 95 31158
- 99 PSYCHIATRIC DISORDERS/ OR exp AUTISM/ OR exp CHILD PSYCHIATRY/ OR exp DEMENTIA/ OR exp DEPRESSION/ OR exp EATING DISORDERS/ OR exp ELDERLY: MENTAL HEALTH/ OR exp NEUROSES AND PHOBIAS/ OR exp POST-TRAUMATIC STRESS/ OR exp PSYCHOSOMATIC DISORDERS/ OR exp SCHIZOPHRENIA/ OR exp SELF HARM/ OR exp SECURE PSYCHIATRIC HOSPITALS/ 12644
- 100 exp PSYCHIATRIC PATIENTS/ OR exp PSYCHIATRIC NURSING/ OR exp MENTAL HEALTH/ OR exp CHILD PSYCHIATRY/ OR exp ELDERLY: MENTAL HEALTH/ OR exp PSYCHIATRIC NURSING: EDUCATION/ OR exp PSYCHIATRIC PATIENTS/ OR exp MENTAL HEALTH: SERVICES/ OR PSYCHIATRIC REHABILITATION/ OR exp MENTAL HEALTH: COMMUNITY CARE/ OR exp SECURE

PSYCHIATRIC HOSPITALS/ OR exp COMMUNITY PSYCHIATRIC NURSING/ OR exp PSYCHIATRIC SERVICES/ 14154

- 101 96 OR 99 OR 100 33517
- 102 SMOKING/ 2432
- 103 (("temporary abstinence" OR (temporar* ADJ1 abstain*) OR (abstain* ADJ1 temporar*) OR (controlled ADJ1 smoking))).ti,ab 0
- (((fading ADJ2 smok*) OR (temporary ADJ2 smok*) OR (cessat* ADJ2 smok*) OR (withdraw* ADJ2 smok*) OR (ceas* ADJ2 smok*) OR (stop* ADJ2 smok*) OR (schedul* ADJ2 smok*) OR (quit ADJ2 smok*) OR (quits ADJ2 smok*) OR (quitt* ADJ2 smok*) OR (reduc* ADJ2 smok*) OR (abstain* ADJ2 smok*) OR (prevent* ADJ2 smok*) OR (abstinence ADJ2 smok*) OR (restrict* ADJ2 smok*))).ti,ab 1064
- 105 (((fading ADJ2 tobacco) OR (temporary ADJ2 tobacco) OR (cessat* ADJ2 tobacco) OR (withdraw* ADJ2 tobacco) OR (ceas* ADJ2 tobacco) OR (stop* ADJ2 tobacco) OR (schedul* ADJ2 tobacco) OR (quit ADJ2 tobacco) OR (quits ADJ2 tobacco) OR (quitt* ADJ2 tobacco) OR (reduc* ADJ2 tobacco) OR (abstain* ADJ2 tobacco) OR (prevent* ADJ2 tobacco) OR (abstinence ADJ2 tobacco) OR (restrict* ADJ2 tobacco))).ti,ab 60
- 106 (((fading ADJ2 cigarette\$) OR (temporary ADJ2 cigarette\$) OR (cessat* ADJ2 cigarette\$) OR (withdraw* ADJ2 cigarette\$) OR (ceas* ADJ2 cigarette\$) OR (stop* ADJ2 cigarette\$) OR (schedul* ADJ2 cigarette\$) OR (quit ADJ2 cigarette\$) OR (quits ADJ2 cigarette\$) OR (quitt* ADJ2 cigarette\$) OR (reduc* ADJ2 cigarette\$) OR (abstain* ADJ2 cigarette\$) OR (prevent* ADJ2 cigarette\$) OR (abstain* ADJ2 cigarette\$) OR (prevent* ADJ2 cigarette\$) OR (abstain* ADJ2 cigarette\$) OR (abstain* ADJ2 cigarette\$)
- 108 (("hand-roll" OR handroll* OR "hand-rolls" OR "hand-rolled" OR bidi OR bidis OR beedi OR beedis OR rolie OR rolies OR paan OR gutkha OR snuff OR betel OR cigar OR cigars)).ti,ab 14
- 109 ((cigar* OR smok* OR tobacco) AND ("give up" OR "gives up" OR "giving up")).ti,ab 101
- 110 102 OR 103 OR 104 OR 105 OR 106 OR 108 OR 109 2558
- 111 101 AND 110 127

CDC Smoking and Health Resource Library Database

Search date: 8/2/2012 Number of records: 24

Four separate searches undertaken and results scanned results on title, from this potentially relevant items were selected.

Search, using publication year 1985 – 1990:

- 1. psychiatric AND control (keywords)
- 2. psychiatric AND cessation (keywords)
- 3. mental AND cessation (keywords)
- 4. mental AND control (keywords)

CINAHL (CUMULATIVE INDEX OF NURSING AND ALLIED HEALTH LITERATURE)

Database host: OVID

Database coverage dates: 1981-current

Search date: 6/2/2012 Number of records: 1805 Date limits: 1985-2012

- 1 (("mentally ill" OR "obsessive compulsive" OR "panic disorder" OR "panic disorders" OR "pervasive developmental" OR "post traumatic" OR "seasonal affective" OR (affective ADJ1 disorder\$) OR (avoidant ADJ1 personalit*) OR (behavio* problem\$) OR (behavio* ADJ1 disorder\$) OR (conversion ADJ1 disorder\$) OR (eating ADJ1 behavio*) OR (eating ADJ1 disorder\$) OR (overactive ADJ1 disorder\$) OR (personality ADJ3 disorder\$) OR agoraphobia OR Alzheimer* OR (anankastic ADJ1 person*) OR (antisocial ADJ1 person*) OR anxiety OR anxious OR (person* ADJ1 asocial) OR Asperger* OR autism OR autistic OR (person* ADJ1 avoidant) OR bipolar* OR (borderline ADJ1 personalit*) OR bulimia OR catatonia OR catatonic OR compulsion* OR (compulsive ADJ1 person*) OR (conversion ADJ1 disorder\$) OR cyclothymia OR delusion* OR (dependent ADJ1 personalit*) OR depersonali?ation OR depression* OR depressive OR dereali?ation OR disintegrative OR (person* ADJ1 dissocial) OR dissociation* OR dissociative OR dysthym* OR fugue OR hallucination* OR hebephreni* OR (person* ADJ1 histrionic))).ti,ab 2 (((histrionic ADJ1 person*) OR hyperkinetic OR hypomania OR hysteria OR mania* OR manic* OR (narcissistic ADJ1 person*) OR (person* ADJ1 narcissistic) OR neurasthenia OR neurosis OR neurot* OR (person* ADJ1 obsessive) OR (obsessive ADJ1 person*) OR oligophreni* OR paranoia OR paranoid OR (person* ADJ1 passive-aggressive) OR (passive-aggressive ADJ1 person*) OR phobia\$ OR phobic OR posttraumatic OR psychiatr* OR psychopath* OR psychos* OR psychot* OR rett OR (rett ADJ2 s) OR retts OR schiz* OR sociopath* OR somati?ation OR somatoform OR (secure ADJ1 unit\$) OR (secure ADJ1 hospital\$) OR amnesi* OR hypomania OR cyclothymia OR dysthymia OR dementia OR delirium OR hallucinosis OR delusional OR (mood ADJ2 disorder\$) OR asthenic OR "emotionally labile" OR postencephalitic OR postconcussion* OR (trance ADJ1 disorder\$) OR (possession ADJ1 disorder\$) OR obsessional OR "severe stress" OR (adjustment ADJ1 disorder\$) OR dissociate OR "multiple personality" OR neurasthenia OR (psychological ADJ1 disturbance\$) OR (psychologically ADJ1 disturbed) OR suicid* OR parasuicid*)).ti,ab
- 3 (((self ADJ1 harm*) OR (self ADJ1 injur*) OR comorbid* OR bulimi* OR anorexi* OR neuros* OR OCD OR "psychological stress" OR "psychological distress" OR "mental stress" OR "adjustment disorder\$" OR "mental health" OR "mental healthcare")).ti,ab
- 4 (((anankastic ADJ personalit*) OR "anorexia nervosa" OR (antisocial ADJ personalit*) OR ("attention deficit" ADJ disorder\$) OR "body dysmorphic" OR "conduct disorder" OR "conduct disorders" OR (cyclothymic ADJ personalit*) OR "endogenous depression" OR "folie a deux" OR "mental disorder" OR "mental disorders" OR "mental illnesses" OR "mental problem" OR "mental problems")).ti,ab
- 5 ("temporary abstinence" OR (temporar* ADJ1 abstain*) OR (abstain* ADJ1 temporar*) OR (controlled ADJ1 smoking)).ti,ab
- 6 ((fading ADJ2 smok*) OR (temporary ADJ2 smok*) OR (cessat* ADJ2 smok*) OR (withdraw* ADJ2 smok*) OR (ceas* ADJ2 smok*) OR (stop* ADJ2 smok*) OR (schedul* ADJ2 smok*) OR (quit ADJ2 smok*) OR (quits ADJ2 smok*) OR (quits ADJ2 smok*) OR (reduc* ADJ2 smok*) OR (abstain* ADJ2 smok*) OR (prevent* ADJ2 smok*) OR (abstinence ADJ2 smok*) OR (restrict* ADJ2 smok*)).ti,ab
- 7 ((fading ADJ2 tobacco) OR (temporary ADJ2 tobacco) OR (cessat* ADJ2 tobacco) OR (withdraw* ADJ2 tobacco) OR (ceas* ADJ2 tobacco) OR (schedul* ADJ2 tobacco) OR (quit ADJ2 tobacco) OR (quits ADJ2 tobacco) OR (quits ADJ2 tobacco) OR (reduc* ADJ2 tobacco)

- OR (abstain* ADJ2 tobacco) OR (prevent* ADJ2 tobacco) OR (abstinence ADJ2 tobacco) OR (restrict* ADJ2 tobacco)).ti,ab
- 8 ((fading ADJ2 cigarette\$) OR (temporary ADJ2 cigarette\$) OR (cessat* ADJ2 cigarette\$) OR (withdraw* ADJ2 cigarette\$) OR (ceas* ADJ2 cigarette\$) OR (stop* ADJ2 cigarette\$) OR (schedul* ADJ2 cigarette\$) OR (quit ADJ2 cigarette\$) OR (quits ADJ2 cigarette\$) OR (quitt* ADJ2 cigarette\$) OR (reduc* ADJ2 cigarette\$) OR (abstain* ADJ2 cigarette\$) OR (prevent* ADJ2 cigarette\$) OR (abstain* ADJ2 cigarette\$) OR (restrict* ADJ2 cigarette\$)
- 9 (fading OR temporary OR cessat* OR withdraw* OR ceas* OR stop* OR schedul* OR quit\$ OR quit\$ OR quit\$ OR reduc* OR abstain* OR prevent* OR abstinence OR restrict*).ti,ab
- 10 ("hand-roll" OR handroll* OR "hand-rolls" OR "hand-rolled" OR bidi OR bidis OR beedi OR beedis OR rolie OR rolies OR paan OR gutkha OR snuff OR betel OR cigar OR cigars).ti,ab
- 11 9 AND 10
- 12 ("hand-roll" OR handroll* OR "hand-rolls" OR "hand-rolled" OR bidis OR beedi OR beedis OR rolies OR paan OR gutkha OR snuff OR betel OR cigar* OR smok* OR tobacco).ti,ab
- 13 ("give up" OR "gives up" OR "giving up").ti,ab
- 14 12 AND 13
- 15 1 OR 2 OR 3 OR 4
- 16 5 OR 6 OR 7 OR 8 OR 11 OR 14
- 18 SMOKING/PC [PC=Prevention And Control]
- 19 SMOKING CESSATION/ OR SMOKING CESSATION PROGRAMS/
- 20 16 OR 18 OR 19
- 21 SOCIAL WORK, PSYCHIATRIC/ OR EMERGENCY SERVICES, PSYCHIATRIC/ OR COMMUNITY MENTAL HEALTH SERVICES/ OR MENTAL HEALTH SERVICES/
- 22 MENTAL HEALTH/ OR HOSPITALS, PSYCHIATRIC/ OR COMMUNITY MENTAL HEALTH NURSING/
- 23 exp MENTAL HEALTH PERSONNEL/ OR exp PSYCHIATRISTS/
- 24 exp COMMUNITY MENTAL HEALTH SERVICES/ OR exp SOCIAL WORK, PSYCHIATRIC/ OR exp EMERGENCY SERVICES, PSYCHIATRIC/
- 25 MENTALLY ILL OFFENDERS/ OR MENTAL DISORDERS, CHRONIC/
- 26 HOSPITALS, PSYCHIATRIC/ OR PSYCHIATRIC EMERGENCIES/ OR PSYCHIATRIC UNITS/ OR PSYCHIATRIC TECHNICIANS/ OR exp PSYCHIATRIC PATIENTS/
- 27 MENTAL DISORDERS/ OR exp ADJUSTMENT DISORDERS/ OR exp MENTAL DISORDERS DIAGNOSED IN CHILDHOOD/ OR exp NEUROTIC DISORDERS/ OR exp ORGANIC MENTAL DISORDERS/ OR exp PERSONALITY DISORDERS/ OR exp PSYCHOPHYSIOLOGIC DISORDERS/ OR exp PSYCHOTIC DISORDERS/ OR exp PREGNANCY COMPLICATIONS, PSYCHIATRIC/
- 29 ALZHEIMER'S DISEASE/
- 31 exp DYSLEXIA/
- 32 exp DEVELOPMENTAL DISABILITIES/
- 33 AUTISTIC DISORDER/
- 34 NEUROBEHAVIORAL MANIFESTATIONS/ OR exp CONFUSION/ OR exp CATATONIA/ OR exp COMMUNICATIVE DISORDERS/
- 35 CONSCIOUSNESS DISORDERS/ OR exp MEMORY DISORDERS/ OR exp PERCEPTUAL DISORDERS/ OR exp PSYCHOMOTOR DISORDERS
- 37 exp FACTITIOUS DISORDERS/ OR exp MUNCHAUSEN SYNDROME/ OR exp SOMATOFORM DISORDERS/ OR exp NEUROTIC DISORDERS/ OR exp AFFECTIVE DISORDERS/ OR exp ANXIETY DISORDERS/ OR exp DISSOCIATIVE DISORDERS/
- 38 RETT SYNDROME/
- 39 ATTENTION DEFICIT HYPERACTIVITY DISORDER/
- 40 BULIMIA/ OR BULIMIA NERVOSA/ OR exp FEEDING AND EATING DISORDERS OF CHILDHOOD/ OR exp EATING DISORDERS/

- 42 exp CHILD DEVELOPMENT DISORDERS, PERVASIVE/ OR exp COMMUNICATIVE DISORDERS/ OR exp MOTOR SKILLS DISORDERS/ OR exp REACTIVE ATTACHMENT DISORDER/ OR exp SEPARATION ANXIETY/ OR exp DEVELOPMENTAL DISABILITIES/ OR exp ATTENTION DEFICIT HYPERACTIVITY DISORDER/ OR exp MENTAL DISORDERS DIAGNOSED IN CHILDHOOD/
- 43 IMPULSE CONTROL DISORDERS/
- 44 ASTHENIA/
- 45 exp DYSKINESIAS/
- 46 exp STRESS DISORDERS, POST-TRAUMATIC/
- 47 HALLUCINATIONS/ OR exp PSYCHOTIC DISORDERS/
- 48 PANIC DISORDER/
- 49 REHABILITATION CENTERS/
- 50 21 OR 22 OR 23 OR 24 OR 25 OR 26 OR 27 OR 29 OR 31 OR 32 OR 33 OR 34 OR 35 OR 37 OR 38 OR 39 OR 40 OR 42 OR 43 OR 44 OR 45 OR 46 OR 47 OR 48 OR 49
- 51 15 OR 50
- 52 20 AND 51
- 60 exp SUICIDE/ OR exp DELIRIUM, DEMENTIA, AMNESTIC, COGNITIVE DISORDERS/ OR exp HYSTERIA/ OR exp PSYCHOMOTOR DISORDERS/ 50654
- 61 exp SOCIAL BEHAVIOR DISORDERS/
- 62 SOCIAL ANXIETY DISORDERS/
- 63 50 OR 60 OR 61 OR 62
- 64 51 OR 63
- 65 64 AND 20 [Limit to: Publication Year 1985-2012]

COCHRANE CENTRAL REGISTER OF CONTROLLED TRIALS, COCHRANE DATABASE OF SYSTEMATIC REVIEWS, DATABASE OF ABSTRACTS OF REVIEWS OF EFFECTIVENESS, HEALTH TECHNOLOGY ASSESSMENT DATABASES

Database host: Cochrane Library

Search date: 30/1/2012

Number of records: 1009, of which:

- Cochrane Central Register of Controlled Trials, n=938,
- Cochrane Database of Systematic Reviews, n=32
- Database of Abstracts of Reviews of Effectiveness, n=15
- Health Technology Assessment database, n=3

Search strategy:

"hand-roll" OR handroll* OR "hand-rolls" OR "hand-rolled" OR bidi OR bidis OR beedi OR beedis OR rolie OR rolies OR paan OR gutkha OR snuff OR betel OR cigar OR cigars:ti,ab,kw

#2 (fading OR temporary OR (give* up) OR "giving up" OR cessat* OR withdraw* OR ceas* OR stop* OR schedul* OR quit OR quitt* OR quits OR reduc* OR abstain* OR prevent* OR abstinence OR restrict*):ti,ab,kw

#3 (#1 AND #2)

#4 (tobacco NEXT control) OR (smoking NEXT control) OR (smoking NEAR/3 services) OR (smoking NEAR/3 service) OR (anti NEXT smoking) OR (anti NEXT tobacco) OR (control NEXT smoking) OR (smoking NEXT anti) OR (tobacco NEXT anti):ti,ab,kw

"temporary abstinence" OR (temporar* NEXT abstain*) OR (abstain* NEXT temporar*):ti,ab,kw

#6 (controlled NEXT smoking):ti,ab,kw

#7 ((fading OR temporary OR (give* up) OR "giving up" OR cessat* OR withdraw* OR ceas* OR stop* OR schedul* OR quit OR quits OR quitt* OR reduc* OR abstain* OR prevent* OR abstinence OR restrict*) NEAR/2 (smok* OR tobacco OR cigarette*)) :ti,ab,kw

#8 MeSH descriptor Smoking, this term only

#9 MeSH descriptor Tobacco Use Cessation explode all trees

#10 MeSH descriptor Smoking Cessation explode all trees

#11 (#3 OR #4 OR #5 OR #6 OR #7 OR #8 OR #9 OR #10)

#12 (anankastic NEXT personalit*) OR "anorexia nervosa" OR (antisocial NEXT personalit*) OR ("attention deficit" NEXT disorder) OR "body dysmorphic" OR "conduct disorder" OR (cyclothymic NEXT personalit*) OR "endogenous depression" OR "folie a deux" OR "mental disorder" OR "mental disorders" OR "mental illness" OR "mental illnesses" OR "mental problem" OR "mental problems" OR "mentally ill" OR "obsessive compulsive" OR "panic disorder" OR "panic disorders" OR "pervasive developmental" OR "post traumatic" OR "seasonal affective" OR (affective NEXT disorder) :ti,ab,kw

#13 ((avoidant NEXT personalit*) OR (behavio* problem) OR (behavio* NEXT disorder*) OR (conversion NEXT disorder) OR (eating NEXT behavio*) OR (eating NEXT disorder) OR (overactive NEXT disorder) OR (personality NEAR/3 disorder*) OR agoraphobia OR Alzheimer* OR (person* NEXT anankastic) OR (anankastic NEXT person*) OR (person* NEXT antisocial) OR (antisocial NEXT person*) OR anxiety OR anxiety OR anxious OR (asocial NEXT person*) OR (person* NEXT asocial) OR Asperger* OR autism OR autistic OR (avoidant NEXT person*) OR (person* NEXT avoidant) OR bipolar* OR borderline NEXT personalit* OR bulimia OR catatonia OR catatonic OR compulsion* OR (person* NEXT compulsive) OR (compulsive NEXT person*) OR (conversion NEXT disorder*) OR cyclothymia OR delusion* OR (personalit* NEXT dependent) OR (dependent NEXT personalit*) OR depersonalization OR depersonalisation OR depression* OR depressive OR derealisation OR dissociation OR dissociative OR dysthym* OR fugue OR hallucination* OR hebephreni* OR

(person* NEXT histrionic) OR (histrionic NEXT person*) OR hyperkinetic OR hypomania OR hysteria OR mania* OR manic* OR (narcissistic NEXT person*) OR (person* NEXT narcissistic) OR neurasthenia OR neurosis OR neurot* OR (person* NEXT obsessive) OR (obsessive NEXT person*) OR oligophreni* OR paranoia OR paranoid OR (person* NEXT passive-aggressive) OR (passive-aggressive NEXT person*) OR phobia* OR phobic):ti,ab,kw

#14 (posttraumatic OR psychiatr* OR psychopath* OR psychos* OR psychot* OR rett OR rett NEAR/2 s OR retts OR schiz* OR sociopath* OR somatization OR somatisation OR somatoform):ti,ab,kw

#15 (secure unit*) OR (secure hospital*):ti,ab,kw

#16 (amnesi* or hypomania OR cyclothymia or dysthymia or dementia OR delirium OR hallucinosis OR delusional OR (mood NEAR/2 disorder) OR asthenic OR "emotionally labile" OR postencephalitic OR postconcussion* OR (trance NEXT disorder) OR (possession NEXT disorder) OR obsessional OR "severe stress" OR (adjustment NEXT disorder) OR dissociate OR "multiple personality" OR neurasthenia OR (psychological NEXT disturbance) OR (psychologically NEXT disturbed) OR suicid* OR parasuicid* OR (self NEXT harm*) OR (self NEXT injur*) OR comorbid* OR bulimi* OR anorexi* OR neuros* OR OCD OR "psychological stress" OR "psychological distress" OR "mental stress" OR "adjustment disorder" OR "adjustment disorders") :ti,ab,kw

- #17 "mental health" OR "mental healthcare":ti,ab,kw
- #18 MeSH descriptor Mental Health Services, this term only
- #19 MeSH descriptor Community Mental Health Services, this term only
- #20 MeSH descriptor Emergency Services, Psychiatric, this term only
- #21 MeSH descriptor Social Work, Psychiatric explode all trees
- #22 MeSH descriptor Mentally III Persons, this term only
- #23 MeSH descriptor Psychiatric Department, Hospital, this term only
- #24 MeSH descriptor Hospitals, Psychiatric, this term only
- #25 MeSH descriptor Psychiatric Nursing, this term only
- #26 MeSH descriptor Mental Health, this term only
- #27 MeSH descriptor Rehabilitation Centers, this term only
- #28 MeSH descriptor Adjustment Disorders, this term only
- #29 MeSH descriptor Amnesia explode all trees
- #30 MeSH descriptor Attention Deficit and Disruptive Behavior Disorders explode all trees
- #31 MeSH descriptor Binge-Eating Disorder, this term only
- #32 MeSH descriptor Capgras Syndrome, this term only
- #33 MeSH descriptor Child Development Disorders, Pervasive explode all trees
- #34 MeSH descriptor Cognition Disorders explode all trees
- #35 MeSH descriptor Communication Disorders explode all trees
- #36 MeSH descriptor Coprophagia explode all trees
- #37 MeSH descriptor Delirium explode all trees
- #38 MeSH descriptor Dementia explode all trees
- #39 MeSH descriptor Depressive Disorder explode all trees
- #40 MeSH descriptor Developmental Disabilities, this term only
- #41 MeSH descriptor Dyslexia, Acquired explode all trees
- #42 MeSH descriptor Factitious Disorders, this term only
- #43 MeSH descriptor Feeding and Eating Disorders of Childhood explode all trees
- #44 MeSH descriptor Impulse Control Disorders, this term only
- #45 MeSH descriptor Mental Disorders Diagnosed in Childhood, this term only
- #46 MeSH descriptor Motor Skills Disorders, this term only
- #47 MeSH descriptor Munchausen Syndrome, this term only
- #48 MeSH descriptor Neurocirculatory Asthenia, this term only
- #49 MeSH descriptor Obsessive-Compulsive Disorder explode all trees
- #50 MeSH descriptor Pica explode all trees

#51 MeSH descriptor Psychotic Disorders explode all trees #52 MeSH descriptor Schizophrenia and Disorders with Psychotic Features, this term only #53 MeSH descriptor Schizophrenia explode all trees #54 MeSH descriptor Stereotypic Movement Disorder, this term only #55 MeSH descriptor Stress Disorders, Traumatic explode all trees #56 MeSH descriptor Affective Disorders, Psychotic explode all trees #57 MeSH descriptor Anxiety Disorders explode all trees MeSH descriptor Anorexia Nervosa, this term only #58 MeSH descriptor Bulimia Nervosa, this term only #59 #60 MeSH descriptor Bulimia, this term only #61 MeSH descriptor Anxiety, this term only #62 MeSH descriptor Personality Disorders explode all trees MeSH descriptor Alzheimer Disease, this term only #63 #64 MeSH descriptor Attention Deficit Disorder with Hyperactivity explode all trees #65 MeSH descriptor Body Dysmorphic Disorders explode all trees #66 MeSH descriptor Catatonia, this term only MeSH descriptor Child Behavior Disorders, this term only #67 #68 MeSH descriptor Compulsive Behavior, this term only #69 MeSH descriptor Cyclothymic Disorder, this term only #70 MeSH descriptor Delirium, Dementia, Amnestic, Cognitive Disorders explode all trees #71 MeSH descriptor Dementia explode all trees #72 MeSH descriptor Dependency (Psychology), this term only #73 MeSH descriptor Depersonalization, this term only #74 MeSH descriptor Depression, this term only MeSH descriptor Depressive Disorder, Major, this term only #75 #76 MeSH descriptor Dysthymic Disorder, this term only #77 MeSH descriptor Dissociative Disorders explode all trees #78 MeSH descriptor Eating Disorders, this term only MeSH descriptor Feeding Behavior, this term only #79 #80 MeSH descriptor Hallucinations, this term only #81 MeSH descriptor Hysteria, this term only #82 MeSH descriptor Mental Disorders, this term only #83 MeSH descriptor Mood Disorders, this term only MeSH descriptor Personality Disorders, this term only #84 #85 MeSH descriptor Neurotic Disorders, this term only #86 MeSH descriptor Obsessive Behavior, this term only #87 MeSH descriptor Obsessive-Compulsive Disorder, this term only #88 MeSH descriptor Panic, this term only #89 MeSH descriptor Paranoid Disorders explode all trees #90 MeSH descriptor Psychiatry explode all trees #91 MeSH descriptor Psychophysiologic Disorders, this term only #92 MeSH descriptor Psychotic Disorders, this term only MeSH descriptor Rett Syndrome, this term only #93 #94 MeSH descriptor Schizophrenia, Childhood, this term only #95 MeSH descriptor Shared Paranoid Disorder, this term only #96 MeSH descriptor Social Behavior Disorders, this term only #97 MeSH descriptor Somatoform Disorders, this term only

(#12 OR #13 OR #14 OR #15 OR #16 OR #17 OR #18 OR #19 OR #20 OR #21 OR #22 OR #23

OR #24 OR #25 OR #26 OR #27 OR #28 OR #29 OR

#98

#30 OR #31 OR #32 OR #33 OR #34 OR #35 OR #36 OR #37 OR #38 OR #39 OR #40 OR #41 OR #42 OR #43 OR #44 OR #45 OR #46 OR #47 OR #48 OR

#49 OR #50 OR #51 OR #52 OR #53 OR #54 OR #55 OR #56 OR #57 OR #58 OR #59 OR #60 OR #61 OR #62 OR #63 OR #64 OR #65 OR #66 OR #67 OR

#68 OR #69 OR #70 OR #71 OR #72 OR #73 OR #74 OR #75 OR #76 OR #77 OR #78 OR #79 OR #80 OR #81 OR #82 OR #83 OR #84 OR #85 OR #86 OR

#87 OR #88 OR #89 OR #90 OR #91 OR #92 OR #93 OR #94 OR #95 OR #96 OR #97)

#99 (#11 AND #98)

#100 (#99), from 1985 to 2012

CONFERENCE PAPERS INDEX

Database host: CSA Illumina

Database coverage dates: 1982-current

Search date: 31/1/2012 Number of records: 83 Date limits: 2008-2012

Database: Conference Papers Index

Query: (((TI=((anankastic WITHIN 1 personalit*) OR "anorexia nervosa" OR (antisocial WITHIN 1 personalit*) OR ("attention deficit" WITHIN 1 disorder*) OR "body dysmorphic" OR "conduct disorder" OR "conduct disorders" OR (cyclothymic WITHIN 1 personalit*) OR "endogenous depression" OR "folie a deux" OR "mental disorder" OR "mental disorders" OR "mental illness" OR "mental illnesses" OR "mental problem" OR "mental problems") OR AB=((anankastic WITHIN 1 personalit*) OR "anorexia nervosa" OR (antisocial WITHIN 1 personalit*) OR ("attention deficit" WITHIN 1 disorder*) OR "body dysmorphic" OR "conduct disorder" OR "conduct disorders" OR (cyclothymic WITHIN 1 personalit*) OR "endogenous depression" OR "folie a deux" OR "mental disorder" OR "mental disorders" OR "mental illness" OR "mental illnesses" OR "mental problem" OR "mental problems")) or(TI=((histrionic WITHIN 1 person*) OR hyperkinetic OR hypomania OR hysteria OR mania* OR manic* OR (narcissistic WITHIN 1 person*) OR (person* WITHIN 1 narcissistic) OR neurasthenia OR neurosis OR neurot* OR (person* WITHIN 1 obsessive) OR (obsessive WITHIN 1 person*) OR oligophreni* OR paranoia OR paranoid OR (person* WITHIN 1 passive-aggressive) OR (passive-aggressive WITHIN 1 person*) OR phobia* OR phobic OR posttraumatic OR psychiatr* OR psychopath* OR psychos* OR psychot* OR rett OR "rett's" OR retts OR schiz* OR sociopath* OR somati?ation OR somatoform OR (secure WITHIN 1 unit) OR (secure WITHIN 1 units) OR (secure WITHIN 1 hospital*) OR amnesi* or hypomania OR cyclothymia or dysthymia or dementia OR delirium OR hallucinosis OR delusional OR (mood WITHIN 2 disorder*) OR asthenic OR "emotionally labile" OR postencephalitic OR postconcussion* OR (trance WITHIN 1 disorder*) OR (possession WITHIN 1 disorder*) OR obsessional OR "severe stress" OR (adjustment WITHIN 1 disorder*) OR dissociate OR "multiple personality" OR neurasthenia OR (psychological WITHIN 1 disturbance*) OR (psychologically WITHIN 1 disturbed) OR suicid* OR parasuicid*) OR AB=((histrionic WITHIN 1 person*) OR hyperkinetic OR hypomania OR hysteria OR mania* OR manic* OR (narcissistic WITHIN 1 person*) OR (person* WITHIN 1 narcissistic) OR neurasthenia OR neurosis OR neurot* OR (person* WITHIN 1 obsessive) OR (obsessive WITHIN 1 person*) OR oligophreni* OR paranoia OR paranoid OR (person* WITHIN 1 passive-aggressive) OR (passive-aggressive WITHIN 1 person*) OR phobia* OR phobic OR posttraumatic OR psychiatr* OR psychopath* OR psychos* OR psychot* OR rett OR "rett's" OR retts OR schiz* OR sociopath* OR somati?ation OR somatoform OR (secure WITHIN 1 unit) OR (secure WITHIN 1 units) OR (secure WITHIN 1 hospital*) OR amnesi* or hypomania OR cyclothymia or dysthymia or dementia OR delirium OR hallucinosis OR delusional OR (mood WITHIN 2 disorder*) OR asthenic OR "emotionally

labile" OR postencephalitic OR postconcussion* OR (trance WITHIN 1 disorder*) OR (possession WITHIN 1 disorder*) OR obsessional OR "severe stress" OR (adjustment WITHIN 1 disorder*) OR dissociate OR "multiple personality" OR neurasthenia OR (psychological WITHIN 1 disturbance*) OR (psychologically WITHIN 1 disturbed) OR suicid* OR parasuicid*)) or(TI=((self WITHIN 1 harm*) OR (self WITHIN 1 injur*) OR comorbid* OR bulimi* OR anorexi* OR neuros* OR OCD OR "psychological stress" OR "psychological distress" OR "mental stress" OR "adjustment disorder" OR "adjustment disorders" OR "mental health" OR "mental healthcare") OR AB=((self WITHIN 1 harm*) OR (self WITHIN 1 injur*) OR comorbid* OR bulimi* OR anorexi* OR neuros* OR OCD OR "psychological stress" OR "psychological distress" OR "mental stress" OR "adjustment disorder" OR "adjustment disorders" OR "mental health" OR "mental healthcare")) or(TI=("mentally ill" OR "obsessive compulsive" OR "panic disorder" OR "panic disorders" OR "pervasive developmental" OR "post traumatic" OR "seasonal affective" OR (affective WITHIN 1 disorder*) OR (avoidant WITHIN 1 personalit*) OR (behavio* problem*) OR (behavio* WITHIN 1 disorder*) OR (conversion WITHIN 1 disorder*) OR (eating WITHIN 1 behavio*) OR (eating WITHIN 1 disorder*) OR (overactive WITHIN 1 disorder*) OR (personality WITHIN 3 disorder*) OR agoraphobia OR Alzheimer* OR (anankastic WITHIN 1 person*) OR (antisocial WITHIN 1 person*) OR anxiety OR anxious OR (person* WITHIN 1 asocial) OR Asperger* OR autism OR autistic OR (person* WITHIN 1 avoidant) OR bipolar* OR (borderline WITHIN 1 personalit*) OR bulimia OR catatonia OR catatonic OR compulsion* OR (compulsive WITHIN 1 person*) OR (conversion WITHIN 1 disorder*) OR cyclothymia OR delusion* OR (dependent WITHIN 1 personalit*) OR depersonali?ation OR depression* OR depressive OR dereali?ation OR disintegrative OR (person* WITHIN 1 dissocial) OR dissociation* OR dissociative OR dysthym* OR fugue OR hallucination* OR hebephreni* OR (person* WITHIN 1 histrionic)) OR AB=("mentally ill" OR "obsessive compulsive" OR "panic disorder" OR "panic disorders" OR "pervasive developmental" OR "post traumatic" OR "seasonal affective" OR (affective WITHIN 1 disorder*) OR (avoidant WITHIN 1 personalit*) OR (behavio* problem*) OR (behavio* WITHIN 1 disorder*) OR (conversion WITHIN 1 disorder*) OR (eating WITHIN 1 behavio*) OR (eating WITHIN 1 disorder*) OR (overactive WITHIN 1 disorder*) OR (personality WITHIN 3 disorder*) OR agoraphobia OR Alzheimer* OR (anankastic WITHIN 1 person*) OR (antisocial WITHIN 1 person*) OR anxiety OR anxious OR (person* WITHIN 1 asocial) OR Asperger* OR autism OR autistic OR (person* WITHIN 1 avoidant) OR bipolar* OR (borderline WITHIN 1 personalit*) OR bulimia OR catatonia OR catatonic OR compulsion* OR (compulsive WITHIN 1 person*) OR (conversion WITHIN 1 disorder*) OR cyclothymia OR delusion* OR (dependent WITHIN 1 personalit*) OR depersonali?ation OR depression* OR depressive OR dereali?ation OR disintegrative OR (person* WITHIN 1 dissocial) OR dissociation* OR dissociative OR dysthym* OR fugue OR hallucination* OR hebephreni* OR (person* WITHIN 1 histrionic)))) OR (KW=(psychosis or depression) or DE=(anxiety or (mental disorders) or schizophrenia or bipolar or depression))) AND ((DE=smoking or "tobacco smoking" OR "cigarettes" OR "cigarette smoking") OR (((TI=("hand-roll" OR handroll* OR "hand-rolls" OR "hand-rolled" OR bidi OR bidis OR beedi OR beedis OR rolie OR rolies OR paan OR gutkha OR snuff OR betel OR cigar OR cigars)

OR AB=("hand-roll" OR handroll* OR "hand-rolls" OR "hand-rolled" OR bidi OR bidis OR beedi OR beedis OR rolie OR rolies OR paan OR gutkha OR snuff OR betel OR cigar OR cigars)) and(TI=(fading OR temporary OR (give* up) OR "giving up" OR cessat* OR withdraw* OR ceas* OR stop* OR schedul* OR quit OR quitt* OR quits OR reduc* OR abstain* OR prevent* OR abstinence OR restrict*) OR AB=(fading OR temporary OR (give* up) OR "giving up" OR cessat* OR withdraw* OR ceas* OR stop* OR schedul* OR guit OR guitt* OR quits OR reduc* OR abstain* OR prevent* OR abstinence OR restrict*))) or(TI=(tobacco WITHIN 1 control) OR (smoking WITHIN 1 control) OR (smoking WITHIN 3 services) OR (smoking WITHIN 3 service) OR (anti WITHIN 1 smoking) OR (anti WITHIN 1 tobacco) OR (control WITHIN 1 tobacco) OR (control WITHIN 1 smoking) OR (smoking WITHIN 1 anti) OR (tobacco WITHIN 1 anti) OR AB=(tobacco WITHIN 1 control) OR (smoking WITHIN 1 control) OR (smoking WITHIN 3 services) OR (smoking WITHIN 3 service) OR (anti WITHIN 1 smoking) OR (anti WITHIN 1 tobacco) OR (control WITHIN 1 tobacco) OR (control WITHIN 1 smoking) OR (smoking WITHIN 1 anti) OR (tobacco WITHIN 1 anti)) or(TI=("temporary abstinence") OR (temporar* WITHIN 1 abstain*) OR (abstain* WITHIN 1 temporar*) OR AB=("temporary abstinence") OR (temporar* WITHIN 1 abstain*) OR (abstain* WITHIN 1 temporar*)) or(TI=("controlled smoking") OR AB=("controlled smoking")) or(TI=((fading OR temporary OR (give* up) OR "giving up" OR cessat* OR withdraw* OR ceas* OR stop* OR schedul* OR quit OR quits OR quitt* OR reduc* OR abstain* OR prevent* OR abstinence OR restrict*) WITHIN 2 (smok* OR tobacco OR cigarette*))) or(AB=((fading OR temporary OR (give* up) OR "giving up" OR cessat* OR withdraw* OR ceas* OR stop* OR schedul* OR guit OR guits OR quitt* OR reduc* OR abstain* OR prevent* OR abstinence OR restrict*) WITHIN 2 (smok* OR tobacco OR cigarette*)))))

DATABASE OF PROMOTING HEALTH EFFECTIVENESS REVIEWS (DOPHER) AND TRIALS REGISTER OF PROMOTING HEALTH INTERVENTIONS (TROPHI)

Search date: 3/2/2012

Number of records: (59 DoPHER, 89 TRoPHI)

Search strategy:

- 1 Focus of the report: mental health 2 Focus of the report: eating disorder
- 3 Focus of the report: Suicide
- 4 Freetext (item record) "mental health*"
- 5 Freetext (item record) "psychiatr*"
- 6 Freetext (item record) "depressi*"
- 7 Freetext (item record) "disorder*"
- 8 Freetext (item record) "personalit*"
- 9 Freetext (item record) "schizo*"
- 10 Freetext (item record) "suicid*"
- 11 Freetext (item record) "comorbid*"
- 12 Freetext (item record) "mental*"
- 13 Freetext (item record) "anorex*"
- 14 Freetext (item record) "bulimi*"
- 15 Freetext (item record) "obessive*"
- 16 Freetext (item record) "compulsiv*"
- 17 1 OR 2 OR 3 OR 4 OR 5 OR 6 OR 7 OR 8 OR 9 OR 10 OR 12 OR 13 OR 14 OR 15 OR 16
- 18 Focus of the report: tobacco
- 19 Freetext (item record) "tobacco*"
- 20 Freetext (item record) "smoking"
- 21 Freetext (item record) "cigar*"
- 22 18 OR 19 OR 20 OR 21
- 23 17 AND 22

EMBASE

Database host: OVID

Database coverage dates: 1980-current

Search date: 9/2/2012 Number of records: 5989 Date limits: 1985-2012

- 2 (((histrionic ADJ1 person*) OR hyperkinetic OR hypomania OR hysteria OR mania* OR manic* OR (narcissistic ADJ1 person*) OR (person* ADJ1 narcissistic) OR neurasthenia OR neurosis OR neurot* OR (person* ADJ1 obsessive) OR (obsessive ADJ1 person*) OR oligophreni* OR paranoia OR paranoid OR (person* ADJ1 passive-aggressive) OR (passive-aggressive ADJ1 person*) OR phobia\$ OR phobic OR posttraumatic OR psychiatr* OR psychopath* OR psychos* OR psychot* OR rett OR (rett ADJ2 s) OR retts OR schiz* OR sociopath* OR somati?ation OR somatoform OR (secure ADJ1 unit\$) OR (secure ADJ1 hospital\$) OR amnesi* OR hypomania OR cyclothymia OR dysthymia OR dementia OR delirium OR hallucinosis OR delusional OR (mood ADJ2 disorder\$) OR asthenic OR "emotionally labile" OR postencephalitic OR postconcussion* OR (trance ADJ1 disorder\$) OR (possession ADJ1 disorder\$) OR obsessional OR "severe stress" OR (adjustment ADJ1 disorder\$) OR dissociate OR "multiple personality" OR neurasthenia OR (psychological ADJ1 disturbance\$) OR (psychologically ADJ1 disturbed) OR suicid* OR parasuicid*)).ti,ab 756398
- 3 (((self ADJ1 harm*) OR (self ADJ1 injur*) OR comorbid* OR bulimi* OR anorexi* OR neuros* OR OCD OR "psychological stress" OR "psychological distress" OR "mental stress" OR "adjustment disorder\$" OR "mental health" OR "mental healthcare")).ti,ab 286348
- 4 (((anankastic ADJ personalit*) OR "anorexia nervosa" OR (antisocial ADJ personalit*) OR ("attention deficit" ADJ disorder\$) OR "body dysmorphic" OR "conduct disorder" OR "conduct disorders" OR (cyclothymic ADJ personalit*) OR "endogenous depression" OR "folie a deux" OR "mental disorder" OR "mental disorders" OR "mental illnesses" OR "mental illnesses" OR "mental problem" OR "mental problems")).ti,ab 57941
- 5 ("temporary abstinence" OR (temporar* ADJ1 abstain*) OR (abstain* ADJ1 temporar*) OR (controlled ADJ1 smoking)).ti,ab 139
- 6 ((fading ADJ2 smok*) OR (temporary ADJ2 smok*) OR (cessat* ADJ2 smok*) OR (withdraw* ADJ2 smok*) OR (ceas* ADJ2 smok*) OR (stop* ADJ2 smok*) OR (schedul* ADJ2 smok*) OR (quit ADJ2 smok*) OR (quits ADJ2 smok*) OR (quitt* ADJ2 smok*) OR (reduc* ADJ2 smok*) OR (abstain* ADJ2 smok*) OR (prevent* ADJ2 smok*) OR (abstainence ADJ2 smok*) OR (restrict* ADJ2 smok*)).ti,ab 26275
- 7 ((fading ADJ2 tobacco) OR (temporary ADJ2 tobacco) OR (cessat* ADJ2 tobacco) OR (withdraw* ADJ2 tobacco) OR (ceas* ADJ2 tobacco) OR (stop* ADJ2 tobacco) OR (schedul* ADJ2 tobacco) OR (quit ADJ2 tobacco) OR (quits ADJ2 tobacco) OR (quitt* ADJ2 tobacco) OR (reduc* ADJ2 tobacco) OR (abstain* ADJ2 tobacco) OR (prevent* ADJ2 tobacco) OR (restrict* ADJ2 tobacco)).ti,ab 3874
- 8 ((fading ADJ2 cigarette\$) OR (temporary ADJ2 cigarette\$) OR (cessat* ADJ2 cigarette\$) OR (withdraw* ADJ2 cigarette\$) OR (ceas* ADJ2 cigarette\$) OR (stop* ADJ2 cigarette\$) OR (schedul* ADJ2 cigarette\$) OR (quit ADJ2 cigarette\$) OR (quits ADJ2 cigarette\$) OR (quitt* ADJ2 cigarette\$) OR (reduc* ADJ2 cigarette\$) OR (abstain* ADJ2 cigarette\$) OR (prevent* ADJ2 cigarette\$) OR (abstain* ADJ2 cigarette\$) OR (prevent* ADJ2 cigarette\$) OR (abstain* ADJ2 cigarette\$) OR (abstain* ADJ2 cigarette\$)
- 9 (fading OR temporary OR cessat* OR withdraw* OR ceas* OR stop* OR schedul* OR quit\$ OR quit\$ OR quit\$ OR reduc* OR abstain* OR prevent* OR abstinence OR restrict*).ti,ab 3423659
 10 ("hand-roll" OR handroll* OR "hand-rolls" OR "hand-rolled" OR bidi OR bidis OR beedi OR beedis OR rolie OR rolies OR paan OR gutkha OR snuff OR betel OR cigar OR cigars).ti,ab 3349
 11 9 AND 10 966

- 12 ("hand-roll" OR handroll* OR "hand-rolls" OR "hand-rolled" OR bidi OR bidis OR beedi OR beedis OR rolie OR rolies OR paan OR gutkha OR snuff OR betel OR cigar* OR smok* OR tobacco).ti,ab 223256
- 13 ("give up" OR "gives up" OR "giving up").ti,ab 2603
- 14 12 AND 13 743
- 15 SMOKING CESSATION/ OR SMOKING CESSATION PROGRAM/ 30596
- 16 SMOKING/pc 6748
- 17 TOBACCO DEPENDENCE/pc [pc=Prevention] 1105
- 18 PSYCHOGERIATRIC NURSING/ OR COMMUNITY PSYCHIATRIC NURSING/ OR PSYCHIATRIC NURSING/ 13716
- 19 PSYCHIATRIC DEPARTMENT/ OR PSYCHIATRIC DEPARTMENT, HOSPITAL / 5358
- 20 MENTAL HEALTH CARE/ OR MENTAL HEALTH SERVICE/ OR exp MENTAL HOSPITAL [+NT]/ OR exp PSYCHIATRIC NURSING [+NT]/ 82551
- 21 COMMUNITY MENTAL HEALTH/ OR MENTAL HEALTH/ 56365
- 22 SUICIDE/ 35148
- 23 DISORDERS OF HIGHER CEREBRAL FUNCTION/ OR ALIEN HAND SYNDROME/ OR APRAXIA/ OR ATTENTION DISTURBANCE/ OR CATALEPSY/ OR COGNITIVE DEFECT/ OR DEVELOPMENTAL COORDINATION DISORDER/ OR DISORIENTATION/ OR DYSPRAXIA/ OR MILD COGNITIVE IMPAIRMENT/ OR exp AGNOSIA [+NT]/ OR exp CONFUSION [+NT]/ OR exp DELIRIUM [+NT]/ OR exp EMOTIONAL INCONTINENCE [+NT]/ OR exp MEMORY DISORDER [+NT]/ 145045
- 24 exp SOCIAL PHOBIA/ OR exp ANXIETY/ OR exp ANXIETY NEUROSIS/ 101762
- 25 HYSTERIA/ 5169
- 26 DAY HOSPITAL/ OR HALFWAY HOUSE/ OR MENTAL HOSPITAL/ OR MENTAL HEALTH CARE/ 39103
- 27 POSTTRAUMATIC STRESS DISORDER/ OR exp ANXIETY DISORDER/ 116510
- 28 PSYCHOSOMATIC DISORDER/ OR exp SOMATOFORM DISORDER/ OR exp BODY DYSMORPHIC DISORDER/ OR exp CARDIAC ANXIETY/ OR exp CONVERSION DISORDER/ OR exp DELUSIONAL PARASITOSIS/ OR exp DELUSIONAL PREGNANCY/ OR exp MASKED DEPRESSION/ OR exp PSYCHOGENIC PAIN/ OR exp SOMATIC DELUSION/ OR exp SOMATIZATION/ 27684
- 29 exp PARANOIA/ OR exp DELUSION/ OR exp PARANOID PSYCHOSIS/ 21153
- 30 exp SCHIZOPHRENIA/ OR exp SCHIZOAFFECTIVE PSYCHOSIS/ OR exp OBSESSIVE COMPULSIVE DISORDER/ OR exp PSYCHOSIS/ OR exp SCHIZOIDISM/ OR exp BIPOLAR DISORDER/ OR exp OBSESSION/ 218394
- 31 exp RETT SYNDROME/ OR exp AUTISM/ OR exp DEMENTIA/ 204375
- 32 HYPERVENTILATION SYNDROME/ OR PSYCHOSOCIAL WITHDRAWAL/ OR PSYCHOSOMATIC DISORDER/ OR exp FACTITIOUS DISEASE [+NT]/ 18894
- 33 MENTAL STRESS/ 49283
- 34 NEURASTHENIA/ 1486
- 35 exp PERSONALITY DISORDER/ 39808
- 36 exp NARCISSISM/ OR exp DEPRESSION/ 259332
- 37 exp DISSOCIATIVE FUGUE/ OR exp DISSOCIATIVE DISORDER/ OR exp DISSOCIATIVE AMNESIA/ 5118
- 38 exp DEPERSONALIZATION/ 2143
- 39 exp PSYCHIATRY/ 85817
- 40 exp DELUSION/ 16488
- 41 exp CYCLOTHYMIA/ OR exp BIPOLAR DISORDER/ OR exp DYSTHYMIA/ OR exp BIPOLAR II DISORDER/ OR exp MAJOR DEPRESSION/ 60125
- 42 exp CATATONIA/ 2732
- 43 exp EATING DISORDER/ OR exp APPETITE DISORDER/ OR exp BULIMIA/ 66605
- 44 exp ATTENTION DEFICIT DISORDER/ 28466
- 45 exp ALZHEIMER DISEASE/ 98856

- 46 REHABILITATION CENTER/ 7356
- 47 COORDINATION DISORDER/ OR DEVELOPMENTAL COORDINATION DISORDER/ 1264
- 48 exp ASTHENIA/ 15057
- 49 exp MUNCHAUSEN SYNDROME/ 1618
- 50 exp PSYCHOMOTOR DISORDER/ 41977
- 51 exp DEVELOPMENTAL DISORDER/ 21356
- 52 IMPULSE CONTROL DISORDER/ 1515
- 53 exp COMMUNICATION DISORDER/ 39414
- 54 exp COGNITIVE DEFECT/ 72350
- 57 5 OR 6 OR 7 OR 8 OR 11 OR 14 OR 15 OR 16 OR 17 46755
- 59 exp ANIMALS/ 1668187
- 60 NONHUMAN/ 3785601
- 61 EXP HUMAN/ 12891299
- 65 ("mentally ill" OR "obsessive compulsive" OR "panic disorder" OR "panic disorders" OR "pervasive developmental" OR "post traumatic" OR "seasonal affective" OR (affective ADJ1 disorder\$) OR (avoidant ADJ1 personalit*) OR (behavio* ADJ1 problem\$) OR (behavio* ADJ1 disorder\$) OR (conversion ADJ1 disorder\$) OR (eating ADJ1 behavio*) OR (eating ADJ1 disorder\$) OR (overactive ADJ1 disorder\$) OR (personality ADJ3 disorder\$) OR agoraphobia OR Alzheimer* OR (anankastic ADJ1 person*) OR (antisocial ADJ1 person*) OR anxiety OR anxious OR (person* ADJ1 asocial) OR Asperger* OR autism OR autistic OR (person* ADJ1 avoidant) OR bipolar* OR (borderline ADJ1 personalit*) OR bulimia OR catatonia OR catatonic OR compulsion* OR (compulsive ADJ1 personalit*) OR (conversion ADJ1 disorder\$) OR cyclothymia OR delusion* OR (dependent ADJ1 personalit*) OR depersonali?ation OR depression* OR depressive OR dereali?ation OR disintegrative OR (person* ADJ1 dissocial) OR dissociation* OR dissociative OR dysthym* OR fugue OR hallucination* OR hebephreni* OR (person* ADJ1 histrionic)).ti,ab [Limit to: Publication Year 1990-2012] 523278
- 70 CONDUCT DISORDER/ OR PSYCHOSOCIAL DISORDER/ 6975
- 73 exp SUICIDAL BEHAVIOR/ 57025
- 79 (MENTAL OVERSTIMULATION/ OR ORGANIC BRAIN SYNDROME/ OR ORGANIC PSYCHOSYNDROME/) AND 57 2
- 125 MOOD DISORDER/ OR AFFECTIVE NEUROSIS/ OR AFFECTIVE PSYCHOSIS/ OR BLUNTED AFFECT/
 OR MAJOR AFFECTIVE DISORDER/ OR MINOR AFFECTIVE DISORDER/ OR SCHIZOAFFECTIVE
 PSYCHOSIS/ OR exp MANIA [+NT]/ 71967
- 126 MENTAL DISEASE/ OR ADJUSTMENT DISORDER/ OR ALEXITHYMIA/ OR EMOTIONAL DISORDER/ OR MENTAL INSTABILITY/ OR MENTAL OVERSTIMULATION/ OR ORGANIC BRAIN SYNDROME/ OR ORGANIC PSYCHOSYNDROME/ OR PSYCHOTRAUMA/ OR exp ANXIETY DISORDER [+NT]/ OR exp AUTISM [+NT]/ OR exp CONFUSION [+NT]/ OR exp DELIRIUM [+NT]/ OR exp DEMENTIA [+NT]/ OR exp DISSOCIATIVE DISORDER [+NT]/ OR exp LEARNING DISORDER [+NT]/ OR exp MEMORY DISORDER [+NT]/ OR exp NEUROSIS [+NT]/ OR exp PERSONALITY DISORDER [+NT]/ OR exp PSYCHOSIS [+NT]/ OR exp THOUGHT DISORDER [+NT]/ 726684
- 131 DEPRESSION/co,cn,di,dr,dt,ep,et,rt,si,su,th [co=Complication, cn=Congenital Disorder, di=Diagnosis, dr=Drug Resistance, dt=Drug Therapy, ep=Epidemiology, et=Etiology, rt=Radiotherapy, si=Side Effect, su=Surgery, th=Therapy] 101002
- 139 ABNORMAL BEHAVIOR/ OR BEHAVIOR DISORDER/ OR ATTENTION DEFICIT DISORDER/ OR AUTOMUTILATION/ OR CONGENITAL BEHAVIOR DISORDER/ OR COPROPHAGY/ OR DISRUPTIVE BEHAVIOR/ OR IMPULSE CONTROL DISORDER/ OR OPPOSITIONAL DEFIANT DISORDER/ OR exp EATING DISORDER [+NT]/ OR exp PERCEPTION DISORDER [+NT]/ OR exp PSYCHOMOTOR DISORDER [+NT]/ OR PSYCHOSOCIAL DISORDER/ OR exp SOCIOPATHY [+NT]/ OR exp SUICIDAL BEHAVIOR [+NT]/ 311562
- 140 36 not 131 158330
- 141 exp NARCISSISM/ 4049

144 ("mentally ill" OR "obsessive compulsive" OR "panic disorder" OR "panic disorders" OR "pervasive developmental" OR "post traumatic" OR "seasonal affective" OR (affective ADJ1 disorder\$) OR (avoidant ADJ1 personalit*) OR (behavio* ADJ1 problem\$) OR (behavio* ADJ1 disorder\$) OR (conversion ADJ1 disorder\$) OR (eating ADJ1 behavio*) OR (eating ADJ1 disorder\$) OR (overactive ADJ1 disorder\$) OR (personality ADJ3 disorder\$) OR agoraphobia OR Alzheimer* OR (anankastic ADJ1 person*) OR (antisocial ADJ1 person*) OR anxiety OR anxious OR (person* ADJ1 asocial) OR Asperger* OR autism OR autistic OR (person* ADJ1 avoidant) OR bipolar* OR (borderline ADJ1 personalit*) OR bulimia OR catatonia OR catatonic OR compulsion* OR (compulsive ADJ1 person*) OR (conversion ADJ1 disorder\$) OR cyclothymia OR delusion* OR (dependent ADJ1 personalit*) OR depersonali?ation OR depression* OR depressive OR dereali?ation OR disintegrative OR (person* ADJ1 dissocial) OR dissociation* OR dissociative OR dysthym* OR fugue OR hallucination* OR hebephreni* OR (person* ADJ1 histrionic)).ti,ab 629953 145 2 OR 3 OR 4 OR 18 OR 19 OR 20 OR 21 OR 22 OR 23 OR 24 OR 25 OR 26 OR 27 OR 28 OR 29 OR 30 OR 31 OR 32 OR 33 OR 34 OR 35 OR 37 OR 38 OR 39 OR 40 OR 41 OR 42 OR 43 OR 44 OR 45 OR 46 OR 47 OR 48 OR 49 OR 50 OR 51 OR 52 OR 53 OR 54 OR 70 OR 73 OR 79 OR 125 OR 126 OR 139 OR 140 OR 141 OR 144 1917356

146 145 AND 57 6234

147 59 OR 60 5437441

148 147 AND 61 1100352

149 147 NOT 148 4337089

150 146 NOT 149 6099

151 150 [Limit to: Publication Year 1985-2012] 5972

HEALTH EVIDENCE CANADA

Search date: 8/2/2012 Number of records: 42 items

Searched on pre-defined categories:

(Tobacco OR Smoking Cessation) AND (Community health centre OR Correctional institution OR Day care centre OR Health departments OR Hospice OR Hospital OR Nursing home/long-term care facility OR Residential centre)

Scanned records on title, and saved 42 records.

HMIC

Database host: OVID Search date: 6/2/2012 Number of records: 250 Date limits: 1985-2012

- 1. (("mentally ill" OR "obsessive compulsive" OR "panic disorder" OR "panic disorders" OR "pervasive developmental" OR "post traumatic" OR "seasonal affective" OR (affective ADJ1 disorder\$) OR (avoidant ADJ1 personalit*) OR (behavio* problem\$) OR (behavio* ADJ1 disorder\$) OR (conversion ADJ1 disorder\$) OR (eating ADJ1 behavio*) OR (eating ADJ1 disorder\$) OR (overactive ADJ1 disorder\$) OR (personality ADJ3 disorder\$) OR agoraphobia OR Alzheimer* OR (anankastic ADJ1 person*) OR (antisocial ADJ1 person*) OR anxiety OR anxious OR (person* ADJ1 asocial) OR Asperger* OR autism OR autistic OR (person* ADJ1 avoidant) OR bipolar* OR (borderline ADJ1 personalit*) OR bulimia OR catatonia OR catatonic OR compulsion* OR (compulsive ADJ1 person*) OR (conversion ADJ1 disorder\$) OR cyclothymia OR delusion* OR (dependent ADJ1 personalit*) OR depersonali?ation OR depression* OR depressive OR dereali?ation OR disintegrative OR (person* ADJ1 dissocial) OR dissociation* OR dissociative OR dysthym* OR fugue OR hallucination* OR hebephreni* OR (person* ADJ1 histrionic))).ti,ab; 10775 results.
- 2. (((histrionic ADJ1 person*) OR hyperkinetic OR hypomania OR hysteria OR mania* OR manic* OR (narcissistic ADJ1 person*) OR (person* ADJ1 narcissistic) OR neurasthenia OR neurosis OR neurot* OR (person* ADJ1 obsessive) OR (obsessive ADJ1 person*) OR oligophreni* OR paranoia OR paranoid OR (person* ADJ1 passive-aggressive) OR (passive-aggressive ADJ1 person*) OR phobia\$ OR phobic OR posttraumatic OR psychiatr* OR psychopath* OR psychos* OR psychot* OR rett OR (rett ADJ2 s) OR retts OR schiz* OR sociopath* OR somati?ation OR somatoform OR (secure ADJ1 unit\$) OR (secure ADJ1 hospital\$) OR amnesi* OR hypomania OR cyclothymia OR dysthymia OR dementia OR delirium OR hallucinosis OR delusional OR (mood ADJ2 disorder\$) OR asthenic OR "emotionally labile" OR postencephalitic OR postconcussion* OR (trance ADJ1 disorder\$) OR (possession ADJ1 disorder\$) OR obsessional OR "severe stress" OR (adjustment ADJ1 disorder\$) OR dissociate OR "multiple personality" OR neurasthenia OR (psychological ADJ1 disturbance\$) OR (psychologically ADJ1 disturbed) OR suicid* OR parasuicid*)).ti,ab; 14797 results.
- 3. (((self ADJ1 harm*) OR (self ADJ1 injur*) OR comorbid* OR bulimi* OR anorexi* OR neuros* OR OCD OR "psychological stress" OR "psychological distress" OR "mental stress" OR "adjustment disorder\$" OR "mental health" OR "mental healthcare")).ti,ab; 16420 results.
- 4. (((anankastic ADJ personalit*) OR "anorexia nervosa" OR (antisocial ADJ personalit*) OR ("attention deficit" ADJ disorder\$) OR "body dysmorphic" OR "conduct disorder" OR "conduct disorders" OR (cyclothymic ADJ personalit*) OR "endogenous depression" OR "folie a deux" OR "mental disorder" OR "mental disorders" OR "mental illness" OR "mental illnesses" OR "mental problem" OR "mental problems")).ti,ab; 3718 results.
- 5. ("temporary abstinence" OR (temporar* ADJ1 abstain*) OR (abstain* ADJ1 temporar*) OR (controlled ADJ1 smoking)).ti,ab; 3 results.
- 6. ((fading ADJ2 smok*) OR (temporary ADJ2 smok*) OR (cessat* ADJ2 smok*) OR (withdraw* ADJ2 smok*) OR (ceas* ADJ2 smok*) OR (stop* ADJ2 smok*) OR (schedul* ADJ2 smok*) OR (quit ADJ2 smok*) OR (quits ADJ2 smok*) OR (quit* ADJ2 smok*) OR (reduc* ADJ2 smok*) OR (abstain* ADJ2 smok*) OR (prevent* ADJ2 smok*) OR (abstainence ADJ2 smok*) OR (restrict* ADJ2 smok*)).ti,ab; 1759 results.

- 7. ((fading ADJ2 tobacco) OR (temporary ADJ2 tobacco) OR (cessat* ADJ2 tobacco) OR (withdraw* ADJ2 tobacco) OR (ceas* ADJ2 tobacco) OR (stop* ADJ2 tobacco) OR (schedul* ADJ2 tobacco) OR (quit ADJ2 tobacco) OR (quits ADJ2 tobacco) OR (quitt* ADJ2 tobacco) OR (reduc* ADJ2 tobacco) OR (abstain* ADJ2 tobacco) OR (prevent* ADJ2 tobacco) OR (abstinence ADJ2 tobacco) OR (restrict* ADJ2 tobacco)).ti,ab; 156 results.
- 8. ((fading ADJ2 cigarette\$) OR (temporary ADJ2 cigarette\$) OR (cessat* ADJ2 cigarette\$) OR (withdraw* ADJ2 cigarette\$) OR (ceas* ADJ2 cigarette\$) OR (stop* ADJ2 cigarette\$) OR (schedul* ADJ2 cigarette\$) OR (quit ADJ2 cigarette\$) OR (quits ADJ2 cigarette\$) OR (quitt* ADJ2 cigarette\$) OR (reduc* ADJ2 cigarette\$) OR (abstain* ADJ2 cigarette\$) OR (prevent* ADJ2 cigarette\$) OR (abstinence ADJ2 cigarette\$) OR (restrict* ADJ2 cigarette\$)).ti,ab; 80 results.
- 9. (fading OR temporary OR cessat* OR withdraw* OR ceas* OR stop* OR schedul* OR quit\$ OR quitt* OR reduc* OR abstain* OR prevent* OR abstinence OR restrict*).ti,ab; 38005 results.
- 10. ("hand-roll" OR handroll* OR "hand-rolls" OR "hand-rolled" OR bidi OR bidis OR beedi OR beedis OR rolie OR rolies OR paan OR gutkha OR snuff OR betel OR cigar OR cigars).ti,ab; 55 results.
- 11. 9 AND 10; 25 results.
- 12. ("hand-roll" OR handroll* OR "hand-rolls" OR "hand-rolled" OR bidi OR bidis OR beedi OR beedis OR rolie OR rolies OR paan OR gutkha OR snuff OR betel OR cigar* OR smok* OR tobacco).ti,ab; 7327 results.
- 13. ("give up" OR "gives up" OR "giving up").ti,ab; 254 results.
- 14. 12 AND 13; 156 results.
- 15. SMOKING CONTROL/; 432 results.
- 16. SMOKING CESSATION/; 1527 results.
- 17. 5 OR 6 OR 7 OR 8 OR 11 OR 14 OR 15 OR 16; 2600 results.
- 18. exp MENTAL ILLNESS/; 6061 results.
- 19. MENTAL HEALTH OFFICERS/ OR MENTAL HEALTH SERVICES/ OR PSYCHIATRY/ OR ORTHOPSYCHIATRY/; 7464 results.
- 20. exp PSYCHIATRY/ OR exp PSYCHIATRIC TREATMENT/ OR exp PSYCHIATRISTS/ OR exp ORTHOPSYCHIATRY/ OR exp MENTAL HEALTH CARE/ OR exp MENTAL HEALTH/ OR exp MENTAL DISORDERS/; 27130 results.
- 21. exp MENTAL HEALTH CARE/ OR exp MENTAL HEALTH SERVICES/ OR exp MENTAL HEALTH UNITS/ OR exp PSYCHIATRIC PRISONS/ OR exp MENTAL HEALTH NURSING HOMES/ OR exp MENTAL HEALTH HOSPITALS/; 13660 results.
- 22. exp MENTAL HEALTH SOCIAL WORK/; 560 results.
- 23. exp MENTAL HEALTH UNITS/ OR exp PSYCHIATRIC EMERGENCY SERVICES/ OR exp PSYCHIATRIC TREATMENT/ OR exp MENTAL HEALTH DAY CENTRES/ OR exp MENTAL HEALTH HOSPITALS/ OR exp MENTAL HEALTH CARE/; 6388 results.
- 24. 1 OR 2 OR 3 OR 4 OR 18 OR 19 OR 20 OR 21 OR 22 OR 23; 44219 results.
- 25. SMOKING TREATMENT/; 99 results.
- 26. 17 OR 25; 2608 results.
- 27. 24 AND 26; 257 results.
- 28. 27 [Limit to: Publication Year 1985-Current]; 250 results.

INTERNATIONAL BIBLIOGRAPHY OF SOCIAL SCIENCES

Database host: CSA Illumina

Database coverage dates: 1951-current

Search Date: 3/2/2012 Date limits: 1985-2012 Number of records: 204

Query: ((DE=("alzheimer s disease" or "anxiety" or "dementia" or "depression" or "madness" or "mental deficiencies" or "mental health" or "mental hospitals" or "mental illness" or "mental stress" or "neuroses" or "personality disorders" or "post traumatic stress disorder" or "psychiatrists" or "psychoses" or "schizophrenia")) or(TI=((anankastic WITHIN 1 personalit*) OR "anorexia nervosa" OR (antisocial WITHIN 1 personalit*) OR ("attention deficit" WITHIN 1 disorder*) OR "body dysmorphic" OR "conduct disorder" OR "conduct disorders" OR (cyclothymic WITHIN 1 personalit*) OR "endogenous depression" OR "folie a deux" OR "mental disorder" OR "mental disorders" OR "mental illness" OR "mental illnesses" OR "mental problem" OR "mental problems") OR AB=((anankastic WITHIN 1 personalit*) OR "anorexia nervosa" OR (antisocial WITHIN 1 personalit*) OR ("attention deficit" WITHIN 1 disorder*) OR "body dysmorphic" OR "conduct disorder" OR "conduct disorders" OR (cyclothymic WITHIN 1 personalit*) OR "endogenous depression" OR "folie a deux" OR "mental disorder" OR "mental disorders" OR "mental illness" OR "mental illnesses" OR "mental problem" OR "mental problems") or TI=((histrionic WITHIN 1 person*) OR hyperkinetic OR hypomania OR hysteria OR mania* OR manic* OR (narcissistic WITHIN 1 person*) OR (person* WITHIN 1 narcissistic) OR neurasthenia OR neurosis OR neurot* OR (person* WITHIN 1 obsessive) OR (obsessive WITHIN 1 person*) OR oligophreni* OR paranoia OR paranoid OR (person* WITHIN 1 passive-aggressive) OR (passive-aggressive WITHIN 1 person*) OR phobia* OR phobic OR posttraumatic OR psychiatr* OR psychopath* OR psychos* OR psychot* OR rett OR "rett's" OR retts OR schiz* OR sociopath* OR somati?ation OR somatoform OR (secure WITHIN 1 unit) OR (secure WITHIN 1 units) OR (secure WITHIN 1 hospital*) OR amnesi* or hypomania OR cyclothymia or dysthymia or dementia OR delirium OR hallucinosis OR delusional OR (mood WITHIN 2 disorder*) OR asthenic OR "emotionally labile" OR postencephalitic OR postconcussion* OR (trance WITHIN 1 disorder*) OR (possession WITHIN 1 disorder*) OR obsessional OR "severe stress" OR (adjustment WITHIN 1 disorder*) OR dissociate OR "multiple personality" OR neurasthenia OR (psychological WITHIN 1 disturbance*) OR (psychologically WITHIN 1 disturbed) OR suicid* OR parasuicid*) OR AB=((histrionic WITHIN 1 person*) OR hyperkinetic OR hypomania OR hysteria OR mania* OR manic* OR (narcissistic WITHIN 1 person*) OR (person* WITHIN 1 narcissistic) OR neurasthenia OR neurosis OR neurot* OR (person* WITHIN 1 obsessive) OR (obsessive WITHIN 1 person*) OR oligophreni* OR paranoia OR paranoid OR (person* WITHIN 1 passive-aggressive) OR (passive-aggressive WITHIN 1 person*) OR phobia* OR phobic OR posttraumatic OR psychiatr* OR psychopath* OR psychos* OR psychot* OR rett OR "rett's" OR retts OR schiz* OR sociopath* OR somati?ation OR somatoform OR (secure WITHIN 1 unit) OR (secure WITHIN 1

units) OR (secure WITHIN 1 hospital*) OR amnesi* or hypomania OR cyclothymia or dysthymia or dementia OR delirium OR hallucinosis OR delusional OR (mood WITHIN 2 disorder*) OR asthenic OR "emotionally labile" OR postencephalitic OR postconcussion* OR (trance WITHIN 1 disorder*) OR (possession WITHIN 1 disorder*) OR obsessional OR "severe stress" OR (adjustment WITHIN 1 disorder*) OR dissociate OR "multiple personality" OR neurasthenia OR (psychological WITHIN 1 disturbance*) OR (psychologically WITHIN 1 disturbed) OR suicid* OR parasuicid*)) or(TI=((self WITHIN 1 harm*) OR (self WITHIN 1 injur*) OR comorbid* OR bulimi* OR anorexi* OR neuros* OR OCD OR "psychological stress" OR "psychological distress" OR "mental stress" OR "adjustment disorder" OR "adjustment disorders" OR "mental health" OR "mental healthcare") OR AB=((self WITHIN 1 harm*) OR (self WITHIN 1 injur*) OR comorbid* OR bulimi* OR anorexi* OR neuros* OR OCD OR "psychological stress" OR "psychological distress" OR "mental stress" OR "adjustment disorder" OR "adjustment disorders" OR "mental health" OR "mental healthcare")) or(TI=("mentally ill" OR "obsessive compulsive" OR "panic disorder" OR "panic disorders" OR "pervasive developmental" OR "post traumatic" OR "seasonal affective" OR (affective WITHIN 1 disorder*) OR (avoidant WITHIN 1 personalit*) OR (behavio* problem*) OR (behavio* WITHIN 1 disorder*) OR (conversion WITHIN 1 disorder*) OR (eating WITHIN 1 behavio*) OR (eating WITHIN 1 disorder*) OR (overactive WITHIN 1 disorder*) OR (personality WITHIN 3 disorder*) OR agoraphobia OR Alzheimer* OR (anankastic WITHIN 1 person*) OR (antisocial WITHIN 1 person*) OR anxiety OR anxious OR (person* WITHIN 1 asocial) OR Asperger* OR autism OR autistic OR (person* WITHIN 1 avoidant) OR bipolar* OR (borderline WITHIN 1 personalit*) OR bulimia OR catatonia OR catatonic OR compulsion* OR (compulsive WITHIN 1 person*) OR (conversion WITHIN 1 disorder*) OR cyclothymia OR delusion* OR (dependent WITHIN 1 personalit*) OR depersonali?ation OR depression* OR depressive OR dereali?ation OR disintegrative OR (person* WITHIN 1 dissocial) OR dissociation* OR dissociative OR dysthym* OR fugue OR hallucination* OR hebephreni* OR (person* WITHIN 1 histrionic)) OR AB=("mentally ill" OR "obsessive compulsive" OR "panic disorder" OR "panic disorders" OR "pervasive developmental" OR "post traumatic" OR "seasonal affective" OR (affective WITHIN 1 disorder*) OR (avoidant WITHIN 1 personalit*) OR (behavio* problem*) OR (behavio* WITHIN 1 disorder*) OR (conversion WITHIN 1 disorder*) OR (eating WITHIN 1 behavio*) OR (eating WITHIN 1 disorder*) OR (overactive WITHIN 1 disorder*) OR (personality WITHIN 3 disorder*) OR agoraphobia OR Alzheimer* OR (anankastic WITHIN 1 person*) OR (antisocial WITHIN 1 person*) OR anxiety OR anxious OR (person* WITHIN 1 asocial) OR Asperger* OR autism OR autistic OR (person* WITHIN 1 avoidant) OR bipolar* OR (borderline WITHIN 1 personalit*) OR bulimia OR catatonia OR catatonic OR compulsion* OR (compulsive WITHIN 1 person*) OR (conversion WITHIN 1 disorder*) OR cyclothymia OR delusion* OR (dependent WITHIN 1 personalit*) OR depersonali?ation OR depression* OR depressive OR dereali?ation OR disintegrative OR (person* WITHIN 1 dissocial) OR dissociation* OR dissociative OR dysthym* OR fugue OR hallucination* OR hebephreni* OR (person* WITHIN 1 histrionic)))) and((((TI=("hand-roll" OR handroll* OR "hand-rolls" OR "hand-rolled" OR bidi OR bidis OR beedi OR beedis OR rolie OR rolies OR paan OR gutkha OR snuff OR betel OR cigar OR

cigars) OR AB=("hand-roll" OR handroll* OR "hand-rolls" OR "hand-rolled" OR bidi OR bidis OR beedi OR beedis OR rolie OR rolies OR paan OR gutkha OR snuff OR betel OR cigar OR cigars)) and(TI=(fading OR temporary OR (give* up) OR "giving up" OR cessat* OR withdraw* OR ceas* OR stop* OR schedul* OR quit OR quitt* OR quits OR reduc* OR abstain* OR prevent* OR abstinence OR restrict*) OR AB=(fading OR temporary OR (give* up) OR "giving up" OR cessat* OR withdraw* OR ceas* OR stop* OR schedul* OR quit OR quitt* OR quits OR reduc* OR abstain* OR prevent* OR abstinence OR restrict*))) or(TI=(tobacco WITHIN 1 control) OR (smoking WITHIN 1 control) OR (smoking WITHIN 3 services) OR (smoking WITHIN 3 service) OR (anti WITHIN 1 smoking) OR (anti WITHIN 1 tobacco) OR (control WITHIN 1 tobacco) OR (control WITHIN 1 smoking) OR (smoking WITHIN 1 anti) OR (tobacco WITHIN 1 anti) OR AB=(tobacco WITHIN 1 control) OR (smoking WITHIN 1 control) OR (smoking WITHIN 3 services) OR (smoking WITHIN 3 service) OR (anti WITHIN 1 smoking) OR (anti WITHIN 1 tobacco) OR (control WITHIN 1 tobacco) OR (control WITHIN 1 smoking) OR (smoking WITHIN 1 anti) OR (tobacco WITHIN 1 anti)) or(TI=("temporary abstinence") OR (temporar* WITHIN 1 abstain*) OR (abstain* WITHIN 1 temporar*) OR AB=("temporary abstinence") OR (temporar* WITHIN 1 abstain*) OR (abstain* WITHIN 1 temporar*)) or(TI=("controlled smoking") OR AB=("controlled smoking")) or(TI=((fading OR temporary OR (give* up) OR "giving up" OR cessat* OR withdraw* OR ceas* OR stop* OR schedul* OR quit OR quits OR quitt* OR reduc* OR abstain* OR prevent* OR abstinence OR restrict*) WITHIN 2 (smok* OR tobacco OR cigarette*))) or(AB=((fading OR temporary OR (give* up) OR "giving up" OR cessat* OR withdraw* OR ceas* OR stop* OR schedul* OR quit OR quits OR quitt* OR reduc* OR abstain* OR prevent* OR abstinence OR restrict*) WITHIN 2 (smok* OR tobacco OR cigarette*)))) or(DE="smoking" or DE="tobacco"))

MEDLINE, INCLUDING MEDLINE IN PROCESS

Database host: EBSCO host Date: 30 January 2011

Results: 3732

#	Query
S37	S33 NOT S36 (3732 records)
	Limiters - Date of Publication from: 19850101-20121231
S36	S35 NOT S34
S35	MH ("Animals")
S34	MH ("Humans") AND MH ("Animals")
S33	S16 AND S32
S32	S17 or S18 or S19 or S20 or S21 or S22 or S23 or S24 or S25 or S26 or S27 or S28 or S29
332	or S30 or S31
S31	AB ("mental health" OR "mental healthcare")
S30	TI ("mental health" OR "mental healthcare")
S29	AB (amnesi* or hypomania OR cyclothymia or dysthymia or dementia OR delirium OR hallucinosis OR delusional OR (mood W2 disorder#) OR asthenic OR "emotionally labile" OR postencephalitic OR postconcussion* OR (trance W1 disorder#) OR (possession W1 disorder#) OR obsessional OR "severe stress" OR (adjustment W1 disorder#) OR dissociate OR "multiple personality" OR neurasthenia OR (psychological W1 disturbance#) OR (psychologically W1 disturbed) OR suicid* OR parasuicid* OR (self W1 harm*) OR (self W1 injur*) OR comorbid* OR bulimi* OR anorexi* OR neuros* OR OCD OR "psychological stress" OR "psychological distress" OR "mental stress" OR "adjustment disorder" OR "adjustment disorders")
S28	TI (amnesi* or hypomania OR cyclothymia or dysthymia or dementia OR delirium OR hallucinosis OR delusional OR (mood W2 disorder#) OR asthenic OR "emotionally labile" OR postencephalitic OR postconcussion* OR (trance W1 disorder#) OR (possession W1 disorder#) OR obsessional OR "severe stress" OR (adjustment W1 disorder#) OR dissociate OR "multiple personality" OR neurasthenia OR (psychological W1 disturbance#) OR (psychologically W1 disturbed) OR suicid* OR parasuicid* OR (self W1 harm*) OR (self W1 injur*) OR comorbid* OR bulimi* OR anorexi* OR neuros* OR OCD OR "psychological stress" OR "psychological distress" OR "mental stress" OR "adjustment disorder" OR "adjustment disorders")
S27	AB ("secure unit#" OR "secure hospital#")
S26	TI ("secure unit#" OR "secure hospital#")
S25	AB ("anankastic personalit*" OR "anorexia nervosa" OR "antisocial personalit*" OR "attention deficit disorder#" OR "body dysmorphic" OR "conduct disorder" OR "cyclothymic personalit*" OR "endogenous depression" OR "folie a deux" OR "mental disorder" OR "mental disorders" OR "mental illness" OR "mental illnesses" OR "mental problem" OR "mental problems" OR "mentally ill" OR "obsessive compulsive" OR "panic disorder" OR "panic disorders" OR "pervasive developmental" OR "post traumatic" OR "seasonal affective" OR "affective disorder*" OR "avoidant personalit*" OR "behavio#r disorder*" OR "behavio#r problem*" OR "behavioral disorder#" OR "behavioral disorder#" OR "behavioural disorder#" OR "conversion disorder *" OR "eating behavio#r" OR "eating W1 disorder#" OR "overactive disorder#" OR (personality N3 disorder#) OR agoraphobia OR Alzheimer* OR (anankastic N1 person*) OR (antisocial N1 person*) OR anxiety OR anxious OR (asocial N1 person*) OR Asperger* OR autism OR autistic OR (avoidant N1 person*) OR bipolar* OR "borderline personalit*" OR bulimia OR

S24	catatonia OR catatonic OR compulsion* OR (compulsive N1 person*) OR (conversion W1 disorder*) OR cyclothymia OR delusion* OR (dependent N1 personalit*) OR depersonali?ation OR depression* OR depressive OR dereali?ation OR disintegrative OR (dissocial N1 person*) OR dissociation* OR dissociative OR dysthym* OR fugue OR hallucination* OR hebephreni* OR (histrionic N1 person*) OR hyperkinetic OR hypomania OR hysteria OR mania* OR manic* OR (narcissistic N1 person*) OR neurasthenia OR neurosis OR neurot* OR (obsessive N1 person*) OR oligophreni* OR paranoia OR paranoid OR (passive-aggressive N1 person*) OR phobia* OR phobic OR posttraumatic OR psychiatr* OR psychopath* OR psychos* OR psychot* OR rett OR rett?s OR retts OR schiz* OR sociopath* OR somati?ation OR somatoform) TI ("anankastic personalit*" OR "anorexia nervosa" OR "antisocial personalit*" OR "attention deficit disorder#" OR "body dysmorphic" OR "conduct disorder" OR "cyclothymic personalit*" OR "endogenous depression" OR "folie a deux" OR "mental disorder" OR "mental disorders" OR "mental illness" OR "mental illnesses" OR "mental problem" OR "panic disorders" OR "pervasive developmental" OR "post traumatic" OR "seasonal affective" OR "affective disorder*" OR "avoidant personalit*" OR "behavioral disorder#" OR "behavioral disorder#" OR "behavioral disorder#" OR "behavioral disorder#" OR "conversion disorder *" OR "eating behavio#" OR "eating W1 disorder#" OR "conversion disorder *" OR "eating behavio#" OR "eating W1 disorder#" OR "overactive disorder#" OR (personality N3 disorder#) OR agoraphobia OR Alzheimer* OR (anankastic N1 person*) OR (antisocial N1 person*) OR anxiety OR anxiety OR anxiety OR anxiety OR anxiety OR conversion OR (compulsive N1 person*) OR (conversion W1 disorder*) OR OR objpolar* OR "borderline personalit*" OR bulimia OR catatonia OR catatonic OR compulsion* OR (dependent N1 person*) OR (conversion W1 disorder*) OR depersonali OR depersonali?ation OR depression* OR depersonali?ation OR disintegrative OR (dissocial N1 person*) OR he
	hypomania OR hysteria OR mania* OR manic* OR (narcissistic N1 person*) OR neurasthenia OR neurosis OR neurot* OR (obsessive N1 person*) OR oligophreni* OR paranoia OR paranoid OR (passive-aggressive N1 person*) OR phobia* OR phobic OR posttraumatic OR psychiatr* OR psychopath* OR psychos* OR psychot* OR rett OR rett?s OR retts OR schiz* OR sociopath* OR somati?ation OR somatoform)
S23	MH (("Adjustment Disorders") OR ("Amnesia+") OR ("Attention Deficit and Disruptive Behavior Disorders+") OR ("Binge-Eating Disorder") OR ("Capgras Syndrome") OR ("Child Development Disorders, Pervasive+") OR ("Cognition Disorders+") OR ("Communication Disorders+") OR ("Consciousness Disorders") OR ("Coprophagia") OR ("Delirium") OR ("Dementia+") OR ("Depressive Disorder+") OR ("Developmental Disabilities") OR ("Dyslexia, Acquired+") OR ("Factitious Disorders") OR ("Feeding and Eating Disorders of Childhood+") OR ("Impulse Control Disorders") OR ("Mental Disorders Diagnosed in Childhood") OR ("Motor Skills Disorders") OR ("Munchausen Syndrome") OR ("Neurocirculatory Asthenia") OR ("Obsessive-Compulsive Disorder+") OR ("Pica") OR ("Psychotic Disorders+") OR ("Schizophrenia and Disorders with Psychotic Features") OR ("Schizophrenia+") OR ("Stereotypic Movement Disorder") OR ("Stress Disorders, Traumatic+"))
S22	(MH "Rehabilitation Centers")
S21	(MH "mental health")
S20	(MH "Affective Disorders, Psychotic") OR (MH "Agoraphobia") OR (MH "anankastic personality disorder") OR (MH "Anorexia Nervosa") OR (MH "Antisocial Personality Disorder") OR (MH "Anxiety Disorders") OR (MH "Anxiety") OR (MH "Alzheimer

	disease") OR (MH "Attention Deficit and Disruptive Behavior Disorders") OR (MH "Attention Deficit Disorder with Hyperactivity") OR (MH "avoidant personality disorder") OR (MH "Bipolar Disorder") OR (MH "Body Dysmorphic Disorders") OR (MH "Borderline Personality Disorder") OR (MH "Bulimia Nervosa") OR (MH "Bulimia") OR (MH "Catatonia") OR (MH "Child Behavior Disorders") OR (MH "Community Mental Health Services") OR (MH "Compulsive Behavior") OR (MH "Compulsive Personality Disorder") OR (MH "Conduct Disorder") OR (MH "Conversion Disorder") OR (MH "Cyclothymic Disorder") OR (MH "Delirium, Dementia, Amnestic, Cognitive Disorders") OR (MH "Delusions") OR (MH "Dependency (Psychology)") OR (MH "Dependent Personality Disorder") OR (MH "Depersonalization") OR (MH "Depression") OR (MH "Depressive Disorder, Major") OR (MH "Dissociative Disorders") OR (MH "Dysthymic Disorder") OR (MH "Eating Disorders") OR (MH "Feeding Behavior") OR (MH "Hallucinations") OR (MH "histrionic
	personality disorder") OR (MH "Hysteria") OR (MH "Mental Disorders") OR (MH "Mental health services") OR (MH "Mental illness") OR (MH "Mood Disorders") OR (MH "Multiple Personality Disorder") OR (MH "narcissistic personality disorder") OR (MH "Neurasthenia") OR (MH "Neurotic Disorders") OR (MH "Obsessive Behavior") OR
	(MH "obsessive compulsive personality disorder") OR (MH "Obsessive-Compulsive Disorder") OR (MH "Panic Disorder") OR (MH "Panic") OR (MH "Paranoid Disorders") OR (MH "Paranoid Personality Disorder") OR (MH "passive-aggressive personality disorder") OR (MH "Personality Disorders") OR (MH "Phobic Disorders") OR (MH "Psychiatry+")OR (MH "Psychophysiologic Disorders") OR (MH "Psychotic Disorders") OR (MH "Rett Syndrome") OR (MH "Schizoid Personality Disorder") OR (MH "Schizophrenia, Catatonic") OR (MH "Schizophrenia,
	Childhood") OR (MH "Schizophrenia, Disorganized") OR (MH "Schizophrenia, Paranoid") OR (MH "Schizotypal Personality Disorder") OR (MH "Shared Paranoid Disorder") OR (MH "Social Behavior Disorders") OR (MH "Somatoform Disorders") OR (MH "Stress Disorders, Post-Traumatic")
S19	(MH "Psychiatric Department, Hospital") OR (MH "Hospitals, Psychiatric") OR (MH "Psychiatric Nursing")
S18	(MH "Mentally III Persons")
S17	(MH "Mental Health Services") OR (MH "Community Mental Health Services") OR (MH
	"Emergency Services, Psychiatric") OR (MH "Social Work, Psychiatric")
S16 S15	S1 or S2 or S3 or S8 or S9 or S10 or S11 or S12 or S13 or S14 or S15 TI ((fading OR temporary OR "give# up" OR "giving up" OR cessat* OR withdraw* OR ceas* OR stop* OR schedul* OR quit* OR reduc* OR abstain* OR prevent* OR abstinence OR restrict*) N2 (smok* OR tobacco OR cigarette#))
S14	AB ((fading OR temporary OR "give# up" OR "giving up" OR cessat* OR withdraw* OR ceas* OR stop* OR schedul* OR quit* OR reduc* OR abstain* OR prevent* OR abstinence OR restrict*) N2 (smok* OR tobacco OR cigarette#))
S13	TI ("Controlled smoking") OR AB ("Controlled smoking")
S12	(S5 AND S7) OR (S6 AND S4)
S11	AB (temporary abstinence OR (temporar* N1 abstain*))
S10	TI (temporary abstinence OR (temporar* N1 abstain*))
S9	AB ((tobacco N1 control) OR (smoking N1 control) OR (smoking N3 services) OR (smoking N3 service) OR (anti N1 smoking) OR (anti N1 tobacco))
S8	TI ((tobacco N1 control) OR (smoking N1 control) OR (smoking N3 services) OR (smoking N3 service) OR (anti N1 smoking) OR (anti N1 tobacco))
S7	AB (fading OR temporary OR "give# up" OR "giving up" OR cessat* OR withdraw* OR ceas* OR stop* OR schedul* OR quit* OR reduc* OR abstain* OR prevent* OR

	abstinence OR restrict*)
S6	TI (fading OR temporary OR "give# up" OR "giving up" OR cessat* OR withdraw* OR ceas* OR stop* OR schedul* OR quit* OR reduc* OR abstain* OR prevent* OR
	abstinence OR restrict*)
S5	AB ("hand-roll" OR handroll* OR "hand-rolls" OR "hand-rolled" OR bidi OR bidis OR beedi OR beedis OR rolie OR rolies OR paan OR gutkha OR snuff OR betel OR cigar OR
	cigars)
C A	TI ("hand-roll" OR handroll* OR "hand-rolls" OR "hand-rolled" OR bidi OR bidis OR
S4	beedi OR beedis OR rolie OR rolies OR paan OR gutkha OR snuff OR betel OR cigar OR cigars)
S3	(MH "Smoking/PC")
S2	(MH "Smoking Cessation")
S1	(MH "Tobacco Use Cessation+")

PSYCINFO

Database host: EBSCO host

Database coverage dates: 1887-current

Search date: 31 January 2011

Results: 2077

#	Query
S26	S15 AND S25 (2077 records) Limiters - Publication Year from: 1985-2012;
320	Population Group: Human
S25	S16 or S17 or S18 or S19 or S20 or S21 or S22 or S23 or S24
S25	DE "Acrophobia" OR DE "Acute Psychosis" OR DE "Acute Stress Disorder" OR DE "Adjustment Disorders" OR DE "Adolescent Psychiatry" OR DE "Affective Disorders" OR DE "Affective Psychosis" OR DE "Agoraphobia" OR DE "AlDS Dementia Complex" OR DE "Alcoholic Hallucinosis" OR DE "Alcoholic Psychosis" OR DE "Alexithymia" OR DE "Alcoholic Hallucinosis" OR DE "Alcoholic Psychosis" OR DE "Alexithymia" OR DE "Alexithemer's Disease" OR DE "Amnesia" OR DE "Annecephaly" OR DE "Anorexia Nervosa" OR DE "Anterograde Amnesia" OR DE "Antisocial Personality Disorder" OR DE "Anxiety Disorders" OR DE "Antisety" OR DE "Aphasia" OR DE "Aspergers Syndrome" OR DE "Athetosis" OR DE "Attempted Suicide" OR DE "Aspergers Syndrome" OR DE "Athetosis" OR DE "Attention Deficit Disorder with Hyperactivity" OR DE "Attention Deficit Disorder with Hyperactivity" OR DE "Attention Deficit Disorder With Hyperactivity" OR DE "Autistic Thinking" OR DE "Avoidant Personality Disorder" OR DE "Balint's Syndrome" OR DE "Behavior Disorders" OR DE "Binge Eating Disorder" OR DE "Biological Psychiatry" OR DE "Bipolar Disorder" OR DE "Body Image Disturbances" OR DE "Body Dysmorphic Disorder" OR DE "Body Image Disturbances" OR DE "Body Dysmorphic Disorder" OR DE "Borderline States" OR DE "Brain Disorders" OR DE "Bulmia" OR DE "Castration Anxiety" OR DE "Catatonia" OR DE "Catato

S23 S22

S21

"Geriatric Psychiatry" OR DE "Global Amnesia" OR DE "Hallucinations" OR DE
"Hallucinosis" OR DE "Histrionic Personality Disorder" OR DE "Hydrocephalus" OR
DE "Hyperkinesis" OR DE "Hyperphagia" OR DE "Hypnagogic Hallucinations" OR
DE "Hypochondriasis" OR DE "Hypomania" OR DE "Hysteria" OR DE "Hysteria" OR
DE "Hysterical Paralysis" OR DE "Hysterical Vision Disturbances" OR DE "Impulse
Control Disorders" OR DE "Institutional Release" OR DE "Intracranial Abscesses"
OR DE "Judgment Disturbances" OR DE "Kleine Levin Syndrome" OR DE "Kluver
Bucy Syndrome" OR DE "Koro" OR DE "Korsakoffs Psychosis" OR DE
"Leukoencephalopathy" OR DE "Lysergic Acid Diethylamide" OR DE "Magical
Thinking" OR DE "Major Depression" OR DE "Mania" OR DE "Memory Disorders"
OR DE "Mental Disorders" OR DE "Mental Health Personnel" OR DE "Mental
Health Programs" OR DE "Mental Health Services" OR DE "Mental Health" OR DE
"Microcephaly" OR DE "Munchausen Syndrome" OR DE "Narcissistic Personality
Disorder" OR DE "Neurasthenia" OR DE "Neurodermatitis" OR DE
"Neuropsychiatry" OR DE "Neurosis" OR DE "Obsessions" OR DE "Obsessive
Compulsive Disorder" OR DE "Obsessive Compulsive Personality Disorder" OR DE
"Occupational Neurosis" OR DE "Ophidiophobia" OR DE "Organic Brain
Syndromes" OR DE "Orthopsychiatry" OR DE "Outpatient Commitment" OR DE
"Panic Disorder" OR DE "Panic" OR DE "Paranoia (Psychosis)" OR DE "Paranoia"
OR DE "Paranoid Personality Disorder" OR DE "Paranoid Schizophrenia" OR DE
"Passive Aggressive Personality Disorder" OR DE "Personality Disorders" OR DE
"Pervasive Developmental Disorders" OR DE "Phantom Limbs" OR DE "Phobias"
OR DE "Pica" OR DE "Postpartum Psychosis" OR DE "Posttraumatic Stress
Disorder" OR DE "Presenile Dementia" OR DE "Pseudocyesis" OR DE
"Pseudodementia" OR DE "Psychiatric Aides" OR DE "Psychiatric Clinics" OR DE
"Psychiatric Hospital Admission" OR DE "Psychiatric Hospital Discharge" OR DE
"Psychiatric Hospital Programs" OR DE "Psychiatric Hospital Readmission" OR DE
"Psychiatric Hospital Staff" OR DE "Psychiatric Hospitalization" OR DE "Psychiatric
Hospitals" OR DE "Psychiatric Nurses" OR DE "Psychiatric Patients" OR DE
"Psychiatric Social Workers" OR DE "Psychiatric Symptoms" OR DE "Psychiatrists"
OR DE "Psychiatry" OR DE "Psychological Stress" OR DE "Psychosis" OR DE
"Psychosocial Rehabilitation" OR DE "Purging (Eating Disorders)" OR DE "Reactive
Psychosis" OR DE "Retrograde Amnesia" OR DE "Rett Syndrome" OR DE "Rett
Syndrome" OR DE "Schizoaffective Disorder" OR DE "Schizoid Personality
Disorder" OR DE "Schizophrenia" OR DE "Schizophrenogenic Family" OR DE
"Schizotypal Personality Disorder" OR DE "School Phobia" OR DE "Seasonal
Affective Disorder" OR DE "Self Mutilation" OR DE "Semantic Dementia" OR DE
"Senile Dementia" OR DE "Senile Psychosis" OR DE "Separation Anxiety" OR DE
"Social Phobia" OR DE "Social Psychiatry" OR DE "Somatization Disorder" OR DE
"Somatization" OR DE "Somatoform Disorders" OR DE "Somatoform Pain
Disorder" OR DE "Suicide Prevention Centers" OR DE "Tay Sachs Disease" OR DE
"Thought Disturbances" OR DE "Toxic Psychoses" OR DE "Transcultural Psychiatry"
OR DE "Traumatic Neurosis" OR DE "Vascular Dementia" OR DE "Wernicke's
Syndrome"
AB ("mental health" OR "mental healthcare")
TI ("mental health" OR "mental healthcare")
AB (amnesi* or hypomania OR cyclothymia or dysthymia or dementia OR delirium
OR hallucinosis OR delusional OR (mood W2 disorder#) OR asthenic OR
"emotionally labile" OR postencephalitic OR postconcussion* OR (trance W1
disorder#) OR (possession W1 disorder#) OR obsessional OR "severe stress" OR
(adjustment W1 disorder#) OR dissociate OR "multiple personality" OR
40

	neurasthenia OR (psychological W1 disturbance#) OR (psychologically W1 disturbed) OR suicid* OR parasuicid* OR (self W1 harm*) OR (self W1 injur*) OR comorbid* OR bulimi* OR anorexi* OR neuros* OR OCD OR "psychological stress" OR "psychological distress" OR "mental stress" OR "adjustment disorder" OR "adjustment disorders")
S20	TI (amnesi* or hypomania OR cyclothymia or dysthymia or dementia OR delirium OR hallucinosis OR delusional OR (mood W2 disorder#) OR asthenic OR "emotionally labile" OR postencephalitic OR postconcussion* OR (trance W1 disorder#) OR (possession W1 disorder#) OR obsessional OR "severe stress" OR (adjustment W1 disorder#) OR dissociate OR "multiple personality" OR neurasthenia OR (psychological W1 disturbance#) OR (psychologically W1 disturbed) OR suicid* OR parasuicid* OR (self W1 harm*) OR (self W1 injur*) OR comorbid* OR bulimi* OR anorexi* OR neuros* OR OCD OR "psychological stress" OR "psychological distress" OR "mental stress" OR "adjustment disorder" OR "adjustment disorders")
S19	AB ("secure unit#" OR "secure hospital#")
S18	TI ("secure unit#" OR "secure hospital#")
S17	AB ("anankastic personalit*" OR "anorexia nervosa" OR "antisocial personalit*" OR "attention deficit disorder#" OR "body dysmorphic" OR "conduct disorder" OR "cyclothymic personalit*" OR "endogenous depression" OR "folie a deux" OR "mental disorder" OR "mental disorders" OR "mental illnesses" OR "mental illnesses" OR "mental problem" OR "mental problems" OR "mentally ill" OR "obsessive compulsive" OR "panic disorder" OR "panic disorders" OR "pervasive developmental" OR "post traumatic" OR "seasonal affective" OR "affective disorder*" OR "avoidant personalit*" OR "behavio#r disorder*" OR "behavio#r problem*" OR "behavioral disorder#" OR "behavio#r DR "behavioral disorder#" OR "conversion disorder "OR "eating behavio#r" OR "eating W1 disorder#" OR "overactive disorder#" OR (personality N3 disorder#) OR agoraphobia OR Alzheimer* OR (anankastic N1 person*) OR (antisocial N1 person*) OR anxiety OR anxious OR (asocial N1 person*) OR Asperger* OR autism OR autistic OR (avoidant N1 person*) OR bipolar* OR "borderline personalit*" OR bulimia OR catatonia OR catatonic OR compulsion* OR (compulsive N1 person*) OR (conversion W1 disorder*) OR cyclothymia OR delusion* OR (dependent N1 personalit*) OR depersonali?ation OR depression* OR depressive OR dereali?ation OR disintegrative OR (dissocial N1 person*) OR hebephreni* OR (histrionic N1 person*) OR hyperkinetic OR hypomania OR hysteria OR mania* OR manic* OR (narcissistic N1 person*) OR neurasthenia OR neurosis OR neurot* OR (obsessive N1 person*) OR phobia* OR phobic OR posttraumatic OR psychiatr* OR psychopath* OR psychos* OR psychot* OR rett OR rett?s OR retts OR schiz* OR sociopath* OR somati?ation OR somatoform)
S16	TI ("anankastic personalit*" OR "anorexia nervosa" OR "antisocial personalit*" OR "attention deficit disorder#" OR "body dysmorphic" OR "conduct disorder" OR "cyclothymic personalit*" OR "endogenous depression" OR "folie a deux" OR "mental disorder" OR "mental disorders" OR "mental illness" OR "mental illnesses" OR "mental problem" OR "mental problems" OR "mentally ill" OR "obsessive compulsive" OR "panic disorder" OR "panic disorders" OR "pervasive developmental" OR "post traumatic" OR "seasonal affective" OR "affective disorder*" OR "avoidant personalit*" OR "behavio#r disorder*" OR "behavio#r

	problem*" OR "behavioral disorder#" OR "behavioural disorder#" OR "conversion disorder *" OR "eating behavio#r" OR "eating W1 disorder#" OR "overactive disorder#" OR (personality N3 disorder#) OR agoraphobia OR Alzheimer* OR (anankastic N1 person*) OR (antisocial N1 person*) OR anxiety OR anxious OR (asocial N1 person*) OR Asperger* OR autism OR autistic OR (avoidant N1 person*) OR bipolar* OR "borderline personalit*" OR bulimia OR catatonia OR catatonic OR compulsion* OR (compulsive N1 person*) OR (conversion W1 disorder*) OR cyclothymia OR delusion* OR (dependent N1 personalit*) OR depersonali?ation OR depression* OR depressive OR dereali?ation OR disintegrative OR (dissocial N1 person*) OR dissociation* OR dissociative OR dysthym* OR fugue OR hallucination* OR hebephreni* OR (histrionic N1 person*) OR hyperkinetic OR hypomania OR hysteria OR mania* OR manic* OR (narcissistic N1 person*) OR neurasthenia OR neurosis OR neurot* OR (obsessive N1 person*) OR oligophreni* OR paranoia OR paranoid OR (passive-aggressive N1 person*) OR phobia* OR phobic OR posttraumatic OR psychiatr* OR psychopath* OR somati?ation OR somatoform)
S15	S1 or S8 or S9 or S10 or S11 or S12 or S13 or S14
S14	TI ((fading OR temporary OR "give# up" OR "giving up" OR cessat* OR withdraw* OR ceas* OR stop* OR schedul* OR quit# OR quitt* OR reduc* OR abstain* OR prevent* OR abstinence OR restrict*) N2 (smok* OR tobacco OR cigarette#))
S13	AB ((fading OR temporary OR "give# up" OR "giving up" OR cessat* OR withdraw* OR ceas* OR stop* OR schedul* OR quit# OR quitt* OR reduc* OR abstain* OR prevent* OR abstinence OR restrict*) N2 (smok* OR tobacco OR cigarette#))
S12	
S12	TI ("Controlled smoking") OR AB ("Controlled smoking")
S11	AB ("temporary abstinence" OR (temporar* N1 abstain*))
S9	TI ("temporary abstinence" OR (temporar* N1 abstain*)) AB ((tobacco N1 control) OR (smoking N1 control) OR (smoking N3 services) OR (smoking N3 service) OR (anti N1 smoking) OR (anti N1 tobacco))
S8	TI ((tobacco N1 control) OR (smoking N1 control) OR (smoking N3 services) OR (smoking N3 service) OR (anti N1 smoking) OR (anti N1 tobacco))
S7	S3 and S5
S6	S2 and S4
S5	AB (fading OR temporary OR "give# up" OR "giving up" OR cessat* OR withdraw* OR ceas* OR stop* OR schedul* OR quits OR quitt* OR quit OR reduc* OR abstain* OR prevent* OR abstinence OR restrict*)
S4	TI (fading OR temporary OR "give# up" OR "giving up" OR cessat* OR withdraw* OR ceas* OR stop* OR schedul* OR quits OR quitt* OR quit OR reduc* OR abstain* OR prevent* OR abstinence OR restrict*)
S3	AB ("hand-roll" OR handroll* OR "hand-rolls" OR "hand-rolled" OR bidi OR bidis OR beedi OR beedis OR rolie OR rolies OR paan OR gutkha OR snuff OR betel OR cigar OR cigars)
S2	TI ("hand-roll" OR handroll* OR "hand-rolls" OR "hand-rolled" OR bidi OR bidis OR beedi OR beedis OR rolie OR rolies OR paan OR gutkha OR snuff OR betel OR cigar OR cigars)
S1	DE "Smoking Cessation"

SOCIOLOGICAL ABSTRACTS

Database platform: CSA Illumina
Database coverage dates: 1952-current

Date: 31/1/2012 No. of records 191 Date limit 1985-2012

Query: (((TI=("hand-roll" OR handroll* OR "hand-rolls" OR "hand-rolled" OR bidi OR bidis OR beedi OR beedis OR rolie OR rolies OR paan OR gutkha OR snuff OR betel OR cigar OR cigars) OR AB=("hand-roll" OR handroll* OR "hand-rolls" OR "hand-rolled" OR bidi OR bidis OR beedi OR beedis OR rolie OR rolies OR paan OR gutkha OR snuff OR betel OR cigar OR cigars)) and(TI=(fading OR temporary OR (give* up) OR "giving up" OR cessat* OR withdraw* OR ceas* OR stop* OR schedul* OR quit OR quitt* OR quits OR reduc* OR abstain* OR prevent* OR abstinence OR restrict*) OR AB=(fading OR temporary OR (give* up) OR "giving up" OR cessat* OR withdraw* OR ceas* OR stop* OR schedul* OR quit OR quitt* OR quits OR reduc* OR abstain* OR prevent* OR abstinence OR restrict*))) or(TI=(tobacco WITHIN 1 control) OR (smoking WITHIN 1 control) OR (smoking WITHIN 3 services) OR (smoking WITHIN 3 service) OR (anti WITHIN 1 smoking) OR (anti WITHIN 1 tobacco) OR (control WITHIN 1 tobacco) OR (control WITHIN 1 smoking) OR (smoking WITHIN 1 anti) OR (tobacco WITHIN 1 anti) OR AB=(tobacco WITHIN 1 control) OR (smoking WITHIN 1 control) OR (smoking WITHIN 3 services) OR (smoking WITHIN 3 service) OR (anti WITHIN 1 smoking) OR (anti WITHIN 1 tobacco) OR (control WITHIN 1 tobacco) OR (control WITHIN 1 smoking) OR (smoking WITHIN 1 anti) OR (tobacco WITHIN 1 anti)) or(TI=("temporary abstinence") OR (temporar* WITHIN 1 abstain*) OR (abstain* WITHIN 1 temporar*) OR AB=("temporary abstinence") OR (temporar* WITHIN 1 abstain*) OR (abstain* WITHIN 1 temporar*)) or(TI=("controlled smoking") OR AB=("controlled smoking")) or(TI=((fading OR temporary OR (give* up) OR "giving up" OR cessat* OR withdraw* OR ceas* OR stop* OR schedul* OR quit OR quits OR quitt* OR reduc* OR abstain* OR prevent* OR abstinence OR restrict*) WITHIN 2 (smok* OR tobacco OR cigarette*))) or(AB=((fading OR temporary OR (give* up) OR "giving up" OR cessat* OR withdraw* OR ceas* OR stop* OR schedul* OR quit OR quits OR quitt* OR reduc* OR abstain* OR prevent* OR abstinence OR restrict*) WITHIN 2 (smok* OR tobacco OR cigarette*))) or(DE=("smoking"))) and((TI=((anankastic WITHIN 1 personalit*) OR "anorexia nervosa" OR (antisocial WITHIN 1 personalit*) OR ("attention deficit" WITHIN 1 disorder*) OR "body dysmorphic" OR "conduct disorder" OR "conduct disorders" OR (cyclothymic WITHIN 1 personalit*) OR "endogenous depression" OR "folie a deux" OR "mental disorder" OR "mental disorders" OR "mental illness" OR "mental illnesses" OR "mental problem" OR "mental problems") OR AB=((anankastic WITHIN 1 personalit*) OR "anorexia nervosa" OR (antisocial WITHIN 1 personalit*) OR ("attention deficit" WITHIN 1 disorder*) OR "body dysmorphic" OR "conduct disorder" OR "conduct disorders" OR (cyclothymic WITHIN 1 personalit*) OR "endogenous depression" OR "folie a deux" OR "mental disorder" OR "mental disorders" OR "mental illness" OR "mental illnesses" OR "mental problem" OR "mental problems")) or(TI=("mentally ill" OR

"obsessive compulsive" OR "panic disorder" OR "panic disorders" OR "pervasive developmental" OR "post traumatic" OR "seasonal affective" OR (affective WITHIN 1 disorder*) OR (avoidant WITHIN 1 personalit*) OR (behavio* problem*) OR (behavio* WITHIN 1 disorder*) OR (conversion WITHIN 1 disorder*) OR (eating WITHIN 1 behavio*) OR (eating WITHIN 1 disorder*) OR (overactive WITHIN 1 disorder*) OR (personality WITHIN 3 disorder*) OR agoraphobia OR Alzheimer* OR (anankastic WITHIN 1 person*) OR (antisocial WITHIN 1 person*) OR anxiety OR anxious OR (person* WITHIN 1 asocial) OR Asperger* OR autism OR autistic OR (person* WITHIN 1 avoidant) OR bipolar* OR (borderline WITHIN 1 personalit*) OR bulimia OR catatonia OR catatonic OR compulsion* OR (compulsive WITHIN 1 person*) OR (conversion WITHIN 1 disorder\$) OR cyclothymia OR delusion* OR (dependent WITHIN 1 personalit*) OR depersonali?ation OR depression* OR depressive OR dereali?ation OR disintegrative OR (person* WITHIN 1 dissocial) OR dissociation* OR dissociative OR dysthym* OR fugue OR hallucination* OR hebephreni* OR (person* WITHIN 1 histrionic)) OR AB=("mentally ill" OR "obsessive compulsive" OR "panic disorder" OR "panic disorders" OR "pervasive developmental" OR "post traumatic" OR "seasonal affective" OR (affective WITHIN 1 disorder*) OR (avoidant WITHIN 1 personalit*) OR (behavio* problem*) OR (behavio* WITHIN 1 disorder*) OR (conversion WITHIN 1 disorder*) OR (eating WITHIN 1 behavio*) OR (eating WITHIN 1 disorder*) OR (overactive WITHIN 1 disorder*) OR (personality WITHIN 3 disorder*) OR agoraphobia OR Alzheimer* OR (anankastic WITHIN 1 person*) OR (antisocial WITHIN 1 person*) OR anxiety OR anxious OR (person* WITHIN 1 asocial) OR Asperger* OR autism OR autistic OR (person* WITHIN 1 avoidant) OR bipolar* OR (borderline WITHIN 1 personalit*) OR bulimia OR catatonia OR catatonic OR compulsion* OR (compulsive WITHIN 1 person*) OR (conversion WITHIN 1 disorder\$) OR cyclothymia OR delusion* OR (dependent WITHIN 1 personalit*) OR depersonali?ation OR depression* OR depressive OR dereali?ation OR disintegrative OR (person* WITHIN 1 dissocial) OR dissociation* OR dissociative OR dysthym* OR fugue OR hallucination* OR hebephreni* OR (person* WITHIN 1 histrionic))) or(TI=((histrionic WITHIN 1 person*) OR hyperkinetic OR hypomania OR hysteria OR mania* OR manic* OR (narcissistic WITHIN 1 person*) OR (person* WITHIN 1 narcissistic) OR neurasthenia OR neurosis OR neurot* OR (person* WITHIN 1 obsessive) OR (obsessive WITHIN 1 person*) OR oligophreni* OR paranoia OR paranoid OR (person* WITHIN 1 passive-aggressive) OR (passive-aggressive WITHIN 1 person*) OR phobia* OR phobic OR posttraumatic OR psychiatr* OR psychopath* OR psychos* OR psychot* OR rett OR "rett's" OR retts OR schiz* OR sociopath* OR somati?ation OR somatoform OR (secure WITHIN 1 unit) OR (secure WITHIN 1 units) OR (secure WITHIN 1 hospital*) OR amnesi* or hypomania OR cyclothymia or dysthymia or dementia OR delirium OR hallucinosis OR delusional OR (mood WITHIN 2 disorder*) OR asthenic OR "emotionally labile" OR postencephalitic OR postconcussion* OR (trance WITHIN 1 disorder*) OR (possession WITHIN 1 disorder*) OR obsessional OR "severe stress" OR (adjustment WITHIN 1 disorder*) OR dissociate OR "multiple personality" OR neurasthenia OR (psychological WITHIN 1 disturbance*) OR (psychologically WITHIN 1 disturbed) OR suicid* OR parasuicid*) OR AB=((histrionic WITHIN 1 person*) OR hyperkinetic OR hypomania OR hysteria OR mania* OR manic* OR (narcissistic WITHIN 1 person*) OR (person* WITHIN 1 narcissistic) OR neurasthenia OR neurosis

OR neurot* OR (person* WITHIN 1 obsessive) OR (obsessive WITHIN 1 person*) OR oligophreni* OR paranoia OR paranoid OR (person* WITHIN 1 passive-aggressive) OR (passive-aggressive WITHIN 1 person*) OR phobia* OR phobic OR posttraumatic OR psychiatr* OR psychopath* OR psychos* OR psychot* OR rett OR "rett's" OR retts OR schiz* OR sociopath* OR somati?ation OR somatoform OR (secure WITHIN 1 unit) OR (secure WITHIN 1 units) OR (secure WITHIN 1 hospital*) OR amnesi* or hypomania OR cyclothymia or dysthymia or dementia OR delirium OR hallucinosis OR delusional OR (mood WITHIN 2 disorder*) OR asthenic OR "emotionally labile" OR postencephalitic OR postconcussion* OR (trance WITHIN 1 disorder*) OR (possession WITHIN 1 disorder*) OR obsessional OR "severe stress" OR (adjustment WITHIN 1 disorder*) OR dissociate OR "multiple personality" OR neurasthenia OR (psychological WITHIN 1 disturbance*) OR (psychologically WITHIN 1 disturbed) OR suicid* OR parasuicid*)) or(TI=((self WITHIN 1 harm*) OR (self WITHIN 1 injur*) OR comorbid* OR bulimi* OR anorexi* OR neuros* OR OCD OR "psychological stress" OR "psychological distress" OR "mental stress" OR "adjustment disorder" OR "adjustment disorders" OR "mental health" OR "mental healthcare") OR AB=((self WITHIN 1 harm*) OR (self WITHIN 1 injur*) OR comorbid* OR bulimi* OR anorexi* OR neuros* OR OCD OR "psychological stress" OR "psychological distress" OR "mental stress" OR "adjustment disorder" OR "adjustment disorders" OR "mental health" OR "mental healthcare")) or(TI=("mentally ill" OR "obsessive compulsive" OR "panic disorder" OR "panic disorders" OR "pervasive developmental" OR "post traumatic" OR "seasonal affective" OR (affective WITHIN 1 disorder*) OR (avoidant WITHIN 1 personalit*) OR (behavio* problem*) OR (behavio* WITHIN 1 disorder*) OR (conversion WITHIN 1 disorder*) OR (eating WITHIN 1 behavio*) OR (eating WITHIN 1 disorder*) OR (overactive WITHIN 1 disorder*) OR (personality WITHIN 3 disorder*) OR agoraphobia OR Alzheimer* OR (anankastic WITHIN 1 person*) OR (antisocial WITHIN 1 person*) OR anxiety OR anxious OR (person* WITHIN 1 asocial) OR Asperger* OR autism OR autistic OR (person* WITHIN 1 avoidant) OR bipolar* OR (borderline WITHIN 1 personalit*) OR bulimia OR catatonia OR catatonic OR compulsion* OR (compulsive WITHIN 1 person*) OR (conversion WITHIN 1 disorder*) OR cyclothymia OR delusion* OR (dependent WITHIN 1 personalit*) OR depersonali?ation OR depression* OR depressive OR dereali?ation OR disintegrative OR (person* WITHIN 1 dissocial) OR dissociation* OR dissociative OR dysthym* OR fugue OR hallucination* OR hebephreni* OR (person* WITHIN 1 histrionic)) OR AB=("mentally ill" OR "obsessive compulsive" OR "panic disorder" OR "panic disorders" OR "pervasive developmental" OR "post traumatic" OR "seasonal affective" OR (affective WITHIN 1 disorder*) OR (avoidant WITHIN 1 personalit*) OR (behavio* problem*) OR (behavio* WITHIN 1 disorder*) OR (conversion WITHIN 1 disorder*) OR (eating WITHIN 1 behavio*) OR (eating WITHIN 1 disorder*) OR (overactive WITHIN 1 disorder*) OR (personality WITHIN 3 disorder*) OR agoraphobia OR Alzheimer* OR (anankastic WITHIN 1 person*) OR (antisocial WITHIN 1 person*) OR anxiety OR anxious OR (person* WITHIN 1 asocial) OR Asperger* OR autism OR autistic OR (person* WITHIN 1 avoidant) OR bipolar* OR (borderline WITHIN 1 personalit*) OR bulimia OR catatonia OR catatonic OR compulsion* OR (compulsive WITHIN 1 person*) OR (conversion WITHIN 1 disorder*) OR cyclothymia OR delusion* OR (dependent

WITHIN 1 personalit*) OR depersonali?ation OR depression* OR depressive OR dereali?ation OR disintegrative OR (person* WITHIN 1 dissocial) OR dissociation* OR dissociative OR dysthym* OR fugue OR hallucination* OR hebephreni* OR (person* WITHIN 1 histrionic))) or(DE=("affective illness" or "anorexia nervosa" or "anxiety" or "attention deficit disorder" or "autism" or "bulimia" or "community mental health" or "community mental health centers" or "comorbidity" or "compulsivity" or "defense mechanisms" or "deinstitutionalization" or "depersonalization" or "depression psychology" or "eating disorders" or "emotionally disturbed" or "hysteria" or "mental health" or "mental health services" or "mental hospitals" or "mental illness" or "mental patients" or "narcissism" or "neurosis" or "neuroticism" or "paranoia" or "personality disorders" or "phobias" or "posttraumatic stress disorder" or "psychiatry" or "psychosis" or "schizophrenia" or "senility" or "sociopathic personality")))

SOCIAL POLICY AND PRACTICE

Database host: OVID

Date searched: 10/2/2012, issue 201201

Number of records: 273

- 1 (hospital or hospitals).af. (14403)
- 2 (mental* or Psychiatr* or disorder or disorders or schiz* or Rett or Retts or hysteria or hallucin* or dysthymi* or dissociativ* or depression or depressive or dependency or delusion* or dementia* or cyclothymic or delirium or rehabilitation or affective or psychot* or pyschos* or anorexi* or anankastic* or anxiety or anxious or alzheimer* or "attention deficit" or avoidant or bipolar or dysmorphi* or (borderline adj1 personalit*) or bulimi* or catatoni* or "child behavior" or "child behaviour" or compulsive or pica or munchausen or "impulse control" or asthenia or "stereotypic movement" or dyslexi* or "binge eating" or capgras or "developmental disabilities" or "developmental disability" or "child development" or factitious or somatoform or somatic* or sociopath* or posttraumatic or "post traumatic" or phobic or phobia* or "passive aggressive" or paranoid or paranoia or oligophreni* or obsessive or antisocial).af. (89985)
- 3 ("folie a deux" or panic or avoidant or "behavior problem*" or "behaviour problem*" or asperger* or autism or autistic or compulsion* or dereali?ation or depersonali?ation or disintegrative or dissocial or dissociat* or fugue or hebephreni* or histrionic or hyperkinetic or hypomania or mania* or manic* or narcissis* or neurasthenia or neurosis or neurot* or oligophreni*).af. (9412)
- 4 "secure unit* ".af. (718)
- 5 (amensi* or hypomania or cyclomania or dysthymia or asthenic or "emotionally labile" or trance or postencephalitic or postconcussion or possession or obsessional or adjustment or dissociate or "multiple personal*" or (pyschological* adj disturb*) or suicid* or parasuicid* or "self harm*" or "self injur*" or comorbid* or neuros* or OCD or "pyschological stress" or "psychological distress" or adjustment).af. (8779)
- 6 1 or 2 or 3 or 4 or 5 (104831)
- 7 (fading or temporary or "give up" or "gives up" or "given up" or "giving up" or cessat* or withdraw* or ceas* or stop* or schedul* or quit* or reduc* or abstain* or prevent* or abstinence or restrict*).ab,de,ti. (47600)
- 8 ("controlled smoking" or "tobacco control" or "smoking control" or (smoking adj3 service*) or "anti smoking" or "anti tobacco" or "temporary abstinence" or (temporar* adj abstain*)).ab,de,ti. (179)
- 9 "cigar*".ab,de,ti. (333)
- 10 smoking.ab,de,ti. (2436)
- 11 tobacco.ab,de,ti. (790)
- 12 9 or 10 or 11 (2698)
- 13 7 and 12 (970)
- 14 8 or 13 (1038)
- 15 6 and 14 (275)
- 16 ((mental adj health*) or mentally or (mental* adj ill*) or (mental adj problem*) or (mental adj disorder*) or Psychiatr* or disorder or disorders or schiz* or Rett or Retts or hysteria or hallucin* or dysthymi* or dissociativ* or depression or depressive or dependency or delusion* or dementia* or cyclothymic or delirium or rehabilitation or affective or psychot* or pyschos* or anorexi* or anankastic* or anxiety or anxious or alzheimer* or "attention deficit" or avoidant or bipolar or dysmorphi* or (borderline adj1 personalit*) or bulimi* or catatoni* or "child behavior" or "child behaviour" or compulsive or pica or munchausen or "impulse control" or asthenia or "stereotypic movement" or dyslexi* or "binge eating" or capgras or "developmental disabilities" or

"developmental disability" or "child development" or factitious or somatoform or somatic* or sociopath* or posttraumatic or "post traumatic" or phobic or phobia* or "passive aggressive" or paranoid or paranoia or oligophreni* or obsessive or antisocial).af,ab,ti. (86975)

- 17 1 or 3 or 4 or 5 or 16 (102186)
- 18 14 and 17 (273)

SOCIAL SCIENCE CITATION INDEX AND CONFERENCE PROCEEDINGS CITATION INDEX, (SCIENCE, AND SOCIAL SCIENCE AND HUMANITIES)

Database platform: Web of Science Date searched 31 January 2012

Records: 3614 Search strategy: Timespan=1985-2012 Lemmatization=Off

15 #14 AND #5

14 #13 OR #10 OR #9 OR #8 OR #7 OR #6

13 #12 AND #11

12 TS=("hand-roll" OR handroll* OR "hand-rolls" OR "hand-rolled" OR bidi OR bidis OR beedi OR beedi OR rolie OR rolies OR paan OR gutkha OR snuff OR betel OR cigar OR cigars)

11 TS=((fading OR temporary OR (give* NEAR/1 up) OR "giving up" OR cessat* OR withdraw* OR ceas* OR stop* OR schedul* OR quit\$ OR quitt* OR reduc* OR abstain* OR prevent* OR abstinence OR restrict*))

10 TS=((fading NEAR/2 tobacco) OR (temporary NEAR/2 tobacco) OR ("giving up" NEAR/2 tobacco) OR (ceas* NEAR/2 tobacco) OR (withdraw* NEAR/2 tobacco) OR (ceas* NEAR/2 tobacco) OR (stop* NEAR/2 tobacco) OR (schedul* NEAR/2 tobacco) OR (quit NEAR/2 tobacco) OR (quits NEAR/2 tobacco) OR (quitt* NEAR/2 tobacco) OR (reduc* NEAR/2 tobacco) OR (abstain* NEAR/2 tobacco) OR (prevent* NEAR/2 tobacco) OR (abstinence NEAR/2 tobacco) OR (restrict* NEAR/2 tobacco)) OR TS=((("give* up") NEAR/2 tobacco))

9 TS=((fading NEAR/2 cigarette\$) OR (temporary NEAR/2 cigarette\$) OR ("giving up" NEAR/2 cigarette\$) OR (cessat* NEAR/2 cigarette\$) OR (withdraw* NEAR/2 cigarette\$) OR (ceas* NEAR/2 cigarette\$) OR (stop* NEAR/2 cigarette\$) OR (schedul* NEAR/2 cigarette\$) OR (quit NEAR/2 cigarette\$) OR (quits NEAR/2 cigarette\$) OR (quitt* NEAR/2 cigarette\$) OR (reduc* NEAR/2 cigarette\$) OR (abstain* NEAR/2 cigarette\$) OR (prevent* NEAR/2 cigarette\$) OR (abstainence NEAR/2 cigarette\$) OR (restrict* NEAR/2 cigarette\$)) OR TS=((("give* up") NEAR/2 cigarette\$))

8 TS=(("give* up") NEAR/2 smok*)

7 TS=((fading NEAR/2 smok*) OR (temporary NEAR/2 smok*) OR ("giving up" NEAR/2 smok*) OR (cessat* NEAR/2 smok*) OR (withdraw* NEAR/2 smok*) OR (ceas* NEAR/2 smok*) OR (stop* NEAR/2 smok*) OR (schedul* NEAR/2 smok*) OR (quit NEAR/2 smok*) OR (quits NEAR/2 smok*) OR (quitt* NEAR/2 smok*) OR (reduc* NEAR/2 smok*) OR (abstain* NEAR/2 smok*) OR (prevent* NEAR/2 smok*) OR (abstinence NEAR/2 smok*) OR (restrict* NEAR/2 smok*))

6 TS=("temporary abstinence" OR (temporar* NEAR/1 abstain*) OR (abstain* NEAR/1 temporar*) OR (controlled NEAR/1 smoking))

5 1,293,776 #4 OR #3 OR #2 OR #1

4 TS=((self NEAR/1 harm*) OR (self NEAR/1 injur*) OR comorbid* OR bulimi* OR anorexi* OR neuros* OR OCD OR "psychological stress" OR "psychological distress" OR "mental stress" OR "adjustment disorder\$" OR "mental health" OR "mental healthcare")

3 TS=((histrionic NEAR/1 person*) OR hyperkinetic OR hypomania OR hysteria OR mania* OR manic* OR (narcissistic NEAR/1 person*) OR (person* NEAR/1 narcissistic) OR neurasthenia OR neurosis OR neurot* OR (person* NEAR/1 obsessive) OR (obsessive NEAR/1 person*) OR oligophreni* OR paranoia OR paranoid OR (person* NEAR/1 passive-aggressive) OR (passive-aggressive NEAR/1 person*) OR phobia\$ OR phobic OR posttraumatic OR psychiatr* OR psychopath* OR psychos* OR psychot* OR rett OR (rett NEAR/2 s) OR retts OR schiz* OR sociopath* OR somati?ation OR somatoform OR (secure NEAR/1 unit\$) OR (secure NEAR/1 hospital\$) OR amnesi* or hypomania OR cyclothymia or dysthymia or dementia OR delirium OR hallucinosis OR delusional OR (mood NEAR/2 disorder\$) OR asthenic OR "emotionally labile" OR postencephalitic OR postconcussion* OR (trance NEAR/1 disorder\$) OR (possession NEAR/1 disorder\$) OR obsessional OR "severe stress" OR (adjustment NEAR/1 disorder\$) OR dissociate OR "multiple personality" OR neurasthenia OR (psychological NEAR/1 disturbance\$) OR (psychologically NEAR/1 disturbed) OR suicid* OR parasuicid*)

2 TS=("mentally ill" OR "obsessive compulsive" OR "panic disorder" OR "panic disorders" OR "pervasive developmental" OR "post traumatic" OR "seasonal affective" OR (affective NEAR/1 disorder\$) OR (avoidant NEAR/1 personalit*) OR (behavio* problem\$) OR (behavio* NEAR/1 disorder\$) OR (conversion NEAR/1 disorder\$) OR (eating NEAR/1 behavio*) OR (eating NEAR/1 disorder\$) OR (overactive NEAR/1 disorder\$) OR (personality NEAR/3 disorder\$) OR agoraphobia OR Alzheimer* OR (anankastic NEAR/1 person*) OR (antisocial NEAR/1 person*) OR anxiety OR anxious OR (person* NEAR/1 asocial) OR Asperger* OR autism OR autistic OR (person* NEAR/1 avoidant) OR bipolar* OR (borderline NEAR/1 personalit*) OR bulimia OR catatonia OR catatonic OR compulsion* OR (compulsive NEAR/1 person*) OR (conversion NEAR/1 disorder\$) OR cyclothymia OR delusion* OR (dependent NEAR/1 personalit*) OR depersonali?ation OR depression* OR desociative OR dereali?ation OR disintegrative OR (person* NEAR/1 dissocial) OR dissociation* OR dissociative OR dysthym* OR fugue OR hallucination* OR hebephreni* OR (person* NEAR/1 histrionic))

1 TS=((anankastic NEAR/1 personalit*) OR "anorexia nervosa" OR (antisocial NEAR/1 personalit*) OR ("attention deficit" NEAR/1 disorder\$) OR "body dysmorphic" OR "conduct disorder" OR "conduct disorders" OR (cyclothymic NEAR/1 personalit*) OR "endogenous depression" OR "folie a deux" OR "mental disorder" OR "mental disorders" OR "mental illnesses" OR "mental problem" OR "mental problems")

UK CLINICAL RESEARCH NETWORK PORTFOLIO DATABASE

Search date: 17/2/2012 Number of records: 3

Search:

All topic areas,

Title/ research summary: smoke, smoking, tobacco, smoke-free, smokefree (one of the words)

APPENDIX 1B. WEBSITES SEARCH SUMMARY

	Websites searched	Results
1.	Smoke free http://smokefree.nhs.uk	0
2.	NHS Centre for Smoking Cessation and Training	4
	http://www.ncsct.co.uk/	
3.	Action on Smoking and Health (ASH) http://www.ash.org.uk	5
4.	Treat tobacco.net	0
	http://www.treatobacco.net/en/index.php	
5.	Society for Research on Nicotine and Tobacco	0
	http://www.srnt.org	
6.	International Union against Cancer http://www.uicc.org	0
7.	WHO Tobacco Free Initiative (TIF)	0
	http://www.who.int/tobacco/en	
8.	International Tobacco Control Policy Evaluation Project	0
	http://www.itcproject.org	
9.	Tobacco Harm Reduction	0
	http://www.tobaccoharmreduction.org/index.htm	
10.	Current controlled trials www.controlled-trials.com	0
11.	Association for the treatment of tobacco use and	0
	dependence (ATTUD) www.attud.org	
12.	National Institute on drug abuse- the science of drug abuse	1
	and addiction http://www.nida.nih.gov/nidahome.html	
13.	NICE	0
14.	Public health observatories	1
15.	Scottish Government	1
16.	Welsh Assembly Government	0
17.	NHS Evidence	15
18.	Joseph Rowntree Foundation	0
19.	UK Centre for Tobacco Control Studies	8
Total no of	f articles found	35
Total no. o	f new articles entered into ER4 ^a	15

Note. ^a Twenty of the documents found through web searches had already been captured by the electronic search of databases.

APPENDIX 2. INCLUSION DECISION QUESTIONS APPLIED AT TITLE AND ABSTRACT SCREENING STAGE

Criterion	Guidance notes	Decision
1. YEAR: Was the document	Include studies published during or after 1980, exclude studies before 1980.	If yes, proceed to 2.
published during or after 1980?		
		If no, use EX1 – NOT YEAR
2. EMPIRICAL RESEARCH: does	This can include primary research, in that data have been collected during that study through	If yes, proceed to 3.
document report on a piece of	interaction with or observation of study participants, or secondary research, such as systematic	
research?	reviews of the literature. MUST have methodology section.	If no, use EX2 – NOT
	Examples of non-research documents include opinion pieces, commentaries, or legislation	EMPIRICAL RESEARCH
3. SMOKING CESSATION: Does the	This includes smoking cessation or temporary abstinence approaches, and any approaches used	If yes, proceed to 4.
title or abstract refer to smoking	by, or with, health professionals to increase recording, identification and/or referral to stop	
cessation interventions/ services?	smoking services or mental healthcare-based stop-smoking services.	If no, use EX3 – NOT
	We will include any pharmacological, psychological or self-help intervention that aims to assist	SMOKING CESSATION
	with smoking cessation or temporary abstinence. Interventions of relevance can include	
	pharmacological interventions, administered alone or in combination with other interventions;	
	psychological interventions, including behavioural support, counselling and advice (with and	
	without a pharmacological intervention); self-help approaches to smoking cessation or temporary	
	abstinence without additional support. Psychological interventions could include concomitant use	
	of pharmacological interventions to assist with cessation prior to the target quit date; however,	
	use of pharmacological interventions needs to be equivalent in the active and comparator groups	
	before and after cessation. Psychological interventions could be offered with the pharmacological	
	intervention; however, the type and intensity of support needs to be comparable between the	
	active and comparator groups. Pharmacological interventions that have not been currently	
	licensed for temporary abstinence will also be eligible for inclusion. We will include any strategies,	
	protocols or systems used by relevant health professionals to help identify smokers, record advice	
	given and refer them to services, alone and share information between different groups of health	
	professionals and across the care pathway.	
4. MENTAL HEALTH: Is the study	This includes assessment, care and treatment for people with severe mental illness in hospitals,	If yes, proceed to 5.

(or a component of it) conducted in a mental health secondary care setting, or does it include patients or workers in mental health services, or family/friends/visitors of mental health patients?	outpatient clinics and the community, as well as intensive services in psychiatric units and secure hospitals. This includes people who use secondary care mental health services (including those who are in the process of being referred to, or have recently been discharged from: child, adolescent, adult and older people's mental health services inpatient, residential and long-term care for severe mental illness in a hospital, psychiatric and specialist unit or secure hospital). This includes those who live in the same household as someone who is using secondary care mental health services, such as partners, parents, other family members and carers. Includes those who visit people in secondary care mental health settings. This includes those who work in secondary care mental health settings, in particular, those who have direct contact with people using the services (also includes support staff, volunteers, those working for agencies or as locums, and staff employed by contractors.)	If no, use EX4 — NOT MENTAL HEALTH
5. RESEARCH DESIGN: Is the study design a comparison (e.g., controlled trials, before-and-after) and/or views or process evaluation (e.g., interviews, surveys)?	The study must be a comparison design or include views/process data on barriers and facilitators. Eligible comparison designs: reviews of reviews, systematic reviews and guidelines (including NICE guidelines), randomised controlled trials, controlled trials, controlled before and after studies, interrupted time series, and uncontrolled before and after studies. Eligible views/process evaluations: This includes trials (controlled and non-controlled), descriptive studies (including questionnaire surveys, and process evaluations), qualitative studies (including, but not restricted to, ethnographies, phenomenologies, and grounded theory studies), discussion papers or reports, and 'views studies' (which are written based on a multiple perspective approach with an emphasis on guidance for health professionals). Single case studies should be excluded.	If yes, proceed to 6. If no, use EX5 – NOT RESEARCH DESIGN
6. EFFECTIVENESS: Does the study evaluate the effectiveness of an intervention?	The study must evaluate the effectiveness of intervention (or interventions) either through a comparison with a control group or comparison across time, or through reviews of the evidence. Specifically: reviews of reviews, systematic reviews and guidelines (including NICE guidelines), randomised controlled trials, controlled trials, controlled before and after studies, interrupted	If yes, use IN1 - EFFECTIVENESS. Then proceed to 6.

	time series, and uncontrolled before and after studies.	If no, proceed to 7.
7. BARRIERS/FACILITATORS: Does	This includes trials (controlled and non-controlled), descriptive studies (including questionnaire	If yes, use IN2 -
the title or abstract include barriers	surveys, and process evaluations), qualitative studies (including, but not restricted to,	BARRIERS/FACILITATORS.
or facilitators (including knowledge,	ethnographies, phenomenologies, and grounded theory studies), discussion papers or reports, and	
attitudes and beliefs) of using or	'views studies' (which are written based on a multiple perspective approach with an emphasis on	End of criteria.
implementing smoking cessation	guidance for health professionals)	
interventions/ services?		

APPENDIX 3. CHECKLIST FOR SCREENING OF FULL TEXT ARTICLES AND DATA EXTRACTION FORM

CHECKLIST FOR SCREENING OF FULL TEXT ARTICLES

Criterion	Guidance notes	Decision
Type of Participant	Only participants with a current mental health diagnosis (or at least 70% of the population) which meets diagnostic criteria to be included: schizophrenia, schizotypal and delusional disorders; mood (affective) disorders; neurotic, stress-related and somatoform disorders; Eating disorders; specific personality disorders, mixed and other personality disorders, enduring personality changes; pervasive developmental disorders; hyperkinetic disorder, conduct disorder, mixed disorders of conduct and emotions.	
Interventions	Include alone or in combination, pharmacological and psychological interventions (behavioural support, counselling and advice self-help approaches) to assist smoking cessation or temporary abstinence. If pharmacological intervention is used to assist with cessation prior to the target quit date in a psychological intervention the same pharmacotherapy should be used in the active and comparator groups. When psychological and pharmacological intervention are used together the type and intensity of support needs to be comparable between the active and comparator groups. Unlicensed pharmacological interventions for temporary abstinence will not be included. To include any strategies used by health professionals to identify smokers, record advice and referral to services, and share information between different groups of health professionals and across the care pathway.	
Comparators	To include comparisons of interventions with each other (alone or in combination), placebo or usual care. Self-help interventions will be compared to not using a self-help intervention. Approaches to improve identification, recording of advice and referrals will be compared with usual care.	
Outcome measures	Primary outcomes to include the proportion of participants who made successful quit attempts; changes in mean biochemically validated (exhaled carbon monoxide/saliva cotinine levels) levels of smoking from baseline; and self-reported cigarette consumption. Outcomes within 10 years of the intervention	
Study design	Reviews of reviews, systematic reviews and guidelines (including NICE), randomised controlled trials, and controlled trials. Controlled before and after studies, interrupted time series and uncontrolled before and after studies	

^{*}MARKER - Setting - if unclear.

Study Design

DATA EXTRACTION FORM

Reviewer name:	Date form completed:	
Study Author and Year:		
Title:		

Study Design (see guidance sheet for information)	Systematic review Randomised controlled trial Controlled trial Interrupted time series Controlled before and after study Other design	++ + - NR NA
Is the source population or source area well described? Was the country (e.g. developed or non-developed, type of healthcare system), setting (primary schools, community centres etc.), location (urban, rural), population demographics etc. adequately described?		++ + - NR NA
Is the eligible population or area representative of the source population or area? Was the recruitment of individuals/clusters/areas well-defined (e.g. advertisement, birth register)? Was the eligible population representative of the source? Were important groups under-represented?		++ + - NR NA
Do the selected participants or areas represent the eligible population or area? Was the method of selection of participants from the eligible population well described? What % of selected individuals/clusters agreed to participate? Were there any sources of bias? Were the inclusion/exclusion criteria explicit and appropriate?		++ + - NR NA
Study setting and Country (e.g. inpatient/community/ unknown)		++ + - NR NA
Method/s of recruitment of participants (adverts/doctors referrals/inpatients/unknown).		++ +

			NR NA
Allocation to intervention (or comparison). How was selection bias minimised?	None Cluster	Participant Other	++ +
Was allocation to exposure and comparison randomised? Was it truly random (++) or pseudorandomised (+) (e.g. consecutive admissions)? If not randomised, was significant confounding likely (-) or not (+)? If a cross-over, was order of intervention randomised?			NR NA

Participants

Type/s of mental Illness
(Schizophrenia/depression/mood
affective disorder)
Breakdown of participants (different
MH diagnosis. *more than 70% study
population to have current MH
diagnosis).

Description of intervention/s

Description of intervention/s	
Were interventions (and comparisons) well described and appropriate?	++
Were intervention/s and comparison/s described in sufficient detail (i.e. enough for study to be	_
replicated)? Was comparison/s appropriate (e.g. usual practice rather than no intervention)?	NR NA
Intervention 1: (Description of intervention/ Duration of treatment period/ timing- point in the care pathway/Delivery/Providers)	
Intervention 2 — Control: (Description of intervention/ Duration of treatment period/ timing-point in the care pathway/Delivery/Providers)	

Quality

	Method and score	
Was the allocation concealed? Could the person(s) determining allocation of participants/clusters to intervention or comparison groups have influenced the allocation? Adequate allocation concealment (++) would include centralised allocation or computerised allocation systems.	Yes / Unclear / No	++ + - NR NA
Were participants and/or investigators blind to exposure and comparison? Were participants AND investigators – those delivering and/or assessing the intervention kept blind to intervention allocation? (Triple or double blinding score [++]). If lack of blinding is likely to cause important bias, score (–).	Participant Y/N/ unsure Clinician Y/N/unsure Outcome assessor Y/N/ unsure	++ + - NR NA
Was the exposure to the intervention and comparison adequate? Is reduced exposure to intervention or control related to the intervention (e.g. adverse effects leading to reduced compliance) or fidelity of implementation (e.g. reduced adherence to protocol)? Was lack of exposure sufficient to cause important bias?	Yes / Unclear / No	++ + - NR NA
Was contamination acceptably low? Did any in the comparison group receive the intervention or vice versa? If so, was it sufficient to cause important bias? If a cross-over trial, was there a sufficient wash-out period between interventions?	Yes / Unclear / No	++ + - NR NA
Were other interventions similar in both groups? Did either group receive additional interventions or have services provided in a different manner? Were the groups treated equally by researchers or other professionals? Was this sufficient to cause important bias?	Yes / Unclear / No	++ + - NR NA
Were all participants accounted for at study conclusion? Were those lost-to-follow-up (i.e. dropped or lost	Yes / Unclear / No	++ + - NR

pre-/during/post-intervention) acceptably low (i.e. typically <20%)? Did the proportion dropped differ by group? For example, were drop-outs related to the adverse effects of the intervention?		NA
Did the setting reflect usual UK practice? Did the setting in which the intervention or comparison was delivered differ significantly from usual practice in the UK? For example, did participants receive intervention (or comparison) condition in a hospital rather than a community- based setting?	Yes / Unclear / No	++ + - NR NA
Did the intervention or control comparison reflect usual UK practice? Did the intervention or comparison differ significantly from usual practice in the UK? For example, did participants receive intervention or comparison delivered by specialists rather than ward staff?	Yes / Unclear / No	++ + - NR NA
Were outcome measures reliable? Were outcome measures subjective or objective (e.g. biochemically validated nicotine levels [++] vs self-reported smoking [-]). How reliable were outcome measures (e.g. inter-or intra-rater reliability scores)? Was there any indication that measures had been validated (e.g. validated against a gold standard measure or assessed for content validity)?	Yes / Unclear / No	++ + - NR NA
Were all outcome measurements complete? Were all/most study participants who met the defined study outcome definitions likely to have been identified?	Yes / Unclear / No	++ + - NR NA
Were all important outcomes assessed? Were all important benefits and harms assessed? Was it possible to determine the overall balance of benefits and harms of the intervention versus comparison?	Yes / Unclear / No	++ + - NR NA
Were outcomes relevant? Where surrogate outcome measures were used, did they measure what they set out to measure?	Yes / Unclear / No	++ + - NR NA
Were there similar follow-up times in intervention and comparison groups? Were analyses adjusted for difference in length of follow-up	Yes / Unclear / No	++ + - NR NA

(e.g. using person-years)?		
Was the follow-up time meaningful? Was it long enough to assess long term harms and benefits, without being too long to have lost to follow-up issues?	Yes / Unclear / No	++ + - NR NA
Free of selective reporting bias Are reports of study free of suggestions of selective reporting bias?	Yes / Unclear / No	++ + - NR NA
Free of other bias Was the study apparently free of other problems that could put it at high risk of bias?	Yes / Unclear / No	++ + - NR NA

Results Description of the study population

	Intervention 1	Intervention 2	Total
Number of participants randomised (before drop outs and lost to follow up)			
Final number of participants evaluable			
Age (mean, SD, range):			
Sex (n, % male):			

Were intervention and comparison groups similar at baseline? If not, were these adjusted using multivariate analyses? Were there likely to be any residual differences of relevance?	Yes / Unclear / No	++ + - NR NA
Was Intention to treat (ITT) analysis conducted? Were all participants (including those that dropped out or did not fully complete the intervention course) analysed in the groups (i.e. intervention or comparison) to which they were originally allocated?	Yes / Unclear / No	++ + - NR NA
Was the study sufficiently powered to detect an intervention effect (if one exists)? A power of 0.8 (i.e. it is likely to see an effect of a given size if one exists, 80% of the time) is the conventionally accepted standard. Is a power calculation presented? If not, what is the expected effect size? Is the sample size adequate?	Yes / Unclear / No	++ + - NR NA
Were the estimates of effect size given or calculable? Were effect estimates (e.g. relative risks, absolute risks) given or possible to calculate?	Yes / Unclear / No	++ + - NR NA
Were the analytical methods appropriate? Were important differences in follow-up time and likely confounders adjusted for? If a cluster design, were analyses of sample size (and power), and effect size performed on clusters (and not individuals)? Were subgroup analyses pre-specified?	Yes / Unclear / No	++ + - NR NA
Was the precision of intervention effects given or calculable? Were they meaningful? Were confidence intervals (CIs) and/or p-values for effect estimates given or possible to calculate? Were CIs wide or were they sufficiently precise to aid decision-making? If precision is lacking, is this because the study is underpowered?	Yes / Unclear / No	++ + - NR NA

<u>Outcomes</u>

Outcome measures:		
Principal outcome measures e.g. qu	uit/abstinence rate	
a)		
b)		
Assessing outcome measures (e.g. self-repmonths). a)	oorted/CO validated/saliva cot	tinine) at what time period (1 week/1 month/6
b)		
	Intervention 1	Intervention 2
Principal outcome a)		
Result (Adjusted measure of effect with 95% CI Raw numbers P value?)		
Principal outcome b)		
Result		
	Intervention 1	intervention 2
Side effects /adverse events reported: no. patients (no. events)		
Assessment of compliance underta	ken: yes / not state	ed / no
method:		

Internal and External Validity Scoring

Are the study results internally valid?	++
How well did the study minimise	+
sources of bias (i.e. adjusting for potential confounders)?	_
Were there significant flaws in the	NR
study design?	NA
Are the findings generalisable to the	++
source population (i.e. externally	+
valid)?	T
Are there sufficient details given	_
about the study to determine if the	NR
findings are generalisable to the	
source population? Consider:	NA
participants, interventions and	
comparisons, outcomes, resource and	
policy implications.	

<u>Sponsorship</u>

Study Funding Source	
Possible Conflict of Interests	
Further Comments	
(to include any links with other papers in R4&R5	

Scoring from NICE guidelines

Checklist items are worded so that one of five responses is possible:

- ++ Indicates that for that particular aspect of study design, the study has been designed/conducted in such a way as to minimise the risk of bias.
- + Indicates that either the answer to the checklist question is not clear from the way the study is reported, or that the study may not have addressed all potential sources of bias for that particular aspect of study design.
- Should be reserved for those aspects of the study design in which significant sources of bias may persist.

Not reported (nr) should be reserved for those aspects in which the study under review fails to report how they have/might have been considered.

Not applicable (na) Should be reserved for those study design aspects which are not applicable given the study design under review (for example, allocation concealment would not be applicable for case—control studies).

Internal and External Validity Scoring

In addition, the reviewer is requested to complete in detail the comments section of the quality appraisal form so that the grade awarded for each study aspect is as transparent as possible. Each study is then awarded an overall study quality grading for internal validity (IV) and a separate one for external validity (EV):

- ++ All or most of the checklist criteria have been fulfilled, where they have not been fulfilled the conclusions are very unlikely to alter.
- + Some of the checklist criteria have been fulfilled, where they have not been fulfilled, or not adequately described, the conclusions are unlikely to alter.
- Few or no checklist criteria have been fulfilled and the conclusions are likely or very likely to alter.

APPENDIX 4. REFERENCES TO IDENTIFIED REVIEWS AND THEIR EXCLUDED STUDIES

REFERENCES TO IDENTIFIED REVIEWS

Banham L, Gilbody S (2010) Smoking cessation in severe mental illness: what works? (Structured abstract). *Addiction*. 105(7): 1176-1189.

Bradshaw Tim, Harris Neil, Lovell Karina (2005) Healthy living interventions and schizophrenia: a systematic review. *Journal of Advanced Nursing*. 49(6):634-654.

Bryant Jamie, Bonevski Billie, Paul Chris, McElduff Patrick, Attia John (2011) A systematic review and meta-analysis of the effectiveness of behavioural smoking cessation interventions in selected disadvantaged groups. *Addiction*. 106(9): 1568-1585.

El-Guebaly Nady, Cathcart Janice, Currie Shawn, Brown Diane, Gloster Susan (2002) Smoking cessation approaches for persons with mental illness or addictive disorders. *Psychiatric Services* (*Washington, D.C.*). 53(9): 1166-1170.

Ferron JC, Alterman AI, McHugo GJ, Brunette MF, Drake RE (2009) A review of research on smoking cessation interventions for adults with schizophrenia spectrum disorders (Structured abstract). *Mental Health and Substance Use*. 2(1): 64-79.

Heckman Carolyn J; Egleston Brian L; Hofmann Makary T; (2010) Efficacy of motivational interviewing for smoking cessation: a systematic review and meta-analysis. *Tobacco Control.* 19(5): 410-416.

Hitsman Brian, Borrelli Belinda, McChargue Dennis E; Spring Bonnie, Niaura Raymond (2003) History of depression and smoking cessation outcome: a meta-analysis. *Journal Of Consulting And Clinical Psychology*. 71(4): 657-663.

Kisely S (2008) A systematic review of smoking cessation therapies in psychiatric illness: Implications for clinicians and decision-makers. *Australian and New Zealand Journal of Psychiatry*. 42: A14-A14.

Tsoi Daniel Tai-yin; Porwal Mamta, Webster Angela Claire; (2010a) Efficacy and safety of bupropion for smoking cessation and reduction in schizophrenia: Systematic review and meta-analysis.. *British Journal of Psychiatry*. 196(5): 346-353.

Tsoi D T; Porwal M, Webster A C; (2010b) Interventions for smoking cessation and reduction in individuals with schizophrenia. *Cochrane database of systematic reviews (Online)*. Issue 6.

REFERENCES TO STUDIES EXCLUDED FROM IDENTIFIED REVIEWS

Addington J (1998) Group treatment for smoking cessation among persons with schizophrenia. *Psychiatric Services (Washington, D.C.)*. 49(7): 925-928.

Breckenridge JS. Smoking by outpatients. Hospital and Community Psychiatry. 1990;41:454-5.

Breslau N, Peterson EL, Schultz LR, Chilcot HD, Andreski P. Major depression and stages of smoking: A longitudinal investigation. Archives of General Psychiatry. 1988;55:165-6.

Brown R, Kahler CW, Niaura R, et al. Cognitive-behavioral treatment for depression in smoking cessation. Journal of Consulting and Clinical Psychology. 2001;69:471-80.

Covey LS, Glassman AH, Stetner F, Becker J. Effect of history of alcoholism or major depression on smoking cessation. American Journal of Psychiatry. 1993;150:1546-7.

Covey LS, Glassman AH, Stetner F. Naltrexone effects on short-term and long-term smoking cessation. Journal of Addictive Diseases. 1999;81:31-40.

Evins AE, Cather C, Rigotti NA, Freudenreich O, Henderson DC, Olm-Shipman CM, Goff DC (2004) Two-year follow-up of a smoking cessation trial in patients with schizophrenia: increased rates of smoking cessation and reduction. *The Journal of clinical psychiatry*. 65(3): 307-11; quiz 452-3.

George T, Sernyak M, Ziedonis D et al. Effects of clozapine on smoking in chronic schziophrenic outpatients. Journal of Clinical Psychiatry. 1995;56:344-6.

Ginsberg D, Hall SM, Reus VI, Munoz RF. Mood and depression diagnosis in smoking cessation. Experimental and Clinical Psychopharmacology. 1995;3:389-95.

Ginsberg J, Klesges R, Johnson K, et al. The relationship between a history of depression and adherence to a multicomponent smoking-cessation program. Addictive Behaviors. 1997;22:783-8.

Glassman AH, Stetner F, Walsh T, Raizman PS, Fleiss JL, Cooper TB, et al. Heavy smokers, smoking cessation, and clonidine: Results of a double-blind, randomized trial. Journal of the American Medical Association. 1988;259:2863-6.

Glassman AH. Cigarette smoking: Implications for psychiatric illness. American Journal of Psychiatry. 1993;150:546-53.

Gulliver SB, Kamholz BW, Helstrom AW, Morissette SB, Kahler CW. A preliminary evaluation of adjuncts to motivational interviewing for psychiatrically complex smokers. Journal of Dual Diagnosis. 2008;4:394-413.

Hall S, Munoz R, Reus V. Cognitive-behavioral intervention increases abstinence rates for depressive-history smokers. Journal of Consulting and Clinical Psychology. 1994;62:141-6.

Hall S, Sees K, Munoz R et al. Mood managements and nicotine gum in smoking treatment: a therapeutic contact and placebo-controlled study. Journal of Consulting and Clinical Psychology. 1996;64:1003-8.

Hall SM, Reus VI, Munoz RF, et al. Nortiptyline and cognitive-behavioral therapy in the treatment of cigarette smoking. Archives of General Psychiatry. 1998;55:683-90.

Hall SM, Humfleet GL, Reus VI, et al. Psychological intervention and antidepressant treatment in smoking cessation. Archives of General Psychiatry. 2002;59:930-6.

Hall SM, Tsoh JY, Prochaska JJ, Eisendrath S, Rossi JS, Redding CA, Rosen AB, Meisner M, Humfleet GL, Gorecki JA (2006) Treatment for cigarette smoking among depressed mental health outpatients: a randomized clinical trial.. *American Journal of Public Health*. 96(10): 1808-14.

Hayford K, Patten C, Rummans T, et al. Efficacy of bupropion for smoking cessation in smokers with a former history of major depression or alcoholism. British Journal of Psychiatry. 1999;174:173-8.

Horst W, Klein MW, Williams D, Werder SF. Extended use of nicotine replacement therapy to maintain smoking cessation in persons with schizophrenia. Neuropsychiatric Disease and Treatment. 2005;1(4):349-55.

Keuthen NJ, Niaura R, Borrelli B, Goldstein M, Depue J, Murphy C, et al. Comorbidity, smoking behavior and treatment outcome. Psychotherapeutics & Psychosomatics. 2000;69:244-50.

Killen JD, Fortmann SP, Schatzberg AF, Hayward C, Sussman L, Rothman M, et al. Nicotine patch and paroxetine for smoking cessation. Journal of Consulting and Clinical Psychology. 2000;68:883-9.

Kinnunen T, Doherty K, Militello F et al. Depression and smoking cessation: characteristics of depressed smokers and effects of nicotine replacement. Journal of Consulting and Clinical Psychology. 1996;64:791-8.

MacPherson L, Tull MT, Matusiewicz AK, Rodman S, Strong DR, Kahler CW, et al. Randomized controlled trial of behavioral activation smoking cessation treatment for smokers with elevated depressive symptoms. Nicotine and Tobacco Research. 2010;11:985-95.

Munoz RF, V. MB, Posner SE, Perez-Stable EJ. Mood management mail intervention increased abstinence rates for Spanish-speaking Latino smokers. American Journal of Community Psychology. 1997;25:325-43.

Niaura R, Britt DM, Borrelli B, Shadel WG, Abrams DB, G. GM. History and symptoms of depression among smokers during a self-initiated quit attempt. Nicotine and Tobacco Research. 1999;1:251-7.

Patten C, Martin JE, Myers MG, et al. Effectiveness of cognitive-behavioral therapy for smokers with histories of alcohol dependence and depression. Journal of Studies on Alcohol. 1998;59:327-35.

Prochazka AV, Weaver MJ, Keller RT, Fryer GE, Licari PA, Lofaso D. A randomized trial of nortriptyline for smoking cessation. Archives of Internal Medicine. 1998;158:2035-9

Sacco KA, Creeden C, Reutenauer EL, Vessicchio JC, H. WA, George TP et al. Effects of atomoxetine on cognitive function and cigarette smoking in schizophrenia. Schizophrenia Research. 2009;107(2):332-3.

Saules KK, Schuh LM, Arfken CL, et al. Double-blind placebo-controlled trial of fluoxetine in smoking cessation treatment including nicotine patch and cognitive-behavioral group therapy. American Journal of Addiction. 2004;13(5):438-46.

Swan GE, Jack LM, Curry S, et al. Bupropion SR and counselling for smoking cessation in actual practice: predictors of outcome. Nicotine and Tobacco Research. 2003;5(6):911-21.

Vickers Kristin S; Patten Christi A; Lewis Beth A; Clark Matthew M; Ussher Michael, Ebbert Jon O; Croghan Ivana T; Decker Paul A; Hathaway Julie, Marcus Bess H; Hurt Richard D; (2009) Feasibility of an exercise counseling intervention for depressed women smokers.. *Nicotine & Tobacco Research*. 11(8): 985-995.

Weiner E, Ball MP, Buchanan R, Gold JM. A comparison of bupropion SR and placebo for smoking cessation. Schizophr Bull. 2007;33:465

Ziedonis DM, George TP. Schizophrenia and nicotine use: report of a pilot smoking cessation program and review of neurobiological and clinical issues. Schizophr Bull. 1997;23(2):247-54.

Appendix 5. Summary of the identified reviews

SCHIZOPHRENIA AND SCHIZOAFFECTIVE DISORDERS

Bradshaw 2005 A systematic review was performed following recognised guidelines and searched a selection of electronic databases with additional hand searching. The review included studies which assessed healthy living interventions in adults aged 16+ with schizophrenia or schizoaffective disorder. The primary outcomes assessed were the number of cigarettes smoked per day and abstinence from smoking at the end of treatment and 6 months follow-up. Seven smoking cessation studies were identified in the review (Ziedonis 1997; Addington 1998; George 2000; Evins 2001; Weiner 2001; George 2002; Roll 1998), which assessed the effectiveness of a pharmacotherapy in addition to group therapy. Five of the studies were also included in this review, and therefore are discussed in detail in the relevant sections below. The remaining studies did not fulfill the inclusion criteria and were excluded (Ziedonis 1997; Addington 1998).

Ferron 2009 A review was conducted using a systematic search strategy of two electronic databases and reference list scanning to summarise prospective intervention peer-reviewed studies assessing smoking cessation or smoking reduction in people with schizophrenia spectrum disorders, which were not funded by a tobacco company. Thirteen studies were included in the review, of which nine were deemed eligible for inclusion (Chou 2004; Gallagher 2007; George 2000; Currie 2008; Evins 2001; George 2002; Evins 2005; Evins 2007; George 2008; Weiner 2001), and are therefore discussed in detail in the relevant sections below. The remaining studies did not fulfill the inclusion criteria for this review and were excluded (Breckenridge 1990; Ziedonis 1997; Addington 1998).

A systematic review and meta-analysis was performed which searched a selection of electronic databases, conference abstracts, records of trial held by manufacturers, and reference lists of eligible studies to assess the effectiveness of bupropion for smoking cessation and reduction in smoking in schizophrenia (Tsoi 2010a). Seven US based trials were included in the review (Evins 2001; George 2002; Evins 2005; Evins 2007; George 2008; Weiner 2007; Fatemi 2005). Six of the seven studies are included in this review, and these are presented below under the relevant sections. The remaining study did not fulfill the inclusion criteria and was excluded (Weiner 2007).

A systematic review and meta-analysis was performed using recognised guideline which searched a selection of electronic databases, reference lists of eligible studies, and online clinical trials registers, to assess the effectiveness of interventions for smoking cessation and reduction in schizophrenia. Twenty-one trials were included in the review assessing a range of interventions, including pharmacotherapies (bupropion, nicotine replacement therapy, and combinations of bupropion and nicotine replacement therapy), psychological interventions, and combinations of pharmacotherapies and psychological interventions. The 21 included studies were also identified from our searches, and 18 were included in this review, with the studies being presented below under the relevant sections (Baker 2006; Dalack 1999 acute feasbility; Evins 2001; Evins 2005; Evins 2007; Fatemi 2005; Gallagher 2007; George 2000; George 2002; George 2008; Li 2009; Williams 2007; Hartman 1991; de Leon 2005; Kelly 2008; Envoy 1995; Steinberg 2003; Weinberger 2008). Three studies did not fulfill the inclusion criteria for this review and were excluded (Horst 2005; Weiner 2007; Sacco 2009).

El-Guebaly 2002 A critical review was performed which searched for literature using a systematic approach encompassing nine electronic databases. The authors included all study designs in which the research focused on people with diagnoses of specific mental illness or addictive disorders. The studies pertinent to this section of the review assessed smoking cessation approaches in patients with schizophrenia (Breckenbridge 1990; Hartman 1991; George 2000; McEvoy 1995; Addington 1998; McEvoy 1999; George 1995; Weiner 2001). Five of these studies were included in the review, with the studies being presented under the relevant sections. The remaining studies did not fulfill the inclusion criteria for this review and were excluded (Addington 1998; Brekenbridge 1990; George 1995).

Kisely 2008 A critical review was performed which provided an update in the area of smoking cessation interventions of studies published between 2002 and 2007. Thirteen studies were included in the review, of which four focused on individuals with schizophrenia (Evins 2004; Evins 2005; Evins 2007; George 2002). Three of the studies were included in the review, with studies being presented under the relevant sections. The remaining study was excluded as it did not fulfill the inclusion criteria of this review (Evins 2004).

DEPRESSIVE AND MOOD DISORDERS

El-Guebaly 2002 A critical review was performed which searched for literature using a systematic approach encompassing nine electronic databases. The authors included all study designs in which the research focused on people with diagnoses of specific mental illness or addictive disorders. The studies pertinent to this section of the review assessed smoking cessation approaches in patients with depression (Hall 1994; Hall 1996; Kinnunen 1996; Ginsberg 1997; Hall 1998; Patten 1998; Hayford 1999; Brown 2001). However, none of the studies were included in the review, either because they assessed past history of depression (Hall 1994; Hall 1996; Brown 2001; Hall 1998; Ginsberg 1997; Hayford 1999; Patten 1996) or <70% of the study population were diagnosed with an eligible mental health disorder (Kinnunen 1996).

A meta-analysis was performed which included studies identified from only two electronic databases, with some hand searching of journals and contacting of authors known within the smoking cessation field, to identify studies assessing the association between smoking cessation and depression. Fifteen studies were included in the meta-analysis (Glassman 1988; Covey 1993; Glassman 1993; Hall 1994; Ginsberg 1995; Hall 1996; Muñoz 1997; Breslau 1998; Hall 1998; Prochazka 1998; Covey 1999; Hayford 1999; Niaura 1999; Killen 2000; Keuthen 2000). However, all of these studies either a past history of depression or <70% of the study population were diagnosed with an eligible mental health disorder, thus none of the studies fulfilled the inclusion criteria for this review and were therefore excluded.

Kisely 2008 A critical review was performed which provided an update in the area of smoking cessation interventions of studies published between 2002 and 2007. Thirteen studies were included in the review, of which three focused on individuals with a past history of depression (Hall 2002; Saules 2004; Swan 2003), thus none of the studies fulfilled the inclusion criteria for this review and were excluded.

ALL NON-ORGANIC PSYCHIATRIC DISORDERS AND OTHER DISORDERS

Banham 2010 A systematic review and meta-analysis was performed to assess the effectiveness of pharmacological and/or psychological interventions on smoking cessation in severe mental illness. Eight RCTs were included in the review (George 2000; Baker 2006; Dalack 1999 acute feasibility; Evins 2001; Evins 2005; George 2002; Evins 2007; George 2008). All of these studies were included in this review, with the studies being presented under the relevant sections.

Heckman 2010 A systematic review and meta-analysis was performed to assess the effectiveness of motivational interviewing in participants with physical or mental illness. Three studies were included in the review which looked at the treatment in mental health populations (Baker 2006; Brown 2003; George 2000). All of these studies were identified from our searches and included in this review, with the studies being presented under the relevant sections.

Bryant 2011 A systematic review and meta-analysis was performed to assess the effectiveness of behavioural interventions in selected disadvantaged groups. Ten papers included in the review focused on participants with psychiatric disorders (Baker 2006; Brown 2001; Dixon 2009; Gallagher 2007; Guliver 2008; Hall 2006; MacPherson 2010; McFall 2005; Vickers 2009; Williams 2010). All of these studies were identified from our searches and five of the studies were included in this review, with the studies being presented under the relevant section. Five studies did not fulfill the inclusion criteria for this review and were excluded (Brown 2001; Guliver 2008; Hall 2006; MacPherson 2010; Vickers 2009).

Kisely 2008 A critical review was performed which provided an update in the area of smoking cessation interventions of studies published between 2002 and 2007. Thirteen studies were included in the review, of which one focused on psychiatric disorder (Kisely 2003) and one on PTSD (McFall 2005). Both of these studies were identified from our searches and were included in the review, with the studies being presented under the relevant sections.

APPENDIX 6. REFERENCES TO INCLUDED STUDIES

Akbarpour F, Rezaei O, Khodaie-Ardakani MR, Sheikhvatan M, Goodarzi H, Dolatshahi B (2010) A double-blind placebo-controlled trial of bupropion for smoking abstinence and cognition improvement in schizophrenia. *Minerva Psichiatrica*. 51(4): 263-269.

Axtmayer A, Rogers E, Sherman S (2011) Telephone-based smoking cessation treatment for mental health patients. *Journal of General Internal Medicine*. 26: S353.

Baker A, Richmond R, Haile M, Lewin T J; Carr V J; Taylor R L; Jansons S, Wilhelm K (2006) A randomized controlled trial of a smoking cessation intervention among people with a psychotic disorder. *American Journal of Psychiatry*. 163: 1934-1942.

Baker Amanda, Richmond Robyn, Castle David, Kulkarni Jayashri, Kay-Lambkin Frances, Sakrouge Rebecca, Filia Sacha, Lewin Terry J; (2009) Coronary heart disease risk reduction intervention among overweight smokers with a psychotic disorder: pilot trial. *The Australian and New Zealand Journal of Psychiatry*. 43(2): 129-135.

Barnett Paul G; Wong Wynnie, Hall Sharon (2008) The cost-effectiveness of a smoking cessation program for out-patients in treatment for depression. *Addiction (Abingdon, England)*. 103(5): 834-840.

Bloch Boaz, Reshef Alon, Cohen Tamara, Tafla Amos, Gathas Samich, Israel Salomon, Gritsenko Inga, Kremer Ilana, Ebstein Richard P; (2010) Preliminary effects of bupropion and the promoter region (HTTLPR) serotonin transporter (SLC6A4) polymorphism on smoking behavior in schizophrenia. *Psychiatry Research*. 175(1-2): 38-42.

Brown RA, Ramsey SE, Strong DR, Myers MG, Kahler CW, Lejuez CW, Niaura R, Pallonen UE, Kazura AN, Goldstein MG, Abrams DB (2003) Effects of motivational interviewing on smoking cessation in adolescents with psychiatric disorders.. *Tobacco control*. 12 Suppl 4: IV3-10.

Chen R, Ku C-H, Lu R-B, Chou K-R (2002) The Impact of Smoking Cessation Programs on Smoking-Related Health Belief and Rate of Quit-Smoking among Schizophrenic Patients. *J Med Sci.* 22(5): 215-220.

Chou KR, Chen R, Lee JF, Ku CH, Lu RB (2004) The effectiveness of nicotine-patch therapy for smoking cessation in patients with schizophrenia. *International journal of nursing studies*. 41(3): 321-30.

Cornelius JR, Salloum IM, Ehler JG, Jarrett PJ, Cornelius MD, Black A, Perel JM, Thase ME (1997) Double-blind fluoxetine in depressed alcoholic smokers.. *Psychopharmacology bulletin*. 33(1): 165-70.

Culhane Melissa A; Schoenfeld David A; Barr Ruth S; Cather Corinne, Deckersbach Thilo, Freudenreich Oliver, Goff Donald C; Rigotti Nancy A; Evins A Eden; (2008) Predictors of early abstinence in smokers with schizophrenia. *The Journal Of Clinical Psychiatry*. 69(11): 1743-1750.

Currie Shawn R; Karltyn Jordyn, Lussier Debra, de Denus Erin, Brown Diane, El-Guebaly Nady (2008) Outcome from a community-based smoking cessation program for persons with serious mental illness. *Community Mental Health Journal*. 44(3): 187-194.

Dalack G W; Meador-Woodruff J H; (1999) Acute feasibility and safety of a smoking reduction strategy for smokers with schizophrenia. *Nicotine & Tobacco Research: Official Journal Of The Society For Research On Nicotine And Tobacco*. 1(1): 53-57.

de Leon J, Diaz FJ, Josiassen RC, Cooper TB, Simpson GM (2005) Does clozapine decrease smoking?. *Progress in neuro-psychopharmacology & biological psychiatry*. 29(5): 757-62.

Dixon Lisa B; Medoff Deborah, Goldberg Richard, Lucksted Alicia, Kreyenbuhl Julie, DiClemente Carlo, Potts Wendy, Leith Jaclyn, Brown Clayton, Adams Curtis, Afful Joseph (2009) Is implementation of the 5 A's of smoking cessation at community mental health centers effective for reduction of smoking by patients with serious mental illness? *The American Journal On Addictions / American Academy Of Psychiatrists In Alcoholism And Addictions*. 18(5): 386-392.

Dutra SJ, Stoeckel LE, Carlini SV, Pizzagalli DA, Evins E (2012) Varenicline as a smoking cessation aid in schizophrenia: effects on smoking behavior and reward sensitivity. *Psychopharmacology*. 219:25-34.

Evins A E; Mays V K; Rigotti N A; Tisdale T, Cather C, Goff D C; (2001) A pilot trial of bupropion added to cognitive behavioral therapy for smoking cessation in schizophrenia. *Nicotine & Tobacco Research: Official Journal Of The Society For Research On Nicotine And Tobacco*. 3(4): 397-403.

Evins AE, Cather C, Deckersbach T, Freudenreich O, Culhane MA, Olm-Shipman CM, Henderson DC, Schoenfeld DA, Goff DC, Rigotti NA (2005) A double-blind placebo-controlled trial of bupropion sustained-release for smoking cessation in schizophrenia.. *Journal of clinical psychopharmacology*. 25(3): 218-25.

Evins AE, Cather C, Culhane MA, Birnbaum A, Horowitz J, Hsieh E, Freudenreich O, Henderson DC, Schoenfeld DA, Rigotti NA, Goff DC (2007) A 12-week double-blind, placebo-controlled study of bupropion sr added to high-dose dual nicotine replacement therapy for smoking cessation or reduction in schizophrenia. *Journal of clinical psychopharmacology*. 27(4): 380-6.

Fatemi SH, Stary JM, Hatsukami DK, Murphy SE. A double-blind placebo-controlled cross over trial of bupropion in smoking reduction in schizophrenia. Schizophrenia Research. 2005;76:353-6.

Gallagher Sandra M; Penn Patricia E; Schindler Eric, Layne Wendy (2007) A comparison of smoking cessation treatments for persons with schizophrenia and other serious mental illnesses. *Journal Of Psychoactive Drugs*. 39(4): 487-497.

George T P; Ziedonis D M; Feingold A, Pepper W T; Satterburg C A; Winkel J, Rounsaville B J; Kosten T R; (2000) Nicotine transdermal patch and atypical antipsychotic medications for smoking cessation in schizophrenia. *The American Journal of Psychiatry*. 157(11): 1835-1842.

George TP, Vessicchio JC, Termine A, Bregartner TA, Feingold A, Rounsaville BJ, Kosten TR (2002) A placebo controlled trial of bupropion for smoking cessation in schizophrenia. *Biological psychiatry*. 52(1): 53-61.

George TP, Vessicchio JC, Sacco KA, Weinberger AH, Dudas MM, Allen TM, Creeden CL, Potenza MN, Feingold A, Jatlow PI (2008) A placebo-controlled trial of bupropion combined with nicotine patch for smoking cessation in schizophrenia. *Biological psychiatry*. 63(11): 1092-6.

Hartman N, Leong G B; Glynn S M; Wilkins J N; Jarvik M E; (1991) Transdermal nicotine and smoking behavior in psychiatric patients. *The American Journal Of Psychiatry*. 148(3): 374-375.

Hertzberg M A; Moore S D; Feldman M E; Beckham J C; (2001) A preliminary study of bupropion sustained-release for smoking cessation in patients with chronic posttraumatic stress disorder. *Journal Of Clinical Psychopharmacology*. 21(1): 94-98.

Hill K P; Chang G (2007) Cognitive behavioral therapy and nicotine replacement for smoking cessation in psychiatric outpatients with major depression.. *Addictive Disorders & Their Treatment*. 6(2): 67-73.

Kelly Deanna L; McMahon Robert P; Weiner Elaine, Boggs Douglas L; Dickinson Dwight, Conley Robert R; Buchanan Robert W; (2008) Lack of beneficial galantamine effect for smoking behavior: a double-blind randomized trial in people with schizophrenia. *Schizophrenia Research*. 103(1-3): 161-168.

Kisely S R; Wise M, Preston N, Malmgren S, Shannon P (2003) A group intervention to reduce smoking in individuals with psychiatric disorder: Brief report of a pilot study. *Australian and New Zealand Journal of Public Health*. 27(1): 61-63.

Li J, Zhang T-L, Wang B, Li X-W. An efficacy analysis of bupropion for smoking cessation in schizophrenia. Zhongguo Xinyao yu Linchuang Zazhi. 2009;28(3):231-4.

McEvoy J, Freudenreich O, McGee M, VanderZwaag C, Levin E, Rose J (1995) *Clozapine decreases smoking in patients with chronic schizophrenia* **37**:550-552 .

McEvoy, J. P., O. Freudenreich, et al. (1999). Smoking and therapeutic response to clozapine in patients with schizophrenia. *Society of Biological Psychiatry* **46**: 125-129.

McFall M, Saxon AJ, Thompson CE, Yoshimoto D, Malte C, Straits-Troster K, Kanter E, Zhou XH, Dougherty CM, Steele B (2005) Improving the rates of quitting smoking for veterans with posttraumatic stress disorder.. *The American Journal of Psychiatry*. 162(7): 1311-9.

McFall Miles, Saxon Andrew J; Malte Carol A; Chow Bruce, Bailey Sara, Baker Dewleen G; Beckham Jean C; Boardman Kathy D; Carmody Timothy P; Joseph Anne M; Smith Mark W; Shih Mei-Chiung, Lu Ying, Holodniy Mark, Lavori Philip W; (2010) Integrating tobacco cessation into mental health care for posttraumatic stress disorder: A randomized controlled trial.. *JAMA: Journal of the American Medical Association*. 304(22): 2485-2493.

Morris Chad D; Waxmonsky Jeanette A; May Mandy G; Tinkelman David G; Dickinson Miriam, Giese Alexis A; (2011) Smoking reduction for persons with mental illnesses: 6-month results from community-based interventions. *Community Mental Health Journal*. 47(6): 694-702.

Panchas GN. Cather C, Pratt SA, Hoeppner B, Nino J, Carlini SV, Achtyes ED, Lando H, Mueser KT, Rigotti NA, Goff DC, Evins AE (2012) Varenicline for smoking cessation in schizophrenia: safety and effectiveness in a 12-week, open-label trial. *Journal of Dual Diagnosis*. 8(2):117-125.

Roll J M; Higgins S T; Steingard S, McGinley M (1998) Use of monetary reinforcement to reduce the cigarette smoking of persons with schizophrenia: a feasibility study. *Experimental and Clinical Psychopharmacology*. 6(2): 157-161.

Saxon Andrew J; Baer John S; Davis Tania M; Sloan Kevin L; Malte Carol A; Fitzgibbons Kerry, Kivlahan Daniel R; (2003) Smoking cessation treatment among dually diagnosed individuals: Preliminary evaluation of different pharmacotherapies.. *Nicotine & Tobacco Research*. 5(4): 589-596.

Smith Robert C; Lindenmayer Jean-Pierre, Davis John M; Cornwell James, Noth Kathryn, Gupta Sanjay, Sershen Henry, Lajtha Abel (2009) Cognitive and antismoking effects of varenicline in patients with schizophrenia or schizoaffective disorder.. *Schizophrenia Research*. 110(1-3): 149-155.

Steinberg ML, Ziedonis DM, Krejci JA, Brandon TH. Motivational interviewing with personalised feedback: a brief intervention for motivating smokers with schizophrenia to seek treatment for tobacco dependence. Journal of Consulting and Clinical Psychology. 2004;72(4):723-8.

Szombathyne-Meszaros, Z., J. A. Dimmock, et al. (2010). "ORAL NALTREXONE TREATMENT FOR ALCOHOL DEPENDENCE IN SCHIZOPHRENIA IS NOT EFFECTIVE FOR SMOKING CESSATION." Alcoholism-Clinical and Experimental Research **34**: 176A-176A

Thorsteinsson H S; Gillin J C; Patten C A; Golshan S, Sutton L D; Drummond S, Clark C P; Kelsoe J, Rapaport M (2001) The effects of transdermal nicotine therapy for smoking cessation on depressive symptoms in patients with major depression. *Neuropsychopharmacology: Official Publication Of The American College Of Neuropsychopharmacology*. 24(4): 350-358.

Tidey J W; O'Neill S C; Higgins S T; (2002) Contingent monetary reinforcement of smoking reductions, with and without transdermal nicotine, in outpatients with schizophrenia. *Experimental and Clinical Psychopharmacology*. 10(3): 241-247.

Tidey Jennifer W; Rohsenow Damaris J; Kaplan Gary B; Swift Robert M; Reid Netesha (2011) Effects of contingency management and bupropion on cigarette smoking in smokers with schizophrenia. *Psychopharmacology*. 217(2): 279-287.

Weinberger AH, Vessicchio JC, Sacco KA, Creeden CL, Chengappa KN, George TP (2008) *A preliminary study of sustained-release bupropion for smoking cessation in bipolar disorder*. Abstract.

Weiner E, Ball MP, Summerfelt A, Gold J, Buchanan RW. Effects of sustained-release bupropion and supportive group therapy on cigarette consumption in patients with schizophrenia. American Journal of Psychiatry. 2001;158(4):635-7.

Weiner Elaine, Buchholz Alison, Coffay Agnes, Liu Fang, McMahon Robert P; Buchanan Robert W; Kelly Deanna L; (2011a) Varenicline for smoking cessation in people with schizophrenia: a double blind randomized pilot study. *Schizophrenia Research*. 129(1): 94-95.

Weiner E, Ball P, Buchholz AS, Gold JM, Evins AE, McMahon RP, et al. Bupropion sustained release added to group support for smoking cessation in schizophrenia: a new randomized trial and a meta-analysis. Journal of Clinical Psychiatry. 2011b;73(1):95-102.

Williams JH, Gandhi KK, Foulds J, Steinberg M, Lu S-EL, Masumova F, et al. No advantage for high dose compared to regular dose nicotine patch on short-term abstinence rates in schizophrenia Society for Research on Nicotine and Tobacco; 2007; Austin, Texas, USA.

Williams JM, Steinberg ML, Zimmermann MH, Gandhi KK, Stipelman B, Budsock PD, Ziedonis DM (2010) Comparison of two intensities of tobacco dependence counseling in schizophrenia and schizoaffective disorder. *Journal of substance abuse treatment*. 38(4): 384-93.

Wojtyna E J; Dosiak M M; (2009) Cognitive-behaviour therapy to enhancing self-esteem concerns improves smoking cessation outcome in patients with mental disorders: The pilot study. *European Psychiatry*. 24: Abstract P02-19.

APPENDIX 7. EVIDENCE TABLE FOR INCLUDED STUDIES

Study details P	Population and setting	Method of allocation	Outcomes and	Results	Notes
		to intervention/control	methods of analysis		
Authors: Akbarpour Year: 2010 Study design: Randomised controlled trial Quality score: + External validity: + Solution With the control of t	Source population: Tehran, Iran Eligible population: Razi psychiatric Teaching Hospital, University of Social Welfare and Rehabilitation Sciences Selected population: Male smoking in-patients with schizophrenia. DSM- IV-TR criteria used Excluded population: Contraindications to bupropion, serious co- morbid psychiatric illnesses, recent history of alcohol use in previous 3 months, history of allergic response to bupropion Setting: In-patients			Primary outcomes: Multivariate analysis found bupropion was significantly related to smoking cessation (p=0.03) Secondary outcomes: A significant reduction in the number of cigarettes smoker per day from baseline to week 8 in the bupropion group (mean 15.0 versus 11.1; p=0.008), but no significant reduction in the placebo group (mean 13.1 versus 13.4; p=0.72). Attrition details: No drop- outs reported	Limitations identified by author: None reported Limitations identified by team: unclear methods used for randomization, unclear ITT analysis, small sample size, short follow-up, no bio-verification of abstinence Evidence gaps and/or recommendations for future research: None reported Source of funding: Not reported

Study details	Population and setting	Method of allocation	Outcomes and	Results	Notes
		to intervention/control	methods of analysis		
Authors: Axtmayer	Source population: USA,	Method of allocation:	Primary outcomes:	Primary outcomes: A	Limitations identified by
Year: 2011	multi-site study	Unclear	Number of cigarettes	significant reduction in	author: Not reported
Study design:	Eligible population:	Intervention description:	smoked per day	the number of cigarettes	Limitations identified by
Randomised controlled	Veterans Affairs Smoking	Telephone care	Secondary outcomes:	smoked from baseline to	team: Insufficient details
trial	cessation coordination	coordination programme	N/A	follow-up for participants	given in abstract, small
Quality score: -	programme, mental	with counselling from a	Follow-up periods: Two	who received at least one	sample size, criteria for
External validity: -	health providers referred	State Quitline	months post enrollment	counselling session in	mental health disorder
	participants	Control description: Face-	Method of analysis:	both the State Quitline	not provided, only
	Selected population:	to-face counselling from a	Unclear	(mean 16.1 versus 9.3	performed within group
	Smokers with mental	Veterans Affairs		cigarettes/day; p<0.0009)	comparisons, no bio-
	illness	counsellor		and Veteran Affairs	verification of smoking
	Excluded population: Not	Sample sizes: 128		counsellor (mean 17.9	status
	reported	Intervention n= Unclear		versus 11.1	Evidence gaps and/or
	Setting: Outpatients	Control n= Unclear		cigarettes/day; p=0.001)	recommendations for
		Baseline comparisons:		groups. No comparisons	future research: None
		Unclear		were made between	reported
		Study sufficiently		treatment groups.	Source of funding: Not
		powered? No, stated		Secondary outcomes:	reported
		required sample size of		N/A	
		1500 participants		Attrition details: No drop-	
				outs reported	

Study details	Population and setting	Method of allocation	Outcomes and	Results	Notes
		to intervention/control	methods of analysis		
Authors: Baker	Source population:	Method of allocation:	Primary outcomes:	Primary outcomes: No	Limitations identified by
Year: 2006	Sydney and Newcastle	Draw a sealed envelope	Continuous abstinence	significant difference	author: No control for
Study design:	region of New South	from a set of envelopes in	(bio-verified by expired	between the high low	therapy time
Randomised controlled	Wales, Australia	which there was an initial	CO<10ppm), point	intensity behavioural	Limitations identified by
trial	Eligible population:	equal distribution of	prevalence smoking	therapy programme with	team: No further
Quality score: +	Referrals from community	allocation at each site	abstinence	NRT and the low intensity	limitations identified
External validity: ++	health agencies (82%), in-	Intervention description:	Secondary outcomes:	programme on	Evidence gaps and/or
	patients psychiatric units	High intensity	Smoking reduction	continuous abstinence at	recommendations for
	(8%), schizophrenia	behavioural: Eight one	Follow-up periods: 3, 6,	three months (OR 2.95,	future research: Further
	register (7%), in-patients	hour individual sessions	and 12 months	95% CI 0.83-10.53), 6	studies needed to
	were contacted two	of motivational	Method of analysis:	months (OR 2.84, 95% CI	evaluate long term NRT
	months post-discharge	interviewing and CBT plus	Repeated measures	0.48-16.67), or 12 months	use or extended CBT
	Selected population:	NRT in addition to	ANOVA, logistic	(OR 5.28, 95% CI 0.31-	interventions, allowing for
	Smokers with non-acute	treatment as usual and	regression	90.20) follow-up. Similar	resumption of treatment
	psychotic disorders, 18+	provision of booklets for		non-significant findings	following relapse.
	years, 15+ cigarettes per	smoking cessation and for		were seen for 7 day point	Development of more
	day, ICD 10 diagnosis of	supporters		prevalence abstinence (3	efficacious interventions
	psychotic disorder	Control description:		months, OR 2.78, 95% CI	among smokers with
	Excluded population:	Treatment as usual		0.96-8.07; 6 months, OR	severe mental illness who
	preclude nicotine	included access to general		2.54, 95% CI 0.70-9.28; 12	do not respond to
	patches, acutely	practitioner and publicly		months, OR 1.72, 95% CI	treatments assessed in
	psychotic, if so re-	funded community health		0.58-5.09). Secondary	this study. Studies should
	assessed one month post	teams, received the same		outcomes: Participants in	address differential
	screening, having	booklets and assessment		the high intensity	benefits associated with
	acquired cognitive	schedules as intervention		programme with NRT	type of anti-psychotic
	impairment	group		were significantly more	medications used.
	Setting: Outpatients	Sample sizes: 298		likely to have reduced	Source of funding:
		Intervention n= 147		their smoking by 50% or	National Health and
		Control n= 151		more relative to baseline	Medical research Council,
		Baseline comparisons: No		at 3 months (OR 3.89,	Rotary, and Community
		baseline differences		95% CI 1.9-7.89) and 12	Health and Tuberculosis,
		between the groups		months (OR 2.09, 95% CI	Australia. NRT provided
		Study sufficiently		1.03-4.27); but no	free of charge by

	powered? Unclear	significant effect was seen at 6 months follow-up (OR 1.88, 95% CI 0.92-3.82). Attrition details: Intention to treat analysis assuming drop outs were smokers	GlaxoSmithKline

Study details Popu	pulation and setting	Method of allocation	Outcomes and	Results	Notes
		to intervention/control	methods of analysis		
Year: 2009 Study design: Uncontrolled before and after study Quality score: - External validity: + Reference to the state of the state	urce population: dney and Newcastle gion of New South ales and Melbourne, toria, Australia gible population: ferrals from community alth agencies, general actitioners, psychiatric abilitation services ected population: 18+ ars, 15+ cigarettes per y, ICD 10 diagnosis of actual psychotic order cluded population: eclided population: eclided NRT, brain injury exting: Outpatients	Method of allocation: None Intervention description: Nine sessions of treatment programme based on healthy lifestyle intervention with motivational interviewing Control description: Pre- treatment programme baseline, no intervention Sample sizes: 48 Intervention n= 48 Control n= 48 Baseline comparisons: Within-participant design Study sufficiently powered? Not reported	Primary outcomes: Continuous abstinence (CO<10ppm), point prevalence abstinence (7 day) Secondary outcomes: N/A Follow-up periods: mean 19.6 weeks from baseline period Method of analysis: Paired t-tests	Primary outcomes: Significant reductions in the number of cigarettes smoked per day from baseline to post-treatment assessment (mean 30.8 versus 17.2; p<0.001). 11.6% of the participants were continuously abstinent (bio-verified with expired CO levels), and 18.6% achieved 7 day point prevalence abstinence, from quit date to the post-treatment assessment. Secondary outcomes: N/A Attrition details: Lost 5 participants, excluded from analysis	Limitations identified by author: Absence of control group, no longer term follow-up Limitations identified by team: Uncontrolled before and after study, different length of time for before and after phases Evidence gaps and/or recommendations for future research: RCT needed to extend the length of intervention given in order to encourage further dietary changes which compares treatment with control group Source of funding: Australian Commonwealth Department of Health and Ageing. GlaxoSmithKline provided NRT

Study details	Population and setting	Method of allocation	Outcomes and	Results	Notes
		to intervention/control	methods of analysis		
Authors: Barnett Year: 2008 Study design: Randomised controlled trial Quality score: + External validity: +	Source population: California, USA Eligible population: Langley Porter Psychiatric Institute and Kaiser Permanente Northern California Selected population: Current diagnosis of unipolar depressions, smoked at least one cigarette per day. Participants did not need to be interested in quitting smoking Excluded population: Contraindication to pharmacological treatment, history of bipolar disorder or conditions such as dementia that might interfere with comprehension Setting: Outpatients	to intervention/control Method of allocation: Unclear Intervention description: Stepped care: 3 scheduled assessment of readiness of quit smoking using a computer-mediated evaluation that was reviewed by smoking cessation counsellor. If showed contemplation of quitting or participants wanted treatment, then treatment commences. Six sessions of psychological counselling and up to 10 weeks of NRT with dermal patch. Those who continued to smoke after this treatment were offered bupropion SR and two additional counselling sessions Control description: Brief contact: receive printed		Primary outcomes: Participants who received stepped care were more likely to be abstinent from smoking at the end of the 18 months follow-up than those in the brief contact group (24.6% versus 19.1%; p value not reported). Secondary outcomes: N/A Attrition details: No dropouts reported	Limitations identified by author: None reported Limitations identified by team: Insufficient methods about the trial was the paper focuses on cost-effective rather than effectiveness of treatment Evidence gaps and/or recommendations for future research: None reported pertaining smoking cessation Source of funding: National Institute on Drug Abuse
	comprehension	sessions Control description: Brief contact: receive printed top-smoking guide and a list of smoking cessation programmes from the smoking study staff			
		Sample sizes: 322 Intervention n= 163 Control n= 159			

Baseline comparisons: Similar at baseline Study sufficiently powered? Unclear, but sample size appears	
adequate	

Study details	Population and setting	Method of allocation	Outcomes and	Results	Notes
		to intervention/control	methods of analysis		
Authors: Bloch Year: 2010 Study design: Randomised controlled trial Quality score: - External validity: -	Source population: Northern Israel Eligible population: Two community mental health centres and two ambulatory clinics, referred by treatment team Selected population: DSM-IV-TR criteria for schizophrenia or schizoaffective disorder, clinically stable, stable dose or anti-psychotic drug at least one month prior to start date, stable cigarette habits, expressed strong desire to quit or at least significantly reduce the number of cigarettes smoked Excluded population: Not reported Setting: Outpatients	Method of allocation: Randomly allocated based up on arrival Intervention description: Following 2 week stabilisation period, Bupropion SR (150mg/day for 3 days increasing to 300mg/day) and CBT, for 14 weeks Control description: placebo and CBT, for 14 weeks Sample sizes: 61 Intervention n= 45 Control n= 16 Baseline comparisons: Differences seen in demographics as based only completers only Study sufficiently powered? Unclear	Primary outcomes: Self-reported cigarette consumption Secondary outcomes: N/A Follow-up periods: 7 and 14 weeks Method of analysis: Generalized linear modeling, but unadjusted statistics only presented	Primary outcomes: No significant treatment effect was seen for the self-reported number of cigarettes smoked per day between the bupropion and placebo groups at the end of 14 weeks (p>0.1); however, a significant reduction in the number of cigarettes smoked was seen when comparing baseline to week 14 (p<0.001). Secondary outcomes: N/A Attrition details: Large drop-out rate (only evaluated 21 in intervention group and 11 in control group), most drop outs due to lack of motivation	Limitations identified by author: Small sample size, self-report outcome Limitations identified by team: Completers analysis when high dropout rate, short follow-up Evidence gaps and/or recommendations for future research: Larger sample sizes for smoking cessation trials in schizophrenia, trials in both males and females Source of funding: National Alliance for Research on Schizophrenia and Depression, partially supported by Phillip Morris USA and Phillip Morris International

Study details	Population and setting	Method of allocation	Outcomes and	Results	Notes
		to intervention/control	methods of analysis		
Authors: Brown Year: 2003 Study design: Randomised controlled trial Quality score: + External validity: +	Source population: Rhode Island, USA Eligible population: Private psychiatric hospital, staff approved those admitted to Butler hospital to be approached Selected population: 13-17 year olds, reporting smoking at least one cigarette per week for 4 weeks before hospitalisation, access to phone, DSM-IV criteria for anxiety disorder, disruptive and behavioural disorder, substance related disorder Excluded population: DSM –IV criteria for current psychotic disorder Setting: In-patient			Primary outcomes: The study demonstrated no significant difference between the treatment groups on the number of cigarettes smoked per day at 12 months follow-up (p=0.74). Additionally, 7 day point prevalence (bioverified with expired CO and saliva cotinine) was not significantly difference at one month (11.0% versus 11.0%), 6 months (13.3% versus 8.5%), or 2 months (14.0% versus 9.9%) follow-up (all p>0.30). Over the 12 month follow-up, no significant difference was seen in the odds of abstinence between the treatment groups (OR 1.16, 95% CI 0.59-2.31; p=0.38); however, the study reported having an anxiety disorder was associated with a higher odds of abstinence (OR 4.71, 95% CI 2.19-10.12; p=0.0001). Secondary outcomes: On	Limitations identified by author: high participation refusal rate, caution needed to how generalisable the results are to general population of adolescent smokers Limitations identified by team: Level of contact different between groups so difference may be due to this rather than content of treatment, specific to in-patients Evidence gaps and/or recommendations for future research: future studies explore allowing for matching in design so those with low motivation to change receive motivational interviewing, and those with high motivation to change receive more directive, skills based approach Source of funding: Not reported

	age of first cigarette Study sufficiently powered? Unclear	the motivational interviewing group had significantly higher self-efficacy (confidence in ability to refrain from smoking) compared to those receiving brief advice (p=0.04).	
		Attrition details: No dropouts reported	

Study details	Population and setting	Method of allocation	Outcomes and	Results	Notes
		to intervention/control	methods of analysis		
Authors: Chen Year: 2002 Study design: Interrupted time series with non- equivalent control group (note: from the methods this appears to be a RCT) Quality score: - External validity: -	Source population: Taiwan, China Eligible population: One day-care ward in psychiatric hospital, Selected population: DSM — IV criteria for schizophrenia or schizoaffective disorder, 20+ cigarettes per day, participants who could stay for at least 60 minutes to participate in study, literate, willing to complete questionnaire Excluded population: acute, consciously confused, violent behaviours or tendencies, excluded also if they have not attended half of the allocated sessions Setting: Outpatients	Method of allocation: Unclear Intervention description: Smoking cessation programme – closed and time limited format. 8 sessions twice per week of 1 hour duration per session, for 4 weeks Control description: Completed all assessments during the same period but received no treatment Sample sizes: 65 Intervention n= 23 Control n= 42 Baseline comparisons: There were no significant differences between the groups Study sufficiently powered? States a sample size of 65 is needed for three was of data; however insufficient details given to replicate	methods of analysis Primary outcomes: Point prevalence smoking abstinence (7 day) Secondary outcomes: N/A Follow-up periods: 8 weeks Method of analysis: Generalizing estimating equations, chi-squared test, t test	Primary outcomes: 8% and 16% 7 day point prevalence quit rates in the smoking cessation programme group at week 4 and week 8. Insufficient details were given regarding the quit rates of the control group. Secondary outcomes: N/A Attrition details: One drop out in intervention group	Limitations identified by author: One psychiatric hospital Limitations identified by team: Methods very unclear, no bio-verified smoking abstinence, control group had no intervention, short outcome Evidence gaps and/or recommendations for future research: None reported Source of funding: Not reported

Study details	Population and setting	Method of allocation	Outcomes and	Results	Notes
		to intervention/control	methods of analysis		
Authors: Chou Year: 2004 Study design: Randomised controlled trial Quality score: - External validity: +	Source population: Taiwan, China Eligible population: One day care ward in psychiatric hospital Selected population: 18+ years, 15+ cigarettes per day for at least one years, at least 45.4 kg weight Excluded population: allergy, hypersensitivity to transdermal adhesives, serious or unstable cardiac, hypertensive, renal, pulmonary, endocrine, neurological disorder, NRT use in past 6 months, current use of any smoking medication, regular use of non- cigarette tobacco product Setting: Unclear	Method of allocation: Randomised matching on expired CO levels Intervention description: NRT patch, 14 mg/day for weeks 1-6, 7mg/day weeks 7-8 Control description: No description Sample sizes: 68 Intervention n= 26 Control n= 42 Baseline comparisons: No significant differences were found between the groups Study sufficiently powered? States a sample size calculation based on GEE model found 68 people with 7 waves of data were sufficient to detect a medium effect size	Primary outcomes: Continuous and point prevalence abstinence (bio-verified by CO<10ppm) Secondary outcomes: Expired CO levels, self-reported cigarettes per day Follow-up periods: 8 weeks Method of analysis: Generalized estimating equations, chi-squared	Primary outcomes: Point prevalence abstinence (bio-verified by CO<10ppm) were higher in the NRT patch group (26.9%) as compared to placebo (0%) at 3 months follow-up. Secondary outcomes: Significantly greater reductions in the NRT patch group from the end of the first week of patch use for expired CO levels (p<0.0001) and self-reported number of cigarettes smoked per day (p<0.001), and continued being reduced through to 3 months follow-up (CO levels, p<0.0001; self-reported number of cigarettes smoked per day, p<0.0001) compared to placebo Attrition details: No dropouts reported	Limitations identified by author: Almost completely male smoker, small sample size, short follow-up Limitations identified by team: Insufficient details regarding population of control group. Control group had no intervention Evidence gaps and/or recommendations for future research: Longer follow-up of same intervention in future trials, evaluation of relapse prevention interventions Source of funding: NRT provided by Novartis Consumer Health

Study details	Population and setting	Method of allocation	Outcomes and	Results	Notes
		to intervention/control	methods of analysis		
Authors: Cornelius Year: 1997 Study design: Randomised controlled trial Quality score: + External validity: ++	Source population: Pittsburgh, USA Eligible population: Western Psychiatric Institute and Clinic, psychiatric hospital Selected population: Comorbid depression and alcohol dependence, DSM-III-R, 10+ cigarettes per day Excluded population: Bipolar, schizoaffective, schizophrenia, hyperthyroidism, hyperthyroidism, lover disease, cardiac or renal impairment, mental retardation, received antipsychotic or antidepressant medication in the month before admission, <18 or >65 years of age Setting: Inpatient	Method of allocation: Randomisation stratified by gender and race Intervention description: Fluoxetine, one capsule (20mg) per day, could be increased to 2 capsules per day after 2 weeks if substantial residual depressive symptoms persisted (however, this was rare). Usual care in outpatients clinics of weekly supportive psychotherapy sessions Control description: Placebo capsule. Usual care in outpatient clinics of weekly supportive psychotherapy sessions Sample sizes: 25 Intervention n= 12 Control n= 13 Baseline comparisons: No differences between groups at baseline Study sufficiently powered? Unclear	Primary outcomes: self-reported number of cigarettes per day Secondary outcomes: N/A Follow-up periods: 12 weeks Method of analysis: ANOVA adjusting for gender and race	Primary outcomes: Self-reported number of cigarettes smoked per day was fewer in the fluoxetine group compared to placebo (mean 16.2 versus 22.3 cigarettes/day) across the 12 weeks; however, the difference when comparing the treatment groups was not statistically significant. Secondary outcomes: N/A Attrition details: No dropouts reported	Limitations identified by author: Modest sample size, lack of long term follow-up Limitations identified by team: Self-reported outcome Evidence gaps and/or recommendations for future research: Large, double-blind, placebo-controlled studies with selective serotonin agents in depressed alcoholic smokers Source of funding: National Institute on Alcohol Abuse and Alcoholism, National In statute on Drug Abuse, National Institute on Mental Health CRC

Study details	Population and setting	Method of allocation	Outcomes and	Results	Notes
		to intervention/control	methods of analysis		
Authors: Culhane	Source population:	Method of allocation:	Primary outcomes:	Primary outcomes: The	Limitations identified by
Year: 2008	Massachusetts, USA	Unclear	Continuous abstinence	amalgamated findings	author: Small sample size,
Study design: Two	Eligible population: Five	Intervention 1	(week 9-12, bio-verified	from the two studies	small number achieving
randomised controlled	urban community mental	description: Bupropion SR	by CO<9ppm)	reported no significant	continuous abstinence,
trials	health centres	(300mg/day) and CBT	Secondary outcomes:	differences in continuous	not generalisable to larger
Quality score: -	Selected population:	Intervention 2	N/A	abstinence (weeks 9-12)	population of outpatients
External validity: +	Adults with schizophrenia	description: Bupropion SR	Follow-up periods: 12	between the treatment	with schizophrenia who
	or schizoaffective	(300mg/day) and CBT and	weeks	groups; however, a re-	are trying to stop
	disorder (depressive	NRT patch (initiated on	Method of analysis:	analysis of the findings	smoking, short follow-up
	type), DSM-IV criteria,	quit date) 21 mg/day for 4	Manual stepwise forward	found the combination of	Limitations identified by
	stable symptoms, stable	weeks, decreasing to	selection logistic	bupropion and NRT	team: Methods unclear,
	dose of antipsychotic	14mg/day for 2 weeks,	regression	patches were significantly	influence of extra 10
	medication for 30 days,	decreasing to 7 mg/day		more likely to be	participants not clear
	smoked 10+ cigarettes	for 2 weeks). NRT gum		abstinent (weeks 9-12)	Evidence gaps and/or
	per day, willing to set quit	(2mg used a required up		compared to placebo (OR	recommendations for
	date within 4 weeks of	to 9 pieces per day)		9.16, 95% CI 1.02-82.2;	future research: None
	enrollment	Control description:		p=0.04); however, no	reported
	Excluded population:	Placebo (no further		significant difference in	Source of funding:
	DSM-IV for current major	description). Ten further		abstinence (week 9-12)	National Heart, Lung, and
	depressive disorder,	patients were added to		was detected for single	Blood Institute,
	substance use disorder,	the analysis of trial 2 who		treatment of bupropion	Department of Health and
	taking bupropion or NRT	were not medically		or NRT patches compared	Human Substance Abuse
	at screening, seizure	eligible to receive		to placebo (OR 5.27, 95%	and Mental Health
	disorder, history of	bupropion SR , but		CI 0.64-43.2; p=0.16).	Services Administration,
	bulimia, mania, current	received open NRT and		Secondary outcomes:	National Institute of
	clozapine >500mg/day	CBT		N/A	Mental Health, National
	without therapeutic dose	Details of CBT: all		Attrition details: Not	Institute on Drug Abuse.
	of an anticonvulsant	participants received 12		reported	Financial disclosures for
	Setting: Outpatients	sessions of weekly			some authors
		smoking cessation group			
		programme			
		Sample sizes: Not			
]	reported			

re In re Co	ntervention 1 n= not eported ntervention 2 n= not eported ontrol n= not reported aseline comparisons:		
St	ot reported tudy sufficiently owered? Unclear		

Study details	Population and setting	Method of allocation	Outcomes and	Results	Notes
		to intervention/control	methods of analysis		
Authors: Currie Year: 2008 Study design: Quasi- randomised controlled trial Quality score: + External validity: +	Source population: Calgary, Alberta, Canada Eligible population: Community organizations and down-town mental health clinics Selected population: Severe and persistent mental illness with an interest in quitting smoking (schizophrenia, mood disorders, other conditions), on one or more psychotic medications including antipsychotics, mood stabilizers, anxiolytics, antidepressants Excluded population: Not reported Setting: Outpatients	to intervention/control Method of allocation: Alternating assignment Intervention description: 8 session version of smoking cessation program derived from popular treatment protocol "Freedom from Smoking", particularly tailored for persons with mental illness. NRT patches and gum encouraged Control description: 4 session version of smoking cessation program derived from popular treatment protocol "Freedom from Smoking", particularly tailored for persons with mental illness. NRT patches and gum encouraged Sample sizes: 85 Intervention n= not reported Control n= not reported Baseline comparisons: No difference were found	Primary outcomes: Point prevalence abstinence (7 days, bio-verified with expired CO<10ppm) Secondary outcomes: Number of cigarettes per day in non-quitters Follow-up periods: 3, 6, and 12 months Method of analysis: Not reported	Primary outcomes: 7 day point prevalence abstinence, bio-verified by expired CO, were higher in the 8 session version than the 4 session version at all time points (post-treatment, 13% versus 21%; 3 months, 15% versus 24%; 6 months, 8% versus 29%; 12 months, 21% versus 27%; no p values could be determined for the comparisons). Additionally, the study reported post-treatment 7 day point prevalence was higher in males than females (69% versus 31%, p<0.01). Secondary outcomes: Not reported by treatment group Attrition details: High follow-up rates (3 months: 100% versus 93%, 6 months: 97% versus 88%, 12 months: 97% versus 88%, 12 months: 97% versus 83%).	Limitations identified by author: Non-random assignment, different program lengths, low quit rate Limitations identified by team: Lack of continuous abstinence Evidence gaps and/or recommendations for future research: Further research in same area Source of funding: Alberta Alcohol and Drug Abuse Commission Tobacco Reduction Phase I grant

	Study sufficiently powered? Unclear		

Study details Po	Population and setting	Method of allocation	Outcomes and	Results	Notes
		to intervention/control	methods of analysis		
Authors: Dalack Year: 1999 Study design: Non- randomised cross-over trial Quality score: - External validity: + So m ni di se External validity: +	Source population: USA Eligible population: Ann Arbor Veterans Affairs Medical Centre Selected population: DSM-III-R criteria for schizoaffective disorder, moderate to severe nicotine dependence, absence of current non- nicotine substance use disorder, no history of serious medical illness Excluded population: Not reported Setting: Outpatients			Primary outcomes: Similar numbers of cigarettes were smoked per day on NRT compared to placebo (mean 25.3 versus 26.1 cigarettes per day). Secondary outcomes: Mean expired CO levels decreased by 15% during the active compared to the placebo patch condition, but this was not statistically significant (p=0.14). Attrition details: All participant completed the protocol	Limitations identified by author: Population not trying to cut down or quit, short follow-up, small sample size Limitations identified by team: Not randomised Evidence gaps and/or recommendations for future research: None reported Source of funding: Research Advisory Group, Department of Veterans Affairs

Study details	Population and setting	Method of allocation	Outcomes and	Results	Notes
		to intervention/control	methods of analysis		
Authors: De Leon Year: 2005 Study design: Randomised controlled trial Quality score: + External validity: +	Source population: USA Eligible population: Large population state hospital psychiatric patients, recruited or referred for clozapine treatment Selected population: Severe treatment refractor symptoms that had affected their individual lives for a quarter of a century of more and precipitated numerous psychiatric hospitalisations. DSM-III-R schizophrenia or schizoaffective disorder, not shown satisfactory clinical response to treatment with at least three neuroleptic drugs, had Clinical Global Impression Scale of moderately ill, had Brief Psychiatric Rating Scale total of at least 45 Excluded population: Not reported Setting: In-patients	Method of allocation: Unclear Intervention 1 description: 600mg/day clozapine Intervention 2 description: 300mg/day clozapine Control description: 100mg/day clozapine Further information: Naturalistic baseline period for 4 weeks, given 10mg/day haloperidol treatment, then 1 week wash-out period. During trial, free cigarette packs given to patients at standard smoking times in unit, or on their ground privileges. Non- responsive participants went on to a second and/or third 16 week double blond trial at the remaining doses Sample sizes: 50 smokers and non-smokers (44 entered 4 week baseline phase, analysis based on 38 participants who smoked but some individuals were included	Primary outcomes: Plasma cotinine levels (ng/ml) Secondary outcomes: N/A Follow-up periods: 16 weeks Method of analysis: within-groups tests only	Primary outcomes: no significant changes in plasma nicotine from baseline to week 16 in the 100mg/day (p=0.7), 300mg/day (p=0.4), 600mg/day (p=0.6) treatment groups Secondary outcomes: N/A Attrition details: Dropouts of 2 participants in 100mg and 600mg groups, used last observation carried forward approach	Limitations identified by author: Type II error (lack of power) Limitations identified by team: Only within group tests performed Evidence gaps and/or recommendations for future research: Further prospective studies of clozapine patients using nicotine levels are needed Source of funding: US National Institute of Mental Health, Novartis Research Institute provided free medication

Review	4:	Appendices
--------	----	-------------------

more than once) Intervention 1 n= 21 Intervention 2 n= 27 Control n= 12 Baseline comparisons: Unclear	
Study sufficiently powered? Unclear	

Study details	Population and setting	Method of allocation	Outcomes and	Results	Notes
		to intervention/control	methods of analysis		
Authors: Dixon Year: 2009 Study design: Cluster randomised controlled trial Quality score: ++ External validity: ++	Source population: Baltimore region, USA Eligible population: six community mental health centres, 20 randomly selected charts of patients from each clinic every 2 months, psychiatrists and clinical staff reviewed patient roster who thought to meet the inclusion criteria Selected population: DSM-IV criteria for schizophrenia spectrum disorder or affective psychoses or other psychoses, 18-64 years, at least 1 cigarette per month, English speaking, at least 2 appointments with psychiatrist in past 6 months, informed consent Excluded population: Not reported Setting: Outpatients	Method of allocation: Randomised each pair of clinics, one to each treatment Intervention description: Clinics wide immediate implementation of the 5 A's (i. assessing whether the participant smoked, ii. advising identified smokers to quit immediately, iii. assess the willingness of the participant to make a quit attempt within the next 30 days, iv. assist those identified as willing to make optimal quitting plans, which included provision of education handouts, v. arrange for next visit, which was likely to include group behavioural therapy) Control description: Delayed implementation of 5 A's for 6 months, then implemented after delay Sample sizes: 304 Intervention n= 156 Control n= 148 Baseline comparisons:	Primary outcomes: Point prevalence (7 day, bioverified by expired CO<10ppm) Secondary outcomes: Self-report number of cigarettes smoked per week Follow-up periods: 6 months Method of analysis: Mixed effect hierarchical linear model or logistic regression, or generalized estimating equation	Primary outcomes: No significant difference from baseline to 6 months follow-up for whether the participant had smoked in the last 7 days between the immediate and delayed implementation groups (self-report smoking status, p=0.73; expired CO<10ppm, p=0.14). Secondary outcomes: No significant difference was seen from baseline to 6 months follow-up for in the number of cigarettes smoked in the last 7 days between the immediate and delayed implementation groups (p=0.36). Attrition details: Overall follow-up rates of 84% at 6 months and 77% at 12 months, stated intention to treat analysis	Limitations identified by author: Relatively short term follow-up, participants not selected based on motivation, sites may have varied Limitations identified by team: No further limitations identified Evidence gaps and/or recommendations for future research: None reported Source of funding: National Institutes of Drug Abuse

Review 4	4:	Appendices	
----------	----	-------------------	--

	Unclear Study sufficiently powered? Unclear		

Study details	Population and setting	Method of allocation	Outcomes and	Results	Notes
		to intervention/control	methods of analysis		
Authors: Dutra Year: 2012 Study design: Uncontrolled before and after study Quality score: - External validity: -	Source population: Massachusetts, USA Eligible population: Massachusetts General Hospital Selected population: DSM-IV diagnosis of schizophrenia, clinicall stable, stable dose of antipsychotic medication for at least 1 month, reported use of at least 10 cigarettes per day for at least 6 months, expired CO level>9ppm or salivary cotinine>20ng/ml, and willing to set a quit date in the next 2-3 weeks Excluded population: Lifetime history of dementia, neurodegenerative disease or other organic mental disorder, substance use disorder in past 6 months, major depressive disorder in past 6 months, inpatient hospitalization for suicide ideation in prior 12 months, current suicide or homicidal ideation, current unstable medical	Method of allocation: None Intervention description: Varenicline, 2mg/day for 12 weeks Control description: Baseline, no intervention Further information: All participants received 12 weekly one hour group session of cognitive behavioural therapy intended to promote smoking cessation Sample sizes: 102 (53 evaluable) Intervention n= 102 Control n= 102 Baseline comparisons: Within participant design Study sufficiently powered? No	Primary outcomes: 14 day point prevalence abstinence (bio-verified by CO<9ppm) Secondary outcomes: Not reported Follow-up periods: 12 weeks Method of analysis: Methods not reported clearly	Primary outcomes: 32 participants (60.4%) achieved 14 day point prevalence abstinence at 12 weeks. Secondary outcomes: Not applicable Attrition details: Only 53 participants from a potential of 102 were analysed	Limitations identified by author: Small sample size, concurrent administration of varenicline and cognitive behaviour therapy, no control group, concurrent medications for schizophrenia Limitations identified by team: Only 53 participants completed the 12 weeks smoking cessation trial (58%) Evidence gaps and/or recommendations for future research: None reported Source of funding: NIDA

illness, renal insufficiency, plan to continue to use other tobacco, use of investigational medication or device in past 30 days Setting: Outpatients		

	rvention/control met			Notes
Authors: Evins Source population: Method		ethods of analysis		
Randomised controlled trial Quality score: + External validity: + Selected population: DSM-IV diagnosis of schizophrenia, stable dose of antipsychotic medication for at least 4 weeks, reported cigarette use greater than half a packet per day and had desire to quit smoking Excluded population: Experiencing acute exacerbation of psychosis, active co-morbid substance abuse, bulimia, or if history of seizure disorder, if current, but not past, major depressive episode Setting: Outpatients Bupropic for 12 w Control of Placebo, Further received stop smoking treating then beg medicating group que program patients schizoph hour ses murse ex smoking counsell cognitive depressive episode Setting: Outpatients Bupropic for 12 w Control of Placebo, Further received stop smoking treating then beg medicating group que program patients schizoph hour ses murse ex smoking counsell cognitive depressive episode Setting: Outpatients Selected population: Placebo, Further received stop smoking group que program patients schizoph hour ses murse ex smoking counsell cognitive depressive episode Setting: Outpatients Sample: Interven Control of Baseline difference diffe	ntion description: ion SR, 150mg/day veeks description: o, for 12 weeks information: All d brief advice to poking from their g psychiatrist and gan study tion and CBT quit smoking group nme designed for swith hrenia, 9 weekly 1- ssions, co-led by xperience in g cessation ling and a ve behavioural ogist, focused on on, memory and x information ing sizes: 18 ntion n= 9	rimary outcomes: Point revalence abstinence io-verified by CO<9ppm reserum retinine<14ng/ml) recondary outcomes: Down reduction from reseline in self-reported garettes smoked per day reduction in expired Doy, expired CO levels reduction in expired Doy, expired CO levels rethod of analysis: repeated measures NOVA, chi-squared tests	Primary outcomes: 4 subjects achieved abstinence at quit date – 3 in bupropion and 1 in placebo (bio-verified) Abstinence reported in 1/9 on bupropion & 0/9 on placebo Smoking reduction reported in 6/9 on bupropion and 1/9 on placebo at 12 weeks At 6 months follow-up, 50% reduction in smoking in 3/9 on bupropion, 1/9 on placebo Week 12, expired CO more reduced in bupropion than placebo (p<0.01) and at week 24 (p=0.03), repeated measures ANOVA from week 4-12 (p<0.001), and during weeks 14-24 (p<0.001) CO levels lower by 14.8ppm more in bupropion than placebo during active treatment and 14.3ppm during follow-up Serum cotinine lower at week 12 from baseline in	Limitations identified by author: Small sample size Limitations identified by team: Insufficient information regarding population Evidence gaps and/or recommendations for future research: Harm reduction trial of bupropion SR and CBT in patients with schizophrenia. Trial of 300mg/day bupropion and combination of 300mg/day bupropion and NRT to assess if enhances effectiveness of smoking cessation in schizophrenia Source of funding: National Association for Research on Schizophrenia and Affective Disorders, and NIDA. GalaxoWelcome provided bupropion DR and identical placebo tablets

		(mean diff 108ng/ml).	
		Secondary outcomes: Attrition details: Only one participant dropped out	

Study details	Population and	Method of allocation	Outcomes and	Results	Notes
	setting	to	methods of analysis		
		intervention/control			
Authors: Evins	Source population:	Method of allocation:	Primary outcomes: Point	Primary outcomes: Bupropion	Limitations identified by
Year: 2005	Massachusetts, USA	Unclear	prevalence and	group were more likely to	author: None reported
Study design:	Eligible population:	Intervention	continuous abstinence	achieve continuous abstinence	Limitations identified by
Randomised	Five urban community	description: Bupropion	from smoking in past 7	at 1 week immediately after	team: Intention to treat
controlled trial	mental health centres	SR, 150mg per day for 7	days (bio-verified by	target quit date (one week	analysis not used
Quality score: ++	Selected population:	days, evaluated change	CO<9ppm)	before the 4-week assessment)	Evidence gaps and/or
External validity: ++	DSM-IV criteria for	in psychiatric symptoms,	Secondary outcomes:	and at the end of treatment. 7	recommendations for future
	schizophrenia or	if tolerated medication	Self-reported number of	day point prevalence	research: Longer duration of
	schizoaffective	okay then increased dose	cigarettes smoked in past	abstinence in week after quit	bupropion use therapy may
	disorder, depressed	to 150mg twice per day	7 days , expired CO levels,	date was 36% versus 7%	reduce relapse rates.
	type, stable symptoms	for rest of 11 week trial	duration of abstinence	p=0.016. 7 day point prevalence	Combination study of NRT
	and a stable dose of	Control description:	Follow-up periods: 12	abstinence at week 12 was 16%	and bupropion for smoking
	antipsychotic	Placebo	weeks, 3 months post end	versus 0%; p=0.043. 4-week	cessation in schizophrenia.
	medication for 30	Further information: All	of treatment	continuous abstinence at week	Assess if clozapine or other
	days, baseline	participants received 12	Method of analysis:	12 significantly more likely in	atypical antipsychotic
	Hamilton Depression	weekly sessions of group	Fisher's Exact test,	bupropion than placebo (16%	medications are associated
	score<20, smoked 10+	CBT programme,	repeated measures	versus 0%; p=0.043). Two	with increased cessation in
	cigarettes per day,	delivered by 1 or 2	ANOVA, paired t tests	weeks after end of study	patients on bupropion
	willing to set a quit	psychologists who		treatment (week 14),	Source of funding: National
	date within 4 weeks of	completed training, max		abstinence was 8% versus 3.6%	Association for Research on
	enrolment	of 6 subjects per group.		(not sig). 3 months follow-up	Schizophrenia and Affective
	Excluded population:	Emphasised education,		(week 24), 7 day point	Disorders, and NIDA.
	DSM-IV for current	motivational		prevalence abstinence was	GalaxoWelcome provided
	major depression, had	enhancement, problem		4.0% versus 3.6% (not sig).	bupropion DR and identical
	seizure disorder,	solving, relapse			placebo tablets
	history of bulimia, and	prevention,		Secondary outcomes:	
	history of mania or	individualised planning		Cigarettes smoked per day:	
	substance abuse	regarding coping		baseline to week 12, mean	
	disorder other than	triggers, and behavioural		reduction of 26.5 (bupropion)	
	nicotine or caffeine	goal setting		versus 10.2 (placebo) cigs per	
	within 6 months of	Sample sizes: 57 (53		day, p=0.002, same effect at	
	enrollment. Clozapine	analysed)		week 14 (p=0.018), but then	

at dose of >500mg/day without adequate dose of an anticonvulsant Setting: Outpatients	Intervention n= 25 Control n= 28 Baseline comparisons: No differences at baseline Study sufficiently powered? Post hoc power calculation based on difference between treatment groups of 10.3 points on PANSS total score and 14.9 points on SANS (80% power), but these were not the primary hypothesis of the study which was smoking cessation	not significant at week 18 or week 24. Mean duration of abstinence was longer in bupropion than placebo (mean 2.0 versus 0.25 weeks, p=0.005). Weeks 4 – 12, CO significantly lower in bupropion versus placebo, p=0.029. Mean reduction in CO from baseline of 44% versus 20%, but then no sig difference for weeks 14-24 Attrition details: 4 participants dropped out of study	

Study details	Population and setting	Method of allocation	Outcomes and	Results	Notes
		to intervention/control	methods of analysis		
Authors: Evins Year: 2007 Study design: Randomised controlled trial Quality score: ++ External validity: +	Source population: Massachusetts, USA Eligible population: Four urban mental health centres Selected population: Adults with schizophrenia DSM-IV, capacity to consent, stable psychiatric symptoms and antipsychotic dose for 30 days or more, smoked 10+ cigarettes per day for past year, willing to set a smoking quit date within 4 weeks of enrollment Excluded population: DSM-IV for current major depressive disorder, Hamilton rating scale for depression score >19, or substance use disorder other than nicotine or caffeine within 6 months of screening, couldn't be taking bupropion or NRT in prior month, those with seizure and bulimia, or those on clozapine of more than 500mg/day without a therapeutic dose of an anticonvulsant	Method of allocation: Unclear Intervention description: Bupropion SR, 150mg for 7 days increasing to 150mg twice daily for 11 weeks Control description: Placebo for 11 weeks Further information: All receive 12-session 1 hour, weekly smoking cessation group programme with 3- 7 participants lead by psychologist with tobacco treatment specialist training. Set quit date and then received NRT patches – 21mg/day for 2 weeks, 14mg/day for 2 weeks, 14mg/day for 2 weeks, then discontinued. NRT gum distributed and used as needed for craving up to 18mg/day (gum in 2mg doses) Sample sizes: 51 Intervention n= 25 Control n= 26 Baseline comparisons: no differences at baseline Study sufficiently	Primary outcomes: Smoking cessation at 3 months, continuous abstinence (bio-verified by CO, cut off not reported) Secondary outcomes: 50% reduction in smoking compared to baseline by self-report (bio-verified by at least 40% reduction in expired CO levels), number of cigarettes smoked per day, expired CO levels Follow-up periods: 3 months, 12 months Method of analysis: Chi squared, t tests, repeated measures mixed model ANOVA	Primary outcomes: 4 week abstinence at week 8 – 52% versus 19% p=0.014. But continuous abstinence did not vary between the groups after week 8. Secondary outcomes: Smoking reduction: bupropion 60% versus placebo 31% (p=0.036) at week 12; 32% versus 8%; p=0.039 at week 24. From weeks 4-24 those on bupropion has CO levels significantly lower than placebo group (mean difference 7.6; p=0.006). Significant effect of treatment on CO levels at each time point p=0.002. Cigarettes smoked per day: week 12 from baseline = -21 versus -11 cigs/day less; no p value At week 24 from baseline = -9.5 versus -2.9, no p value reported Attrition details: Assumed missing outcomes were smokers	Limitations identified by author: Small sample size Limitations identified by team: Insufficient information regarding source population and setting Evidence gaps and/or recommendations for future research: None reported Source of funding: Massachusetts Department of Mental Health Federal Block grant. GlaxoSmithKline provided SR and identical placebo

Setting: Unclear	powered? Sample size	(5 in bupropion group and	
	calculation based on	8 in placebo group at	
	projected rate of 50% to	week 12)	
	100% smoking reduction		
	of 60% in bupropion and		
	20% in placebo for		
	smoking cessation. 52		
	participants needed to		
	have two sided alpha		
	0.05, 80% power		

Study details	Population and setting	Method of allocation	Outcomes and	Results	Notes
		to intervention/control	methods of analysis		
Authors: Fatemi	Source population:	Method of allocation:	Primary outcomes: N/A	Primary outcomes: N/A	Limitations identified by
Year: 2005	Minnesota, USA	Unclear	Secondary outcomes:	Secondary outcomes: the	author: Small sample size,
Study design:	Eligible population:	Intervention description:	Self-reported number of	study reported "no	short intervals between
Randomised controlled	Tobacco research centre	Bupropion HCl for 21	cigarettes smoked per	difference in cigarettes	outcome timings
cross-over trial	Selected Population:	days, dose not given	day, expired CO levels,	per day" been the	Limitations identified by
Quality score: -	DSM-IV criteria for	Control description:	urine cotinine levels	treatment groups. Figures	team: Outcomes
External validity: -	schizophrenia or	Placebo for 21 days	Follow-up periods: 3	showed reductions in	measured at several time
	schizoaffective disorder	Further information:	weeks	exhaled CO, urine cotinine	points, but only selected
	and nicotine dependence.	Week 1 – baseline	Method of analysis:	and metabolites as	ones reported in paper,
	Encouraged to reduce	measurements; weeks 2	Mixed model ANOVA	compared to placebo	no statistical results
	smoking rates rather than	to 4 – treatment A; week		phase which showed non	presented, insufficient
	quit entirely	5 – washout and baseline		significant increases in all	details regarding dose of
	Excluded population: Not	measurements, weeks 6		three measures	treatment
	reported	to 8 – treatment B		Attrition details: One out	Evidence gaps and/or
	Setting: Outpatients	Sample sizes: 10		of 10 participants	recommendations for
		Intervention n= 10		withdrew	future research: Identify
		Control n= 10			pharmacogenetic
		Baseline comparisons:			mechanisms important in
		Cross over design			smoking reduction
		Study sufficiently			strategies
		powered?			Source of funding: NIH
					Center grant

Study details	Population and setting	Method of allocation	Outcomes and	Results	Notes
		to intervention/control	methods of analysis		
Authors: Gallagher	Source population:	Method of allocation:	Primary outcomes: Point	Primary outcomes:	Limitations identified by
Year: 2007	Tucson, Arizona, USA	Unclear	prevalence abstinence	Abstinence at week 20	author: attrition high, quit
Study design:	Eligible population: Three	Intervention 1	(bio-verified by expired	was significantly more	rates low, small sample
Randomised controlled	La Frontera Center, Inc.	description: Contingent	CO≤10ppm)	likely in participants	size, non-blinding of
trial	Case management sites,	payment (12 visits)	Secondary outcomes:	receiving contingency	research staff and
Quality score: -	identified by case manger	Intervention 2	N/A	payments (OR 11.59, 95%	outcome assessors
External validity: -	or self-referral	description: Contingent	Follow-up periods: 20	CI 3.23-41.61) and	Limitations identified by
	Selected population:	payment (12 visits) with	and 36 weeks	participants receiving	team: Length of
	DSM-IV criteria for Axis I	NRT patches (21mg) for	Method of analysis:	contingency payments	treatment varied between
	psychotic spectrum or	16 weeks	Logistic regression,	with NRT (OR 13.73, 95%	intervention and control
	affective disorder that	Further information:	ANOVA, chi-squared test	CI 3.85-49.03) compared	groups, those on NRT
	resulted in long term	contingency payments:		to the self-quit	patches were told not to
	illness, significant	earned progressively		intervention group	use patch if returned to
	symptoms and functional	more money for each visit		(p=0.001). Similar	smoking
	impairments due to	is expired CO<10ppm, \$25		significant findings were	Evidence gaps and/or
	disorder. 18+ years, 10+	US for completing		also seen at week 36	recommendations for
	cigarettes per day,	baseline and follow-up		(contingency payments,	future research: Offering
	smoked for at least 3	visits, and \$5 US per		OR 4.37, 95% CI 1.49-	choices of NRT products,
	years, expired	regular visit, maximum of		12.81; contingency	smoking reduction
	CO>10ppm, saliva	\$580 US over the trial		payments with NRT, OR	approach to intervention
	cotinine>15ng/ml, orally	Control description: Self-		7.87, 95% CI 2.72-22.79;	rather than cessation
	English. Didn't have to	quit (minimal		compared to self-quit	Source of funding:
	commit to quitting but	intervention), only three		intervention group,	Arizona Biomedical
	48% expressed an	visits, completed same		p=0.001). However, when	Research Commission
	interest, and 50% were	assessments, encouraged		abstinence was bio-	
	interested in reducing	to use available		verified by saliva cotinine	
	smoking consumption	community resources and		levels (<15ng/ml), no	
	Excluded population:	offered tobacco and		significant difference was	
	Acute decompensation,	cessation related		seen at week 20 (p=0.08)	
	exacerbation of	education and		or at week 36 (p=0.92).	
	psychiatric	motivational support,		Reduced smoking (based	
	symptomatology, use of	distribution of NRT		on cotinine levels, but	
	NRT, nicotine containing	patches according to		definition not clear) was	

products, unstable angina	study medication	significantly more likely at	
pectoris, myocardial	Sample sizes: 180	week 20 in the	
infarction, cardiac	Intervention 1 n= 60	contingency payment and	
arrhythmias, poorly	Intervention 2 n= 60	contingency payment	
controlled or accelerated	Control n= 60	with NRT groups	
hypertension prior 3	Baseline comparisons:	compared to self-quit	
months, pregnant,	Participants in	intervention group (32%	
lactating, planning	contingency payment	versus 12% versus 4%;	
pregnancy in next 36	group smoked more at	p=0.02); however, no	
weeks, medical condition	baseline than the	significant effect was seen	
deemed inappropriate	contingency payment and	at week 36.	
Setting: Outpatients	NRT group (p=0.05), other	Secondary outcomes:	
	factors were not	Attrition details: One	
	significant	participant dropped out	
	Study sufficiently	shortly after enrollment	
	powered? Insufficient	so another participant	
	details, but states wanted	was recruited and	
	60 per group	randomised. Very high	
		drop-out rate, but not	
		significantly different at	
		week 20 (p=0.50) or week	
		36 (p=0.25)	

Study details	Population and setting	Method of allocation	Outcomes and	Results	Notes
		to intervention/control	methods of analysis		
Authors: George Year: 2000 Study design: Quasi- randomised controlled trial Quality score: + External validity: +	Source population: Connecticut, USA Eligible population: Not clear Selected population: DSM-IV criteria for schizoaffective disorder, and nicotine dependence, FTND≥5, motivated to quit smoking Excluded population: Not reported Setting: Unclear	to intervention/control Method of allocation: block randomization where 4-6 participant are assigned together in sequential randomisation Intervention description: Specialised schizophrenia group therapy treatment, weekly group therapy for 10 weeks, comprising of 3 weeks of motivational enhancement therapy, and 7 weeks of psychoeducation, social skills training, relapse prevention strategies Control description: American Lung Association Programme, 7 weeks motivated behaviour group therapy programme and supportive group counselling during the remaining 3 weekly group sessions. Each session 60 minutes duration Further information: All participants wore 24 hour NRT (21mg/day) for 6 weeks starting on target quit date, then tapered to 14mg/day for weeks 9	Primary outcomes: Point prevalence abstinence, continuous abstinence (weeks 8 to 12) Secondary outcomes: Expired CO levels Follow-up periods: 12 weeks and 6 months Method of analysis: Kaplan-Meier survival analysis, chi squared tests, hierarchical linear modeling	Primary outcomes: A borderline significant difference was detected for continuous abstinence (weeks 8-12, with expired CO bio-verification) in favour of the specialised schizophrenia group therapy (32.1% versus 23.5%; p=0.06). However, at 6 months follow-up a significantly greater proportion of participants in the standard therapy program were likely to be abstinent (point prevalence) than compared to the specialised therapy group (17.6% versus 10.7%; p<0.03). Those taking atypical antipsychotic medication were significantly more likely to achieve abstinence at 12 weeks than compared to those on typical antipsychotic medication (55.6% versus 22.2%; p<0.01). Secondary outcomes: Analysis of weekly expired	Limitations identified by author: Small sample size Limitations identified by team: Not truly randomised with significant baseline differences, post-hoc analyses for atypical versus typical comparisons, setting unclear, no psychological outcomes assessed Evidence gaps and/or recommendations for future research: Evaluate effectiveness of atypical versus typical agents as adjuncts for smoking cessation Source of funding: National Institute on Drug Abuse VISN I Mental Illness Research Education and Clinic Center grant, National Association for Research on Schizophrenia and Affective Disorders.

	and 10, and 7mg/day for weeks 11 and 12. Target quit date was during week 3 of both programmes Sample sizes: 45 Intervention n= 28 Control n= 17 Baseline comparisons: Intervention group had significantly lower negative symptoms scores and significantly more participants with schizoaffective disorders. Control group had significantly more participants on atypical antipsychotic medications Study sufficiently powered? No	CO levels demonstrated similar findings. Attrition details: Assumed drop outs were smoking at 6 months.
--	--	--

Study details	Population and setting	Method of allocation	Outcomes and	Results	Notes
		to intervention/control	methods of analysis		
Authors: George Year: 2002 Study design: Randomised controlled trial Quality score: ++ External validity: ++	Source population: Connecticut, USA Eligible population: Outpatient smoking research clinic of the Connecticut Mental Health Center Selected population: DSM-IV criteria for schizophrenia or schizoaffective disorders with nicotine dependence, FTND≥5, CO≥10ppm, plasma cotinine≥150ng/ml, clinically stable on psychotic and affective symptomatology, needed to express strong desire to quit smoking Excluded population: history of epilepsy or seizures, history of drug or alcohol abuse or dependence in 6 months prior. Participants who dose changed for symptom stabilisation or antipsychotic side effects			Primary outcomes: At 10 weeks follow-up, the study demonstrated bupropion was significantly more likely to result in continuous abstinence (week 7-10) compared to placebo (37.5% versus 6.3%; p<0.05). However at 6 month follow-up, no significant difference was seen in the 7 day point prevalence estimates between the bupropion and placebo groups (18.8% versus 6.3%; p=0.29). A subgroup analysis based on the type of antipsychotic medication was being used by the participants (atypical [ATP] or typical [TYP]) revealed those on atypical antipsychotic medication who received bupropion were significantly more likely to quit smoking at week 10	Limitations identified by author: Small sample size, lack of objective assessment of compliance with study medications Limitations identified by team: No further limitations Evidence gaps and/or recommendations for future research: Further studies of bupropion, and bupropion with NRT, for smoking cessation in schizophrenia Source of funding: National Institute on Drug Abuse VISN I Mental Illness Research Education and Clinic Center grant. Tablets supplied by GlaxoSmithKline.
	or those prescribed secondary antipsychotic agents in 6 months before recruitment			as compared to the other groups (bupropion + ATP 66.7% versus bupropion + TYP 0% versus placebo	

Setting: Outpatients		+ATP 20% versus placebo + TYP 0%; p<0.01).	
		Secondary outcomes: Bupropion significantly reduced CO levels compared with placebo (p<0.05), and a significant reduction in the self- reported number of cigarettes smoked per day in the bupropion groups as compared to placebo (p<0.05).	
		Attrition details: participants lost during trial or at 6 months were assumed smoking, intention to treat analysis was performed	

instability, unstable medical disorder, inability to give informed consent Setting: Outpatient		

Study details	Population and setting	Method of allocation	Outcomes and	Results	Notes
		to intervention/control	methods of analysis		
Year: 1991 Study design: Randomised controlled cross-over trial Quality score: ++ External validity: +	Source population: USA Eligible population: Male participants Selected population: Psychiatric patients voluntary receiving psychiatric service, smoked at least 10 cigarette per day, free of substantial cardiovascular disease and pulmonary disease, no current substance use disorder, did not have to indicate any desire to quit Excluded population: Not reported Setting: In-patients and outpatients	to intervention/control Method of allocation: Unclear Intervention description: 24µl solution containing 30% nicotine base (8mg) Control description: 24µl solution containing water Further information: Medication applied at 10am to non-dominant forearm during session and received other solution during session 2 one week later. Solution covered by 3cm square of polyethylene wrap and secured with surgical tape, allowed to smoke as much of preferred brand for seven hours Sample sizes: 14 Intervention n= 14 Control n= 14 Baseline comparisons: Within participant design Study sufficiently powered? No	Primary outcomes: N/A Secondary outcomes: Observed number of cigarette butts smoked Follow-up periods: 7 hours Method of analysis: Repeated measures ANOVA	Primary outcomes: N/A Secondary outcomes: Participants smoked significantly less cigarettes during the 7 hour period when they were wearing the nicotine patch compared to placebo patch (mean 9.9 versus 11.8 cigarettes smoked, p<0.04) Attrition details: One drop-out	Limitations identified by author: Not reported Limitations identified by team: Very short follow- up, lack of bio-verified outcome Evidence gaps and/or recommendations for future research: Not reported Source of funding: Not reported

Study details	Population and setting	Method of allocation	Outcomes and	Results	Notes
		to intervention/control	methods of analysis		
Authors: Hertzberg Year: 2001 Study design: Randomised controlled trial Quality score: + External validity: +	Source population: USA Eligible population: Durhan Veterans Affairs Medical Center, male combat veterans, PTSD outpatient treatment programme Selected population: DSM-IV for primary diagnosis of PTSD, no psychotropic medication or stable psychotic regimen, same dose and drug for 6 months Excluded population: Not reported Setting: Outpatient	Method of allocation: Unclear Intervention description: Bupropion SR, 150mg for 3 to 4 days, increasing to 150mg twice per day Control description: Placebo Further information: Medication given for at least one week before target quit date. All participants received individual counselling at week 0 and "Cleaning the air" booklet, follow-up counselling sessions received, personalized messages to encourage participants to remain abstinent Sample sizes: 15 Intervention n= 5 Control n= 10 Baseline comparisons: No significant differences between groups Study sufficiently powered? No	Primary outcomes: Sustained abstinence Secondary outcomes: N/A Follow-up periods: 1, 2, 4, 8, 12 weeks, and 6 months Method of analysis: Repeated measures ANOVA	Primary outcomes: At 12 weeks follow-up, no significant difference in sustained abstinence was seen between the groups (6/10 versus 1/5; p=0.282). 8/10, 7/10, 4.10 were quit in the bupropion group as week 2, week 8 and 6 months follow-up. No clear data were reported at these time points for the placebo group Secondary outcomes: N/A Attrition details: 3/10 in bupropion and 4/5 in placebo failed to complete trial	Limitations identified by author: Small sample size, Limitations identified by team: Limited outcomes, funded by pharmaceutical company Evidence gaps and/or recommendations for future research: Findings should be confirmed in large sample size, double blind, placebo controlled study Source of funding: Galaxo Wellcome Inc. and National Cancer Institute grant

Study details	Population and setting	Method of allocation	Outcomes and	Results	Notes
		to intervention/control	methods of analysis		
Authors: Hill Year: 2007 Study design: Non- randomised controlled trial Quality score: - External validity: -	Eligible population: USA Eligible population: Brigham and Women's hospital outpatient psychiatry clinic, consecutive participants, recruited through advertisement and phone screening Selected population: Smokers, aged 22-65 years, smoked at least 15 cigarettes per day, interested in smoking cessation, with major depressive disorder Excluded population: Recent cardiac disease, diagnoses of schizophrenia, bipolar disorder, current suicide ideation Setting: Outpatient	Method of allocation: First half of participants received control, second part received intervention Intervention description: NRT patches, 14 mg daily for 8 weeks, applied new patch each morning, rotated site to avoid skin irritation Control description: No treatment Further information: All participants received 8 weekly sessions of CBT group therapy, 60 minutes duration adapted from CBT smoking cessation manual. Target quit date on day 8. Sample sizes: 9 (7 analysed) Intervention n= 3 Control n= 4 Baseline comparisons: No significant differences between groups Study sufficiently powered? No	Primary outcomes: N/A Secondary outcomes: Self-reported number of cigarettes smoked per day Follow-up periods: 1, 2, and 3 months Method of analysis: T- test, Fisher's exact test, chi-squared test, repeated measures ANOVA	Primary outcomes: N/A Secondary outcomes: No significant difference between the treatment groups on the number of cigarettes smoked per day at 3 months follow-up (p=0.12) Attrition details: 2 participants dropped out of the control group	Limitations identified by author: Small sample size Limitations identified by team: Lack of randomisation, high attrition, lack of objective outcome, short term follow-up Evidence gaps and/or recommendations for future research: Address question using randomised design with adequate sample size Source of funding: Not reported

Study details Po	opulation and setting	Method of allocation	Outcomes and	Results	Notes
		to intervention/control	methods of analysis		
Year: 2008 Study design: Randomised controlled trial Quality score: - External validity: + Sch sch sch ant tha Ang syn Exc Pre of a abu last oth ace inh Set	ligible population: USA ligible population: Not eported elected population: mokers and non- mokers, DSM-IV iagnosis for chizophrenia or chizoaffective disorder, 8-60 years of age, hronically stable, ntipsychotic agent other nan clozapine, Simpson- ngus Extrapyramidal ymptoms score≤4 xcluded population: regnant, DSM-IV criteria f alcohol or substance buse or dependence in ast 6 months, receiving ther cetylcholinesterase ahibitors etting: In-patients and utpatients	Method of allocation: Unclear Intervention description: Galantamine, 8mg/day, increasing by 8 mg every 4 weeks to max dose of 24mg/day Control description: Placebo, given at same intervals Sample sizes: 86 (includes non-smokers, 18/40 randomised to intervention and 25/42 randomised to placebo were smokers) Intervention n= 18 Control n= 25 Baseline comparisons: Age, education level, baseline symptoms scores, changes in 3 neuropsychological scores significantly different between the groups, but not significant in adjusted analyses of change in CO levels at 12 weeks follow- up (p>0.13) Study sufficiently powered? No	Primary outcomes: N/A Secondary outcomes: Number of cigarettes smoked per day, expired CO levels Follow-up periods: 12 weeks Method of analysis: Repeated measures ANOVA, chi-squared test, Spearman's correlation	Primary outcomes: N/A Secondary outcomes: Smokers who were randomised to galantamine (n=18) had non-significantly different expired CO levels to smokers randomised to placebo (n=24) (p=0.40). Additionally, no significant difference was seen in the number of cigarettes smoked at the end of the 12 weeks between the two treatment groups (p=0.11). Attrition details: Excluded participant who had CO<8ppm at baseline, 9 in intervention and 4 in placebo groups dropped out of study	Limitations identified by author: None reported Limitations identified by team: Lack of objective measure of abstinence, lack of bio-verified outcome, randomised smokers and nonsmokers, small sample size, excluded participants from analysis that did not adhere to randomised medication Evidence gaps and/or recommendations for future research: Replicate findings in a controlled trial that more fully characterizes smoking behaviour Source of funding: Veterans Affairs Capital Network (VISN 5) Mental Illness, Research, Education and Clinical Center, Stanley Medical Research Institute, NIHR grant

Study details	Population and setting	Method of allocation	Outcomes and	Results	Notes
		to intervention/control	methods of analysis		
Authors: Kisely	Source population:	Method of allocation:	Primary outcomes: N/A	Primary outcomes: N/A	Limitations identified by
Year: 2003	Australia	None	Secondary outcomes:	Secondary outcomes: At	author: High attrition
Study design: Non-	Eligible population:	Intervention description:	Retrieved case notes to	8 weeks follow up,	rate, non-blinded
controlled before and	Fremantle Hospital	8 weekly 1.5 hour	assess the number of	smoking was significantly	assessment of outcome
after study	Mental Health Services,	sessions behavioural	times tobacco use was	more likely at the end of	Limitations identified by
Quality score: -	participants were	therapy, intervention	recorded in the notes,	the control period than at	team: No blinding of
External validity: -	recruited through referral	conducted by	FTND scores, urinary	the end of the	treatments, no control,
	Selected population: 10+	psychologist and	cotinine	intervention period	short term follow-up,
	cigarettes smoked per	additional facilitator as	Follow-up periods: 8	(control, 19/19 versus	non-randomised design
	day, 18-65 years of age,	needed. Early sessions	weeks and 3 months	intervention, 14/19;	Evidence gaps and/or
	clinically stable,	focused on developing	Method of analysis: Chi-	p=0.02). Half of the	recommendations for
	psychiatric diagnosis	knowledge and	squared test, t-tests for	participants (n=10) from	future research: Larger
	Excluded population:	motivation, subsequent	comparing completers	the cross-over trial were	randomised controlled
	Setting: Outpatients	sessions covered different	versus drop-outs. Paired t	followed-up to three	trials to assess the
		methods of stopping, CBT	test, Wilcoxon signed rank	months, at which only 3	contribution of NRT,
		strategies for dealing with	test	participants continued to	bupropion, and group
		difficult situations,		smoke (p<0.05). The	interventions, whilst
		relapse prevention and a		study also demonstrated	adjusting for
		smoke-free lifestyle. Set		at the end of the 8 weeks	antipsychotic medications
		short and long term goals		intervention period as	in the analyses. Assess
		of smoking reduction and		compared to the control	whether group
		cessation		period significantly lower	programmes designed for
		Control description: No		cotinine levels (p=0.046)	this population are better
		intervention		and significantly lower	than generic interventions
		Further information:		FTND scores (p=0.002).	Source of funding:
		Participants were		Attrition details: 50%	Healthway (Western
		recruited and for the first		drop out rate	Australia)
		8 weeks they received no			
		intervention followed by			
		8 weeks of behavioural			
		therapy. Participants			
		were allowed to use other			

	smoking cessation treatment during the trial Sample sizes: 38 Intervention n= 38 Control n= 38 Baseline comparisons:		
	Within participants design Study sufficiently powered? No		

Study details	Population and setting	Method of allocation	Outcomes and	Results	Notes
		to intervention/control	methods of analysis		
Authors: Li	Source population: China	Method of allocation:	Primary outcomes: N/A	Primary outcomes: N/A	Limitations identified by
Year: 2009	Eligible population: Not	Unclear	Secondary outcomes:	Secondary outcomes:	author: Abstract did not
Study design:	reported	Intervention description:	Self-reported number of	Significant decrease in the	report limitations
Randomised controlled	Selected population:	Bupropion, 75mg	cigarettes smoked per day	number of cigarettes used	Limitations identified by
trial	Male participants with	twice/day for 1 week,	Follow-up periods: 1, 4, 8	per day between the	team: Short follow up,
Quality score: -	schizophrenia, but criteria	increasing to 150mg	weeks	bupropion and placebo	insufficient
External validity: -	for diagnosis not reported	twice/day for 3 weeks	Method of analysis: t	groups at the end of the	methodological details,
	Excluded population: Not	Control description:	test, non parametric test,	first week of treatment	lack of bio-verified
	reported	Placebo, for 4 weeks	chi-squared test	(p<0.01), at the end of	smoking status
	Setting: In-patients	Sample sizes: 69		week 4 (p<0.01), and at	Evidence gaps and/or
		Intervention n= 36		the end of the trial (week	recommendations for
		Control n= 33		8, p<0.01).	future research: Not
		Baseline comparisons:		Attrition details: Unclear	reported
		Unclear			Source of funding: Not
		Study sufficiently			reported
		powered? Unclear			

Study details	Population and setting	Method of allocation	Outcomes and	Results	Notes
		to intervention/control	methods of analysis		
Authors: McEvoy Year: 1995 Study design: Randomised controlled trial Quality score: - External validity: +	Source population: USA Eligible population: Not reported Selected population: DSM-III-R criteria for chronic schizophrenia, smoked cigarettes, clinically hospitalised for substantial persistent psychopathology Excluded population: Not reported Setting: In-patients	Method of allocation: Unclear Intervention 1 description: High plasma clozapine range (350-450 ng/ml) Intervention 2 description: Medium plasma clozapine range (200-300ng/ml) Control description: Low plasma clozapine range (50-150ng/ml) Further information: All participants initially received 2 weeks baseline treatment with haloperidol (typical antipsychotic medication) Sample sizes: 12 Intervention 1 n= 5 Intervention 2 n= 3 Control n= 4 Baseline comparisons: Groups did not differ significantly at baseline Study sufficiently powered? No	Primary outcomes: N/A Secondary outcomes: Number of cigarettes smoked per day, expired CO levels Follow-up periods: 12 weeks Method of analysis: Ranked difference scores	Primary outcomes: N/A Secondary outcomes: Significant reductions in the change from baseline to week 12 in number of cigarettes smoked per 120 minute period (p=0.02), and significant reductions in the levels of expired CO at 12 weeks (p=0.04); however, only the medium range group was associated with a significantly greater decline in expired CO than compared to the low range group. Attrition details: Unclear	Limitations identified by author: None reported Limitations identified by team: Very small sample size, baseline expired CO levels lower in low plasma group as compared to intervention groups, no measure of abstinence, short follow-up Evidence gaps and/or recommendations for future research: None reported Source of funding: Not reported

Control n= 22
Baseline comparisons:
Unclear
Study sufficiently
powered? >95% power to
detect effect for CO, but
only 55% and 70% power
for nicotine and cotinine,
respectively. Limited
details given

Study details	Population and setting	Method of allocation	Outcomes and	Results	Notes
		to intervention/control	methods of analysis		
Authors: McFall Year: 2005 Study design: Randomised controlled trial Quality score: + External validity: ++	Source population: USA Eligible population: Veterans Affairs Puget Sound Health Care System, PTSD clinic, refusal rate to participate was 3% Selected population: DSM-IV criteria for PTSD, 10+ cigarettes smoked per day, willing to receive smoking cessation treatment Excluded population: Smokeless tobacco, pipe or cigars, unstable axis I disorder, current substance dependence disorder other than tobacco Setting: Outpatients	Method of allocation: Unclear Intervention description: Integrated care – 5 individual behaviour counselling cessations, once a week and one follow-up contact, duration about 20 minutes each, administered by PTSD clinic prescriber and case manager Control description: Usual standard of care – referred to Veterans Affairs Puget Sound Health Care Systems Smoking cessation clinic, one group orientation class, individual session in which receive treatment and behavioural counselling, received no tobacco-cessation interventions from PTSD clinic provider Further information: All subjects got unrestricted access to usual care. Medications could include bupropion, varenicline, NRT, NRT gum, NRT spray,	methods of analysis Primary outcomes: Point prevalence abstinence (7 day, expired CO≤10ppm) Secondary outcomes: N/A Follow-up periods: 2, 4, 6 and 9 months after randomisation Method of analysis: Chisquared test, t test, Mann-Whitney U test, generalized estimating equations	Primary outcomes: At each assessment time (up to 9 months follow-up), participants receiving integrated care were significantly more likely to be abstinent (7 day point prevalence) compared to participants receiving standard care (OR 5.23, 95% CI 1.76 to 15.54; p<0.002) Secondary outcomes: N/A Attrition details: 17% lost across all 4 assessments	Limitations identified by author: No clearly demarcated quit date or end of intervention period, no biomarkers on long term smoking cessation, small sample size Limitations identified by team: Different number of sessions between intervention and control, therefore differences may be due to number of contacts rather than content Evidence gaps and/or recommendations for future research: More research on integrated models of smoking cessation treatment for mentally ill participants Source of funding:

from psychiatrists or		
nurse practitioner		
managing		
pharmacological		
treatment for PTSD		
Sample sizes: 66		
Intervention n= 33		
Control n= 33		
Baseline comparisons: No		
significant difference		
between groups		
Study sufficiently		
powered? Unclear		

Study details	Population and setting	Method of allocation	Outcomes and	Results	Notes
		to intervention/control	methods of analysis		
Authors: McFall Year: 2010 Study design: Randomised controlled trial Quality score: ++ External validity: ++	Source population: USA Eligible population: Ten Veterans Affairs Medical Centers Selected population: DSM-IV diagnosis for PTSD, engaged in outpatient PTSD care, PTSD related to military service, 10+ cigarettes smoked per day on at least 15 out of 30 days before screening, consented to receive cessation interventions Excluded population: Non cigarette tobacco, DSM-IV current psychotic, bipolar or substance dependence disorder other than nicotine, severe psychiatric symptoms, psychosocial instability or	to intervention/control Method of allocation: Stratified adaptive randomisation within each site based on sex, alcohol abuse or dependence in partial remission, current major depressive disorder, prior smoking abstinence, heavy smoking Intervention description: Integrated care – PTSD clinicians delivered individual sessions based on 5 weekly core tobacco cessation sessions focusing on tobacco use education, behavioural skills for quitting smoking, setting a quit date and relapse prevention. Cessation medications allowed. Three follow-up		Primary outcomes: bioverified point prevalence at 6 months follow-up was significantly higher in the integrated care group compared to the usual standard care group (7 day point prevalence, 78/472 versus 34/471, p<0.001; 30 day point prevalence, 65/472 versus 28/471, p=0.001). Self-reported prolonged abstinence bio-verified by expired CO at 12 months follow-up was significantly more likely in the integrated care group compared to the usual standard care group (Adjusted OR 2.26, 95% CI 1.30 – 3.91). The treatment effect was	Limitations identified by author: Selected sample of predominately older male Vietnam-era veterans with chronic PTSD and co-occuring depression, lack of blinding for outcome assessor Limitations identified by team: Number of session differed between the groups, therefore difference could be related to higher contact rather than content of sessions Evidence gaps and/or recommendations for future research: Future trials focusing on younger Iraq and Afghanistan veterans
				,	_

	prescribed medications directly or through general practitioners Further information: Cessation medications included NRT, bupropion and varenicline Sample sizes: 943 Intervention n= 472 Control n= 471 Baseline comparisons: No differences at baseline between the treatment groups Study sufficiently powered? Sample size of 1400 needed for 90% power, cessation rates of 6% versus 11%, two sided at 5% level. 78% power on the 943 participants achieved in the trial	day point prevalence, 86/472 versus 51/471, p<0.001; 30 day point prevalence, 80/472 versus 44/471, p<0.001). Secondary outcomes: N/A Attrition details: Intention to treat analysis, assumed drop outs were not abstinent
--	---	--

Study details	Population and setting	Method of allocation	Outcomes and	Results	Notes
		to intervention/control	methods of analysis		
Authors: Morris	Source population: USA	Method of allocation:	Primary outcomes: Point	Primary outcomes:	Limitations identified by
Year: 2011	Eligible population: Four	Unclear	prevalence abstinence (7	Reports 6 months	author: Small sample size,
Study design:	community mental health	Intervention description:	day, bio-verified by	intention to treat smoking	drop-out related to
Randomised controlled	clinics in both urban and	Quitline service and	CO<6ppm)	cessation rate was 7%.	psychiatric diagnosis
trial	rural areas	community tobacco	Secondary outcomes:	Secondary outcomes:	(highest in those with
Quality score: +	Selected population:	cessation group, up to 10	50% reduction in self	Participants who had	depression), training may
External validity: +	Psychiatric diagnoses and	sessions based on	reported number of	received the group	have been insufficient for
	continued to receive	"Smoking Cessation for	cigarettes smoked from	therapy in addition to the	mental health illness
	treatment as usual during	Persons with	baseline	quit-line were	population
	the course of the study, at	Schizophrenia". Group	Follow-up periods: 6	significantly more likely to	Limitations identified by
	least 5 cigarettes per day,	facilitators were mental	months	achieve 50% reduction in	team: No results reported
	18+ years of age,	health clinicians with	Method of analysis: Chi-	the self-reported number	for cessation for each
	informed consent and	group therapy experience	squared test, t test,	of cigarettes smoked per	treatment group,
	participation in groups,	Control description:	multiple logistic	day at 6 months	difference intensity of
	English speaking,	Quitline service only,	regression, generalized	compared to those who	treatment for behavioural
	interested in quitting	through fax referral	linear models	solely received the quit-	support which may be
	regardless of motivational	Further information:		line (21% versus 8%;	related to differences in
	readiness to quit	Quitline service included		Adjusted OR 3.16, 95% CI	outcome, rather than the
	Excluded population:	5 proactive calls to assist		1.04-9.65; p=0.045).	content of the sessions
	Current severe	with quit attempts,			Evidence gaps and/or
	psychiatric symptoms	promoted healthier		Attrition details: 87/123	recommendations for
	including suicidal	lifestyles, and prevent		received at least one	future research: Identify
	ideation, current clinically	relapse. Up to 12 weeks		treatment session, 83	dose of counselling and
	significant substance	of free NRT patches		reported 6 month data.	NRT and/or other
	abuse	(21mg for weeks 1-6,		Participants drop out was	medications needed to
	Setting: Outpatients	decreasing to 14mg for		significantly related with	assist with reduction and
		week 7-8 and 7mg for		primary psychiatric	cessation in this
		weeks 9-12)		diagnosis, but were not	population
		Sample sizes: 123		different on	Source of funding:
		Intervention n= 62		sociodemographic	Colorado Tobacco Tax
		Control n= 61		variables. Intention to	
		Baseline comparisons: No		treat analysis	

	baseline differences noted Study sufficiently powered? Post hoc test showed 81% power to detect difference of 0.52 standard deviations difference between the groups		
	groups		

Study details	Population and setting	Method of allocation	Outcomes and	Results	Notes
		to intervention/control	methods of analysis		
Authors: Panchas Year: 2012 Study design: Uncontrolled before and after study Quality score: - External validity: -	Source population: Massachusetts, USA Eligible population: Massachusetts General Hospital Selected population: DSM-IV diagnosis of schizophrenia, clinicall stable, stable dose of antipsychotic medication for at least 1 month, reported use of at least 10 cigarettes per day, expired CO level>9ppm, desire to quit smoking Excluded population: Unstable medical illness, diagnosis of dementia or substance use disorder other than nicotine or caffeine in the prior 6 months, or hospitalization for suicide ideation in the prior 12 months Setting: Outpatients	Method of allocation: None Intervention description: Varenicline, 2mg/day for 12 weeks Control description: Baseline, no intervention Further information: All participants received 12 weekly one hour group session of cognitive behavioural therapy intended to promote smoking cessation Sample sizes: 112 Intervention n= 112 Control n= 112 Baseline comparisons: Within participant design Study sufficiently powered? 80% power to detect a medium effect size or larger (d=0.3) assuming a correlation of 0.5 between before and after measurements, using a paired t-test	Primary outcomes: At least 2 weeks continuous abstinence (bio-verified by CO<9ppm) at week 12; at least 4 weeks continuous abstinence (bio-verified by CO<9ppm) at week 12 Secondary outcomes: Expired CO levels Follow-up periods: 12 weeks Method of analysis: Repeated analysis using generalized estimating equations, and paired t tests	Primary outcomes: 53 (47.3%) achieved at least 2 weeks abstinence at week 12. 38 (34%) achieved at least 4 weeks abstinence at week 12. Secondary outcomes: Expired CO levels significantly decreased from baseline to week 12 (p<0.01). CO levels at baseline (22.6±14.2)ppm versus week 12 or early termination (9.0±12.7)ppm Attrition details: Only 53 participants from a potential of 102 were analysed	Limitations identified by author: Small sample size, many participants terminated early (33%), but 28/37 who terminated early or dropped-out completed the questionnaire, no control group Limitations identified by team: No further limitations identified Evidence gaps and/or recommendations for future research: None reported Source of funding: NIDA

Study details	Population and setting	Method of allocation	Outcomes and	Results	Notes
		to intervention/control	methods of analysis		
Authors: Roll Year: 1998 Study design: Within participant reversal design (Active →Control→Active) Quality score: - External validity: -	Source population: Vermont, USA Eligible population: Local mental health centre Selected population: DSM –IV schizophrenia or schizoaffective disorder, undergoing treatment for schizophrenia, current cigarette smokers, 18+ years of age, expired CO≥18ppm, none considering quitting cigarette smoking up on entering the study Excluded population: Not reported Setting: Outpatients	Method of allocation: None Intervention description: Week 2 of trial, visited three times per day, if expired CO was ≤11pm, they received \$3 US for the first reading, then an additional \$0.50 US for each subsequent reading≤11ppm. Up to max of \$10 US. If received 3 consecutive readings≤11ppm then got an extra \$10 US bonus. Total amount if abstinent on all 15 reading for the week was \$147 US Control description: Week 1 and 3, visited once per day, received \$5 US for each day irrespective of CO reading Sample sizes: 11 Intervention n= 11 Control n= 11 Baseline comparisons: Within participant design Study sufficiently powered?	methods of analysis Primary outcomes: N/A Secondary outcomes: Number of expired CO readings≤11ppm, mean expired CO levels Follow-up periods: One week Method of analysis: Repeated measures ANOVA, Fisher's exact test (not allowing for design of study)	Primary outcomes: N/A Secondary outcomes: There was a significant difference in the mean expired CO levels across the three conditions (mean 35.9 versus 15.9 versus 25.9ppm; p<0.05). Additionally, the total numbers of expired CO levels≤11pppm between the baseline phases and the active phase were significantly different (baseline 1 versus active, p=<0.05; baseline 2 versus active, p<0.05); however, no significant difference was seen between the baseline phases (p>0.05). Attrition details: One withdrew during first week for unknown reasons	Limitations identified by author: None reported Limitations identified by team: More visits in the intervention phase than control phase, small sample size, abstinence not assessed, short follow-up Evidence gaps and/or recommendations for future research: Randomised controlled trials assessing the efficacy of contingency payments interventions for treating substance abuse in persons with schizophrenia Source of funding: Research grants, National Training Awards, National Institute on Drug Abuse grant

Study details	Population and setting	Method of allocation	Outcomes and	Results	Notes
		to intervention/control	methods of analysis		
Authors: Saxon	Source population:	Method of allocation:	Primary outcomes: N/A	Primary outcomes: N/A	Limitations identified by
Year: 2003	Seattle, Washington, USA	Participants and clinician	Secondary outcomes:	Secondary outcomes:	author: Lack of control
Study design:	Eligible population:	preference	Self-reported number of	Participants who received	group, heterogeneity of
Uncontrolled before and	Smoking cessation	Intervention description:	cigarettes smoked per	the combination	participants in regards to
after study	programme located	Compares NRT,	day, expired CO levels	treatment of NRT and	baseline diagnoses and
Quality score: -	within outpatients section	bupropion and	Follow-up periods:	bupropion were	medications, non-blinded
External validity: +	of Addiction Treatment	combination of NRT and	Session 4, on average	significantly more likely to	treatment assignment,
	Center at Veterans Affairs	bupropion, no doses or	10.52 days between	have a greater reduction	lack of data on drop outs
	Puget Sound Health Care	lengths of treatment	sessions, so equates to	in the self-reported	Limitations identified by
	System, posters around	described, doses based on	approximately 40 days	number of cigarettes	team: Lack of
	clinic building advertised	response and side effect	Method of analysis: Chi-	smoked per day (p=0.004)	randomisation, short
	the study and referral	experience	squared test, t test,	and expired CO levels	follow-up, insufficient
	from staff, veterans in	Control description: N/A	ANOVA, survival analysis,	(p<0.001) than compared	information regarding
	treatment for alcohol or	Further information:	Wilcoxon Gehan statistic	to the other treatment	doses of treatments given
	drug dependence	Smoking cessation		groups.	Evidence gaps and/or
	voluntarily sought	program was given to all		Attrition details: Three	recommendations for
	smoking cessation	participants, consisted of		participants enrolled but	future research: Medical
	treatment	weekly group orientation		missed first treatment	and physical benefits
	Selected population: Dual	sessions followed up by		episode and were	from significant
	diagnosis of alcohol and	weekly group sessions		excluded from analysis,	reductions in smoking
	drug dependence, 74.8%	with expired CO		missing data were	Source of funding: Center
	had Axis I psychiatric	monitoring. Focused on		replaced by last	for Excellence in
	diagnosis in addition to	psycho-education and		observation carried	Substance Abuse
	substance dependence,	relapse prevention.		forward	Treatment and education,
	motivated to quit but not	Minimum of 8 sessions,			Veterans Affairs Puget
	required to set a target	termination if missed at			Sound Health Care
	quit date	least four weeks of			Systems
	Excluded population: Not	treatment. Offered NRT,			
	reported	bupropion, or			
	Setting: Outpatients	combination of NRT and			

bupropion Sample sizes: 115
Intervention n= 115 Control n= 115
Baseline comparisons:
Within participant design
Study sufficiently
powered? No

Study details	Population and setting	Method of allocation	Outcomes and	Results	Notes
		to intervention/control	methods of analysis		
Authors: Smith Year: 2009 Study design: Uncontrolled before and after study Quality score: - External validity: +	Source population: USA Eligible population: Tertiary care psychiatric hospital or its associated outpatient clinics, continually violated hospital non-smoking rules in spite of consequences, including losing off-ward privileges for each offense, males and females were recruited but only males are included in the study Selected population: Schizophrenia or schizoaffective disorder, long history of smoking cigarettes, agreed to trial antismoking drug for cigarette smoking habit although most did not have a strong personal desire to definitely stop smoking Excluded population: Not reported Setting: In-patient and outpatient	Method of allocation: None Intervention description: Varenicline, 0.5 to 1mg/day in week 1, increasing to 2mg/day in weeks 2 to 9. Doses could be reduced if necessary to 1mg/day due to nausea or related side effects Control description: Baseline, no intervention Sample sizes: 14 Intervention n= 14 Control n= 14 Baseline comparisons: Within participants design Study sufficiently powered? Not reported	Primary outcomes: N/A Secondary outcomes: Number of cigarettes smoked per day, expired CO levels Follow-up periods: 9 weeks Method of analysis: Generalized linear model, related measures ANOVA	Primary outcomes: N/A Secondary outcomes: No significant difference in the number of cigarettes smoked per day between the before and after phases of the trial (mean, 36.5 versus 12.5 cigarettes/day; p=0.12). However, significant differences were seen between the before and after phases of the trial for expired CO levels (mean 8.97 versus 4.85ppm; p=0.005) and plasma cotinine levels (mean, 238.6 versus 129.8; p=0.001). Attrition details: Two participants dropped out (14%)	Limitations identified by author: Small sample size, lack of direct placebo control, in-patient hospital setting with smoking restrictions, lack of uniformly strong desire to quit smoking Limitations identified by team: Lack of randomisation, short follow-up, lack of abstinence outcome Evidence gaps and/or recommendations for future research: Whether a dose higher than 2mg/day would be beneficial in this population Source of funding: Inhouse funding

Year: 2004 Study design: Randomised controlled trial Quality score: ++ External validity: ++ Eligible population: Referral from treatment providers, responses to flyers, and direct outreach least 10 cigarette per day, Unclear Intervention description: Motivational interviewing group – personalised feedback based on assessment interview, Referral to stop smoking service Para Secondary outcomes: N/A Follow-up periods: One week, one month	Primary outcomes: a higher proportion of participants sought treatment at the stop smoking service in the motivational interviewing	Limitations identified by author: Self-selected participants, lead researcher delivered
Year: 2004Eligible population: Referral from treatment Providers, responses to flyers, and direct outreach Quality score: ++Unclear Intervention description: Motivational interviewing group – personalised feedback based on assessment interview,Referral to stop smoking servicehig serviceValid by Controlled trial External validity: ++Eligible population: Providers, responses to flyers, and direct outreach least 10 cigarette per day,Motivational interviewing group – personalised feedback based on assessment interview,N/ASmFollow-up periods: One week, one monthMotivational interviewing group – personalised feedback based on assessment interview,N/ASm	higher proportion of participants sought treatment at the stop smoking service in the	author: Self-selected participants, lead
or schizoaffective disorder, didn't require participants to quit smoking referral for treatment to a specialised tobacco Inability to adequately understand the consent form Setting: Outpatient or schizoaffective with advice to quit smoking and with a referral for treatment to a specialised tobacco dependence treatment programme Intervention 2 description: Psychoe educational intervention — engaged in brief psychoe educational discussion on general benefits of quitting and the deleterious health effects	group (25.8%) compared to the psycho-educational (0%) and brief intervention (0%) groups at one week post-therapy session. Similar effects were reported at one month post therapy session (MI, 32.3% versus psycho-educational, 11.8% versus brief intervention, 0%) Secondary outcomes: N/A Attrition details: No data were lost to follow up because they were retrievable from staff	interventions, participants charts relied on for diagnoses, unknown quit rate Limitations identified by team: Minimal intervention had much less contact so comparisons with this could be related to contact rather than content, but the other treatment groups were comparable Evidence gaps and/or recommendations for future research: Refine interventions and assess in other populations Source of funding: Cancer Institute grant, National Institute on Drug Abuse

Study details	Population and setting	Method of allocation	Outcomes and	Results	Notes
		to intervention/control	methods of analysis		
Authors: Szombathyne- Meszaros Year: 2010 Study design: Randomised controlled trial Quality score: + External validity: +	Source population: USA Eligible population: Not reported Selected population: Schizophrenia or schizoaffective disorder with co-morbid alcohol and nicotine dependence Excluded population: Not reported Setting: Outpatients	Method of allocation: Unclear Intervention description: Naltrexone, 50mg per day given as 100mg on Monday's, 100mg on Wednesday's and 150mg on Fridays Control description: Placebo Further information: All received antipsychotic medication, and weekly motivational enhancement therapy addressing alcohol use Sample sizes: 79 Intervention n= 41 Control n= 38 Baseline comparisons: Unclear Study sufficiently powered? No	Primary outcomes: Smoking cessation Secondary outcomes: Number of cigarettes smoked adjusted for baseline Follow-up periods: 12 week Method of analysis: ANCOVA (analysis of covariance), Fisher's exact test	Primary outcomes: No significant difference was seen in the proportion of participant's achieving cessation at the end of 12 weeks between the naltrexone and placebo groups (2/41 versus 2/38) Secondary outcomes: No significant differences were seen in the number of cigarettes smoked per day from baseline to week 12 between the naltrexone and placebo groups; however, significantly lower numbers of cigarettes were smoked within each treatment group from baseline to week 12 (naltrexone, baseline: 126 versus end of trial: 101 cigarettes/day; placebo, baseline: 121 versus end of trial: 103 cigarettes/day) Attrition details: Unclear	Limitations identified by author: None reported Limitations identified by team: Insufficient methodological details in abstract Evidence gaps and/or recommendations for future research: None reported Source of funding: National Institute on Alcoholism, National Alliance for Research on Schizophrenia and Depression

Study details	Population and setting	Method of allocation	Outcomes and	Results	Notes
		to intervention/control	methods of analysis		
Authors: Thorsteinsson Year: 2001 Study design: Randomised mixed-design controlled trial Quality score: + External validity: +	Source population: USA Eligible population: Advertisements in print media over 4 years in outpatients Selected population: 18+ years of age, un- medicated outpatient, cigarette smoker with major depression without psychotic features as specified in the DSM-III-R, ≥14 on Hamilton Rating Scale for Depression, ≥1 cigarette pack/day for at least one year, biochemically confirmed CO≥15ppm, motivation to quit, willingness to comply with study demands Excluded population: Use of any psychotic medication at least 2 weeks before initiation of protocol, symptoms of psychosis, signs of suicide, significant medical history that might be affectd by nicotine, serious dermatological disease, history of alcohol or drug abuse in prior one year,	Method of allocation: Unclear Intervention description: NRT patches, 21mg/24 hours Control description: Placebo patch, 22mg nicotine with barrier to prevent absorption Further information: Applied patch each morning and rotated patch site to prevent skin irritation, target quit date on day 8, randomised to either intervention or placebo for 2 weeks (days 8-22), then placebo for one week (days 23-29) Sample sizes: 38 Intervention n= 18 Control n= 20 Baseline comparisons: No differences between groups at baseline Study sufficiently powered? No	Primary outcomes: Self-reported smoking Secondary outcomes: Withdrawal Follow-up periods: 29 days Method of analysis: Wilcoxon summed ranks test, chi-squared test	Primary outcomes: Self-reported abstinence was significantly more likely in the NRT group than compared to the placebo group (78% versus 50%; one sided p<0.05) at day 29 Secondary outcomes: No significant interaction was detected on the average total withdrawal ratings (assessed using the Nicotine symptoms Checklist and Hughes-Hatsukami Withdrawal Questionnaire) Attrition details: Participants dropped out of study if they resumed smoking following the target quit date or if clinical depressive symptoms worsened substantially	Limitations identified by author: Drop-out rate substantially higher in placebo (50%) than intervention group (22%), underpowered study Limitations identified by team: Lack of objective measure of abstinence, short follow-up Evidence gaps and/or recommendations for future research: Assess if NRT patches have an anti-depressant properties Source of funding: NIH, Tobacco Related Disease Research Program

childbe (neede medica control	eant, lactating, or earing potential ed to be using ally accepted birth ol) g: Outpatients		

Study details	Population and setting	Method of allocation	Outcomes and	Results	Notes
		to intervention/control	methods of analysis		
Authors: Tidey Year: 2002 Study design: Non- randomised within subject repeated measures design trial Quality score: - External validity: +	Source population: USA Eligible population: Local outpatients mental health centre, consecutive participants Selected population: Schizophrenia or schizoaffective disorder confirmed by board- certified psychiatrist, regular smoker, CO≥18ppm, not actively trying to quit during study Excluded population: Not reported Setting: Outpatients	to intervention/control Method of allocation: Order was counterbalanced across participants to achieve equal numbers at each phase Intervention 1 description: Contingency payment for smoking reduction with NRT patch (21mg/24 hours) Intervention 2 description: Contingency payment for smoking reduction with placebo patch Control description: Non- contingent payment and placebo patch. Participants received \$9.80 US for each visit regardless of CO reading Further information: Each phase was given for 5 consecutive days, during the washout periods participants could smoked normally, participants were visited 3 times per day for the 5 days. During contingency payment conditions, participants received \$3 US for first	methods of analysis Primary outcomes: N/A Secondary outcomes: Smoking reduction (bioverified by CO≤11ppm) Follow-up periods: Day 5 visit for each condition, 2 weeks after last day of final condition Method of analysis: Repeated measures ANOVA	Primary outcomes: N/A Secondary outcomes: significantly different mean expired CO level between the three conditions (mean, contingency payment with NRT 19.4ppm versus contingency payment with placebo 20.5ppm versus non-contingent payment with placebo 28.0ppm; p<0.05). Post- hoc analyses indicated significantly higher expired CO levels in the non-contingent payment with placebo group than compared to contingency payment with placebo or contingency payment with NRT; however, no significant differences were seen between the contingency payment conditions with NRT and contingency payment with placebo. Salivary cotinine levels were significantly different between the three conditions (p<0.05); with post-hoc analyses	Limitations identified by author: Short term outcomes Limitations identified by team: Small sample size, lack of randomisation Evidence gaps and/or recommendations for future research: Feasibility of contingency payments in a treatment program using salivary or urinary cotinine, whether a higher dose of NRT or another medication such as bupropion could add to the effectiveness of contingency payment Source of funding: National Institute on Drug Abuse grant, Senator Proctor award, American Lung Association of Vermont

	CO≤11ppm, increased by \$0.50 US for every consecutive sample ≤11ppm, \$10 US bonus for every third consecutive sample ≤11ppm. Maximum total payment possible was \$147.50 US per contingency payment condition Sample sizes: 17 Intervention n= 17 Control n= 17 Baseline comparisons: Within participant design Study sufficiently powered? No	revealing significantly higher levels in the non- contingent payment with placebo and contingency payment with NRT compared to contingent payment with placebo Attrition details: Missing samples treated as >11ppm
--	---	---

Study details	Population and setting	Method of allocation	Outcomes and	Results	Notes
		to intervention/control	methods of analysis		
Authors: Tidey	Source population: USA	Method of allocation:	Primary outcomes: N/A	Primary outcomes: N/A	Limitations identified by
Year: 2011	Eligible population:	Randomisation by coin	Secondary outcomes:	Secondary outcomes:	author: Short treatment
Study design:	Advertisements posted in	toss	Number of cigarettes	Bupropion did not	period, small sample size,
Randomised controlled	surrounding community	Intervention 1	smoked in past week,	significantly reduce	self-reported compliance
trial	and at outpatient clinic at	description: Contingency	cotinine levels	smoking by itself or	of medication
Quality score: ++	local Veterans Affairs	payment with bupropion	Follow-up periods: 4	increase the effectiveness	Limitations identified by
External validity: +	medical centres	(150mg for three days	weeks	of the contingent	team: No further
	Selected population:	increasing to 150mg twice	Method of analysis:	payment intervention.	limitations
	DSM-IV-TR diagnosis of	a day for days 4-22)	ANOVA , chi-squared test	However, the study did	Evidence gaps and/or
	schizophrenia or	Intervention 2		report that participants	recommendations for
	schizoaffective disorder,	description: Contingency		receiving contingent	future research:
	18+ years of age, 20+	payment with placebo		payments had lower	Contingency payment
	cigarettes per day, FTND	Intervention 3		cotinine levels (p<0.001),	with varenicline for
	score≥6, clinically stable	description: Non-		lower expired CO levels	smoking reduction
	psychoactive medication	contingent payment with		(p<0.01), and reduced	Source of funding: Not
	for at least 2 months, 4+	bupropion (150mg for		number of cigarettes	reported
	score on contemplation	three days increasing to		smoked per day (p<0.01)	
	ladder indicating some	150mg twice a day for		compared to non-	
	interest in quitting in next	days 4-22)		contingent payments at	
	6 months	Control description: Non-		weeks 3 and 4 compared	
	Excluded population:	contingent payment with		to weeks 1 and 2	
	Pregnancy, positive	placebo		Attrition details: 4 drop	
	breath alcohol level or	Further information:		outs in bupropion groups	
	urine drug toxicity test,	Conditions given for 3		due to medication side	
	medication or medical	weeks,		effects, one drop out in	
	condition contraindicating	Sample sizes: 57 (52		placebo group due to lost	
	bupropion, very high	analysed)		contact. Very low dropout	
	psychiatric symptom	Intervention 1 n= 12		rates during trial (1% in	
	severity	Intervention 2 n= 16		intervention 1, 1% in	
	Setting: Outpatients	Intervention 3 n= 11		intervention 2, 5% in	
		Control n= 13		intervention 3, 6% in	
		Baseline comparisons: No		control group). Intention	
]	differences between		to treat analysis	

Review 4	4:	Appendices	
----------	----	-------------------	--

	treatment groups Study sufficiently powered? No		

· ·	+		Outcomes and	Results	Notes
<u> </u>		to intervention/control	methods of analysis		
Study design: Randomised controlled trial other medicat not bein mood st drug use smoking exclusion participal screenin logistic ri	cticut, USA e population: Il health center or mental health in Greater New , out of 204 ded for inclusion were included in al (2.5%) ed population: V diagnosis of r disorder and ne dependent tte smokers, 10+ ttes per day, d CO>10ppm, lly stable led population: nt anti-depression ation, not taking or ing on stabilized stabilizer, current se, low levels of	Method of allocation: Unclear Intervention description: Bupropion intermediate release formulation, 75mg once a day for three days, increasing to 150mg once a day for 4 days [using SR formulation], increasing to 150mg twice a day for 8 weeks, as tolerated Control description: Placebo Further information: All participants received weekly sessions of group behavioural therapy Sample sizes: 5 Intervention n= 2 Control n= 3 Baseline comparisons: No differences detected Study sufficiently powered? No		Primary outcomes: One out of the 2 patients randomised to bupropion achieved self-reported smoking abstinence with bio-verification using expired CO compared to none of the 3 participants in the placebo group Secondary outcomes: N/A Attrition details: Non-completers were assumed to be smoking. 2 out of 3 participants on placebo discontinued medication, the remaining participant took full dose for 6 weeks and observed to have hypomaniac symptoms, increased distractibility and sexual inappropriateness at week 7 visits, therefore treatment was discontinued. 1 out of 2 participants on bupropion only took 4 weeks medication	Limitations identified by author: Eligible subjects difficult to recruit Limitations identified by team: Very small sample size, high drop-out rate Evidence gaps and/or recommendations for future research: Larger sample sized trials of bupropion in bipolar disorders Source of funding: National Institute on Drug Abuse, National Alliance Research in Schizophrenia and Depression

Study details	Population and setting	Method of allocation	Outcomes and	Results	Notes
		to intervention/control	methods of analysis		
Authors: Weiner Year: 2001 Study design: Uncontrolled before and after study Quality score: - External validity: -	Source population: USA Eligible population: Maryland psycahitric research centre, volunteers Selected population: DSM-IV schizophrenia or schizoaffective disorder, medically stable, stable cigarette smoking habits, expressed interest in decreasing their smoking, high nicotine dependence Excluded population: Current depressive episode, or active substance abuse and those receiving bupropion Setting: Outpatients	Method of allocation: None Intervention description: 14 week treatment period – 9 sessions of weekly group therapy led by clinic nurse. Told goal was to stop smoking, but they were encouraged to participate even if they were not successful in complete cessation. Adjunctive bupropion SR started on third group sessions, initially 150mg once a day for 3 days then 150 mg twice a day for the remainder of the study Control description: 2 week stabilisation period with no treatment Sample sizes: 9 Intervention n= 9 Control n= 9 Baseline comparisons: Within participant design Study sufficiently powered? No	Primary outcomes: N/A Secondary outcomes: Expired CO levels Follow-up periods: 14 weeks Method of analysis: T- tests (doesn't take into account paired nature of data)	Primary outcomes: N/A Secondary outcomes: A significant decrease in expired CO levels from baseline to week 14 (mean, 39.4 versus 18.4ppm; p<0.05) Attrition details: One participant dropped out of the study	Limitations identified by author: Small sample size, open-label design, lack of strict inclusion criteria regarding smoking consumption Limitations identified by team: Lack of randomisation, lack of control group, lack of abstinence as an outcome, incorrect statistical analysis performed Evidence gaps and/or recommendations for future research: More rigorous study design to assess the same hypothesis using doubleblind placebo-controlled trial Source of funding: NIMH grant

Study details	Population and setting	Method of allocation	Outcomes and	Results	Notes
		to intervention/control	methods of analysis		
Authors: Weiner Year: 2011a Study design: Randomised controlled trial Quality score: + External validity: ++	Source population: USA Eligible population: Receiving care in outpatients research clinic Selected population: DSM-IV-TR criteria for schizophrenia or schizoaffective disorder for over 3 years, clinically stable, but still symptomatic, regular smoker at least 10 cigarettes smoked per day, smoked for at least one year, FTND score≥4 Excluded population: No lifetime history of suicide attempts, no suicide ideation or psychiatric hospitalisation within last 6 months, no diagnosis of substance use in last 3 months or dependence in last 6 months, not currently depressed or taking bupropion Setting: Outpatients	Method of allocation: Unclear Intervention description: Varenicline, 1mg twice daily for 12 weeks Control description: placebo, for 12 weeks Further information: All received individual smoking cessation counselling, all on 2 nd generation antipsychotic medication Sample sizes: 9 Intervention n= 4 Control n= 5 Baseline comparisons: No differences between groups Study sufficiently powered? No	Primary outcomes: Continuous smoking abstinence (week 8-12, bio-verified by CO≤10ppm) Secondary outcomes: Expired CO levels Follow-up periods: 12 weeks Method of analysis: Fisher's exact test, ANCOVA (analysis of covariance)	Primary outcomes: No significant difference in continuous abstinence between the participants taking varenicline compared to placebo (75% versus 0%; p=0.14) Secondary outcomes: Expired CO levels were significantly lower in the varenicline group compared to placebo after 4 weeks of medication till the end of the trial (p=0.02) Attrition details: One participant dropped out of the study prior to starting placebo after being diagnosed with cocaine dependence	Limitations identified by author: Small sample size Limitations identified by team: No further limitations Evidence gaps and/or recommendations for future research: Larger study needed to confirm findings Source of funding: National Institute on Drug Abuse Residential Research Service Contract

Study details	Population and setting	Method of allocation	Outcomes and	Results	Notes
		to intervention/control	methods of analysis		
Authors: Weiner	Source population:	Method of allocation:	Primary outcomes:	Primary outcomes: No	Limitations identified by
Year: 2011b	Baltimore, Maryland, USA	Stratified by sex, first	Sustained abstinence	significant difference in	author: Lack of power
Study design:	Eligible population:	versus second generation	(weeks 10-14, bio-verified	sustained abstinence	from small sample size,
Randomised controlled	Maryland Psychiatric	antipsychotic medication	by CO<10ppm), point	between the bupropion	Limitations identified by
trial	Research Clinic,	Intervention description:	prevalence abstinence	and placebo groups (18%	team: Short follow-up
Quality score: ++	volunteers from	Bupropion SR, 150mg	Secondary outcomes:	versus 11%; p=0.67).	Evidence gaps and/or
External validity: ++	outpatients	once per day for 3 days,	Expired CO levels, urine	Weekly point prevalence	recommendations for
	Selected population:	increasing to 150mg twice	cotinine levels, FTND	abstinence numerically	future research: Not
	DSM-IV diagnosis	per day for 12 weeks.	Follow-up periods: 14	favoured the bupropion	reported
	schizophrenia or	Fexible dosage if needed	weeks	group over the course of	Source of funding:
	schizoaffective disorder,	to decrease to 150mg	Method of analysis:	the trial; however, no	Veterans Afiars Capitol
	clinically stable, ≥10	once daily	Fisher's exact test,	statistically significant	Network Mental Illness
	cigarettes per day,	Control description:	ANCOVA (analysis of	difference was detected	Research, Education and
	interested in quitting or	Placebo for 12 weeks	covariance), generalized	(p=0.29).	Clinical Center, National
	cutting down	Further information:	estimating equations	Secondary outcomes: No	Institute of Mental Health
	Excluded population: Not	Treatment started on		significant differences	grant, Advance Center for
	reported	week 2. Nine weeks group		were seen between the	Intervention Services
	Setting: Outpatients	support from smoking		treatment groups over	Research
		programme, NRT offered		the course of the trial for	
		to all participants		expired CO levels	
		Sample sizes: 46		(p=0.54), FTND scores	
		Intervention n= 24		(p=0.16), or urinary	
		Control n= 22		cotinine levels (p=0.13)	
		Baseline comparisons:		Attrition details: Drop	
		Study sufficiently		outs were assumed to be	
		powered? 44% reduction		non-abstinent, two	
		in expired CO levels		dropped out of	
		needed 10 participants		intervention group,	
		per group, due to the		neither received	
		open label nature of the		intervention; 3 dropped	
		intervention, then 20		out of control group, 2	
		participants per group		never received control, 1	

	were recrutied	no longer met the inclusion criteria. Intention to treat analysis	

Study details	Population and setting	Method of allocation	Outcomes and	Results	Notes
		to intervention/control	methods of analysis		
Authors: Williams	Source population: USA	Method of allocation:	Primary outcomes: Point	Primary outcomes: No	Limitations identified by
Year: 2007	Eligible population: Not	Unclear	prevalence abstinence (7	significant difference in 7	author: Not reported
Study design:	reported	Intervention description:	day)	day point prevalence	Limitations identified by
Randomised controlled	Selected population:	High dose NRT 42mg	Secondary outcomes:	abstinence between the	team: Insufficient
trial	Participants with	patch, for 8 weeks	Time to first relapse to	high dose and standard	information in abstract
Quality score: +	schizophrenia or	Control description:	smoking	dose treatment groups at	regarding population and
External validity: +	schizoaffective disorder	Regular dose NRT 21mg	Follow-up periods: 8	8 weeks (8/25 versus	methods, short follow-up,
	who wanted to quit	patch, for 8 weeks	weeks	6/26; p=0.48).	small sample size
	smoking	Sample sizes: 51	Method of analysis: Not	Secondary outcomes:	Evidence gaps and/or
	Excluded population: Not	Intervention n= 25	reported	Time to first relapse back	recommendations for
	reported	Control n= 26		to smoking was reported	future research: Not
	Setting: Outpatients	Baseline comparisons: No		to be not significantly	reported
		differences between		different between the	Source of funding:
		treatment groups		treatment groups	National Institute on Drug
		Study sufficiently		Attrition details: Unclear	Abuse
		powered? Unclear			

Study details	Population and setting	Method of allocation	Outcomes and	Results	Notes
		to intervention/control	methods of analysis		
Authors: Williams	Source population: USA	Method of allocation:	Primary outcomes:	Primary outcomes: No	Limitations identified by
Year: 2010	Eligible population:	Adaptive urn	Continuous abstinence	significant difference in	author: Clinicians in trial
Study design:	University of Medicine	randomisation procedure	(bio-verified by	continuous abstinence	were trained and
Randomised controlled	and Dentistry of New	that accounts for	CO<10ppm), point	(bio-verified by CO) at 12	delivered both TANS and
trial	Jersey, mental health	motivation, gender,	prevalence abstinence (7	weeks after target quit	MM treatments which
Quality score: +	facility	ethnicity, and heavy	day)	date between the high	could have blurred the
External validity: ++	Selected population:	versus light smoking	Secondary outcomes:	intensity and medium	distinction between the
	DSM-IV criteria for	Intervention description:	Time to first lapse to	intensity programmes	two treatments, NRT
	schizophrenia or	Behavioural counselling –	smoking	(15.6% versus 26.2%;	medication may have
	schizoaffective disorder,	Treatment of Addiction to	Follow-up periods: 6	p=0.22). Similar non-	minimized the
	more than 10 cigarettes	Nicotine in Schizophrenia	months	significant findings were	behavioural therapy
	smoked per day, atypical	(TANS) – high intensity	Method of analysis: t	seen at 26 weeks post	differences
	antipsychotic medication,	treatment of 24 sessions	test, chi-squared tests,	target quit date (p=0.67)	Limitations identified by
	motivated to quit	(45 minutes duration	stepwise logistic	and at one year (p=0.78).	team: Different number
	smoking	each), over 26 weeks	regression	Secondary outcomes: No	of sessions, so difference
	Excluded population:	Control description:		significant differences	may be due to number of
	Seriously cognitively	Medication management		were seen from baseline	contacts rather than
	impaired patients≥22 on	(MM) – moderate		to week 12 post target	content of sessions
	Mini-Mental Status	intensity treatment of 9		quit date between the	Evidence gaps and/or
	Examination, users of	sessions (20 minutes		high and medium	recommendations for
	clonidine, bupropion,	duration each), over 26		intensity programmes for	future research: Testing
	nortrypline, or any	weeks		CO reduction (p=0.76) or	individual versus group
	nicotine product, smoked	Further information:		the number of cigarettes	treatment approaches,
	cigars or other tobacco	Target quit date on week		smoked per day (p=0.35).	longer term follow-up
	products, including	5. All participants got NRT		A survival analysis	needed to see if initial
	smokeless tobacco	for 16 weeks (21mg for 12		assessing the time to first	success in maintained
	Setting: Outpatients	weeks, decreasing to		cigarette lapse was not	over time
		14mg for 4 weeks).		significantly difference	Source of funding:
		Received education and		between the high and	National Insititue on Drug
		hand-outs about use and		medium intensity	Abuse, National Institute
		benefits of nicotine patch		programmes in a subset	of Mental Health.
		Sample sizes: 100 (87		of 69 participants (mean	
		analysed)		5.1 versus 6.3 days;	

Intervention n= 45 Control n= 42 Baseline comparisons: No differences between groups except for baseline expired CO levels (21.3 versus 16.6ppm) Study sufficiently	p=0.32) Attrition details: 13% did not attend any treatment and dropped out of the study
powered? Based on estimate from literature of cessation outcomes in smokers with schizophrenia with medium effect size in abstinence rates	

Study details	Population and setting	Method of allocation	Outcomes and	Results	Notes
		to intervention/control	methods of analysis		
Authors: Wojtna Year: 2009 Study design: Non- randomised trial Quality score: - External validity: +	Source population: Poland Eligible population: Not reported Selected population: Mentally ill heavy smokers (diagnoses included schizophrenia and depression)	Method of allocation: Unclear Intervention description: CBT, 12 weekly 2 hour therapeutic sessions concentrating on enhancing self-esteem, and 12 weekly educational sessions	Primary outcomes: Smoking abstinence Secondary outcomes: Self-reported number of cigarettes smoked per day Follow-up periods: 12 weeks Method of analysis: Unclear	Primary outcomes: Participants in the CBT group were significantly more likely to report stopping smoking compared to the education training only group (OR 3.64, 95% CI	Limitations identified by author: Not reported in abstract Limitations identified by team: Lack of randomisation, lack of blinding, no intention to treat analysis, lack of information about
	Excluded population: Not reported Setting: In-patients	Control description: Education training sessions only (assume 12 weekly sessions) Sample sizes: 44 Intervention n= 19 Control n= 25 Baseline comparisons: Unclear Study sufficiently powered? No	Officieal	1.04-12.80; p=0.04). Secondary outcomes: After treatment was completed, the study reported the CBT group smoked less than the education training only group Attrition details: Unclear	population and methods Evidence gaps and/or recommendations for future research: Not reported Source of funding: Not reported

APPENDIX 8. COLLABORATORS

Professor Sarah Lewis (University of Nottingham)

Dr Rachael Murray (University of Nottingham)

Dr Hayden McRobbie (Queen Mary, University of London)

Dr Katie Myers (Queen Mary, University of London)

Dr Peter Hajek (Queen Mary, University of London)

Kathryn Angus (University of Sterling)

Dr Douglas Eadie (University of Sterling)







SMOKING CESSATION IN MENTAL HEALTH SERVICES

Review 5: Barriers and Facilitators for Smoking cessation interventions in Mental Health

PRODUCED BY: UK Centre for Tobacco Control Studies (UKCTCS,

http://www.ukctcs.org/)

REVIEW TEAM: Dr Jo Leonardi-Bee, UKCTCS, University of Nottingham

Leah Jayes, UKCTCS, University of Nottingham

Alison O'Mara-Eves, EPPI-Centre, Institute of Education, University of

London

Claire Stansfield, EPPI-Centre, Institute of Education, University of

London

Kate Gibson, EPPI-Centre, Institute of Education, University of London

Dr Elena Ratschen, UKCTCS, University of Nottingham

Professor Ann McNeill, UKCTCS, University of Nottingham

DATE: 3 December 2012

VERSION: Draft 3.0

November 2021: NICE guidelines PH45 (June 2013) and PH48 (November 2013) have been updated and replaced by NG209.

The recommendations labelled [2013] or [2013, amended 2021] in the updated guideline were based on these evidence reviews.

See www.nice.org.uk/guidance/NG209 for all the current recommendations and evidence reviews

CONTENTS PAGE

Acknowledgements	4
Figures page	5
Executive summary	6
Background	6
Aim of the review	6
Questions of the review	6
Methods	7
Results	7
Evidence Statements	8
Discussion	21
Abbreviations used	26
Introduction and background	27
Significance of smoking for mental health	27
Smoking in mental health settings: systemic issues	27
Treatment of smoking patients with severe mental illness	28
Aim of the review	28
Research questions addressed	29
Methods	30
Inclusion and exclusion criteria	30
Types of study designs	30
Types of participants	30
Phenomena of interest	30
Exclusion criteria	31
Search strategy	31
Title and abstract screening	33
Full text screening	34
Data extraction and quality assessment	35
Data synthesis	35
Evidence tables	35
Evidence statements	36
Results	37
Overview of results from search	37
Overview of studies included in the review	38

Settings of the studies	38
Designs of the studies	39
Quality assessment	39
Applicability	39
Question 1. What are the barriers and facilitator interventions, for example the interventions as i	-
Question 1a. What are the views (knowledge, attitude interest in mental health services (all patients, service visitors]) who may use smoking cessation or temporary	e users [including family, carers, and
Question 1b. What are the views (knowledge, attitude within the NHS stop smoking services and mental he clinics and the community, including intensive service hospitals?	alth staff within hospitals, outpatient es in psychiatric units and secure
Subsidiary question: Are there differences in accepta temporary abstinence interventions by deliverer, set pathway), frequency, duration, and severity of dependences.	bility of smoking cessation and ting, timing (or point in the care
Evidence statements	91
Subsidiary question: Are there differences in accepta temporary abstinence interventions by mental health age, ethnicity, religion, socioeconomic status, disabil patients, household members, visitors and staff)?	n diagnosis, gender, sexual orientation, ity, and population of interest (including91
Age	92
Evidence statements	92
Question 2. Which strategies/approaches are effective professionals to record smalling status?	
care professionals to record smoking status? Question 3a. Which strategies/approaches used by services are effective for: Providing people from the cessation information, advice and support?	secondary care mental health population of interest with smoking
Question 3b. Which strategies/approaches used by services are effective for: Referring people from the or hospital based stop smoking services?	population of interest to stop smoking
Question 4. How can community, primary, and secon or	smoking cessation support within
Discussion	111
References	116

ACKNOWLEDGEMENTS

The review team would like to thank Irene Kwan from the EPPI-Centre, Institute of Education, University of London, and Professor Sarah Lewis from the UK Centre for Tobacco Control Studies, University of Nottingham, for their contributions to the work within the report. We would also like to thank the members of the PDG and the team at NICE for their comments.

FIGURES PAGE

Figure 1 Flow chart of study selection

EXECUTIVE SUMMARY

BACKGROUND

The strong relationship between smoking and severe mental illness, as well as the complexity of neurobiological, environmental and genetic factors contributing to it, are well recognised. Smoking prevalence among people diagnosed with a severe mental illness, such as schizophrenia, can reach 70% or more, by far exceeding prevalence in the general population (21%), and levels of tobacco dependency have also been found to be higher. Much of the excess mortality and morbidity in people with severe mental illness has been found to be associated with smoking related conditions, and rates of cardiovascular and respiratory diseases as well as cancers are increased compared to the general population. Although smoking has been identified as one of the major contributors to health inequalities in this population, smoking is still the norm in many mental health settings, and no best practice models for the provision of effective support in mental health settings have been identified.

AIM OF THE REVIEW

This systematic review aims to identify the factors that act as barriers or facilitators to implementing smoking cessation and temporary abstinence interventions, including strategies for referring people to stop smoking or hospital/unit based stop smoking services, from the perspectives of users and providers in mental health services.

QUESTIONS OF THE REVIEW

The review addressed the following key research questions:

- What are the barriers and facilitators that affect the delivery of effective interventions, for example the interventions as identified in review 4?
- How can community, primary, and secondary care mental health care providers collaborate more effectively to integrate smoking cessation support within care pathways?

Subsidiary questions included:

- What are the views (knowledge, attitudes, and beliefs) of the populations of interest in mental health services (all patients, service users [including family, carers, and visitors]) who may use smoking cessation or temporary abstinence interventions?
- What are the views (knowledge, attitudes, and beliefs) of the service providers within the NHS stop smoking services and mental health staff within hospitals, outpatient clinics and the community, including intensive services in psychiatric units and secure hospitals?
- Are there differences in acceptability of smoking cessation and temporary abstinence interventions by deliverer, setting, timing (or point in the care pathway), frequency, duration, and severity of dependence?
- Are there differences in acceptability of smoking cessation and temporary abstinence interventions by mental health diagnosis, gender, sexual orientation, age, ethnicity, religion,

socioeconomic status, disability, and population of interest (including patients, household members, visitors and staff)?

METHODS

A systematic review was conducted to address the questions of the review. A comprehensive search strategy of electronic databases, websites, and reference screening was performed, with searches being conducted in February 2012. We considered any qualitative or quantitative studies which included the following populations of interest of any age who smoked:

- All users of secondary care mental health services, including those who are in the process of being referred to or have recently been discharged from child, adolescent, adult or older people mental health services:
 - Inpatient, residential and long-term care for severe mental illness in hospitals, psychiatric and specialist units and secure hospitals
 - Patients who are within the care of specialist community-based multidisciplinary mental health teams
- People living in the same household as a mental health service user, such as partners, parents, other family members and carers
- Visitors to secondary care mental health setting who are not receiving treatment or care, such as relatives or friends of patients or service users
- Staff (including support staff, volunteers, agency/locum staff and staff employed by contractors) working in secondary care mental health settings, in particular those who have direct contact with patients and service users

We considered any barriers or facilitators (including knowledge, attitudes and beliefs) of using or implementing smoking cessation or temporary abstinence approaches. We included any pharmacological (including behavioural support, counselling and advice [with and without a pharmacological intervention]), psychological or self-help intervention that aimed to assist with smoking cessation or temporary abstinence. We also included any approaches used by, or with, mental health professionals/ mental health care providers/ the wider care team to increase recording, identification and/or referral to stop smoking services or mental healthcare-based stop-smoking services.

Two reviewers independently screened 10% of titles and abstracts, and full texts to ensure high agreements between reviewers. The remaining titles and abstracts, and full texts were then screened by one of the reviewers. 10% of the included studies were independently data extracted and quality assessed by two reviewers to ensure high agreement; then the remaining papers were extracted by one of the reviewers.

RESULTS

46 primary studies were included in the review. The majority of the included studies focused on the views, attitudes, and beliefs of staff, with smaller numbers of studies focusing on the views of patients. Only one study was identified that assessed the views of relatives and main caregivers. One publication detailed findings from the implementation of a tailored tobacco dependence treatment

service in mental health settings. Eighteen studies focused on inpatient settings, with a further 16 focusing on community based settings, nine focused on both settings, and the setting was unclear in the remaining three studies. The majority of the studies were conducted in the USA, with only 10 studies being conducted in the UK. The majority of studies used a survey based questionnaire design, with a further 12 studies using solely a qualitative design, and 6 using a mixed methods design. The majority of the studies were deemed to have medium quality, with similar numbers scoring high and low quality (12 and 11 studies, respectively).

EVIDENCE STATEMENTS

Question 1a. What are the views (knowledge, attitudes, and beliefs) of the populations of interest in mental health services (all patients, service users [including family, carers, and visitors]) who may use smoking cessation or temporary abstinence interventions?

EVIDENCE STATEMENTS

PATIENTS' VIEWS, ATTITUDES AND PERCEPTIONS REGARDING SMOKING

- ES 1.1 There is strong evidence to suggest inpatients and outpatients' perceived the reasons for smoking are: to gain autonomy [Lawn 2002, Australia, Q++; Snyder 2008, USA, Q++]; to relieve boredom [Dickens 2005, England, S+; Goldberg 1996, Canada, MM++; Green 2005, Canada, Q+; Morris 2009, USA, Q+; Ratschen 2010b, England, Q++; Snyder 2008, USA, Q++; Tsourtos 2011, Australia, Q++]; nicotine addiction [Solty 2009, Canada, S+; Snyder 2008, USA, Q++; Goldberg 1996, Canada, MM++]; pleasure and enjoyment [Edmonds 2007, England, Q++; Goldberg 1996, Canada, MM++; Lawn 2002, Australia, Q++; Lucksted 2000, USA, Q++; Ratschen 2010b, England, Q++; Snyder 2008, USA, Q++; Solty 2009, Canada, Q+; Morris 2009, USA, Q+; Ratschen 2010b, England, Q++; Snyder 2008, USA, Q++; Solty 2009, Canada, S+; Tsourtos 2011, Australia, Q++].
- ES 1.2 There is strong evidence from Canada and England to suggest inpatients and outpatients perceive the need for alternative meaningful activities to replace smoking [Goldberg 1996, Canada, MM++; Ratschen 2010b, England, Q++].
- ES 1.3 There is strong evidence to suggest inpatients and outpatients smoke to give them a sense of companionship [Lawn 2002, Australia, Q++; Snyder 2008, USA, Q++] and as a form of social pastime [Green 2005, Canada, Q+; Goldberg 1996, Canada, MM++; Lawn 2004, Australia, Q++; Morris 2009, USA, Q+; Snyder 2008, USA, Q++], particularly in residential care and inpatient settings where smoking was a major component of their interaction with other residents.
- ES 1.4 There is strong evidence to suggest inpatients and outpatients report smoking as a form of self-medication to cope with symptoms of their mental illness [Goldberg 1996, Canada, MM++; Lawn 2002, Australia, Q++; Dickens 2005, England, S++; Morris 2009, USA, Q+; Lucksted 2000, USA, Q++], and because they fear stopping may result in a deterioration in their illness [Lawn 2002, Australia, Q++; Lawn 2004, Australia, Q++].

- ES 1.5 There is strong evidence to suggest smoking was a major priority in the lives of inpatients and outpatients with mental illness [Lawn 2002, Australia, Q++; Snyder 2008, USA, Q++; Tsourtos 2011, Australia, Q++].
- ES 1.6 There is strong evidence to suggest inpatients and outpatients perceive staff use cigarettes as a mechanism of control in inpatients settings [Lawn 2002, Australia, Q++; Lawn 2004, Australia, Q++; Lucksted 2000, USA, Q++], in particular using them as a reward or punishment in order to control the patient's behaviour [Lawn 2002, Australia, Q++; Lucksted 2000, USA, Q++].

Applicability: The evidence has direct applicability to the current UK settings and/or practices. Three of the studies were conducted in the UK [Dickens 2005, England, S+; Edmonds 2007, England, Q++; Ratschen 2010b, England, Q++], and a further three were conducted in a country which was deemed to have similar applicability to that of the UK setting [Lawn 2002, Australia, Q++; Lawn 2004, Australia, Q++; Tsourtos 2011, Australia, Q++].

PATIENTS' VIEWS, ATTITUDES AND PERCEPTIONS REGARDING MAKING A QUIT ATTEMPT

- ES 2.1 There is strong evidence to suggest inpatients and outpatients perceive nicotine addiction as a major barrier to making a quit attempt [Dickens 2005, England, S+; Green 2005, Canada, Q+; Goldberg 1996, Canada, MM++; Snyder 2008, USA, Q++].
- ES 2.2 There is strong evidence to suggest inpatients and outpatients consider they are unable to quit smoking, primarily related to a lack of motivation [Goldberg 1996, Canada, MM++; Morris 2009, USA, Q+; Synder 2008, USA, ++]. There was moderate evidence to suggest inpatients and outpatients perceive stress [Tsourtos, 2011, Australia, ++], and the severity of their mental health symptoms [Mikhailovich 2008, Australia, MM-; Tsourtos 2011, Australia, Q++] as barriers to quitting smoking.
- ES 2.3 There is moderate evidence to suggest several inpatients and outpatients perceived there was little point in quitting smoking as this would have no direct effect on their recovery from their mental illness [Lawn 2002, Australia, Q++], improve their quality of life [Ratschen 2010b, England, Q++], or health [Snyder 2008, USA, Q++].
- ES 2.4 There is strong evidence to suggest inpatients' and outpatients' perceive the influence of peer, family, and social pressure as important barriers to quitting, with patients perceiving it difficult to quit smoking when peers, family, and staff members smoke around them [Dickens 2005, England, S++; Goldberg 1996, Canada, MM++; Morris 2009, USA, Q+].
- ES 2.5 There is strong evidence to suggest outpatients perceive the negative views and beliefs of staff as important barriers to quitting smoking [Green 2005, Canada, Q+; Lawn 2002, Australia, Q++; Lucksted 2000, USA, Q++].
- ES 2.6 There is moderate evidence from the USA to suggest outpatients perceive they have a lack of knowledge regarding which strategies are effective for smoking cessation [Morris 2009, USA, Q+; Lucksted 2000, USA, Q++]; with outpatients requesting the need for structured patient education, which detailed relevant information about smoking cessation interventions, issues relating to

psychotropic medications and methods of minimising withdrawal symptoms [Morris 2009, USA, Q+; Lucksted 2000, USA, Q++]

- ES 2.7 There is mixed evidence regarding the impact of the patients' physical health on quitting smoking, with strong evidence to suggest inpatients' and outpatients' with mental illness perceived worrying about their physical health was a facilitator to quitting smoking [Dickerson 2011, USA, Q+; Goldberg 1996, Canada, MM++; Ratschen 2010b, England, Q++; Solty 2009, Canada, S+; Tidey 2009, USA, S-; Tsourtos 2011, Australia, Q++]. However, there is moderate evidence to suggest that outpatients would need to experience a negative health effect of smoking before they would consider quitting [Dickerson 2011, USA, Q+; Goldberg 1996, Canada, MM++].
- ES 2.8 There is strong evidence to suggest inpatients' and outpatients' perceive the influence of peer, family, and social pressures to quit smoking as important facilitators to quit [Goldberg 1996, Canada, MM++; Kelly 2010, USA, CC-; Snyder 2008, USA, Q++].
- ES 2.9 There is strong evidence to suggest inpatients and outpatients perceive the high cost of cigarettes as a major facilitator to quitting smoking [Dickerson 2011, USA, Q+; Goldberg 1996, Canada, MM++; Ratschen 2010b, England, Q++; Solty 2009, Canada, S+].
- ES 2.10 There is moderate evidence to suggest outpatients' perceived they would need to have a positive attitude regarding the success of their quit during a quit attempt to maximise success [Morris 2009, USA, Q+; Edmonds 2007, England, Q++].

Applicability: The evidence has direct applicability to the current UK settings and/or practices. Three of the studies were conducted in the UK [Dickens 2005, England, S+; Edmonds 2007, England, Q++; Ratschen 2010b, England, Q++], and a further three were conducted in a country which was deemed to have similar applicability to that of the UK setting [Lawn 2002, Australia, Q++; Mikhailovich 2008, Australia, MM-; Tsourtos 2011, Australia, Q++].

PATIENTS' VIEWS, ATTITUDES AND PERCEPTIONS REGARDING SUCCESSFULLY QUITTING

- ES 3.1 There is moderate evidence from Brazil and England to suggest inpatients' perceive NRT as not effective for smoking cessation [Scherer unpublished, Brazil, MM+; Ratschen 2010b, England, Q++]; however, there is moderate evidence from the UK and Canadian studies to suggest that some inpatients' perceived NRT to be the most beneficial intervention to help them quit smoking [Dickens 2005, UK, S+; Ratschen 2010b, England, Q++; Solty 2009, Canada, S+]. There is moderate evidence from England to suggest some inpatients would prefer not to take further medications than those they are already taking for their mental illness [Ratschen 2010b, England, Q++].
- ES 3.2 There is moderate evidence from Australia to suggest outpatients perceived the cost was a barrier to using NRT for smoking cessation [Lawn 2002, Australia, Q++]; and moderate evidence from England to suggest outpatients were not aware that NRT could be received on prescription and so would have been free for those entitled to free prescriptions [Edmonds 2007, England, Q++].

- ES 3.3 There is moderate evidence from England to suggest that outpatients perceived the group format for behavioural therapy would not be as effective as using an individual (one-to-one) format [Edmonds 2007, England, Q++].
- ES 3.4 There is moderate evidence from England to suggest that inpatients perceived providing smoking cessation support in a hospital inpatient setting would not be the most suitable environment [Ratschen 2010b, England, Q++].
- ES 3.5 There is moderate evidence to suggest outpatients would have found the option of using behavioural support interventions useful during their quit attempts [Dickerson 2011, USA, Q+; Edmonds 2007, England, Q++].
- ES 3.6 There is moderate evidence from England and the USA to suggest outpatients who had successfully quit perceived the following as important facilitators to successfully quitting: i) being able to dictate how many sessions of behavioural support they received [Edmonds 2007, England, Q++], ii) the option to have the support in an informal and non-clinical environment [Edmonds 2007, England, Q++], iii) receiving cessation support that is tailored to their needs as patients with mental illness [Edmonds 2007, England, Q++], and iv) having the support involve either one or more persons with a history of mental illness who had successfully quit smoking [Dickerson 2011, USA, Q+; Morris 2009, USA, Q+].
- ES 3.7 There is moderate evidence from England and the USA to suggest that outpatients perceive having a supportive smoking cessation advisor is an important facilitator to successfully quitting [Edmonds 2007, England, Q++; Morris 2009, USA, Q+]. In particular, they described the importance that the smoking cessation advisor should i) take a non-judgmental approach to quitting [Edmonds 2007, England, Q++], whilst being able to maintain a positive expectation in the patient's ability to quit smoking [Morris 2009, USA, Q+], ii) act as an advocate during the quit attempt [Edmonds 2007, England, Q++], and iii) have a good knowledge of mental health problems, and how smoking and quitting can impact on their mental health [Edmonds 2007, England, Q++].
- ES 3.8 There is moderate evidence from Canada and the USA to suggest outpatients perceive monetary incentives could be an effective intervention for smoking cessation [Goldberg 1996, Canada, MM++; Kelly 2010, USA, CC-].
- ES 3.9 There is moderate evidence to suggest some inpatients' and outpatients' perceive they would find it easier to achieve success if their goal was to cut down on their smoking rather than aiming for complete smoking cessation [Lawn 2002, Australia, Q++; Ratschen 2010b, England, Q++].
- ES 3.10 There is weak evidence to suggest inpatients' and outpatients' perceived quitting smoking resulted an improvement in communication with others and in forming new peer groups [Edmonds 2007, UK, ++; Mikhailovich 2008, Australia, MM-].

Applicability: The evidence has direct applicability to the current UK settings and/or practices. Three of the studies were conducted in the UK [Dickens 2005, England, S+; Edmonds 2007, England, Q++; Ratschen 2010b, England, Q++], and a further two studies were conducted in a country which was

deemed to have a similar applicability to the UK setting [Lawn 2002, Australia, Q++; Mikhailovich 2008, Australia, MM-].

Question 1b. What are the views (knowledge, attitudes, and beliefs) of the service providers within the NHS stop smoking services and mental health staff within hospitals, outpatient clinics and the community, including intensive services in psychiatric units and secure hospitals?

EVIDENCE STATEMENTS

STAFF ATTITUDES AND BELIEFS REGARDING SMOKING IN PATIENTS

- ES 4.1 There is strong evidence to suggest that clinical and non-clinical staff mental health staff in inpatient and outpatient settings believe tobacco use is a personal choice of the patient [Ashton 2010, Australia, S+; Dickens 2004, England, S+; Essenmacher 2008, USA, MM+; Lawn 2004, Australia, Q++; Lawn 2006, Australia, Q++; Williams 2009, USA, S+]. There is moderate evidence to suggest ward staff in inpatient and outpatient settings perceived that patients experience enjoyment from smoking and use cigarettes as a coping mechanism, and as a means of self-medication to control mental illness symptoms [Ratschen 2009b, England, Q+; Lawn 2006, Australia, Q++]. There is moderate evidence to suggest that ward staff and mental health administrators in inpatient and outpatient settings perceive cigarettes to fulfill an especially important function in the lives of patients with mental illness [Morris 2009, USA +; Ratschen 2009a, England, S++].
- ES 4.2 There is strong evidence from Australia and the USA to suggest nursing and mental health ward staff, and mental health administrators perceive cigarettes are used as a form of currency or means of control to achieve compliance in inpatients with mental health conditions [Lawn 2004, Australia, Q++; Lawn 2006, Australia, Q++; Morris 2009, USA, Q+]; and there is strong evidence to suggest nursing and ward staff and unit administrators perceive cigarettes are used to develop a rapport with inpatients [Lawn 2004, Australia, Q++; Wye 2010, Australia, S++].
- ES 4.3 There is strong evidence from Australia and England to suggest nursing and mental health ward staff from predominately inpatient settings believe allowing patients to continue to smoke in hospital, as opposed to withdrawing the provision through banning smoking, will reduce the likelihood of aggression and violence, thereby ensuring a smoother running of an inpatient setting [Lawn 2004, Australia, Q++; Lawn 2006; Australia, Q++; Stubbs 2004, England, S+].

Applicability: Most of the evidence has direct applicability to the current UK settings and/or practices. Four studies were conducted in the UK [Dickens 2004, England, S+; Ratschen 2009a, England, S++; Ratschen 2009b, England, Q+; Stubbs 2004, England, S+], and a further four studies were conducted in countries which were deemed to have similar applicability to that of the UK setting [Lawn 2006, Australia, Q++; Ashton 2010, Australia, S+; Lawn 2004, Australia, Q++; Wye 2010, Australia, S++].

STAFF ATTITUDES TOWARDS SMOKING CESSATION IN PATIENTS

- ES 5.1 There is strong evidence to suggest that psychiatrists and nursing staff members and mental health managers from inpatient and outpatient settings have the misconception that patients with mental health conditions are unable to stop smoking [Edmonds 2007, England, Q++; Lawn 2004, Australia, Q++; Morris 2009, USA, Q+; Price 2007a, USA, S-; Price 2007b, USA, S+; Sharp 2009, USA, S+; Stubbs 2004, England, S+; Wye 2010, Australia, S++].
- ES 5.2 Despite the evidence that staff believe patients with mental health conditions are unable to stop smoking, there is strong evidence to suggest that clinical and non-clinical mental health staff from inpatient and outpatient settings feel patients' smoking should be addressed [Ashton 2010, Australia, S+; O'Donovan 2009, Republic of Ireland, S+; Price 2007a, USA, S-; Sharp 2009, USA, S+; Sidani 2011, USA, S+; Tong 2010, USA, S+; Weinberger 2008, USA, S-], and moderate evidence that they should have the option to stop smoking if they so wished [Ashton 2010, Australia, S+]. There is moderate evidence to suggest that some ward staff, psychiatrists and general practitioners, and mental health administrators from inpatient and outpatient settings actively discourage patients from quitting [Lubman 2006, Australia, S-; Morris 2009, USA, Q+; Ratschen 2009b, England, Q+].
- ES 5.3 There is strong evidence to suggest that the smoking status of nurses, ward staff and non-clinical staff predominately from inpatient settings is a barrier to providing and supporting smoking cessation, where smokers are more likely to have negative views about smoking cessation and reduction [Dickens 2004, England, +; Edmonds 2007, England, Q++; Essenmacher 2008, USA, MM+; Lawn 2004, Australia, Q++; Prochaska 2005, USA, S+; Sarna 2009, USA, S-]. Additionally, there is weak evidence to suggest mental health administrators from outpatient settings perceive the overt use of tobacco by staff members was a barrier to patients' quitting smoking [Morris 2009, USA, Q+]. Furthermore, there was weak evidence to suggest clinical and non-clinical staff perceived that smoking cessation support for staff members to assist them to quit smoking should be provided in inpatient settings [Essenmacher 2008, USA, MM+].
- ES 5.4 The evidence is mixed regarding the beliefs of whether staff thought providing smoking cessation was part of their role, with strong evidence from four studies to suggest that the majority of psychiatrists and clinical and non-clinical mental health workers from inpatient and outpatient settings did not feel that providing smoking cessation support was part of their role [Ashton 2010, Australia, S+; Essenmacher 2008, USA, MM+; Price 2007b, USA, S+; Ratschen 2009a, England, S++]. However, there is weak evidence from one study of psychiatrists and practice nurses from inpatient and outpatient settings to suggest it should be part of their role [Williams 2009, USA, S+]. Furthermore, there is weak evidence to suggest community based psychiatrists perceived patients had a preoccupation with other health or medical complaint, and thus smoking cessation would not be a priority for patients [Price 2007a, USA, S-; Price 2007b, USA, S+].
- ES 5.5 There is moderate evidence to suggest that clinical and non-clinical mental health staff from inpatient settings perceive quitting smoking would have a detrimental effect on the mental health symptoms of the patient [Dickens 2004, England, S+; Lawn 2004, Australia, Q++; Scherer unpublished, Brazil, MM+; Sidani 2011, USA, S+; Stubbs 2004, England, S+].
- ES 5.6 There is very weak evidence from the USA to suggest that mental health professionals perceive the impact of smoking cessation on the effectiveness of medical therapy for mental

illnesses is a barrier to implementing smoking cessation support in patients (setting unclear) [Landow 1995, USA, S-].

Applicability: Most of the evidence has direct applicability to the current UK settings and/or practices. Five studies were conducted in the UK [Dickens 2004, England, S+; Edmonds 2007, England, Q++; Ratschen 2009a, England, S++; Ratschen 2009b, England, Q+; Stubbs 2004, England, S+], and a further five studies were conducted in countries which were deemed to have similar applicability to that of the UK setting [Ashton 2010, Australia, S+; O'Donovan 2009, Republic of Ireland, S+; Lawn 2004, Australia, Q++; Lubman 2006, Australia, S-; Wye 2010, Australia, S++].

PERCEIVED BARRIERS AND FACILITATORS TO QUITTING IN PATIENTS

- ES 6.1 There is moderate evidence to suggest clinical mental health staff and administrators from inpatient and outpatient settings perceived boredom, increased stress, tobacco dependence, and a lack of motivation as barriers to quitting smoking in patients with mental illness [Ashton 2010, Australia, S+; Morris 2009, USA, Q+; Sharp 2009, USA, S+].
- ES 6.2 There is moderate evidence to suggest ward staff from an inpatient setting thought a lack of activities was a barrier for patients' quitting smoking [Lawn 2004, Australia, Q++; Ratschen 2009b, England, Q+], and there was weak evidence to suggest that clinical and non-clinical staff from an inpatient setting perceived that introducing meaningful activities would act as a facilitator for smoking cessation [Essenmacher 2008, USA, MM+].
- ES 6.3 There is moderate evidence to suggest mental health staff and administrators from inpatient and outpatient settings thought social isolation was a barrier for patient's quitting smoking [Ashton 2010, Australia, S+; Morris 2009, USA, Q+].
- ES 6.4 There is recent evidence to suggest that factors related to motivation and attention can pose barriers to engaging with and retaining particularly inpatients in a tobacco dependence service [Parker 2012, England, MM+].

Applicability: The majority of the evidence has direct applicability to the current UK settings and/or practices. Two studies were conducted in the UK [Parker 2012, England, MM+; Ratschen 2009b, England, Q+], and a further two studies were conducted in a country which was deemed to have similar applicability to that of the UK setting [Ashton 2010, Australia, S+; Lawn 2004, Australia, Q++].

STAFF SKILLS AND ABILITIES

ES 7.1 There was strong evidence to suggest that psychiatrists, ward staff, psychiatric nurses and mental health counsellors from inpatient and outpatient settings felt a lack of confidence in providing smoking cessation support to patients with mental health conditions [Price 2007a, USA, S-; Price 2007b, USA, S+; Prochaska 2005, USA, S+; Ratschen 2009a, England, S++; Sharp 2009, USA, S+; Sidani 2011, USA, S+], even though some staff felt knowledgeable regarding the harms of

smoking and stop smoking strategies. There was moderate evidence to suggest education in one-to-one services resulted in mental health professionals from a community setting feeling more confident to provide smoking cessation support to patients with mental health conditions [Edmonds 2007, England, Q++].

- ES 7.2 There was strong evidence to suggest that a lack of training during their education and whilst in post was directly responsible for the lack of preparedness that clinical and non-clinical staff from inpatient and outpatient settings felt towards implementing smoking cessation strategies [Essenmacher 2008, USA, MM+; O'Donovan 2009, Republic of Ireland, S+; Price 2007a, USA, S-; Price 2007b, USA, S+; Prochaska 2005, USA, S+; Secker-Walker 1994, USA, S+; Sharp 2009, USA, S+; Sidani 2011, USA, S+; Tong 2010, USA, S+; Williams 2009, USA, S+; Zvolensky 2005, USA, S-].
- ES 7.3 There was moderate evidence from one large UK survey to suggest clinical mental health professionals from an inpatient setting had a lack of knowledge regarding the prevalence of smoking and tobacco addiction in patients with mental illness, and half of the respondents lacked any formal training in smoking cessation [Ratschen 2009a, England, S++].
- ES 7.4 There was strong evidence to suggest that mental health professionals and administrators from inpatient and outpatient settings described that more training in smoking cessation would be helpful [Edmonds 2007, England, Q++; Morris 2009, USA, Q+; O'Donovan 2009, Republic of Ireland, S+], in particular it was suggested that the training should be located onsite using user-friendly, manualised tools and should contain information regarding how best to approach mental health patients, the harms of smoking versus the potential benefits of symptom control [Morris 2009, USA, Q+], and the impact smoking reduction and cessation can have on some medications [Ratschen 2009b, England, Q+]. There was moderate evidence to suggest including the treatment of nicotine dependence, with relevant clinical experiences (such as leading smoking cessation groups) in the curriculum of residency programmes would facilitate providing smoking cessation support for patients with mental health conditions [Prochaska 2006, USA, S+]. Additionally, there was weak evidence to suggest that mental health administrator staff perceived a positive expectation of success at quitting would be an essential component of a successful smoking cessation training package [Morris 2009, USA, Q+].

Applicability: The evidence has partial applicability to the current UK settings and/or practices. Three studies were conducted in the UK [Edmonds 2007, England, Q++; Ratschen 2009a, England, S++; Ratschen 2009b, England, Q+], and a further two studies were conducted in countries which were deemed to have similar applicability to that of the UK setting [O'Donovan 2009, Republic of Ireland, S++; Wye 2010, Australia, S++].

STAFF PERCEPTIONS OF SYSTEMS AND POLICIES

ES 8.1 There is strong evidence to suggest clinical and non-clinical mental health professionals and administrators predominately from outpatient settings perceive the lack of prioritising smoking cessation support either in the mental health service or as part of the staff's workload was a major barrier to offering stop smoking support [Edmonds 2007, England, Q++; Morris 2009, USA, Q+; Price 2007b, USA, S+; Prochaska 2006, USA, S+; Sharp 2009, USA, S+; Williams 2009, USA, S+].

- ES 8.2 There is weak evidence to suggest that service managers from outpatient settings perceived the lack of setting targets for treating patients with mental health conditions within services in the UK is a barrier to delivering stop smoking support to these patients [McNally 2010, England, MM+].
- ES 8.3 There is strong evidence to suggest that clinical and non-clinical mental health professionals from inpatient and outpatient settings perceive that they are not able to dedicate sufficient time to provide smoking cessation support during their role due to conflicting priorities [Ashton 2010, Australia, S+; Edmonds 2007, England, Q++; Essenmacher 2008, USA, MM+; O'Donovan 2009, Republic of Ireland, S+; Price 2007a, USA, S-; Price 2007b, USA, S+; Ratschen 2009a, England, S++; Sidani 2011, USA, S+; Williams 2009, USA, S+].

Applicability: The evidence has partial applicability to the current UK settings and/or practices. Three studies were conducted in the UK [Edmonds 2007, England, Q++; McNally 2010, England, MM+; Ratschen 2009a, England, S++], and a further two studies were conducted in countries which were deemed to have similar applicability to that of the UK setting [Ashton 2010, Australia, S+; O'Donovan 2009, Republic of Ireland, S+].

STAFF PERCEPTIONS REGARDING INTERVENTIONS FOR SMOKING CESSATION IN PATIENTS

- ES 9.1 There is strong evidence from the USA and Brazil to suggest that mental health service staff and psychiatrists from inpatient and outpatient settings perceived NRT was not effective in mental health populations for smoking cessation [Morris 2009, USA, Q+; Price 2007b, USA, S+; Scherer unpublished, Brazil MM+; Sidani 2011, USA, S+]. There is weak evidence from one USA study to suggest that community based psychiatrists considered the safety of NRT use in adolescents and children with mental health conditions was a major barrier to using NRT for smoking cessation [Price 2007b, USA, S+]. There was moderate evidence from England to suggest non-medical inpatient staff were more likely to, incorrectly, believe addiction to NRT was common, compared to medical inpatient staff [Ratschen 2009a, England, S++]. Finally, there is recent evidence to suggest that staff had concerns regarding the 'harmful effect' and expense to the Trust of NRT [Parker 2012, England, MM+].
- ES 9.2 There is weak evidence from the USA to suggest community based psychiatrists were not prescribing NRT in their service due to their perception that smokers with mental health conditions would not comply with NRT [Price 2007a, USA, S-; Price 2007b, USA, S+], and moderate evidence from England to suggest it is because inpatient mental health staff believed NRT interfered with antipsychotic medications [Ratschen 2009a, England, S++].
- ES 9.3 There is mixed weak evidence regarding whether clinical mental health staff's lack of awareness of smoking cessation services was a barrier to providing smoking cessation support in patients with mental health conditions in inpatient and outpatient settings [Williams 2011, Review, -; Price 2007a, USA, S-; Weinberger 2008, USA, S-].
- ES 9.4 There is strong evidence from US studies to suggest that clinical mental health staff and administrators predominately from outpatient settings thought a major barrier to providing smoking cessation support in patients with mental health conditions was the lack of resources and re-

imbursement for smoking cessation interventions from the state [Morris 2009, USA, Q+; Price 2007b, USA, S+; Sidani 2011, USA, S+; Tong 2010, USA, S+].

ES 9.5 There is moderate evidence to suggest that nurses and mental health professionals predominately from inpatient settings perceive that the patients had a lack of information and support relating to smoking cessation support [Ashton 2010, Australia, S+; Dickens 2004, England, S+], and addressing this would be a facilitator for smoking cessation and reduction [Ashton 2010, Australia, S+; Ratschen 2009b, England, Q+]. Additionally, there is very weak evidence to suggest that a major barrier to accessing smoking cessation services was a lack of access to a telephone or internet [Williams 2011, Review, -].

ES 9.6 There is moderate evidence from Australia to suggest that the following factors were the psychiatric unit managers perceptions for whether a patient received treatment for nicotine dependence: i) whether the patient requested assistance to quit, ii) whether the patient was receptive to receiving interventions for smoking cessation, iii) whether an improvement in the patient's health would be seen with quitting, iv) whether the interventions were perceived to be effective, and v) the availability of NRT on the psychiatric unit [Wye 2010, Australia, S++]. There is moderate evidence from England to suggest that inpatient mental health staff perceive NRT products and behavioural support for smoking cessation and reduction were readily available in their inpatients mental health setting [Ratschen 2009a, England, S++].

Applicability: The evidence has partial applicability to the current UK settings and/or practices. Three studies were conducted in the UK [Dickens 2004, England, S+; Parker 2012, England, MM+; Ratschen 2009a, England, S++], and two studies were conducted in a country which was deemed to have similar applicability to that of the UK setting [Ashton 2010, Australia, S+; Wye 2010, Australia, S++]. However, the evidence relating to the lack of resources and re-imbursement as a barrier for providing smoking cessation interventions is likely not to be applicable to the UK setting and/or practices.

Subsidiary question: Are there differences in acceptability of smoking cessation and temporary abstinence interventions by deliverer, setting, timing (or point in the care pathway), frequency, duration, and severity of dependence?

EVIDENCE STATEMENT

ES 10.1 No evidence was identified which assessed the differences in acceptability of smoking cessation and temporary abstinence interventions by deliverer, timing (or point in care pathway), frequency, duration or severity of dependence.

Subsidiary question: Are there differences in acceptability of smoking cessation and temporary abstinence interventions by mental health diagnosis, gender, sexual orientation, age, ethnicity,

religion, socioeconomic status, disability, and population of interest (including patients, household members, visitors and staff)?

EVIDENCE STATEMENTS

ES 11.1 No evidence was identified which assessed the differences in acceptability of smoking cessation and temporary abstinence interventions by gender, sexual orientation, ethnicity, religion, socioeconomic status or disability.

ES 11.2 There is moderate evidence from Australia to suggest outpatients with schizophrenia or depression use cigarettes to overcome their fears of mental illness relapse [Lawn 2002, Australia, Q++]. Outpatients with schizophrenia exhibit overt behaviours to ensure their cigarette supply continues (for example, stealing cigarettes), whereas outpatients with depression appeared to have better coping strategies to ensure their supply lasted until they have sufficient funds to purchase more. Outpatients with personality disorders have an unconscious need to smoke when they are unwell and were shown to exhibit risky behaviours to ensure their supply continues [Lawn 2002, Australia, Q++].

Applicability: The evidence has partial applicability to the current UK settings and/or practices. None of the studies were conducted in the UK; however, one study was conducted in a country which was deemed to have similar applicability to that of the UK setting [Lawn 2002, Australia, Q++].

Question 2. Which strategies/approaches are effective in encouraging mental health care professionals to record smoking status?

EVIDENCE STATEMENTS

There is mixed evidence regarding whether patients are regularly asked about their ES 12.1 smoking behaviour, with moderate evidence from the USA to suggest mental health staff from inpatient and outpatient settings regularly ask the smoking status of patients with mental illness [Price 2007a, USA, S-; Price 2007b, USA, S+; Sarna 2009, USA, S-; Sharp 2009, USA, S+; Tong 2010, USA, S+; Williams 2009, USA, S+], but moderate evidence from Australia to suggest it is at the discretion of the mental health staff member in an inpatient setting whether they ask the smoking behaviour of their patients [Wye 2009, Australia, S++]. Additionally, there is moderate evidence from the USA to suggest a substantial proportion of mental health staff predominately from outpatient settings never document the smoking status of patients with mental illness [Price 2007a, USA, S-; Price 2007b, USA, S+; Sidani 2011, USA, S+; Zvolensky 2005, USA, S+], but moderate evidence to suggest it is at the discretion of the mental health staff member in an inpatient setting whether they document the smoking behaviour of their patients [Wye 2009, Australia, S++]. There is recent evidence from the UK to suggest that whilst measures may be in place for inpatients to record and provide treatment for smoking, this may not be the case for community based patients [Parker 2012, England, MM+].

ES 12.2 There is moderate evidence from the USA to suggest routine systems are used to identify patients who smoked predominately from outpatient settings, including consulting the patients' chart [Secker-Walker 1994, USA, S+; Zvolensky 2005, USA, S-].

Applicability: The evidence has partial applicability to the current UK settings and/or practices. Only one of the studies was conducted in the UK [Parker 2012, England, MM+] and one study was conducted in a country which was deemed to be similar to that of the UK setting [Wye 2009, Australia, S++].

Question 3a. Which strategies/approaches used by secondary care mental health services are effective for: Providing people from the population of interest with smoking cessation information, advice and support?

EVIDENCE STATEMENTS

ES 13.1 There is moderate evidence to suggest that psychiatrists and psychiatric nurses based in the US from inpatient and outpatient settings regularly provide their patients with smoking cessation advice [Price 2007a, USA, S-; Sharp 2009, USA, S+; Tong 2010, USA, S+; Williams 2009, USA, S+]; however, low rates of providing advice on smoking cessation were seen in a number of studies [Ashton 2010, USA, S+; Essenmacher 2008, USA, S+; Parker 2012, England, MM+; Price 2007b, USA, S+; Prochaska 2005, USA, S+; Sarna 2009, USA, S-; Secker-Walker 1994, USA, S+; Sidani 2011, USA, S+; Solty 2009, Canada, S+].

ES 13.2 There is weak evidence from the USA to suggest psychiatric nurses, psychiatry residents, and medical health counsellors predominately from inpatient settings infrequently followed up regarding smoking cessation support for their patients [Prochaska 2005, USA, S+; Sarna 2009, USA, S-; Sidani 2011, USA, S+].

ES 13.3 There is weak evidence from the USA to suggest inpatient and outpatient based psychiatrists regularly discuss pharmacotherapies [Tong 2010, USA, S+], and community based psychiatrists infrequently prescribe smoking cessation pharmacotherapies [Price 2007a, USA, S+].

Applicability: The evidence has partial applicability to the current UK settings and/or practices. Only two of the studies were conducted in the UK [Parker 2012, England, MM+; Ratschen 2010b, England, Q++], and no further studies were conducted in a country which was deemed to be similar to that of the UK setting.

Question 3b. Which strategies/approaches used by secondary care mental health services are effective for: Referring people from the population of interest to stop smoking or hospital based stop smoking services?

EVIDENCE STATEMENTS

- ES 14. 1 There is moderate evidence to suggest that in the US approximately half of mental health staff from inpatient and outpatient settings refer their patients to stop smoking services [Sharp 2009, USA, S+; Tong 2010, USA, S+; Williams 2009, USA, S+], and weak evidence from the USA to suggest that inpatient and outpatient based psychiatric nurses are more likely to refer their patients if they are more highly motivated, valued tobacco dependence interventions, and perceived their patients to be more motivated to stop smoking [Sharp 2009, USA, S+].
- ES 14. 2 There is recent evidence from the UK to suggest that virtually no inpatients are referred to a NHS Stop smoking Service [Parker 2012, England, MM+], and NHS Stop Smoking Services never or rarely receive referrals from inpatients with mental illnesses [McNally 2010, England, MM+].
- ES 14. 3 There is weak evidence to suggest the mental health status of clients attending stop smoking services in the UK is not known [McNally 2010, England, MM+].

Applicability: The evidence has partial applicability to the current UK settings and/or practices. Two of the included studies were conducted in the UK [McNally 2010, England, MM+; Parker 2012, England, MM+].

Question 4. How can community, primary, and secondary care mental health care providers collaborate more effectively to integrate smoking cessation support within care pathways?

EVIDENCE STATEMENTS

- ES 15. 1 There was weak evidence from one UK study to suggest that ward staff perceived smoking cessation should be integrated into the inpatient based health care plan of the patient, and strong collaborations should be formed between key workers and doctors during the inpatient stay, and between inpatient and community teams [Ratschen 2009b, England, Q+].
- ES 15. 2 There was weak evidence from one UK study to suggest that ward staff perceived smoking cessation and smoking reduction should be tailored to the needs of the inpatients with mental illness, with support being provided through local stop smoking services [Ratschen 2009b, England, Q+].
- ES 15.3 There was weak evidence from the USA to suggest that community based mental health administrator staff perceived a useful facilitator for implementing smoking cessation across practices would be to first adopt smoking cessation support only in the practices in which there was a strong interest in smoking cessation, so that an early success could be demonstrated; rather than enforcing all practices to have smoking cessation support [Morris 2009, USA, Q+].
- ES15.4 There was recent evidence from the UK to suggest that implementing a tailored tobacco dependence service in the UK's largest mental health trust through the development of an

integrated smoking care pathway, whilst offering flexible support for smoking cessation and reduction programmes through the use of dedicated staff to provide the service, resulted in a modest service uptake rate overall. However, in the inpatient setting, where smokers can be easily identified due to smoking status recording being mandatory, almost a quarter of all smokers engaged with the service.

Applicability: The evidence has partial applicability to the current UK settings and/or practices. Two studies were conducted in a UK setting [Parker 2012, England, MM+; Ratschen 2009b, England, Q+], therefore the evidence from these studies is likely to be directly applicable.

DISCUSSION

This review of the barriers and facilitators of smoking cessation in secondary mental health services comprises of a large body of evidence. Forty-six primary evidence studies, two discussion pieces, and one critical review were included in this review. The majority of the studies assessed the views, attitudes and beliefs of staff members, with fewer focusing on the views of patients, and only one study was identified which focused on the views of relatives and main caregivers. The majority of studies were conducted in the United States, with nine studies from the UK. The methodological quality of the studies was very variable, with few studies being awarded the highest score.

Overall the evidence suggests:

- Inpatients' and outpatients' perceive the following are reasons for smoking:
 - To gain autonomy
 - Nicotine addiction
 - Pleasure and enjoyment
 - o Relaxation and to calm down
 - Sense of companionship and form of social pastime
 - Self-medication to cope with symptoms of mental illness, with patients' fearing quitting might result in deterioration.
- Patients' perceive cigarettes are used as a mechanism of control in inpatient settings.
- Inpatients' and outpatients' perceive nicotine addiction, lack of motivation, stress, severity of mental health symptoms, smoking in peers, family and staff, are barriers to making a quit attempt. Additionally, outpatients perceive a lack of knowledge regarding which strategies are effective for smoking cessation, and the negative views of staff, are important barriers to making a quit attempt.
- Inpatients' and outpatients' perceive worrying about their physical health, influence of peer, family and social pressures to quit, high cost of cigarettes, are facilitators to quitting smoking, with some outpatients expressing that they would need to experience a negative health effect before making a quit attempt. However, some inpatients' and outpatients' perceive there is little point in quitting as it would not have a direct effect on recovery from their mental illness, improve quality of life or health.

- Mixed beliefs were expressed by inpatients' regarding whether NRT was effective for smoking cessation; and some inpatients' expressed that they would prefer to not take further medications beyond those already taking for their mental illness. Additionally, cost of NRT was a barrier to using NRT in outpatients; however, patients were not aware that NRT could be acquired on prescription and so would have been free to those entitled to free prescriptions.
- Outpatients' perceived the offer of behavioural support would be useful during their quit attempt, however, they perceived group behavioural therapy would not be as effective an individual behavioural therapy.
- Outpatients perceived the following to be important facilitators to successfully quitting using behavioural support: being able to dictate how many sessions were received, ability to have support offered in informal and non-clinical setting, receiving support tailored to the needs of patients with mental illness, and involving one or more persons with a history of mental illness who had successfully quit smoking.
- Outpatients' perceived the smoking cessation advisor should be supportive, take a non-judgmental approach to quitting, maintain a positive expectation in the patients' ability to quit, act as an advocate during the quit attempt, and have a good knowledge of mental health problems, and how smoking and quitting can impact on their mental health.
- Inpatients' perceived that an inpatient setting was not a suitable environment for initiating smoking cessation support.
- Outpatients' perceive monetary incentives could be an effective intervention for smoking cessation. Inpatients' and outpatients' perceived they would find it easier if the goal was to cut down rather than quit.
- Staff in general believe that smoking is a patient choice and they perceive benefits to smoking such as patients enjoying smoking, using smoking as a coping mechanism, and as a means of self-medication to control mental illness symptoms. They believe that allowing patients to smoke reduces the likelihood of aggression and violence, thereby ensuring a smoother running of inpatient settings. However staff also perceived cigarettes were used as a form of currency or means of control to achieve compliance and develop a rapport with patients.
- Staff, from inpatient and outpatient settings, have the misconception that patients with mental health conditions are not able to stop smoking; with some staff from inpatient and outpatient settings actively discouraging patients from quitting. However, other staff, from inpatient and outpatient settings, felt that the patients should have their smoking addressed.
- The smoking status of the staff, predominately from inpatient settings, was a barrier to
 providing smoking cessation support, where smokers were more likely to have negative
 views about smoking cessation and reduction. The overt use of tobacco by staff members
 was perceived as a barrier to patients' quitting smoking.

- There were mixed beliefs regarding whether staff thought providing smoking cessation was part of their role, with the majority of staff from inpatient and outpatient settings feeling that it was not part of their role.
- Community based psychiatrists perceived patients had a preoccupation with other health or medical complaints, and thus smoking cessation would not be a priority for patients.
- Staff from inpatient settings perceived quitting smoking would have a detrimental effect on the mental health symptoms of the patient, and mental health professionals were worried about the effect of quitting smoking on the effectiveness of the patients' medication for mental illnesses.
- Staff perceived barriers to quitting in patients are boredom; increased stress; tobacco dependence; a lack of motivation; social isolation; and a lack of alternative activities were barriers to quitting smoking in patients with mental illness.
- Difficulties in engaging with and retaining patients in a tobacco dependence service were sometimes encountered and ascribed to factors relating to motivation and attention.
- Many staff lacked formal training in smoking cessation. Staff felt a lack of confidence in providing smoking cessation support to patients with mental health conditions resulting from a lack of training during their education and whilst in post, with education in behavioural support increasing confidence. Furthermore, staff described wanting more training in smoking cessation.
- Staff, predominately from outpatient settings, perceived the lack of prioritising smoking
 cessation support either in the mental health service or as part of the staff's workload, and
 the lack of setting targets for treating patients, were major barriers to offering stop smoking
 support.
- Staff, from inpatient and outpatient settings, perceived that they are not able to dedicate sufficient time to provide smoking cessation support during their role due to conflicting priorities.
- Staff, from inpatient and outpatient settings, perceived NRT was not effective in mental
 health populations for smoking cessation. Community based psychiatrists considered the
 safety of NRT use in adolescents and children with mental health conditions was a major
 barrier to using NRT for smoking cessation. Compliance with medication regimen, and a
 worry regarding whether NRT interfered with antipsychotic medications, were barriers to
 using NRT. Smoking cessation advisors reported staff had concerns regarding the 'harmful
 effect' and expense to the Trust of NRT
- Staff, predominately from outpatient settings in the US, thought a major barrier to providing smoking cessation support in patients with mental health conditions was the lack of resources and re-imbursement for smoking cessation interventions from the state.

- Staff, predominately from inpatient settings, perceived patients had a lack of information and support relating to smoking cessation support.
- Staff from the US, based on inpatient and outpatient settings, regularly asked the smoking status of patients with mental illness. Staff described routine systems were used to identify patients who smoked predominately from outpatient settings, including consulting the patients' chart; however, a substantial proportion of staff, predominately from outpatient settings, never document the smoking status of patients with mental illness.
- An audit from the UK identified whilst recording of smoking status was mandatory for inpatients, there was no such requirement for community based patients in a large Trust
- Rates of providing smoking cessation advice to patients in inpatient and outpatient settings
 varied considerably between studies; additionally, low rates for follow-up contacts relating
 to smoking cessation for their patients following support were seen in inpatient settings.
- Approximately half of staff from the US from inpatient and outpatient settings referred their
 patients to stop smoking services. However, stop smoking services in the UK never or rarely
 receive referrals from inpatients with mental illnesses. Additionally, the mental health status
 of clients attending stop smoking services in the UK is not known. An audit from the UK
 identified virtually no inpatients were referred to a NHS Stop Smoking Service.
- Staff perceived smoking cessation should be integrated into the inpatient based health care
 plan of the patient, and strong collaborations should be formed between key workers and
 doctors during the inpatient stay, and between inpatient and community teams.
 Additionally, smoking cessation and smoking reduction should be tailored to the needs of
 the inpatients with mental illness, with support being provided through local stop smoking
 services.
- Staff perceived smoking cessation support should be adopted first in practices in which there was a strong interest in smoking cessation.
- Implementing a tailored tobacco dependence service in the UK's largest mental health trust through the development of an integrated smoking care pathway, whilst offering flexible support for smoking cessation and reduction programmes through the use of dedicated staff to provide the service, resulted in a modest service uptake rate overall. However, in the inpatient setting, where smokers can be easily identified due to smoking status recording being mandatory, almost a quarter of all smokers engaged with the service.

This review further noted that no or very few studies were identified which assessed:

- The views, attitudes, and beliefs of household members and relatives of patients with mental illness regarding barriers of, and facilitators for, smoking cessation
- Views, attitudes, and beliefs, regarding barriers of, and facilitators for, using interventions for temporary abstinence
- Whether there were differences in views, attitudes and beliefs by age, gender, socioeconomic status, sexual orientation, disability, religion, and severity of dependence.

This review highlights the urgent need for further high quality research to be performed to assess the views, attitudes and beliefs of patients, staff members and relatives regarding whether the acceptability of interventions for temporary abstinence.

ABBREVIATIONS USED

CC Case-control study design

MM Mixed method study design

PE Programme Evaluation

Q Qualitative study design

S Survey or questionnaire design

INTRODUCTION AND BACKGROUND

SIGNIFICANCE OF SMOKING FOR MENTAL HEALTH

The significance of tobacco smoking in the context of severe mental illness is substantial. Patients diagnosed with severe mental illness are up to three times more likely to be smokers than the general population, with smoking prevalence reaching figures of up to 70% for certain sub groups, such as inpatients, and patients with schizophrenia [1]. Smokers with mental illness have also been found to display patterns of heavy smoking and severe nicotine dependence [2], as well as higher nicotine and cotinine levels that are attributable to increased nicotine intake per cigarette [3]. The disproportionately high rates of smoking have been identified as causes of the increased risk of tobacco-related morbidity and excess mortality in this population (with cancers, respiratory and cardiovascular disease prevalence being high) [4], thus constituting a major contributor to health inequalities in this population. The importance of addressing the issue is increasingly being recognised and has been acknowledged in a range of seminal documents, such as the recent governmental tobacco control plan *Healthy lives, healthy people* (2011), and the mental health strategy plan *No health without mental health* (2011).

The underlying reasons for the strong relationship between smoking and mental illness are complex and vary across diagnoses. Factors contributing to increased smoking have been found to be neurobiological, psychosocial, and genetic in nature [5, 6]. Nicotine interacts with several neurotransmitter systems in the brain and mediates the release of neurotransmitters such as dopamine, noradrenaline and serotonin, which affect mood, cognitive functioning, attention, and memory. Self-medication for and self-regulation of symptoms of mental illness has therefore been proposed as a potential explanation for frequent and heavy smoking among individuals with mental illness [4]. It has also been emphasised that smoking often constitutes a means of social interaction, reducing social inhibition and isolation frequently encountered in this population [5]. Smoking is also relevant from a clinical perspective, as hydrocarbon agents in tobacco smoke induce liver enzymes responsible for drug clearance, thus affecting drug levels of antipsychotic medication. Patients who smoke consequently require higher doses of medication, as their drug metabolism is accelerated by smoking. Hence, tobacco abstinence or quitting requires monitoring of blood levels of medications such as clozapine, as decelerated clearance can potentially lead to toxicity [6].

SMOKING IN MENTAL HEALTH SETTINGS: SYSTEMIC ISSUES

Despite the complexities that mark smoking as a matter of particular importance in the context of mental illness, tobacco dependence constitutes a largely neglected issue in mental health settings, with smoking being historically deeply embedded in the culture of treatment environments [7], and clinicians being reluctant to address the issue proactively as an integral part of treatment [8]. While a societal change towards reducing smoking and the exposure to tobacco smoke in public and work places has taken place in the UK over recent years, smoking is still largely condoned across psychiatric settings, and many mental health professionals perceive it as an important coping mechanism for patients [9]. Smoking has, furthermore, transpired to be a frequently used means of reward or punishment in achieving compliance with treatment, and to play an important part in the context of social interaction between patients and staff [10]. Of particular importance in this context

is the smokefree policy that has been implemented in mental health settings in July 2008. Whilst this is a potential avenue towards health protection and promotion in a vulnerable population, it has since been shown that there is cause for concern, as policies appear to be implemented incoherently, with smoking still being facilitated on a regular basis and viewed as the norm rather than the exception [11]. Furthermore, striking deficiencies in clinical staff knowledge with regard to smoking and its links with mental illness, including metabolic interactions with medication and use of pharmacotherapy for smoking cessation, have been identified, which arguably pose challenges to the appropriate support of patient smokers admitted to treatment environments in which their smoking behaviour is likely to change [12].

TREATMENT OF SMOKING PATIENTS WITH SEVERE MENTAL ILLNESS

Contrary to common perception, patients with severe mental illness are frequently willing to quit smoking [13] provided they receive tailored support, though success in quitting appears to be only half of that in the general population [14], and relapse rates are higher [7]. Pharmacological treatment with both NRT and bupropion (the most recent pharmacological treatment, varenicline, is currently being trialed for safety in the psychiatric population), given separately or in combination, has proven effective and well-tolerated in psychiatric populations [15]. Additional cognitive behavioural support in groups, which has been shown to have potentially beneficial outcomes on quitting attempts in the normal population [16], has been integrated into tailored behavioural programmes for patients with severe mental illness successfully [17]. As many mental health patients are severely dependent on tobacco, and typically experience changing levels of motivation to stop smoking depending on their perceived ability to address their addiction in the light of mental resources, it has been proposed that in this population, smoking reduction may be a viable route towards harm reduction and eventual abstinence [18].

However, clear guidance with regard to treatment models, including the integration of tobacco dependence treatment in care pathways and consideration of smokefree policy implementation in treatment settings, is to date missing. In view of the importance of the issue from public health, clinical, economic, sociological, and policy perspectives, this is a shortcoming that should urgently be addressed.

AIM OF THE REVIEW

This systematic review aims to identify the factors that act as barriers or facilitators to implementing smoking cessation and temporary abstinence interventions, including strategies for referring people to stop smoking or hospital/unit based stop smoking services, from the perspectives of users and providers in mental health services.

RESEARCH QUESTIONS ADDRESSED

The review addressed the following key research questions:

- What are the barriers and facilitators that affect the delivery of effective interventions, for example the interventions as identified in review 4?
- Which strategies/approaches are effective in encouraging mental health care professionals to record smoking status?
- Which strategies/approaches used by secondary care mental health services are effective for:
 - Providing people from the population of interest with smoking cessation information, advice and support?
 - Referring people from the population of interest to stop smoking or hospital based stop smoking services?
- How can community, primary, and secondary care mental health care providers collaborate more effectively to integrate smoking cessation support within care pathways?

Subsidiary questions included:

- What are the views (knowledge, attitudes, and beliefs) of the populations of interest in mental health services (all patients, service users [including family, carers, and visitors]) who may use smoking cessation or temporary abstinence interventions?
- What are the views (knowledge, attitudes, and beliefs) of the service providers within the NHS stop smoking services and mental health staff within hospitals, outpatient clinics and the community, including intensive services in psychiatric units and secure hospitals?
- Are there differences in acceptability of smoking cessation and temporary abstinence interventions by deliverer, setting, timing (or point in the care pathway), frequency, duration, and severity of dependence?
- Are there differences in acceptability of smoking cessation and temporary abstinence interventions by mental health diagnosis, gender, sexual orientation, age, ethnicity, religion, socioeconomic status, disability, and population of interest (including patients, household members, visitors and staff)?

METHODS

INCLUSION AND EXCLUSION CRITERIA

TYPES OF STUDY DESIGNS

Both qualitative and quantitative evidence from primary studies and systematic review of studies were eligible for inclusion. We considered systematic reviews, trials (controlled and non-controlled), descriptive studies (including questionnaire surveys, and process evaluations), qualitative studies (including, but not restricted to, ethnographies, phenomenologies, and grounded theory studies), and discussion papers or reports. Discussion papers and reports were only used to develop the themes for the analysis, and thus were not used as evidence in the findings of this review unless we were unable to source any additional evidence that supported the theme.

TYPES OF PARTICIPANTS

We considered studies which included the following populations of interest of any age who smoke:

- All users of secondary care mental health services, including those who are in the process of being referred to or have recently been discharged from child, adolescent, adult or older people mental health services:
 - In-patient, residential and long-term care for severe mental illness in hospitals, psychiatric and specialist units and secure hospitals
 - Patients who are within the care of specialist community-based multidisciplinary mental health teams
- People who lived in the same household as a mental health service user, such as partners, parents, other family members and carers
- Visitors to secondary care mental health setting who were not receiving treatment or care, such as relatives or friends of patients and service users
- Staff (including support staff, volunteers, agency/locum staff and staff employed by contractors) who worked in secondary care mental health settings, in particular those who had direct contact with patients and service users

PHENOMENA OF INTEREST

We considered any barriers or facilitators (including knowledge, attitudes and beliefs) of using or implementing smoking cessation or temporary abstinence approaches. We included any pharmacological, psychological or self-help intervention that aimed to assist with smoking cessation or temporary abstinence. Pharmacological interventions could be administered alone or in combination with other interventions for smoking cessation or temporary abstinence. We also included any approaches used by, or with, mental health professionals/ mental health care providers/ the wider care team to increase recording, identification and/or referral to stop smoking services or mental healthcare-based stop-smoking services. This review considered all relevant contexts in which the phenomena were experienced.

EXCLUSION CRITERIA

We did not consider users of primary care services or users of secondary care services, other than mental health services, their parents, carers and other family members, staff working in, and visitors to, secondary care services other than mental health. We did not consider barriers or facilitators of smoking cessation interventions in primary care, medical and surgical care or obstetric care. We also did not consider policy or legislative interventions, or interventions aimed at preventing uptake of tobacco use.

SEARCH STRATEGY

Sensitive search strategies were developed by an information specialist in conjunction with the research team and peer-reviewed by information specialists at NICE using a combination of controlled vocabulary and free-text terms. The search strategy was initially developed in MEDLINE and was then adapted to meet the syntax and character restrictions of each included database.

The ICD-10 Classification of Mental health and Behavioural Disorders diagnostic criteria was used to refine the populations of interest to aid with searching for relevant disorders. The search strategy focused on the following ICD-10 diagnoses, for each of which we developed detailed search terms as demonstrated in the example of the search strategy:

F00-F09	Organic, including symptomatic, mental disorders		
F10-F19	Mental and behavioural disorders due to psychoactive substance use		
F20-F29	Schizophrenia, schizotypal and delusional disorders		
F30-F39	Mood (affective) disorders		
F40-F48	Neurotic, stress-related and somatoform disorders		
F50	Eating disorders		
F60-F62	Specific personality disorders, Mixed and other personality disorders, Enduring personality changes		
F84	Pervasive developmental disorders		
F90-F92	Hyperkinetic disorder, Conduct disorder, Mixed disorders of conduct and emotions		

In our judgement, the search for specific terms related to the following diagnoses would not yield meaningful outcomes (owing to the fact that the respective populations are highly unlikely to constitute target groups of tobacco related research), therefore we did not to develop detailed search terms for those, but to imply inclusion of these groups through the identification of studies that include populations of 'smokers treated in mental health settings' more generically.

F51-F59 The excluded syndromes refer to nonorganic sleep disorders, sexual dysfunction (not caused by organic disorder or disease), mental and behavioural disorders associated with the puerperium, and abuse of non-dependence-producing substances

F63-F69 The excluded disorders refer to habit and impulse disorders, gender identity disorders, disorders of sexual preference, and psychological and behavioural disorders associated with sexual development and orientation

F70-F79 The excluded diagnoses refer to mental retardation

F80-F89 The excluded disorders refer to specific developmental disorders of speech and language, scholastic skills, motor function (excluding F84)

F93-F99 The excluded disorders refer to emotional disorders, social functioning, nonorganic enuresis and nonorganic encopresis with onsets specific to childhood, and tic disorders

Literature searches were conducted from 1985 onwards. The full search strategies for each database source can be found in Appendix 1. The following databases were searched:

- AMED (Allied and Complementary Medicine)
- ASSIA (Applied Social Science Index and Abstracts)
- British Nursing Index
- o CDC Smoking & Health Resource Library database
- o CINAHL (Cumulative Index of Nursing and Allied Health Literature)
- Cochrane Central Register of Controlled Trials
- Cochrane Database of Systematic Reviews (CDSR)
- Cochrane Tobacco Addiction group Specialist Register
- Conference Papers Index (years: 2008-2012)
- o Database of Abstracts of Reviews of Effectiveness (DARE; 'other reviews' in CDSR database)
- o Database of Promoting Health Effectiveness Reviews (EPPI Centre DoPHER)
- o EMBASE
- o Health Evidence Canada
- o Health Technology Assessment (HTA) database in the CDSR database
- o HMIC
- o International Bibliography of Social Sciences
- o Medline, including Medline in Process
- o PsycINFO
- Social Policy and Practice
- Social Science Citation Index and Conference Proceedings Citation Index
- Sociological Abstracts
- o Trials Register of Promoting Health Interventions (EPPI Centre TRoPHI)
- UK Clinical Research Network Portfolio Database

The following websites were also searched for research papers relevant to the review questions:

Smoke free http://smokefree.nhs.uk

- NHS Centre for Smoking Cessation and Training http://www.ncsct.co.uk/
- Action on Smoking and Health (ASH) http://www.ash.org.uk
- Treat tobacco.net http://www.treatobacco.net/en/index.php
- Society for Research on Nicotine and Tobacco http://www.srnt.org
- o International Union against Cancer http://www.uicc.org
- o WHO Tobacco Free Initiative (TIF) http://www.who.int/tobacco/en
- o International Tobacco Control Policy Evaluation Project http://www.itcproject.org
- o Tobacco Harm Reduction http://www.tobaccoharmreduction.org/index.htm
- o Current controlled trials www.controlled-trials.com
- o Association for the treatment of tobacco use and dependence (ATTUD) www.attud.org
- National Institute on drug abuse- the science of drug abuse and addiction http://www.nida.nih.gov/nidahome.html
- NICE http://www.nice.org.uk/
- Public health observatories http://www.apho.org.uk/resource/advanced.aspx
- Scottish Government http://www.scotland.gov.uk/topics/research
- Welsh Assembly Government http://wales.gov.uk/
- NHS Evidence https://www.evidence.nhs.uk/
- o Joseph Rowntree Foundation http://www.jrf.org.uk/publications
- UK Centre for Tobacco Control Studies http://www.ukctcs.org/ukctcs/index.aspx

We electronically searched the World Conference on Tobacco or Health proceedings in years 2006, 2009 and 2012 (the conference is held every three years) to identify further potentially eligible papers, as this conference is not included in the databases and websites above. We also checked reference lists of included previous reviews to identify further potentially eligible studies. Additionally, we screened the electronic files of papers identified from Reviews 1, 2, 3, 6, and 7 for studies that had potential relevance.

Studies were managed during the review using the EPPI-Centre's online review software EPPI-Reviewer (version 4.0).

TITLE AND ABSTRACT SCREENING

All records from the searches were uploaded into a database and duplicate records were removed. Where no abstract was available, a web search was first undertaken to locate one; if no abstract could be found, records were screened on title alone and full-text documents were retrieved where there was any doubt.

To trial the inclusion criteria, a pilot round of screening was conducted on a random selection of 30 document titles and abstracts. Piloting was conducted by three reviewers. A reconciliation meeting was then held to discuss disagreements and suggest changes to the inclusion criteria.

Following the pilot screening, 1,143 records (10%) were double screened. The inter-rater agreement rate for double-screening was 97.7%, which was considered by the project team and NICE to be sufficiently high. As such, the remaining documents were split between two reviewers who independently screened their allocated records. Of the double-screened items, any disagreements were resolved by a third reviewer. Throughout the entire process, the reviewers discussed difficult and ambiguous records to ensure consistency.

The final inclusion criteria are presented below (also see Appendix 2 for detailed guidance and definitions used for each criterion). The criteria were applied in a hierarchical fashion.

- o The document must be published during or after 1985
- The document must report on a piece of empirical research
- The title and/or abstract must refer to smoking cessation interventions/ services
- The study (or a component of it) must be conducted in a mental health secondary care setting, or include patients or workers in mental health services, or family/friends/visitors of mental health patients.
- The study design must involve a comparison (e.g., controlled trials, before-and-after) and/or views or process evaluation (e.g., interviews, surveys)

If the study met the above criteria and included evidence on barriers or facilitators (including knowledge, attitudes and beliefs) of using or implementing smoking cessation interventions/ services, it was marked as relevant to Review 5. If the study met the above criteria and evaluated the effectiveness of an intervention, it was marked as relevant to Review 4.

FULL TEXT SCREENING

Once all of the titles and abstracts were screened, the full-text documents were retrieved for those records marked for inclusion. The retrieved documents were then re-screened on the basis of the detail available in the full-text article by Ms Jayes using a previously piloted screening checklist (Appendix 3). A random selection of a 40% of the full-text documents was double-screened by the Ms Jayes and Dr Leonardi-Bee and Dr Ratschen. Forty-nine articles were double screened based on full text, and we reviewers agreed on 96%, which was deemed sufficiently high. Any disagreements were discussed. Those documents that passed the inclusion criteria on the basis of the full-text screening were included in the review.

DATA EXTRACTION AND QUALITY ASSESSMENT

Data extraction and appraisal of the quality of the included studies was performed by Ms Jayes, Dr Ratschen and Dr Leonardi-Bee, with a random selection of 10% being double-assessed by Professor McNeill. Data were extracted using previously piloted data extraction forms for which followed the methods as outlined in the methods manual www.nice.org.uk/phmethods2009, and PROGRESS-Plus criteria (age, sex, sexual orientation, disability, ethnicity, religion, place of residence, occupation, education, socioeconomic position and social capital) was noted. Any difference in assignment of quality was resolved through discussion. Internal and external validity of the studies was rated using the previously piloted quality appraisal checklists which followed the methods as outlines in the methods manual, with each study being coded as either ++, +, or -. ++ indicated a high quality score for internal and external validity, where the study demonstrated all or most of the checklist criteria had been fulfilled, and where these had not been fulfilled, the conclusions of the study were unlikely to alter, had this been the case. + indicated moderate quality for internal and external validity, where the study demonstrated some of the checklist criteria had been fulfilled, and where they had not been fulfilled, or not adequately described, the conclusions of the study were unlikely to alter. indicated a low quality score for internal and external validity, where the study demonstrated few or none of the checklist criteria had been fulfilled and the conclusions of the study were likely or very likely to alter, had this been the case. Additional criteria were used to determine the quality of the survey based questionnaire studies, with studies being given higher quality scores if they demonstrated a lack of bias during the selection of sample, a sample size of 100+ participants, response rate of at least 65%, and medium or high overall relevance to the research questions of the review. Composite inter-rater agreement (the per cent agreement) was calculated and reported.

DATA SYNTHESIS

Preliminary themes and subthemes based on the user and provider perspectives were identified from the included studies, and discussed with members of the team, to determine whether these reflected the spectrum of evidence comprehensively. We also used discussion pieces to develop the themes. Themes of particular relevance to the UK were highlighted. Where possible, data were meta-synthesised to identify findings, group findings into categories on the basis of similarity in meaning, and aggregated to generate synthesised findings. Where we were unable to perform meta-synthesis, we summarised the findings of the individual studies using a narrative approach through listing significant factors and themes. Data were characterised using PROGRESS-Plus, and sensitivity analyses were carried out where enough papers had data relating to specific inequality measures known to be associated with higher prevalence of smoking and those in who smoking cessation and temporary abstinence are known to have differential impacts.

EVIDENCE TABLES

Evidence tables were completed for each included study.

EVIDENCE STATEMENTS

Evidence statements based on an aggregated summary of the available evidence were produced, which reflected the strength (quality, quantity and consistency) of the evidence, and statements regarding its applicability were made. The quality of the evidence was categorised as strong (where statements were based on evidence from several high quality studies), moderate (where statements were based on evidence from high study, or a mixture of high and lower quality studies), weak (where statements were based on evidence from lower quality studies), or very weak (where statements were based on evidence from individual lower quality studies). Statements were also made where there was a lack of evidence. Statements regarding the applicability of the evidence to the UK setting were also reported and categorised as directly applicable, partially applicable, or not applicable.

RESULTS

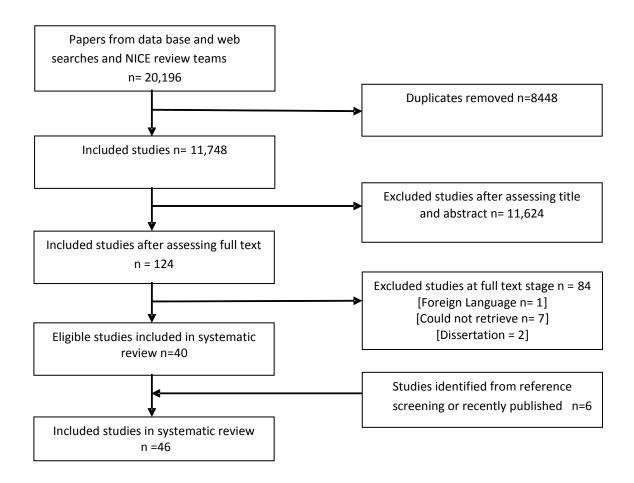
OVERVIEW OF RESULTS FROM SEARCH

20,196 references were identified from the search strategy, comprising 20,058 references from the databases searched, 35 references located through web searches, and 103 references located through other NICE review teams. Following removal of 8,448 references due to duplication, a total of 11,748 references were screened based on their title and abstract. Of these, 11,624 references were deemed not eligible for inclusion, thus a total of 124 were screened based on their full text. We excluded 84 of the full-text papers with the majority of these being excluded due to not fulfilling the inclusion criteria; however one of these was excluded due to a translation not being available, two due to the dissertation not being available and seven due to the full text paper being irretrievable. Additionally, we identified a further five eligible papers from reference scanning of identified reviews. A moderately high inter-rater agreement rate of 67% was found between the reviewers based on data extraction and quality assessment.

One additional paper was recently published which assessed implementing a tailored tobacco dependence service in UK mental health settings, and assessing its impact, and barriers and facilitators to implementation (Parker et al 2012). As a pragmatic pilot project, its focus differs from the other included studies, and the findings are mainly presented and discussed in a separate section of the results. Thus, a total of 46 papers were deemed eligible for inclusion into the review (Figure 1).

A further two unpublished studies were recently identified through personal communication with lead authors in the area (Howard LM, Bekele D, Rowe M, Demilew J, Bewely S, & Marteau TM. Smoking cessation in pregnant women with mental disorders: a cohort and nested qualitative study, unpublished; Howard LM. Mental health nursing and physical health care: a cross-sectional study of nurses' attitudes, practice and perceived training needs for the physical health care of people with severe mental illness, unpublished). The findings from these studies will be incorporated into the review once the papers have been published. No further eligible studies were identified following the NICE call for evidence.

Figure 1 Flow chart of study selection



OVERVIEW OF STUDIES INCLUDED IN THE REVIEW

A total of 46 primary studies were included in the review (Appendix 4), with the majority focusing on the views of staff and mental health workers. One critical review and two discussion pieces were also included in the review.

SETTINGS OF THE STUDIES

Eighteen of the included studies focused solely on inpatient settings, 16 solely on community settings, and nine on both inpatients and outpatient settings. The setting was unclear in the remaining three studies.

The majority of the included studies were conducted in the US, with a further nine studies being conducted in Australia, 10 studies in England, four studies in Canada, and individual studies from Brazil and South Ireland.

The majority of the included studies focused on the views, attitudes and beliefs of staff members, with a further 12 focusing solely on the views of the patients, and five focusing on both the views of the staff and the patients. One of the included studies reported the views of relatives and main care givers. One of the included studies collected information on barriers and facilitators relating to the implementation of a tobacco dependence service via the advisers.

DESIGNS OF THE STUDIES

The majority of the included studies used a survey based questionnaire, with only 12 studies using solely a qualitative approach, six using a mixed methods approach, and individual studies using either a case control design or an evaluation of a smoking cessation programme.

QUALITY ASSESSMENT

The overall quality of the included studies varied, with 12 studies being awarded the highest score for quality, respectively; which indicated that the study demonstrated all or most of the checklist criteria had been fulfilled, and where these had not been fulfilled, the conclusions of the study were unlikely to alter, had this been the case. Twenty-four studies were awarded medium score for quality, respectively; which indicated that the study demonstrated some of the checklist criteria had been fulfilled, and where they had not been fulfilled, or not adequately described, the conclusion of the study were unlikely to alter. Finally, ten studies were awarded the lowest score for quality, respectively; which indicated that few or none of the checklist criteria had been fulfilled and the conclusions of the study were likely or very likely to alter, had this been the case.

APPLICABILITY

Ten of the included studies were conducted in the UK [Dickens 2004, Dickens 2005, Edmonds 2007, McNally 2010, Parker 2012, Ratschen 2009a, Ratschen 2009b, Ratschen 2010b, Sidani 2011, Stubbs 2004]. The quality of these studies was generally average with seven being awarded the medium score for quality [Dickens 2004, Dickens 2005, McNally 2010, Parker 2012, Ratschen 2009b, Sidani 2011, Stubbs 2004]; whilst the remaining three were awarded the highest score [Edmonds 2007, Ratschen 2009a, Ratschen 2010b].

A further 10 studies were conducted in countries which have similar smoking cessation services to that of the UK [Ashton 2010, Lawn 2002, Lawn 2004, Lawn 2006, Lubman 2006, Mikhailovich 2008, O'Donovan 2009, Tsourtos 2011, Wye 2009, Wye 2010]. The quality of these 10 studies was generally high with six being awarded the highest score for quality [Lawn 2002, Lawn 2004, Lawn 2006, Tsourtos 2011, Wye 2009, Wye 2010], whilst the remaining four were either awarded a medium score [Ashton 2010, Lubman 2006, O'Donovan 2009] or the lowest score [Mikhailovich 2008].

QUESTION 1. WHAT ARE THE BARRIERS AND FACILITATORS THAT AFFECT THE DELIVERY OF EFFECTIVE INTERVENTIONS, FOR EXAMPLE THE INTERVENTIONS AS IDENTIFIED IN REVIEW 4?

All, except two [Himelhoch 2003, Johnson 2009], of the 46 studies included in the review addressed this question directly or indirectly. The studies are summarised in detailed in the evidence tables in Appendix 5. The results relating to this question are presented below and categorised based on the populations of interest; patients; relatives; service providers (staff and management). The country, study design (CC=case control, MM=mixed methods, PE=programme evaluation, Q=qualitative, S=survey), and quality score (++, +, -) for each study is presented in parentheses following the first author's name and year of publication.

QUESTION 1A. WHAT ARE THE VIEWS (KNOWLEDGE, ATTITUDES, AND BELIEFS) OF THE POPULATIONS OF INTEREST IN MENTAL HEALTH SERVICES (ALL PATIENTS, SERVICE USERS [INCLUDING FAMILY, CARERS, AND VISITORS]) WHO MAY USE SMOKING CESSATION OR TEMPORARY ABSTINENCE INTERVENTIONS?

Seventeen studies and one review reported the views of patients and service users regarding the barriers and facilitators that affect the delivery of effective smoking cessation and temporary abstinence interventions in the population of interest [Dickens 2005; Dickerson 2011; Edmonds 2007; Goldberg 1996; Green 2005; Kelly 2010; Lawn 2002; Lawn 2004; Lucksted 2000; Mikhailovich 2008; Morris 2009; Ratschen 2010b, Scherer unpublished; Solty 2009; Snyder 2008; Tidey 2009; Tsourtos 2011; Williams 2011]. The methods and findings of the studies are presented briefly in Table 1.

Table 1 Characteristics of included studies – Patient and service users' views (knowledge, attitudes and beliefs)

Author, year, quality	Aim of the study	Method, population, and setting	Location
Author: Dickens	Views and beliefs of psychiatric inpatients about smoking in	Method: Survey	England
Year: 2005	hospital	Population : Patients on forensic wards of psychiatric hospital	
Quality: +		Sample size: 45	
		Setting: Inpatient	
Author: Dickerson	To understand better the experiences of persons with serious	Method: Interviews	USA
Year: 2011	mental illness who have quit smoking	Population: Patients with serious mental illness (schizophrenia,	
Quality: +		schizoaffective disorder, bipolar disorder, major depression)	
		Sample size: 78	
		Setting: Community	
Author: Edmonds	To examine the process of mental health professionals offering	Method: Evaluation and patient interviews	England
Year: 2007	stop smoking support, exploring the experiences and perceptions	Population : Mental health service users accessing specialised	
Quality: ++	of the participants in the one to one stop smoking intervention	stop smoking service	
		Sample size: 20	
		Setting: Community	
Author: Goldberg	To assess what clients themselves see as barriers and	Method: Survey and focus groups	Canada
Year : 1996	opportunities for smoking cessation	Population: Patients with schizophrenia	
Quality: ++		Sample size: 105	
		Setting: Community	
Author: Green	To examine the attitudes of people with mental illness towards	Method: Focus groups	Canada
Year: 2005	smoking reduction and cessation	Population: Patients with self-reported mental illness	
Quality: +		Sample size: 21	
		Setting: Community	
Author: Kelly	To examine the views and attitudes regarding health risks of	Method: Case-control study	USA
Year: 2010	cigarettes smoking and motivators for cessation in smokers with	Population: Patients with schizophrenia	
Quality: -	schizophrenia and smoker without a psychotic disorder	Sample size: 200	
		Setting: Unclear	
Author: Lawn	To describe the experiences of mental health clinics as they relate	Method: Interviews	Australia
Year: 2002	to smoking behaviour, the relationship of smoking behaviour to	Population : Patients with schizophrenia, depression, bipolar	
Quality: ++	the course of their mental illness and its management, and to	affective disorder, and personality disorder	
	their attempts to quit smoking	Sample size: 24	
		Setting: Community	
Author: Lawn	To compare experiences from two psychiatric institutions	Method: Ethnographic	Australia
Year: 2004	regarding smoking related problems	Population: Ward patients	
Quality: ++		Sample size: 500 observed	

Review 5: Barriers & facilitators for smoking cessation interventions in mental health services

		Setting: Inpatient	
Author: Lucksted Year: 2000 Quality: ++	To understand smoking and quitting from the perspective of the population of persons attending mental health programs	Method: Focus groups Population: Clients of program with mental illness Sample size: 40 Setting: Community	USA
Author: Mikhailovich Year: 2008 Quality: -	An evaluation of a smoking cessation programme for special populations through examining the value of NRT within the programme, identify changes to behaviour, wellbeing, and other factors associated with the health of the participants, and to document programme factors and strategies that contributed towards the success of the programme	Method: Programme evaluation (methods not clear) Population: Patients participating in drug and alcohol service, Aboriginal health service, and mental health service Sample size: 11 Setting: Inpatient and community	Australia
Author: Morris Year: 2009 Quality: +	To understand the factors that impede and support tobacco cessation efforts from the perspective of both community mental health patients and providers	Method: Focus groups Population: Mental health service users Sample size: 62 Setting: Community	USA
Author: Ratschen Year: 2010b Quality: ++	To explore patients' experiences, smoking behaviour and symptoms of nicotine withdrawal in the context of a comprehensive smoke-free policy on mental health acute wards, and to identify options for the future to promote and support smoking cessation and/or reduction in these settings	Method: Semi-structured interviews Population: Patients admitted to acute care inpatient psychiatry unit Sample size: 15 Setting: Inpatient	England
Author: Scherer Year: Unpublished Quality: +	To assess the opinions of hospitalised patients, their relatives, and care team members about tobacco use in the hospitalised environment and smokers' dependence levels	Method: Survey and interviews Population: Hospitalised inpatients and relatives or responsible care givers Sample size: 25 patients and 25 relatives/care givers Setting: Inpatient	Brazil
Author: Solty Year: 2009 Quality: +	To determine the prevalence of cigarette smoking and the degree of nicotine dependence, and to assess smokers attitudes towards smoking, motivation to quitting, and the frequency that advice to quit was provided	Method: Survey Population: Patients admitted to acute care inpatient psychiatry unit Sample size: 211 Setting: Inpatient	Canada
Author: Snyder Year: 2008 Quality: ++	To identify personal, social and environmental factors that affect smoking cessation in persons with serious mental illness	Method: Focus groups Population: Patients residing in psychiatric rehabilitation centres Sample size: 25 Setting: Inpatient	USA
Author: Tidey Year: 2009 Quality: -	To compare the positive and negative smoking expectancies and intention to quit smoking in smokers with mental illness	Method: Survey Population: Patients with schizophrenia, schizoaffective disorder, and those without psychiatric illness Sample size: 81 Setting: Unclear	USA

Review 5: Barriers & facilitators for smoking cessation interventions in mental health services

Author: Tsourtos	To determine why non-smokers are 'resilient' to smoking in a	Method: Interviews	Australia
Year: 2011	population where there is a high prevalence of smoking and high	Population : Patients with medical diagnosis of depression, some	
Quality: ++	perceived levels of stress, in comparison with current smokers	of whom had other mental illnesses	
		Sample size: 34	
		Setting: Community	
Author: Williams	To describe the reasoning behind the development of the	Method: Critical review	USA
Year: 2011	comprehensive model for Mental Health Tobacco Recovery	Population: N/A	
Quality: -	programme	Sample size: N/A	
		Setting: Unclear	

Review 5: Barriers & facilitators for smoking cessation interventions in mental health services

The findings of the studies are presented below based on themes and sub-themes relating to barriers and facilitators, with quotes to support the themes where possible.

The themes relating to the perceived barriers and facilitators are presented below in Table 2.

Table 2 Synthesis framework for views of patients and service users

Theme	Subthemes	Number of studies discussing theme
Patients' views, attitudes and perceptions regarding smoking	Reasons for/triggers of smoking: Psychosocial, environmental, and neurobiological factors Priority of smoking Cigarettes as a currency and mechanism of control	12
Patients' views, attitudes and perceptions regarding making a quit attempt	Perceived barriers of making a quit attempt Perceived facilitators to making a quit attempt	15
Patients' views, attitudes and perceptions regarding successfully quitting	Perceived barriers of successfully quitting Perceived facilitators of successfully quitting Outcomes following successfully quitting Suggested interventions for smoking cessation	12

1. PATIENTS' VIEWS, ATTITUDES AND PERCEPTIONS REGARDING SMOKING

Twelve studies discussed the patients' views, attitudes and perceptions of smoking. The theme is sub-divided into a) reasons for/triggers of smoking, b) priority of smoking, and c) cigarettes as a currency and mechanism of control.

REASONS FOR/TRIGGERS OF SMOKING: PSYCHOLOGICAL, ENVIRONMENTAL, AND NEUROLOGICAL FACTORS

In two studies, inpatients and outpatients expressed they used smoking as a vehicle for gaining more autonomy and exerting control over their lives [Lawn 2002, Australia, Q++; Snyder 2008, USA, Q++].

"A lot of the things I get told [to do] but I can choose to smoke and drink. So when there's not many choices, to have something you can choose to do is pretty good you see." [Lawn 2002, Australia, Q++]

"I did quit for a few days, and that makes me a person [who] chooses; nobody is forcing me." [Snyder 2008, USA, Q++]

In seven studies of inpatients and outpatients, patients with mental illness often reported that boredom was a factor for their smoking [Dickens 2005, England, S+; Goldberg 1996, Canada, MM++; Green 2005, Canada, Q+; Morris 2009, USA, Q+; Ratschen 2010b, England, Q++; Snyder 2008, USA, Q++; Tsourtos 2011, Australia, Q++], with some perceiving smoking as being 'something to do' [Goldberg 1996, Canada, MM++].

"Give me something to occupy my time. There is nothing to do....except smoke, sleep, and shower." [Morris 2009, USA, Q+]

"When I'm sitting around doing nothing, I smoke more; it fills the time." [Snyder 2008, USA, Q++]

"I started smoking 90 a day because of boredom." [Tsourtos 2011, Australia, Q++]

"It [smoking] relieves boredom." [Green 2005, Canada, Q+]

Additionally, inpatients and outpatients from two studies identified the need for the availability of alternative activities in the community setting so that they had something meaningful to replace smoking [Goldberg 1996, Canada, MM++; Ratschen 2010b, England, Q++].

"I know all the negative things that smoking does. If I had something to look forward to during the day, activities would keep my mind of the cigarettes." [Goldberg 1996, Canada, MM++]

"If you give up smoking, you have to give yourself something to do instead of that." [Goldberg 1996, Canada, MM++]

"If I do exercise, I don't want to smoke at all. If I could go to the gym here, I could stop immediately" [Ratschen 2010b, England, Q++]

In four studies, inpatients and outpatients reported that they enjoyed smoking [Edmonds 2007, England, Q++; Goldberg 1996, Canada, MM++; Lucksted 2000, USA, Q++; Ratschen 2010b, England, Q++], and in three studies inpatients and outpatients expressed it would be hard to replace the pleasure and satisfaction that cigarettes gave them [Edmonds, 2007, England, ++; Synder 2008, USA, Q++; Lawn 2002, Australia, Q++]. In one study, outpatients reported that family members thought smoking was one of the few pleasures they had [Lawn 2002, Australia, Q++]. In one study, outpatients reported that mental health staff encouraged them to continue smoking due to the lack of alternative pleasures in their life [Lucksted 2000, USA, Q++].

"It is the only thing I do that I really enjoy," and "[it's a] cheap thrill – [the] longer you go without, the more you enjoy it when you have it." [Goldberg 1996, Canada, MM++]

"Yeah, because it was my thing that I did was smoked...It was like a bereavement, it was... big hole, big, big hole." [Edmonds 2007, England, Q++]

"[Not smoking would mean having] nothing to look forward to." [Snyder 2008, USA, Q++]

"I've been trying to find the word for my smoking. It's sort of condolence. Like, I don't have much in my life, and smoking's been with me for a long time...When you don't have much in your life, it's a bit hard giving up something so familiar... And I think 'Well, why do I have to quit? I deserve something'." [Lawn 2002, Australia, Q++]

"[Patient reported the staff member told them] You have so few pleasures in your life, hold on to those you do have, including smoking." [Lucksted 2000, USA, Q++]

In six studies, inpatients and outpatients with mental illness reported smoking was a way to relax or calm down [Green 2005, Canada, Q+; Morris 2009, USA, Q+; Ratschen 2010b, England, Q++; Snyder 2008, USA, Q++; Solty 2009, Canada, S+; Tsourtos 2011, Australia, Q++], and were effective at providing temporary relief from feelings of tension and anxiety.

"Stress makes me smoke more." [Green 2005, Canada, Q+]

"Smoking has been a fall back for me because it has helped me in different situations; I just needed something that was going to get me through a hard time." [Tsourtos 2011, Australia, Q++]

"I see that it works as a mild sedative. It keeps me calm when I'm under stress. When I'm under stress, I use cigarettes to help me relax." [Ratschen 2010b, England, Q++]

In three studies, addiction and the habitual nature of smoking were frequently cited reasons for smoking in inpatients and outpatients with mental illness [Solty 2009, Canada, +; Snyder 2008, USA, Q++; Goldberg 1996, Canada, MM++].

"I wouldn't know how not to smoke. I can't remember what it was like without smoking." [Snyder 2008, USA, Q++]

However, it is worth noting that many of the quotes above could also simply reflect a very heavy addiction to smoking, but the patients' perceive their smoking to be due to other factors, for example, relieving stress and anxiety, where the smoker feel less stressed when they smoke in comparison to them feeling more stressed when they withdraw from nicotine.

In two studies, outpatients described that cigarettes gave them a sense of companionship [Lawn 2002, Australia, Q++; Snyder 2008, USA, Q++], and inpatients described that they helped to overcome feelings of loneliness [Snyder 2008, USA, Q++].

"Who else have I got? They're always there. They're good friends and they don't criticise you." [Lawn 2002, Australia, Q++]

"...Smoking's been with me a long time. It's reliable. It doesn't let me know. It doesn't answer back... It's shared much of my day with me. It's there when I've gone thought most things, I suppose." [Lawn 2002, Australia, Q++]

"Smoking is a crutch for people being lonely. Begging for cigarettes gets you connected. You get introduced, and it draws attention to you. It helps you get to know people. It's some kind of security." [Snyder 2008, USA, Q++]

"[Cigarettes are a] good friend." [Snyder 2008, USA, Q++]

Additionally, in four studies, inpatients and outpatients expressed the opinion that smoking was a social pastime [Green 2005, Canada, Q+; Goldberg 1996, Canada, MM++; Lawn 2004, Australia, Q++; Snyder 2008, USA, Q++], particularly in boarding home settings where smoking was a major component of their interaction with other residents [Goldberg 1996, Canada, MM++].

"If you smoke, you can join the gang." [Green 2005, Canada, Q+]

"It was just good being around other people but they all used to smoke, so I just joined in. It was a real social thing. Some of the nurses used to come out and have a smoke and talk to you. They'd be talking to you just as a friend, not like when you were talking to the doctor." [Lawn 2004, Australia, Q++]

Furthermore, in one study, outpatients reported smoking was a means of connecting with friends and family, and mental health staff [Morris 2009, USA, Q+]. Additionally, peer pressure was cited as

a reason to smoke, with inpatients reporting pressure to continue to smoke from friends who were smokers [Snyder 2008, USA, Q++].

In five studies predominately focusing on outpatient populations, patients made the link between using smoking as a coping strategy for helping them to cope with the symptoms of their mental illness [Dickens 2005, England, S+; Goldberg 1996, Canada, MM++; Lawn 2002, Australia, Q++; Lucksted 2000, USA, Q++; Morris 2009, USA, Q+], including lessening the side effects of their psychotropic medication [Lucksted 2000, USA, Q++] and enhancing attention [Morris 2009, USA, Q+].

"The voices I hear make me nervous, so I smoke to relax," and "Smoking and worry things are connected I use smoking to relax from the worry things, can't get rid of the worry things, can't stop smoking." [Goldberg 1996, Canada, MM++]

"It's [smoking] therapeutic for us. The nurse calms you down having a one to one in the smoke room." and "It helps break down barriers." [Dickens 2005, England, S+]

"If you're going through a rough time, [mental] illness-wise... and you're getting an enormous amount of activity in your brain, and you just want to take a break, take five, you have a cigarette, and It helps focus you, calms your thinking." [Lucksted 2000, USA, Q++]

Additionally, in one study, outpatients reported that relatives tended to condone smoking as a mechanism that the patient used to manage their mental illness, and for some patients they thought relatives saw them as 'a lost cause and therefore beyond help with their smoking' [Lawn 2002, Australia, Q++].

In a further two studies, inpatients and outpatients reported they smoked because they feared illness deterioration [Lawn 2002, Australia, Q++; Lawn 2004, Australia, Q++].

"When I'm well, I can do without a smoke for ages. I can stop smoking just like that! When I'm unwell, I'll smoke my head off." [Lawn 2002, Australia, Q++]

"You have to keep it a level up... like it's something your brain and body's doing automatically to let you know that your nicotine level is dropping... it's a physical thing of actually needing it." [Lawn 2002, Australia, Q++]

In one study, outpatients expressed that they were given more information from staff regarding the positive aspects of smoking, rather than the negative ones [Morris 2009, USA, Q+].

"I more or less became a smoker because I was told it would help me with my illness. I was taught more about it helping with my illness than I was about cancer and stuff like that." [Morris 2009, USA, Q+]

PRIORITY OF SMOKING

In three studies, inpatients and outpatients expressed smoking was a major priority in their lives [Lawn 2002, Australia, Q++; Snyder 2008, USA, Q++; Tsourtos 2011, Australia, Q++], with cigarettes being referred to as an 'affordable luxury' [Snyder 2008, USA, Q++].

"It's like a security blanket." [Tsourtos 2011, Australia, Q++]

"The first time when I had no money... I used to go around the street looking for butts... I don't know where or who they came from but I'd unroll them and join them all up again in one.... I've been that bad.... I would have done anything for one at the time." [Lawn 2002, Australia, Q++]

"Once I was in hospital and I didn't smoke for 8 days. I felt good. A couple [of] hours after leaving, my case worker offered me some money, and then I snapped in my head, 'I'm gonna buy some cigarettes'. I didn't have anything else to fall back on. There wasn't anything else affordable." [Snyder 2008, USA, Q++]

CIGARETTES AS A CURRENCY AND MECHANISM OF CONTROL

In three studies, patients reported cigarettes were used as a form of currency in an inpatient setting or as a mechanism of control [Lawn 2002, Australia, Q++; Lawn 2004, Australia, Q++; Lucksted 2000, USA, Q++].

In one study, inpatients reported the physical structure of the inpatient setting was found to promote a power play between patients and staff [Lawn 2004, Australia, Q++].

"When you're locked up and treated like animals in a cage, you choose to smoke because there's not much else you can choose. If you fight back, they throw you in seclusion. When other things are so restricted on you, smoking is one thing you can decide to do to nark them, to show them that they're not totally controlling you... You feel very powerless." [Lawn 2004, Australia, Q++]

Additionally, in two further studies, outpatients perceived their smoking was used as a reward or punishment in order to control their behaviour during their time in an inpatient setting [Lawn 2002, Australia, Q++; Lucksted 2000, USA, Q++].

"Sometimes the smokes were almost used like blackmail so that, if you didn't do the right thing, the cigarettes were denied you. So if you're someone who usually smokes a cigarette every twenty minutes or so, you'd be frantic. It takes away your sense of being a person." [Lawn 2002, Australia, Q++]

In one study, inpatients reported that smokers would be subject to reduced rates for boarding so they were able to have sufficient funds to buy cigarettes, or that they exchanged cigarettes for other needs, including sexual interactions with other inpatients [Lawn 2004, Australia, Q++].

"Occasionally we have entrepreneurial people who charge considerably more than the cost of cigarettes, or they'll actually use cigarettes in order to get sexual favours." [Lawn 2004, Australia, Q++]

EVIDENCE STATEMENTS

- ES 1.1 There is strong evidence to suggest inpatients and outpatients' perceived the reasons for smoking are: to gain autonomy [Lawn 2002, Australia, Q++; Snyder 2008, USA, Q++]; relieve boredom [Dickens 2005, England, S+; Goldberg 1996, Canada, MM++; Green 2005, Canada, Q+; Morris 2009, USA, Q+; Ratschen 2010b, England, Q++; Snyder 2008, USA, Q++; Tsourtos 2011, Australia, Q++]; nicotine addiction [Solty 2009, Canada, S+; Snyder 2008, USA, Q++; Goldberg 1996, Canada, MM++]; pleasure and enjoyment [Edmonds 2007, England, Q++; Goldberg 1996, Canada, MM++; Lawn 2002, Australia, Q++; Lucksted 2000, USA, Q++; Ratschen 2010b, England, Q++; Snyder 2008, USA, Q++; Solty 2009, Canada, Q+; Morris 2009, USA, Q+; Ratschen 2010b, England, Q++; Snyder 2008, USA, Q++; Solty 2009, Canada, S+; Tsourtos 2011, Australia, Q++].
- ES 1.2 There is strong evidence from Canada and England to suggest inpatients and outpatients perceive the need for alternative meaningful activities to replace smoking [Goldberg 1996, Canada, MM++; Ratschen 2010b, England, Q++].
- ES 1.3 There is strong evidence to suggest inpatients and outpatients smoke to give them a sense of companionship [Lawn 2002, Australia, Q++; Snyder 2008, USA, Q++] and as a form of social pastime [Green 2005, Canada, Q+; Goldberg 1996, Canada, MM++; Lawn 2004, Australia, Q++; Morris 2009, USA, Q+; Snyder 2008, USA, Q++], particularly in residential care and inpatient settings where smoking was a major component of their interaction with other residents.
- ES 1.4 There is strong evidence to suggest inpatients and outpatients report smoking as a form of self-medication to cope with symptoms of their mental illness [Goldberg 1996, Canada, MM++; Lawn 2002, Australia, Q++; Dickens 2005, England, S++; Morris 2009, USA, Q+; Lucksted 2000, USA, Q++], and because they fear stopping may result in a deterioration in their illness [Lawn 2002, Australia, Q++; Lawn 2004, Australia, Q++].
- ES 1.5 There is strong evidence to suggest smoking was a major priority in the lives of inpatients and outpatients with mental illness [Lawn 2002, Australia, Q++; Snyder 2008, USA, Q++; Tsourtos 2011, Australia, Q++].
- ES 1.6 There is strong evidence to suggest inpatients and outpatients perceive staff use cigarettes as a mechanism of control in inpatients settings [Lawn 2002, Australia, Q++; Lawn 2004, Australia, Q++; Lucksted 2000, USA, Q++], in particular using them as a reward or punishment in order to control the patient's behaviour [Lawn 2002, Australia, Q++; Lucksted 2000, USA, Q++].

Applicability: The evidence has direct applicability to the current UK settings and/or practices. Three of the studies were conducted in the UK [Dickens 2005, England, S+; Edmonds 2007, England, Q++; Ratschen 2010b, England, Q++], and a further three were conducted in a country which was deemed to have similar applicability to that of the UK setting [Lawn 2002, Australia, Q++; Lawn 2004, Australia, Q++; Tsourtos 2011, Australia, Q++].

2. PATIENTS' VIEWS, ATTITUDES AND PERCEPTIONS REGARDING MAKING A QUIT ATTEMPT

Fifteen studies discussed the patients' views, attitudes and perceptions of quitting smoking. The theme is sub-divided into a) perceived barriers of making a quit attempt, and b) perceived facilitators to making a quit attempt.

A. PERCEIVED BARRIERS OF MAKING A QUIT ATTEMPT

In four studies of inpatients and outpatients, addiction to cigarettes was reported as a major barrier to quitting smoking [Dickens 2005, England, S+; Green 2005, Canada, Q+; Goldberg 1996, Canada, MM++; Snyder 2008, USA, Q++], with patients reporting they were 'hooked on it' [Green 2005, Canada, Q+; Goldberg 1996, Canada, MM++], were 'addicted to nicotine' [Goldberg 1996, Canada, MM++], or expressed "it's just too difficult to give up smoking" [Dickens 2005, England, S+]. In particular, in one study, some outpatients reported nothing would motivate them to quit smoking, due to their severity of dependence on nicotine [Goldberg 1996, Canada, MM++]. Additionally, fear of nicotine withdrawal and the habitual nature of smoking were also identified as barriers to quitting in one study [Goldberg 1996, Canada, MM++].

"I need something to knock it out of my mind completely." [Snyder 2008, USA, Q++]

"It is your best friend... when I tried to quit, my thoughts go crazy and I start thinking about smoking cigarettes all the time." [Goldberg 1996, Canada, MM++]

"After I have a cigarette, I say to myself, I've got to stop smoking, but it doesn't materialize. It's hard because it becomes a routine." [Goldberg 1996, Canada, MM++]

"Even if my live-in boyfriend asked me to quit or move out, I'd move out" [Goldberg 1996, Canada, MM++]

"Even if the price went way up, I'd give up other things to still smoke" [Goldberg 1996, Canada, MM++]

In three studies, inpatients and outpatients often reported they felt they were unable to quit smoking, primarily related to a lack of motivation and a sense of helplessness [Goldberg 1996, Canada, MM++; Morris 2009, USA, Q+; Snyder 2008, USA, Q++].

"I was never able to quit longer than a few weeks. All three times I quit I really didn't have the desire to quit." [Snyder 2008, USA, Q++]

Stress was also identified as a barrier to quitting by inpatients and outpatients in two studies [Ratschen 2010b, England, Q++; Tsourtos, 2011, Australia, Q++].

"Smoking stresses my body but giving up increases stress to the max" [Tsourtos 2011, Australia, Q++]

In two studies, inpatients and outpatients identified that the severity of mental health symptoms was a barrier to quitting smoking [Mikhailovich 2008, Australia, MM-; Tsourtos 2011, Australia, Q++], due to having more "downtimes" [Tsourtos 2011, Australia, Q++].

In three studies, inpatients and outpatients perceived there was little point in quitting smoking as this would have no direct effect on their recovery from their mental illness [Lawn 2002, Australia, Q++], quality of life [Ratschen 2010b, England, Q++], or health [Snyder 2008, USA, Q++].

"I'm just not sure what else there is. What would I do with myself? I don't expect my current situation to be any different.... Seems like I've got an illness, like, it would be good to go wouldn't it. I wouldn't have the illness no more... Even if I did give up smoking, I've still got schizophrenia, haven't I?" [Lawn 2002, Australia, Q++]

"Yes, but what would be the benefit of giving up? If it's important for me to give up smoking, I have to understand the reason why I should give up smoking. My quality of life won't change if I gave up. My life is sitting watching TV, sitting around, having teas, and then sleeping. There's no motivation to give up, is there?" [Ratschen 2010b, England, Q++]

"I have a friend who doesn't smoke or drink, yet he coughs and coughs. He's a young guy, so I know it isn't just the smoking." [Snyder 2008, USA, Q++]

Additionally, there was evidence from one study (setting unclear) that smokers with a psychotic disorder thought health concerns was less of a motivator for considering quitting than patients without a psychotic disorder [Kelly 2010, USA, CC-].

In three studies, the smoking status of relatives, peers and staff was thought to be a major barrier to quitting smoking; where inpatients and outpatients expressed that they would find it difficult to stop smoking when their friends, families, and mental health staff continued to smoke around them [Dickens 2005, UK, S+; Goldberg 1996, Canada, MM++; Morris 2009, USA, Q+]. Additionally, in one study, outpatients perceived that the places where activities were available, such as club houses and drop-in centres, tended to condone smoking [Morris 2009, USA, Q+].

"They [mental health providers] have to not smoke or they're not a good example for me. If they smoke, they've got nothing to tell me." [Morris 2009, USA, Q+]

In three studies, outpatients identified that negative views and beliefs of staff were factors which determined their beliefs regarding quitting smoking [Green 2005, Canada, Q+; Lawn 2002, Australia, Q++; Lucksted 2000, USA, Q++]. Outpatients reported mental health staff were negative and judgmental about their smoking behaviour, which consequently increased the patients' sense of powerlessness [Lawn 2002, Australia, Q++]. Furthermore, outpatients reported staff actively

discouraged them stopping smoking due to the staffs' beliefs that it would increase worry and stress [Lucksted 2000, USA, Q++]. Additionally, outpatients reported being told by staff members that they should only contemplate quitting smoking towards the end of their life [Green 2005, Canada, Q+].

"You have so many troubles, why worry about this one too?" [Lucksted 2000, USA, Q++]

"It would be too stressful [to quit]." [Lucksted 2000, USA, Q++]

"[You will] stop towards the end of [your] life." [Green 2005, Canada, Q+]

A lack of knowledge regarding effective cessation strategies was discussed as a barrier to making a quit attempt in two studies [Morris 2009, USA, Q+; Lucksted 2000, USA, Q++], with outpatients citing the need for structured patient education for smoking cessation, which detailed relevant information about smoking cessation interventions, such as NRT, issues relating to psychotropic medications and methods of minimising withdrawal symptoms [Morris 2009, USA, Q+; Lucksted 2000, USA, Q++].

B. PERCEIVED FACILITATORS TO MAKING A QUIT ATTEMPT

The health effects of smoking was reported as a facilitator to making a quit attempt in six studies of inpatients and outpatients [Dickerson 2011, USA, Q+; Goldberg 1996, Canada, MM++; Ratschen 2010b, England, Q++; Solty 2009, Canada, S+; Tidey 2009, USA, S-; Tsourtos 2011, Australia, Q++].

"I got fed up with it [smoking]. It causes lung cancer", "I'd rather quit now than when I die. It's a nasty, dirty habit." [Dickerson 2011, USA, Q+]

"Looking at a picture of blackened lungs and people who could only breathe with a respirator." [Goldberg 1996, Canada, MM++]

However, in two studies, some outpatients reported that they would need to experience a negative health effect before they attempted to quit smoking [Dickerson 2011, USA, Q+; Goldberg 1996, Canada, MM++].

"I had a bad cough and took a day off from smoking. I never smoked since." [Dickerson 2011, USA, Q+]

"When I feel my health is going bad – it doesn't bother my throat much [now] and I smoke a lot." [Goldberg 1996, Canada, MM++]

Furthermore, in one study, outpatients believed they would need firm direction from their doctor before they would attempt to quit smoking [Goldberg 1996, Canada, MM+].

"If I was told by my doctor that I couldn't smoke anymore or I'd die." [Goldberg 1996, Canada, MM++]

Peer, family and social pressures were cited as important facilitators to making a quit attempt in three studies of inpatients and outpatients [Goldberg 1996, Canada, MM++; Kelly 2010, USA, CC-; Snyder 2008, USA, Q++], with patients reporting the need to reduce their smoking consumption due to family and social pressures to quit smoking (setting unclear) [Kelly 2010, USA, CC-]. However, in a further study, only a few current inpatient smokers who had made previous attempts to reduce their smoking consumption reported social and family pressure as a reason [Solty 2009, Canada, S+].

"I think the government is trying to change the majority to the minority, and when you have the majority of people doing a certain thing, you're gonna choose to go with the majority.... If the majority of you guys didn't smoke cigarettes, I probably would not smoke. I would go with the majority." [Snyder 2008, USA, Q++]

Additionally, in two studies, inpatients and outpatients reported they would find it easier to quit smoking if they had more social support to encourage them to stop smoking [Goldberg 1996, Canada, MM++; Snyder 2008, USA, Q++].

"I would need to drag my momma, my grandmother, everybody, even my dog, to encourage me not to smoke." [Snyder 2008, USA, Q++]

Patients reported their social environment was important factor related to whether they smoked or not; with inpatients reporting that they respected the rules of not smoking when they were in an environment where smoking was not allowed [Snyder 2008, USA, Q++].

"It is interesting to me that I am able to not smoke for several weeks when I stay at my mom's house, but the minute I am back in my apartment, I light up." [Snyder 2008, USA, Q++]

"A lot of time we recognise we don't need to smoke, like at church. We give respect to the place." [Snyder 2008, USA, Q++]

Additionally, in one study, some outpatients reported the negative image of smoking motivated them to make a quit attempt [Goldberg 1996, Canada, MM++].

"[I] didn't want to be the perfect picture of a psychiatric patient – they all smoke." [Goldberg 1996, Canada, MM++]

The cost of cigarettes was identified as an important facilitator to quitting smoking in four studies of inpatients and outpatients [Dickerson 2011, USA, Q+; Goldberg 1996, Canada, MM++; Ratschen 2010b, England, Q++; Solty 2009, Canada, S+]. Outpatients who were former smokers reported the cost of cigarettes was a major facilitator for motivating them to quit [Dickerson 2011, USA, Q+; Goldberg 1996, Canada, MM++], and inpatient's who were current smokers reported cost as one of the major reasons for initiating past attempts to reduce their cigarette consumption [Solty 2009, Canada, S+].

In three studies, outpatients identified that a positive attitude would be needed before initiating a quit attempt otherwise the attempt would definitely fail [Morris 2009, USA, Q+; Edmonds 2007, England, Q++; Lucksted 2000, USA, Q++]. In particular, in one study, outpatients identified the importance of using pharmacological treatments in combination with motivation, information and sustained support to enhance the success of a quit attempt [Lucksted 2000, USA, Q++].

In a further study, outpatients believed they should be educated in the harmful effects of tobacco use versus the potential benefits of symptoms control for their mental illness [Morris 2009, USA, Q+]. However, in a study conducted in the UK, the majority of inpatients thought they received sufficient information regarding giving up smoking, and the staff on the wards were thought to be supportive [Dickens 2005, England, S+].

In one study, outpatients thought they would only try to quit smoking if the process could be done 'painlessly' [Lawn 2002, Australia, Q++].

"I'd like them to take me to hospital for 3 to 4 days and tie me down and give me a sleeping drug for that time and I'd probably wake up and not want a smoke... To quit I think I'd need the magic pill." [Lawn 2002, Australia, Q++].

EVIDENCE STATEMENTS

- ES 2.1 There is strong evidence to suggest inpatients and outpatients perceive nicotine addiction as a major barrier to making a quit attempt [Dickens 2005, England, S+; Green 2005, Canada, Q+; Goldberg 1996, Canada, MM++; Snyder 2008, USA, Q++].
- ES 2.2 There is strong evidence to suggest inpatients and outpatients consider they are unable to quit smoking, primarily related to a lack of motivation [Goldberg 1996, Canada, MM++; Morris 2009, USA, Q+; Synder 2008, USA, ++]. There was moderate evidence to suggest inpatients and outpatients perceive stress [Tsourtos, 2011, Australia, ++], and the severity of their mental health symptoms [Mikhailovich 2008, Australia, MM-; Tsourtos 2011, Australia, Q++] as barriers to quitting smoking.
- ES 2.3 There is moderate evidence to suggest some inpatients and outpatients perceived there was little point in quitting smoking as this would have no direct effect on their recovery from their

mental illness [Lawn 2002, Australia, Q++], improve their quality of life [Ratschen 2010b, England, Q++], or health [Snyder 2008, USA, Q++].

- ES 2.4 There is strong evidence to suggest inpatients' and outpatients' perceive the influence of peer, family, and social pressure as important barriers to quitting, with patients perceiving it difficult to quit smoking when peers, family, and staff members smoke around them [Dickens 2005, England, S++; Goldberg 1996, Canada, MM++; Morris 2009, USA, Q+].
- ES 2.5 There is strong evidence to suggest outpatients perceive the negative views and beliefs of staff as important barriers to quitting smoking [Green 2005, Canada, Q+; Lawn 2002, Australia, Q++; Lucksted 2000, USA, Q++].
- ES 2.6 There is moderate evidence from the USA to suggest outpatients perceive they have a lack of knowledge regarding which strategies are effective for smoking cessation [Morris 2009, USA, Q+; Lucksted 2000, USA, Q++]; with outpatients requesting the need for structured patient education, which detailed relevant information about smoking cessation interventions, issues relating to psychotropic medications and methods of minimising withdrawal symptoms [Morris 2009, USA, Q+; Lucksted 2000, USA, Q++]
- ES 2.7 There is mixed evidence regarding the impact of the patients' physical health on quitting smoking, with strong evidence to suggest inpatients' and outpatients' with mental illness perceived worrying about their physical health was a facilitator to quitting smoking [Dickerson 2011, USA, Q+; Goldberg 1996, Canada, MM++; Ratschen 2010b, England, Q++; Solty 2009, Canada, S+; Tidey 2009, USA, S-; Tsourtos 2011, Australia, Q++]. However, there is moderate evidence to suggest that outpatients would need to experience a negative health effect of smoking before they would consider quitting [Dickerson 2011, USA, Q+; Goldberg 1996, Canada, MM++].
- ES 2.8 There is strong evidence to suggest inpatients' and outpatients' perceive the influence of peer, family, and social pressures to quit smoking as important facilitators to quit [Goldberg 1996, Canada, MM++; Kelly 2010, USA, CC-; Snyder 2008, USA, Q++].
- ES 2.9 There is strong evidence to suggest inpatients and outpatients perceive the high cost of cigarettes as a major facilitator to quitting smoking [Dickerson 2011, USA, Q+; Goldberg 1996, Canada, MM++; Ratschen 2010b, England, Q++; Solty 2009, Canada, S+].
- ES 2.10 There is moderate evidence to suggest outpatients' perceived they would need to have a positive attitude regarding the success of their quit during a quit attempt to maximise success [Morris 2009, USA, Q+; Edmonds 2007, England, Q++].

Applicability: The evidence has direct applicability to the current UK settings and/or practices. Three of the studies were conducted in the UK [Dickens 2005, England, S+; Edmonds 2007, England, Q++; Ratschen 2010b, England, Q++], and a further three were conducted in a country which was deemed to have similar applicability to that of the UK setting [Lawn 2002, Australia, Q++; Mikhailovich 2008, Australia, MM-; Tsourtos 2011, Australia, Q++].

3. PATIENTS' VIEWS, ATTITUDES AND PERCEPTIONS REGARDING SUCCESSFULLY QUITTING

Eleven studies and one review discussed the patients' views, attitudes and perceptions regarding successful quitting. This theme is sub-divided into a) perceived barriers of successfully quitting, b) perceived facilitators to successfully quitting, c) outcomes following successfully quitting, and d) suggested interventions for smoking cessation.

A. PERCEIVED BARRIERS OF SUCCESSFULLY QUITTING

A literature review of primary studies reported patients with mental illness tended to perceive NRT was not effective for smoking cessation [Williams 2011, Review, -], and this was discussed in two studies of inpatients [Scherer unpublished, Brazil, MM+; Ratschen 2010b, England, Q++].

"Many do not believe that NRT improves a smoker's chance of quitting despite an abundance of evidence to the contrary... These same barriers are even greater in the mental health system." [Williams 2011, Review, -]

"I believe that the patch does not work, it doesn't solve anything." (inpatient) [Scherer unpublished, Brazil, MM+]

"I think it [NRT] doesn't solve anything, a medicine that made you feel disgust would be better." (relative) [Scherer unpublished, Brazil, MM+]

Additionally, in one study, some inpatients described that using NRT made them smoke more and were therefore reluctant to use NRT for smoking cessation [Ratschen 2010b, England, Q++].

"Last time I went on patches I smoked three times as much – I don't know why." [Ratschen 2010b, England, Q++]

Furthermore, some inpatients in one study reported they would not take any smoking cessation medication in addition to that for their mental illness [Ratschen 2010b, England, Q++].

"I don't know what they've got on the market now, but I wouldn't want to take any medication, but I would try the patches or inhalers." [Ratschen 2010b, England, Q++]

Additionally, the use of unsupported quit attempts was discussed in one study of inpatients; half of current smokers reported they would initially try to quit on their own, and the majority of former smokers said they had successfully quit smoking on their own [Solty 2009, Canada, S+].

The literature review also reported that some smokers believed pharmacological interventions for smoking cessation which contained nicotine would be more harmful than smoking cigarettes [Williams 2011, Review, -].

"Smokers are often mis-informed, mistakenly believing that nicotine is a carcinogen and that NRT poses more cardiovascular threat than smoking." [Williams 2011, Review, -]

The cost of NRT was reported by outpatients as a major barrier for its use as a smoking cessation intervention [Lawn 2002, Australia, Q++]; however, in a further study outpatients were not aware that NRT could be received on prescription and so would have been free for those entitled to free prescriptions [Edmonds 2007, England, Q++].

In one UK study, outpatients generally had quite negative views regarding attending group behavioural support and perceived the group format would not be as effective for quitting smoking as compared to one to one support [Edmonds 2007, England, Q++].

"I don't do well in big groups. I get a little bit pensive. I wouldn't have been able to handle that. Too much stress for nothing. Which would make me want to go outside for a cigarette." [Edmonds 2007, England, Q++]

"I did have this little picture of going into one of these groups, where you all sit around, a bit like AA [Alcoholics Anonymous]. I did have a thought that I might end up in one of those." [Edmonds 2007, England, Q++]

Additionally, in one UK study, some inpatients felt that an inpatient setting was not a suitable environment to be given smoking cessation support [Ratschen 2010b, England, Q++].

"No [I would not attend a support programme on the inpatient ward] because if I wanted to give up I would.... I'm only smoking a lot because I'm in hospital." [Ratschen 2010b, England, Q++]

In one study, inpatients and outpatients identified that some smokers with mental illnesses may have difficulties accessing smoking cessation programmes, for example, due to needing to use public transport [Mikhailovich 2008, Australia, MM-].

B. PERCEIVED FACILITATORS TO SUCCESSFULLY QUITTING

The effectiveness of NRT as a smoking cessation intervention was discussed in five studies [Dickens 2005, England, S+; Edmonds 2007, England, Q++; Lawn 2002, Australia, Q++; Ratschen 2010b, England, Q++; Solty 2009, Canada, S+], with inpatients from three studies perceiving NRT to be the most beneficial intervention to help them quit smoking [Dickens 2005, UK, S+; Ratschen 2010b, England, Q++; Solty 2009, Canada, S+].

In four studies, inpatients and outpatients discussed the role of behavioural support as an intervention for smoking cessation [Dickerson 2011, USA, Q+; Edmonds 2007, England, Q++; Morris 2009, USA, Q+; Ratschen 2010b, England, Q++], with outpatients reporting they would have found the option of using behavioural support interventions useful during their quit attempts [Dickerson 2011, USA, Q+; Edmonds 2007, England, Q++].

"It's got to be a one to one for you to be able to get it through your head." [Edmonds 2007, England, Q++]

In one UK study, outpatients in the study thought it was important that they were able to dictate how many sessions of behavioural support they received as part of the smoking cessation support **[Edmonds 2007, England, Q++]**.

"It all needs to be all free option, as many options as possible, and people to choose." [Edmonds 2007, England, Q++]

The setting of behavioural smoking cessation support was reported an influential factor in quitting in one study [Edmonds 2007, England, Q++], with outpatients reporting the need for the support to be delivered in an informal and non-clinical environment.

"It felt informal, not like you were going to a clinic or anything like that or any kind of rehab. It is like a homely environment." [Edmonds 2007, England, Q++]

"Going to a group or the hospital or somewhere like that... would have been a bit anxious about that." [Edmonds 2007, England, Q++]

"...the home environment is much better... a mentally ill patient has to keep going to these meeting and seeing psychiatrists and doctors and nurses and it's all pressure... whereas when it's in your own environment, you're relaxed and you feel more inclined to ask the right questions, whereas when you have to go and see a psychiatrist or a nurse or whatever or a doctor, you're nervous and you don't ask the same questions, you forget the questions that you were going to ask and you don't get the same result. You just don't get the same result."

[Edmonds 2007, England, Q++]

In one UK study, outpatients expressed the opinion that the behavioural support offered to them should be tailored to their needs as a patient with mental illness [Edmonds 2007, England, Q++].

"Because they are actually taking your personal care into consideration and it is different if you have a mental health problem, the smoking issues, compared to being in the general public, I just feel that having an extra support like that was really good... it's just like being treated like an individual and not like the herd thing, being listened to and being supported is

just much better than the general way of doing it for most people I think." [Edmonds 2007, England, Q++]

In two studies, outpatients identified the need for smoking cessation support to involve peer support through the involvement of either one or more persons with a history of mental illness who had successfully quit smoking [Dickerson 2011, USA, Q+; Morris 2009, USA, Q+].

"...maybe a peer advocate, maybe somebody that's smoked and quit smoking and they have ideas of how they dealt with stress at that time and how they deal with it now." [Morris 2009, USA, Q+]

"I think support groups would be helpful. The more people that are trying to quit you can feed off each other's need to quit, or motivation to quit." [Morris 2009, USA, Q+]

In one study, outpatients described the importance for the staff supporting the patient to quit smoking to be able to have a balance between taking a non-judgmental approach to quitting **[Edmonds 2007, England, Q++]**, whilst being able to maintain a positive expectation in the patient's ability to quit smoking **[Morris 2009, USA, Q+]**.

"He was saying that even if you didn't manage to make it, it wasn't really a failure, you could just try again Watch out for when you make mistakes again." [Edmonds 2007, England, Q++]

Additionally, outpatients reported a major facilitator to quitting was that the smoking cessation advisor had confidence in them being successful **[Edmonds 2007, England, Q++]**.

"[The advisor] had a lot of confidence in me and I think that was what I needed" [Edmonds 2007, England, Q++]

In particular, outpatients thought a major facilitator to the success of their quit attempt was related to the staff acting as an advocate during the quit attempt [Edmonds 2007, England, Q++].

"Well, she was very helpful with the chemist. My chemist isn't very helpful and she was very supportive with him, no, to me, for letting him know that this particular drug was what she had asked for, and that particular drug was what she wants me to have and that this other one which was 10 pounds cheaper wasn't the one she wanted, and that's what she told him. And she told him that she wanted a month's supply, ... not just a week's and then stop, which is what he was doing and She soon sorts people out." [Edmonds 2007, England, Q++]

Furthermore, in one study, outpatients identified the importance of the smoking cessation advisor having a good knowledge of mental health problems, and how smoking and quitting can impact on their mental health [Edmonds 2007, England, Q++].

"It was helpful not having to explain about being ill because, it was almost as if she understood...it's not a nice place to be without having to explain it to people, so I think that the fact that there are people that can help you stop smoking who know about mental health issues is helpful." [Edmonds 2007, England, Q++]

C. OUTCOMES FOLLOWING SUCCESSFULLY QUITTING

In one study, outpatients reported successfully quitting improves their mental health and relationships with others through a sense of achievement and increased communication with others [Edmonds 2007, England, Q++].

"I feel really proud of myself." [Edmonds 2007, England, Q++]

"Found we sat and talked quite a lot a more... I'd say it has been positive experience." [Edmonds 2007, England, Q++]

Additionally, in an evaluation of a smoking cessation programme, inpatients' with mental health conditions were noted to form new social activity groups as they quit smoking [Mikhailovich 2008, Australia, MM-].

"...also formed a social group to walk together or play cards." [Mikhailovich 2008, Australia, MM-]

D. SUGGESTED INTERVENTIONS FOR SMOKING CESSATION

The use of monetary incentives as rewards for achieving smoking cessation was discussed in two studies [Goldberg 1996, Canada, MM++; Kelly 2010, USA, CC-]. In one study, outpatients reported they would be more motivated to attempt to quit smoking if they were paid [Goldberg 1996, Canada, MM++]; however, in another study immediate reinforcements and rewards were significantly less likely to be a major motivators for considering smoking cessation in patients with schizophrenia as compared to controls without psychotic disorders (setting unclear) [Kelly 2010, USA, CC-].

The role of cutting down on cigarettes was discussed in two studies [Lawn 2002, Australia, Q++; Ratschen 2010b, England, Q++]. In one study, outpatients perceived they would find it easier to achieve success if their goal was to cut down on their smoking rather than aiming for complete smoking cessation, so they were able to continue to use the nicotine from the cigarettes, albeit at lower levels, as a form of self-medication [Lawn 2002, Australia, Q++]. However, other outpatients

in the study reported cutting down would not be an appropriate goal for them due to the temptation of still having access to cigarettes [Lawn 2002, Australia, Q++].

In the second study, some inpatients were not aware that NRT could be used as to reduce smoking [Ratschen 2010b, England, Q++]. Additionally, some of the inpatients stated cutting down their cigarette consumption could be of interest to them [Ratschen 2010b, England, Q++].

"Just reduce smoking really, because I'm not bothered how much I smoke, but while I'm on the ward I do worry about it, because I haven't got much money to keep buying cigarettes and toiletries, and when I leave I have to find accommodation, and I have to sacrifice something, and sacrificing cigarettes is better than sacrificing my toiletries or food or anything." [Ratschen 2010b, England, Q++]

EVIDENCE STATEMENTS

- ES 3.1 There is moderate evidence from Brazil and England to suggest inpatients' perceive NRT as not effective for smoking cessation [Scherer unpublished, Brazil, MM+; Ratschen 2010b, England, Q++]; however, there is moderate evidence from UK and Canadian studies to suggest that some inpatients' perceived NRT to be the most beneficial intervention to help them quit smoking [Dickens 2005, UK, S+; Ratschen 2010b, England, Q++; Solty 2009, Canada, S+]. There is moderate evidence from England to suggest some inpatients would prefer not to take further medications than those they were already taking for their mental illness [Ratschen 2010b, England, Q++].
- ES 3.2 There is moderate evidence from Australia to suggest outpatients perceived the cost was a barrier to using NRT for smoking cessation [Lawn 2002, Australia, Q++]; and moderate evidence from England to suggest outpatients were not aware that NRT could be received on prescription and so would have been free for those entitled to free prescriptions [Edmonds 2007, England, Q++].
- ES 3.3 There is moderate evidence from England to suggest that outpatients perceived the group format for behavioural therapy would not be as effective as using an individual (one-to-one) format [Edmonds 2007, England, Q++].
- ES 3.4 There is moderate evidence from England to suggest that inpatients perceived providing smoking cessation support in a hospital inpatient setting would not be the most suitable environment [Ratschen 2010b, England, Q++].
- ES 3.5 There is moderate evidence to suggest outpatients' would have found the option of using behavioural support interventions useful during their quit attempts [Dickerson 2011, USA, Q+; Edmonds 2007, England, Q++].
- ES 3.6 There is moderate evidence from England and the USA to suggest outpatients who had successfully quit perceived the following as important facilitators to successfully quitting: i) being able to dictate how many sessions of behavioural support they received [Edmonds 2007, England, Q++], ii) the option to have the support in an informal and non-clinical environment [Edmonds 2007, England, Q++], iii) receiving cessation support that is tailored to their needs as patients with mental

illness [Edmonds 2007, England, Q++], and iv) having the support involve either one or more persons with a history of mental illness who had successfully quit smoking [Dickerson 2011, USA, Q+; Morris 2009, USA, Q+].

ES 3.7 There is moderate evidence from England and the USA to suggest that outpatients perceive having a supportive smoking cessation advisor is an important facilitator to successfully quitting [Edmonds 2007, England, Q++; Morris 2009, USA, Q+]. In particular, they described the importance that the smoking cessation advisor should i) take a non-judgmental approach to quitting [Edmonds 2007, England, Q++], whilst being able to maintain a positive expectation in the patient's ability to quit smoking [Morris 2009, USA, Q+], ii) act as an advocate during the quit attempt [Edmonds 2007, England, Q++], and iii) have a good knowledge of mental health problems, and how smoking and quitting can impact on their mental health [Edmonds 2007, England, Q++].

ES 3.8 There is moderate evidence from the USA and Canada to suggest outpatients' perceive monetary incentives could be an effective intervention for smoking cessation [Goldberg 1996, Canada, MM++; Kelly 2010, USA, CC-].

ES 3.9 There is moderate evidence to suggest some inpatients' and outpatients' perceive they would find it easier to achieve success if their goal was to cut down on their smoking rather than aiming for complete smoking cessation [Lawn 2002, Australia, Q++; Ratschen 2010b, England, Q++].

ES 3.10 There is weak evidence to suggest inpatients' and outpatients' perceived quitting smoking resulted an improvement in communication with others and in forming new peer groups [Edmonds 2007, UK, ++; Mikhailovich 2008, Australia, MM-].

Applicability: The evidence has direct applicability to the current UK settings and/or practices. Three of the studies were conducted in the UK [Dickens 2005, England, S+; Edmonds 2007, England, Q++; Ratschen 2010b, England, Q++], and a further two studies were conducted in a country which was deemed to have a similar applicability to the UK setting [Lawn 2002, Australia, Q++; Mikhailovich 2008, Australia, MM-].

QUESTION 1B. WHAT ARE THE VIEWS (KNOWLEDGE, ATTITUDES, AND BELIEFS) OF THE SERVICE PROVIDERS WITHIN THE NHS STOP SMOKING SERVICES AND MENTAL HEALTH STAFF WITHIN HOSPITALS, OUTPATIENT CLINICS AND THE COMMUNITY, INCLUDING INTENSIVE SERVICES IN PSYCHIATRIC UNITS AND SECURE HOSPITALS?

Thirty-two studies, one review and two discussion pieces reported the views of service providers regarding the barriers and facilitators that affect the delivery of effective smoking cessation and temporary abstinence interventions in the population of interest [Ashton 2010; Campion 2008; Dickens 2004; Essenmacher 2008; Edmonds 2007; Landow 1995; Lawn 2004; Lawn 2006; Lubman 2006; McNally 2010; Morris 2009; O'Donovan 2009; Parker 2012, Price 2007a, Price 2007b; Prochaska 2005; Prochaska 2006; Ratschen 2009a, Ratschen 2009, Ratschen 2010a, Sarna 2009; Scherer unpublished; Sharp 2009; Secker-Walker 1994; Sidani 2011; Stubbs 2004; Tong 2010; Weinberger 2008; Williams 2009; Williams 2011; Wye 2009; Wye 2010; Ziedonis 1997; Zvolensky 2005]. The methods and findings of the primary studies and the critical review are presented briefly in Table 3.

Table 3 Characteristics of included studies – Staff views (knowledge, attitudes and beliefs)

Author, year, quality	Aim of the study	Method, population, and setting	Location
Author: Ashton	To assess mental health workers' attitudes to addressing patients'	Method: Survey	Australia
Year: 2010	tobacco use and to identify any perceived barriers that prevent people	Population: Adult mental health workers	
Quality: +	with mental illness from receiving the support they require to tackle	Sample size: 324	
	tobacco use	Setting: Inpatient and community	
Author: Dickens	To examine differences in attitudes and beliefs about smoking	Method: Survey	England
Year : 2004	between nurses and other professional groups in a mental health	Population: Nurses and health professionals	
Quality: +	setting	Sample size: 690	
		Setting: Inpatient	
Author: Edmonds	To examine the process of mental health professionals offering stop	Method: Evaluation and patient interviews	England
Year : 2007	smoking support, exploring the experiences and perceptions of the	Population: Mental health professionals	
Quality: ++	participants in the one to one stop smoking intervention	Sample size: 40	
		Setting: Community	
Author: Essenmacher	To determine staff's characteristics that are associated with attitudes	Method: Survey and interviews	USA
Year : 2008	about providing cessation services to veteran patients with psychiatric	Population: Clinical and non-clinical staff members	
Quality: +	illness	Sample size: 150 in survey, 8 interviews	
		Setting: Inpatient	
Author: Landow	To learn how physicians approach the problem of high smoking rates	Method: Survey	USA
Year : 1995	in psychiatric populations	Population: Mental health professionals	
Quality: -		Sample size: 128	
		Setting: Unclear	
Author: Lawn	To compare experiences from two psychiatric institutions regarding	Method: Ethnographic	Australia
Year : 2004	smoking related problems	Population: Ward staff	
Quality: ++		Sample size: Not reported	
		Setting: Inpatient	
Author: Lawn	To investigate the ethical thinking of a small sample of nurses with	Method: Interviews	Australia
Year : 2006	regard to smoking by mentally ill patients, in an attempt to	Population: Nurses	
Quality: ++	understand and propose some reasons why psychiatric nurses have	Sample size: 7	
	not been as influential as expected in smoking cessation in psychiatric	Setting: Inpatient and community	
	settings		
Author: Lubman	Psychiatrists should assess the smoking status of all patients, including	Method: Survey	Australia
Year : 2007	their level of nicotine dependence and readiness to quit	Population : Psychiatrists and general practitioners	
Quality: -		Sample size: Approximately 600 psychiatrists and 480	
		general practitioners	
		Setting: Community	
Author: McNally	To examine whether smoking cessation services are following	Method: Survey and interviews	England
Year : 2010	guidance on delivery of services to patients with mental illness	Population: NHS Stop Smoking Services staff	
Quality: +		Sample size: 27	

Review 5: Barriers & facilitators for smoking cessation interventions in mental health services

		Setting: Community	
Author: Morris	To understand the factors that impede and support tobacco cessation	Method: Focus groups	USA
Year: 2009	efforts from the perspective of both community mental health	Population: Mental health administrators	
Quality: +	patients and providers	Sample size: 19	
		Setting: Community	
Author: O'Donovan	To examine nurses' smoking prevalence and their role in smoking	Method: Survey	South
Year : 2009	cessation, particularly their attitudes towards health promotion	Population: Nurses	Ireland
Quality: +		Sample size: 430	
		Setting: Inpatient	
Author: Parker	To implement a tailored tobacco dependence service in mental health	Method: Mixed methods	England
Year: 2012	settings and assess its impact, and barriers and facilitators to	Population: Mental health professional advisers	
Quality: +	implementation	supporting patients and staff who are smokers	
		Sample size: Two advisors reporting on barriers and	
		facilitators relating to 2038 community patients and 4	
		acute and 2 rehabilitation wards containing a total of	
		129 beds	
		Setting: Inpatient and community	
Author: Price	To explore psychiatrists" perceptions and practices relating to treating	Method: Survey	USA
Year : 2007a	smoking in patients, and to examine whether these perceptions and	Population: Psychiatrists	
Quality: -	practices varied by psychiatrists' characteristics	Sample size: 78	
		Setting: Community	
Author: Price	Practice and perceptions of smoking cessation activities among child	Method: Survey	USA
Year : 2007b	and adolescent psychiatrists	Population: Psychiatrists	
Quality: +		Sample size: 184	
		Setting: Community	
Author: Prochaska	To assess the need for and interest in tobacco cessation curricula in	Method: Survey	USA
Year: 2005	psychiatric residency training	Population: Psychiatry residents	
Quality: +		Sample size: 105	
		Setting: Inpatient	
Author: Prochaska	To evaluate, in a national survey of residency training directors, the	Method: Survey	USA
Year: 2006	need for and interest in tobacco cessation training in psychiatry	Population: Residency training directors	
Quality: +	residency programs	Sample size: 114	
		Setting: Inpatient	
Author: Ratschen	To investigate staff knowledge and attitudes relating to smoking	Method: Survey	England
Year : 2009a	prevalence, dependence, treatment and the relationship between	Population: Mental health trust staff	
Quality: ++	smoking and mental illness	Sample size: 459	
		Setting: Inpatient	
Author: Ratschen	To explore the practical implications of, and problems arising from,	Method: Interviews	England
Year : 2009b	the implementation of a comprehensive smoke-free policy	Population: Ward staff	
Quality: +		Sample size: 16	

Review 5: Barriers & facilitators for smoking cessation interventions in mental health services

		Setting: Inpatient	
Author: Sarna	To describe frequency of psychiatric nurses' self-reported	Method: Survey	USA
Year: 2009	interventions to address smoking, and to explore associations	Population: Nurses	
Quality: -	between nurses' demographic and professional characteristics and	Sample size: 100	
	awareness of Tobacco Free Nurses and the 5A's	Setting: Inpatient	
Author: Scherer	To assess the opinions of hospitalised patients, their relatives, and	Method: Survey and interviews	Brazil
Year: Unpublished	care team members about tobacco use in the hospitalised	Population: Care team staff	
Quality: +	environment and smokers' dependence levels	Sample size: 48	
		Setting: Inpatient	
Author: Secker-Walker	To assess and compare the smoking cessation counselling activities of	Method: Survey	USA
Year : 1994	different health professional groups	Population: Mental health counsellors	
Quality: +		Sample size: 80	
		Setting: Community	
Author: Sharp	To assess psychiatric nurses' perspectives concerning tobacco	Method: Survey	USA
Year: 2009	dependence intervention	Population: Psychiatric nurses	
Quality: +		Sample size: 1381	
		Setting: Inpatient and community	
Author: Sidani	To examine the smoking cessation beliefs of clinical mental health	Method: Survey	USA
Year: 2011	counsellors and their practices with clients	Population: Clinical mental health counsellors	
Quality: +		Sample size: 330	
		Setting: Inpatient and community	
Author: Stubbs	To examine staff views on smoking at work in a large psychiatric	Method: Survey	England
Year: 2004	hospital	Population: Ward staff	
Quality: +		Sample size: 599	
		Setting: Inpatient	
Author: Tong	To describe the smoking prevalence, smoking cessation practices, and	Method: Survey	USA
Year: 2010	beliefs for multiple types of mental health professionals, and factors	Population: Mental health professionals	
Quality: +	associated with self-reported delivery of tobacco dependence	Sample size: 2804 (of which 400 psychiatrists)	
	treatments	Setting: Inpatient and community	
Author: Weinberger	To examine the attitudes of clinicians regarding smoking cessation for	Method: Survey	USA
Year: 2008	psychiatric and substance abusing patients	Population: Mental health clinicians	
Quality: -		Sample size: 34	
		Setting: Inpatient	
Author: Williams	To develop and implement a 2-day continuing education curriculum	Method: Survey	USA
Year: 2009	called "Treating Tobacco Dependence in Mental Health Setting"	Population: Mental health workers	
Quality: +		Sample size: 71	
-		Setting: Inpatient and community	
Author: Williams	To describe the reasoning behind the development of the	Method: Review	USA
Year: 2011	comprehensive model for Mental Health Tobacco Recovery	Population: N/A	
Quality: -	programme	Sample size: N/A	

Review 5: Barriers & facilitators for smoking cessation interventions in mental health services

		Setting: Unclear	
Author: Wye	To identify smoking policies and procedures in public psychiatric	Method: Survey	USA
Year: 2009	inpatient units	Population: Nurse/unit managers	
Quality: ++		Sample size: 123	
		Setting: Inpatient	
Author: Wye	To describe the views of nurse managers regarding the provision of	Method: Survey	USA
Year: 2010	nicotine dependence treatment, and factors that nurse managers	Population: Nurse/unit managers	
Quality: ++	perceive to be determinants of nicotine dependence treatment	Sample size: 123	
(N.B. Same study as	provision	Setting: Inpatient	
Wye 2009)			
Author: Ziedonis	An evaluation of a smoking cessation programmes for smokers with	Method: Programme evaluation	USA
Year : 1997	schizophrenia	Population: N/A	
Quality: -		Sample size: 24	
		Setting: Community	
Author: Zvolensky	To gauge the degree of basic cessation counselling provided by	Method: Survey	USA
Year: 2005	practitioners specialising in anxiety treatment disorders	Population: Mental health staff	
Quality: -		Sample size: 75	
		Setting: Inpatient and community	

The findings of the studies are presented below based on themes and sub-themes relating to barriers and facilitators, with quotes to support the themes where possible.

The themes relating to the perceived barriers and facilitators are presented below in Table 4.

Table 4 Synthesis framework for views of staff

Theme	Subthemes	Number of studies discussing theme
Staff attitudes and beliefs regarding smoking in patients	Smoking as a personal choice	12
SHOKING III patients	Smoking as a means of self-medication	
	Smoking as shared activity to build rapport	
	Cigarettes as a mechanism of control	
Staff attitudes towards smoking cessation in patients	Negative beliefs regarding quitting	24
cessation in patients	Positive beliefs regarding quitting	
	Influence of staff smoking status on patients	
	Roles and responsibilities of staff in quitting	
	Perceived impact of quitting on mental illness	
Perceived barriers and facilitators to quitting in patients	Motivation, nicotine dependence, psychosocial, and environmental factors	8
Staff skills and abilities	Confidence in providing smoking cessation support	18
	Adequacy of training	
Staff perceptions of systems and policies	Priority of smoking cessation	15
policies	Time and other resources	
Staff perceptions regarding interventions for smoking cessation in	Perceived effectiveness and safety of interventions	16
patients	Awareness of staff of services	
	Lack of re-imbursement	
	Information and accessibility of support for patients	
	Other factors reported to influence the provision of interventions for smoking cessation	

1. STAFF ATTITUDES AND BELIEFS REGARDING SMOKING IN PATIENTS

Twelve studies and one discussion piece discussed staff attitudes to smoking. The theme is subdivided into a) smoking as a personal choice, b) smoking as shared activity to build rapports, and c) cigarettes as mechanisms of control.

A. SMOKING AS A PERSONAL CHOICE

In six studies, clinical and non-clinical staff thought tobacco use was a personal choice of the patient [Ashton 2010, Australia, S+; Dickens 2004, England, S+; Essenmacher 2008, USA, MM+; Lawn 2004, Australia, Q++; Lawn 2006, Australia, Q++; Williams 2009, USA, S+].

"If they choose to.", "Up to the individual.", "They are adults and can decide for themselves." [Dickens 2004, England, S+]

In one study, nursing staff expressed the view that the patients shouldn't have to alter their smoking behaviour following admission to a psychiatric setting [Lawn 2006, Australia, Q++].

"I just think everyone has got the right to choose to do what they want to do.... They were smoking before they were detained so what rights have we to stop them from smoking once they're detained." [Lawn 2006, Australia, Q++]

Nurses and ward staff expressed views that they thought patients smoked because they enjoyed smoking and found it pleasurable [Lawn 2006, Australia, Q++], smoking relieved boredom [Ratschen 2009b, England, Q+; Lawn 2006, Australia, Q++], and staff didn't believe that smoking should be denied [Lawn 2006, Australia, Q++].

"When they're [on the locked wards], they've got so little anyway, that's one of the pleasures that they've got." [Lawn 2006, Australia, Q++]

"I have the impression with those patients that, often, they are really fixated on the nicotine, and they look forward to going to smoke, and it's one of their main things in life." [Ratschen 2009b, England, Q+]

In two studies, ward staff perceived patients with severe mental illness to have very little to look forward to [Lawn 2004, Australia, Q++], and it was used as a coping mechanism as it was "the one thing" to look forward to when everything else that used to be familiar to them couldn't be accessed following admission as an inpatient [Ratschen 2009b, England, Q+].

"In my hearts of hearts, with patients with schizophrenia, I feel that they haven't got much left for them, so good luck to them. If they want to smoke, let them." [Lawn 2004, Australia, Q++]

In three studies, nurses, mental health administrators, and ward staff also believed cigarettes were a priority in many patients' lives, and were prioritized over other concerns [Lawn 2006, Australia, Q++; Morris 2009, USA, Q+; Ratschen 2009a, England, S++].

"They [mental health consumers] don't care how much they spend on cigarettes. Their cigarettes are so important to them, it doesn't matter." [Morris 2009, USA, Q+]

Additionally, a survey of 123 unit managers thought patients with mental health conditions usually have enough problems without having the additional worry regarding their smoking [Wye 2010, Australia, S++].

B. SMOKING AS A MEANS OF SELF-MEDICATION

In two studies, there was the perception from nursing and ward staff that cigarettes were administered as a means of self-medication, to control symptoms of mental illness [Ratschen 2009a, England, S++; Lawn 2006, Australia, Q++].

C. SMOKING AS SHARED ACTIVITY TO BUILD RAPPORT

In two studies, nursing and ward staff reported that smoking was used as a means of developing a rapport with the patients [Lawn 2004, Australia, Q++; Lawn 2006, Australia, Q++].

"Part of working with really difficult clients is trying to find an entry point where you can develop rapport with them. And what was more easy than sitting around with them and having a smoke." [Lawn 2004, Australia, Q++]

However, in a survey of 123 unit managers, only a minority of them agreed or strongly agreed that it is sometimes useful for staff to smoke with a patient to build rapport or trust (30%) [Wye 2010, Australia, S++].

D. CIGARETTES AS A MECHANISM OF CONTROL

In three studies, nursing and ward staff and mental health administrators described smoking had been and is still currently used by staff as a behavioural reward [Lawn 2004, Australia ++; Lawn 2006, Australia, Q++; Morris 2009, USA, Q+]; including being used as a reward or punishment for adherence to treatment medications [Ratschen 2010a, Discussion piece], and as currency in inpatient settings [Lawn 2006, Australia, Q++].

"If you wanted the patient to do something, you could give them a cigarette and they'd probably do it. In fact, I can remember my first ward, the charge sister saying, 'Go and run this errand and I'll give you a cigarette. Go and make your bed and I'll give you a cigarette...' It was how you go things done." [Lawn 2006, Australia, Q++]

In one study, ward staff reported that the physical structure of the inpatient setting was found to promote a power play between patients and staff [Lawn 2004, Australia, Q++].

"If they didn't smoke, they wouldn't come back to the door every half-an-hour either. There's something about having a closed door between us that makes a difference. It's a real power thing... Staff seems to adopt a certain mentality of control just because of the environment. It's very easy to give people cigarette. It's easier than not giving them." [Lawn 2004, Australia, Q++]

In three studies, nursing and ward staff reported the use of cigarettes as a 'therapeutic' means to help a smooth running of the inpatient ward environment, by, they believe, reducing aggression [Lawn 2004, Australia, Q++; Lawn 2006; Australia, Q++; Stubbs 2004, England, S+].

"From both a nurses and client management perspective, if you can keep the ward running smoothly and minimising the amount of aggression, by allowing them to smoke, then allowing them to smoke facilitates that. By all means, I'd rather have a smoother running ward than go home with a broken arm." [Lawn 2004, Australia, Q++]

"I accept that [smoking] affects their health in a derogatory way; however, I think the greater priority is the immediate client and staff safety. And if withholding cigarettes is going to increase client irritability and the potential for aggression and violence, I think the long-term decline in their health is the lesser of the two evils, because of the potential that the immediate violence can cause." [Lawn 2006, Australia, Q++]

EVIDENCE STATEMENTS

ES 4.1 There is strong evidence to suggest that clinical and non-clinical staff mental health staff in inpatient and outpatient settings believe tobacco use is a personal choice of the patient [Ashton 2010, Australia, S+; Dickens 2004, England, S+; Essenmacher 2008, USA, MM+; Lawn 2004, Australia, Q++; Lawn 2006, Australia, Q++; Williams 2009, USA, S+]. There is moderate evidence to suggest ward staff in inpatient and outpatient settings perceived that patients experience enjoyment from smoking and use cigarettes as a coping mechanism, and as a means of self-medication to control mental illness symptoms [Ratschen 2009b, England, Q+; Lawn 2006, Australia, Q++]. There is moderate evidence to suggest that ward staff and mental health administrators in inpatient and outpatient settings perceive cigarettes to fulfill an especially important function in the lives of patients with mental illness [Morris 2009, USA +; Ratschen 2009a, England, S++].

ES 4.2 There is strong evidence from Australia and the USA to suggest nursing and mental health ward staff, and mental health administrators perceive cigarettes are used as a form of currency or means of control to achieve compliance in inpatients with mental health conditions [Lawn 2004, Australia, Q++; Lawn 2006, Australia, Q++; Morris 2009, USA, Q+]; and there is strong evidence to suggest nursing and ward staff and unit administrators perceive cigarettes are used to develop a rapport with inpatients [Lawn 2004, Australia, Q++; Wye 2010, Australia, S++].

ES 4.3 There is strong evidence from Australia and England to suggest nursing and mental health ward staff from predominately inpatient settings believe allowing patients to continue to smoke in hospital, as opposed to withdrawing the provision through banning smoking, will reduce the likelihood of aggression and violence, thereby ensuring a smoother running of an inpatient setting [Lawn 2004, Australia, Q++; Lawn 2006; Australia, Q++; Stubbs 2004, England, S+].

Applicability: Most of the evidence has direct applicability to the current UK settings and/or practices. Four studies were conducted in the UK [Dickens 2004, England, S+; Ratschen 2009a, England, S++; Ratschen 2009b, England, Q+; Stubbs 2004, England, S+], and a further four studies were conducted in countries which were deemed to have similar applicability to that of the UK setting [Lawn 2006, Australia, Q++; Ashton 2010, Australia, S+; Lawn 2004, Australia, Q++; Wye 2010, Australia, S++].

2. Staff attitudes towards smoking cessation in patients

Twenty-four studies and one discussion piece discussed staff attitudes to smoking. The theme is subdivided into a) negative beliefs regarding quitting, b) positive beliefs regarding quitting, c) influence of staff smoking status on patients, d) roles and responsibilities of staff in quitting, and e) perceived impact of quitting on mental illness.

A. NEGATIVE BELIEFS REGARDING QUITTING

There is a popular misconception that patients with mental health conditions are unable to quit smoking [Ratschen 2010a, Discussion piece]. This barrier was discussed in eight studies from the point of view of the psychiatrists and nursing staff members and mental health managers [Edmonds 2007, England, Q++; Lawn 2004, Australia, Q++; Morris 2009, USA, Q+; Price 2007a, USA, S-; Price 2007b, USA, S+; Sharp 2009, USA, S+; Stubbs 2004, England, S+; Wye 2010, Australia, S++].

In particular, several studies reported that clinical and non-clinical staff members and mental health managers believed that patients with mental illnesses are unable to stop smoking [Edmonds 2007, England, Q++; Essenmacher 2008, USA, MM+; Sharp 2009, USA, S+], usually did not wish to quit [Price 2007b, USA, S+; Sidani 2011, USA, S+; Wye 2010, Australia, S++], would be non-responsive to their suggestions regarding quitting smoking [Price 2007b, USA, S+; Sidani 2011, USA, S+], or addressing nicotine dependence was "too much to take onboard" and was futile to undertake [Ratschen 2009b, England, Q+].

"Many have the attitude that people with mental health problems 'can't stop smoking', 'can't give up', will 'never be able to stop.'" [Edmonds 2007, England, Q++]

In one study, psychiatrists reported previous failures in persuading patients to quit was a barrier to talking about smoking cessation to their patients [Price 2007b, USA, S+].

In three studies, ward staff, psychiatrists and general practitioners, and mental health administrators reported they sometimes actively discouraged patients from quitting smoking [Morris 2009, USA, Q+; Lubman 2006, Australia, S-; Ratschen 2009b, England, Q+]. Psychiatrists, general practitioners, and mental health administrators described having advised patients against quitting smoking due to the perception that the patient had too many other issues in their lives already and smoking cessation would be another one, that it was 'not worth the effort' [Morris 2009, USA, Q+], or that reducing smoking consumption would not be helpful in adolescents with psychosis or depression [Lubman 2006, Australia, S-].

"They're poorly and they're going through enough as it is. For them to have to stop smoking as well is even more traumatic. I always say...[] you need to get yourself right before you can stop smoking." [Ratschen 2009b, England, Q+]

B. Positive Beliefs Regarding Quitting

Despite the reported negative beliefs regarding the ability for patients with mental health conditions to quit smoking, the results from 10 studies indicated that clinical and non-clinical mental health staff thought it was important for smoking cessation to be addressed in their patients [Ashton 2010, Australia, S+; O'Donovan 2009, Republic of Ireland, S+; Price 2007a, USA, S-; Ratschen 2009b, England, Q+; Sharp 2009, USA, S+; Sidani 2011, USA, S+; Stubbs 2004, England, S+; Tong 2010, USA, S+; Weinberger 2008, USA, S-; Wye 2010, Australia, S++].

"Tobacco use leads to long term poor health and financial problems" and "Clients are in crisis and are often long term smokers, I think it is difficult but important." [Ashton 2010, Australia, S+]

In two studies, mental health workers, nurses and unit managers also indicated that they felt that it was important for the patient to have the option to stop smoking if they wanted to [Ashton 2010, Australia, S+; Wye 2010, Australia, S++].

"I believe people should have a choice if they want to smoke or not.", "Important if client wishes to make changes." [Ashton 2010, Australia, S+]

C. INFLUENCE OF STAFF SMOKING STATUS ON PATIENTS

In six studies, some nurses and ward staff and non-clinical staff stated that their own smoking status was responsible for their negative views regarding encouraging smoking cessation and reduction in patients with mental illness [Dickens 2004, England, S+; Edmonds 2007, England, Q++; Essenmacher 2008, USA, MM+; Lawn 2004, Australia, Q++; Prochaska 2005, USA, S+; Sarna 2009, USA, S-].

"To tell you honestly, it's probably my own nicotine addiction that influences how I view my patients' needs. When I'm stressed about something, I usually have a cigarette and pace." [Lawn 2004, Australia, Q++]

In one study, mental health administrators identified that the overt use of tobacco by other staff members was a barrier for their patients to stop smoking in an inpatient setting as it undermined their role [Morris 2009, USA, Q+].

"I'm busy talking to my folks about better health maintenance overall, including smoking cessation and weight loss and exercise, and they're out there smoking with their case manager." [Morris 2009, USA, Q+]

In one study, inpatient clinical and non-clinical staff thought their mental health hospital should provide support for staff members to assist them with trying to quit smoking through taking a multidisciplinary approach to the support offered [Essenmacher 2008, USA, MM+].

D. ROLES AND RESPONSIBILITIES OF STAFF IN QUITTING

In three studies, psychiatrists and clinical and non-clinical mental health workers expressed the opinion that it was not their responsibility or their area of expertise to provide smoking cessation support [Ashton 2010, Australia, S+; Essenmacher 2008, USA, MM+; Price 2007b, USA, S+]; additionally in one UK survey of over 400 clinical mental health professionals, a minority of staff agreed it was their responsibility as a mental health professional to address smoking in their patients [Ratschen 2009a, England, S++].

"My patients are not interested; I do not think I am the smoking police." [Ashton 2010, Australia, S+]

In contrast, psychiatrists and practice nurses in one study reported that they felt it was their role to help patients to stop smoking, including increasing their motivation to quit [Williams 2009, USA, S+].

In two studies, community based psychiatrists thought patients' had a preoccupation with other health or medical complaints and therefore didn't talk to their patients about smoking cessation [Price 2007a, USA, S-; Price 2007b, USA, S+].

E. PERCEIVED IMPACT OF QUITTING ON MENTAL HEALTH

A discussion piece reported it can be difficult to distinguish between withdrawal symptoms and the symptoms of mental illness as the symptoms can overlap considerably, therefore staff may misinterpret nicotine withdrawal as deterioration in mental health [Campion 2008, Discussion Piece]. It was noted that ward staff incorrectly attributed nicotine withdrawal as a sign of impending illness deterioration in one study [Lawn 2004, Australia, Q++].

In five studies, clinical and non-clinical mental health staff believed that quitting smoking would have a detrimental effect on the patients' mental health [Dickens 2004, England, S+; Lawn 2004, Australia, Q++; Scherer unpublished, Brazil, MM+; Sidani 2011, USA, S+; Stubbs 2004, England, S+], particularly relating to increased risk of agitation and aggression [Scherer unpublished, Brazil, MM+]. However, in a further study mental health clinicians were uncertain whether quitting would result in an exacerbation of psychiatric symptoms [Weinberger 2008, USA, S-]. One study reported that during a smoking cessation program study no exacerbations of psychiatric symptoms were noted in patients who had periods of extended abstinence [Ziedonis 1997, USA, PE-].

One study reported that mental health professionals perceived the stress of nicotine withdrawal would significantly impair the effectiveness of medical therapy for mental illnesses [Landow 1995, USA, S-].

EVIDENCE STATEMENTS

- ES 5.1 There is strong evidence to suggest that psychiatrists and nursing staff members and mental health managers from inpatient and outpatient settings have the misconception that patients with mental health conditions are unable to stop smoking [Edmonds 2007, England, Q++; Lawn 2004, Australia, Q++; Morris 2009, USA, Q+; Price 2007a, USA, S-; Price 2007b, USA, S+; Sharp 2009, USA, S+; Stubbs 2004, England, S+; Wye 2010, Australia, S++].
- ES 5.2 Despite the evidence that staff believe patients with mental health conditions are unable to stop smoking, there is strong evidence to suggest that clinical and non-clinical mental health staff from inpatient and outpatient settings feel that patients' smoking should be addressed [Ashton 2010, Australia, S+; O'Donovan 2009, Republic of Ireland, S+; Price 2007a, USA, S-; Sharp 2009, USA, S+; Sidani 2011, USA, S+; Tong 2010, USA, S+; Weinberger 2008, USA, S-], and moderate evidence that they should have the option to stop smoking if they so wished [Ashton 2010, Australia, S+]. Furthermore, there is moderate evidence to suggest that some ward staff, psychiatrists and general practitioners, and mental health administrators from inpatient and outpatient settings actively discourage patients from quitting [Lubman 2006, Australia, S-; Morris 2009, USA, Q+; Ratschen 2009b, England, Q+].
- ES 5.3 There is strong evidence to suggest that the smoking status of nurses, ward staff and non-clinical staff predominately from inpatient settings is a barrier to providing and supporting smoking cessation, where smokers are more likely to have negative views about smoking cessation and reduction [Dickens 2004, England, +; Edmonds 2007, England, Q++; Essenmacher 2008, USA, MM+; Lawn 2004, Australia, Q++; Prochaska 2005, USA, S+; Sarna 2009, USA, S-]. Additionally, there is weak evidence to suggest mental health administrators from outpatient settings perceive the overt use of tobacco by staff members was a barrier to patients' quitting smoking [Morris 2009, USA, Q+]. Furthermore, there was weak evidence to suggest clinical and non-clinical staff perceived that smoking cessation support for staff members should be provided in inpatient settings [Essenmacher 2008, USA, MM+].
- ES 5.4 The evidence is mixed regarding the beliefs of whether staff thought providing smoking cessation was part of their role, with strong evidence from four studies to suggest that the majority of psychiatrists and clinical and non-clinical mental health workers from inpatient and outpatient settings did not feel that providing smoking cessation support was part of their role [Ashton 2010, Australia, S+; Essenmacher 2008, USA, MM+; Price 2007b, USA, S+; Ratschen 2009a, England, S++]. However, there is weak evidence from one study of psychiatrists and practice nurses from inpatient and outpatient settings to suggest it should be part of their role [Williams 2009, USA, S+]. There is weak evidence to suggest community based psychiatrists perceived patients had a preoccupation with other health or medical complaint, and thus smoking cessation would not be a priority for patients [Price 2007a, USA, S-; Price 2007b, USA, S+].
- ES 5.5 There is moderate evidence to suggest that clinical and non-clinical mental health staff from inpatient settings perceive quitting smoking would have a detrimental effect on the mental health symptoms of the patient [Dickens 2004, England, S+; Lawn 2004, Australia, Q++; Scherer unpublished, Brazil, MM+; Sidani 2011, USA, S+; Stubbs 2004, England, S+].

ES 5.6 There is very weak evidence from the USA to suggest that mental health professionals perceive the impact of smoking cessation on the effectiveness of medical therapy for mental illnesses is a barrier to implementing smoking cessation support in patients (setting unclear) [Landow 1995, USA, S-].

Applicability: Most of the evidence has direct applicability to the current UK settings and/or practices. Five studies were conducted in the UK [Dickens 2004, England, S+; Edmonds 2007, England, Q++; Ratschen 2009a, England, S++; Ratschen 2009b, England, Q+; Stubbs 2004, England, S+], and a further five studies were conducted in countries which were deemed to have similar applicability to that of the UK setting [Ashton 2010, Australia, S+; O'Donovan 2009, Republic of Ireland, S+; Lawn 2004, Australia, Q++; Lubman 2006, Australia, S-; Wye 2010, Australia, S++].

3. Perceived barriers and facilitators to quitting in patients

Eight studies reported the staff views on the perceived barriers and facilitators the patients had regarding smoking cessation. The identified barriers and facilitators related to motivation, nicotine dependence, psychosocial, and environmental factors.

A. MOTIVATION, NICOTINE DEPENDENCE, PSYCHOSOCIAL, AND ENVIRONMENTAL FACTORS

In one study, mental health workers explicitly reported they believed boredom was a barrier to quitting and reducing cigarette consumption [Ashton 2010, Australia, S+], and they thought "Mental health clients [were] already highly stressed and vulnerable" and smoking cessation would increase this [Ashton 2010, Australia, S+].

Furthermore, two studies reported that mental health administrators and psychiatric nurses perceived patients' motivation to quit smoking was low [Morris 2009, USA, Q+; Sharp 2009, USA, S+], and in one further study, mental health clinicians strongly agreed that a patient's motivation was the most important factor for a successful quit attempt [Weinberger 2008, USA, S-].

In one study, mental health workers reported strong tobacco dependence was a major barrier for patients [Ashton 2010, Australia, S+].

In one study, mental health workers reported they thought social isolation was a barrier to quitting and reducing cigarette consumption [Ashton 2010, Australia, S+]. Additionally, in a further study, a common perspective held by mental health administrators was that patients who successfully quit smoking would lose their peer group [Morris 2009, USA, Q+].

"If they [mental health patient] stop and their friends are still smoking, who do they hang out with?" [Morris 2009, USA, Q+]

In two studies, ward staff in inpatient settings perceived that a lack of meaningful activities was as a barrier to patients' stopping smoking [Lawn 2004, Australia, Q++; Ratschen 2009b, England, Q+].

"In the locked ward I don't think there's much in the way of one-to-one therapeutic activity that happens. It's kind of, 'Let's wait for the medication to work'. There's just nothing to do. The only normal thing to do at the time is to smoke" [Lawn 2004, Australia, Q++].

In one study, clinical and non-clinical staff thought the psychiatric hospital they worked in should offer alternative therapies including tai chi and yoga as a facilitator for smoking cessation [Essenmacher 2008, USA, MM+].

One study assessed the implementation of a tailored tobacco dependence service in mental health settings in the UK, and assessed its impact, and barriers and facilitators to implementation [Parker 2012, England, MM+]. This study found that the mental health professional advisors recruited to support patients and staff with tobacco dependence identified factors relating to motivation and

attention can pose barriers to engaging with and retaining particularly inpatients in a tobacco dependence service.

EVIDENCE STATEMENTS

- ES 6.1 There is moderate evidence to suggest mental health staff and administrators from inpatient and outpatient settings perceived boredom, increased stress, tobacco dependence, and a lack of motivation as barriers to quitting smoking in patients with mental illness [Ashton 2010, Australia, S+; Morris 2009, USA, Q+; Sharp 2009, USA, S+].
- ES 6.2 There is moderate evidence to suggest ward staff from an inpatient setting thought a lack of activities was a barrier for patients' quitting smoking [Lawn 2004, Australia, Q++; Ratschen 2009b, England, Q+], and there was weak evidence to suggest that clinical and non-clinical staff from an inpatient setting perceived that introducing meaningful activities would act as a facilitator for smoking cessation [Essenmacher 2008, USA, MM+].
- ES 6.3 There is moderate evidence to suggest mental health staff and administrators from inpatient and outpatient settings thought social isolation was a barrier for patient's quitting smoking [Ashton 2010, Australia, S+; Morris 2009, USA, Q+].
- ES 6.4 There is recent evidence to suggest that factors related to motivation and attention can pose barriers to engaging with and retaining particularly inpatients in a tobacco dependence service [Parker 2012, England, MM+].

Applicability: The majority of the evidence has direct applicability to the current UK settings and/or practices. Two studies were conducted in the UK [Parker 2012, England, MM+; Ratschen 2009b, England, Q+], and a further two studies were conducted in a country which was deemed to have similar applicability to that of the UK setting [Ashton 2010, Australia, S+; Lawn 2004, Australia, Q++].

4. STAFF SKILLS AND KNOWLEDGE

Eighteen studies and one discussion piece discussed staff skills and abilities to provide smoking cessation support. The theme is sub-divided into a) confidence in providing smoking cessation support, and b) adequacy of training.

A. CONFIDENCE IN PROVIDING SMOKING CESSATION SUPPORT

In six studies, psychiatrists, ward staff, psychiatric nurses and mental health counsellors often expressed the opinion that they lacked the confidence to provide smoking cessation support or recommend pharmacotherapy to patients with mental health conditions [Price 2007a, USA, S-; Price 2007b, USA, S+; Prochaska 2005, USA, S+; Ratschen 2009a, England, S++; Sharp 2009, USA, S+; Sidani 2011, USA, S+]. In particular, psychiatric nurses didn't feel confident regarding their ability to help their patients quit even though they felt knowledgeable regarding stop smoking medications and had relatively high levels of knowledge regarding counselling strategies [Sharp 2009, USA, S+]. In contrast, the majority of clinical and non-clinical staff in another study in an inpatient setting felt between moderately and extremely confident in providing smoking cessation [Essenmacher 2008, USA, MM+]. There was some evidence that clinical and non-clinical staff that had ever smoked were less likely to feel confident in providing smoking cessation support, for example, [Essenmacher 2008, USA, MM+].

In one study, 6 months of training in one-to-one services resulted in mental health professionals feeling more confident to raise awareness and discuss smoking and stop smoking services with clients and their colleagues, and feel more confident in recommending which smoking cessation pharmacotherapy should be used [Edmonds 2007, England, Q++].

B. ADEQUACY OF TRAINING

As a Barrier: A common barrier to implementing smoking cessation advice or support was the lack of training in smoking cessation. In 13 studies clinical and non-clinical staff expressed their lack of preparedness for addressing smoking cessation in their clients was due to a lack of training or education [Essenmacher 2008, USA, MM+; O'Donovan 2009, Republic of Ireland, S+; Price 2007a, USA, S-; Price 2007b, USA, S+; Prochaska 2005, USA, S+; Prochaska 2006, USA, S+; Secker-Walker 1994, USA, S+; Sharp 2009, USA, S+; Sidani 2011, USA, S+; Tong 2010, USA, S+; Williams 2009, USA, S+; Zvolensky 2005, USA, S-].

In a UK survey, approximately half of 459 clinical mental health professionals reported having attended training related to smoking [Ratschen 2009a, England, S++]. Respondents from the survey generally believed smoking prevalence was higher among patients with mental illness compared to the general population; however, approximately a fifth of respondents incorrectly believed smoking prevalence was lower. Additionally, more than a third of respondents incorrectly believed nicotine and carbon monoxide caused cancer [Ratschen 2009a, England, S++]. In particular, psychiatrists, mental health staff and nurses reported insufficient time was allocated to smoking cessation and tobacco dependence in their undergraduate curriculum [Sharp 2009, USA, S+; Prochaska 2005, USA, S+; Williams 2009, USA, S+], during residency, continuing medical education or during their job [Prochaska 2005, USA, S+]. Furthermore, a lack of training regarding smoking cessation medications was one of the main barriers for not prescribing NRT in a study of community based psychiatrists for

adolescent and child patients with mental health conditions [Price 2007b, USA, S+]. Additionally, fewer than half of the respondents from a survey of 123 managers of psychiatric inpatients units reported that their unit provides any type of staff training in smoking assessment or smoking care [Wye 2009, Australia, S++].

As a Facilitator: A common facilitator to implementing smoking cessation advice or support was providing staff with training for smoking cessation, and potentially making this mandatory at all levels to ensure a greater awareness [Ratschen 2010a, Discussion piece]. A literature review of primary studies reported, "In order for cessation programmes to develop and be successful, staff need to be education about evidence-based tobacco dependence treatment practices. Education can also help to improve attitudes about the hope for successful treatment and encourage providers to offer alternatives to smoking" [Williams 2011, Review, -].

Four studies found that mental health professionals and administrators identified that more training in smoking cessation education would be helpful [Edmonds 2007, England, Q++; Morris 2009, USA, Q+; O'Donovan 2009, Republic of Ireland, S+; Ratschen 2009b, England, Q+], in particular relating to information regarding withdrawal symptoms and the potential effect on some medications from reducing or quitting smoking.

In particular, staff education was identified as a crucial component by mental health administrator staff, with staff preferring to have the training located onsite using user-friendly, manualised tools. The study questioned staff regarding the content of the education, and staff thought it should contain information about the existing evidence base and clinical guidance for how best to approach mental health patients, the harms of smoking versus the potential benefits of symptom control [Morris 2009, USA, Q+].

Furthermore, a study of 114 respondents from residency training programmes reported that several programmes didn't contain smoking cessation training because it was perceived that the focus of the training should address the management of a patient's psychiatric symptoms. However, half of the programmes addressed treatment of nicotine dependence in their curriculum with some additionally providing relevant clinical experiences, such as leading smoking cessation groups, with psychiatric or substance abusing populations. Additionally, the majority of the faculty who provided the training in tobacco treatment held expertise in both smoking cessation and working with patients with mental health conditions [Prochaska 2006, USA, S+].

In one study, mental health administrator staff reported that they perceived the content of a successful smoking cessation training package would include positive expectations of success in quitting from both staff and patients [Morris 2009, USA, Q+].

"[Smoking is] something that you just keep coming back to. You talk about it every single time you see the consumer." [Morris 2009, USA, Q+]

In a UK survey of over 400 clinical mental health professionals, respondents who had attended training were significantly more likely to correctly know that higher doses of certain antipsychotic medications are needed in patients who smoke [Ratschen 2009a, England, S++].

EVIDENCE STATEMENTS

- ES 7.1 There was strong evidence to suggest that psychiatrists, ward staff, psychiatric nurses and mental health counsellors from inpatient and outpatient settings felt a lack of confidence in providing smoking cessation support to patients with mental health conditions [Price 2007a, USA, S-; Price 2007b, USA, S+; Prochaska 2005, USA, S+; Ratschen 2009a, England, S++; Sharp 2009, USA, S+; Sidani 2011, USA, S+], even though some staff felt knowledgeable regarding the harms of smoking and stop smoking strategies. There was moderate evidence to suggest education in one-to-one services resulted in mental health professionals from a community setting feeling more confident to provide smoking cessation support to patients with mental health conditions [Edmonds 2007, England, Q++].
- ES 7.2 There was strong evidence to suggest that a lack of training during their education and whilst in post was directly responsible for the lack of preparedness that clinical and non-clinical staff from inpatient and outpatient settings felt towards implementing smoking cessation strategies [Essenmacher 2008, USA, MM+; O'Donovan 2009, Republic of Ireland, S+; Price 2007a, USA, S-; Price 2007b, USA, S+; Prochaska 2005, USA, S+; Secker-Walker 1994, USA, S+; Sharp 2009, USA, S+; Sidani 2011, USA, S+; Tong 2010, USA, S+; Williams 2009, USA, S+; Zvolensky 2005, USA, S-].
- ES 7.3 There was moderate evidence from one large UK survey to suggest clinical mental health professionals from an inpatient setting had a lack of knowledge regarding the prevalence of smoking and tobacco addiction in patients with mental illness, and half of the respondents lacked any formal training in smoking cessation [Ratschen 2009a, England, S++].
- ES 7.4 There was strong evidence to suggest that mental health professionals and administrators from inpatient and outpatient settings described that more training in smoking cessation would be helpful [Edmonds 2007, England, Q++; Morris 2009, USA, Q+; O'Donovan 2009, Republic of Ireland, S+], in particular it was suggested that the training should be located onsite using user-friendly, manualised tools and should contain information regarding how best to approach mental health patients, the harms of smoking versus the potential benefits of symptom control [Morris 2009, USA, Q+], and the impact smoking reduction and cessation can have on some medications [Ratschen 2009b, England, Q+]. There was moderate evidence to suggest including the treatment of nicotine dependence, with relevant clinical experiences (such as leading smoking cessation groups) in the curriculum of residency programmes would facilitate providing smoking cessation support for patients with mental health conditions [Prochaska 2006, USA, S+]. Additionally, there was weak evidence to suggest that mental health administrator staff perceived a positive expectation of success at quitting would be an essential component of a successful smoking cessation training package [Morris 2009, USA, Q+].

Applicability: The evidence has partial applicability to the current UK settings and/or practices. Three studies were conducted in the UK [Edmonds 2007, England, Q++; Ratschen 2009a, England, S++; Ratschen 2009b, England, Q+], and a further two studies were conducted in countries which were deemed to have similar applicability to that of the UK setting [O'Donovan 2009, Republic of Ireland, S+; Wye 2010, Australia, S++].

5. STAFF PERCEPTIONS OF SYSTEMS AND POLICIES

Fourteen studies discussed the impact that systems and policies have on providing smoking cessation support to patients with mental health conditions. This theme is sub-divided into a) priority of smoking cessation, and b) time and other resources.

A. PRIORITY OF SMOKING CESSATION

In six studies, clinical and non-clinical mental health professionals and administrators expressed a major barrier to offering stop smoking support was that it was not a priority in their service or their workload [Edmonds 2007, England, Q++; Morris 2009, USA, Q+; Price 2007b, USA, S+; Prochaska 2006, USA, S+; Sharp 2009, USA, S+; Williams 2009, USA, S+]. However, in a survey of 123 unit managers the majority of them reported smoking cessation was as important as other roles within their unit, and should be an integral function of their unit [Wye 2010, Australia, S++].

In a further study, three quarters of respondents from a survey of service managers reported the commitment of their local mental health trust as 'none' or 'not enough'. Targets for treating people with mental illnesses for smoking cessation were only set by a minority of services (11%) [McNally 2010, England, MM+].

B. TIME AND OTHER RESOURCES

In nine studies, clinical and non-clinical mental health professionals reported insufficient time as a barrier to providing smoking cessation to patients [Ashton 2010, Australia, S+; Edmonds 2007, England, Q++; Essenmacher 2008, USA, MM+; O'Donovan 2009, Republic of Ireland, S+; Price 2007a, USA, S-; Price 2007b, USA, S+; Sidani 2011, USA, S+; Williams 2009, USA, S+]; with only approximately half of staff in a survey in the UK reported that they could make time to deal with patients' nicotine dependence within their working routine [Ratschen 2009a, England, S++].

"Time restraints often mean other issues increase in priorities" [Ashton 2010, Australia, S+]

EVIDENCE STATEMENTS

- ES 8.1 There is strong evidence to suggest clinical and non-clinical mental health professionals and administrators predominately from outpatient settings perceive the lack of prioritising smoking cessation support either in the mental health service or as part of the staff's workload was a major barrier to offering stop smoking support [Edmonds 2007, England, Q++; Morris 2009, USA, Q+; Price 2007b, USA, S+; Prochaska 2006, USA, S+; Sharp 2009, USA, S+; Williams 2009, USA, S+].
- ES 8.2 There is weak evidence to suggest that service managers from outpatient settings perceived the lack of setting targets for treating patients with mental health conditions within services in the UK is a barrier to delivering stop smoking support to these patients [McNally 2010, England, MM+].
- ES 8.3 There is strong evidence to suggest that clinical and non-clinical mental health professionals from inpatient and outpatient settings perceive that they are not able to dedicate sufficient time to provide smoking cessation support during their role due to conflicting priorities [Ashton 2010, Australia, S+; Edmonds 2007, England, Q++; Essenmacher 2008, USA, MM+; O'Donovan 2009, Republic of Ireland, S+; Price 2007a, USA, S-; Price 2007b, USA, S+; Ratschen 2009a, England, S++; Sidani 2011, USA, S+; Williams 2009, USA, S+].

Applicability: The evidence has partial applicability to the current UK settings and/or practices. Three studies were conducted in the UK [Edmonds 2007, England, Q++; McNally 2010, England, MM+; Ratschen 2009a, England, S++], and a further two studies were conducted in countries which were deemed to have similar applicability to that of the UK setting [Ashton 2010, Australia, S+; O'Donovan 2009, Republic of Ireland, S+].

6. STAFF PERCEPTIONS REGARDING INTERVENTIONS FOR SMOKING CESSATION IN PATIENTS

Fourteen studies, one review and a discussion piece discussed the barriers and facilitators relating to staff perceptions regarding interventions for smoking cessation. This theme was sub-divided into a) perceived effectiveness and safety of interventions, b) accessibility and awareness of interventions and services offered, c) lack of re-imbursement, and d) suggested support for patients.

A. PERCEIVED EFFECTIVENESS AND SAFETY OF INTERVENTIONS

Three studies of mental health service staff and psychiatrists perceived a lack of effectiveness, safety and compliance issues with the use of NRT in mental health populations for smoking cessation [Morris 2009, USA, Q+; Price 2007b, USA, S++; Scherer unpublished, Brazil MM+; Sidani 2011, USA, S++].

"I know the nicotine patch and I know that it doesn't work." [Scherer unpublished, Brazil, MM+].

In one study, mental health service staff thought there was not sufficient evidence to show that cessation strategies, such as counselling and NRT, were effective [Morris 2009, USA, Q+].

"The problem is that there isn't actually evidence that it [cessation strategies] works." [Morris 2009, USA, Q+]

In a survey of clinical mental health counsellors, only a third thought it was likely that recommending pharmacotherapy to clients who smoked would help more clients to quit [Sidani 2011, USA, S+].

However, in one study, the majority of physicians believe that face-to-face counselling (75%), NRT patch (84%), and bupropion (82%) were effective medications for smoking cessation in the general population; however, their effectiveness in patients with mental illness was not assessed [Tong 2010, USA, S+].

One study of community based adolescent and child psychiatrists reported that they did not prescribe NRT for smoking cessation to their clients because they thought NRT had not been adequately tested with adolescents (13.6%), or were worried that it was not safe in adolescents [Price 2007b, USA, S+].

In two studies of community based psychiatrists, one of the main barriers reported for not prescribing NRT in their service was that smokers would not comply with NRT [Price 2007a, USA, S-; Price 2007b, USA, S+].

In a UK survey of over 400 clinical mental health professionals, there was a common belief that NRT interfered with antipsychotic medications; this was a view held particularly by staff who smoked. Additionally, many of the non-mental staff respondents thought, incorrectly, that addiction to NRT was common [Ratschen 2009a, England, S++].

Finally, a pilot project from the UK assessed the implementation of a tailored tobacco dependence service in mental health settings, and assessed its impact, and barriers and facilitators to implementation [Parker 2012, England, MM+]. It was found that the mental health professional advisors recruited to support patients and staff with tobacco dependence identified that staff had concerns regarding the 'harmful effect' and expense to the Trust of NRT.

B. AWARENESS OF STAFF OF SERVICES

In two primary studies and one review, staff discussed the impact of the staff's lack of awareness of services for smoking cessation [Williams 2011, Review, -; Price 2007a, USA, S-; Weinberger 2008, USA, S-].

A literature review of primary evidence studies reported that "Referral to a community of state-funded tobacco treatment may also not be likely given that psychiatrists lack awareness about these programmes more often than other medical colleagues" [Williams 2011, Review, -]. A survey of community based psychiatrists found that 18% of respondents did not support their patients to quit smoking because they did not know where to send their patients for treatment [Price 2007a, USA, S-]; however, in another study the majority of mental health clinicians knew where to refer patients who wanted to stop smoking [Weinberger 2008, USA, S-].

C. LACK OF RE-IMBURSEMENT

In four US studies, the lack of resources and re-imbursement for interventions from the state were identified as barriers to treating smoking cessation in mental health populations by mental health administrators and clinical mental health professionals [Morris 2009, USA, Q+; Price 2007b, USA, S+; Sidani 2011, USA, S+; Tong 2010, USA, S+]. Additionally, two US studies of community based psychiatrists highlighted common barriers for prescribing NRT to patients who smoked were the lack of insurance coverage (including Medicaid) and that their patients couldn't afford the cost of NRT [Price 2007a, USA, S-; Price 2007b, USA, S+].

Additionally, in a discussion piece, the authors suggest a way forward would be to introduce strong financial incentives for clinicians to encourage them to address smoking in their patients with mental health conditions, possibly linking this through the quality of outcome framework in primary care and within a suitable programme for secondary mental health care clinicians [Ratschen 2010a, Discussion piece].

D. INFORMATION AND ACCESSIBILITY OF SUPPORT FOR PATIENTS

In two studies, nurses and mental health professionals perceived that patients had a lack of information and support for smoking cessation and that this was a major barrier for quitting and reducing cigarette consumption [Ashton 2010, Australia, S+; Dickens 2004, England, S+].

"[Patients] should be educated to give them an informed choice." [Dickens 2004, England, S+]

In two studies, mental health workers and ward staff thought providing patients with information and support would address this barrier [Ashton 2010, Australia, S+; Ratschen 2009b, England, Q+].

In one study, clinical and non-clinical staff thought their psychiatric hospital should promote quitting in patients with mental health conditions through taking a multidisciplinary approach to the support offered [Essenmacher 2008, USA, MM+].

A literature review highlighted that "Practical matters like not having a telephone or internet access could also be barriers to using telephone or internet-based services effectively" [Williams 2011, Review, -].

E. OTHER FACTORS INFLUENCING THE PROVISION OF SMOKING CESSATION INTERVENTIONS

One study of 123 unit mangers from psychiatric units in Australia found the following factors were perceived to influence whether a patient received treatment for nicotine dependence: whether the patient requested assistance to quit, whether the patient was receptive to receiving interventions for smoking cessation, whether an improvement in the patient's health would be seen with quitting, whether the interventions were perceived to be effective, and the availability of NRT on the psychiatric unit [Wye 2010, Australia, S++]. In a further study conducted in the UK, the majority of staff reported that NRT products and behavioural support for smoking cessation and reduction were readily available in their inpatients mental health setting (64%) [Ratschen 2009a, England, S++].

EVIDENCE STATEMENTS

ES 9.1 There is strong evidence from the USA and Brazil to suggest that mental health service staff and psychiatrists from inpatient and outpatient settings perceived NRT was not effective in mental health populations for smoking cessation [Morris 2009, USA, Q+; Price 2007b, USA, S+; Scherer unpublished, Brazil MM+; Sidani 2011, USA, S+]. There is weak evidence from one USA study to suggest that community based psychiatrists considered the safety of NRT use in adolescents and children with mental health conditions was a major barrier to using NRT for smoking cessation [Price 2007b, USA, S+]. There was moderate evidence from England to suggest non-medical inpatient staff were more likely to, incorrectly, believe addiction to NRT was common, compared to medical inpatient staff [Ratschen 2009a, England, S++]. Finally, there is weak evidence to suggest that staff had concerns regarding the 'harmful effect' and expense to the Trust of NRT [Parker 2012, England, MM+].

- ES 9.2 There is weak evidence from the USA to suggest community based psychiatrists were not prescribing NRT in their service due to their perception that smokers with mental health conditions would not comply with NRT [Price 2007a, USA, S-; Price 2007b, USA, S+], and moderate evidence from England to suggest it is because inpatient mental health staff believed NRT interfered with antipsychotic medications [Ratschen 2009a, England, S++].
- ES 9.3 There is mixed weak evidence regarding whether clinical mental health staff's lack of awareness of smoking cessation services was a barrier to providing smoking cessation support in patients with mental health conditions in inpatient and outpatient settings [Williams 2011, Review, -; Price 2007a, USA, S-; Weinberger 2008, USA, S-].
- ES 9.4 There is strong evidence from US studies to suggest that clinical mental health staff and administrators predominately from outpatient settings thought a major barrier to providing smoking cessation support in patients with mental health conditions was the lack of resources and reimbursement for smoking cessation interventions from the state [Morris 2009, USA, Q+; Price 2007b, USA, S+; Sidani 2011, USA, S+; Tong 2010, USA, S+].
- ES 9.5 There is moderate evidence to suggest that nurses and mental health professionals predominately from inpatient settings perceive that the patients had a lack of information and support relating to smoking cessation support [Ashton 2010, Australia, S+; Dickens 2004, England, S+], and addressing this would be a facilitator for smoking cessation and reduction [Ashton 2010, Australia, S+; Ratschen 2009b, England, Q+]. Additionally, there is very weak evidence to suggest that a major barrier to accessing smoking cessation services was a lack of access to a telephone or internet [Williams 2011, Review, -].
- ES 9.6 There is moderate evidence from Australia to suggest that the following factors were the psychiatric unit managers perceptions for whether a patient received treatment for nicotine dependence: i) whether the patient requested assistance to quit, ii) whether the patient was receptive to receiving interventions for smoking cessation, iii) whether an improvement in the patient's health would be seen with quitting, iv) whether the interventions were perceived to be effective, and v) the availability of NRT on the psychiatric unit [Wye 2010, Australia, S++]. There is moderate evidence from England to suggest that inpatient mental health staff perceive NRT products and behavioural support for smoking cessation and reduction were readily available in their inpatients mental health setting [Ratschen 2009a, England, S++].

Applicability: The evidence has partial applicability to the current UK settings and/or practices. Three studies were conducted in the UK [Dickens 2004, England, S+; Parker 2012, England, MM+; Ratschen 2009a, England, S++], and two studies were conducted in a country which was deemed to have similar applicability to that of the UK setting [Ashton 2010, Australia, S+; Wye 2010, Australia, S++]. However, the evidence relating to the lack of resources and re-imbursement as a barrier for providing smoking cessation interventions is likely not to be applicable to the UK setting and/or practices.

SUBSIDIARY QUESTION: ARE THERE DIFFERENCES IN ACCEPTABILITY OF SMOKING CESSATION AND TEMPORARY ABSTINENCE INTERVENTIONS BY DELIVERER, SETTING, TIMING (OR POINT IN THE CARE PATHWAY), FREQUENCY, DURATION, AND SEVERITY OF DEPENDENCE?

None of the included studies assessed the differences in acceptability of smoking cessation and temporary abstinence interventions by deliverer, timing (or point in care pathway), frequency, duration or severity of dependence. The findings in the previous two sections detailed the differences in acceptability by the setting (inpatient versus outpatient).

EVIDENCE STATEMENTS

ES 10.1 No evidence was identified which assessed the differences in acceptability of smoking cessation and temporary abstinence interventions by deliverer, timing (or point in care pathway), frequency, duration or severity of dependence.

SUBSIDIARY QUESTION: ARE THERE DIFFERENCES IN ACCEPTABILITY OF SMOKING CESSATION AND TEMPORARY ABSTINENCE INTERVENTIONS BY MENTAL HEALTH DIAGNOSIS, GENDER, SEXUAL ORIENTATION, AGE, ETHNICITY, RELIGION, SOCIOECONOMIC STATUS, DISABILITY, AND POPULATION OF INTEREST (INCLUDING PATIENTS, HOUSEHOLD MEMBERS, VISITORS AND STAFF)?

None of the included studies assessed the differences in acceptability of smoking cessation and temporary abstinence interventions by gender, sexual orientation, ethnicity, religion, socioeconomic status or disability. The findings in the previous two sections detailed the differences in acceptability by the population of interest (including patients, relatives and staff). Thus the findings below relate to studies which compared differences by mental health diagnosis, and those that were focused on children and adolescents. The methods and findings of the studies are presented briefly in Table 5. Any interesting differences which focus on the themes and subthemes identified in the previous sections are described below.

MENTAL HEALTH DIAGNOSIS

One of the included studies compared the experiences of community based patients by mental health diagnosis [Lawn 2002, Australia, Q++]. The study reported the reasons for why patients smoked cigarettes were described by patients with schizophrenia were primarily relating to preventing illness relapse, with patients reporting strong fears of relapse, and thus the need for a continual supply of cigarettes was vital with patients resorting to begging, stealing or picking up butts. Patients with depression also reported the need for ensuring supply of their cigarettes; however, in contrast to the behaviours exhibited by patients with schizophrenia, patients with depression reported being able to juggle their other needs and commitments to ensure that their supply could last for a few extra days until they had more funds available. Patients with personality disorders appeared to smoke depending on whether they were well or not, with patients reporting

an unconscious need to smoke when they were unwell. Additionally, patients with personality disorders appeared to exhibit quite risky behaviours to get cigarettes when they were unwell, whilst at time of wellbeing they appeared to be able to ignore the need to smoke [Lawn 2002, Australia, Q++].

The study also compared the perceived barriers of making a quit attempt by mental health diagnosis **[Lawn 2002, Australia, Q++]**. Patients with schizophrenia failed to describe concerns regarding the impact that smoking had on their physical health, which was in contrast to patient with depression, who saw continuing to smoke would have serious detrimental effects on their physical health. For patients with personality disorders, the self-enjoyment and self-reward they received from smoking overshadowed any desire they felt to make a quit attempt. For some patients with personality disorders, they reported the pleasurable and at times euphoric effects of smoking after abstaining from cigarettes for a period of time, either due to lack of funds or voluntarily imposed abstinence.

AGE

One of the included studies assessed the views' of psychiatrists for child and adolescent [Price 2007b, USA, Q+]; the themes and subthemes relating to this study are presented in the relevant main question sections since similar themes and subthemes were identified from this study as reported in other studies of adults.

EVIDENCE STATEMENTS

ES 11.1 No evidence was identified which assessed the differences in acceptability of smoking cessation and temporary abstinence interventions by gender, sexual orientation, ethnicity, religion, socioeconomic status or disability.

There is moderate evidence to suggest outpatients with schizophrenia or depression use cigarettes to overcome their fears of mental illness relapse [Lawn 2002, Australia, Q++]. Outpatients with schizophrenia exhibit overt behaviours to ensure their cigarette supply continues (for example, stealing cigarettes), whereas outpatients with depression appeared to have better coping strategies to ensure their supply lasted until they have sufficient funds to purchase more. Outpatients with personality disorders have an unconscious need to smoke when they are unwell and were shown to exhibit risky behaviours to ensure their supply continues [Lawn 2002, Australia, Q++].

Applicability: The evidence has partial applicability to the current UK settings and/or practices. None of the studies were conducted in the UK; however, one study was conducted in a country which was deemed to have similar applicability to that of the UK setting [Lawn 2002, Australia, Q++].

Table 5 Characteristics of included studies – Studies which compared views of patients and staff members by mental health diagnosis and age

Author, year, quality	Aim of the study	Method, population, and setting	Location
Author: Lawn	To describe the experiences of mental health clinics as they relate	Method: Interviews	Australia
Year: 2002	to smoking behaviour, the relationship of smoking behaviour to	Population: Patients with schizophrenia, depression, bipolar	
Quality: ++	the course of their mental illness and its management, and to	affective disorder, and personality disorder	
	their attempts to quit smoking	Sample size: 24	
		Setting: Community	
Author: Price	Practice and perceptions of smoking cessation activities among	Method: Survey	USA
Year : 2007b	child and adolescent psychiatrists	Population: Psychiatrists	
Quality: +		Sample size: 184	
		Setting: Community	

QUESTION 2. WHICH STRATEGIES/APPROACHES ARE EFFECTIVE IN ENCOURAGING MENTAL HEALTH CARE PROFESSIONALS TO RECORD SMOKING STATUS?

Thirteen of the included studies discussed the strategies or approaches used for recording smoking status of patients with mental illness [Johnson 2009, Canada, S+; Parker 2012, England, MM+; Price 2007a, USA, S-; Price 2007b, USA, S+; Prochaska 2005, USA, S+; Sarna 2009, USA, S-; Secker-Walker 1994, USA, S+; Sharp 2009, USA, S+; Sidani 2011, USA, S+; Tong 2010, USA, S+; Williams 2009, USA, S+; Wye 2009, Australia, S++; Zvolensky 2005, USA, S-]. The methods and findings of the studies are presented briefly in Table 6.

In six studies, mental health professionals, including psychiatrists and psychiatric nurses, reported that they regularly ask their patients with mental illness about their smoking status [Price 2007a, USA, S-; Price 2007b, USA, S+; Sarna 2009, USA, S-; Sharp 2009, USA, S+; Tong 2010, USA, S+; Williams 2009, USA, S+], including one study whose respondents were psychiatrists for children and adolescents [Price 2007b, USA, S+]. However, approximately half of psychiatry residents asked their inpatients [Prochaska 2005, USA, S+], and only a quarter of respondents reported that they regularly also documented smoking behaviour for the majority of their child and adolescents patients [Price 2007b, USA, S+]. Additionally, only approximately half of clinical mental health counsellors reported that they identified and documented the smoking behaviour of all of their clients [Sidani 2011, USA, S+]. In two studies, between a quarter and a third of respondents reported never identifying or documenting smoking status [Sidani 2011, USA, S+; Price 2007a, USA, S-], and in one study less than a third of psychiatric nurses reported regularly asking their patients about their smoking behaviour [Zvolensky 2005, USA, S-]. Additionally, a survey also found that a minority of personnel monitored or audited medical records to ensure recording of patient smoking status [Wye 2009, Australia, S++].

One study from the UK assessed the implementation of a tailored tobacco dependence service in mental health settings, and assessed its impact, and barriers and facilitators to implementation [Parker 2012, England, MM+]. This study initially conducted an audit in inpatient and community settings. The recording of smoking status was a mandatory item for inpatient; however no standard procedure for recording of smoking status was identified in community based patients. The audit identified that 73% of inpatients were recorded as current smokers; however, only 22% of 2038 community patients had an electronic record of their smoking status.

In one study, the factors which predicted whether the smoking status of patients was recorded at admission was having a sympathetic attitude towards the role of the provider, and having a greater confidence in the provision of smoking cessation counselling [Johnson 2009, Canada, S+]. However, in a survey of 123 unit managers, respondents commonly reported that it was the decision of the individual staff members which determined whether the patients smoking status was assessed or recorded [Wye 2009, Australia, S++].

In two studies, respondents reported routine systems were used to identify smokers, where the majority of them reported glancing at the patients' charts [Secker-Walker 1994, USA, S+; Zvolensky

2005, **USA**, **S-**]. Additionally, in a survey of community based psychiatrists, only a minority of respondents reported using a formal prompt, such as a sticker or note on the patients' records, to remind them to address nicotine dependence if their patient smoked [**Price 2007a**, **USA**, **S-**].

In one study, staff perceived that systematic methods for identifying smokers should be used which could include chart tracking mechanisms, management information systems and electronic medical records [Morris 2009, USA, Q+].

EVIDENCE STATEMENTS

There is mixed evidence regarding whether patients are regularly asked about their smoking behaviour, with moderate evidence from the USA to suggest mental health staff from inpatient and outpatient settings regularly ask the smoking status of patients with mental illness [Price 2007a, USA, S-; Price 2007b, USA, S+; Sarna 2009, USA, S-; Sharp 2009, USA, S+; Tong 2010, USA, S+; Williams 2009, USA, S+], but moderate evidence from Australia to suggest it is at the discretion of the mental health staff member in an inpatient setting whether they ask the smoking behaviour of their patients [Wye 2009, Australia, S++]. Additionally, there is moderate evidence from the USA to suggest a substantial proportion of mental health staff predominately from outpatient settings never document the smoking status of patients with mental illness [Price 2007a, USA, S-; Price 2007b, USA, S+; Sidani 2011, USA, S+; Zvolensky 2005, USA, S+], but moderate evidence to suggest it is at the discretion of the mental health staff member in an inpatient setting whether they document the smoking behaviour of their patients [Wye 2009, Australia, S++]. There is recent evidence from the UK to suggest that whilst measures may be in place for inpatients to record and provide treatment for smoking, this may not be the case for community based patients [Parker 2012, England, MM+].

ES 12.2 There is moderate evidence from the USA to suggest routine systems are used to identify patients who smoked predominately from outpatient settings, including consulting the patients' chart [Secker-Walker 1994, USA, S+; Zvolensky 2005, USA, S-].

Applicability: The evidence has partial applicability to the current UK settings and/or practices. Only one of the studies was conducted in the UK [Parker 2012, England, MM+], and one study was conducted in a country which was deemed to be similar to that of the UK setting [Wye 2009, Australia, S++].

Table 6 Characteristics of included studies – Recording smoking status

Author, year, quality	Aim of the study	Method, population, and setting	Location
Author: Johnson Year: 2009 Quality: +	To describe mental health care providers' attitudes about tobacco use and confidence in providing effective smoking cessation intervention, personal smoking status, incorporation of smoking cessations interventions into practice	Method: Survey Population: Mental health care providers Sample size: 282 Setting: Community	Canada
Author: Parker Year: 2012 Quality: +	To implement a tailored tobacco dependence service in mental health settings and assess its impact, and barriers and facilitators to implementation	Method: Mixed methods Population: Mental health professional advisers supporting patients and staff who are smokers Sample size: Two advisors reporting on barriers and facilitators relating to 2038 community patients and 4 acute and 2 rehabilitation wards containing a total of 129 beds Setting: Inpatient and community	England
Author: Price Year: 2007a Quality: -	To explore psychiatrists' perceptions and practices relating to treating smoking in patients, and to examine whether these perceptions and practices varied by psychiatrists' characteristics	Method: Survey Population: Psychiatrists Sample size: 78 Setting: Community	USA
Author: Price Year: 2007b Quality: +	Practices and perceptions of smoking cessation activities among child and adolescent psychiatrists	Method: Survey Population: Child and adolescent psychiatrists Sample size: 184 Setting: Community	USA
Author: Prochaska Year: 2005 Quality: +	To assess the need for and interest in tobacco cessation curricula in psychiatric residency training	Method: Survey Population: Psychiatry residents Sample size: 105 Setting: Inpatient	USA
Author: Sarna Year: 2009 Quality: -	To describe frequency of psychiatric nurses' self-reported interventions to address smoking, and to explore associations between nurses' demographic and professional characteristics and awareness of Tobacco Free Nurses and the 5A's	Method: Survey Population: Nurses Sample size: 100 Setting: Inpatient	USA
Author: Secker-Walker Year: 1994 Quality: +	To assess and compare the smoking cessation counselling activities of different health professional groups	Method: Survey Population: Mental health counsellors Sample size: 80 Setting: Community	USA

Review 5: Barriers & facilitators for smoking cessation interventions in mental health services

Author: Sharp Year: 2009 Quality: +	To assess psychiatric nurses' perspectives concerning tobacco dependence intervention	Method: Survey Population: Psychiatric nurses Sample size: 1381 Setting: Inpatient and community	USA
Author: Sidani Year: 2011 Quality: +	To examine the smoking cessation beliefs of clinical mental health counsellors and their practices with clients	Method: Survey Population: Clinical mental health counsellors Sample size: 330 Setting: Inpatient and community	USA
Author: Tong Year: 2010 Quality: +	To describe the smoking prevalence, smoking cessation practices, and beliefs for multiple types of mental health professionals, and factors associated with self-reported delivery of tobacco dependence treatments	Method: Survey Population: Mental health professionals Sample size: 2804 (of which 400 psychiatrists) Setting: Inpatient and community	USA
Author: Williams Year: 2009 Quality: +	To develop and implement a 2-day continuing education curriculum called "Treating Tobacco Dependence in Mental Health Setting"	Method: Survey Population: Mental health workers Sample size: 71 Setting: Inpatient and community	USA
Author: Wye Year: 2009 Quality: ++	To identify smoking policies and procedures in public psychiatric inpatient units	Method: Survey Population: Nurse/unit managers Sample size: 123 Setting: Inpatient	USA
Author: Zvolensky Year: 2005 Quality: -	To gauge the degree of basic cessation counselling provided by practitioners specialising in anxiety treatment disorders	Method: survey Population: Mental health professionals Sample size: 75 Setting: Inpatient and community	USA

QUESTION 3A. WHICH STRATEGIES/APPROACHES USED BY SECONDARY CARE MENTAL HEALTH SERVICES ARE EFFECTIVE FOR: PROVIDING PEOPLE FROM THE POPULATION OF INTEREST WITH SMOKING CESSATION INFORMATION, ADVICE AND SUPPORT?

Eighteen of the included studies discussed the strategies or approaches used for providing patients with mental illness with smoking cessation information, advice and support [Ashton 2010, USA, S+; Essenmacher 2008, USA, S+; Himelhoch 2003, USA, S+; Johnson 2009, Canada, S+; Parker 2012, England, MM+; Price 2007a, USA, S-; Price 2007b, USA, S+; Prochaska 2005, USA, S+; Ratschen 2010b, England, Q++; Sarna 2009, USA, S-; Secker-Walker 1994, USA, S+; Sharp 2009, USA, S+; Sidani 2011, USA, S+; Solty 2009, Canada, S+; Tong 2010, USA, S+; Williams 2009, USA, S+; Wye 2009, Australia, S++; Zvolensky 2005, USA, S-]. The methods and findings of the studies are presented briefly in Table 7.

In one survey of 123 unit managers, only a small minority of respondents reported their personnel monitored or audited documentation on the provision of smoking care to patients, and the majority of respondents reported that it was usually a staff member's decision whether they provided smoking cessation advice [Wye 2009, Australia, S++].

In four studies, the majority of psychiatrists and psychiatric nurses reported providing advice to quit to their patients [Price 2007a, USA, S-; Sharp 2009, USA, S+; Tong 2010, USA, S+; Williams 2009, USA, S+]. However, in seven studies, lower rates for providing advice to quit were seen in adolescent and child psychiatrists [Price 2007b, USA, S+], physicians [Solty 2009, Canada, S+], psychiatric nurses [Sarna 2009, USA, S-; Solty 2009, Canada, S+], clinical and non-clinical staff members [Essenmacher 2008, USA, S+], psychiatry residents [Prochaska 2005, USA, S+], and mental health counsellors or workers [Ashton 2010, USA, S+; Secker-Walker 1994, USA, S+; Sidani 2011, USA, S+]. Furthermore, in one study more than half of clinical and non-clinical staff members in inpatient settings perceived that patients were never offered smoking cessation services [Essenmacher 2008, USA, S+], and all inpatients from a UK based acute psychiatric unit reported they had not received any detailed information or offers of comprehensive smoking cessation support [Ratschen 2010b, England, Q++].

One recent study from the UK assessed the implementation of a tailored tobacco dependence service in mental health settings, and assessed its impact, and barriers and facilitators to implementation [Parker 2012, England, MM+]. This study initially conducted an audit in inpatient and community settings. The study found that only 24% of inpatients recorded as current smokers had received recorded advice on the risks of smoking.

Additionally, psychiatric nurses, psychiatry residents and medical health counsellors reported low rates of follow-up in their patients [Prochaska 2005, USA, S+; Sarna 2009, USA, S-; Sidani 2011, USA, S+]. In one study, a majority of mental health workers reported that they only discuss tobacco use if they were concerned about their patients' tobacco use or if the patient raised the issue [Ashton 2010, USA, S+].

"If I notice they are coughing or showing other smoking related illness." [Ashton 2010, USA, S+]

"It's discussed if they identify it an issue." [Ashton 2010, USA, S+]

Additionally, in one study of inpatient and community based mental health professionals, on average, they dedicated seven minutes of their sessions to smoking cessation activities [Zvolensky 2005, USA, S-]. Furthermore, in one study of mental health counsellors, they reported the smoking cessation activities were focused on advertising patients to stop smoking and explained the dangers of smoking [Secker-Walker 1994, USA, S+].

One study assessed the predictors of ever discussing tobacco use with patients, and found the significant predictors in a multivariate model were having a sympathetic attitude towards the role of the provider (OR 5.46, 95% CI 1.42 to 20.95), having greater confidence in providing smoking cessation counselling (OR 1.03, 95% CI 1.00 to .06), and having more years' experience in the mental health field (OR 6.25, 95% CI 1.62 to 23.76) [Johnson 2009, Canada, S+].

Two studies described the rates of discussing or prescribing pharmacotherapies for smoking cessation [Price 2007a, USA, S-; Tong 2010, USA, S+]. High rates of discussing pharmacotherapies were reported in one study of psychiatrists [Tong 2010, USA, S+], whereas low rates of prescribing were reported in the other study of community based psychiatrists [Price 2007a, USA, S-]. Additionally, in a further study, patients with bipolar affective disorders were significantly more likely to receive smoking cessation counselling than patients with depressive disorders (14.7% versus 10.5%; adjusted OR 1.80, 95% CI 1.08 to 3.00). However, no significant differences were seen when comparing psychosis or anxiety disorders to depressive disorders [Himelhoch 2003, USA, S+].

EVIDENCE STATEMENTS

ES 13.1 There is moderate evidence to suggest that psychiatrists and psychiatric nurses based in the US from inpatient and outpatient settings regularly provide their patients with smoking cessation advice [Price 2007a, USA, S-; Sharp 2009, USA, S+; Tong 2010, USA, S+; Williams 2009, USA, S+]; however, low rates of providing advice on smoking cessation were seen in a number of studies [Ashton 2010, USA, S+; Essenmacher 2008, USA, S+; Parker 2012, England, MM+; Price 2007b, USA, S+; Prochaska 2005, USA, S+; Sarna 2009, USA, S-; Secker-Walker 1994, USA, S+; Sidani 2011, USA, S+; Solty 2009, Canada, S+]. There is moderate evidence to suggest that inpatients from a UK based acute psychiatric unit were not offered any form of comprehensive smoking cessation support [Ratschen 2010b, England, Q++].

ES 13.2 There is weak evidence from the USA to suggest psychiatric nurses, psychiatry residents, and medical health counsellors predominately from inpatient settings infrequently followed up regarding smoking cessation support for their patients [Prochaska 2005, USA, S+; Sarna 2009, USA, S-; Sidani 2011, USA, S+].

ES 13.3 There is weak evidence from the USA to suggest inpatient and outpatient based psychiatrists regularly discuss pharmacotherapies [Tong 2010, USA, S+], and community based psychiatrists infrequently prescribe smoking cessation pharmacotherapies [Price 2007a, USA, S+].

Applicability: The evidence has partial applicability to the current UK settings and/or practices. Only two of the studies were conducted in the UK [Parker 2012, England, MM+; Ratschen 2010b, England, Q++], and no further studies were conducted in a country which was deemed to be similar to that of the UK setting.

Table 7 Characteristics of included studies – Providing information, advice and support to patients

Author, year, quality	Aim of the study	Method, population, and setting	Location
Author: Ashton	To assess mental health workers' attitudes to addressing patients'	Method: Survey	Australia
Year: 2010	tobacco use and to identify any perceived barriers that prevent people	Population: Adult mental health workers	
Quality: +	with mental illness from receiving the support they require to tackle	Sample size: 324	
	tobacco use	Setting: Inpatient and community	
Author: Essenmacher	To determine staff's characteristics that are associated with attitudes	Method: Survey and interviews	USA
Year: 2008	about providing cessation services to veteran patients with psychiatric	Population: Clinical and non-clinical staff members	
Quality: +	illness	Sample size: 150 in survey, 8 interviews	
		Setting: Inpatient	
Author: Himelhoch	To determine how often psychiatrists offer smoking-cessation	Method: Survey	USA
Year: 2003	counselling to their patients who smoke and which factors are	Population: Physicians	
Quality: +	independently associated with the relationship	Sample size: 573	
•		Setting: Community	
		,	
Author: Johnson	To describe mental health care providers' attitudes about tobacco use	Method: Survey	Canada
Year: 2009	and confidence in providing effective smoking cessation intervention,	Population: Mental health care providers	
Quality: +	personal smoking status, incorporation of smoking cessations	Sample size: 282	
	interventions into practice	Setting: Community	
		y	
Author: Parker	To implement a tailored tobacco dependence service in mental health	Method: Mixed methods	England
Year: 2012	settings and assess its impact, and barriers and facilitators to	Population: Mental health professional advisers	Ü
Quality: +	implementation	supporting patients and staff who are smokers	
		Sample size: Two advisors reporting on barriers and	
		facilitators relating to 2038 community patients and 4	
		acute and 2 rehabilitation wards containing a total of	
		129 beds	
		Setting: Inpatient and community	
Author: Price	To explore psychiatrists" perceptions and practices relating to treating	Method: Survey	USA
Year : 2007a	smoking in patients, and to examine whether these perceptions and	Population: Psychiatrists	- 57.
Quality: -	practices varied by psychiatrists' characteristics	Sample size: 78	
accounty.	produces varied by payernatists characteristics	Setting: Community	
Author: Price	Practice and perceptions of smoking cessation activities among child	Method: Survey	USA
Year: 2007b	and adolescent psychiatrists	Population: Psychiatrists	00/1
Quality: +	and addressem psychiatrists	Sample size: 184	
econity.		Setting: Community	

Review 5: Barriers & facilitators for smoking cessation interventions in mental health services

Author: Prochaska	To assess the need for and interest in tobacco cessation curricula in	Method: Survey	USA
Year: 2005	psychiatric residency training	Population: Psychiatry residents	
Quality: +		Sample size: 105	
,		Setting: Inpatient	
Author: Ratschen	To explore patients' experiences, smoking behaviour and symptoms of	Method: Semi-structured interviews	England
Year: 2010b	nicotine withdrawal in the context of a comprehensive smoke-free	Population: Patients admitted to acute care inpatient	
Quality: ++	policy on mental health acute wards, and to identify options for the	psychiatry unit	
	future to promote and support smoking cessation and/or reduction in	Sample size: 15	
	these settings	Setting: Inpatient	
Author: Sarna	To describe frequency of psychiatric nurses' self-reported	Method: Survey	USA
Year: 2009	interventions to address smoking, and to explore associations	Population: Nurses	
Quality: -	between nurses' demographic and professional characteristics and	Sample size: 100	
•	awareness of Tobacco Free Nurses and the 5A's	Setting: Inpatient	
Author: Secker-Walker	To assess and compare the smoking cessation counselling activities of	Method: Survey	USA
Year: 1994	different health professional groups	Population: Mental health counsellors	
Quality: +		Sample size: 80	
		Setting: Community	
Author: Sharp	To assess psychiatric nurses' perspectives concerning tobacco	Method: Survey	USA
Year: 2009	dependence intervention	Population: Psychiatric nurses	
Quality: +		Sample size: 1381	
		Setting: Inpatient and community	
Author: Sidani	To examine the smoking cessation beliefs of clinical mental health	Method: Survey	USA
Year: 2011	counsellors and their practices with clients	Population: Clinical mental health counsellors	
Quality: +	,	Sample size: 330	
		Setting: Inpatient and community	
Author: Solty	To determine the prevalence of cigarette smoking and the degree of	Method: Survey	Canada
Year: 2009	nicotine dependence, and to assess smokers attitudes towards	Population : Patients admitted to acute care inpatient	
Quality: +	smoking, motivation to quitting, and the frequency that advice to quit	psychiatry unit	
	was provided	Sample size: 211	
	, ,	Setting: Inpatient	
Author: Tong	To describe the smoking prevalence, smoking cessation practices, and	Method: Survey	USA
Year: 2010	beliefs for multiple types of mental health professionals, and factors	Population: Mental health professionals	
Quality: +	associated with self-reported delivery of tobacco dependence	Sample size: 2804 (of which 400 psychiatrists)	
,	treatments	Setting: Inpatient and community	
Author: Williams	To develop and implement a 2-day continuing education curriculum	Method: Survey	USA
Year : 2009	called "Treating Tobacco Dependence in Mental Health Setting"	Population: Mental health workers	
Quality: +		Sample size: 71	
		Setting: Inpatient and community	
Author: Wye	To identify smoking policies and procedures in public psychiatric	Method: Survey	USA
Year: 2009	inpatient units	Population: Nurse/unit managers	

Review 5: Barriers & facilitators for smoking cessation interventions in mental health services

Quality: ++		Sample size: 123	
		Setting: Inpatient	
Author: Zvolensky	To gauge the degree of basic cessation counselling provided by	Method: survey	USA
Year: 2005	practitioners specialising in anxiety treatment disorders	Population: Mental health professionals	
Quality: -		Sample size: 75	
		Setting: Inpatient and community	

QUESTION 3B. WHICH STRATEGIES/APPROACHES USED BY SECONDARY CARE MENTAL HEALTH SERVICES ARE EFFECTIVE FOR: REFERRING PEOPLE FROM THE POPULATION OF INTEREST TO STOP SMOKING OR HOSPITAL BASED STOP SMOKING SERVICES?

Six of the included studies discussed referring patients to stop smoking services [McNally 2010, England, MM+; Sharp 2009, USA, S+; Tong 2010, USA, S+; Weinberger 2008, USA, S-; Williams 2009, USA, S+]. The methods and findings of the studies are presented briefly in Table 8.

In three studies, approximately half of psychiatrists and practice or psychiatric nurses reported referring their patients to smoking cessation services [Sharp 2009, USA, S+; Tong 2010, USA, Q+; Williams 2009, USA, S+]. In one study, the results demonstrated that mental health clinicians generally knew where to refer patients that were interested in smoking cessation [Weinberger 2008, USA, S-]. One study reported that psychiatric nurses were more likely to refer their patients to stop smoking services if the nurses were more highly motivated, valued tobacco dependence interventions, and perceived their clients to be more motivated to stop smoking than nurses who didn't refer their patients [Sharp 2009, USA, S+]. Additionally, the study reported psychiatric nurses who worked in agencies that referred their patients were significantly more knowledgeable about smoking cessation pharmacotherapies, counselling strategies and available resources than those that didn't work in agencies which referred patients [Sharp 2009, USA, S+]. Furthermore, the study reported the smoking behaviour of the nurse was not an influential factor in determining whether they referred patients [Sharp 2009, USA, S+].

However, in a UK based survey of 27 service managers and mental health lead senior staff from Stop Smoking Services the vast majority of respondents reported they never or very rarely received referrals from inpatients with mental illnesses [McNally 2010, England, MM+]. The UK based survey also found that the majority of respondents reported the mental health status of their clients was generally not known [McNally 2010, England, MM+]. One recent study from the UK assessed the implementation of a tailored tobacco dependence service in mental health settings, and assessed its impact, and barriers and facilitators to implementation [Parker 2012, England, MM+]. This study initially conducted an audit in inpatient and community settings. The study found that only one inpatient had been referred to the NHS Stop Smoking Service.

EVIDENCE STATEMENTS

- ES 14. 1 There is moderate evidence to suggest that in the US approximately half of mental health staff from inpatient and outpatient settings refer their patients to stop smoking services [Sharp 2009, USA, S+; Tong 2010, USA, S+; Williams 2009, USA, S+], and weak evidence from the USA to suggest that inpatient and outpatient based psychiatric nurses are more likely to refer their patients if they are more highly motivated, valued tobacco dependence interventions, and perceived their patients to be more motivated to stop smoking [Sharp 2009, USA, S+]. However, there is weak evidence from the UK to suggest that virtually no inpatients are referred to a NHS Stop Smoking Service [Parker 2012, England, MM+].
- ES 14. 2 There is recent evidence from the UK to suggest that virtually no inpatients are referred to a NHS Stop smoking Service [Parker 2012, England, MM+], and Stop Smoking Services never or rarely receive referrals from inpatients with mental illnesses [McNally 2010, England, MM+].
- ES 14. 3 There is weak evidence to suggest the mental health status of clients attending stop smoking services in the UK is not known [McNally 2010, England, MM+].

Applicability: The evidence has partial applicability to the current UK settings and/or practices. Two of the included studies were conducted in the UK [McNally 2010, England, MM+; Parker 2012, England, MM+].

Table 8 Characteristics of included studies – Referring patients to services

Author, year, quality	Aim of the study	Method, population, and setting	Location
Author: McNally	To examine whether smoking cessation services are following	Method: Survey and interviews	England
Year: 2010	guidance on delivery of services to patients with mental illness	Population: NHS Stop Smoking Services staff	
Quality: +		Sample size: 27	
		Setting: Community	
Author: Parker	To implement a tailored tobacco dependence service in mental health	Method: Mixed methods	England
Year: 2012	settings and assess its impact, and barriers and facilitators to	Population: Mental health professional advisers	
Quality: +	implementation	supporting patients and staff who are smokers	
		Sample size: Two advisors reporting on barriers and	
		facilitators relating to 2038 community patients and 4	
		acute and 2 rehabilitation wards containing a total of	
		129 beds	
		Setting: Inpatient and community	
Author: Sharp	To assess psychiatric nurses' perspectives concerning tobacco	Method: Survey	USA
Year: 2009	dependence intervention	Population: Psychiatric nurses	
Quality: +		Sample size: 1381	
,		Setting: Inpatient and community	
Author: Tong	To describe the smoking prevalence, smoking cessation practices, and	Method: Survey	USA
Year: 2010	beliefs for multiple types of mental health professionals, and factors	Population: Mental health professionals	
Quality: +	associated with self-reported delivery of tobacco dependence	Sample size: 2804 (of which 400 psychiatrists)	
	treatments	Setting: Inpatient and community	
Author: Weinberger	To examine the attitudes of clinicians regarding smoking cessation for	Method: Survey	USA
Year: 2008	psychiatric and substance abusing patients	Population: Mental health clinicians	
Quality: -		Sample size: 34	
		Setting: Inpatient	
Author: Williams	To develop and implement a 2-day continuing education curriculum	Method: Survey	USA
Year : 2009	called "Treating Tobacco Dependence in Mental Health Setting"	Population: Mental health workers	
Quality: +		Sample size: 71	
		Setting: Inpatient and community	

QUESTION 4. HOW CAN COMMUNITY, PRIMARY, AND SECONDARY CARE MENTAL HEALTH CARE PROVIDERS COLLABORATE MORE EFFECTIVELY TO INTEGRATE SMOKING CESSATION SUPPORT WITHIN CARE PATHWAYS?

Two studies were identified which discussed whether health care providers should collaborate more effectively together to integrate smoking cessation support [Morris 2009, USA, Q+; Ratschen 2009b, England, Q+]. One study assessed the impact of implementing a tailored tobacco dependence service in mental health settings in the UK [Parker 2012, England, MM+]. The methods and findings of the studies are presented briefly in Table 9.

In a UK based study, ward staff perceived an effective smoking cessation support service for patients with mental illness would be provided if support relating to smoking and smoking cessation were integrated into the health care plan of their patients [Ratschen 2009b, England, Q+]. They suggested that this should include having structured discussions with key workers and doctors during the inpatient stay, and ensuring collaborations between the inpatient and community teams. Staff also perceived the need for facilitating tailored smoking cessation and smoking reduction programmes through the local stop smoking services [Ratschen 2009b, England, Q+].

In a further study, mental health administrator staff discussed a strategy for implementing smoking cessation across practices which would be useful for building an early record of success [Morris 2009, USA, Q+]. They suggested that the mental health practices which had a strong interest in smoking cessation should become the first to adopt smoking cessation practices, rather than making smoking cessation support compulsory for all services to implement [Morris 2009, USA, Q+]. Additionally, champions identified from case managers, nurses and psychiatrists within each mental health service were thought to be the most ideal way to develop strategic partnerships to fully implement smoking cessation strategies [Morris 2009, USA, Q+].

One recently published study from the UK, assessed the implementation of a tailored tobacco dependence service in mental health settings and assessed its impact, and barriers and facilitators to implementation [Parker 2012, England, MM+]. The study was a pragmatic pilot project which used an integrative service model to smoking cessation and reduction in the UK's largest mental health trust between October 2010 and June 2011. The researchers performed an audit of current procedures on four acute and two rehabilitation wards and in the community setting using the recovery team.

The audit identified that the mental health trust had no targets to reducing smoking or treating smoking. Additionally, there was a lack of resources to achieve the aims as set out in the smoke free policy, including the unavailability of NRT stock and tobacco dependence treatment guidelines.

Following the audit, the research team developed and implemented a tailored tobacco dependence service. This included providing staff training, dissemination of the audit results, development of

recording instruments and collaborative pathways, closer liaison with management and consultants, and dissemination of the project results. Furthermore, two mental health professional advisors were recruited to provide support to patients and staff who smoked to enable them to follow a structured quit and assisted reduction programmes. The quit programme provided flexible support, which focused on individual goal setting, with the option of using NRT. The reduction programme was tailored to the needs of the clients using either individual and group formats, and allowed for the use of motivational interviewing, cognitive behavioural therapy, and combination NRT. A peer-support component involving 'quit stories' from successful quitters was also integrated into the programmes. Both programmes included the option to set up referral and community pathways, including an online referral to the local NHS Stop Smoking Service.

During the pilot phase, a total of 110 patients engaged with the service. All inpatients were approached and offered advice and support if they smoked. All patients who accepted prefer an individual format of support. Approximately half of inpatients who accepted the offer of support opted to have NRT to aid cessation (47%). In the community based patients, 75 patients accepted the offer of a referral for smoking cessation from the programme advisors, of which nearly half were based on self-referrals. Fifty-three (70%) patients had at least one appointment with an advisor, and 24 (45%) used NRT to aid cessation. Eight staff members also took part in the programme during the pilot project and made a quit attempt, of which half successfully quit smoking.

EVIDENCE STATEMENTS

- ES 15. 1 There was weak evidence from one UK study to suggest that ward staff perceived smoking cessation should be integrated into the inpatient based health care plan of the patient, and strong collaborations should be formed between key workers and doctors during the inpatient stay, and between inpatient and community teams [Ratschen 2009b, England, Q+].
- ES 15. 2 There was weak evidence from one UK study to suggest that ward staff perceived smoking cessation and smoking reduction should be tailored to the needs of the inpatients with mental illness, with support being provided through local stop smoking services [Ratschen 2009b, England, Q+].
- ES 15.3 There was weak evidence from the USA to suggest that community based mental health administrator staff perceived a useful facilitator for implementing smoking cessation across practices would be to first adopt smoking cessation support only in the practices in which there was a strong interest in smoking cessation, so that an early success could be demonstrated; rather than enforcing all practices to have smoking cessation support [Morris 2009, USA, Q+].
- ES15.4 There was recent evidence from the UK to suggest that implementing a tailored tobacco dependence service in the UK's largest mental health trust through the development of an integrated smoking care pathway, whilst offering flexible support for smoking cessation and reduction programmes through the use of dedicated staff to provide the service, resulted in a modest service uptake rate overall. However, in the inpatient setting, where smokers can be easily identified due to smoking status recording being mandatory, almost a quarter of all smokers engaged with the service.

Applicability: The evidence has partial applicability to the current UK settings and/or practices. Two studies were conducted in a UK setting [Parker 2012, England, MM+; Ratschen 2009b, England, Q+], therefore the evidence from these studies is likely to be directly applicable.

Table 9 Characteristics of included studies – Collaboration between healthcare providers

Author, year, quality	Aim of the study	Method, population, and setting	Location
Author: Morris	To understand the factors that impede and support tobacco cessation	Method: Focus groups	USA
Year: 2009	efforts from the perspective of both community mental health patients	Population: Mental health service users	
Quality: +	and providers	Sample size: 19	
		Setting: Community	
Author: Parker	To implement a tailored tobacco dependence service in mental health	Method: Mixed methods	England
Year: 2012	settings and assess its impact, and barriers and facilitators to	Population: Mental health professional advisers supporting	
Quality: +	implementation	patients and staff who are smokers	
		Sample size: Two advisors reporting on barriers and	
		facilitators relating to 2038 community patients and 4 acute	
		and 2 rehabilitation wards containing a total of 129 beds	
		Setting: Inpatient and community	
Author: Ratschen	To explore the practical implications of, and problems arising from, the	Method: Interviews	England
Year : 2009b	implementation of a comprehensive smoke-free policy	Population: Ward staff	
Quality: +		Sample size: 16	
		Setting: Inpatient	

Discussion

This review of barriers and facilitators for smoking cessation in secondary mental health services comprises of a large body of evidence. Forty-six primary studies, one critical review, and two discussion pieces were identified. The majority of the studies assessed the barriers for smoking cessation in mental health populations as identified by staff members, with fewer studies reporting the views of patients. Additionally, only one study reported the views of relatives. One recent study in the UK assessed the impact of implementing a tailored tobacco dependence service in mental health settings. The majority of studies were conducted in the US, with few studies from other countries, and only ten studies were identified from the UK setting. The methodological quality of the studies was very variable, with only 12 studies being awarded the highest quality.

Overall the evidence suggests:

- Inpatients' and outpatients' perceive the following are reasons for smoking:
 - To gain autonomy
 - Nicotine addiction
 - Pleasure and enjoyment
 - Relaxation and to calm down
 - Sense of companionship and form of social pastime
 - Self-medication to cope with symptoms of mental illness, with patients' fearing quitting might result in deterioration.
- Patients' perceive cigarettes are used as a mechanism of control in inpatient settings.
- Inpatients' and outpatients' perceive nicotine addiction, lack of motivation, stress, severity of mental health symptoms, smoking in peers, family and staff, are barriers to making a quit attempt. Additionally, outpatients perceive a lack of knowledge regarding which strategies are effective for smoking cessation, and the negative views of staff, are important barriers to making a quit attempt.
- Inpatients' and outpatients' perceive worrying about their physical health, influence of peer, family and social pressures to quit, high cost of cigarettes, are facilitators to quitting smoking, with some outpatients expressing that they would need to experience a negative health effect before making a quit attempt. However, some inpatients' and outpatients' perceive there is little point in quitting as it would not have a direct effect on recovery from their mental illness, improve quality of life or health.
- Mixed beliefs were expressed by inpatients' regarding whether NRT was effective for smoking cessation; and some inpatients' expressed that they would prefer to not take further medications beyond those already taking for their mental illness. Additionally, cost of NRT was a barrier to using NRT in outpatients; however, patients were not aware that NRT

- could be acquired on prescription and so would have been free to those entitled to free prescriptions.
- Outpatients' perceived the offer of behavioural support would be useful during their quit attempt, however, they perceived group behavioural therapy would not be as effective an individual behavioural therapy.
- Outpatients perceived the following to be important facilitators to successfully quitting using behavioural support: being able to dictate how many sessions were received, ability to have support offered in informal and non-clinical setting, receiving support tailored to the needs of patients with mental illness, and involving one or more persons with a history of mental illness who had successfully quit smoking.
- Outpatients' perceived the smoking cessation advisor should be supportive, take a non-judgmental approach to quitting, maintain a positive expectation in the patients' ability to quit, act as an advocate during the quit attempt, and have a good knowledge of mental health problems, and how smoking and quitting can impact on their mental health.
- Inpatients' perceived that an inpatient setting was not a suitable environment for initiating smoking cessation support.
- Outpatients' perceive monetary incentives could be an effective intervention for smoking cessation. Inpatients' and outpatients' perceived they would find it easier if the goal was to cut down rather than quit.
- Staff in general believe that smoking is a patient choice and they perceive benefits to smoking such as patients enjoying smoking, using smoking as a coping mechanism, and as a means of self-medication to control mental illness symptoms. They believe that allowing patients to smoke reduces the likelihood of aggression and violence, thereby ensuring a smoother running of inpatient settings. However staff also perceived cigarettes were used as a form of currency or means of control to achieve compliance and develop a rapport with patients.
- Staff, from inpatient and outpatient settings, have the misconception that patients with mental health conditions are not able to stop smoking; with some staff from inpatient and outpatient settings actively discouraging patients from quitting. However, other staff, from inpatient and outpatient settings, felt that the patients should have their smoking addressed.
- The smoking status of the staff, predominately from inpatient settings, was a barrier to
 providing smoking cessation support, where smokers were more likely to have negative
 views about smoking cessation and reduction. The overt use of tobacco by staff members
 was perceived as a barrier to patients' quitting smoking.
- There were mixed beliefs regarding whether staff thought providing smoking cessation was part of their role, with the majority of staff from inpatient and outpatient settings feeling that it was not part of their role.

- Community based psychiatrists perceived patients had a preoccupation with other health or medical complaints, and thus smoking cessation would not be a priority for patients.
- Staff from inpatient settings perceived quitting smoking would have a detrimental effect on the mental health symptoms of the patient, and mental health professionals were worried about the effect of quitting smoking on the effectiveness of the patients' medication for mental illnesses.
- Staff perceived barriers to quitting in patients are boredom; increased stress; tobacco dependence; a lack of motivation; social isolation; and a lack of alternative activities were barriers to quitting smoking in patients with mental illness.
- Difficulties in engaging with and retaining patients in a tobacco dependence service were sometimes encountered and ascribed to factors relating to motivation and attention.
- Many staff lacked formal training in smoking cessation. Staff felt a lack of confidence in providing smoking cessation support to patients with mental health conditions resulting from a lack of training during their education and whilst in post, with education in behavioural support increasing confidence. Furthermore, staff described wanting more training in smoking cessation.
- Staff, predominately from outpatient settings, perceived the lack of prioritising smoking
 cessation support either in the mental health service or as part of the staff's workload, and
 the lack of setting targets for treating patients, were major barriers to offering stop smoking
 support.
- Staff, from inpatient and outpatient settings, perceived that they are not able to dedicate sufficient time to provide smoking cessation support during their role due to conflicting priorities.
- Staff, from inpatient and outpatient settings, perceived NRT was not effective in mental health populations for smoking cessation. Community based psychiatrists considered the safety of NRT use in adolescents and children with mental health conditions was a major barrier to using NRT for smoking cessation. Compliance with medication regimen, and a worry regarding whether NRT interfered with antipsychotic medications, were barriers to using NRT. Smoking cessation advisors reported staff had concerns regarding the 'harmful effect' and expense to the Trust of NRT
- Staff, predominately from outpatient settings in the US, thought a major barrier to providing smoking cessation support in patients with mental health conditions was the lack of resources and re-imbursement for smoking cessation interventions from the state.
- Staff, predominately from inpatient settings, perceived patients had a lack of information and support relating to smoking cessation support.

- Staff from the US, based on inpatient and outpatient settings, regularly asked the smoking status of patients with mental illness. Staff described routine systems were used to identify patients who smoked predominately from outpatient settings, including consulting the patients' chart; however, a substantial proportion of staff, predominately from outpatient settings, never document the smoking status of patients with mental illness.
- An audit from the UK identified whilst recording of smoking status was mandatory for inpatients, there was no such requirement for community based patients in a large Trust
- Rates of providing smoking cessation advice to patients in inpatient and outpatient settings
 varied considerably between studies; additionally, low rates for follow-up contacts relating
 to smoking cessation for their patients following support were seen in inpatient settings.
- Approximately half of staff from the US from inpatient and outpatient settings referred their
 patients to stop smoking services. However, stop smoking services in the UK never or rarely
 receive referrals from inpatients with mental illnesses. Additionally, the mental health status
 of clients attending stop smoking services in the UK is not known. An audit from the UK
 identified virtually no inpatients were referred to a NHS Stop Smoking Service.
- Staff perceived smoking cessation should be integrated into the inpatient based health care
 plan of the patient, and strong collaborations should be formed between key workers and
 doctors during the inpatient stay, and between inpatient and community teams.
 Additionally, smoking cessation and smoking reduction should be tailored to the needs of
 the inpatients with mental illness, with support being provided through local stop smoking
 services.
- Staff perceived smoking cessation support should be adopted first in practices in which there was a strong interest in smoking cessation.
- Implementing a tailored tobacco dependence service in the UK's largest mental health trust through the development of an integrated smoking care pathway, whilst offering flexible support for smoking cessation and reduction programmes through the use of dedicated staff to provide the service, resulted in a modest service uptake rate overall. However, in the inpatient setting, where smokers can be easily identified due to smoking status recording being mandatory, almost a quarter of all smokers engaged with the service.

None or very few studies were identified which assessed:

- The views, attitudes, and beliefs of household members and relatives of patients with mental illness regarding barriers of, and facilitators for, smoking cessation
- Views, attitudes, and beliefs, regarding barriers of, and facilitators for, using interventions for temporary abstinence
- Whether there were differences in views, attitudes and beliefs by age, gender, socioeconomic status, sexual orientation, disability, religion, and severity of dependence.

The review was conducted whilst adhering to a high methodological quality where a comprehensive and systematic search strategy was used based on searching multiple electronic databases, websites, and reference screening. Additionally, double screening of titles, abstracts and full texts were performed independently, and moderate agreements rates were seen for screening, data extraction and quality assessments. However, the review is not without limitations. Due to tight time constraints, authors of the original studies could not be contacted to provide further information where necessary. Additionally, the evidence from this review is based predominately on a narrative summary rather than using a formal meta-synthesis approach. However, this review highlights the urgent need for further high quality research to be performed to assess the views, attitudes and beliefs of patients, staff members and relatives so that a full assessment can be made regarding whether the acceptability of interventions for smoking cessation and temporary abstinence differ by age, gender, socioeconomic status, sexual orientation, disability, religion, and severity of dependence.

REFERENCES

- 1. Kelly, C. and R. McCreadie, *Cigarette smoking and schizophrenia*. Advances in psychiatric treatment, 2000. **6**: p. 327-331.
- 2. de Leon, J. and F. Diaz, A meta-analysis of worldwide studies demonstrates an association between schizophrenia and tobacco smoking behaviors. Schizophrenia Research, 2005. **76**: p. 135-157.
- 3. Williams, J., D. Ziedonis, F. Abanyie, et al., *Increased nicotine and cotinine levels in smokers with schizophrenia and schizoaffective disorder is not a metabolic effect.* Schizophrenia Research, 2005. **79**: p. 323-335.
- 4. Ziedonis, D., B. Hitsman, J. Beckham, et al., *Tobacco use and cessation in psychiatric disorders: National Institute of Mental Health report.* Nicotine and Tobacco Research, 2008. **10**: p. 1691-1715.
- 5. El-Guebaly, N., J. Cathcart, S. Currie, et al., *Public health and therapeutic aspects of smoking bans in mental health and addiction settings.* Psychiatr Serv, 2002. **53**(12): p. 1617-22.
- 6. Olivier, D., D. Lubman, and R. Fraser, *Tobacco smoking within psychiatric inpatient settings: biopsychosocial perspective.* UKn and New Zealnd Journal of Psychiatry, 2007. **41**: p. 572-580.
- 7. McNeill, A., *Smoking and mental health: a review of the literature.* Smokefree London Programme, 2001.
- 8. Glassman, A.H., *Psychiatry and Cigarettes.* . Arch Gen Psychiatry, 1998. **55**: p. 692-693.
- 9. Lawn, S. and J. Condon, *Psychiatric nurses' ethical stance on cigarette smoking by patients: determinants and dilemmas in their role in supporting cessation.* International Journal of Mental Health Nursing, 2006. **15**: p. 118.
- 10. Lawn, S., Systemic factors that perpetuate smoking among community and institutionalised public mental health service populations. UK: Department of social administration and social work, Faculty of Social Sciences, Flinders University, 2001.
- 11. Ratschen, E., J. Britton, G.A. Doody, et al., *Smoke-free policy in acute mental health wards:* avoiding the pitfalls. Gen Hosp Psychiatry, 2009. **31**(2): p. 131-6.
- 12. Ratschen, E., J. Britton, G.A. Doody, et al., *Tobacco dependence, treatment and smoke-free policies: a survey of mental health professionals' knowledge and attitudes.* Gen Hosp Psychiatry, 2009. **31**(6): p. 576-82.
- 13. Siru, R., G.K. Hulse, and R.J. Tait, *Assessing motivation to quit smoking in people with mental illness: a review.* Addiction, 2009. **104**(5): p. 719-33.
- 14. Williams, J. and J. Foulds, *Successful Tobacco Dependence Treatment in Schizophrenia*. American Journal of Psychiatry, 2007. **164**: p. 222-227.
- 15. Banham, L. and S. Gilbody, *Smoking cessation in severe mental illness: what works?* (Structured abstract). Addiction, 2010. **105**(7): p. 1176-1189.
- 16. Stead, L. and T. Lancaster, *Group behaviour therapy programmes for smoking cessation* Cochrane Database of Systematic Reviews, 2005. **Issue 2**: p. John Wiley & Sons , Ltd Chichester, UK DOI: 10 1002 /14651858 CD001007 pub2.
- 17. Addington, J., *Group treatment for smoking cessation among persons with schizophrenia.* Psychiatric Services (Washington, D.C.), 1998. **49**(7): p. 925-928.
- 18. Williams, J. and D. Ziedonis, *Addressing tobacco among individuals with a mental illness or an addiction*. Addictive Behaviors, 2004. 29: p. 1067-1083.







SMOKING CESSATION IN MENTAL HEALTH SERVICES

Review 5: Barrier and Facilitators of Smoking Cessation Interventions in Mental Health

APPENDICES

PRODUCED BY: UK Centre for Tobacco Control Studies (http://www.ukctcs.org/)

REVIEW TEAM: Dr Jo Leonardi-Bee, UKCTCS, University of Nottingham

Leah Jayes, UKCTCS, University of Nottingham

Alison O'Mara-Eves, EPPI-Centre, Institute of Education, University of

London

Claire Stansfield, EPPI-Centre, Institute of Education, University of

London

Kate Gibson, EPPI-Centre, Institute of Education, University of London

Dr Elena Ratschen, UKCTCS, University of Nottingham

Professor Ann McNeill, UKCTCS, University of Nottingham

DATE: 3 December 2012

VERSION: Draft 3.0

November 2021: NICE guidelines PH45 (June 2013) and PH48 (November 2013) have been updated and replaced by NG209. The recommendations labelled [2013] or [2013, amended 2021] in the updated guideline were based on these evidence reviews. See www.nice.org.uk/guidance/NG209 for all the current recommendations and evidence reviews.

CONTENTS PAGE

Appendix 1a.	Search strategy	4
AMED (Allied	and Complementary Medicine)	4
ASSIA (Applie	ed Social Science Index and Abstracts)	6
British Nursir	ng Index	11
CDC Smoking	g and Health Resource Library database	13
CINAHL (Cum	nulative Index of Nursing and Allied Health Literature)	14
	ntral Register of Controlled Trials, Cochrane Database of Systematic Reviews, Databas Reviews of Effectiveness, Health Technology Assessment databases	
Conference P	Papers Index	21
	Promoting Health Effectiveness Reviews (DoPHER) and Trials Register of Promoting Hos (TRoPHI)	
EMBASE		25
Health Evider	nce Canada	29
HMIC		30
International	Bibliography of Social Sciences	32
Medline, incl	uding Medline in Process	35
PsycINFO		39
Sociological A	Abstracts	43
Social Policy	and Practice	47
	e Citation Index and Conference Proceedings Citation Index, (science, and social scien	
UK Clinical Re	esearch Network Portfolio database	51
Appendix 1b.	Websites search summary	52
Appendix 2.	Inclusion decision questions applied at title and abstract screening stage	53
Appendix 3.	Checklist for screening of full text articles and data extraction forms	56
Checklist for	screening of full text articles	56
Data Extracti	on Forms	57
Appendix 4.	References to included studies	66
Primary stud	ies	66

Review 5: Appendices

Discussion pi	eces
Appendix 5.	Evidence table for included studies
Appendix 6.	Collaborators

APPENDIX 1A. SEARCH STRATEGY

AMED (ALLIED AND COMPLEMENTARY MEDICINE)

Database host: OVID

Database coverage dates: 1985-current

Search date: 3/2/2012 Number of records: 53 Date limits: 1985-2012

- 1 SMOKING CESSATION/ 135
- 3 SMOKING/ 245
- 4 1 OR 3 364
- 5 NEUROTIC DISORDERS/ OR PSYCHOTIC DISORDERS/ OR SCHIZOPHRENIA/ OR DELIRIUM/ OR AMNESIA/ OR ADJUSTMENT DISORDERS/ OR MENTAL DISORDERS/ OR exp PERSONALITY DISORDERS/ OR exp SOMATOFORM DISORDERS/ OR exp EATING DISORDERS/ OR exp DISSOCIATIVE DISORDERS/ OR exp DEMENTIA/ OR exp COGNITION DISORDERS/ OR exp CHILD MENTAL DISORDERS/ OR exp ANXIETY DISORDERS/ OR exp AFFECTIVE DISORDERS/ 16325
- 6 RETT SYNDROME/ 37
- 7 REHABILITATION CENTERS/ 258
- 8 MENTAL HEALTH/ 996
- 9 MENTAL HEALTH SERVICES/ OR COMMUNITY MENTAL HEALTH SERVICES/ 1152
- 10 ALZHEIMERS DISEASE/ 705
- 12 COGNITION DISORDERS/ 1495
- 13 ATTENTION DEFICIT DISORDER WITH HYPERACTIVITY/ 515
- 14 CHILD BEHAVIOR DISORDERS/ 362
- 15 MOTOR SKILLS DISORDERS/ 108
- 16 DYSLEXIA/ 230
- 17 5 OR 6 OR 7 OR 8 OR 9 OR 10 OR 12 OR 13 OR 14 OR 15 OR 16 18234
- 18 (("mentally ill" OR "obsessive compulsive" OR "panic disorder" OR "panic disorders" OR "pervasive developmental" OR "post traumatic" OR "seasonal affective" OR (affective ADJ1 disorder\$) OR (avoidant ADJ1 personalit*) OR (behavio* problem\$) OR (behavio* ADJ1 disorder\$) OR (conversion ADJ1 disorder\$) OR (eating ADJ1 behavio*) OR (eating ADJ1 disorder\$) OR (overactive ADJ1 disorder\$) OR (personality ADJ3 disorder\$) OR agoraphobia OR Alzheimer* OR (anankastic ADJ1 person*) OR (antisocial ADJ1 person*) OR anxiety OR anxious OR (person* ADJ1 asocial) OR Asperger* OR autism OR autistic OR (person* ADJ1 avoidant) OR bipolar* OR (borderline ADJ1 personalit*) OR bulimia OR catatonia OR catatonic OR compulsion* OR (compulsive ADJ1 person*) OR (conversion ADJ1 disorder\$) OR cyclothymia OR delusion* OR (dependent ADJ1 personalit*) OR depersonali?ation OR depression* OR depressive OR dereali?ation OR disintegrative OR (person* ADJ1 dissocial) OR dissociation* OR dissociative OR dysthym* OR fugue OR hallucination* OR hebephreni* OR (person* ADJ1 histrionic))).ti,ab 11528 19 (((histrionic ADJ1 person*) OR hyperkinetic OR hypomania OR hysteria OR mania* OR manic* OR (narcissistic ADJ1 person*) OR (person* ADJ1 narcissistic) OR neurasthenia OR neurosis OR neurot* OR (person* ADJ1 obsessive) OR (obsessive ADJ1 person*) OR oligophreni* OR paranoia OR paranoid OR (person* ADJ1 passive-aggressive) OR (passive-aggressive ADJ1 person*) OR phobia\$ OR phobic OR posttraumatic OR psychiatr* OR psychopath* OR psychos* OR psychot* OR rett OR (rett ADJ2 s) OR retts OR schiz* OR sociopath* OR somati?ation OR somatoform OR (secure ADJ1 unit\$) OR (secure ADJ1 hospital\$) OR amnesi* OR hypomania OR cyclothymia OR dysthymia

- OR dementia OR delirium OR hallucinosis OR delusional OR (mood ADJ2 disorder\$) OR asthenic OR "emotionally labile" OR postencephalitic OR postconcussion* OR (trance ADJ1 disorder\$) OR (possession ADJ1 disorder\$) OR obsessional OR "severe stress" OR (adjustment ADJ1 disorder\$) OR dissociate OR "multiple personality" OR neurasthenia OR (psychological ADJ1 disturbance\$) OR (psychologically ADJ1 disturbed) OR suicid* OR parasuicid*)).ti,ab 12423
- 20 (((self ADJ1 harm*) OR (self ADJ1 injur*) OR comorbid* OR bulimi* OR anorexi* OR neuros* OR OCD OR "psychological stress" OR "psychological distress" OR "mental stress" OR "adjustment disorder\$" OR "mental health" OR "mental healthcare")).ti,ab 5250
- 21 (((anankastic ADJ personalit*) OR "anorexia nervosa" OR (antisocial ADJ personalit*) OR ("attention deficit" ADJ disorder\$) OR "body dysmorphic" OR "conduct disorder" OR "conduct disorders" OR (cyclothymic ADJ personalit*) OR "endogenous depression" OR "folie a deux" OR "mental disorder" OR "mental disorders" OR "mental illnesses" OR "mental problem" OR "mental problems")).ti,ab 1637
- 22 17 OR 18 OR 19 OR 20 OR 21 32825
- 23 ("temporary abstinence" OR (temporar* ADJ1 abstain*) OR (abstain* ADJ1 temporar*) OR (controlled ADJ1 smoking)).ti,ab 0
- 24 ((fading ADJ2 smok*) OR (temporary ADJ2 smok*) OR (cessat* ADJ2 smok*) OR (withdraw* ADJ2 smok*) OR (ceas* ADJ2 smok*) OR (stop* ADJ2 smok*) OR (schedul* ADJ2 smok*) OR (quit ADJ2 smok*) OR (quits ADJ2 smok*) OR (quits ADJ2 smok*) OR (reduc* ADJ2 smok*) OR (abstain* ADJ2 smok*) OR (prevent* ADJ2 smok*) OR (abstinence ADJ2 smok*) OR (restrict* ADJ2 smok*)).ti,ab 247
- 25 ((fading ADJ2 tobacco) OR (temporary ADJ2 tobacco) OR (cessat* ADJ2 tobacco) OR (withdraw* ADJ2 tobacco) OR (ceas* ADJ2 tobacco) OR (stop* ADJ2 tobacco) OR (schedul* ADJ2 tobacco) OR (quit ADJ2 tobacco) OR (quits ADJ2 tobacco) OR (quits ADJ2 tobacco) OR (reduc* ADJ2 tobacco) OR (abstain* ADJ2 tobacco) OR (prevent* ADJ2 tobacco) OR (restrict* ADJ2 tobacco)).ti,ab 17
- 26 ((fading ADJ2 cigarette\$) OR (temporary ADJ2 cigarette\$) OR (cessat* ADJ2 cigarette\$) OR (withdraw* ADJ2 cigarette\$) OR (ceas* ADJ2 cigarette\$) OR (stop* ADJ2 cigarette\$) OR (schedul* ADJ2 cigarette\$) OR (quit ADJ2 cigarette\$) OR (quits ADJ2 cigarette\$) OR (quitt* ADJ2 cigarette\$) OR (reduc* ADJ2 cigarette\$) OR (abstain* ADJ2 cigarette\$) OR (prevent* ADJ2 cigarette\$) OR (abstain* ADJ2 cigarette\$) OR (restrict* ADJ2 cigarette\$) OR (prevent* ADJ2 cigarette\$) OR (abstain* ADJ2 cigarette\$)
- 27 (fading OR temporary OR cessat* OR withdraw* OR ceas* OR stop* OR schedul* OR quit\$ OR quit\$ OR quit\$ OR reduc* OR abstain* OR prevent* OR abstinence OR restrict*).ti,ab 28635
- 28 ("hand-roll" OR handroll* OR "hand-rolls" OR "hand-rolled" OR bidi OR bidis OR beedi OR beedis OR rolie OR rolies OR paan OR gutkha OR snuff OR betel OR cigar OR cigars).ti,ab 28 29 27 AND 28 3
- 30 ("hand-roll" OR handroll* OR "hand-rolls" OR "hand-rolled" OR bidi OR bidis OR beedi OR beedis OR rolie OR rolies OR paan OR gutkha OR snuff OR betel OR cigar* OR smok* OR tobacco).ti,ab 1106
- 31 ("give up" OR "gives up" OR "giving up").ti,ab 750
- 32 30 AND 31 2
- 33 4 OR 23 OR 24 OR 25 OR 26 OR 29 OR 32 449
- 34 22 AND 33 53
- 35 34 [Limit to: Publication Year 1985-Current] 53

ASSIA (APPLIED SOCIAL SCIENCE INDEX AND ABSTRACTS)

Database host: CSA Illumina

Database coverage dates: 1987-current

Search date: 31/1/2012 Number of records: 458 Date limits: 1985-2012

Search guery: (((DE=("tobacco" or "cigarettes" or "cigars" or "snuff" or "ex smokers" or "heavy smoking" or "light smokers" or "moderate smoking" or "occasional smoking" or "smokers" or "smoking" or "tobacco smoke")) and(DE="cessation")) or((TI=("hand-roll" OR handroll* OR "hand-rolls" OR "hand-rolled" OR bidi OR bidis OR beedi OR beedis OR rolie OR rolies OR paan OR gutkha OR snuff OR betel OR cigar OR cigars) OR AB=("hand-roll" OR handroll* OR "hand-rolls" OR "hand-rolled" OR bidi OR bidis OR beedi OR beedis OR rolie OR rolies OR paan OR gutkha OR snuff OR betel OR cigar OR cigars)) and(TI=(fading OR temporary OR (give* up) OR "giving up" OR cessat* OR withdraw* OR ceas* OR stop* OR schedul* OR quit OR quitt* OR quits OR reduc* OR abstain* OR prevent* OR abstinence OR restrict*) OR AB=(fading OR temporary OR (give* up) OR "giving up" OR cessat* OR withdraw* OR ceas* OR stop* OR schedul* OR guit OR guitt* OR guits OR reduc* OR abstain* OR prevent* OR abstinence OR restrict*))) or(TI=(tobacco WITHIN 1 control) OR (smoking WITHIN 1 control) OR (smoking WITHIN 3 services) OR (smoking WITHIN 3 service) OR (anti WITHIN 1 smoking) OR (anti WITHIN 1 tobacco) OR (control WITHIN 1 tobacco) OR (control WITHIN 1 smoking) OR (smoking WITHIN 1 anti) OR (tobacco WITHIN 1 anti) OR AB=(tobacco WITHIN 1 control) OR (smoking WITHIN 1 control) OR (smoking WITHIN 3 services) OR (smoking WITHIN 3 service) OR (anti WITHIN 1 smoking) OR (anti WITHIN 1 tobacco) OR (control WITHIN 1 tobacco) OR (control WITHIN 1 smoking) OR (smoking WITHIN 1 anti) OR (tobacco WITHIN 1 anti)) or(TI=("temporary abstinence") OR (temporar* WITHIN 1 abstain*) OR (abstain* WITHIN 1 temporar*) OR AB=("temporary abstinence") OR (temporar* WITHIN 1 abstain*) OR (abstain* WITHIN 1 temporar*)) or(TI=("controlled smoking") OR AB=("controlled smoking")) or(TI=((fading OR temporary OR (give* up) OR "giving up" OR cessat* OR withdraw* OR ceas* OR stop* OR schedul* OR quit OR quits OR quitt* OR reduc* OR abstain* OR prevent* OR abstinence OR restrict*) WITHIN 2 (smok* OR tobacco OR cigarette*))) or(AB=((fading OR temporary OR (give* up) OR "giving up" OR cessat* OR withdraw* OR ceas* OR stop* OR schedul* OR quit OR quits OR quitt* OR reduc* OR abstain* OR prevent* OR abstinence OR restrict*) WITHIN 2 (smok* OR tobacco OR cigarette*)))) and((((DE=("psychiatric disorders" or "mental health" or "psychiatric nurses" or "psychiatric nursing" or "psychiatric social workers" or "mental illness" or "acrophobia" or "acute stress disorder" or "adjustment disorder" or "affective disorders" or "affective psychoses" or "agoraphobia" or "akathisia" or "alcoholic psychoses" or "alexithymia" or "anhedonia" or "animal phobias" or "anorexia nervosa" or "anthropophobia" or "anxiety disorders" or "asperger s syndrome" or "attachment disorders" or "attention deficit disorder" or "attention deficit hyperactivity disorder" or "autism" or "autistic spectrum disorders" or "behaviour

disorders" or "binge eating" or "bipolar affective disorder" or "bulimia nervosa" or "cacodemonomania" or "capgras syndrome" or "catatonia" or "cenesthopathy" or "character disorders" or "childhood depression" or "childhood disintegrative disorder" or "childhood separation anxiety" or "chronic posttraumatic stress disorder" or "chronic psychiatric disorders" or "chronic schizophrenia" or "claustrophobia" or "combat disorders" or "combat related posttraumatic stress disorder" or "communication disorders" or "community psychiatric nurses" or "community psychiatric nursing" or "compulsive buying" or "compulsive eating" or "compulsive foraging behaviour" or "conduct disorders" or "confusional states" or "conversion disorder" or "coprophagia" or "cotard s syndrome" or "death depression" or "delusional depression" or "delusional disorders" or "demonomania" or "dental phobia" or "depersonalization disorder" or "depression" or "disruptive behaviour disorders" or "dissociative disorders" or "dysmorphophobia" or "dysphagia" or "eating disorders" or "emotional disorders" or "erotophobia" or "folie a deux" or "forensic psychiatric nurses" or "forensic psychiatric nursing" or "fregoli syndrome" or "generalized anxiety disorders" or "head banging" or "heller s syndrome" or "hyperphagia" or "hypomania" or "impulse control disorders" or "infantile autism" or "insanity" or "koro" or "korsakoff's syndrome" or "liaison psychiatric nurses" or "liaison psychiatric nursing" or "litigious delusional disorders" or "mania" or "mass psychogenic illness" or "maternal depression" or "medium security units" or "melancholia" or "military psychiatric hospitals" or "mood incongruent psychoses" or "movement disorders" or "neurasthenia" or "neuroleptic malignant syndrome" or "neuroses" or "neuroticism" or "nocturnal panic disorder" or "obsessive compulsive neuroses" or "oppositional defiant disorder" or "organic mood syndrome" or "panic disorders" or "paranoia" or "paranoid schizophrenia" or "paranoid states" or "paraphrenia" or "parental depression" or "paternal depression" or "personality disorders" or "pervasive developmental disorders" or "phobias" or "pica" or "postabortion syndrome" or "postnatal depression" or "posttraumatic stress disorder" or "private psychiatric hospitals" or "psychiatric clinics" or "psychiatric day centres" or "psychiatric day hospitals" or "psychiatric hospitals" or "psychiatric morbidity" or "psychiatric nurse patient interactions" or "psychiatric services" or "psychiatric social work" or "psychiatric staff nurses" or "psychiatric units" or "psychogenic aspects" or "psychogenic polydipsia" or "psychoses" or "psychotic mood disorders" or "psychoticism" or "puerperal psychosis" or "purging" or "querulous paranoia" or "rapid eating" or "refractory depression" or "restlessness" or "rett syndrome" or "schizoaffective disorder" or "schizophrenia" or "schizophreniform disorder" or "school phobia" or "seasonal affective disorders" or "sectioned patients" or "selective mutism" or "separation anxiety" or "shared paranoid disorder" or "snake phobia" or "social phobia" or "somatoform disorders" or "special hospitals" or "spider phobia" or "stage fright" or "thought disorder" or "transference neuroses" or "travelling psychiatric day hospitals" or "unipolar disorders" or "vascular depression" or "weight phobia")) or (DE=("community mental") health professionals" or "community mental health services" or "managed mental health care" or "mental health" or "mental health care" or "mental

health perspectives" or "mental health professionals" or "mental health promotion" or "mental health services" or "mental illness" or "preventive mental health care" or "primary mental health care" or "student mental health services" or "anxiety" or "anxiety depression" or "childhood depression" or "death depression" or "delusional depression" or "depression" or "neuroticism" or "outpatient commitment" or "phobic anxiety" or "psychiatric services" or "psychiatric units" or "psychological services" or "psychoticism" or "sectioned patients" or "sectioning" or "social anxiety" or "support bed units"))) or(TI=((anankastic WITHIN 1 personalit*) OR "anorexia nervosa" OR (antisocial WITHIN 1 personalit*) OR ("attention deficit" WITHIN 1 disorder*) OR "body dysmorphic" OR "conduct disorder" OR "conduct disorders" OR (cyclothymic WITHIN 1 personalit*) OR "endogenous depression" OR "folie a deux" OR "mental disorder" OR "mental disorders" OR "mental illness" OR "mental illnesses" OR "mental problem" OR "mental problems") OR AB=((anankastic WITHIN 1 personalit*) OR "anorexia nervosa" OR (antisocial WITHIN 1 personalit*) OR ("attention deficit" WITHIN 1 disorder*) OR "body dysmorphic" OR "conduct disorder" OR "conduct disorders" OR (cyclothymic WITHIN 1 personalit*) OR "endogenous depression" OR "folie a deux" OR "mental disorder" OR "mental disorders" OR "mental illness" OR "mental illnesses" OR "mental problem" OR "mental problems")) or(TI=("mentally ill" OR "obsessive compulsive" OR "panic disorder" OR "panic disorders" OR "pervasive developmental" OR "post traumatic" OR "seasonal affective" OR (affective WITHIN 1 disorder*) OR (avoidant WITHIN 1 personalit*) OR (behavio* problem*) OR (behavio* WITHIN 1 disorder*) OR (conversion WITHIN 1 disorder*) OR (eating WITHIN 1 behavio*) OR (eating WITHIN 1 disorder*) OR (overactive WITHIN 1 disorder*) OR (personality WITHIN 3 disorder*) OR agoraphobia OR Alzheimer* OR (anankastic WITHIN 1 person*) OR (antisocial WITHIN 1 person*) OR anxiety OR anxious OR (person* WITHIN 1 asocial) OR Asperger* OR autism OR autistic OR (person* WITHIN 1 avoidant) OR bipolar* OR (borderline WITHIN 1 personalit*) OR bulimia OR catatonia OR catatonic OR compulsion* OR (compulsive WITHIN 1 person*) OR (conversion WITHIN 1 disorder*) OR cyclothymia OR delusion* OR (dependent WITHIN 1 personalit*) OR depersonali?ation OR depression* OR depressive OR dereali?ation OR disintegrative OR (person* WITHIN 1 dissocial) OR dissociation* OR dissociative OR dysthym* OR fugue OR hallucination* OR hebephreni* OR (person* WITHIN 1 histrionic)) OR AB=("mentally ill" OR "obsessive compulsive" OR "panic disorder" OR "panic disorders" OR "pervasive developmental" OR "post traumatic" OR "seasonal affective" OR (affective WITHIN 1 disorder*) OR (avoidant WITHIN 1 personalit*) OR (behavio* problem*) OR (behavio* WITHIN 1 disorder*) OR (conversion WITHIN 1 disorder*) OR (eating WITHIN 1 behavio*) OR (eating WITHIN 1 disorder*) OR (overactive WITHIN 1 disorder*) OR (personality WITHIN 3 disorder*) OR agoraphobia OR Alzheimer* OR (anankastic WITHIN 1 person*) OR (antisocial WITHIN 1 person*) OR anxiety OR anxious OR (person* WITHIN 1 asocial) OR Asperger* OR autism OR autistic OR (person* WITHIN 1 avoidant) OR bipolar* OR (borderline WITHIN 1 personalit*) OR bulimia OR catatonia OR catatonic OR compulsion* OR (compulsive WITHIN 1 person*) OR (conversion WITHIN 1 disorder*) OR cyclothymia OR delusion* OR (dependent WITHIN 1 personalit*) OR depersonali?ation OR depression* OR depressive

OR dereali?ation OR disintegrative OR (person* WITHIN 1 dissocial) OR dissociation* OR dissociative OR dysthym* OR fugue OR hallucination* OR hebephreni* OR (person* WITHIN 1 histrionic))) or(TI=((histrionic WITHIN 1 person*) OR hyperkinetic OR hypomania OR hysteria OR mania* OR manic* OR (narcissistic WITHIN 1 person*) OR (person* WITHIN 1 narcissistic) OR neurasthenia OR neurosis OR neurot* OR (person* WITHIN 1 obsessive) OR (obsessive WITHIN 1 person*) OR oligophreni* OR paranoia OR paranoid OR (person* WITHIN 1 passive-aggressive) OR (passive-aggressive WITHIN 1 person*) OR phobia* OR phobic OR posttraumatic OR psychiatr* OR psychopath* OR psychos* OR psychot* OR rett OR "rett's" OR retts OR schiz* OR sociopath* OR somati?ation OR somatoform OR (secure WITHIN 1 unit) OR (secure WITHIN 1 units) OR (secure WITHIN 1 hospital*) OR amnesi* or hypomania OR cyclothymia or dysthymia or dementia OR delirium OR hallucinosis OR delusional OR (mood WITHIN 2 disorder*) OR asthenic OR "emotionally labile" OR postencephalitic OR postconcussion* OR (trance WITHIN 1 disorder*) OR (possession WITHIN 1 disorder*) OR obsessional OR "severe stress" OR (adjustment WITHIN 1 disorder*) OR dissociate OR "multiple personality" OR neurasthenia OR (psychological WITHIN 1 disturbance*) OR (psychologically WITHIN 1 disturbed) OR suicid* OR parasuicid*) OR AB=((histrionic WITHIN 1 person*) OR hyperkinetic OR hypomania OR hysteria OR mania* OR manic* OR (narcissistic WITHIN 1 person*) OR (person* WITHIN 1 narcissistic) OR neurasthenia OR neurosis OR neurot* OR (person* WITHIN 1 obsessive) OR (obsessive WITHIN 1 person*) OR oligophreni* OR paranoia OR paranoid OR (person* WITHIN 1 passive-aggressive) OR (passive-aggressive WITHIN 1 person*) OR phobia* OR phobic OR posttraumatic OR psychiatr* OR psychopath* OR psychos* OR psychot* OR rett OR "rett's" OR retts OR schiz* OR sociopath* OR somati?ation OR somatoform OR (secure WITHIN 1 unit) OR (secure WITHIN 1 units) OR (secure WITHIN 1 hospital*) OR amnesi* or hypomania OR cyclothymia or dysthymia or dementia OR delirium OR hallucinosis OR delusional OR (mood WITHIN 2 disorder*) OR asthenic OR "emotionally labile" OR postencephalitic OR postconcussion* OR (trance WITHIN 1 disorder*) OR (possession WITHIN 1 disorder*) OR obsessional OR "severe stress" OR (adjustment WITHIN 1 disorder*) OR dissociate OR "multiple personality" OR neurasthenia OR (psychological WITHIN 1 disturbance*) OR (psychologically WITHIN 1 disturbed) OR suicid* OR parasuicid*)) or(TI=((self WITHIN 1 harm*) OR (self WITHIN 1 injur*) OR comorbid* OR bulimi* OR anorexi* OR neuros* OR OCD OR "psychological stress" OR "psychological distress" OR "mental stress" OR "adjustment disorder" OR "adjustment disorders" OR "mental health" OR "mental healthcare") OR AB=((self WITHIN 1 harm*) OR (self WITHIN 1 injur*) OR comorbid* OR bulimi* OR anorexi* OR neuros* OR OCD OR "psychological stress" OR "psychological distress" OR "mental stress" OR "adjustment disorder" OR "adjustment disorders" OR "mental health" OR "mental healthcare"))) or(DE=("rehabilitation units" or "homeless mentally ill men" or "homeless mentally ill people" or "homeless mentally ill women" or "homeless mentally ill young people" or "insane people" or "long term mentally ill people" or "longterm mentally ill people" or "mentally ill boys" or "mentally ill children" or "mentally ill deaf children" or "mentally ill deaf people" or "mentally ill elderly men" or "mentally ill elderly people" or "mentally ill elderly women" or "mentally ill men" or

"mentally ill mothers" or "mentally ill older people" or "mentally ill parents" or "mentally ill people" or "mentally ill women" or "mentally ill young adults" or "mentally ill young children" or "mentally ill young people" or "psychopaths" or "violent mentally ill people")))

BRITISH NURSING INDEX

Database host: OVID

Database coverage dates: 1985-current

Search date: 13/2/2012 Number of records: 127 Date limits: 1985-2012

- 92 ((((histrionic ADJ1 person*) OR hyperkinetic OR hypomania OR hysteria OR mania* OR manic* OR (narcissistic ADJ1 person*) OR (person* ADJ1 narcissistic) OR neurasthenia OR neurosis OR neurot* OR (person* ADJ1 obsessive) OR (obsessive ADJ1 person*) OR oligophreni* OR paranoia OR paranoid OR (person* ADJ1 passive-aggressive) OR (passive-aggressive ADJ1 person*) OR phobia\$ OR phobic OR posttraumatic OR psychiatr* OR psychopath* OR psychos* OR psychot* OR rett OR (rett ADJ2 s) OR retts OR schiz* OR sociopath* OR somati?ation OR somatoform OR (secure ADJ1 unit\$) OR (secure ADJ1 hospital\$) OR amnesi* OR hypomania OR cyclothymia OR dysthymia OR dementia OR delirium OR hallucinosis OR delusional OR (mood ADJ2 disorder\$) OR asthenic OR "emotionally labile" OR postencephalitic OR postconcussion* OR (trance ADJ1 disorder\$) OR (possession ADJ1 disorder\$) OR obsessional OR "severe stress" OR (adjustment ADJ1 disorder\$) OR dissociate OR "multiple personality" OR neurasthenia OR (psychological ADJ1 disturbance\$) OR (psychologically ADJ1 disturbed) OR suicid* OR parasuicid*)).ti,ab 15217
- 93 ((((self ADJ1 harm*) OR (self ADJ1 injur*) OR comorbid* OR bulimi* OR anorexi* OR neuros* OR OCD OR "psychological stress" OR "psychological distress" OR "mental stress" OR "adjustment disorder\$" OR "mental health" OR "mental healthcare" AND))).ti,ab 11002
- 94 ((((anankastic ADJ personalit*) OR "anorexia nervosa" OR (antisocial ADJ personalit*) OR ("attention deficit" ADJ disorder\$) OR "body dysmorphic" OR "conduct disorder" OR "conduct disorders" OR (cyclothymic ADJ personalit*) OR "endogenous depression" OR "folie a deux" OR "mental disorder" OR "mental disorders" OR "mental illnesses" OR "mental problem" OR "mental problems" AND))).ti,ab 1801
- 95 (("mentally ill" OR "obsessive compulsive" OR "panic disorder" OR "panic disorders" OR "pervasive developmental" OR "post traumatic" OR "seasonal affective" OR (affective ADJ1 disorder\$) OR (avoidant ADJ1 personalit*) OR (behavio* ADJ1 problem\$) OR (behavio* ADJ1 disorder\$) OR (conversion ADJ1 disorder\$) OR (eating ADJ1 behavio*) OR (eating ADJ1 disorder\$) OR (overactive ADJ1 disorder\$) OR (personality ADJ3 disorder\$) OR agoraphobia OR Alzheimer* OR (anankastic ADJ1 person*) OR (antisocial ADJ1 person*) OR anxiety OR anxious OR (person* ADJ1 asocial) OR Asperger* OR autism OR autistic OR (person* ADJ1 avoidant) OR bipolar* OR (borderline ADJ1 personalit*) OR bulimia OR catatonia OR catatonic OR compulsion* OR (compulsive ADJ1 person*) OR (conversion ADJ1 disorder\$) OR cyclothymia OR delusion* OR (dependent ADJ1 personalit*) OR depersonali?ation OR depression* OR depressive OR dereali?ation OR disintegrative OR (person* ADJ1 dissocial) OR dissociation* OR dissociative OR dysthym* OR fugue OR hallucination* OR hebephreni* OR (person* ADJ1 histrionic))).ti,ab 9380 96 92 OR 93 OR 94 OR 95 31158
- 99 PSYCHIATRIC DISORDERS/ OR exp AUTISM/ OR exp CHILD PSYCHIATRY/ OR exp DEMENTIA/ OR exp DEPRESSION/ OR exp EATING DISORDERS/ OR exp ELDERLY: MENTAL HEALTH/ OR exp NEUROSES AND PHOBIAS/ OR exp POST-TRAUMATIC STRESS/ OR exp PSYCHOSOMATIC DISORDERS/ OR exp SCHIZOPHRENIA/ OR exp SELF HARM/ OR exp SECURE PSYCHIATRIC HOSPITALS/ 12644
- 100 exp PSYCHIATRIC PATIENTS/ OR exp PSYCHIATRIC NURSING/ OR exp MENTAL HEALTH/ OR exp CHILD PSYCHIATRY/ OR exp ELDERLY: MENTAL HEALTH/ OR exp PSYCHIATRIC NURSING: EDUCATION/ OR exp PSYCHIATRIC PATIENTS/ OR exp MENTAL HEALTH: SERVICES/ OR PSYCHIATRIC REHABILITATION/ OR exp MENTAL HEALTH: COMMUNITY CARE/ OR exp SECURE

PSYCHIATRIC HOSPITALS/ OR exp COMMUNITY PSYCHIATRIC NURSING/ OR exp PSYCHIATRIC SERVICES/ 14154

- 101 96 OR 99 OR 100 33517
- 102 SMOKING/ 2432
- 103 (("temporary abstinence" OR (temporar* ADJ1 abstain*) OR (abstain* ADJ1 temporar*) OR (controlled ADJ1 smoking))).ti,ab 0
- (((fading ADJ2 smok*) OR (temporary ADJ2 smok*) OR (cessat* ADJ2 smok*) OR (withdraw* ADJ2 smok*) OR (ceas* ADJ2 smok*) OR (stop* ADJ2 smok*) OR (schedul* ADJ2 smok*) OR (quit ADJ2 smok*) OR (quits ADJ2 smok*) OR (quitt* ADJ2 smok*) OR (reduc* ADJ2 smok*) OR (abstain* ADJ2 smok*) OR (prevent* ADJ2 smok*) OR (abstinence ADJ2 smok*) OR (restrict* ADJ2 smok*))).ti,ab 1064
- 105 (((fading ADJ2 tobacco) OR (temporary ADJ2 tobacco) OR (cessat* ADJ2 tobacco) OR (withdraw* ADJ2 tobacco) OR (ceas* ADJ2 tobacco) OR (stop* ADJ2 tobacco) OR (schedul* ADJ2 tobacco) OR (quit ADJ2 tobacco) OR (quits ADJ2 tobacco) OR (quitt* ADJ2 tobacco) OR (reduc* ADJ2 tobacco) OR (abstain* ADJ2 tobacco) OR (prevent* ADJ2 tobacco) OR (abstinence ADJ2 tobacco) OR (restrict* ADJ2 tobacco))).ti,ab 60
- 106 (((fading ADJ2 cigarette\$) OR (temporary ADJ2 cigarette\$) OR (cessat* ADJ2 cigarette\$) OR (withdraw* ADJ2 cigarette\$) OR (ceas* ADJ2 cigarette\$) OR (stop* ADJ2 cigarette\$) OR (schedul* ADJ2 cigarette\$) OR (quit ADJ2 cigarette\$) OR (quits ADJ2 cigarette\$) OR (quitt* ADJ2 cigarette\$) OR (reduc* ADJ2 cigarette\$) OR (abstain* ADJ2 cigarette\$) OR (prevent* ADJ2 cigarette\$) OR (abstain* ADJ2 cigarette\$) OR (prevent* ADJ2 cigarette\$) OR (abstain* ADJ2 cigarette\$) OR (abstain* ADJ2 cigarette\$)
- 108 (("hand-roll" OR handroll* OR "hand-rolls" OR "hand-rolled" OR bidi OR bidis OR beedi OR beedis OR rolie OR rolies OR paan OR gutkha OR snuff OR betel OR cigar OR cigars)).ti,ab 14
- 109 ((cigar* OR smok* OR tobacco) AND ("give up" OR "gives up" OR "giving up")).ti,ab 101
- 110 102 OR 103 OR 104 OR 105 OR 106 OR 108 OR 109 2558
- 111 101 AND 110 127

CDC Smoking and Health Resource Library Database

Search date: 8/2/2012 Number of records: 24

Four separate searches undertaken and results scanned results on title, from this potentially relevant items were selected.

Search, using publication year 1985 – 1990:

- 1. psychiatric AND control (keywords)
- 2. psychiatric AND cessation (keywords)
- 3. mental AND cessation (keywords)
- 4. mental AND control (keywords)

CINAHL (CUMULATIVE INDEX OF NURSING AND ALLIED HEALTH LITERATURE)

Database host: OVID

Database coverage dates: 1981-current

Search date: 6/2/2012 Number of records: 1805 Date limits: 1985-2012

- 1 (("mentally ill" OR "obsessive compulsive" OR "panic disorder" OR "panic disorders" OR "pervasive developmental" OR "post traumatic" OR "seasonal affective" OR (affective ADJ1 disorder\$) OR (avoidant ADJ1 personalit*) OR (behavio* problem\$) OR (behavio* ADJ1 disorder\$) OR (conversion ADJ1 disorder\$) OR (eating ADJ1 behavio*) OR (eating ADJ1 disorder\$) OR (overactive ADJ1 disorder\$) OR (personality ADJ3 disorder\$) OR agoraphobia OR Alzheimer* OR (anankastic ADJ1 person*) OR (antisocial ADJ1 person*) OR anxiety OR anxious OR (person* ADJ1 asocial) OR Asperger* OR autism OR autistic OR (person* ADJ1 avoidant) OR bipolar* OR (borderline ADJ1 personalit*) OR bulimia OR catatonia OR catatonic OR compulsion* OR (compulsive ADJ1 person*) OR (conversion ADJ1 disorder\$) OR cyclothymia OR delusion* OR (dependent ADJ1 personalit*) OR depersonali?ation OR depression* OR depressive OR dereali?ation OR disintegrative OR (person* ADJ1 dissocial) OR dissociation* OR dissociative OR dysthym* OR fugue OR hallucination* OR hebephreni* OR (person* ADJ1 histrionic))).ti,ab 2 (((histrionic ADJ1 person*) OR hyperkinetic OR hypomania OR hysteria OR mania* OR manic* OR (narcissistic ADJ1 person*) OR (person* ADJ1 narcissistic) OR neurasthenia OR neurosis OR neurot* OR (person* ADJ1 obsessive) OR (obsessive ADJ1 person*) OR oligophreni* OR paranoia OR paranoid OR (person* ADJ1 passive-aggressive) OR (passive-aggressive ADJ1 person*) OR phobia\$ OR phobic OR posttraumatic OR psychiatr* OR psychopath* OR psychos* OR psychot* OR rett OR (rett ADJ2 s) OR retts OR schiz* OR sociopath* OR somati?ation OR somatoform OR (secure ADJ1 unit\$) OR (secure ADJ1 hospital\$) OR amnesi* OR hypomania OR cyclothymia OR dysthymia OR dementia OR delirium OR hallucinosis OR delusional OR (mood ADJ2 disorder\$) OR asthenic OR "emotionally labile" OR postencephalitic OR postconcussion* OR (trance ADJ1 disorder\$) OR (possession ADJ1 disorder\$) OR obsessional OR "severe stress" OR (adjustment ADJ1 disorder\$) OR dissociate OR "multiple personality" OR neurasthenia OR (psychological ADJ1 disturbance\$) OR (psychologically ADJ1 disturbed) OR suicid* OR parasuicid*)).ti,ab
- 3 (((self ADJ1 harm*) OR (self ADJ1 injur*) OR comorbid* OR bulimi* OR anorexi* OR neuros* OR OCD OR "psychological stress" OR "psychological distress" OR "mental stress" OR "adjustment disorder\$" OR "mental health" OR "mental healthcare")).ti,ab
- 4 (((anankastic ADJ personalit*) OR "anorexia nervosa" OR (antisocial ADJ personalit*) OR ("attention deficit" ADJ disorder\$) OR "body dysmorphic" OR "conduct disorder" OR "conduct disorders" OR (cyclothymic ADJ personalit*) OR "endogenous depression" OR "folie a deux" OR "mental disorder" OR "mental disorders" OR "mental illnesses" OR "mental problem" OR "mental problems")).ti,ab
- 5 ("temporary abstinence" OR (temporar* ADJ1 abstain*) OR (abstain* ADJ1 temporar*) OR (controlled ADJ1 smoking)).ti,ab
- 6 ((fading ADJ2 smok*) OR (temporary ADJ2 smok*) OR (cessat* ADJ2 smok*) OR (withdraw* ADJ2 smok*) OR (ceas* ADJ2 smok*) OR (stop* ADJ2 smok*) OR (schedul* ADJ2 smok*) OR (quit ADJ2 smok*) OR (quits ADJ2 smok*) OR (quits ADJ2 smok*) OR (reduc* ADJ2 smok*) OR (abstain* ADJ2 smok*) OR (prevent* ADJ2 smok*) OR (abstinence ADJ2 smok*) OR (restrict* ADJ2 smok*)).ti,ab
- 7 ((fading ADJ2 tobacco) OR (temporary ADJ2 tobacco) OR (cessat* ADJ2 tobacco) OR (withdraw* ADJ2 tobacco) OR (ceas* ADJ2 tobacco) OR (schedul* ADJ2 tobacco) OR (quit ADJ2 tobacco) OR (quits ADJ2 tobacco) OR (quits ADJ2 tobacco) OR (reduc* ADJ2 tobacco)

- OR (abstain* ADJ2 tobacco) OR (prevent* ADJ2 tobacco) OR (abstinence ADJ2 tobacco) OR (restrict* ADJ2 tobacco)).ti,ab
- 8 ((fading ADJ2 cigarette\$) OR (temporary ADJ2 cigarette\$) OR (cessat* ADJ2 cigarette\$) OR (withdraw* ADJ2 cigarette\$) OR (ceas* ADJ2 cigarette\$) OR (stop* ADJ2 cigarette\$) OR (schedul* ADJ2 cigarette\$) OR (quit ADJ2 cigarette\$) OR (quits ADJ2 cigarette\$) OR (quitt* ADJ2 cigarette\$) OR (reduc* ADJ2 cigarette\$) OR (abstain* ADJ2 cigarette\$) OR (prevent* ADJ2 cigarette\$) OR (abstain* ADJ2 cigarette\$) OR (restrict* ADJ2 cigarette\$)
- 9 (fading OR temporary OR cessat* OR withdraw* OR ceas* OR stop* OR schedul* OR quit\$ OR quit\$ OR quit\$ OR reduc* OR abstain* OR prevent* OR abstinence OR restrict*).ti,ab
- 10 ("hand-roll" OR handroll* OR "hand-rolls" OR "hand-rolled" OR bidi OR bidis OR beedi OR beedis OR rolie OR rolies OR paan OR gutkha OR snuff OR betel OR cigar OR cigars).ti,ab
- 11 9 AND 10
- 12 ("hand-roll" OR handroll* OR "hand-rolls" OR "hand-rolled" OR bidis OR beedi OR beedis OR rolies OR paan OR gutkha OR snuff OR betel OR cigar* OR smok* OR tobacco).ti,ab
- 13 ("give up" OR "gives up" OR "giving up").ti,ab
- 14 12 AND 13
- 15 1 OR 2 OR 3 OR 4
- 16 5 OR 6 OR 7 OR 8 OR 11 OR 14
- 18 SMOKING/PC [PC=Prevention And Control]
- 19 SMOKING CESSATION/ OR SMOKING CESSATION PROGRAMS/
- 20 16 OR 18 OR 19
- 21 SOCIAL WORK, PSYCHIATRIC/ OR EMERGENCY SERVICES, PSYCHIATRIC/ OR COMMUNITY MENTAL HEALTH SERVICES/ OR MENTAL HEALTH SERVICES/
- 22 MENTAL HEALTH/ OR HOSPITALS, PSYCHIATRIC/ OR COMMUNITY MENTAL HEALTH NURSING/
- 23 exp MENTAL HEALTH PERSONNEL/ OR exp PSYCHIATRISTS/
- 24 exp COMMUNITY MENTAL HEALTH SERVICES/ OR exp SOCIAL WORK, PSYCHIATRIC/ OR exp EMERGENCY SERVICES, PSYCHIATRIC/
- 25 MENTALLY ILL OFFENDERS/ OR MENTAL DISORDERS, CHRONIC/
- 26 HOSPITALS, PSYCHIATRIC OR PSYCHIATRIC EMERGENCIES OR PSYCHIATRIC UNITS OR PSYCHIATRIC TECHNICIANS OR exp PSYCHIATRIC PATIENTS
- 27 MENTAL DISORDERS/ OR exp ADJUSTMENT DISORDERS/ OR exp MENTAL DISORDERS DIAGNOSED IN CHILDHOOD/ OR exp NEUROTIC DISORDERS/ OR exp ORGANIC MENTAL DISORDERS/ OR exp PERSONALITY DISORDERS/ OR exp PSYCHOPHYSIOLOGIC DISORDERS/ OR exp PSYCHOTIC DISORDERS/ OR exp PREGNANCY COMPLICATIONS, PSYCHIATRIC/
- 29 ALZHEIMER'S DISEASE/
- 31 exp DYSLEXIA/
- 32 exp DEVELOPMENTAL DISABILITIES/
- 33 AUTISTIC DISORDER/
- 34 NEUROBEHAVIORAL MANIFESTATIONS/ OR exp CONFUSION/ OR exp CATATONIA/ OR exp COMMUNICATIVE DISORDERS/
- 35 CONSCIOUSNESS DISORDERS/ OR exp MEMORY DISORDERS/ OR exp PERCEPTUAL DISORDERS/ OR exp PSYCHOMOTOR DISORDERS
- 37 exp FACTITIOUS DISORDERS/ OR exp MUNCHAUSEN SYNDROME/ OR exp SOMATOFORM DISORDERS/ OR exp NEUROTIC DISORDERS/ OR exp AFFECTIVE DISORDERS/ OR exp ANXIETY DISORDERS/ OR exp DISSOCIATIVE DISORDERS/
- 38 RETT SYNDROME/
- 39 ATTENTION DEFICIT HYPERACTIVITY DISORDER/
- 40 BULIMIA/ OR BULIMIA NERVOSA/ OR exp FEEDING AND EATING DISORDERS OF CHILDHOOD/ OR exp EATING DISORDERS/

- 42 exp CHILD DEVELOPMENT DISORDERS, PERVASIVE/ OR exp COMMUNICATIVE DISORDERS/ OR exp MOTOR SKILLS DISORDERS/ OR exp REACTIVE ATTACHMENT DISORDER/ OR exp SEPARATION ANXIETY/ OR exp DEVELOPMENTAL DISABILITIES/ OR exp ATTENTION DEFICIT HYPERACTIVITY DISORDER/ OR exp MENTAL DISORDERS DIAGNOSED IN CHILDHOOD/
- 43 IMPULSE CONTROL DISORDERS/
- 44 ASTHENIA/
- 45 exp DYSKINESIAS/
- 46 exp STRESS DISORDERS, POST-TRAUMATIC/
- 47 HALLUCINATIONS/ OR exp PSYCHOTIC DISORDERS/
- 48 PANIC DISORDER/
- 49 REHABILITATION CENTERS/
- 50 21 OR 22 OR 23 OR 24 OR 25 OR 26 OR 27 OR 29 OR 31 OR 32 OR 33 OR 34 OR 35 OR 37 OR 38 OR 39 OR 40 OR 42 OR 43 OR 44 OR 45 OR 46 OR 47 OR 48 OR 49
- 51 15 OR 50
- 52 20 AND 51
- 60 exp SUICIDE/ OR exp DELIRIUM, DEMENTIA, AMNESTIC, COGNITIVE DISORDERS/ OR exp HYSTERIA/ OR exp PSYCHOMOTOR DISORDERS/ 50654
- 61 exp SOCIAL BEHAVIOR DISORDERS/
- 62 SOCIAL ANXIETY DISORDERS/
- 63 50 OR 60 OR 61 OR 62
- 64 51 OR 63
- 65 64 AND 20 [Limit to: Publication Year 1985-2012]

COCHRANE CENTRAL REGISTER OF CONTROLLED TRIALS, COCHRANE DATABASE OF SYSTEMATIC REVIEWS, DATABASE OF ABSTRACTS OF REVIEWS OF EFFECTIVENESS, HEALTH TECHNOLOGY ASSESSMENT DATABASES

Database host: Cochrane Library

Search date: 30/1/2012

Number of records: 1009, of which:

- Cochrane Central Register of Controlled Trials, n=938,
- Cochrane Database of Systematic Reviews, n=32
- Database of Abstracts of Reviews of Effectiveness, n=15
- Health Technology Assessment database, n=3

Search strategy:

"hand-roll" OR handroll* OR "hand-rolls" OR "hand-rolled" OR bidi OR bidis OR beedi OR beedis OR rolie OR rolies OR paan OR gutkha OR snuff OR betel OR cigar OR cigars:ti,ab,kw

#2 (fading OR temporary OR (give* up) OR "giving up" OR cessat* OR withdraw* OR ceas* OR stop* OR schedul* OR quit OR quitt* OR quits OR reduc* OR abstain* OR prevent* OR abstinence OR restrict*):ti,ab,kw

#3 (#1 AND #2)

#4 (tobacco NEXT control) OR (smoking NEXT control) OR (smoking NEAR/3 services) OR (smoking NEAR/3 service) OR (anti NEXT smoking) OR (anti NEXT tobacco) OR (control NEXT tobacco) OR (control NEXT smoking) OR (smoking NEXT anti) OR (tobacco NEXT anti):ti,ab,kw

"temporary abstinence" OR (temporar* NEXT abstain*) OR (abstain* NEXT temporar*):ti,ab,kw

#6 (controlled NEXT smoking):ti,ab,kw

#7 ((fading OR temporary OR (give* up) OR "giving up" OR cessat* OR withdraw* OR ceas* OR stop* OR schedul* OR quit OR quits OR quitt* OR reduc* OR abstain* OR prevent* OR abstinence OR restrict*) NEAR/2 (smok* OR tobacco OR cigarette*)) :ti,ab,kw

#8 MeSH descriptor Smoking, this term only

#9 MeSH descriptor Tobacco Use Cessation explode all trees

#10 MeSH descriptor Smoking Cessation explode all trees

#11 (#3 OR #4 OR #5 OR #6 OR #7 OR #8 OR #9 OR #10)

#12 (anankastic NEXT personalit*) OR "anorexia nervosa" OR (antisocial NEXT personalit*) OR ("attention deficit" NEXT disorder) OR "body dysmorphic" OR "conduct disorder" OR (cyclothymic NEXT personalit*) OR "endogenous depression" OR "folie a deux" OR "mental disorder" OR "mental disorders" OR "mental illness" OR "mental illnesses" OR "mental problem" OR "mental problems" OR "mentally ill" OR "obsessive compulsive" OR "panic disorder" OR "panic disorders" OR "pervasive developmental" OR "post traumatic" OR "seasonal affective" OR (affective NEXT disorder) :ti,ab,kw

#13 ((avoidant NEXT personalit*) OR (behavio* problem) OR (behavio* NEXT disorder*) OR (conversion NEXT disorder) OR (eating NEXT behavio*) OR (eating NEXT disorder) OR (overactive NEXT disorder) OR (personality NEAR/3 disorder*) OR agoraphobia OR Alzheimer* OR (person* NEXT anankastic) OR (anankastic NEXT person*) OR (person* NEXT antisocial) OR (antisocial NEXT person*) OR anxiety OR anxiety OR anxious OR (asocial NEXT person*) OR (person* NEXT asocial) OR Asperger* OR autism OR autistic OR (avoidant NEXT person*) OR (person* NEXT avoidant) OR bipolar* OR borderline NEXT personalit* OR bulimia OR catatonia OR catatonic OR compulsion* OR (person* NEXT compulsive) OR (compulsive NEXT person*) OR (conversion NEXT disorder*) OR cyclothymia OR delusion* OR (personalit* NEXT dependent) OR (dependent NEXT personalit*) OR depersonalization OR depersonalisation OR depression* OR depressive OR derealisation OR derealization OR dissociative OR (yerson* NEXT dissocial) OR (dissocial NEXT person*) OR dissociative OR dysthym* OR fugue OR hallucination* OR hebephreni* OR

(person* NEXT histrionic) OR (histrionic NEXT person*) OR hyperkinetic OR hypomania OR hysteria OR mania* OR manic* OR (narcissistic NEXT person*) OR (person* NEXT narcissistic) OR neurasthenia OR neurosis OR neurot* OR (person* NEXT obsessive) OR (obsessive NEXT person*) OR oligophreni* OR paranoia OR paranoid OR (person* NEXT passive-aggressive) OR (passive-aggressive NEXT person*) OR phobia* OR phobic):ti,ab,kw

#14 (posttraumatic OR psychiatr* OR psychopath* OR psychos* OR psychot* OR rett OR rett NEAR/2 s OR retts OR schiz* OR sociopath* OR somatization OR somatisation OR somatoform):ti,ab,kw

#15 (secure unit*) OR (secure hospital*):ti,ab,kw

#16 (amnesi* or hypomania OR cyclothymia or dysthymia or dementia OR delirium OR hallucinosis OR delusional OR (mood NEAR/2 disorder) OR asthenic OR "emotionally labile" OR postencephalitic OR postconcussion* OR (trance NEXT disorder) OR (possession NEXT disorder) OR obsessional OR "severe stress" OR (adjustment NEXT disorder) OR dissociate OR "multiple personality" OR neurasthenia OR (psychological NEXT disturbance) OR (psychologically NEXT disturbed) OR suicid* OR parasuicid* OR (self NEXT harm*) OR (self NEXT injur*) OR comorbid* OR bulimi* OR anorexi* OR neuros* OR OCD OR "psychological stress" OR "psychological distress" OR "mental stress" OR "adjustment disorder" OR "adjustment disorders") :ti,ab,kw

- #17 "mental health" OR "mental healthcare":ti,ab,kw
- #18 MeSH descriptor Mental Health Services, this term only
- #19 MeSH descriptor Community Mental Health Services, this term only
- #20 MeSH descriptor Emergency Services, Psychiatric, this term only
- #21 MeSH descriptor Social Work, Psychiatric explode all trees
- #22 MeSH descriptor Mentally III Persons, this term only
- #23 MeSH descriptor Psychiatric Department, Hospital, this term only
- #24 MeSH descriptor Hospitals, Psychiatric, this term only
- #25 MeSH descriptor Psychiatric Nursing, this term only
- #26 MeSH descriptor Mental Health, this term only
- #27 MeSH descriptor Rehabilitation Centers, this term only
- #28 MeSH descriptor Adjustment Disorders, this term only
- #29 MeSH descriptor Amnesia explode all trees
- #30 MeSH descriptor Attention Deficit and Disruptive Behavior Disorders explode all trees
- #31 MeSH descriptor Binge-Eating Disorder, this term only
- #32 MeSH descriptor Capgras Syndrome, this term only
- #33 MeSH descriptor Child Development Disorders, Pervasive explode all trees
- #34 MeSH descriptor Cognition Disorders explode all trees
- #35 MeSH descriptor Communication Disorders explode all trees
- #36 MeSH descriptor Coprophagia explode all trees
- #37 MeSH descriptor Delirium explode all trees
- #38 MeSH descriptor Dementia explode all trees
- #39 MeSH descriptor Depressive Disorder explode all trees
- #40 MeSH descriptor Developmental Disabilities, this term only
- #41 MeSH descriptor Dyslexia, Acquired explode all trees
- #42 MeSH descriptor Factitious Disorders, this term only
- #43 MeSH descriptor Feeding and Eating Disorders of Childhood explode all trees
- #44 MeSH descriptor Impulse Control Disorders, this term only
- #45 MeSH descriptor Mental Disorders Diagnosed in Childhood, this term only
- #46 MeSH descriptor Motor Skills Disorders, this term only
- #47 MeSH descriptor Munchausen Syndrome, this term only
- #48 MeSH descriptor Neurocirculatory Asthenia, this term only
- #49 MeSH descriptor Obsessive-Compulsive Disorder explode all trees
- #50 MeSH descriptor Pica explode all trees

#98

#51 MeSH descriptor Psychotic Disorders explode all trees #52 MeSH descriptor Schizophrenia and Disorders with Psychotic Features, this term only #53 MeSH descriptor Schizophrenia explode all trees #54 MeSH descriptor Stereotypic Movement Disorder, this term only #55 MeSH descriptor Stress Disorders, Traumatic explode all trees #56 MeSH descriptor Affective Disorders, Psychotic explode all trees #57 MeSH descriptor Anxiety Disorders explode all trees MeSH descriptor Anorexia Nervosa, this term only #58 MeSH descriptor Bulimia Nervosa, this term only #59 #60 MeSH descriptor Bulimia, this term only #61 MeSH descriptor Anxiety, this term only #62 MeSH descriptor Personality Disorders explode all trees MeSH descriptor Alzheimer Disease, this term only #63 #64 MeSH descriptor Attention Deficit Disorder with Hyperactivity explode all trees #65 MeSH descriptor Body Dysmorphic Disorders explode all trees #66 MeSH descriptor Catatonia, this term only MeSH descriptor Child Behavior Disorders, this term only #67 #68 MeSH descriptor Compulsive Behavior, this term only #69 MeSH descriptor Cyclothymic Disorder, this term only #70 MeSH descriptor Delirium, Dementia, Amnestic, Cognitive Disorders explode all trees #71 MeSH descriptor Dementia explode all trees MeSH descriptor Dependency (Psychology), this term only #72 #73 MeSH descriptor Depersonalization, this term only #74 MeSH descriptor Depression, this term only MeSH descriptor Depressive Disorder, Major, this term only #75 #76 MeSH descriptor Dysthymic Disorder, this term only #77 MeSH descriptor Dissociative Disorders explode all trees #78 MeSH descriptor Eating Disorders, this term only MeSH descriptor Feeding Behavior, this term only #79 #80 MeSH descriptor Hallucinations, this term only #81 MeSH descriptor Hysteria, this term only #82 MeSH descriptor Mental Disorders, this term only #83 MeSH descriptor Mood Disorders, this term only MeSH descriptor Personality Disorders, this term only #84 #85 MeSH descriptor Neurotic Disorders, this term only #86 MeSH descriptor Obsessive Behavior, this term only #87 MeSH descriptor Obsessive-Compulsive Disorder, this term only #88 MeSH descriptor Panic, this term only #89 MeSH descriptor Paranoid Disorders explode all trees #90 MeSH descriptor Psychiatry explode all trees #91 MeSH descriptor Psychophysiologic Disorders, this term only #92 MeSH descriptor Psychotic Disorders, this term only MeSH descriptor Rett Syndrome, this term only #93 #94 MeSH descriptor Schizophrenia, Childhood, this term only #95 MeSH descriptor Shared Paranoid Disorder, this term only #96 MeSH descriptor Social Behavior Disorders, this term only #97 MeSH descriptor Somatoform Disorders, this term only

OR #24 OR #25 OR #26 OR #27 OR #28 OR #29 OR

(#12 OR #13 OR #14 OR #15 OR #16 OR #17 OR #18 OR #19 OR #20 OR #21 OR #22 OR #23

#30 OR #31 OR #32 OR #33 OR #34 OR #35 OR #36 OR #37 OR #38 OR #39 OR #40 OR #41 OR #42 OR #43 OR #44 OR #45 OR #46 OR #47 OR #48 OR

#49 OR #50 OR #51 OR #52 OR #53 OR #54 OR #55 OR #56 OR #57 OR #58 OR #59 OR #60 OR #61 OR #62 OR #63 OR #64 OR #65 OR #66 OR #67 OR

#68 OR #69 OR #70 OR #71 OR #72 OR #73 OR #74 OR #75 OR #76 OR #77 OR #78 OR #79 OR #80 OR #81 OR #82 OR #83 OR #84 OR #85 OR #86 OR

#87 OR #88 OR #89 OR #90 OR #91 OR #92 OR #93 OR #94 OR #95 OR #96 OR #97)

#99 (#11 AND #98)

#100 (#99), from 1985 to 2012

CONFERENCE PAPERS INDEX

Database host: CSA Illumina

Database coverage dates: 1982-current

Search date: 31/1/2012 Number of records: 83 Date limits: 2008-2012

Database: Conference Papers Index

Query: (((TI=((anankastic WITHIN 1 personalit*) OR "anorexia nervosa" OR (antisocial WITHIN 1 personalit*) OR ("attention deficit" WITHIN 1 disorder*) OR "body dysmorphic" OR "conduct disorder" OR "conduct disorders" OR (cyclothymic WITHIN 1 personalit*) OR "endogenous depression" OR "folie a deux" OR "mental disorder" OR "mental disorders" OR "mental illness" OR "mental illnesses" OR "mental problem" OR "mental problems") OR AB=((anankastic WITHIN 1 personalit*) OR "anorexia nervosa" OR (antisocial WITHIN 1 personalit*) OR ("attention deficit" WITHIN 1 disorder*) OR "body dysmorphic" OR "conduct disorder" OR "conduct disorders" OR (cyclothymic WITHIN 1 personalit*) OR "endogenous depression" OR "folie a deux" OR "mental disorder" OR "mental disorders" OR "mental illness" OR "mental illnesses" OR "mental problem" OR "mental problems")) or(TI=((histrionic WITHIN 1 person*) OR hyperkinetic OR hypomania OR hysteria OR mania* OR manic* OR (narcissistic WITHIN 1 person*) OR (person* WITHIN 1 narcissistic) OR neurasthenia OR neurosis OR neurot* OR (person* WITHIN 1 obsessive) OR (obsessive WITHIN 1 person*) OR oligophreni* OR paranoia OR paranoid OR (person* WITHIN 1 passive-aggressive) OR (passive-aggressive WITHIN 1 person*) OR phobia* OR phobic OR posttraumatic OR psychiatr* OR psychopath* OR psychos* OR psychot* OR rett OR "rett's" OR retts OR schiz* OR sociopath* OR somati?ation OR somatoform OR (secure WITHIN 1 unit) OR (secure WITHIN 1 units) OR (secure WITHIN 1 hospital*) OR amnesi* or hypomania OR cyclothymia or dysthymia or dementia OR delirium OR hallucinosis OR delusional OR (mood WITHIN 2 disorder*) OR asthenic OR "emotionally labile" OR postencephalitic OR postconcussion* OR (trance WITHIN 1 disorder*) OR (possession WITHIN 1 disorder*) OR obsessional OR "severe stress" OR (adjustment WITHIN 1 disorder*) OR dissociate OR "multiple personality" OR neurasthenia OR (psychological WITHIN 1 disturbance*) OR (psychologically WITHIN 1 disturbed) OR suicid* OR parasuicid*) OR AB=((histrionic WITHIN 1 person*) OR hyperkinetic OR hypomania OR hysteria OR mania* OR manic* OR (narcissistic WITHIN 1 person*) OR (person* WITHIN 1 narcissistic) OR neurasthenia OR neurosis OR neurot* OR (person* WITHIN 1 obsessive) OR (obsessive WITHIN 1 person*) OR oligophreni* OR paranoia OR paranoid OR (person* WITHIN 1 passive-aggressive) OR (passive-aggressive WITHIN 1 person*) OR phobia* OR phobic OR posttraumatic OR psychiatr* OR psychopath* OR psychos* OR psychot* OR rett OR "rett's" OR retts OR schiz* OR sociopath* OR somati?ation OR somatoform OR (secure WITHIN 1 unit) OR (secure WITHIN 1 units) OR (secure WITHIN 1 hospital*) OR amnesi* or hypomania OR cyclothymia or dysthymia or dementia OR delirium OR hallucinosis OR delusional OR (mood WITHIN 2 disorder*) OR asthenic OR "emotionally

labile" OR postencephalitic OR postconcussion* OR (trance WITHIN 1 disorder*) OR (possession WITHIN 1 disorder*) OR obsessional OR "severe stress" OR (adjustment WITHIN 1 disorder*) OR dissociate OR "multiple personality" OR neurasthenia OR (psychological WITHIN 1 disturbance*) OR (psychologically WITHIN 1 disturbed) OR suicid* OR parasuicid*)) or(TI=((self WITHIN 1 harm*) OR (self WITHIN 1 injur*) OR comorbid* OR bulimi* OR anorexi* OR neuros* OR OCD OR "psychological stress" OR "psychological distress" OR "mental stress" OR "adjustment disorder" OR "adjustment disorders" OR "mental health" OR "mental healthcare") OR AB=((self WITHIN 1 harm*) OR (self WITHIN 1 injur*) OR comorbid* OR bulimi* OR anorexi* OR neuros* OR OCD OR "psychological stress" OR "psychological distress" OR "mental stress" OR "adjustment disorder" OR "adjustment disorders" OR "mental health" OR "mental healthcare")) or(TI=("mentally ill" OR "obsessive compulsive" OR "panic disorder" OR "panic disorders" OR "pervasive developmental" OR "post traumatic" OR "seasonal affective" OR (affective WITHIN 1 disorder*) OR (avoidant WITHIN 1 personalit*) OR (behavio* problem*) OR (behavio* WITHIN 1 disorder*) OR (conversion WITHIN 1 disorder*) OR (eating WITHIN 1 behavio*) OR (eating WITHIN 1 disorder*) OR (overactive WITHIN 1 disorder*) OR (personality WITHIN 3 disorder*) OR agoraphobia OR Alzheimer* OR (anankastic WITHIN 1 person*) OR (antisocial WITHIN 1 person*) OR anxiety OR anxious OR (person* WITHIN 1 asocial) OR Asperger* OR autism OR autistic OR (person* WITHIN 1 avoidant) OR bipolar* OR (borderline WITHIN 1 personalit*) OR bulimia OR catatonia OR catatonic OR compulsion* OR (compulsive WITHIN 1 person*) OR (conversion WITHIN 1 disorder*) OR cyclothymia OR delusion* OR (dependent WITHIN 1 personalit*) OR depersonali?ation OR depression* OR depressive OR dereali?ation OR disintegrative OR (person* WITHIN 1 dissocial) OR dissociation* OR dissociative OR dysthym* OR fugue OR hallucination* OR hebephreni* OR (person* WITHIN 1 histrionic)) OR AB=("mentally ill" OR "obsessive compulsive" OR "panic disorder" OR "panic disorders" OR "pervasive developmental" OR "post traumatic" OR "seasonal affective" OR (affective WITHIN 1 disorder*) OR (avoidant WITHIN 1 personalit*) OR (behavio* problem*) OR (behavio* WITHIN 1 disorder*) OR (conversion WITHIN 1 disorder*) OR (eating WITHIN 1 behavio*) OR (eating WITHIN 1 disorder*) OR (overactive WITHIN 1 disorder*) OR (personality WITHIN 3 disorder*) OR agoraphobia OR Alzheimer* OR (anankastic WITHIN 1 person*) OR (antisocial WITHIN 1 person*) OR anxiety OR anxious OR (person* WITHIN 1 asocial) OR Asperger* OR autism OR autistic OR (person* WITHIN 1 avoidant) OR bipolar* OR (borderline WITHIN 1 personalit*) OR bulimia OR catatonia OR catatonic OR compulsion* OR (compulsive WITHIN 1 person*) OR (conversion WITHIN 1 disorder*) OR cyclothymia OR delusion* OR (dependent WITHIN 1 personalit*) OR depersonali?ation OR depression* OR depressive OR dereali?ation OR disintegrative OR (person* WITHIN 1 dissocial) OR dissociation* OR dissociative OR dysthym* OR fugue OR hallucination* OR hebephreni* OR (person* WITHIN 1 histrionic)))) OR (KW=(psychosis or depression) or DE=(anxiety or (mental disorders) or schizophrenia or bipolar or depression))) AND ((DE=smoking or "tobacco smoking" OR "cigarettes" OR "cigarette smoking") OR (((TI=("hand-roll" OR handroll* OR "hand-rolls" OR "hand-rolled" OR bidi OR bidis OR beedi OR beedis OR rolie OR rolies OR paan OR gutkha OR snuff OR betel OR cigar OR cigars)

OR AB=("hand-roll" OR handroll* OR "hand-rolls" OR "hand-rolled" OR bidi OR bidis OR beedi OR beedis OR rolie OR rolies OR paan OR gutkha OR snuff OR betel OR cigar OR cigars)) and(TI=(fading OR temporary OR (give* up) OR "giving up" OR cessat* OR withdraw* OR ceas* OR stop* OR schedul* OR quit OR quitt* OR quits OR reduc* OR abstain* OR prevent* OR abstinence OR restrict*) OR AB=(fading OR temporary OR (give* up) OR "giving up" OR cessat* OR withdraw* OR ceas* OR stop* OR schedul* OR guit OR guitt* OR quits OR reduc* OR abstain* OR prevent* OR abstinence OR restrict*))) or(TI=(tobacco WITHIN 1 control) OR (smoking WITHIN 1 control) OR (smoking WITHIN 3 services) OR (smoking WITHIN 3 service) OR (anti WITHIN 1 smoking) OR (anti WITHIN 1 tobacco) OR (control WITHIN 1 tobacco) OR (control WITHIN 1 smoking) OR (smoking WITHIN 1 anti) OR (tobacco WITHIN 1 anti) OR AB=(tobacco WITHIN 1 control) OR (smoking WITHIN 1 control) OR (smoking WITHIN 3 services) OR (smoking WITHIN 3 service) OR (anti WITHIN 1 smoking) OR (anti WITHIN 1 tobacco) OR (control WITHIN 1 tobacco) OR (control WITHIN 1 smoking) OR (smoking WITHIN 1 anti) OR (tobacco WITHIN 1 anti)) or(TI=("temporary abstinence") OR (temporar* WITHIN 1 abstain*) OR (abstain* WITHIN 1 temporar*) OR AB=("temporary abstinence") OR (temporar* WITHIN 1 abstain*) OR (abstain* WITHIN 1 temporar*)) or(TI=("controlled smoking") OR AB=("controlled smoking")) or(TI=((fading OR temporary OR (give* up) OR "giving up" OR cessat* OR withdraw* OR ceas* OR stop* OR schedul* OR quit OR quits OR quitt* OR reduc* OR abstain* OR prevent* OR abstinence OR restrict*) WITHIN 2 (smok* OR tobacco OR cigarette*))) or(AB=((fading OR temporary OR (give* up) OR "giving up" OR cessat* OR withdraw* OR ceas* OR stop* OR schedul* OR guit OR guits OR quitt* OR reduc* OR abstain* OR prevent* OR abstinence OR restrict*) WITHIN 2 (smok* OR tobacco OR cigarette*)))))

DATABASE OF PROMOTING HEALTH EFFECTIVENESS REVIEWS (DOPHER) AND TRIALS REGISTER OF PROMOTING HEALTH INTERVENTIONS (TROPHI)

Search date: 3/2/2012

Number of records: (59 DoPHER, 89 TRoPHI)

Search strategy:

- 1 Focus of the report: mental health 2 Focus of the report: eating disorder
- 3 Focus of the report: Suicide
- 4 Freetext (item record) "mental health*"
- 5 Freetext (item record) "psychiatr*"
- 6 Freetext (item record) "depressi*"
- 7 Freetext (item record) "disorder*"
- 8 Freetext (item record) "personalit*"
- 9 Freetext (item record) "schizo*"
- 10 Freetext (item record) "suicid*"
- 11 Freetext (item record) "comorbid*"
- 12 Freetext (item record) "mental*"
- 13 Freetext (item record) "anorex*"
- 14 Freetext (item record) "bulimi*"
- 15 Freetext (item record) "obessive*"
- 16 Freetext (item record) "compulsiv*"
- 17 1 OR 2 OR 3 OR 4 OR 5 OR 6 OR 7 OR 8 OR 9 OR 10 OR 12 OR 13 OR 14 OR 15 OR 16
- 18 Focus of the report: tobacco
- 19 Freetext (item record) "tobacco*"
- 20 Freetext (item record) "smoking"
- 21 Freetext (item record) "cigar*"
- 22 18 OR 19 OR 20 OR 21
- 23 17 AND 22

EMBASE

Database host: OVID

Database coverage dates: 1980-current

Search date: 9/2/2012 Number of records: 5989 Date limits: 1985-2012

- 2 (((histrionic ADJ1 person*) OR hyperkinetic OR hypomania OR hysteria OR mania* OR manic* OR (narcissistic ADJ1 person*) OR (person* ADJ1 narcissistic) OR neurasthenia OR neurosis OR neurot* OR (person* ADJ1 obsessive) OR (obsessive ADJ1 person*) OR oligophreni* OR paranoia OR paranoid OR (person* ADJ1 passive-aggressive) OR (passive-aggressive ADJ1 person*) OR phobia\$ OR phobic OR posttraumatic OR psychiatr* OR psychopath* OR psychos* OR psychot* OR rett OR (rett ADJ2 s) OR retts OR schiz* OR sociopath* OR somati?ation OR somatoform OR (secure ADJ1 unit\$) OR (secure ADJ1 hospital\$) OR amnesi* OR hypomania OR cyclothymia OR dysthymia OR dementia OR delirium OR hallucinosis OR delusional OR (mood ADJ2 disorder\$) OR asthenic OR "emotionally labile" OR postencephalitic OR postconcussion* OR (trance ADJ1 disorder\$) OR (possession ADJ1 disorder\$) OR obsessional OR "severe stress" OR (adjustment ADJ1 disorder\$) OR dissociate OR "multiple personality" OR neurasthenia OR (psychological ADJ1 disturbance\$) OR (psychologically ADJ1 disturbed) OR suicid* OR parasuicid*)).ti,ab 756398
- 3 (((self ADJ1 harm*) OR (self ADJ1 injur*) OR comorbid* OR bulimi* OR anorexi* OR neuros* OR OCD OR "psychological stress" OR "psychological distress" OR "mental stress" OR "adjustment disorder\$" OR "mental health" OR "mental healthcare")).ti,ab 286348
- 4 (((anankastic ADJ personalit*) OR "anorexia nervosa" OR (antisocial ADJ personalit*) OR ("attention deficit" ADJ disorder\$) OR "body dysmorphic" OR "conduct disorder" OR "conduct disorders" OR (cyclothymic ADJ personalit*) OR "endogenous depression" OR "folie a deux" OR "mental disorder" OR "mental disorders" OR "mental illnesses" OR "mental illnesses" OR "mental problem" OR "mental problems")).ti,ab 57941
- 5 ("temporary abstinence" OR (temporar* ADJ1 abstain*) OR (abstain* ADJ1 temporar*) OR (controlled ADJ1 smoking)).ti,ab 139
- 6 ((fading ADJ2 smok*) OR (temporary ADJ2 smok*) OR (cessat* ADJ2 smok*) OR (withdraw* ADJ2 smok*) OR (ceas* ADJ2 smok*) OR (stop* ADJ2 smok*) OR (schedul* ADJ2 smok*) OR (quit ADJ2 smok*) OR (quits ADJ2 smok*) OR (quitt* ADJ2 smok*) OR (reduc* ADJ2 smok*) OR (abstain* ADJ2 smok*) OR (prevent* ADJ2 smok*) OR (abstinence ADJ2 smok*) OR (restrict* ADJ2 smok*)).ti,ab 26275
- 7 ((fading ADJ2 tobacco) OR (temporary ADJ2 tobacco) OR (cessat* ADJ2 tobacco) OR (withdraw* ADJ2 tobacco) OR (ceas* ADJ2 tobacco) OR (stop* ADJ2 tobacco) OR (schedul* ADJ2 tobacco) OR (quit ADJ2 tobacco) OR (quits ADJ2 tobacco) OR (quitt* ADJ2 tobacco) OR (reduc* ADJ2 tobacco) OR (abstain* ADJ2 tobacco) OR (prevent* ADJ2 tobacco) OR (restrict* ADJ2 tobacco)).ti,ab 3874
- 8 ((fading ADJ2 cigarette\$) OR (temporary ADJ2 cigarette\$) OR (cessat* ADJ2 cigarette\$) OR (withdraw* ADJ2 cigarette\$) OR (ceas* ADJ2 cigarette\$) OR (stop* ADJ2 cigarette\$) OR (schedul* ADJ2 cigarette\$) OR (quit ADJ2 cigarette\$) OR (quits ADJ2 cigarette\$) OR (quitt* ADJ2 cigarette\$) OR (reduc* ADJ2 cigarette\$) OR (abstain* ADJ2 cigarette\$) OR (prevent* ADJ2 cigarette\$) OR (abstain* ADJ2 cigarette\$) OR (prevent* ADJ2 cigarette\$) OR (abstain* ADJ2 cigarette\$) OR (abstain* ADJ2 cigarette\$)
- 9 (fading OR temporary OR cessat* OR withdraw* OR ceas* OR stop* OR schedul* OR quit\$ OR quit\$ OR quit\$ OR reduc* OR abstain* OR prevent* OR abstinence OR restrict*).ti,ab 3423659
 10 ("hand-roll" OR handroll* OR "hand-rolls" OR "hand-rolled" OR bidi OR bidis OR beedi OR beedis OR rolie OR rolies OR paan OR gutkha OR snuff OR betel OR cigar OR cigars).ti,ab 3349
 11 9 AND 10 966

- 12 ("hand-roll" OR handroll* OR "hand-rolls" OR "hand-rolled" OR bidi OR bidis OR beedi OR beedis OR rolie OR rolies OR paan OR gutkha OR snuff OR betel OR cigar* OR smok* OR tobacco).ti,ab 223256
- 13 ("give up" OR "gives up" OR "giving up").ti,ab 2603
- 14 12 AND 13 743
- 15 SMOKING CESSATION/ OR SMOKING CESSATION PROGRAM/ 30596
- 16 SMOKING/pc 6748
- 17 TOBACCO DEPENDENCE/pc [pc=Prevention] 1105
- 18 PSYCHOGERIATRIC NURSING/ OR COMMUNITY PSYCHIATRIC NURSING/ OR PSYCHIATRIC NURSING/ 13716
- 19 PSYCHIATRIC DEPARTMENT/ OR PSYCHIATRIC DEPARTMENT, HOSPITAL/ 5358
- 20 MENTAL HEALTH CARE/ OR MENTAL HEALTH SERVICE/ OR exp MENTAL HOSPITAL [+NT]/ OR exp PSYCHIATRIC NURSING [+NT]/ 82551
- 21 COMMUNITY MENTAL HEALTH/ OR MENTAL HEALTH/ 56365
- 22 SUICIDE/ 35148
- 23 DISORDERS OF HIGHER CEREBRAL FUNCTION/ OR ALIEN HAND SYNDROME/ OR APRAXIA/ OR ATTENTION DISTURBANCE/ OR CATALEPSY/ OR COGNITIVE DEFECT/ OR DEVELOPMENTAL COORDINATION DISORDER/ OR DISORIENTATION/ OR DYSPRAXIA/ OR MILD COGNITIVE IMPAIRMENT/ OR exp AGNOSIA [+NT]/ OR exp CONFUSION [+NT]/ OR exp DELIRIUM [+NT]/ OR exp EMOTIONAL INCONTINENCE [+NT]/ OR exp MEMORY DISORDER [+NT]/ 145045
- 24 exp SOCIAL PHOBIA/ OR exp ANXIETY/ OR exp ANXIETY NEUROSIS/ 101762
- 25 HYSTERIA/ 5169
- 26 DAY HOSPITAL/ OR HALFWAY HOUSE/ OR MENTAL HOSPITAL/ OR MENTAL HEALTH CARE/ 39103
- 27 POSTTRAUMATIC STRESS DISORDER/ OR exp ANXIETY DISORDER/ 116510
- 28 PSYCHOSOMATIC DISORDER/ OR exp SOMATOFORM DISORDER/ OR exp BODY DYSMORPHIC DISORDER/ OR exp CARDIAC ANXIETY/ OR exp CONVERSION DISORDER/ OR exp DELUSIONAL PARASITOSIS/ OR exp DELUSIONAL PREGNANCY/ OR exp MASKED DEPRESSION/ OR exp PSYCHOGENIC PAIN/ OR exp SOMATIC DELUSION/ OR exp SOMATIZATION/ 27684
- 29 exp PARANOIA/ OR exp DELUSION/ OR exp PARANOID PSYCHOSIS/ 21153
- 30 exp SCHIZOPHRENIA/ OR exp SCHIZOAFFECTIVE PSYCHOSIS/ OR exp OBSESSIVE COMPULSIVE DISORDER/ OR exp PSYCHOSIS/ OR exp SCHIZOIDISM/ OR exp BIPOLAR DISORDER/ OR exp OBSESSION/ 218394
- 31 exp RETT SYNDROME/ OR exp AUTISM/ OR exp DEMENTIA/ 204375
- 32 HYPERVENTILATION SYNDROME/ OR PSYCHOSOCIAL WITHDRAWAL/ OR PSYCHOSOMATIC DISORDER/ OR exp FACTITIOUS DISEASE [+NT]/ 18894
- 33 MENTAL STRESS/ 49283
- 34 NEURASTHENIA/ 1486
- 35 exp PERSONALITY DISORDER/ 39808
- 36 exp NARCISSISM/ OR exp DEPRESSION/ 259332
- 37 exp DISSOCIATIVE FUGUE/ OR exp DISSOCIATIVE DISORDER/ OR exp DISSOCIATIVE AMNESIA/ 5118
- 38 exp DEPERSONALIZATION/ 2143
- 39 exp PSYCHIATRY/ 85817
- 40 exp DELUSION/ 16488
- 41 exp CYCLOTHYMIA/ OR exp BIPOLAR DISORDER/ OR exp DYSTHYMIA/ OR exp BIPOLAR II DISORDER/ OR exp MAJOR DEPRESSION/ 60125
- 42 exp CATATONIA/ 2732
- 43 exp EATING DISORDER/ OR exp APPETITE DISORDER/ OR exp BULIMIA/ 66605
- 44 exp ATTENTION DEFICIT DISORDER/ 28466
- 45 exp ALZHEIMER DISEASE/ 98856

- 46 REHABILITATION CENTER/ 7356
- 47 COORDINATION DISORDER/ OR DEVELOPMENTAL COORDINATION DISORDER/ 1264
- 48 exp ASTHENIA/ 15057
- 49 exp MUNCHAUSEN SYNDROME/ 1618
- 50 exp PSYCHOMOTOR DISORDER/ 41977
- 51 exp DEVELOPMENTAL DISORDER/ 21356
- 52 IMPULSE CONTROL DISORDER/ 1515
- 53 exp COMMUNICATION DISORDER/ 39414
- 54 exp COGNITIVE DEFECT/ 72350
- 57 5 OR 6 OR 7 OR 8 OR 11 OR 14 OR 15 OR 16 OR 17 46755
- 59 exp ANIMALS/ 1668187
- 60 NONHUMAN/ 3785601
- 61 EXP HUMAN/ 12891299
- 65 ("mentally ill" OR "obsessive compulsive" OR "panic disorder" OR "panic disorders" OR "pervasive developmental" OR "post traumatic" OR "seasonal affective" OR (affective ADJ1 disorder\$) OR (avoidant ADJ1 personalit*) OR (behavio* ADJ1 problem\$) OR (behavio* ADJ1 disorder\$) OR (conversion ADJ1 disorder\$) OR (eating ADJ1 behavio*) OR (eating ADJ1 disorder\$) OR (overactive ADJ1 disorder\$) OR (personality ADJ3 disorder\$) OR agoraphobia OR Alzheimer* OR (anankastic ADJ1 person*) OR (antisocial ADJ1 person*) OR anxiety OR anxious OR (person* ADJ1 asocial) OR Asperger* OR autism OR autistic OR (person* ADJ1 avoidant) OR bipolar* OR (borderline ADJ1 personalit*) OR bulimia OR catatonia OR catatonic OR compulsion* OR (compulsive ADJ1 person*) OR (conversion ADJ1 disorder\$) OR cyclothymia OR delusion* OR (dependent ADJ1 personalit*) OR depersonali?ation OR depression* OR depressive OR dereali?ation OR disintegrative OR (person* ADJ1 dissocial) OR dissociation* OR dissociative OR dysthym* OR fugue OR hallucination* OR hebephreni* OR (person* ADJ1 histrionic)).ti,ab [Limit to: Publication Year 1990-2012] 523278
- 70 CONDUCT DISORDER/ OR PSYCHOSOCIAL DISORDER/ 6975
- 73 exp SUICIDAL BEHAVIOR/ 57025
- 79 (MENTAL OVERSTIMULATION/ OR ORGANIC BRAIN SYNDROME/ OR ORGANIC PSYCHOSYNDROME/) AND 57 2
- 125 MOOD DISORDER/ OR AFFECTIVE NEUROSIS/ OR AFFECTIVE PSYCHOSIS/ OR BLUNTED AFFECT/ OR MAJOR AFFECTIVE DISORDER/ OR MINOR AFFECTIVE DISORDER/ OR SCHIZOAFFECTIVE PSYCHOSIS/ OR exp MANIA [+NT]/ 71967
- 126 MENTAL DISEASE/ OR ADJUSTMENT DISORDER/ OR ALEXITHYMIA/ OR EMOTIONAL DISORDER/ OR MENTAL INSTABILITY/ OR MENTAL OVERSTIMULATION/ OR ORGANIC BRAIN SYNDROME/ OR ORGANIC PSYCHOSYNDROME/ OR PSYCHOTRAUMA/ OR exp ANXIETY DISORDER [+NT]/ OR exp AUTISM [+NT]/ OR exp CONFUSION [+NT]/ OR exp DELIRIUM [+NT]/ OR exp DEMENTIA [+NT]/ OR exp DISSOCIATIVE DISORDER [+NT]/ OR exp LEARNING DISORDER [+NT]/ OR exp MEMORY DISORDER [+NT]/ OR exp NEUROSIS [+NT]/ OR exp PERSONALITY DISORDER [+NT]/ OR exp PSYCHOSIS [+NT]/ OR exp THOUGHT DISORDER [+NT]/ 726684
- 131 DEPRESSION/co,cn,di,dr,dt,ep,et,rt,si,su,th [co=Complication, cn=Congenital Disorder, di=Diagnosis, dr=Drug Resistance, dt=Drug Therapy, ep=Epidemiology, et=Etiology, rt=Radiotherapy, si=Side Effect, su=Surgery, th=Therapy] 101002
- 139 ABNORMAL BEHAVIOR/ OR BEHAVIOR DISORDER/ OR ATTENTION DEFICIT DISORDER/ OR AUTOMUTILATION/ OR CONGENITAL BEHAVIOR DISORDER/ OR COPROPHAGY/ OR DISRUPTIVE BEHAVIOR/ OR IMPULSE CONTROL DISORDER/ OR OPPOSITIONAL DEFIANT DISORDER/ OR exp EATING DISORDER [+NT]/ OR exp PERCEPTION DISORDER [+NT]/ OR exp PSYCHOMOTOR DISORDER [+NT]/ OR PSYCHOSOCIAL DISORDER/ OR exp SOCIOPATHY [+NT]/ OR exp SUICIDAL BEHAVIOR [+NT]/ 311562
- 140 36 not 131 158330
- 141 exp NARCISSISM/ 4049

144 ("mentally ill" OR "obsessive compulsive" OR "panic disorder" OR "panic disorders" OR "pervasive developmental" OR "post traumatic" OR "seasonal affective" OR (affective ADJ1 disorder\$) OR (avoidant ADJ1 personalit*) OR (behavio* ADJ1 problem\$) OR (behavio* ADJ1 disorder\$) OR (conversion ADJ1 disorder\$) OR (eating ADJ1 behavio*) OR (eating ADJ1 disorder\$) OR (overactive ADJ1 disorder\$) OR (personality ADJ3 disorder\$) OR agoraphobia OR Alzheimer* OR (anankastic ADJ1 person*) OR (antisocial ADJ1 person*) OR anxiety OR anxious OR (person* ADJ1 asocial) OR Asperger* OR autism OR autistic OR (person* ADJ1 avoidant) OR bipolar* OR (borderline ADJ1 personalit*) OR bulimia OR catatonia OR catatonic OR compulsion* OR (compulsive ADJ1 person*) OR (conversion ADJ1 disorder\$) OR cyclothymia OR delusion* OR (dependent ADJ1 personalit*) OR depersonali?ation OR depression* OR depressive OR dereali?ation OR disintegrative OR (person* ADJ1 dissocial) OR dissociation* OR dissociative OR dysthym* OR fugue OR hallucination* OR hebephreni* OR (person* ADJ1 histrionic)).ti,ab 629953 145 2 OR 3 OR 4 OR 18 OR 19 OR 20 OR 21 OR 22 OR 23 OR 24 OR 25 OR 26 OR 27 OR 28 OR 29 OR 30 OR 31 OR 32 OR 33 OR 34 OR 35 OR 37 OR 38 OR 39 OR 40 OR 41 OR 42 OR 43 OR 44 OR 45 OR 46 OR 47 OR 48 OR 49 OR 50 OR 51 OR 52 OR 53 OR 54 OR 70 OR 73 OR 79 OR 125 OR 126 OR 139 OR 140 OR 141 OR 144 1917356

146 145 AND 57 6234

147 59 OR 60 5437441

148 147 AND 61 1100352

149 147 NOT 148 4337089

150 146 NOT 149 6099

151 150 [Limit to: Publication Year 1985-2012] 5972

HEALTH EVIDENCE CANADA

Search date: 8/2/2012 Number of records: 42 items

Searched on pre-defined categories:

(Tobacco OR Smoking Cessation) AND (Community health centre OR Correctional institution OR Day care centre OR Health departments OR Hospice OR Hospital OR Nursing home/long-term care facility OR Residential centre)

Scanned records on title, and saved 42 records.

HMIC

Database host: OVID Search date: 6/2/2012 Number of records: 250 Date limits: 1985-2012

- 1. (("mentally ill" OR "obsessive compulsive" OR "panic disorder" OR "panic disorders" OR "pervasive developmental" OR "post traumatic" OR "seasonal affective" OR (affective ADJ1 disorder\$) OR (avoidant ADJ1 personalit*) OR (behavio* problem\$) OR (behavio* ADJ1 disorder\$) OR (conversion ADJ1 disorder\$) OR (eating ADJ1 behavio*) OR (eating ADJ1 disorder\$) OR (overactive ADJ1 disorder\$) OR (personality ADJ3 disorder\$) OR agoraphobia OR Alzheimer* OR (anankastic ADJ1 person*) OR (antisocial ADJ1 person*) OR anxiety OR anxious OR (person* ADJ1 asocial) OR Asperger* OR autism OR autistic OR (person* ADJ1 avoidant) OR bipolar* OR (borderline ADJ1 personalit*) OR bulimia OR catatonia OR catatonic OR compulsion* OR (compulsive ADJ1 person*) OR (conversion ADJ1 disorder\$) OR cyclothymia OR delusion* OR (dependent ADJ1 personalit*) OR depersonali?ation OR depression* OR depressive OR dereali?ation OR disintegrative OR (person* ADJ1 dissocial) OR dissociation* OR dissociative OR dysthym* OR fugue OR hallucination* OR hebephreni* OR (person* ADJ1 histrionic))).ti,ab; 10775 results.
- 2. (((histrionic ADJ1 person*) OR hyperkinetic OR hypomania OR hysteria OR mania* OR manic* OR (narcissistic ADJ1 person*) OR (person* ADJ1 narcissistic) OR neurasthenia OR neurosis OR neurot* OR (person* ADJ1 obsessive) OR (obsessive ADJ1 person*) OR oligophreni* OR paranoia OR paranoid OR (person* ADJ1 passive-aggressive) OR (passive-aggressive ADJ1 person*) OR phobia\$ OR phobic OR posttraumatic OR psychiatr* OR psychopath* OR psychos* OR psychot* OR rett OR (rett ADJ2 s) OR retts OR schiz* OR sociopath* OR somati?ation OR somatoform OR (secure ADJ1 unit\$) OR (secure ADJ1 hospital\$) OR amnesi* OR hypomania OR cyclothymia OR dysthymia OR dementia OR delirium OR hallucinosis OR delusional OR (mood ADJ2 disorder\$) OR asthenic OR "emotionally labile" OR postencephalitic OR postconcussion* OR (trance ADJ1 disorder\$) OR (possession ADJ1 disorder\$) OR obsessional OR "severe stress" OR (adjustment ADJ1 disorder\$) OR dissociate OR "multiple personality" OR neurasthenia OR (psychological ADJ1 disturbance\$) OR (psychologically ADJ1 disturbed) OR suicid* OR parasuicid*)).ti,ab; 14797 results.
- 3. (((self ADJ1 harm*) OR (self ADJ1 injur*) OR comorbid* OR bulimi* OR anorexi* OR neuros* OR OCD OR "psychological stress" OR "psychological distress" OR "mental stress" OR "adjustment disorder\$" OR "mental health" OR "mental healthcare")).ti,ab; 16420 results.
- 4. (((anankastic ADJ personalit*) OR "anorexia nervosa" OR (antisocial ADJ personalit*) OR ("attention deficit" ADJ disorder\$) OR "body dysmorphic" OR "conduct disorder" OR "conduct disorders" OR (cyclothymic ADJ personalit*) OR "endogenous depression" OR "folie a deux" OR "mental disorder" OR "mental disorders" OR "mental illness" OR "mental illnesses" OR "mental problem" OR "mental problems")).ti,ab; 3718 results.
- 5. ("temporary abstinence" OR (temporar* ADJ1 abstain*) OR (abstain* ADJ1 temporar*) OR (controlled ADJ1 smoking)).ti,ab; 3 results.
- 6. ((fading ADJ2 smok*) OR (temporary ADJ2 smok*) OR (cessat* ADJ2 smok*) OR (withdraw* ADJ2 smok*) OR (ceas* ADJ2 smok*) OR (stop* ADJ2 smok*) OR (schedul* ADJ2 smok*) OR (quit ADJ2 smok*) OR (quits ADJ2 smok*) OR (quit* ADJ2 smok*) OR (reduc* ADJ2 smok*) OR (abstain* ADJ2 smok*) OR (prevent* ADJ2 smok*) OR (abstainence ADJ2 smok*) OR (restrict* ADJ2 smok*)).ti,ab; 1759 results.

- 7. ((fading ADJ2 tobacco) OR (temporary ADJ2 tobacco) OR (cessat* ADJ2 tobacco) OR (withdraw* ADJ2 tobacco) OR (ceas* ADJ2 tobacco) OR (stop* ADJ2 tobacco) OR (schedul* ADJ2 tobacco) OR (quit ADJ2 tobacco) OR (quits ADJ2 tobacco) OR (quitt* ADJ2 tobacco) OR (reduc* ADJ2 tobacco) OR (abstain* ADJ2 tobacco) OR (prevent* ADJ2 tobacco) OR (abstinence ADJ2 tobacco) OR (restrict* ADJ2 tobacco)).ti,ab; 156 results.
- 8. ((fading ADJ2 cigarette\$) OR (temporary ADJ2 cigarette\$) OR (cessat* ADJ2 cigarette\$) OR (withdraw* ADJ2 cigarette\$) OR (ceas* ADJ2 cigarette\$) OR (stop* ADJ2 cigarette\$) OR (schedul* ADJ2 cigarette\$) OR (quit ADJ2 cigarette\$) OR (quits ADJ2 cigarette\$) OR (quitt* ADJ2 cigarette\$) OR (reduc* ADJ2 cigarette\$) OR (abstain* ADJ2 cigarette\$) OR (prevent* ADJ2 cigarette\$) OR (abstinence ADJ2 cigarette\$) OR (restrict* ADJ2 cigarette\$)).ti,ab; 80 results.
- 9. (fading OR temporary OR cessat* OR withdraw* OR ceas* OR stop* OR schedul* OR quit\$ OR quitt* OR reduc* OR abstain* OR prevent* OR abstinence OR restrict*).ti,ab; 38005 results.
- 10. ("hand-roll" OR handroll* OR "hand-rolls" OR "hand-rolled" OR bidi OR bidis OR beedi OR beedis OR rolie OR rolies OR paan OR gutkha OR snuff OR betel OR cigar OR cigars).ti,ab; 55 results.
- 11. 9 AND 10; 25 results.
- 12. ("hand-roll" OR handroll* OR "hand-rolls" OR "hand-rolled" OR bidi OR bidis OR beedi OR beedis OR rolie OR rolies OR paan OR gutkha OR snuff OR betel OR cigar* OR smok* OR tobacco).ti,ab; 7327 results.
- 13. ("give up" OR "gives up" OR "giving up").ti,ab; 254 results.
- 14. 12 AND 13; 156 results.
- 15. SMOKING CONTROL/; 432 results.
- 16. SMOKING CESSATION/; 1527 results.
- 17. 5 OR 6 OR 7 OR 8 OR 11 OR 14 OR 15 OR 16; 2600 results.
- 18. exp MENTAL ILLNESS/; 6061 results.
- 19. MENTAL HEALTH OFFICERS/ OR MENTAL HEALTH SERVICES/ OR PSYCHIATRY/ OR ORTHOPSYCHIATRY/; 7464 results.
- 20. exp PSYCHIATRY/ OR exp PSYCHIATRIC TREATMENT/ OR exp PSYCHIATRISTS/ OR exp ORTHOPSYCHIATRY/ OR exp MENTAL HEALTH CARE/ OR exp MENTAL HEALTH/ OR exp MENTAL DISORDERS/; 27130 results.
- 21. exp MENTAL HEALTH CARE/ OR exp MENTAL HEALTH SERVICES/ OR exp MENTAL HEALTH UNITS/ OR exp PSYCHIATRIC PRISONS/ OR exp MENTAL HEALTH NURSING HOMES/ OR exp MENTAL HEALTH HOSPITALS/; 13660 results.
- 22. exp MENTAL HEALTH SOCIAL WORK/; 560 results.
- 23. exp MENTAL HEALTH UNITS/ OR exp PSYCHIATRIC EMERGENCY SERVICES/ OR exp PSYCHIATRIC TREATMENT/ OR exp MENTAL HEALTH DAY CENTRES/ OR exp MENTAL HEALTH HOSPITALS/ OR exp MENTAL HEALTH CARE/; 6388 results.
- 24. 1 OR 2 OR 3 OR 4 OR 18 OR 19 OR 20 OR 21 OR 22 OR 23; 44219 results.
- 25. SMOKING TREATMENT/; 99 results.
- 26. 17 OR 25; 2608 results.
- 27. 24 AND 26; 257 results.
- 28. 27 [Limit to: Publication Year 1985-Current]; 250 results.

INTERNATIONAL BIBLIOGRAPHY OF SOCIAL SCIENCES

Database host: CSA Illumina

Database coverage dates: 1951-current

Search Date: 3/2/2012 Date limits: 1985-2012 Number of records: 204

Query: ((DE=("alzheimer s disease" or "anxiety" or "dementia" or "depression" or "madness" or "mental deficiencies" or "mental health" or "mental hospitals" or "mental illness" or "mental stress" or "neuroses" or "personality disorders" or "post traumatic stress disorder" or "psychiatrists" or "psychoses" or "schizophrenia")) or(TI=((anankastic WITHIN 1 personalit*) OR "anorexia nervosa" OR (antisocial WITHIN 1 personalit*) OR ("attention deficit" WITHIN 1 disorder*) OR "body dysmorphic" OR "conduct disorder" OR "conduct disorders" OR (cyclothymic WITHIN 1 personalit*) OR "endogenous depression" OR "folie a deux" OR "mental disorder" OR "mental disorders" OR "mental illness" OR "mental illnesses" OR "mental problem" OR "mental problems") OR AB=((anankastic WITHIN 1 personalit*) OR "anorexia nervosa" OR (antisocial WITHIN 1 personalit*) OR ("attention deficit" WITHIN 1 disorder*) OR "body dysmorphic" OR "conduct disorder" OR "conduct disorders" OR (cyclothymic WITHIN 1 personalit*) OR "endogenous depression" OR "folie a deux" OR "mental disorder" OR "mental disorders" OR "mental illness" OR "mental illnesses" OR "mental problem" OR "mental problems") or TI=((histrionic WITHIN 1 person*) OR hyperkinetic OR hypomania OR hysteria OR mania* OR manic* OR (narcissistic WITHIN 1 person*) OR (person* WITHIN 1 narcissistic) OR neurasthenia OR neurosis OR neurot* OR (person* WITHIN 1 obsessive) OR (obsessive WITHIN 1 person*) OR oligophreni* OR paranoia OR paranoid OR (person* WITHIN 1 passive-aggressive) OR (passive-aggressive WITHIN 1 person*) OR phobia* OR phobic OR posttraumatic OR psychiatr* OR psychopath* OR psychos* OR psychot* OR rett OR "rett's" OR retts OR schiz* OR sociopath* OR somati?ation OR somatoform OR (secure WITHIN 1 unit) OR (secure WITHIN 1 units) OR (secure WITHIN 1 hospital*) OR amnesi* or hypomania OR cyclothymia or dysthymia or dementia OR delirium OR hallucinosis OR delusional OR (mood WITHIN 2 disorder*) OR asthenic OR "emotionally labile" OR postencephalitic OR postconcussion* OR (trance WITHIN 1 disorder*) OR (possession WITHIN 1 disorder*) OR obsessional OR "severe stress" OR (adjustment WITHIN 1 disorder*) OR dissociate OR "multiple personality" OR neurasthenia OR (psychological WITHIN 1 disturbance*) OR (psychologically WITHIN 1 disturbed) OR suicid* OR parasuicid*) OR AB=((histrionic WITHIN 1 person*) OR hyperkinetic OR hypomania OR hysteria OR mania* OR manic* OR (narcissistic WITHIN 1 person*) OR (person* WITHIN 1 narcissistic) OR neurasthenia OR neurosis OR neurot* OR (person* WITHIN 1 obsessive) OR (obsessive WITHIN 1 person*) OR oligophreni* OR paranoia OR paranoid OR (person* WITHIN 1 passive-aggressive) OR (passive-aggressive WITHIN 1 person*) OR phobia* OR phobic OR posttraumatic OR psychiatr* OR psychopath* OR psychos* OR psychot* OR rett OR "rett's" OR retts OR schiz* OR sociopath* OR somati?ation OR somatoform OR (secure WITHIN 1 unit) OR (secure WITHIN 1

units) OR (secure WITHIN 1 hospital*) OR amnesi* or hypomania OR cyclothymia or dysthymia or dementia OR delirium OR hallucinosis OR delusional OR (mood WITHIN 2 disorder*) OR asthenic OR "emotionally labile" OR postencephalitic OR postconcussion* OR (trance WITHIN 1 disorder*) OR (possession WITHIN 1 disorder*) OR obsessional OR "severe stress" OR (adjustment WITHIN 1 disorder*) OR dissociate OR "multiple personality" OR neurasthenia OR (psychological WITHIN 1 disturbance*) OR (psychologically WITHIN 1 disturbed) OR suicid* OR parasuicid*)) or(TI=((self WITHIN 1 harm*) OR (self WITHIN 1 injur*) OR comorbid* OR bulimi* OR anorexi* OR neuros* OR OCD OR "psychological stress" OR "psychological distress" OR "mental stress" OR "adjustment disorder" OR "adjustment disorders" OR "mental health" OR "mental healthcare") OR AB=((self WITHIN 1 harm*) OR (self WITHIN 1 injur*) OR comorbid* OR bulimi* OR anorexi* OR neuros* OR OCD OR "psychological stress" OR "psychological distress" OR "mental stress" OR "adjustment disorder" OR "adjustment disorders" OR "mental health" OR "mental healthcare")) or(TI=("mentally ill" OR "obsessive compulsive" OR "panic disorder" OR "panic disorders" OR "pervasive developmental" OR "post traumatic" OR "seasonal affective" OR (affective WITHIN 1 disorder*) OR (avoidant WITHIN 1 personalit*) OR (behavio* problem*) OR (behavio* WITHIN 1 disorder*) OR (conversion WITHIN 1 disorder*) OR (eating WITHIN 1 behavio*) OR (eating WITHIN 1 disorder*) OR (overactive WITHIN 1 disorder*) OR (personality WITHIN 3 disorder*) OR agoraphobia OR Alzheimer* OR (anankastic WITHIN 1 person*) OR (antisocial WITHIN 1 person*) OR anxiety OR anxious OR (person* WITHIN 1 asocial) OR Asperger* OR autism OR autistic OR (person* WITHIN 1 avoidant) OR bipolar* OR (borderline WITHIN 1 personalit*) OR bulimia OR catatonia OR catatonic OR compulsion* OR (compulsive WITHIN 1 person*) OR (conversion WITHIN 1 disorder*) OR cyclothymia OR delusion* OR (dependent WITHIN 1 personalit*) OR depersonali?ation OR depression* OR depressive OR dereali?ation OR disintegrative OR (person* WITHIN 1 dissocial) OR dissociation* OR dissociative OR dysthym* OR fugue OR hallucination* OR hebephreni* OR (person* WITHIN 1 histrionic)) OR AB=("mentally ill" OR "obsessive compulsive" OR "panic disorder" OR "panic disorders" OR "pervasive developmental" OR "post traumatic" OR "seasonal affective" OR (affective WITHIN 1 disorder*) OR (avoidant WITHIN 1 personalit*) OR (behavio* problem*) OR (behavio* WITHIN 1 disorder*) OR (conversion WITHIN 1 disorder*) OR (eating WITHIN 1 behavio*) OR (eating WITHIN 1 disorder*) OR (overactive WITHIN 1 disorder*) OR (personality WITHIN 3 disorder*) OR agoraphobia OR Alzheimer* OR (anankastic WITHIN 1 person*) OR (antisocial WITHIN 1 person*) OR anxiety OR anxious OR (person* WITHIN 1 asocial) OR Asperger* OR autism OR autistic OR (person* WITHIN 1 avoidant) OR bipolar* OR (borderline WITHIN 1 personalit*) OR bulimia OR catatonia OR catatonic OR compulsion* OR (compulsive WITHIN 1 person*) OR (conversion WITHIN 1 disorder*) OR cyclothymia OR delusion* OR (dependent WITHIN 1 personalit*) OR depersonali?ation OR depression* OR depressive OR dereali?ation OR disintegrative OR (person* WITHIN 1 dissocial) OR dissociation* OR dissociative OR dysthym* OR fugue OR hallucination* OR hebephreni* OR (person* WITHIN 1 histrionic)))) and((((TI=("hand-roll" OR handroll* OR "hand-rolls" OR "hand-rolled" OR bidi OR bidis OR beedi OR beedis OR rolie OR rolies OR paan OR gutkha OR snuff OR betel OR cigar OR

cigars) OR AB=("hand-roll" OR handroll* OR "hand-rolls" OR "hand-rolled" OR bidi OR bidis OR beedi OR beedis OR rolie OR rolies OR paan OR gutkha OR snuff OR betel OR cigar OR cigars)) and(TI=(fading OR temporary OR (give* up) OR "giving up" OR cessat* OR withdraw* OR ceas* OR stop* OR schedul* OR quit OR quitt* OR quits OR reduc* OR abstain* OR prevent* OR abstinence OR restrict*) OR AB=(fading OR temporary OR (give* up) OR "giving up" OR cessat* OR withdraw* OR ceas* OR stop* OR schedul* OR quit OR quitt* OR quits OR reduc* OR abstain* OR prevent* OR abstinence OR restrict*))) or(TI=(tobacco WITHIN 1 control) OR (smoking WITHIN 1 control) OR (smoking WITHIN 3 services) OR (smoking WITHIN 3 service) OR (anti WITHIN 1 smoking) OR (anti WITHIN 1 tobacco) OR (control WITHIN 1 tobacco) OR (control WITHIN 1 smoking) OR (smoking WITHIN 1 anti) OR (tobacco WITHIN 1 anti) OR AB=(tobacco WITHIN 1 control) OR (smoking WITHIN 1 control) OR (smoking WITHIN 3 services) OR (smoking WITHIN 3 service) OR (anti WITHIN 1 smoking) OR (anti WITHIN 1 tobacco) OR (control WITHIN 1 tobacco) OR (control WITHIN 1 smoking) OR (smoking WITHIN 1 anti) OR (tobacco WITHIN 1 anti)) or(TI=("temporary abstinence") OR (temporar* WITHIN 1 abstain*) OR (abstain* WITHIN 1 temporar*) OR AB=("temporary abstinence") OR (temporar* WITHIN 1 abstain*) OR (abstain* WITHIN 1 temporar*)) or(TI=("controlled smoking") OR AB=("controlled smoking")) or(TI=((fading OR temporary OR (give* up) OR "giving up" OR cessat* OR withdraw* OR ceas* OR stop* OR schedul* OR quit OR quits OR quitt* OR reduc* OR abstain* OR prevent* OR abstinence OR restrict*) WITHIN 2 (smok* OR tobacco OR cigarette*))) or(AB=((fading OR temporary OR (give* up) OR "giving up" OR cessat* OR withdraw* OR ceas* OR stop* OR schedul* OR quit OR quits OR quitt* OR reduc* OR abstain* OR prevent* OR abstinence OR restrict*) WITHIN 2 (smok* OR tobacco OR cigarette*)))) or(DE="smoking" or DE="tobacco"))

MEDLINE, INCLUDING MEDLINE IN PROCESS

Database host: EBSCO host Date: 30 January 2011

Results: 3732

#	Query		
627	S33 NOT S36 (3732 records)		
S37	Limiters - Date of Publication from: 19850101-20121231		
S36	S35 NOT S34		
S35	MH ("Animals")		
S34	MH ("Humans") AND MH ("Animals")		
S33	S16 AND S32		
S32	S17 or S18 or S19 or S20 or S21 or S22 or S23 or S24 or S25 or S26 or S27 or S28 or S29		
332	or S30 or S31		
S31	AB ("mental health" OR "mental healthcare")		
S30	TI ("mental health" OR "mental healthcare")		
S29	AB (amnesi* or hypomania OR cyclothymia or dysthymia or dementia OR delirium OR hallucinosis OR delusional OR (mood W2 disorder#) OR asthenic OR "emotionally labile" OR postencephalitic OR postconcussion* OR (trance W1 disorder#) OR (possession W1 disorder#) OR obsessional OR "severe stress" OR (adjustment W1 disorder#) OR dissociate OR "multiple personality" OR neurasthenia OR (psychological W1 disturbance#) OR (psychologically W1 disturbed) OR suicid* OR parasuicid* OR (self W1 harm*) OR (self W1 injur*) OR comorbid* OR bulimi* OR anorexi* OR neuros* OR OCD OR "psychological stress" OR "psychological distress" OR "mental stress" OR "adjustment disorder" OR "adjustment disorders")		
S28	TI (amnesi* or hypomania OR cyclothymia or dysthymia or dementia OR delirium OR hallucinosis OR delusional OR (mood W2 disorder#) OR asthenic OR "emotionally labile" OR postencephalitic OR postconcussion* OR (trance W1 disorder#) OR (possession W1 disorder#) OR obsessional OR "severe stress" OR (adjustment W1 disorder#) OR dissociate OR "multiple personality" OR neurasthenia OR (psychological W1 disturbance#) OR (psychologically W1 disturbed) OR suicid* OR parasuicid* OR (self W1 harm*) OR (self W1 injur*) OR comorbid* OR bulimi* OR anorexi* OR neuros* OR OCD OR "psychological stress" OR "psychological distress" OR "mental stress" OR "adjustment disorder" OR "adjustment disorders")		
S27	AB ("secure unit#" OR "secure hospital#")		
S26	TI ("secure unit#" OR "secure hospital#")		
S25	AB ("anankastic personalit*" OR "anorexia nervosa" OR "antisocial personalit*" OR "attention deficit disorder#" OR "body dysmorphic" OR "conduct disorder" OR "cyclothymic personalit*" OR "endogenous depression" OR "folie a deux" OR "mental disorder" OR "mental disorders" OR "mental illness" OR "mental illnesses" OR "mental problem" OR "mental problems" OR "mentally ill" OR "obsessive compulsive" OR "panic disorder" OR "panic disorders" OR "pervasive developmental" OR "post traumatic" OR "seasonal affective" OR "affective disorder*" OR "avoidant personalit*" OR "behavio#r disorder*" OR "behavio#r problem*" OR "behavioral disorder#" OR "behavioral disorder#" OR "behavio#r" OR "eating behavio#r" OR "eating W1 disorder#" OR "overactive disorder#" OR (personality N3 disorder#) OR agoraphobia OR Alzheimer* OR (anankastic N1 person*) OR (antisocial N1 person*) OR anxiety OR anxious OR (asocial N1 person*) OR Asperger* OR autism OR autistic OR (avoidant N1 person*) OR bipolar* OR "borderline personalit*" OR bulimia OR		

catatonia OR catatonic OR compulsion* OR (compulsive N1 person*) OR (conversion W1 disorder*) OR cyclothymia OR delusion* OR (depresonalit*) OR depersonalit*) OR depersonalit* OR hypomania OR neurosis OR neurot* OR (obsessive N1 person*) OR olipophreni* OR paranoia OR paranoia OR passive-aggressive N1 person*) OR olipophreni* OR paranoia OR paranoia OR passive-aggressive N1 person*) OR phobia* OR phobic OR posttraumatic OR psychiatr* OR psychopath* OR psychos* OR psychot* OR rett OR rett?s OR retts OR schiz* OR sociopath* OR somati?ation OR somatoform) T1 ("anankastic personalit*" OR "anorexia nervosa" OR "antisocial personalit*" OR "attention deficit disorder*" OR "endogenous depression" OR "folia deux" OR "mental disorder* OR "mental disorder*" OR "mental disorder* OR "mental disorder*" OR "mental problems" OR "mentally ill* OR "obsessive compulsive" OR "panic disorder* OR "personalit* OR "panic or "panic disorder* OR "panic disorder* OR "panic disorder* OR "personalit* OR "panic or "panic disorder* OR "panic or "		
paranoia OR paranoid OR (passive-aggressive N1 person*) OR phobia* OR phobic OR posttraumatic OR psychiatr* OR psychopath* OR psychos* OR psychot* OR rett OR rett?s OR retts OR schiz* OR sociopath* OR somati?ation OR somatoform) MH (("Adjustment Disorders") OR ("Amnesia+") OR ("Attention Deficit and Disruptive Behavior Disorders+") OR ("Binge-Eating Disorder") OR ("Capgras Syndrome") OR ("Child Development Disorders, Pervasive+") OR ("Cognition Disorders+") OR ("Communication Disorders+") OR ("Consciousness Disorders") OR ("Coprophagia") OR ("Delirium") OR ("Dementia+") OR ("Depressive Disorder+") OR ("Developmental Disabilities") OR ("Designa, Acquired+") OR ("Factitious Disorders") OR ("Feeding and Eating Disorders of Childhood+") OR ("Impulse Control Disorders") OR ("Mental Disorders Diagnosed in Childhood") OR ("Motor Skills Disorders") OR ("Munchausen Syndrome") OR ("Neurocirculatory Asthenia") OR ("Obsessive-Compulsive Disorder+") OR ("Pica") OR ("Psychotic Disorders+") OR ("Schizophrenia and Disorders with Psychotic Features") OR ("Schizophrenia+") OR ("Stereotypic Movement Disorder") OR ("Stress Disorders, Traumatic+")) 522 (MH "Rehabilitation Centers") 523 (MH "Rehabilitation Centers") 524 (MH "Mental health") (MH "Affective Disorders, Psychotic") OR (MH "Agoraphobia") OR (MH "anankastic personality disorder") OR (MH "Anorexia Nervosa") OR (MH "Antisocial Personality	S24	depersonali?ation OR depression* OR depressive OR dereali?ation OR disintegrative OR (dissocial N1 person*) OR dissociation* OR dissociative OR dysthym* OR fugue OR hallucination* OR hebephreni* OR (histrionic N1 person*) OR hyperkinetic OR hypomania OR hysteria OR mania* OR manic* OR (narcissistic N1 person*) OR neurasthenia OR neurosis OR neurot* OR (obsessive N1 person*) OR oligophreni* OR paranoia OR paranoid OR (passive-aggressive N1 person*) OR phobia* OR phobic OR posttraumatic OR psychiatr* OR psychopath* OR psychos* OR psychot* OR rett OR rett?s OR retts OR schiz* OR sociopath* OR somati?ation OR somatoform) TI ("anankastic personalit*" OR "anorexia nervosa" OR "antisocial personalit*" OR "attention deficit disorder#" OR "body dysmorphic" OR "conduct disorder" OR "cyclothymic personalit*" OR "endogenous depression" OR "folie a deux" OR "mental disorder" OR "mental disorders" OR "mental illness" OR "mental illnesses" OR "mental problem" OR "mental problems" OR "mentally ill" OR "obsessive compulsive" OR "panic disorder" OR "panic disorders" OR "pervasive developmental" OR "post traumatic" OR "seasonal affective" OR "affective disorder*" OR "avoidant personalit*" OR "behavio#r disorder*" OR "behavio#r disorder*" OR "behavio#r DR "conversion disorder*" OR "behavioral disorder#" OR "behavioral disorder#" OR "conversion disorder* OR "eating behavio#r" OR "eating W1 disorder#" OR "overactive disorder#" OR (personality N3 disorder#) OR agoraphobia OR Alzheimer* OR (anankastic N1 person*) OR (antisocial N1 person*) OR anxiety OR anxieus OR (asocial N1 person*) OR Asperger* OR autism OR actatonia OR catatonic OR compulsion* OR (compulsive N1 person*) OR (conversion W1 disorder*) OR OR pipolar* OR "borderline personalit*" OR bulimia OR catatonia OR catatonic OR compulsion* OR (dependent N1 person*) OR depersonali?ation OR depression* OR depressive OR dereali?ation OR disintegrative OR (dissocial N1 person*) OR hyperkinetic OR hypomania OR hysteria OR mania* OR manic* OR (narcissistic N1 person*) OR
MH (("Adjustment Disorders") OR ("Amnesia+") OR ("Attention Deficit and Disruptive Behavior Disorders+") OR ("Binge-Eating Disorder") OR ("Capgras Syndrome") OR ("Child Development Disorders, Pervasive+") OR ("Cognition Disorders+") OR ("Communication Disorders+") OR ("Consciousness Disorders") OR ("Coprophagia") OR ("Delirium") OR ("Dementia+") OR ("Depressive Disorder+") OR ("Developmental Disabilities") OR ("Dyslexia, Acquired+") OR ("Factitious Disorders") OR ("Feeding and Eating Disorders of Childhood+") OR ("Impulse Control Disorders") OR ("Mental Disorders Diagnosed in Childhood") OR ("Motor Skills Disorders") OR ("Munchausen Syndrome") OR ("Neurocirculatory Asthenia") OR ("Obsessive-Compulsive Disorder+") OR ("Pica") OR ("Psychotic Disorders+") OR ("Schizophrenia and Disorders with Psychotic Features") OR ("Schizophrenia+") OR ("Stereotypic Movement Disorder") OR ("Stress Disorders, Traumatic+")) S22 (MH "Rehabilitation Centers") S21 (MH "mental health") (MH "Affective Disorders, Psychotic") OR (MH "Agoraphobia") OR (MH "anankastic personality disorder") OR (MH "Anorexia Nervosa") OR (MH "Antisocial Personality		
Behavior Disorders+") OR ("Binge-Eating Disorder") OR ("Capgras Syndrome") OR ("Child Development Disorders, Pervasive+") OR ("Cognition Disorders+") OR ("Communication Disorders+") OR ("Consciousness Disorders") OR ("Coprophagia") OR ("Delirium") OR ("Dementia+") OR ("Depressive Disorder+") OR ("Developmental Disabilities") OR ("Dyslexia, Acquired+") OR ("Factitious Disorders") OR ("Feeding and Eating Disorders of Childhood+") OR ("Impulse Control Disorders") OR ("Mental Disorders Diagnosed in Childhood") OR ("Motor Skills Disorders") OR ("Munchausen Syndrome") OR ("Neurocirculatory Asthenia") OR ("Obsessive-Compulsive Disorder+") OR ("Pica") OR ("Psychotic Disorders+") OR ("Schizophrenia and Disorders with Psychotic Features") OR ("Schizophrenia+") OR ("Stereotypic Movement Disorder") OR ("Stress Disorders, Traumatic+")) S22 (MH "Rehabilitation Centers") S21 (MH "mental health") (MH "Affective Disorders, Psychotic") OR (MH "Agoraphobia") OR (MH "anankastic personality disorder") OR (MH "Anorexia Nervosa") OR (MH "Antisocial Personality		
S21 (MH "mental health") (MH "Affective Disorders, Psychotic") OR (MH "Agoraphobia") OR (MH "anankastic personality disorder") OR (MH "Anorexia Nervosa") OR (MH "Antisocial Personality		Behavior Disorders+") OR ("Binge-Eating Disorder") OR ("Capgras Syndrome") OR ("Child Development Disorders, Pervasive+") OR ("Cognition Disorders+") OR ("Communication Disorders+") OR ("Consciousness Disorders") OR ("Coprophagia") OR ("Delirium") OR ("Dementia+") OR ("Depressive Disorder+") OR ("Developmental Disabilities") OR ("Dyslexia, Acquired+") OR ("Factitious Disorders") OR ("Feeding and Eating Disorders of Childhood+") OR ("Impulse Control Disorders") OR ("Mental Disorders Diagnosed in Childhood") OR ("Motor Skills Disorders") OR ("Munchausen Syndrome") OR ("Neurocirculatory Asthenia") OR ("Obsessive-Compulsive Disorder+") OR ("Pica") OR ("Psychotic Disorders+") OR ("Schizophrenia and Disorders with Psychotic Features") OR ("Schizophrenia+") OR ("Stereotypic Movement Disorder") OR ("Stress Disorders, Traumatic+"))
(MH "Affective Disorders, Psychotic") OR (MH "Agoraphobia") OR (MH "anankastic personality disorder") OR (MH "Anorexia Nervosa") OR (MH "Antisocial Personality		
S20 personality disorder") OR (MH "Anorexia Nervosa") OR (MH "Antisocial Personality	S21	
	S20	personality disorder") OR (MH "Anorexia Nervosa") OR (MH "Antisocial Personality

	disease") OR (MH "Attention Deficit and Disruptive Behavior Disorders") OR (MH "Attention Deficit Disorder with Hyperactivity") OR (MH "avoidant personality disorder") OR (MH "Bipolar Disorder") OR (MH "Body Dysmorphic Disorders") OR (MH "Borderline Personality Disorder") OR (MH "Bulimia Nervosa") OR (MH "Bulimia") OR (MH "Catatonia") OR (MH "Child Behavior Disorders") OR (MH "Community Mental Health Services") OR (MH "Compulsive Behavior") OR (MH "Compulsive Personality Disorder") OR (MH "Conduct Disorder") OR (MH "Conversion Disorder") OR (MH "Cyclothymic Disorder") OR (MH "Delirium, Dementia, Amnestic, Cognitive Disorders") OR (MH "Delusions") OR (MH "Dependency (Psychology)") OR (MH "Dependent Personality Disorder") OR (MH "Depersonalization") OR (MH "Depression") OR (MH "Depressive Disorder, Major") OR (MH "Dissociative Disorders") OR (MH "Dysthymic Disorder") OR (MH "Eating Disorders") OR (MH "Feeding Behavior") OR (MH "Hallucinations") OR (MH "histrionic
	personality disorder") OR (MH "Hysteria") OR (MH "Mental Disorders") OR (MH "Mental health services") OR (MH "Mental illness") OR (MH "Mood Disorders") OR (MH "Multiple Personality Disorder") OR (MH "narcissistic personality disorder") OR (MH "Neurasthenia") OR (MH "Neurotic Disorders") OR (MH "Obsessive Behavior") OR
	(MH "obsessive compulsive personality disorder") OR (MH "Obsessive-Compulsive Disorder") OR (MH "Panic Disorder") OR (MH "Panic") OR (MH "Paranoid Disorders") OR (MH "Paranoid Personality Disorder") OR (MH "passive-aggressive personality disorder") OR (MH "Personality Disorders") OR (MH "Phobic Disorders") OR (MH "Psychiatry+")OR (MH "Psychophysiologic Disorders") OR (MH "Psychotic Disorders") OR (MH "Rett Syndrome") OR (MH "Schizoid Personality Disorder") OR (MH "Schizophrenia, Catatonic") OR (MH "Schizophrenia,
	Childhood") OR (MH "Schizophrenia, Disorganized") OR (MH "Schizophrenia, Paranoid") OR (MH "Schizotypal Personality Disorder") OR (MH "Shared Paranoid Disorder") OR (MH "Social Behavior Disorders") OR (MH "Somatoform Disorders") OR (MH "Stress Disorders, Post-Traumatic")
S19	(MH "Psychiatric Department, Hospital") OR (MH "Hospitals, Psychiatric") OR (MH "Psychiatric Nursing")
S18	(MH "Mentally III Persons")
S17	(MH "Mental Health Services") OR (MH "Community Mental Health Services") OR (MH "Emergency Services, Psychiatric") OR (MH "Social Work, Psychiatric")
S16	S1 or S2 or S3 or S8 or S9 or S10 or S11 or S12 or S13 or S14 or S15
S15	TI ((fading OR temporary OR "give# up" OR "giving up" OR cessat* OR withdraw* OR ceas* OR stop* OR schedul* OR quit* OR reduc* OR abstain* OR prevent* OR abstinence OR restrict*) N2 (smok* OR tobacco OR cigarette#))
S14	AB ((fading OR temporary OR "give# up" OR "giving up" OR cessat* OR withdraw* OR ceas* OR stop* OR schedul* OR quit* OR reduc* OR abstain* OR prevent* OR abstinence OR restrict*) N2 (smok* OR tobacco OR cigarette#))
S13	TI ("Controlled smoking") OR AB ("Controlled smoking")
S12	(S5 AND S7) OR (S6 AND S4)
S11	AB (temporary abstinence OR (temporar* N1 abstain*))
S10	TI (temporary abstinence OR (temporar* N1 abstain*))
S9	AB ((tobacco N1 control) OR (smoking N1 control) OR (smoking N3 services) OR (smoking N3 service) OR (anti N1 smoking) OR (anti N1 tobacco))
S8	TI ((tobacco N1 control) OR (smoking N1 control) OR (smoking N3 services) OR (smoking N3 service) OR (anti N1 smoking) OR (anti N1 tobacco))
S7	AB (fading OR temporary OR "give# up" OR "giving up" OR cessat* OR withdraw* OR ceas* OR stop* OR schedul* OR quit* OR reduc* OR abstain* OR prevent* OR

	abstinence OR restrict*)	
	TI (fading OR temporary OR "give# up" OR "giving up" OR cessat* OR withdraw* OR	
S6	ceas* OR stop* OR schedul* OR quit* OR reduc* OR abstain* OR prevent* OR	
	abstinence OR restrict*)	
	AB ("hand-roll" OR handroll* OR "hand-rolls" OR "hand-rolled" OR bidi OR bidis OR	
S5	beedi OR beedis OR rolie OR rolies OR paan OR gutkha OR snuff OR betel OR cigar OR	
	cigars)	
	TI ("hand-roll" OR handroll* OR "hand-rolls" OR "hand-rolled" OR bidi OR bidis OR	
S4	beedi OR beedis OR rolie OR rolies OR paan OR gutkha OR snuff OR betel OR cigar OR	
	cigars)	
S3	(MH "Smoking/PC")	
S2	(MH "Smoking Cessation")	
S1	(MH "Tobacco Use Cessation+")	

PSYCINFO

Database host: EBSCO host

Database coverage dates: 1887-current

Search date: 31 January 2011

Results: 2077

#	Query
526	S15 AND S25 (2077 records) Limiters - Publication Year from: 1985-2012;
S26	Population Group: Human
S25	S16 or S17 or S18 or S19 or S20 or S21 or S22 or S23 or S24
S25	DE "Acrophobia" OR DE "Acute Psychosis" OR DE "Acute Stress Disorder" OR DE "Adjustment Disorders" OR DE "Adolescent Psychiatry" OR DE "Affective Disorders" OR DE "Affective Psychosis" OR DE "Agoraphobia" OR DE "AlDS Dementia Complex" OR DE "Alcoholic Hallucinosis" OR DE "Alcoholic Psychosis" OR DE "Alexithymia" OR DE "Alcoholic Hallucinosis" OR DE "Alcoholic Psychosis" OR DE "Alexithymia" OR DE "Alcoholic Hallucinosis" OR DE "Alcoholic Psychosis" OR DE "Alexithymia" OR DE "Alcoholic Hallucinosis" OR DE "Annesia" OR DE "Annencephaly" OR DE "Annorexia Nervosa" OR DE "Anterograde Amnesia" OR DE "Antisocial Personality Disorder" OR DE "Anxiety Disorders" OR DE "Anxiety" OR DE "Antisocial Personality Disorder" OR DE "Anxiety Disorders" OR DE "Attempted Suicide" OR DE "Astention Deficit Disorder with Hyperactivity" OR DE "Attention Deficit Disorder" OR DE "Auditory Hallucinations" OR DE "Balint's Syndrome" OR DE "Buditor Disorder" OR DE "Buditor Disorder" OR DE "Balint's Syndrome" OR DE "Behavior Disorders" OR DE "Biolog Ealang Disorder" OR DE "Body Dysmorphic Disorder" OR DE "Body Image Disturbances" OR DE "Borderline Personality Disorder" OR DE "Borderline States" OR DE "Brain Damage" OR DE "Brain Disorder" OR DE "Buffetenine" OR DE "Bullmia" OR DE "Capgras Syndrome" OR DE "Castration Anxiety" OR DE "Catatonia" OR DE "Chronic Accidents" OR DE "Chronic Psychosis" OR DE "Community Mental Health Centers" OR DE "Community Mental Health Centers" OR DE "Community Mental Health Services" OR DE "Conversion Disorder" OR DE "Corpophagia" OR DE "Confabulation" OR DE "Conversion Disorder" OR DE "Coprophagia" OR DE "Cenfabulation" OR DE "Conversion Disorder" OR DE "Coprophagia" OR DE "Cenfabulation" OR DE "Delirium Tremens" OR DE "Delirium Tremens" OR DE "Delirium Tremens" OR DE "Delirium OR DE "Delirium OR DE "Disociative Identity Disorder" OR DE "Conversion OR DE "Delirium Tremens" OR DE "Delirium OR DE "Delirium OR DE "Disociative Iden

S23

S22

S21

"Geriatric Psychiatry" OR DE "Global Amnesia" OR DE "Hallucinations" OR DE "Hallucinosis" OR DE "Histrionic Personality Disorder" OR DE "Hydrocephalus" OR DE "Hyperkinesis" OR DE "Hyperphagia" OR DE "Hypnagogic Hallucinations" OR DE "Hypochondriasis" OR DE "Hypomania" OR DE "Hysteria" OR DE "Hysteria" OR DE "Hysterical Paralysis" OR DE "Hysterical Vision Disturbances" OR DE "Impulse Control Disorders" OR DE "Institutional Release" OR DE "Intracranial Abscesses" OR DE "Judgment Disturbances" OR DE "Kleine Levin Syndrome" OR DE "Kluver Bucy Syndrome" OR DE "Koro" OR DE "Korsakoffs Psychosis" OR DE "Leukoencephalopathy" OR DE "Lysergic Acid Diethylamide" OR DE "Magical Thinking" OR DE "Major Depression" OR DE "Mania" OR DE "Memory Disorders" OR DE "Mental Disorders" OR DE "Mental Health Personnel" OR DE "Mental Health Programs" OR DE "Mental Health Services" OR DE "Mental Health" OR DE "Microcephaly" OR DE "Munchausen Syndrome" OR DE "Narcissistic Personality Disorder" OR DE "Neurasthenia" OR DE "Neurodermatitis" OR DE "Neuropsychiatry" OR DE "Neurosis" OR DE "Obsessions" OR DE "Obsessive Compulsive Disorder" OR DE "Obsessive Compulsive Personality Disorder" OR DE "Occupational Neurosis" OR DE "Ophidiophobia" OR DE "Organic Brain Syndromes" OR DE "Orthopsychiatry" OR DE "Outpatient Commitment" OR DE "Panic Disorder" OR DE "Panic" OR DE "Paranoia (Psychosis)" OR DE "Paranoia" OR DE "Paranoid Personality Disorder" OR DE "Paranoid Schizophrenia" OR DE "Passive Aggressive Personality Disorder" OR DE "Personality Disorders" OR DE "Pervasive Developmental Disorders" OR DE "Phantom Limbs" OR DE "Phobias" OR DE "Pica" OR DE "Postpartum Psychosis" OR DE "Posttraumatic Stress Disorder" OR DE "Presenile Dementia" OR DE "Pseudocyesis" OR DE "Pseudodementia" OR DE "Psychiatric Aides" OR DE "Psychiatric Clinics" OR DE "Psychiatric Hospital Admission" OR DE "Psychiatric Hospital Discharge" OR DE "Psychiatric Hospital Programs" OR DE "Psychiatric Hospital Readmission" OR DE "Psychiatric Hospital Staff" OR DE "Psychiatric Hospitalization" OR DE "Psychiatric Hospitals" OR DE "Psychiatric Nurses" OR DE "Psychiatric Patients" OR DE "Psychiatric Social Workers" OR DE "Psychiatric Symptoms" OR DE "Psychiatrists" OR DE "Psychiatry" OR DE "Psychological Stress" OR DE "Psychosis" OR DE "Psychosocial Rehabilitation" OR DE "Purging (Eating Disorders)" OR DE "Reactive Psychosis" OR DE "Retrograde Amnesia" OR DE "Rett Syndrome" OR DE "Rett Syndrome" OR DE "Schizoaffective Disorder" OR DE "Schizoid Personality Disorder" OR DE "Schizophrenia" OR DE "Schizophrenogenic Family" OR DE "Schizotypal Personality Disorder" OR DE "School Phobia" OR DE "Seasonal Affective Disorder" OR DE "Self Mutilation" OR DE "Semantic Dementia" OR DE "Senile Dementia" OR DE "Senile Psychosis" OR DE "Separation Anxiety" OR DE "Social Phobia" OR DE "Social Psychiatry" OR DE "Somatization Disorder" OR DE "Somatization" OR DE "Somatoform Disorders" OR DE "Somatoform Pain Disorder" OR DE "Suicide Prevention Centers" OR DE "Tay Sachs Disease" OR DE "Thought Disturbances" OR DE "Toxic Psychoses" OR DE "Transcultural Psychiatry" OR DE "Traumatic Neurosis" OR DE "Vascular Dementia" OR DE "Wernicke's Syndrome" AB ("mental health" OR "mental healthcare") TI ("mental health" OR "mental healthcare") AB (amnesi* or hypomania OR cyclothymia or dysthymia or dementia OR delirium OR hallucinosis OR delusional OR (mood W2 disorder#) OR asthenic OR "emotionally labile" OR postencephalitic OR postconcussion* OR (trance W1 disorder#) OR (possession W1 disorder#) OR obsessional OR "severe stress" OR (adjustment W1 disorder#) OR dissociate OR "multiple personality" OR

	neurasthenia OR (psychological W1 disturbance#) OR (psychologically W1 disturbed) OR suicid* OR parasuicid* OR (self W1 harm*) OR (self W1 injur*) OR comorbid* OR bulimi* OR anorexi* OR neuros* OR OCD OR "psychological stress" OR "psychological distress" OR "mental stress" OR "adjustment disorder" OR "adjustment disorders")
S20	TI (amnesi* or hypomania OR cyclothymia or dysthymia or dementia OR delirium OR hallucinosis OR delusional OR (mood W2 disorder#) OR asthenic OR "emotionally labile" OR postencephalitic OR postconcussion* OR (trance W1 disorder#) OR (possession W1 disorder#) OR obsessional OR "severe stress" OR (adjustment W1 disorder#) OR dissociate OR "multiple personality" OR neurasthenia OR (psychological W1 disturbance#) OR (psychologically W1 disturbed) OR suicid* OR parasuicid* OR (self W1 harm*) OR (self W1 injur*) OR comorbid* OR bulimi* OR anorexi* OR neuros* OR OCD OR "psychological stress" OR "psychological distress" OR "mental stress" OR "adjustment disorder" OR "adjustment disorders")
S19	AB ("secure unit#" OR "secure hospital#")
S18	TI ("secure unit#" OR "secure hospital#")
S17	AB ("anankastic personalit*" OR "anorexia nervosa" OR "antisocial personalit*" OR "attention deficit disorder#" OR "body dysmorphic" OR "conduct disorder" OR "cyclothymic personalit*" OR "endogenous depression" OR "folie a deux" OR "mental disorder" OR "mental disorders" OR "mental illnesss" OR "mental illnesss" OR "mental problem" OR "mental problems" OR "mentally ill" OR "obsessive compulsive" OR "panic disorder" OR "panic disorders" OR "pervasive developmental" OR "post traumatic" OR "seasonal affective" OR "affective disorder*" OR "avoidant personalit*" OR "behavio#r disorder*" OR "behavio#r problem*" OR "behavioral disorder#" OR "behavioural disorder#" OR "conversion disorder *" OR "eating behavio#r" OR "eating W1 disorder#" OR "overactive disorder#" OR (personality N3 disorder#) OR agoraphobia OR Alzheimer* OR (anankastic N1 person*) OR (antisocial N1 person*) OR anxiety OR anxious OR (asocial N1 person*) OR Asperger* OR autism OR autistic OR (avoidant N1 person*) OR bipolar* OR "borderline personalit*" OR bulimia OR catatonia OR catatonic OR compulsion* OR (compulsive N1 person*) OR (conversion W1 disorder*) OR cyclothymia OR delusion* OR (dependent N1 personalit*) OR depersonali?ation OR depression* OR depressive OR dereali?ation OR disintegrative OR (dissocial N1 person*) OR dissociation* OR dissociative OR dysthym* OR fugue OR hallucination* OR hebephreni* OR (histrionic N1 person*) OR hyperkinetic OR hypomania OR hysteria OR mania* OR manic* OR (narcissistic N1 person*) OR neurasthenia OR neurosis OR neurot* OR (obsessive N1 person*) OR plobia* OR phobic OR posttraumatic OR psychiatr* OR psychopath* OR somati?ation OR somatoform)
S16	TI ("anankastic personalit*" OR "anorexia nervosa" OR "antisocial personalit*" OR "attention deficit disorder#" OR "body dysmorphic" OR "conduct disorder" OR "cyclothymic personalit*" OR "endogenous depression" OR "folie a deux" OR "mental disorder" OR "mental disorders" OR "mental illness" OR "mental illnesses" OR "mental problem" OR "mental problems" OR "mentally ill" OR "obsessive compulsive" OR "panic disorder" OR "panic disorders" OR "pervasive developmental" OR "post traumatic" OR "seasonal affective" OR "affective disorder*" OR "avoidant personalit*" OR "behavio#r disorder*" OR "behavio#r

S15 S1 or S8 or S9 or S10 or S11 or S12 or S13 or S14 TI ((fading OR temporary OR "give# up" OR "giving up" OR cessat* OR withdraw* OR ceas* OR stop* OR schedul* OR quit# OR quitt* OR reduc* OR abstain* OR prevent* OR abstinence OR restrict*) N2 (smok* OR tobacco OR cigarette#)) AB ((fading OR temporary OR "give# up" OR "giving up" OR cessat* OR withdraw* OR ceas* OR stop* OR schedul* OR quit# OR quitt* OR reduc* OR abstain* OR prevent* OR abstinence OR restrict*) N2 (smok* OR tobacco OR cigarette#)) 512 T1 ("Controlled smoking") OR AB ("Controlled smoking") 513 AB ("temporary abstinence" OR (temporar* N1 abstain*)) 514 AB ("temporary abstinence" OR (temporar* N1 abstain*)) 515 T1 ("temporary abstinence" OR (temporar* N1 abstain*)) 516 AB ((tobacco N1 control) OR (smoking N1 control) OR (smoking N3 services) OR (smoking N3 service) OR (anti N1 smoking) OR (anti N1 tobacco)) 52 S3 and S5 53 AB S5 S2 and S4 AB (fading OR temporary OR "give# up" OR "giving up" OR cessat* OR withdraw* OR ceas* OR stop* OR schedul* OR quits OR quitt OR reduc* OR abstain* OR prevent* OR abstinence OR restrict*) T1 (fading OR temporary OR "give# up" OR "giving up" OR cessat* OR withdraw* OR ceas* OR stop* OR schedul* OR quits OR quitt* OR quit OR reduc* OR abstain* OR prevent* OR abstinence OR restrict*) AB ("hand-roll" OR handroll* OR "hand-rolls" OR "hand-rolled" OR bidi OR bidis OR beedi OR beedis OR rolie OR rolies OR paan OR gutkha OR snuff OR betel OR cigar OR cigars) 51 DE "Smoking Cessation"		problem*" OR "behavioral disorder#" OR "behavioural disorder#" OR "conversion disorder *" OR "eating behavio#r" OR "eating W1 disorder#" OR "overactive disorder#" OR (personality N3 disorder#) OR agoraphobia OR Alzheimer* OR (anankastic N1 person*) OR (antisocial N1 person*) OR anxiety OR anxious OR (asocial N1 person*) OR Asperger* OR autism OR autistic OR (avoidant N1 person*) OR bipolar* OR "borderline personalit*" OR bulimia OR catatonia OR catatonic OR compulsion* OR (compulsive N1 person*) OR (conversion W1 disorder*) OR cyclothymia OR delusion* OR (dependent N1 personalit*) OR depersonali?ation OR depression* OR depressive OR dereali?ation OR disintegrative OR (dissocial N1 person*) OR dissociation* OR dissociative OR dysthym* OR fugue OR hallucination* OR hebephreni* OR (histrionic N1 person*) OR hyperkinetic OR hypomania OR hysteria OR mania* OR manic* OR (narcissistic N1 person*) OR neurasthenia OR neurosis OR neurot* OR (obsessive N1 person*) OR plobia* OR phobic OR posttraumatic OR psychiatr* OR psychopath* OR psychos* OR psychot* OR rett OR rett?s OR retts OR schiz* OR sociopath* OR somati?ation OR somatoform)
TI ((fading OR temporary OR "give# up" OR "giving up" OR cessat* OR withdraw* OR ceas* OR stop* OR schedul* OR quit# OR quitt* OR reduc* OR abstain* OR prevent* OR abstinence OR restrict*) N2 (smok* OR tobacco OR cigarette#)) AB ((fading OR temporary OR "give# up" OR "giving up" OR cessat* OR withdraw* OR ceas* OR stop* OR schedul* OR quit# OR quitt* OR reduc* OR abstain* OR prevent* OR abstinence OR restrict*) N2 (smok* OR tobacco OR cigarette#)) TI ("Controlled smoking") OR AB ("Controlled smoking") AB ("temporary abstinence" OR (temporar* N1 abstain*)) TI ("temporary abstinence" OR (temporar* N1 abstain*)) AB ((tobacco N1 control) OR (smoking N1 control) OR (smoking N3 services) OR (smoking N3 service) OR (anti N1 smoking) OR (anti N1 tobacco)) TI ((tobacco N1 control) OR (smoking N1 control) OR (smoking N3 services) OR (smoking N3 service) OR (anti N1 smoking) OR (anti N1 tobacco)) S3 and S5 S2 and S4 AB (fading OR temporary OR "give# up" OR "giving up" OR cessat* OR withdraw* OR ceas* OR stop* OR schedul* OR quits OR quitt* OR quit OR reduc* OR abstain* OR prevent* OR abstinence OR restrict*) TI (fading OR temporary OR "give# up" OR "giving up" OR cessat* OR withdraw* OR ceas* OR stop* OR schedul* OR quits OR quitt* OR quit OR reduc* OR abstain* OR prevent* OR abstinence OR restrict*) AB ("hand-roll" OR handroll* OR "hand-rolls" OR "hand-rolled" OR bidi OR bidis OR beedi OR beedis OR rolie OR rolies OR paan OR gutkha OR snuff OR betel OR cigar OR cigars) TI ("hand-roll" OR handroll* OR "hand-rolls" OR "hand-rolled" OR bidi OR bidis OR beedi OR beedis OR rolie OR rolies OR paan OR gutkha OR snuff OR betel OR cigar	S15	·
OR ceas* OR stop* OR schedul* OR quit# OR quitt* OR reduc* OR abstain* OR prevent* OR abstinence OR restrict*) N2 (smok* OR tobacco OR cigarette#)) TI ("Controlled smoking") OR AB ("Controlled smoking") AB ("temporary abstinence" OR (temporar* N1 abstain*)) TI ("temporary abstinence" OR (temporar* N1 abstain*)) AB ((tobacco N1 control) OR (smoking N1 control) OR (smoking N3 services) OR (smoking N3 service) OR (anti N1 smoking) OR (anti N1 tobacco)) TI ((tobacco N1 control) OR (smoking N1 control) OR (smoking N3 services) OR (smoking N3 service) OR (anti N1 smoking) OR (anti N1 tobacco)) TI ((tobacco N1 control) OR (smoking N1 control) OR (smoking N3 services) OR (smoking N3 service) OR (anti N1 smoking) OR (anti N1 tobacco)) S3 and S5 S2 and S4 AB (fading OR temporary OR "give# up" OR "giving up" OR cessat* OR withdraw* OR ceas* OR stop* OR schedul* OR quits OR quitt* OR quit OR reduc* OR abstain* OR prevent* OR abstinence OR restrict*) TI (fading OR temporary OR "give# up" OR "giving up" OR cessat* OR withdraw* OR ceas* OR stop* OR schedul* OR quits OR quit OR reduc* OR abstain* OR prevent* OR abstinence OR restrict*) AB ("hand-roll" OR handroll* OR "hand-rolls" OR "hand-rolled" OR bidi OR bidis OR beedi OR beedis OR rolie OR rolies OR paan OR gutkha OR snuff OR betel OR cigar OR cigars) TI ("hand-roll" OR handroll* OR "hand-rolls" OR "hand-rolled" OR bidi OR bidis OR beedi OR beedis OR rolie OR rolies OR paan OR gutkha OR snuff OR betel OR cigars)		TI ((fading OR temporary OR "give# up" OR "giving up" OR cessat* OR withdraw* OR ceas* OR stop* OR schedul* OR quit# OR quitt* OR reduc* OR abstain* OR
S11 AB ("temporary abstinence" OR (temporar* N1 abstain*)) S10 TI ("temporary abstinence" OR (temporar* N1 abstain*)) S10 TI ("temporary abstinence" OR (temporar* N1 abstain*)) S2 AB ((tobacco N1 control) OR (smoking N1 control) OR (smoking N3 services) OR (smoking N3 service) OR (anti N1 smoking) OR (anti N1 tobacco)) S2 TI ((tobacco N1 control) OR (smoking N1 control) OR (smoking N3 services) OR (smoking N3 service) OR (anti N1 smoking) OR (anti N1 tobacco)) S3 and S5 S2 and S4 AB (fading OR temporary OR "give# up" OR "giving up" OR cessat* OR withdraw* OR ceas* OR stop* OR schedul* OR quits OR quitt* OR quit OR reduc* OR abstain* OR prevent* OR abstainence OR restrict*) TI (fading OR temporary OR "give# up" OR "giving up" OR cessat* OR withdraw* OR ceas* OR stop* OR schedul* OR quits OR quitt* OR quit OR reduc* OR abstain* OR prevent* OR abstinence OR restrict*) AB ("hand-roll" OR handroll* OR "hand-rolls" OR "hand-rolled" OR bidi OR bidis OR beedi OR beedis OR rolie OR rolies OR paan OR gutkha OR snuff OR betel OR cigar OR cigars) TI ("hand-roll" OR handroll* OR "hand-rolls" OR "hand-rolled" OR bidi OR bidis OR beedi OR beedis OR rolie OR rolies OR paan OR gutkha OR snuff OR betel OR cigar OR cigars)	S13	OR ceas* OR stop* OR schedul* OR quit# OR quitt* OR reduc* OR abstain* OR
S11 AB ("temporary abstinence" OR (temporar* N1 abstain*)) S10 TI ("temporary abstinence" OR (temporar* N1 abstain*)) S9 AB ((tobacco N1 control) OR (smoking N1 control) OR (smoking N3 services) OR (smoking N3 service) OR (anti N1 smoking) OR (anti N1 tobacco)) S8 TI ((tobacco N1 control) OR (smoking N1 control) OR (smoking N3 services) OR (smoking N3 service) OR (anti N1 smoking) OR (anti N1 tobacco)) S7 S3 and S5 S6 S2 and S4 AB (fading OR temporary OR "give# up" OR "giving up" OR cessat* OR withdraw* OR ceas* OR stop* OR schedul* OR quits OR quitt* OR quit OR reduc* OR abstain* OR prevent* OR abstinence OR restrict*) T1 (fading OR temporary OR "give# up" OR "giving up" OR cessat* OR withdraw* OR ceas* OR stop* OR schedul* OR quits OR quitt* OR quit OR reduc* OR abstain* OR prevent* OR abstinence OR restrict*) AB ("hand-roll" OR handroll* OR "hand-rolls" OR "hand-rolled" OR bidi OR bidis OR beedi OR beedis OR rolie OR rolies OR paan OR gutkha OR snuff OR betel OR cigar OR cigars) T1 ("hand-roll" OR handroll* OR "hand-rolls" OR "hand-rolled" OR bidi OR bidis OR beedi OR beedis OR rolie OR rolies OR paan OR gutkha OR snuff OR betel OR cigar OR cigars)	S12	
TI ("temporary abstinence" OR (temporar* N1 abstain*)) AB ((tobacco N1 control) OR (smoking N1 control) OR (smoking N3 services) OR (smoking N3 service) OR (anti N1 smoking) OR (anti N1 tobacco)) TI ((tobacco N1 control) OR (smoking N1 control) OR (smoking N3 services) OR (smoking N3 service) OR (anti N1 smoking) OR (anti N1 tobacco)) S3 and S5 S2 and S4 AB (fading OR temporary OR "give# up" OR "giving up" OR cessat* OR withdraw* OR ceas* OR stop* OR schedul* OR quits OR quitt* OR quit OR reduc* OR abstain* OR prevent* OR abstinence OR restrict*) TI (fading OR temporary OR "give# up" OR "giving up" OR cessat* OR withdraw* OR ceas* OR stop* OR schedul* OR quits OR quitt* OR quit OR reduc* OR abstain* OR prevent* OR abstinence OR restrict*) AB ("hand-roll" OR handroll* OR "hand-rolls" OR "hand-rolled" OR bidi OR bidis OR beedi OR beedis OR rolie OR rolies OR paan OR gutkha OR snuff OR betel OR cigar OR cigars) TI ("hand-roll" OR handroll* OR "hand-rolls" OR "hand-rolled" OR bidi OR bidis OR beedi OR beedis OR rolie OR rolies OR paan OR gutkha OR snuff OR betel OR cigar OR cigars)	S11	
AB ((tobacco N1 control) OR (smoking N1 control) OR (smoking N3 services) OR (smoking N3 service) OR (anti N1 smoking) OR (anti N1 tobacco)) TI ((tobacco N1 control) OR (smoking N1 control) OR (smoking N3 services) OR (smoking N3 service) OR (anti N1 smoking) OR (anti N1 tobacco)) S3 and S5 S2 and S4 AB (fading OR temporary OR "give# up" OR "giving up" OR cessat* OR withdraw* OR ceas* OR stop* OR schedul* OR quits OR quitt* OR quit OR reduc* OR abstain* OR prevent* OR abstinence OR restrict*) TI (fading OR temporary OR "give# up" OR "giving up" OR cessat* OR withdraw* OR ceas* OR stop* OR schedul* OR quits OR quitt* OR quit OR reduc* OR abstain* OR prevent* OR abstinence OR restrict*) AB ("hand-roll" OR handroll* OR "hand-rolls" OR "hand-rolled" OR bidi OR bidis OR beedi OR beedis OR rolie OR rolies OR paan OR gutkha OR snuff OR betel OR cigar OR cigars) TI ("hand-roll" OR handroll* OR "hand-rolls" OR "hand-rolled" OR bidi OR bidis OR beedi OR beedis OR rolie OR rolies OR paan OR gutkha OR snuff OR betel OR cigar OR cigars)	S10	
(smoking N3 service) OR (anti N1 smoking) OR (anti N1 tobacco)) S3 and S5 S2 and S4 AB (fading OR temporary OR "give# up" OR "giving up" OR cessat* OR withdraw* OR ceas* OR stop* OR schedul* OR quits OR quitt* OR quit OR reduc* OR abstain* OR prevent* OR abstinence OR restrict*) TI (fading OR temporary OR "give# up" OR "giving up" OR cessat* OR withdraw* OR ceas* OR stop* OR schedul* OR quits OR quitt* OR quit OR reduc* OR abstain* OR prevent* OR abstinence OR restrict*) AB ("hand-roll" OR handroll* OR "hand-rolls" OR "hand-rolled" OR bidi OR bidis OR beedi OR beedis OR rolie OR rolies OR paan OR gutkha OR snuff OR betel OR cigar OR cigars) TI ("hand-roll" OR handroll* OR "hand-rolls" OR "hand-rolled" OR bidi OR bidis OR beedi OR beedis OR rolie OR rolies OR paan OR gutkha OR snuff OR betel OR cigar OR cigars)	S9	
S2 and S4 AB (fading OR temporary OR "give# up" OR "giving up" OR cessat* OR withdraw* OR ceas* OR stop* OR schedul* OR quits OR quitt* OR quit OR reduc* OR abstain* OR prevent* OR abstinence OR restrict*) TI (fading OR temporary OR "give# up" OR "giving up" OR cessat* OR withdraw* OR ceas* OR stop* OR schedul* OR quits OR quitt* OR quit OR reduc* OR abstain* OR prevent* OR abstinence OR restrict*) AB ("hand-roll" OR handroll* OR "hand-rolls" OR "hand-rolled" OR bidi OR bidis OR beedi OR beedis OR rolie OR rolies OR paan OR gutkha OR snuff OR betel OR cigar OR cigars) TI ("hand-roll" OR handroll* OR "hand-rolls" OR "hand-rolled" OR bidi OR bidis OR beedi OR beedis OR rolie OR rolies OR paan OR gutkha OR snuff OR betel OR cigar OR cigars)	S8	
AB (fading OR temporary OR "give# up" OR "giving up" OR cessat* OR withdraw* OR ceas* OR stop* OR schedul* OR quits OR quitt* OR quit OR reduc* OR abstain* OR prevent* OR abstinence OR restrict*) TI (fading OR temporary OR "give# up" OR "giving up" OR cessat* OR withdraw* OR ceas* OR stop* OR schedul* OR quits OR quitt* OR quit OR reduc* OR abstain* OR prevent* OR abstinence OR restrict*) AB ("hand-roll" OR handroll* OR "hand-rolls" OR "hand-rolled" OR bidi OR bidis OR beedi OR beedis OR rolie OR rolies OR paan OR gutkha OR snuff OR betel OR cigar OR cigars) TI ("hand-roll" OR handroll* OR "hand-rolls" OR "hand-rolled" OR bidi OR bidis OR beedi OR beedis OR rolie OR rolies OR paan OR gutkha OR snuff OR betel OR cigars)	S7	S3 and S5
OR ceas* OR stop* OR schedul* OR quits OR quitt* OR quit OR reduc* OR abstain* OR prevent* OR abstinence OR restrict*) TI (fading OR temporary OR "give# up" OR "giving up" OR cessat* OR withdraw* OR ceas* OR stop* OR schedul* OR quits OR quitt* OR quit OR reduc* OR abstain* OR prevent* OR abstinence OR restrict*) AB ("hand-roll" OR handroll* OR "hand-rolls" OR "hand-rolled" OR bidi OR bidis OR beedi OR beedis OR rolie OR rolies OR paan OR gutkha OR snuff OR betel OR cigar OR cigars) TI ("hand-roll" OR handroll* OR "hand-rolls" OR "hand-rolled" OR bidi OR bidis OR beedi OR beedis OR rolie OR rolies OR paan OR gutkha OR snuff OR betel OR cigar OR cigars)	S6	S2 and S4
OR ceas* OR stop* OR schedul* OR quits OR quitt* OR quit OR reduc* OR abstain* OR prevent* OR abstinence OR restrict*) AB ("hand-roll" OR handroll* OR "hand-rolls" OR "hand-rolled" OR bidi OR bidis OR beedi OR beedis OR rolie OR rolies OR paan OR gutkha OR snuff OR betel OR cigar OR cigars) TI ("hand-roll" OR handroll* OR "hand-rolls" OR "hand-rolled" OR bidi OR bidis OR beedi OR beedis OR rolie OR rolies OR paan OR gutkha OR snuff OR betel OR cigar OR cigars)	S5	OR ceas* OR stop* OR schedul* OR quits OR quitt* OR quit OR reduc* OR
OR beedi OR beedis OR rolie OR rolies OR paan OR gutkha OR snuff OR betel OR cigar OR cigars) TI ("hand-roll" OR handroll* OR "hand-rolls" OR "hand-rolled" OR bidi OR bidis OR beedi OR beedis OR rolie OR rolies OR paan OR gutkha OR snuff OR betel OR cigar OR cigars)	S4	OR ceas* OR stop* OR schedul* OR quits OR quitt* OR quit OR reduc* OR
S2 beedi OR beedis OR rolie OR rolies OR paan OR gutkha OR snuff OR betel OR cigar OR cigars)	S3	AB ("hand-roll" OR handroll* OR "hand-rolls" OR "hand-rolled" OR bidi OR bidis OR beedi OR beedis OR rolie OR rolies OR paan OR gutkha OR snuff OR betel OR cigar OR cigars)
S1 DE "Smoking Cessation"	S2	beedi OR beedis OR rolie OR rolies OR paan OR gutkha OR snuff OR betel OR cigar
	S1	DE "Smoking Cessation"

SOCIOLOGICAL ABSTRACTS

Database platform: CSA Illumina
Database coverage dates: 1952-current

Date: 31/1/2012 No. of records 191 Date limit 1985-2012

Query: (((TI=("hand-roll" OR handroll* OR "hand-rolls" OR "hand-rolled" OR bidi OR bidis OR beedi OR beedis OR rolie OR rolies OR paan OR gutkha OR snuff OR betel OR cigar OR cigars) OR AB=("hand-roll" OR handroll* OR "hand-rolls" OR "hand-rolled" OR bidi OR bidis OR beedi OR beedis OR rolie OR rolies OR paan OR gutkha OR snuff OR betel OR cigar OR cigars)) and(TI=(fading OR temporary OR (give* up) OR "giving up" OR cessat* OR withdraw* OR ceas* OR stop* OR schedul* OR quit OR quitt* OR quits OR reduc* OR abstain* OR prevent* OR abstinence OR restrict*) OR AB=(fading OR temporary OR (give* up) OR "giving up" OR cessat* OR withdraw* OR ceas* OR stop* OR schedul* OR quit OR quitt* OR quits OR reduc* OR abstain* OR prevent* OR abstinence OR restrict*))) or(TI=(tobacco WITHIN 1 control) OR (smoking WITHIN 1 control) OR (smoking WITHIN 3 services) OR (smoking WITHIN 3 service) OR (anti WITHIN 1 smoking) OR (anti WITHIN 1 tobacco) OR (control WITHIN 1 tobacco) OR (control WITHIN 1 smoking) OR (smoking WITHIN 1 anti) OR (tobacco WITHIN 1 anti) OR AB=(tobacco WITHIN 1 control) OR (smoking WITHIN 1 control) OR (smoking WITHIN 3 services) OR (smoking WITHIN 3 service) OR (anti WITHIN 1 smoking) OR (anti WITHIN 1 tobacco) OR (control WITHIN 1 tobacco) OR (control WITHIN 1 smoking) OR (smoking WITHIN 1 anti) OR (tobacco WITHIN 1 anti)) or(TI=("temporary abstinence") OR (temporar* WITHIN 1 abstain*) OR (abstain* WITHIN 1 temporar*) OR AB=("temporary abstinence") OR (temporar* WITHIN 1 abstain*) OR (abstain* WITHIN 1 temporar*)) or(TI=("controlled smoking") OR AB=("controlled smoking")) or(TI=((fading OR temporary OR (give* up) OR "giving up" OR cessat* OR withdraw* OR ceas* OR stop* OR schedul* OR quit OR quits OR quitt* OR reduc* OR abstain* OR prevent* OR abstinence OR restrict*) WITHIN 2 (smok* OR tobacco OR cigarette*))) or(AB=((fading OR temporary OR (give* up) OR "giving up" OR cessat* OR withdraw* OR ceas* OR stop* OR schedul* OR quit OR quits OR quitt* OR reduc* OR abstain* OR prevent* OR abstinence OR restrict*) WITHIN 2 (smok* OR tobacco OR cigarette*))) or(DE=("smoking"))) and((TI=((anankastic WITHIN 1 personalit*) OR "anorexia nervosa" OR (antisocial WITHIN 1 personalit*) OR ("attention deficit" WITHIN 1 disorder*) OR "body dysmorphic" OR "conduct disorder" OR "conduct disorders" OR (cyclothymic WITHIN 1 personalit*) OR "endogenous depression" OR "folie a deux" OR "mental disorder" OR "mental disorders" OR "mental illness" OR "mental illnesses" OR "mental problem" OR "mental problems") OR AB=((anankastic WITHIN 1 personalit*) OR "anorexia nervosa" OR (antisocial WITHIN 1 personalit*) OR ("attention deficit" WITHIN 1 disorder*) OR "body dysmorphic" OR "conduct disorder" OR "conduct disorders" OR (cyclothymic WITHIN 1 personalit*) OR "endogenous depression" OR "folie a deux" OR "mental disorder" OR "mental disorders" OR "mental illness" OR "mental illnesses" OR "mental problem" OR "mental problems")) or(TI=("mentally ill" OR

"obsessive compulsive" OR "panic disorder" OR "panic disorders" OR "pervasive developmental" OR "post traumatic" OR "seasonal affective" OR (affective WITHIN 1 disorder*) OR (avoidant WITHIN 1 personalit*) OR (behavio* problem*) OR (behavio* WITHIN 1 disorder*) OR (conversion WITHIN 1 disorder*) OR (eating WITHIN 1 behavio*) OR (eating WITHIN 1 disorder*) OR (overactive WITHIN 1 disorder*) OR (personality WITHIN 3 disorder*) OR agoraphobia OR Alzheimer* OR (anankastic WITHIN 1 person*) OR (antisocial WITHIN 1 person*) OR anxiety OR anxious OR (person* WITHIN 1 asocial) OR Asperger* OR autism OR autistic OR (person* WITHIN 1 avoidant) OR bipolar* OR (borderline WITHIN 1 personalit*) OR bulimia OR catatonia OR catatonic OR compulsion* OR (compulsive WITHIN 1 person*) OR (conversion WITHIN 1 disorder\$) OR cyclothymia OR delusion* OR (dependent WITHIN 1 personalit*) OR depersonali?ation OR depression* OR depressive OR dereali?ation OR disintegrative OR (person* WITHIN 1 dissocial) OR dissociation* OR dissociative OR dysthym* OR fugue OR hallucination* OR hebephreni* OR (person* WITHIN 1 histrionic)) OR AB=("mentally ill" OR "obsessive compulsive" OR "panic disorder" OR "panic disorders" OR "pervasive developmental" OR "post traumatic" OR "seasonal affective" OR (affective WITHIN 1 disorder*) OR (avoidant WITHIN 1 personalit*) OR (behavio* problem*) OR (behavio* WITHIN 1 disorder*) OR (conversion WITHIN 1 disorder*) OR (eating WITHIN 1 behavio*) OR (eating WITHIN 1 disorder*) OR (overactive WITHIN 1 disorder*) OR (personality WITHIN 3 disorder*) OR agoraphobia OR Alzheimer* OR (anankastic WITHIN 1 person*) OR (antisocial WITHIN 1 person*) OR anxiety OR anxious OR (person* WITHIN 1 asocial) OR Asperger* OR autism OR autistic OR (person* WITHIN 1 avoidant) OR bipolar* OR (borderline WITHIN 1 personalit*) OR bulimia OR catatonia OR catatonic OR compulsion* OR (compulsive WITHIN 1 person*) OR (conversion WITHIN 1 disorder\$) OR cyclothymia OR delusion* OR (dependent WITHIN 1 personalit*) OR depersonali?ation OR depression* OR depressive OR dereali?ation OR disintegrative OR (person* WITHIN 1 dissocial) OR dissociation* OR dissociative OR dysthym* OR fugue OR hallucination* OR hebephreni* OR (person* WITHIN 1 histrionic))) or(TI=((histrionic WITHIN 1 person*) OR hyperkinetic OR hypomania OR hysteria OR mania* OR manic* OR (narcissistic WITHIN 1 person*) OR (person* WITHIN 1 narcissistic) OR neurasthenia OR neurosis OR neurot* OR (person* WITHIN 1 obsessive) OR (obsessive WITHIN 1 person*) OR oligophreni* OR paranoia OR paranoid OR (person* WITHIN 1 passive-aggressive) OR (passive-aggressive WITHIN 1 person*) OR phobia* OR phobic OR posttraumatic OR psychiatr* OR psychopath* OR psychos* OR psychot* OR rett OR "rett's" OR retts OR schiz* OR sociopath* OR somati?ation OR somatoform OR (secure WITHIN 1 unit) OR (secure WITHIN 1 units) OR (secure WITHIN 1 hospital*) OR amnesi* or hypomania OR cyclothymia or dysthymia or dementia OR delirium OR hallucinosis OR delusional OR (mood WITHIN 2 disorder*) OR asthenic OR "emotionally labile" OR postencephalitic OR postconcussion* OR (trance WITHIN 1 disorder*) OR (possession WITHIN 1 disorder*) OR obsessional OR "severe stress" OR (adjustment WITHIN 1 disorder*) OR dissociate OR "multiple personality" OR neurasthenia OR (psychological WITHIN 1 disturbance*) OR (psychologically WITHIN 1 disturbed) OR suicid* OR parasuicid*) OR AB=((histrionic WITHIN 1 person*) OR hyperkinetic OR hypomania OR hysteria OR mania* OR manic* OR (narcissistic WITHIN 1 person*) OR (person* WITHIN 1 narcissistic) OR neurasthenia OR neurosis

OR neurot* OR (person* WITHIN 1 obsessive) OR (obsessive WITHIN 1 person*) OR oligophreni* OR paranoia OR paranoid OR (person* WITHIN 1 passive-aggressive) OR (passive-aggressive WITHIN 1 person*) OR phobia* OR phobic OR posttraumatic OR psychiatr* OR psychopath* OR psychos* OR psychot* OR rett OR "rett's" OR retts OR schiz* OR sociopath* OR somati?ation OR somatoform OR (secure WITHIN 1 unit) OR (secure WITHIN 1 units) OR (secure WITHIN 1 hospital*) OR amnesi* or hypomania OR cyclothymia or dysthymia or dementia OR delirium OR hallucinosis OR delusional OR (mood WITHIN 2 disorder*) OR asthenic OR "emotionally labile" OR postencephalitic OR postconcussion* OR (trance WITHIN 1 disorder*) OR (possession WITHIN 1 disorder*) OR obsessional OR "severe stress" OR (adjustment WITHIN 1 disorder*) OR dissociate OR "multiple personality" OR neurasthenia OR (psychological WITHIN 1 disturbance*) OR (psychologically WITHIN 1 disturbed) OR suicid* OR parasuicid*)) or(TI=((self WITHIN 1 harm*) OR (self WITHIN 1 injur*) OR comorbid* OR bulimi* OR anorexi* OR neuros* OR OCD OR "psychological stress" OR "psychological distress" OR "mental stress" OR "adjustment disorder" OR "adjustment disorders" OR "mental health" OR "mental healthcare") OR AB=((self WITHIN 1 harm*) OR (self WITHIN 1 injur*) OR comorbid* OR bulimi* OR anorexi* OR neuros* OR OCD OR "psychological stress" OR "psychological distress" OR "mental stress" OR "adjustment disorder" OR "adjustment disorders" OR "mental health" OR "mental healthcare")) or(TI=("mentally ill" OR "obsessive compulsive" OR "panic disorder" OR "panic disorders" OR "pervasive developmental" OR "post traumatic" OR "seasonal affective" OR (affective WITHIN 1 disorder*) OR (avoidant WITHIN 1 personalit*) OR (behavio* problem*) OR (behavio* WITHIN 1 disorder*) OR (conversion WITHIN 1 disorder*) OR (eating WITHIN 1 behavio*) OR (eating WITHIN 1 disorder*) OR (overactive WITHIN 1 disorder*) OR (personality WITHIN 3 disorder*) OR agoraphobia OR Alzheimer* OR (anankastic WITHIN 1 person*) OR (antisocial WITHIN 1 person*) OR anxiety OR anxious OR (person* WITHIN 1 asocial) OR Asperger* OR autism OR autistic OR (person* WITHIN 1 avoidant) OR bipolar* OR (borderline WITHIN 1 personalit*) OR bulimia OR catatonia OR catatonic OR compulsion* OR (compulsive WITHIN 1 person*) OR (conversion WITHIN 1 disorder*) OR cyclothymia OR delusion* OR (dependent WITHIN 1 personalit*) OR depersonali?ation OR depression* OR depressive OR dereali?ation OR disintegrative OR (person* WITHIN 1 dissocial) OR dissociation* OR dissociative OR dysthym* OR fugue OR hallucination* OR hebephreni* OR (person* WITHIN 1 histrionic)) OR AB=("mentally ill" OR "obsessive compulsive" OR "panic disorder" OR "panic disorders" OR "pervasive developmental" OR "post traumatic" OR "seasonal affective" OR (affective WITHIN 1 disorder*) OR (avoidant WITHIN 1 personalit*) OR (behavio* problem*) OR (behavio* WITHIN 1 disorder*) OR (conversion WITHIN 1 disorder*) OR (eating WITHIN 1 behavio*) OR (eating WITHIN 1 disorder*) OR (overactive WITHIN 1 disorder*) OR (personality WITHIN 3 disorder*) OR agoraphobia OR Alzheimer* OR (anankastic WITHIN 1 person*) OR (antisocial WITHIN 1 person*) OR anxiety OR anxious OR (person* WITHIN 1 asocial) OR Asperger* OR autism OR autistic OR (person* WITHIN 1 avoidant) OR bipolar* OR (borderline WITHIN 1 personalit*) OR bulimia OR catatonia OR catatonic OR compulsion* OR (compulsive WITHIN 1 person*) OR (conversion WITHIN 1 disorder*) OR cyclothymia OR delusion* OR (dependent

WITHIN 1 personalit*) OR depersonali?ation OR depression* OR depressive OR dereali?ation OR disintegrative OR (person* WITHIN 1 dissocial) OR dissociation* OR dissociative OR dysthym* OR fugue OR hallucination* OR hebephreni* OR (person* WITHIN 1 histrionic))) or(DE=("affective illness" or "anorexia nervosa" or "anxiety" or "attention deficit disorder" or "autism" or "bulimia" or "community mental health" or "community mental health centers" or "comorbidity" or "compulsivity" or "defense mechanisms" or "deinstitutionalization" or "depersonalization" or "depression psychology" or "eating disorders" or "emotionally disturbed" or "hysteria" or "mental health" or "mental health services" or "mental hospitals" or "mental illness" or "mental patients" or "narcissism" or "neurosis" or "neuroticism" or "paranoia" or "personality disorders" or "phobias" or "posttraumatic stress disorder" or "psychiatry" or "psychosis" or "schizophrenia" or "senility" or "sociopathic personality")))

SOCIAL POLICY AND PRACTICE

Database host: OVID

Date searched: 10/2/2012, issue 201201

Number of records: 273

- 1 (hospital or hospitals).af. (14403)
- 2 (mental* or Psychiatr* or disorder or disorders or schiz* or Rett or Retts or hysteria or hallucin* or dysthymi* or dissociativ* or depression or depressive or dependency or delusion* or dementia* or cyclothymic or delirium or rehabilitation or affective or psychot* or pyschos* or anorexi* or anankastic* or anxiety or anxious or alzheimer* or "attention deficit" or avoidant or bipolar or dysmorphi* or (borderline adj1 personalit*) or bulimi* or catatoni* or "child behavior" or "child behaviour" or compulsive or pica or munchausen or "impulse control" or asthenia or "stereotypic movement" or dyslexi* or "binge eating" or capgras or "developmental disabilities" or "developmental disability" or "child development" or factitious or somatoform or somatic* or sociopath* or posttraumatic or "post traumatic" or phobic or phobia* or "passive aggressive" or paranoid or paranoia or oligophreni* or obsessive or antisocial).af. (89985)
- 3 ("folie a deux" or panic or avoidant or "behavior problem*" or "behaviour problem*" or asperger* or autism or autistic or compulsion* or dereali?ation or depersonali?ation or disintegrative or dissocial or dissociat* or fugue or hebephreni* or histrionic or hyperkinetic or hypomania or mania* or manic* or narcissis* or neurasthenia or neurosis or neurot* or oligophreni*).af. (9412)
- 4 "secure unit* ".af. (718)
- 5 (amensi* or hypomania or cyclomania or dysthymia or asthenic or "emotionally labile" or trance or postencephalitic or postconcussion or possession or obsessional or adjustment or dissociate or "multiple personal*" or (pyschological* adj disturb*) or suicid* or parasuicid* or "self harm*" or "self injur*" or comorbid* or neuros* or OCD or "pyschological stress" or "psychological distress" or adjustment).af. (8779)
- 6 1 or 2 or 3 or 4 or 5 (104831)
- 7 (fading or temporary or "give up" or "gives up" or "given up" or "giving up" or cessat* or withdraw* or ceas* or stop* or schedul* or quit* or reduc* or abstain* or prevent* or abstinence or restrict*).ab,de,ti. (47600)
- 8 ("controlled smoking" or "tobacco control" or "smoking control" or (smoking adj3 service*) or "anti smoking" or "anti tobacco" or "temporary abstinence" or (temporar* adj abstain*)).ab,de,ti. (179)
- 9 "cigar*".ab,de,ti. (333)
- 10 smoking.ab,de,ti. (2436)
- 11 tobacco.ab,de,ti. (790)
- 12 9 or 10 or 11 (2698)
- 13 7 and 12 (970)
- 14 8 or 13 (1038)
- 15 6 and 14 (275)
- 16 ((mental adj health*) or mentally or (mental* adj ill*) or (mental adj problem*) or (mental adj disorder*) or Psychiatr* or disorder or disorders or schiz* or Rett or Retts or hysteria or hallucin* or dysthymi* or dissociativ* or depression or depressive or dependency or delusion* or dementia* or cyclothymic or delirium or rehabilitation or affective or psychot* or pyschos* or anorexi* or anankastic* or anxiety or anxious or alzheimer* or "attention deficit" or avoidant or bipolar or dysmorphi* or (borderline adj1 personalit*) or bulimi* or catatoni* or "child behavior" or "child behaviour" or compulsive or pica or munchausen or "impulse control" or asthenia or "stereotypic movement" or dyslexi* or "binge eating" or capgras or "developmental disabilities" or

"developmental disability" or "child development" or factitious or somatoform or somatic* or sociopath* or posttraumatic or "post traumatic" or phobic or phobia* or "passive aggressive" or paranoid or paranoia or oligophreni* or obsessive or antisocial).af,ab,ti. (86975)

- 17 1 or 3 or 4 or 5 or 16 (102186)
- 18 14 and 17 (273)

SOCIAL SCIENCE CITATION INDEX AND CONFERENCE PROCEEDINGS CITATION INDEX, (SCIENCE, AND SOCIAL SCIENCE AND HUMANITIES)

Database platform: Web of Science Date searched 31 January 2012

Records: 3614 Search strategy: Timespan=1985-2012 Lemmatization=Off

15 #14 AND #5

14 #13 OR #10 OR #9 OR #8 OR #7 OR #6

13 #12 AND #11

12 TS=("hand-roll" OR handroll* OR "hand-rolls" OR "hand-rolled" OR bidi OR bidis OR beedi OR beedi OR rolie OR rolies OR paan OR gutkha OR snuff OR betel OR cigar OR cigars)

11 TS=((fading OR temporary OR (give* NEAR/1 up) OR "giving up" OR cessat* OR withdraw* OR ceas* OR stop* OR schedul* OR quit\$ OR quitt* OR reduc* OR abstain* OR prevent* OR abstinence OR restrict*))

10 TS=((fading NEAR/2 tobacco) OR (temporary NEAR/2 tobacco) OR ("giving up" NEAR/2 tobacco) OR (ceas* NEAR/2 tobacco) OR (ceas* NEAR/2 tobacco) OR (stop* NEAR/2 tobacco) OR (schedul* NEAR/2 tobacco) OR (quit NEAR/2 tobacco) OR (quits NEAR/2 tobacco) OR (quitt* NEAR/2 tobacco) OR (reduc* NEAR/2 tobacco) OR (abstain* NEAR/2 tobacco) OR (prevent* NEAR/2 tobacco) OR (abstinence NEAR/2 tobacco) OR (restrict* NEAR/2 tobacco)) OR TS=((("give* up") NEAR/2 tobacco))

9 TS=((fading NEAR/2 cigarette\$) OR (temporary NEAR/2 cigarette\$) OR ("giving up" NEAR/2 cigarette\$) OR (cessat* NEAR/2 cigarette\$) OR (withdraw* NEAR/2 cigarette\$) OR (ceas* NEAR/2 cigarette\$) OR (stop* NEAR/2 cigarette\$) OR (schedul* NEAR/2 cigarette\$) OR (quit NEAR/2 cigarette\$) OR (quits NEAR/2 cigarette\$) OR (quitt* NEAR/2 cigarette\$) OR (reduc* NEAR/2 cigarette\$) OR (abstain* NEAR/2 cigarette\$) OR (prevent* NEAR/2 cigarette\$) OR (abstainence NEAR/2 cigarette\$) OR (restrict* NEAR/2 cigarette\$)) OR TS=((("give* up") NEAR/2 cigarette\$))

8 TS=(("give* up") NEAR/2 smok*)

7 TS=((fading NEAR/2 smok*) OR (temporary NEAR/2 smok*) OR ("giving up" NEAR/2 smok*) OR (cessat* NEAR/2 smok*) OR (withdraw* NEAR/2 smok*) OR (ceas* NEAR/2 smok*) OR (stop* NEAR/2 smok*) OR (schedul* NEAR/2 smok*) OR (quit NEAR/2 smok*) OR (quits NEAR/2 smok*) OR (quitt* NEAR/2 smok*) OR (reduc* NEAR/2 smok*) OR (abstain* NEAR/2 smok*) OR (prevent* NEAR/2 smok*) OR (abstinence NEAR/2 smok*) OR (restrict* NEAR/2 smok*))

6 TS=("temporary abstinence" OR (temporar* NEAR/1 abstain*) OR (abstain* NEAR/1 temporar*) OR (controlled NEAR/1 smoking))

5 1,293,776 #4 OR #3 OR #2 OR #1

4 TS=((self NEAR/1 harm*) OR (self NEAR/1 injur*) OR comorbid* OR bulimi* OR anorexi* OR neuros* OR OCD OR "psychological stress" OR "psychological distress" OR "mental stress" OR "adjustment disorder\$" OR "mental health" OR "mental healthcare")

3 TS=((histrionic NEAR/1 person*) OR hyperkinetic OR hypomania OR hysteria OR mania* OR manic* OR (narcissistic NEAR/1 person*) OR (person* NEAR/1 narcissistic) OR neurasthenia OR neurosis OR neurot* OR (person* NEAR/1 obsessive) OR (obsessive NEAR/1 person*) OR oligophreni* OR paranoia OR paranoid OR (person* NEAR/1 passive-aggressive) OR (passive-aggressive NEAR/1 person*) OR phobia\$ OR phobic OR posttraumatic OR psychiatr* OR psychopath* OR psychos* OR psychot* OR rett OR (rett NEAR/2 s) OR retts OR schiz* OR sociopath* OR somati?ation OR somatoform OR (secure NEAR/1 unit\$) OR (secure NEAR/1 hospital\$) OR amnesi* or hypomania OR cyclothymia or dysthymia or dementia OR delirium OR hallucinosis OR delusional OR (mood NEAR/2 disorder\$) OR asthenic OR "emotionally labile" OR postencephalitic OR postconcussion* OR (trance NEAR/1 disorder\$) OR (possession NEAR/1 disorder\$) OR obsessional OR "severe stress" OR (adjustment NEAR/1 disorder\$) OR dissociate OR "multiple personality" OR neurasthenia OR (psychological NEAR/1 disturbance\$) OR (psychologically NEAR/1 disturbed) OR suicid* OR parasuicid*)

2 TS=("mentally ill" OR "obsessive compulsive" OR "panic disorder" OR "panic disorders" OR "pervasive developmental" OR "post traumatic" OR "seasonal affective" OR (affective NEAR/1 disorder\$) OR (avoidant NEAR/1 personalit*) OR (behavio* problem\$) OR (behavio* NEAR/1 disorder\$) OR (conversion NEAR/1 disorder\$) OR (eating NEAR/1 behavio*) OR (eating NEAR/1 disorder\$) OR (overactive NEAR/1 disorder\$) OR (personality NEAR/3 disorder\$) OR agoraphobia OR Alzheimer* OR (anankastic NEAR/1 person*) OR (antisocial NEAR/1 person*) OR anxiety OR anxious OR (person* NEAR/1 asocial) OR Asperger* OR autism OR autistic OR (person* NEAR/1 avoidant) OR bipolar* OR (borderline NEAR/1 personalit*) OR bulimia OR catatonia OR catatonic OR compulsion* OR (compulsive NEAR/1 person*) OR (conversion NEAR/1 disorder\$) OR cyclothymia OR delusion* OR (dependent NEAR/1 personalit*) OR depersonali?ation OR depression* OR desociative OR dereali?ation OR disintegrative OR (person* NEAR/1 dissocial) OR dissociation* OR dissociative OR dysthym* OR fugue OR hallucination* OR hebephreni* OR (person* NEAR/1 histrionic))

1 TS=((anankastic NEAR/1 personalit*) OR "anorexia nervosa" OR (antisocial NEAR/1 personalit*) OR ("attention deficit" NEAR/1 disorder\$) OR "body dysmorphic" OR "conduct disorder" OR "conduct disorders" OR (cyclothymic NEAR/1 personalit*) OR "endogenous depression" OR "folie a deux" OR "mental disorder" OR "mental disorders" OR "mental illnesses" OR "mental problem" OR "mental problems")

UK CLINICAL RESEARCH NETWORK PORTFOLIO DATABASE

Search date: 17/2/2012 Number of records: 3

Search:

All topic areas,

Title/ research summary: smoke, smoking, tobacco, smoke-free, smokefree (one of the words)

APPENDIX 1B. WEBSITES SEARCH SUMMARY

Websites searched		Results	
1.	Smoke free http://smokefree.nhs.uk	0	
2.	NHS Centre for Smoking Cessation and Training	4	
	http://www.ncsct.co.uk/		
3.	Action on Smoking and Health (ASH) http://www.ash.org.uk	5	
4.	Treat tobacco.net	0	
	http://www.treatobacco.net/en/index.php		
5.	Society for Research on Nicotine and Tobacco	0	
	http://www.srnt.org		
6.	International Union against Cancer http://www.uicc.org	0	
7.	WHO Tobacco Free Initiative (TIF)	0	
	http://www.who.int/tobacco/en		
8.	International Tobacco Control Policy Evaluation Project	0	
	http://www.itcproject.org		
9.	Tobacco Harm Reduction	0	
	http://www.tobaccoharmreduction.org/index.htm		
10.	Current controlled trials www.controlled-trials.com	0	
11.	Association for the treatment of tobacco use and	0	
	dependence (ATTUD) www.attud.org		
12.	National Institute on drug abuse- the science of drug abuse	1	
	and addiction http://www.nida.nih.gov/nidahome.html		
13.	NICE	0	
14.	Public health observatories	1	
15.	Scottish Government	1	
16.	Welsh Assembly Government	0	
17.	NHS Evidence	15	
18.	Joseph Rowntree Foundation	0	
19.	UK Centre for Tobacco Control Studies	8	
Total no of articles found		35	
Total no. o	f new articles entered into ER4 ^a	15	

Note. ^a Twenty of the documents found through web searches had already been captured by the electronic search of databases.

APPENDIX 2. INCLUSION DECISION QUESTIONS APPLIED AT TITLE AND ABSTRACT SCREENING STAGE

Criterion	Guidance notes	Decision
1. YEAR: Was the document	Include studies published during or after 1980, exclude studies before 1980.	If yes, proceed to 2.
published during or after 1980?		
		If no, use EX1 – NOT YEAR
2. EMPIRICAL RESEARCH: does	This can include primary research, in that data have been collected during that study through	If yes, proceed to 3.
document report on a piece of	interaction with or observation of study participants, or secondary research, such as systematic	
research?	reviews of the literature. MUST have methodology section.	If no, use EX2 – NOT
	Examples of non-research documents include opinion pieces, commentaries, or legislation	EMPIRICAL RESEARCH
3. SMOKING CESSATION: Does the	This includes smoking cessation or temporary abstinence approaches, and any approaches used	If yes, proceed to 4.
title or abstract refer to smoking	by, or with, health professionals to increase recording, identification and/or referral to stop	
cessation interventions/ services?	smoking services or mental healthcare-based stop-smoking services.	If no, use EX3 – NOT
	We will include any pharmacological, psychological or self-help intervention that aims to assist	SMOKING CESSATION
	with smoking cessation or temporary abstinence. Interventions of relevance can include	
	pharmacological interventions, administered alone or in combination with other interventions;	
	psychological interventions, including behavioural support, counselling and advice (with and	
	without a pharmacological intervention); self-help approaches to smoking cessation or temporary	
	abstinence without additional support. Psychological interventions could include concomitant use	
	of pharmacological interventions to assist with cessation prior to the target quit date; however,	
	use of pharmacological interventions needs to be equivalent in the active and comparator groups	
	before and after cessation. Psychological interventions could be offered with the pharmacological	
	intervention; however, the type and intensity of support needs to be comparable between the	
	active and comparator groups. Pharmacological interventions that have not been currently	
	licensed for temporary abstinence will also be eligible for inclusion. We will include any strategies,	
	protocols or systems used by relevant health professionals to help identify smokers, record advice	
	given and refer them to services, alone and share information between different groups of health	
	professionals and across the care pathway.	
4. MENTAL HEALTH: Is the study	This includes assessment, care and treatment for people with severe mental illness in hospitals,	If yes, proceed to 5.

(or a component of it) conducted in	outpatient clinics and the community, as well as intensive services in psychiatric units and	
a mental health secondary care	secure hospitals.	If no, use EX4 – NOT MENTAL
setting, or does it include patients or workers in mental health services, or family/friends/visitors of mental health patients?	This includes people who use secondary care mental health services (including those who are in the process of being referred to, or have recently been discharged from: child, adolescent, adult and older people's mental health services inpatient, residential and long-term care for severe mental illness in a hospital, psychiatric and specialist unit or secure hospital). This includes those who live in the same household as someone who is using secondary care mental health services, such as partners, parents, other family members and carers. Includes those who visit people in secondary care mental health settings. This includes those who work in secondary care mental health settings, in particular, those who have direct contact with people using the services (also includes support staff, volunteers, those working for agencies or as locums, and staff employed by contractors.)	HEALTH
	working for agencies or as locums, and starr employed by contractors.)	
5. RESEARCH DESIGN: Is the study	The study must be a comparison design or include views/process data on barriers and	If yes, proceed to 6.
design a comparison (e.g.,	facilitators. Eligible comparison designs: reviews of reviews, systematic reviews and guidelines	
controlled trials, before-and-after)	(including NICE guidelines), randomised controlled trials, controlled trials, controlled before and	If no, use EX5 – NOT
and/or views or process evaluation	after studies, interrupted time series, and uncontrolled before and after studies.	RESEARCH DESIGN
(e.g., interviews, surveys)?	Eligible views/process evaluations: This includes trials (controlled and non-controlled), descriptive studies (including questionnaire surveys, and process evaluations), qualitative studies (including, but not restricted to, ethnographies, phenomenologies, and grounded theory studies), discussion papers or reports, and 'views studies' (which are written based on a multiple perspective approach with an emphasis on guidance for health professionals). Single case studies should be excluded.	
6 FFFFCTIVENESS, Door the attribute	The study must evaluate the effectiveness of intervention (or interventions) with an three-char	If you was INI1
6. EFFECTIVENESS: Does the study	The study must evaluate the effectiveness of intervention (or interventions) either through a	If yes, use IN1 -
evaluate the effectiveness of an	comparison with a control group or comparison across time, or through reviews of the evidence.	EFFECTIVENESS.
intervention?	Specifically: reviews of reviews, systematic reviews and guidelines (including NICE guidelines), randomised controlled trials, controlled trials, controlled before and after studies, interrupted	Then proceed to 6.

Review 5: Appendices

	time series, and uncontrolled before and after studies.	If no, proceed to 7.
7. BARRIERS/FACILITATORS: Does	This includes trials (controlled and non-controlled), descriptive studies (including questionnaire	If yes, use IN2 -
the title or abstract include barriers	surveys, and process evaluations), qualitative studies (including, but not restricted to,	BARRIERS/FACILITATORS.
or facilitators (including knowledge,	ethnographies, phenomenologies, and grounded theory studies), discussion papers or reports, and	
attitudes and beliefs) of using or	'views studies' (which are written based on a multiple perspective approach with an emphasis on	End of criteria.
implementing smoking cessation	guidance for health professionals)	
interventions/ services?		

APPENDIX 3. CHECKLIST FOR SCREENING OF FULL TEXT ARTICLES AND DATA EXTRACTION FORMS

CHECKLIST FOR SCREENING OF FULL TEXT ARTICLES

Criterion	Guidance notes	Decision
Type of Participant	To include mental health staff and participants with a current mental health diagnosis which meets diagnostic criteria to be included: schizophrenia, schizotypal and delusional disorders; mood (affective) disorders; neurotic, stress-related and somatoform disorders; Eating disorders; specific personality disorders, mixed and other personality disorders, enduring personality changes; pervasive developmental disorders; hyperkinetic disorder, conduct disorder, mixed disorders of conduct and emotions.	
2. Phenomena of Interest	To consider barriers or facilitators (knowledge, attitudes and beliefs) of using or implementing smoking cessation or temporary abstinence approaches, and any approaches used by, or with, mental health professionals/care providers/the wider care team to increase recording, identification and/or referral to SSS or mental healthcare-based SSS.	
3. Study design	To include qualitative and quantitative evidence and systematic reviews. To include trials (controlled and non-controlled), descriptive studies (including questionnaire surveys, and process evaluations), qualitative studies (including ethnographies, phenomenologies, and grounded theory studies), discussion papers or reports, and 'views studies' (based on a multiple perspective approach with an emphasis on guidance for health professionals). To consider other paradigms if not based on the interpretative paradigm.	

DATA EXTRACTION FORMS

REVIEW 5 DATA EXTRACTION FORM (qualitative data)

Reviewer name:	Date form completed:	
Study Author and Year:		
Title:		
	Details	Score

	Details	Score
Design of study		Appropriate
(Quantitative/qualitative) – is a qualitative approach appropriate?		
		Inappropriate
		Not sure
Study Aim (testing an intervention or opinion/view based) — is the study clear in what it seeks to do? Is the purpose of the study discussed? Is there		Clear
	•	Unclear
adequate/appropriate reference to the		Mixed
literature? Are underpinning values/assumptions/theory discussed?		
Study design		Defensible
How defensible/rigorous is the research		Indefensible
design/methodology? Is it appropriate?		indefensible
Is the rationale given?		Not sure
Are there clear accounts of the		
rationale/justification for the sampling, data collection and data analysis techniques used? Is		
the selection of cases/sampling strategy		
theoretically justified?		Clear
Context of study Is the context clearly described?		Clear
Are the characteristics of the participants and		Unclear
settings clearly defined? Were observations		Not sure
made in a sufficient variety of circumstances? Was context bias considered?		
(Inpatient/community/unknown)		
Participants – inclusion and exclusion criteria (MH diagnosis /demographics/sample size)		Clear
		Unclear
		Not sure /
		inadequately
		reported
Methods		Appropriately
How well was the data collection carried out? Are the data collection methods clearly		Inappropriately
described? Were the appropriate data collected		арргорпассту

to addressed the research question? Was the	Not sure /
data collection and record keeping systematic?	inadequately
	reported
Were the methods reliable?	Reliable
Was data collected by more than one method? Is the justification for triangulation, or for not	Unreliable
triangulating? Do the methods investigate what they claim to?	Not sure
Role of Researcher	Clearly described
Is the role of the researcher clearly described?	Unclear
	Not described
Reflexive statement given?	Yes
	No

Themes

- 1. Staff knowledge, skills, and competencies
- 2. Systems and policies
- 3. Illness related issues
- 4. Environmental /psychological issues
- 5. Cessation i) intervention related ii) services related

<u>Barriers</u>	
Themes	
For cessation or	
abstinence.	
Used by MH	
professionals/care providers/care	1.
teams/referrals to SSS.	2.
Community, primary, and secondary care	3.
mental health care	4.
providers	
Evidence or opinion	5. i)
based.	ii)
	11)

	T
<u>Facilitators</u>	
Th	
Themes	
For cessation or	1.
abstinence.	
	2.
Used by MH	
professionals/care	3.
providers/care	
teams/referrals to SSS.	4.
Community, primary,	
and secondary care	5.
mental health care	i)
providers	
	ii)
Evidence or opinion	
based.	
~~~	

Quality			
Is the data analysis sufficiently rigorous? Is the procedure explicit, how systematic is the analysis, is it clear how the themes were derived?	Rigorous	Not rigorous	Not sure/not reported
Are the data 'rich'? How well are the contexts of the data described? Has the diversity of perspective and content been explored? How well has the detail and depth been demonstrated?	Rich	Poor	Not sure/not reported
Is the analysis reliable? Did more than one researcher theme and code transcripts/data? If so, how were differences resolved?	Reliable	Unreliable	Not sure/not reported
Are the findings convincing? Are the findings clearly presented? Are the findings internally coherent?	Convincing	Not convincing	Not sure
Are the findings relevant to the aims of the study?	Relevant	Irrelevant	Partially relevant
Conclusions  How clear are the links between data, interpretation and conclusion? Are the conclusions plausible and coherent?  Have alternative explanations been	Adequate	Inadequate	Not sure

1 1 11: 125 11:	I		
explored and discounted? Does this			
enhance the understanding of the			
research topic? Are the implications of			
the research clearly defined? Is the			
adequate discussion of any limitation			
encountered?			
Ethics	Appropriate	inappropriate	Not sure/not reported
How clear and coherent is the			
reporting of ethics?			
Have ethical issues been taken into			
consideration?			
Are they adequately discussed			
Have the consequences of the			
research been considered, i.e. raising			
expectations, changing behaviour?			
Was the study approved by an ethics			
committee?			
Policy and Practice	<u> </u>		
Policy and Practice			
Generalisability			
To what extent are the study findings			
generalisable? What is the country of			
study? How applicable are the study			
findings to the system in the UK?			
Implications for policy			
implications for policy			
Implications for practice			
Overall assessment	++ +	-	
As far as can be ascertained from the			
paper, how well was the study			illed, where they have not been
conducted?		n are very unlikely to al	
	+ Some checklist crite	ria have been fulfilled,	where they have not been
	fulfilled, or not adequ	ately describe, the con-	clusion are unlikely to alter
	- Few or no checklist	criteria have been fulfill	led and the conclusions are likely
	or very likely to alter		
	21,21, 12 0.100		

Reviewer name:

Title:

described?

Do the selected participants or areas

represent the eligible population or

Study Author and Year:

## **REVIEW 5 DATA EXTRACTION FORM (Survey data)**

Date form completed:

Study Design	
Design of study	Appropriate
	Inappropriate
	Парргорпасе
	Not sure
Study Aim	Clear
(testing an intervention or	
opinion/view based) – is the study	Unclear
clear in what it seeks to do?	Mixed
Is the purpose of the study discussed? Is there adequate/appropriate	
reference to the literature? Are	
underpinning	
values/assumptions/theory discussed?	
Study methods	Defensible
How defensible/rigorous is the	Indofonsible
research design/methodology?	Indefensible
Is it appropriate? Is the rationale given?	Not sure
is the rationale given:	
Context of study	Clear
Is the context clearly described?	_
Are the characteristics of the	Unclear
participants and settings clearly	Not sure
defined?	Not said
Were observations made in a	
sufficient variety of circumstances?	
(Inpatient/community/unknown)	
Deputation and catting	
Population and setting	
Is the source population or source	++
area well described?	+
Was the country (e.g. developed or	_
nondeveloped, type of healthcare	NR
system), setting (primary schools,	NA
community centres etc.), location (urban, rural), population	
demographics etc. adequately	

++

area?		+
Was the method of selection of		·
participants from the eligible		_
population well described?		
What % of selected individuals agreed		NR
to participate? Were there any		NK
sources of bias? Were the		NA
		INA
inclusion/exclusion criteria explicit		
and appropriate?		
Type/s of mental Illness the		
study/staff members/carers are		
dealing with		
(Schizophrenia/depression/mood		
affective disorder)		
Data collection		Appropriately
How well was the data collection		la sur a di di di
carried out?		Inappropriately
Are the data collection methods		Not sure /
clearly described? Were the		*
appropriate data collected to address		inadequately
the research question? Was the data		reported
collection and record keeping		
systematic?		
Overall applicability/relevance of conte	low marginal	
Results		
Number of participants		
Age (mean, SD, range):		
Sex (n, % male):		
Mental Illness / Staff grade break		
·		
down.		
Analysis		
Are there clear accounts of the data		Clear
analysis techniques used?		Unalaga
		Unclear
		Not sure

## Themes

- Staff knowledge, skills, and competencies
   Systems and policies

- 3. Illness related issues
- 4. Environmental /psychological issues
- 5. Support needed/suggested (facilitators)
- 6. Cessation i) intervention related ii) services related

<u>Barriers</u>	
Themes	
	1.
	2.
	3.
	4.
	5.
	6.

<u>Facilitators</u>	
Themes	1.
	2.
	3.
	4.
	5.
	6.

^{**}For surveys: reference to table (table number/topic/page number)*:

Is the data analysis sufficiently rigorous? Is the procedure explicit, how systematic is the analysis, is it clear how the themes were derived? Triangulation? More than one researcher?	Rigorous	Not rigorous	Not sure/not report	ted NA
Are the findings generalisable to the source population (i.e. externally valid)?  Are there sufficient details given about the study to determine if the findings are generalisable to the source population? Consider: participants, outcomes, resource and policy implications.				++ + - NR NA
Applicability to UK setting?				High Medium Low
Policy and practice  Implications for policy  Implications for practice				

Overall scoring

++ + not sure

## Scoring from NICE guidelines

Checklist items are worded so that one of five responses is possible:

- ++ Indicates that for that particular aspect of study design, the study has been designed/conducted in such a way as to minimise the risk of bias.
- + Indicates that either the answer to the checklist question is not clear from the way the study is reported, or that the study may not have addressed all potential sources of bias for that particular aspect of study design.
- Should be reserved for those aspects of the study design in which significant sources of bias may persist.

**Not reported (nr)** should be reserved for those aspects in which the study under review fails to report how they have/might have been considered.

**Not applicable (na)** Should be reserved for those study design aspects which are not applicable given the study design under review.

## APPENDIX 4. REFERENCES TO INCLUDED STUDIES

#### **PRIMARY STUDIES**

**Apodaca 2007:** Apodaca Timothy, Abrantes Ana, Strong Daivd, Ramsey Susan, Brown Richard (2007) Readiness to change smoking behaviour in adolescents with psychiatric disorders. Addictive Behaviours. 32(6):1119-1130.

**Ashton 2010:** Ashton Maxie, Lawn Sharon, Hosking Jessica R; (2010) Mental health workers' views on addressing tobacco use.. Australian and New Zealand Journal of Psychiatry. 44(9): 846-851.

**Dickens 2004:** Dickens G L; Stubbs J H; Haw C M; (2004) Smoking and mental health nurses: a survey of clinical staff in a psychiatric hospital. Journal of Psychiatric And Mental Health Nursing. 11(4): 445-451.

**Dickens 2005:** Dickens G, Stubbs J, Popham R, Haw C (2005) Smoking in a forensic psychiatric service: a survey of inpatients' views. Journal of Psychiatric And Mental Health Nursing. 12(6): 672-678.

**Dickerson 2011:** Dickerson Faith, Bennett Melanie, Dixon Lisa, Burke Erin, Vaughan Crystal, Delahanty Janine, DiClemente Carlo (2011) Smoking cessation in persons with serious mental illnesses: the experience of successful quitters. Psychiatric Rehabilitation Journal. 34(4): 311-316.

**Edmonds 2007:** Edmonds N, Bremner J (2007) Improving access to stop smoking support for people with mental health problems. J Public Mental Health. 6(1): 10-19.

**Essenmacher 2009:** Essenmacher Carol, Karvonen-Gutierrez Carrie, Lynch-Sauer Judith, Duffy Sonia A; (2009) Staff's attitudes toward the delivery of tobacco cessation services in a primarily psychiatric Veterans Affairs hospital. Archives Of Psychiatric Nursing. 23(3): 231-242.

**Goldberg 1996:** Goldberg Joel O; Moll Sandra, Washington Anne (1996) Exploring the challenge of tobacco use and schizophrenia. Psychiatric Rehabilitation Skills. 1(2): 51-63.

**Green 2005:** Green Margaret A; Clarke Diana E; (2005) Smoking reduction & cessation: a hospital based survey of outpatients' attitudes. Journal of Psychosocial Nursing And Mental Health Services. 43(5): 18-25.

**Himelhoch 2003:** Himeloch Seth, Daumit Gail; (2003) To whom do psychiatrists offer smoking-cessation counseling? American Journal of Psychiatry. 160:2228-2230.

**Johnson 2009:** Johnson Joy L; Malchy Leslie A; Ratner Pamela A; Hossain Shahadut, Procyshyn Ric M; Bottorff Joan L; Groening Marlee, Gibson Peter, Osborne Marg, Schultz Annette (2009) Community mental healthcare providers' attitudes and practices related to smoking cessation interventions for people living with severe mental illness. Patient Education and Counseling. 77(2):289-295.

**Kelly 2010:** Kelly D L; Gallagher H, Lo S, Wright K, Moolchan E, Feldman S, Liu F, McMahon R, Richardson C, Wehring H, Boggs D, Heishman S (2010) motivators for smoking cessation and knowledge and perception of smoking risks/consequences among people with schizophrenia compared to normal controls. Schizophrenia Research. 117: 309-310.

**Landow 1995:** Landow L, Szetela B, Know M A; (1995) Reducing smoking among psychiatric inpatients: a survey of psychiatrists. American Journal Of Public Health. 85(8 Pt 1): 1169-1169.

**Lawn 2002:** Lawn Sharon J; Pols Rene G; Barber James G; (2002) Smoking and Quitting: A Qualitative Study with Community-Living Psychiatric Clients. Social Science and Medicine. 54(1,): 93-104.

**Lawn 2004:** Lawn Sharon J; (2004) Systemic barriers to quitting smoking among institutionalised public mental health service populations: A comparison of two Australian sites.. International Journal of Social Psychiatry. 50(3): 204-215.

**Lawn 2006:** Lawn Sharon, Condon Judith (2006) Psychiatric nurses' ethical stance on cigarette smoking by patients: determinants and dilemmas in their role in supporting cessation. International Journal of Mental Health Nursing. 15(2):

**Lubman 2007:** Lubman Dan I; Jorm Anthony F; Morgan Amy J; (2007) Psychiatrists' views of the helpfulness of reducing cigarette use for young people with mental disorders. (Correspondence). US: Informa Healthcare.

**Lucksted 2000:** Lucksted Alicia, Dixon Lisa B, Sembly Joseph B; (2000) A fouc group pilot study of tobacco smoking among psychosocial rehabilitation clients. Psychiatric Services. 51(12):1544-1548.

**McNally 2010:** McNally Lisa, Ratschen Elena (2010) The delivery of stop smoking support to people with mental health conditions: a survey of NHS stop smoking services. BMC Health Services Research. 10:179-183.

**Mikhailovich 2008:** Mikhailovich Katja, Morrison Paul (2008) An evaluation of a smoking cessation program for special populations in Australia. Journal of Smoking Cessation. 3(1): 50-56.

Morris 2009: Morris Chad D; Waxmonsky Jeanette A; May Mandy G; Giese Alexis A; (2009) What do persons with mental illnesses need to quit smoking? Mental health consumer and provider perspectives. Psychiatric Rehabilitation Journal. 32(4): 276-284.

**O'Donovan 2009:** O'Donovan Geraldine (2009) Smoking prevalence among qualified nurses in the Republic of Ireland and their role in smoking cessation. International Nursing Review. 56,(2,): . 230-236.

**Parker 2012:** Parker C, McNeill A, Ratschen E; (2012) Tailored tobacco dependence support for mental health patients: a model for inpatient and community services. Addiction. 107(Suppl 2):18-25.

**Price 2007a:** Price James H; Sidani Jaime E; Price Joy A; (2007) Child and adolescent psychiatrists' practices in assisting their adolescent patients who smoke to quit smoking. Journal of The American Academy Of Child And Adolescent Psychiatry. 46(1): 60-67.

**Price 2007b:** Price James H, Ambrosetti Lisa M, Sidani Jaime E, Price Joy A; (2007) Psychiatrists' smoking cessation activities with Ohio community mental health center patients. Community Mental Health Journal.43(3):251-266.

**Prochaska 2005:** Prochaska Judith J; Fromont Sebastien C; Hall Sharon M; (2005) How prepared are psychiatry residents for treating nicotine dependence?. Academic Psychiatry: The Journal Of The American Association Of Directors Of Psychiatric Residency Training And The Association For Academic Psychiatry. 29(3): 256-261.

**Prochaska 2006:** Prochaska Judith J; Fromont Sebastien C; Louie Alan K; Jacobs Marc H; Hall Sharon M; (2006) Training in Tobacco Treatments in Psychiatry: A National Survey of Psychiatry Residency Training Directors.. Academic Psychiatry. 30(5): 372-378.

**Ratschen 2009a:** Ratschen Elena, Britton John, Doody Gillian, Leonardi-Bee Jo, McNeill Ann; (2009) Tobacco dependence, treatment and smoke-free policies: a survey of mental health professionals' knowledge and attitudes. General Hospital Psychiatry. 31:576-582.

**Ratschen 2009b:** Ratschen Elena, Britton John, Doody Gillian, McNeill Ann; (2009) Smoke-free policy on acute mental health wards: avoiding the pitfalls. General Hospital Psychiatry. 31(2):131-136.

**Ratschen 2010b:** Ratschen Elena, Britton John, Doody Gillian, McNeill Ann; (2010) Smoking attitudes, behaviour and nicotine dependence among mental health acute inpatients: an exploratory study. International Journal of Social Psychiatry. 56(2):107-118.

**Sarna 2009:** Sarna Linda, Bialous Stella Aguinaga; Wells Marjorie J; Kotlerman Jenny (2009) Smoking among psychiatric nurses: Does it hinder tobacco dependence treatment?. Journal of the American Psychiatric Nurses Association. 15(1): 59-67.

**Scherer unpublished:** Scherer Edson, Scherer Zeyne; (unpublished) Patients, families, and professionals' opinion about the smoking habit at a psychiatric infirmary.

**Secker-Walker 1994:** Secker-Walker Roger H; Solomon Laura J; Flynn Brian S; Dana Gregory S; (1994) Comparisons of the smoking cessation counseling activities of six types of health professionals.. Preventive Medicine: An International Journal Devoted to Practice and Theory. 23(6): 800-808.

**Sharp 2009:** Sharp Daryl L; Blaakman Susan W; Cole Robert E; Evinger James S; (2009) Report from a national tobacco dependence survey of psychiatric nurses. Journal Of The American Psychiatric Nurses Association. 15(3): 172-181.

**Sidani 2011:** Sidani Jaime E; Price James H; Dake Joseph A; Jordan Timothy R; Price Joy A; (2011) Practices and perceptions of mental health counselors in addressing smoking cessation.. Journal of Mental Health Counseling. 33(3): 264-282.

**Snyder 2008:** Snyder Marsha, McDevitt Judith, Painter Susan (2008) Smoking cessation and serious mental illness. Archives of Psychiatric Nursing. 22(5): 297-304

**Solty 2009:** Solty Heidi, Crockford David, White William D; Currie Shawn (2009) Cigarette smoking, nicotine dependence, and motivation for smoking cessation in psychiatric inpatients.. The Canadian Journal of Psychiatry / La Revue canadienne de psychiatrie. 54(1): 36-45.

**Stubbs 2004:** Stubbs Jean, Haw Camilla, Garner Liz; (2004) Survey of staff attitudes to smoking in large psychiatric hospital. Psychiatric Bulletin. 28:204-207.

**Tidey 2009:** Tidey Jennifer W; Rohsenow Damaris J; (2009) Smoking expectancies and intention to quit in smokers with schizophrenia, schizoaffective disorder and non-psychiatric controls. Schizophrenia Research. 115(2-3): 310-316.

**Tong 2010:** Tong E K; Strouse R, Hall J, Kovac M, Schroeder S A; (2010) National survey of U.S. health professionals' smoking prevalence, cessation practices, and beliefs. Nicotine and Tobacco Research. 12(7): 724-733.

**Tsourtos 2011:** Tsourtos George, Ward R, Muller Robert, Lawn Sharon, Winefield H, Hersh Deborah, Coveney John (2011) The importance of resilience and stress to maintaining smoking abstinence and cessation: a qualitative study in Australia with people diagnosed with depression.. Health & Social Care in the Community. 19(3): 299-307.

**Weinberger 2008:** Weinberger Andrea H; Reutenauer Erin L; Vessicchio Jennifer C; George Tony P; (2008) Survey of clinician attitudes toward smoking cessation for psychiatric and substance abusing clients. Journal of Addictive Diseases. 27(1): 55-63.

**Williams 2009:** Williams Jill M; Steinberg Marc L; Zimmermann Mia Hanos; Gandhi Kunal K; Lucas Gem-Estelle, Gonsalves Dawn A; Pearlstein Ivy, McCabe Philip, Galazyn Magdalena, Salsberg Edward (2009) Training psychiatrists and advanced practice nurses to treat tobacco dependence.. Journal of the American Psychiatric Nurses Association. 15(1): 50-58.

Williams 2011: Williams Jill M; Zimmermann Mia Hanos; Steinberg Marc L; Gandhi Kunal K; Delnevo Cris, Steinberg Michael B; Foulds Jonathan (2011) A comprehensive model for mental health tobacco recovery in New Jersey.. Administration and Policy in Mental Health and Mental Health Services Research. 38(5): 368-383.

Wye 2009: Wye Paula M; Bowman Jennifer A; Wiggers John H; Baker Amanda, Knight Jenny, Carr Vaughan J; Terry Margarett, Clancy Richard (2009) Smoking restrictions and treatment for smoking: Policies and procedures in psychiatric inpatient units in Australia.. Psychiatric Services. 60(1): 100-107.

**Wye 2010:** Wye P, Bowman J, Wiggers J, Baker A, Carr V, Terry M, Knight J, Clancy R (2010) Providing nicotine dependence treatment to psychiatric inpatients: the views of Australian nurse managers.. Journal of Psychiatric & Mental Health Nursing. 17(4): 319-328.

**Ziedonis 1997:** Ziedonis D M; George T P; (1997) Schizophrenia and nicotine use: Report of a pilot smoking cessation program and review of neurobiological and clinical issues. Schizophrenia Bulletin. 23(2): 247-254.

**Zvolensky 2005:** Zvolensky M J; Baker K, Yartz A R; Gregor K, Leen-Feldner E W; Feldner M T; (2005) Mental health professionals with a specialty in anxiety disorders: Knowledge, training, and perceived competence in smoking cessation practices. Cognitive and Behavioral Practice. 12(3): 312-318.

#### **DISCUSSION PIECES**

**Campion 2008:** Campion Jonathan, Checkinski Ken, Nurse Jo, McNeill Ann; (2008) Smoking by people with mental illness and benfits of smoke-free mental health services. Advances in psychiatric treatment. 14:217-228.

**Ratschen 2010a:** Ratschen Elena, Britton John, McNeill Ann; (2010) The smoking culture in psychiatry: time for change. British Journal of Psychiatry. 198:6-7.

# APPENDIX 5. EVIDENCE TABLE FOR INCLUDED STUDIES

Study details	Research parameters	Population and sample	Outcomes and methods of analysis	Notes
Authors: Adopaca Year: 2007 Quality score: +	What was/were the research questions: To identify factors that are related to readiness to quit smoking among adolescent smokers  What theoretical approach does the study take (if specified): Not reported  How were the data collected:  What method(s): Survey By whom: Not reported What setting(s): Inpatient When: Not reported	what populations where the sample recruited from: Private psychiatric hospital in north-eastern USA  How were they recruited: Identified from participants enrolled in clinical trial evaluating motivational interviewing to reduce smoking smoking among adolescents hospitalised for a psychiatric disorder  How many participants were recruited: 191  Were there specific exclusion critera: Having a current psychotic disorder  Were there specific inclusion criteria: 13-17 years of age, reported smoking at least oe	Results  Brief description of method and process of analysis: Bivariate correlations were examined to assess which factors were correlated with readiness to change. Multiple regression was then used to examine the unique effects of the predictors  Key themes (with illustrative quotes if available) relevant to this review:	Limitations identified by author: Lack of generalisability to smoking adolescents in general  Limitations identified by team: Participants enrolled in RCT  Evidence gaps and/or recommendations for future research: Not reported  Source of funding: National Cancer Institute

Review	5:	<b>Appendices</b>	
--------	----	-------------------	--

	four weeks prior to hospitalisation, and had access to a telephone	

Study details	Research parameters	Population and sample	Outcomes and methods of analysis	Notes
		selection	Results	
Authors: Ashton	What was/were the	What populations where	Brief description of method and process of	Limitations identified by
<b>Year:</b> 2010	research questions: The	the sample recruited	analysis: Descriptive statistics for demographics	author: Conducted only
Quality score: +	aims of this study were to	from: Mental health	and ratings were computed using SPSS version	within the Adelaide
	assess mental health	workers from government	15.0. Qualitative data were analysed using	metropolitan area and
	workers ' attitudes to	and non-government	interpretive analysis, which involved two key	therefore only provides
	addressing patients'	adult mental health	stages of grounded theory, open coding and	feedback from mental
	tobacco use, to identify	services in Adelaide,	categorization. For this process, data were coded	health workersin this
	any perceived barriers	South Australia.	by three independent researchers, two with	location. 24% of the
	that prevent people with	Government mental	extensive clinical mental health experience and	responses were received
	mental illness from	health services.	expertise in tobacco research with these	from organizations where
	receiving the support they		populations and one with extensive experience	the team leader failed to
	require to tackle tobacco	How were they recruited:	in tobacco control research and evaluation.	describe the type of
	use, and to determine the	The list of government	Responses were coded into categories identified	organization and number
	workers'	adult mental health	by the researchers, and where a response fitted	of staff, this meant
	recommendations for	services was obtained	into more than one of the categories, multiple	comparisons between
	policy and practice	from the White Pages	categories were allowed.	organisations and
	change within mental	telephone directory, and		information about the
	health services in South	a list of all non-	Key themes (with illustrative quotes if	proportion of staff
	Australia.	government mental	available) relevant to this review:	completing the
		health services was	Staff attitudeds and beliefs regarding smoking in	questionnaire is not
	What theoretical	provided by the Mental	patients	available. The study asked
	approach does the study	Health Coalition, the	<ul> <li>A. Smoking as a personal choice</li> </ul>	workers to report their
	take (if specified): Not	South Australian non-		feelings about tobacco use
	reported	government mental	Staff attitudes towards smoking cessation in	within mental health
		health peak body.	patients	services; it did not
	How were the data		<ul> <li>B. Postive beliefs regarding quitting</li> </ul>	measure actual worker
	collected:	How many participants	"Tobacco use leads to long term poor health and	practices. The study was
		were recruited: 324	financial problems"	only conducted in 2007
	What method(s):	completed questionnaires		and since that time many
	Questionnaire survey with	were returned from	"Clients are in crisis and are often long term	mental health workers in
	open ended questions.	mental health workers of	smokers, I think it is difficult but important."	South Australia have been
	By whom: Not reported	various occupations –		involved in training about

What setting(s): Inpatient & Community.
When: August 2007

across 45 organisations (60% response rate)

Were there specific exclusion critera: Mental health workers from private and child and adolescent mental health services were not included as their needs were considered to differ to those of government and non-government adult mental health services.

Were there specific inclusion criteria: Included acute and extended care inpatient units, rehabilitation, community care, and assessment and crisis intervention services. Non-government mental health services included supported accommodation, respite, personal care, drop-in centres, supported employment and other support services.

"I believe people should have a choice if they want to smoke or not."

"Important if client wishes to make changes."

D. Roles and responsibilities of staff in quitting

"My patients are not interested; I do not think I am the smoking police."

Perceived barriers and facilitators to quitting in patients

A. Motivation, nicotine dependence, psycholosocial, and environmental factors

"Mental health clients [were] already highly stressed and vulnerable"

Systems and policies

B. Time and other resources

"Time restraints often mean other issues increase in priorities"

Staff perceptions regarding interventions for smoking cessation in patients

D. Information and accessibility of support for patients

helping people with mental health to address tobacco use.

Limitations identified by team: None identified.

Evidence gaps and/or recommendations for future research: Finding indicates some mental health workers are still ambivalent about addressing tobacco use or lack the skills and confidence and it suggests there is a need for professional development for all mental health workers. This finding also indicates there is a need to incorporate asking about tobacco use in standardized assessments and address it within the development of mental health care plans.

**Source of funding:** Funded by the South Australian Department of Health.

of method and process of less from completed lere analysed using SPSS 11.0. lates' correction for continuity letect significant differences letest was utilized where lyuency was less than 5. All chippotheses of the study. For  Limitations identified by author: Low response rate. Restrcited demographic information (to promote uptake). Self report issues; under- reporting of unhealthy behaviours.
author: Low response rate. Restrcited demographic information (to promote uptake). Self report issues; under-reporting of unhealthy behaviours.
treen smokers and non- treers of 12 months or less ( n =
s ar

Review 5: Appendices

	Were there specific inclusion criteria: None reported.	C. Influence of staff smoking status on patients      E. Perceived impact of quitting on mental health	
		Staff perceptions regarding interventions for smoking cessation in patients  D. Information and accessibility of support for patients  "[Patients] should be educated to give them an informed choice."	

Study details	Research parameters	Population and sample	Outcomes and methods of analysis	Notes
		selection	Results	
Authors: Dickens Year: 2005 Quality score: +	What was/were the research questions: Views and beliefs of psychiatric inpatients about smoking in hospital.  What theoretical approach does the study take (if specified): Not reported  How were the data collected:  What method(s): Questionnaire survey, plus patients were invited to comments/ expand on their individual answers.  By whom: Researchers What setting(s): Inpatients When: March – April 2004.		Brief description of method and process of analysis: Two of the researchers were on hand to ensure that participants' additional comments were accurately collected. Results were analyzed using Epi- Info. The c2 (with Yates' correction) and the Independent Samples T-tests were used to compare the demographic details of participants and those who declined to take part. Comparisons of the views of smokers and nonsmokers were made using Fisher's exact test. Additional interview material from the notes were transcribed and subjected to a basic content analysis.  Key themes (with illustrative quotes if available) relevant to this review: Patients views, attitudes and perceptions regarding smoking  A. Reasons for/triggers of smoking: Psychological, environmental, and neurological factors  "It's [smoking] therapeutic for us. The nurse calms you down having a one to one in the smoke room."	Limitations identified by author: Low participation rate. Participants were not entirely representative of the patient population, difficulty recruiting older men and smokers. The study setting is in the independent sector, cannot necessarily be generalized to the National Health Service.  Limitations identified by team: None identified.  Evidence gaps and/or recommendations for future research: None indentified.  Source of funding: Not reported.
		Were there specific inclusion criteria: All patients in the adult forensic mental health division of St Andrews	"It helps break down barriers."  Patients views, attitudes and perceptions regarding making a quit attempt  A. Perceived barriers to making a quit attempt	

Hosptial, Northampton, England.	B. Perceived facilitators to making a quit attempt	
	Patients views, attitudes and perceptions regarding successfully quitting  B. Perceived facilitators to successfully quitting	

Study details	Research parameters	Population and sample	Outcomes and methods of analysis	Notes
		selection	Results	
Authors: Dickerson	What was/were the	What populations where	Brief description of method and process of	Limitations identified by
Year: 2011	research questions: To	the sample recruited	analysis: Not reported	author: Convenience
Quality score: +	better understand the	from: Mental health		sample, no direct
	experiences of persons	agencies that serve adults	Key themes (with illustrative quotes if	comparison groups of
	with serious mental	with serious mental	available) relevant to this review:	quitters who were not
	illnesses who have quit	illnesses, psychiatric	Patients views, attitudes and perceptions	mental health consumers
	smoking – motivation to	rehabilitation	regarding making a quit attempt	
	quit and strategies used,	programmes, research	C. Perceived facilitators to making a quit	Limitations identified by
	willingness to assist	centre for schizophrenia,	attempt	team: Lack of details
	strategies used,	USA	"I got fed up with it [smoking]. It causes lung	regarding methods and
	willingness to assist peers		cancer", "I'd rather quit now than when I die. It's	analysis
	in smoking cessation	How were they recruited:	a nasty, dirty habit."	
		Convenience sample,		Evidence gaps and/or
	What theoretical	solicited from	"I had a bad cough and took a day off from	recommendations for
	approach does the study	announcements at sites	smoking. I never smoked since."	future research: Used to
	take (if specified): Not			educate both clinicians
	reported	How many participants	Patients views, attitudes and perceptions	and consumers that
		were recruited: 78	regarding successfully quitting	quitting is possible and to
	How were the data		B. Perceived facilitators to successfully	change pessimistic beliefs
	collected:	Were there specific	quitting	about the potential of
		exclusion critera:		consumers to quit
	What method(s):	Currently an inpatient,		smoking
	Structured interviews	inability to engage in give		
	By whom: Not reported	and take of verbal		Source of funding:
	What setting(s):	communication		Maryland Quitting Use and
	Community			Initiation of Tobacco
	When: Not reported	Were there specific		(MDQuit) Research centre
		inclusion criteria: Former		
		smokers with serious		
		mental illnesses who had		
		been abstinent for at least		
	_	4 months, at least 18		

	years of age, receiving outpatient mental health services, English speaking	

Study details	Research parameters	Population and sample	Outcomes and methods of analysis	Notes
		selection	Results	
Authors: Edmonds	What was/were the	What populations were	Brief description of method and process of	Limitations identified by
Year: 2007	research questions:	the sample recruited	analysis: Analysed using inductive thematic	author: None reported
Quality score: ++	i) Evaluation of training	from: Mental health	networks	
	package for mental health	service users accessing UK		Limitations identified by
	workers to deliver one to	based specialised one to	Key themes (with illustrative quotes if	team: None reported
	one stop smoking support	one stop smoking support	available) relevant to this review:	
	to people with mental	(West Surrey Stop	Patients views, attitudes, and perceptions	Evidence gaps and/or
	health illnesses	Smoking Service)	regarding smoking	recommendations for
	ii) Exploration of the		A. Reasons for/triggers of smoking:	future research: Stop
	experiences of people	How were they recruited:	Psychological, environmental, and	Smokng Services should
	with mental health	Not reported	neurological factors	work with primary care
	problems who receive		"Yeah, because it was my thing that I did was	and mental health
	one to one stop smoking	How many participants	smokedIt was like a bereavement, it was big	professionals to ensure
	support	were recruited: 20 users,	hole, big, big hole."	mental health users are
	iii)	40 workers		routinely offered access to
			Patients views, attitudes and perceptions	Stop Smoking Services
	What theoretical	Were there specific	regarding making a quit attempt	
	approach does the study	exclusion critera: Users	B. Perceived facilitators to making a quit	Source of funding: Not
	take (if specified): Not	that experienced	attempt	reported
	specified	deterioration in their		
		mental health following	Patients views, attitudes and perceptions	
	How were the data	quit programme	regarding successfully quitting	
	collected:		A. Perceived barriers of successfully	
		Were there specific	quitting	
	What method(s): Semi-	inclusion criteria: Users	"I don't do well in big groups. I get a little bit	
	structured interviews	that were ready to start a	pensive. I wouldn't have been able to handle	
	By whom: Researchers	quit programme	that. Too much stress for nothing. Which would	
	What setting(s):		make me want to go outside for a cigarette."	
	Outpatients		<i>***</i>	
	When: October 2005 to		"I did have this little picture of going into one of	
	June 2006		these groups, where you all sit around, a bit like	

AA [Alcoholics Anonymous]. I did have a thought that I might end up in one of those." B. Perceived facilitators to successfully quitting "It's got to be a one to one for you to be able to get it through your head." "It all needs to be all free option, as many options as possible, and people to choose." "It felt informal, not like you were going to a clinic or anything like that or any kind of rehab. It is like a homely environment." "Going to a group or the hospital or somewhere like that... would have been a bit anxious about that." "...the home environment is much better..." C. Outcomes following successfully quitting "I feel really proud of myself." "Found we sat and talked quite a lot a more... I'd

"Found we sat and talked quite a lot a more... I'd say it has been positive experience."

Staff attitudes towards smoking cessation in patients

A. Negative beliefs regarding quitting "Many have the attitude that people with mental health problems 'can't stop smoking', 'can't give up', will 'never be able to stop.'"

C. Influence of staff smoking status on patients
Staff skills and abilities  A. Confidence inproviding smoking cessation support
B. Adequacy of training
Staff perceptions of systems and policies  A. Priority of smoking cessation
B. Time and other resources

Study details	Research parameters	Population and sample	Outcomes and methods of analysis	Notes
		selection	Results	
Authors: Essenmacher	What was/were the	What populations where	Brief description of method and process of	Limitations identified by
Year: 2008	research questions:	the sample recruited	analysis: Means and frequencies were	author: Cross sectional
Quality score: +	Determine staff's	from: Staff members at a	conducted for all variables. Bivariate analyses	and does not take into
	characterisitics that are	primary psychiatric	were conducted using $\chi 2$ or Fisher's exact tests	account changes over
	associated with attitudes	veterans affairs (VA)	to determine associations between the	time. Is not a random
	about providing cessation	hospital.	independent variables of staff's characteristics	sample and is therefore
	services to veteran		and to compare staff's characteristics to the six	not a representative
	patients with psychiatric	How were they recruited:	tobacco cessation service delivery dependent	sample. Responses to
	illness. Seek suggestions	Surveys were handed out	variables. Spearman correlations were used to	face-to-face interviews
	and inslight from staff	to staff directly during	assess possible collinearity between the	may have been biased due
	about what would be	shift reports or left for	independent variable staff's characteristics. After	to the provision of socially
	important to include in a	day and midnight shift	reviewing the bivariate analyses and any	desirable answers. The
	tobacco cessation	staff to complete and	collinearity between the independent variables,	sample size was small,
	program.	collected within a short	multivariate analyses were conducted to	limiting the types of
		time. SA convenience	determine the association between education,	analyses that could be
	What theoretical	subsample of eight of the	staff position, and smoking status and staff's	conducted.
	approach does the study	surveyed staff members	responses to the six tobacco cessation service	
	take (if specified): Not	were interviewed.	delivery variables.	Limitations identified by
	reported	Have many mantistrants	The transposition of staff interviews were reviewed	team: None identified.
	How were the data	How many participants	The transcripts of staff interviews were reviewed	Evidence consend/or
	collected:	were recruited: Survey	by two researchers. Common themes that would	Evidence gaps and/or recommendations for
	collected:	n=150 (97%) and 8 staff members were	be useful in developing an inpatient cessation program at the VA were noted. Qualitative data	future research: The
	What method(s): Cross	interviewed.	from the interviews were used to further explain	delivery of cessation
	sectional survey and	intervieweu.	the quantitative data from the survey results.	services in VA psychiatric
	interviews.	Were there specific	the quantitative data from the survey results.	hospitals may be
	<b>By whom:</b> Researchers.	exclusion critera: None	Key themes (with illustrative quotes if	improved by addressing
	What setting(s): Inpatient	reported.	available) relevant to this review:	smoking
	When: No reported.	reported.	Staff attitudes and beliefs regarding smoking in	among staff caregivers and
	which. No reported.		Starr attitudes and beliefs regarding silloking in	arrioris stari caregivers ariu

Were there specific	patients	by educating caregivers
inclusion criteria: Both	A. Smoking as a personal choice	about the importance of
clinical and non clinical	7.11 Sillotting as a personal energe	providing cessation
staff were surveyed.	Staff attitudes towards smoking cessation in	services. Environmental
Stair Were surveyed.	patients	and cultural changes may
	A. Negative beliefs regarding quitting	also be needed to improve
	A. Negative beliefs regarding quitting	cessation rates among
	B. Influence of staff smoking status on	veterans serviced by VA
	patients	psychiatric facilities.
	patients	psychiatric facilities.
	D. Roles and responsibilities of staff in	Source of funding: The
	quitting	Department of Veteran
	quitting	Affairs.
	Perceived barriers and facilitators to quitting in	Allalis.
	patients	
	A. Motivation, nicotine dependence,	
	psycholosocial, and environmental	
	factors	
	140013	
	Staff skills and abilities	
	A. Confidence inproviding smoking	
	cessation support	
	ccssation support	
	B. Adequacy of training	
	5. Adequacy of Gaining	
	Staff perceptions of systems and policies	
	B. Time and other resources	
	Staff perceptions regarding interventions for	
	smoking cessation in patients	
	D. Information and accessibility of support	
	for patients	
	·	

Study details	Research parameters	Population and sample	Outcomes and methods of analysis	Notes
		selection	Results	
Authors: Goldberg Year: 1996 Quality score: ++	What was/were the research questions: To identify reasons why persons with mental illness smoke, why it is hard to quit, and their beliefs about the type of support required to facilitate change in their smoking behaviour	What populations where the sample recruited from: Patients with schizophrenia from psychiatric rehabilitation programme  How were they recruited: Identified from psychiatric rehabilitation programme	Brief description of method and process of analysis: Qualitative data were coded to identify emergent themes, which were then enumerated to identify response trends.  Key themes (with illustrative quotes if available) relevant to this review: Patients views, attitudes and perceptions regarding smoking  A. Reasons for/triggers of smoking: Psychological, environmental, and	Limitations identified by author: None reported  Limitations identified by team: Potential for lack of generalisibility  Evidence gaps and/or recommendations for future research: Develop smoking cessation services
	What theoretical approach does the study take (if specified): Not reported  How were the data collected:	How many participants were recruited: 105 (93% response rate)  Were there specific exclusion critera: Not reported	neurological factors  "I know all the negative things that smoking does. If I had something to look forward to during the day, activities would keep my mind of the cigarettes."  "It is the only thing I do that I really enjoy."	which are specialised to the needs of patients with schziophrenia  Source of funding: Not reported
	What method(s): Survey and focus groups By whom: Not reported What setting(s): Community When: Not reported	Were there specific inclusion criteria: Not reported	"[It's a] cheap thrill – [the] longer you go without, the more you enjoy it when you have it."  "The voices I hear make me nervous, so I smoke to relax," and "Smoking and worry things are connected I use smoking to relax from the worry things, can't get rid of the worry things, can't stop smoking."  Patients views, attitudes and perceptions regarding making a quit attempt  A. Perceived barriers to making a quit attempt  "It is your best friend when I tried to quit, my	

thoughts go crazy and I start thinking about smoking cigarettes all the time."  "After I have a cigarette, I say to myself, I've got to stop smoking, but it doesn't materialize. It's hard because it becomes a routine."  "Even if my live-in boyfriend asked me to quit or move out, I'd move out"  "Even if the price went way up, I'd give up other things to still smoke"  B. Perceived facilitators to making a quit attempt  "Looking at a picture of blackened lungs and people who could only breathe with a respirator."  "When I feel my health is going bad — it doesn't bother my throat much [now] and I smoke a lot."  "If I was told by my doctor that I couldn't smoke anymore or I'd die."  "[I] didn't want to be the perfect picture of a psychiatric patient — they all smoke."
Patients views, attitudes and perceptions regarding successfully quitting  D. Suggested interventions for smoking Cessation

Study details	Research parameters	Population and sample	Outcomes and methods of analysis	Notes
		selection	Results	
Authors: Green Year: 2005 Quality score: +	What was/were the research questions: To examine the attitudes of people with mental illness toward smoking reduction and cessation  What theoretical approach does the study take (if specified): Not reported  How were the data collected:  What method(s): Focus groups By whom: Not reported What setting(s): Community When: October to November 2001	What populations where the sample recruited from: Various psychiatric outpatient programmes, Winnipeg, Canada  How were they recruited: Participants invited via posted letter  How many participants were recruited: 21 (66% of those completing questionnaire)  Were there specific exclusion critera: Inability to participate in group process due to poorly controlled psychiatric symptoms  Were there specific inclusion criteria: Self-reported diagnosis of mental illness, aged 18+ years, treated in psychiatric outpatient department, able to understand English, able give informed consent	Brief description of method and process of analysis: Not reported  Key themes (with illustrative quotes if available) relevant to this review: Patients views, attitudes and perceptions regarding smoking  A. Reasons for/triggers of smoking: Psychological, environmental, and neurological factors  "It [smoking] relieves boredom."  "Stress makes me smoke more."  "If you smoke, you can join the gang."  Patients views, attitudes and perceptions regarding making a quit attempt A. Perceive barriers to making a quit attempt  "[You will] stop towards the end of [your] life."	Limitations identified by author: Small sample size, potential for selection bias due to honorarium  Limitations identified by team: Analysis details not reported  Evidence gaps and/or recommendations for future research: None reported  Source of funding: Nursing grant from the Health Sciences Centre Foundation

Study details	Research parameters	Population and sample	Outcomes and methods of analysis	Notes
		selection	Results	
Authors: Himelhoch	What was/were the	What populations where	Brief description of method and process of	Limitations identified by
<b>Year:</b> 2003	research questions: To	the sample recruited	analysis: Physicians completed a one page form	author: Old time period,
Quality score: +	determine how often	from: Psychiatric patients	for a sample of office visits. Chi-squared tests	current interventions were
	psychiatrists offer	under the care of	and logistic regression analysis. Analysis based	not available, lack of
	smoking cessation	physicians.	on un-weighted data. Assessed for presence of	information regarding
	counselling to their		clustering	length of time and number
	patients who smoke, and	How were they recruited:		of cigarettes smoked per
	to determine which	Systematic sampling,	Key themes (with illustrative quotes if	day by patients, couldn't
	factors are independently	mainly patients under the	available) relevant to this review:	assess the effect of visit
	associated with a	care of non-academic		acuity on the receipt of
	psychiatrist offering	physicians. National		smoking cessation
	smoking cessation	probability sample survey		counselling, small sample
	counselling to their	conducted by the		size
	patients who smoke	National Center for		
		Health Statistics, annually		Limitations identified by
	What theoretical	collects information		team: No further
	approach does the study			limitations identified
	take (if specified): Not	How many participants		
	reported	were recruited: 573		Evidence gaps and/or
		psychiatrists (6400 visits		recommendations for
	How were the data	to psychiatrists in patients		future research:
	collected:	who smoked). Response		Interventions to increase
		rate not reported.		awareness of smoking
	What method(s): Cross-			cessation counselling by
	sectional analysis of	Were there specific		psychiatrists may be
	National Ambulatory	exclusion critera: The		warranted
	Medical Care Survey	survey does not include		
	By whom: National	physician visits in		Source of funding: Robert
	Center for Health	federally based and		Wood Johnson Foundation
	Statistics	hospital-based		
	What setting(s):	outpatients settings		
	Community			

When: A random 1 week period between 1992 and 1996 for each service	Were there specific inclusion criteria: Aged 18+ years, psychiatric diagnosies based on ICD-9 codes (psychotic disorders, depressive disorders, bipolar affective disorders, anxiety disorders, and substance abuse disorders)	
	disorders)	

Study details	Research parameters	Population and sample	Outcomes and methods of analysis	Notes
		selection	Results	
Authors: Johnson Year: 2009 Quality score: +	What was/were the research questions: To describe community base mental health care providers attitudes about tobacco use and confidence in providing effective smoking cessation interventions, personal smoking status, incorporation of smoking cessation interventions in practice  What theoretical approach does the study take (if specified): Not reported  How were the data collected:  What method(s): Survey By whom: Not reported What setting(s): Community When: February to April 2006		_	Limitations identified by author: Low response rate  Limitations identified by team: No further limitations identified  Evidence gaps and/or recommendations for future research: Not reported  Source of funding: National Cancer Institute of Canada, Centre for Addictions Research of BC, Michael Smith Foundation for Health Research Senior Scholar Award

Review 5: Appendices						

Study details	Research parameters	Population and sample	Outcomes and methods of analysis	Notes
		selection	Results	
Authors: Kelly Year: 2010 Quality score: -	What was/were the research questions: To examine the views and attitudes regarding health risks of cigarette smoking and motivation for cessation in smokers with schizophrenia and smokers without a psychotic disorder  What theoretical approach does the study take (if specified): Not reported  How were the data collected:  What method(s): Casecontrol study By whom: Not reported	selection  What populations where the sample recruited from: Not reported, but based in the USA  How were they recruited: Not reported  How many participants were recruited: 100 cases and 100 controls (response rate not reported)  Were there specific exclusion critera: Not reported  Were there specific inclusion criteria: Smokers who were not currently trying to quit		Limitations identified by author: None reported  Limitations identified by team: Lack of information regarding methods and analysis reported in the abstract (from poster presentation)  Evidence gaps and/or recommendations for future research: Not reported  Source of funding: Not reported
	control study	inclusion criteria: Smokers who were not		

Study details	Research parameters	Population and sample	Outcomes and methods of analysis	Notes
		selection	Results	
Authors: Landow	What was/were the	What populations where	Brief description of method and process of	Limitations identified by
<b>Year:</b> 1995	research questions: To	the sample recruited	analysis: Not reported	author: None reported
Quality score: -	learn how physicians	from: Chairs of US		
	approach the problem of	academic psychiatry	Key themes (with illustrative quotes if	Limitations identified by
	high smoking rates in	departments, USA	available) relevant to this review:	team: Lack of methods
	psychiatric populations		Staff attitudes towards smoking cessation in	and analysis, low response
		How were they recruited:	patients	rate (presented in abstract
	What theoretical	Not reported	E. Perceived impact of quitting on mental	form)
	approach does the study		health	
	take (if specified): Not	How many participants		Evidence gaps and/or
	reported	were recruited: 74 (58%		recommendations for
		response rate)		future research: None
	How were the data			reported
	collected:	Were there specific		
		exclusion critera: Not		Source of funding: Not
	What method(s): Survey	reported		reported
	By whom: Not reported			
	What setting(s): Inpatient	Were there specific		
	When: Not reported	inclusion criteria: Not		
		reported		

Study details	Research parameters	Population and sample	Outcomes and methods of analysis	Notes
		selection	Results	
Authors: Lawn	What was/were the	What populations where	Brief description of method and process of	Limitations identified by
<b>Year:</b> 2002	research questions: Aims	the sample recruited	analysis: All interviews were audiotaped for	author: Due to the small
Quality score: ++	to describe the	from: Community based	accuracy and transcribed verbatim except where	size and method of
	experiences of mental	psychiatric population in	participants requested that taping not done,	sampling used, the
	health clients as they	Adelaide, Australia.	usually for reasons related to delusions and	findings of this study
	relate to smoking		paranoia about the taping process. Two	cannot be generalised to
	behaviour, the	How were they recruited:	participants chose this option and extensive	the total population using
	relationship of smoking	The method of sampling	notes were made of their responses during the	community mental health
	behaviour to the course	used throughout the	interview. The researcher made extensive field	services, nor can reliable
	of their mental illness and	study was 'purposive' in	notes and memos based on spoken and	generalisations be made
	its management, and to	that Key Workers (case	observed information from participants, as well	based on and comparing
	their attempts to quit	managers), following a	as notes about consultations with experts in the	diagnostic subgroups.
	smoking.	thorough understanding	fields of mental health and drug and alcohol	
		of the selection criteria	abuse. A reflective journal was also kept	Limitations identified by
	What theoretical		throughout the course of the study.	team: None identified.
	approach does the study	How many participants	Triangulating data sources by drawing from	
	take (if specified):	were recruited: 24	interviews, memos, observations, supervision	Evidence gaps and/or
	Grounded theory	participants.	discussions, consultation with experts, feedback	recommendations for
	approach.		from presentations and from participants.	future research: These
		Were there specific		findings also suggest that
	How were the data	exclusion critera:	Qualitative thematic analysis of the transcribed	there may be differences
	collected: Interviews		interviews followed the Grounded Theory	in smoking needs and
	either at participants	Were there specific	process of constant comparative analysis.	patterns, according to the
	home or in a secure	inclusion criteria: (a) the	Initially, transcribed interviews were read and	person's psychiatric
		person was a current	summary memos written. The interviews and	diagnosis and that it would
	setting due to nature of	smoker and met the	memos were then read and re-read, and	be worthwhile to take this
	illness.	addicted smoker criteria	assigned first-level (open) codes. At this stage	into account when
		set out by the FTND,	intercoder reliability testing was performed with	attempting to help people
	N/1	achieving a score of six or	one of the researcher's supervisors (RGP) to	to quit, or cut.
	What method(s): Semi	more(b) the person be a	enhance credibility of coding. Two transcribed	
	structured open ended	current client of the	interviews from each of the four diagnostic	Source of funding: None
	interviews.	service; (c) the person's	groups were selected at random and codes were	reported.
	By whom: Researchers			

## What setting(s):

Community

When: Over a period of 4 months.

mental state was stable at the time of interview, this being confirmed by reference to the person's case notes, key workers and doctors: (d) participants could be at any stage of the change process according to Prochaska and DiClemente's (1984) Transtheoretical Model of Change; and (e) the person's diagnosis was determined, accurate, and uncomplicated by a secondary (axis two) diagnosis of personality disorder, except where this was the criterion.

compared. More than 80% agreement was found between the researcher's coding and the supervisor's coding following manual counting. These codes were then clustered into categories with accompanying descriptive and axial coding notes to explain the decision-making processes followed by the researcher. Inductive and deductive questioning occurred throughout this process, in the search for causal links and unique data. These categories were then clustered into themes allowing more abstraction and checking of negative cases. Three column logic diagrams were used to assist the coding process (Theme, Transcript, Theoretical Note/Link).

## Key themes (with illustrative quotes if available) relevant to this review:

Patients views, attitudes and perceptions regarding smoking

A. Reasons for/triggers of smoking: psychological, environmental, and neurological factors

"I've been trying to find the word for my smoking. It's sort of condolence. Like, I don't have much in my life, and smoking's been with me for a long time...When you don't have much in your life, it's a bit hard giving up something so familiar... And I think 'Well, why do I have to quit? I deserve something'."

"Who else have I got? They're always there. They're good friends and they don't criticise you."

"When I'm well, I can do without a smoke for ages. I can stop smoking just like that! When I'm unwell, I'll smoke my head off."

"You have to keep it a level up... like it's

something your brain and body's doing automatically to let you know that your nicotine level is dropping... it's a physical thing of actually needing it."

## B. Priority of smoking

"The first time when I had no money... I used to go around the street looking for butts... I don't know where or who they came from but I'd unroll them and join them all up again in one.... I've been that bad.... I would have done anything for one at the time."

C. Cigarettes as a currency and mechanism of control

"Sometimes the smokes were almost used like blackmail so that, if you didn't do the right thing, the cigarettes were denied you. So if you're someone who usually smokes a cigarette every twenty minutes or so, you'd be frantic. It takes away your sense of being a person."

Patients views, attitudes and perceptions regarding making a quit attempt

A. Perceived barriers to making a quit attempt

"I'm just not sure what else there is. What would I do with myself? I don't expect my current situation to be any different.... Seems like I've got an illness, like, it would be good to go wouldn't it. I wouldn't have the illness no more... Even if I did give up smoking, I've still got schizophrenia, haven't I?"

B. Perceived facilitators to making a quit attempt

days and drug for not war magic p  Patients regardin A.  D.  Staff at patients C.	ts views, attitudes, and perceptions ing successfully quitting Perceived barriers of successfully quitting Suggested interventions for smoking cessation attitudes towards smoking cessation in
-----------------------------------------------------------------------------------	-------------------------------------------------------------------------------------------------------------------------------------------------------------------------------------------------

Study details	Research parameters	Population and sample	Outcomes and methods of analysis	Notes
		selection	Results	
Authors: Lawn	What was/were the research	What populations where	Brief description of method and process of	Limitations identified by
Year: 2004	questions: To test the	the sample recruited	analysis: Visited wards several times at random	author: None reported
Quality score: ++	generalisbility of results of the	from: Stand alone	for 3 to 5 hours at various times during the day	
	study by comparing two	psychiatric hospitals within	and evening, Monday to Sunday. Ceased further	Limitations identified by
	settings in Australia	metropolitan South	visits when repetition of patterns of behaviour	team: None identified
		Australia and metropolitan	and observation of environmental aspect	
	What theoretical approach	Queensland	occurred four or more times. 43 visits made in	Evidence gaps and/or
	does the study take (if		total. Data collection and analysis occurred	recommendations for
	specified): Ethnographic	How were they recruited:	simultaneously during the initial research using	future research: Not
		Not reported	the constant comparative method of checking	reported
	How were the data collected:		and cross-referencing the data from each	
		How many participants	observation period. Extensive journal notes were	Source of funding: Flinder
	What method(s): Participant	were recruited: South	kept, recording observations, interactions, and	Mental Health/FMC,
	observation and interviews	Australia – 350 inpatients	reflections from each setting and each visit,	Cancer Council of South
	with staff and inpatients	Queensland – 150	either as the settings were being observed or as	Australia
	By whom: Researchers	inpatients	soon as possible after this took place. Standard	
	What setting(s): Inpatient		data observation sheets were used, sheets	
	When: Over two periods	Were there specific	ordered chronologically so that all data	
	initially over 6 monhs	exclusion critera: Not	pertaining to each setting could be read and re-	
	between 2000 and early 2001	reported	read several times, reflected upon and coded for	
			recurrent themes and patter and any leads were	
		Were there specific	followed-up. An independent psychiatrist acted	
		inclusion criteria: Not	as a second coder for the data, regular meetings	
		reported	occurred with an independent auditor	
			throughout the participant observation period	
			Key themes (with illustrative quotes if	
			available) relevant to this review:	
			Patients views, attitudes and perceptions	
			regarding smoking	
			A. Reasons for/triggers of smoking:	
			Psychological, environmental, and	
	_	I	r sychological, elivirollillelital, allu	l

neurological factors

"It was just good being around other people but they all used to smoke, so I just joined in. It was a real social thing. Some of the nurses used to come out and have a smoke and talk to you. They'd be talking to you just as a friend, not like when you were talking to the doctor."

C. Cigarettes as a form of currency and mechanism of control

"When you're locked up and treated like animals in a cage, you choose to smoke because there's not much else you can choose. If you fight back, they throw you in seclusion. When other things are so restricted on you, smoking is one thing you can decide to do to nark them, to show them that they're not totally controlling you... You feel very powerless."

"Occasionally we have entrepreneurial people who charge considerably more than the cost of cigarettes, or they'll actually use cigarettes in order to get sexual favours."

Patients views, attitudes and perceptions regarding successfully quitting

B. Perceived facilitators to successfully quitting

Staff attitudes and beliefs regarding smoking in patients

A. Smoking as a personal choice "In my hearts of hearts, with patients with schizophrenia, I feel that they haven't got much left for them, so good luck to them. If they want to smoke, let them."

C. Smoking as a shared activity to build Rapport  "Part of working with really difficult clients is trying to find an entry point where you can develop rapport with them. And what was more easy than sitting around with them and having a smoke."  D. Cigarettes as a mechanism of control "If they didn't smoke, they wouldn't come back to the door every half-an-hour either. There's something about having a closed door between us that makes a difference. It's a real power thing Staff seems to adopt a certain mentality	
"Part of working with really difficult clients is trying to find an entry point where you can develop rapport with them. And what was more easy than sitting around with them and having a smoke."  D. Cigarettes as a mechanism of control "If they didn't smoke, they wouldn't come back to the door every half-an-hour either. There's something about having a closed door between us that makes a difference. It's a real power thing Staff seems to adopt a certain mentality	
trying to find an entry point where you can develop rapport with them. And what was more easy than sitting around with them and having a smoke."  D. Cigarettes as a mechanism of control "If they didn't smoke, they wouldn't come back to the door every half-an-hour either. There's something about having a closed door between us that makes a difference. It's a real power thing Staff seems to adopt a certain mentality	
develop rapport with them. And what was more easy than sitting around with them and having a smoke."  D. Cigarettes as a mechanism of control "If they didn't smoke, they wouldn't come back to the door every half-an-hour either. There's something about having a closed door between us that makes a difference. It's a real power thing Staff seems to adopt a certain mentality	
easy than sitting around with them and having a smoke."  D. Cigarettes as a mechanism of control "If they didn't smoke, they wouldn't come back to the door every half-an-hour either. There's something about having a closed door between us that makes a difference. It's a real power thing Staff seems to adopt a certain mentality	
smoke."  D. Cigarettes as a mechanism of control  "If they didn't smoke, they wouldn't come back to the door every half-an-hour either. There's something about having a closed door between us that makes a difference. It's a real power thing Staff seems to adopt a certain mentality	
D. Cigarettes as a mechanism of control "If they didn't smoke, they wouldn't come back to the door every half-an-hour either. There's something about having a closed door between us that makes a difference. It's a real power thing Staff seems to adopt a certain mentality	
"If they didn't smoke, they wouldn't come back to the door every half-an-hour either. There's something about having a closed door between us that makes a difference. It's a real power thing Staff seems to adopt a certain mentality	
"If they didn't smoke, they wouldn't come back to the door every half-an-hour either. There's something about having a closed door between us that makes a difference. It's a real power thing Staff seems to adopt a certain mentality	
to the door every half-an-hour either. There's something about having a closed door between us that makes a difference. It's a real power thing Staff seems to adopt a certain mentality	
something about having a closed door between us that makes a difference. It's a real power thing Staff seems to adopt a certain mentality	
us that makes a difference. It's a real power thing Staff seems to adopt a certain mentality	
thing Staff seems to adopt a certain mentality	
of control just because of the environment. It's	
very easy to give people cigarette. It's easier than	
not giving them."	
not giving them.	
"From both a nurses and client management	
perspective, if you can keep the ward running	
smoothly and minimising the amount of	
aggression, by allowing them to smoke, then	
allowing them to smoke facilitates that. By all	
means, I'd rather have a smoother running ward	
than go home with a broken arm."	
Staff attitudes towards smoking cessation in	
patients	
A. Negative beliefs regarding quitting	
E. Perceived impact of quitting on mental	
health	
Perceived barriers and facilitators to quitting in	
patients	
A. Motivation, nicotine dependence,	
psycholosocial, and environmental	

	factors "In the locked ward I don't think there's much in the way of one-to-one therapeutic activity that happens. It's kind of, 'Let's wait for the medication to work'. There's just nothing to do. The only normal thing to do at the time is to smoke"	
--	------------------------------------------------------------------------------------------------------------------------------------------------------------------------------------------------------------------------------------------------------------	--

Study details	Research parameters	Population and sample	Outcomes and methods of analysis	Notes
		selection	Results	
Authors: Lawn Year: 2006 Quality score: ++	What was/were the research questions: To investigate the ethical thinking of a small sample of nurses with regard to smoking by mentally ill patients  What theoretical approach does the study take (if specified): Grounded theory approach  How were the data collected:  What method(s): Semistructured inteviews By whom: Not reported What setting(s): Inpatient and community When: Not reported	What populations where the sample recruited from: Nursing staff of a public, government-funded mental health service, Australia  How were they recruited: Purposive sample  How many participants were recruited: 7  Were there specific exclusion critera:  Were there specific inclusion criteria: Nurses willing to participate, qualification as registered nurse, at least 10 years of professional experience	Brief description of method and process of analysis: Comprehensive approach towards data collection, including supporting observational, feedback seminars, and audit trial. Thematic analysis using constant comparative  Key themes (with illustrative quotes if available) relevant to this review:  Staff attitudes and beliefs regarding smoking in patients  A. Smoking as a personal choice  "I just think everyone has got the right to choose to do what they want to do They were smoking before they were detained so what rights have we to stop them from smoking once they're detained."  "When they're [on the locked wards], they've got so little anyway, that's one of the pleasures that they've got."  B. Smoking as a means of self-medication  C. Smoking as a shared activity to build Rapport  D. Cigarettes as a mechanism of control  "If you wanted the patient to do something, you could give them a cigarette and they'd probably do it. In fact, I can remember my first ward, the charge sister saying, 'Go and run this errand and I'll give you a cigarette' It was how you go	Limitations identified by author: None reported  Limitations identified by team: Very small sample size  Evidence gaps and/or recommendations for future research: Not reported  Source of funding: Not reported

Review	5:	<b>Appendices</b>
--------	----	-------------------

	things done."	
	"I accept that [smoking] affects their health in a derogatory way; however, I think the greater priority is the immediate client and staff safety. And if withholding cigarettes is going to increase client irritability and the potential for aggression and violence, I think the long-term decline in their health is the lesser of the two evils, because of the potential that the immediate violence can cause."	

Study details Rese	search parameters	Population and sample	Outcomes and methods of analysis	Notes
		selection	Results	
Year: 2007 Quality score: -  Belie and g in the cutti cigar peop disor  Wha appr take repo  How colle  Wha Ques By w Wha Com Whe	at was/were the earch questions: lefs of Psychiatrists I general practitioners he helpfulness of ting down on smoking arettes for young leple with mental broders.  at theoretical broach does the study le (if specified): Not orted  w were the data lected:  at method(s): lestionnaire survey. whom: Not reported. lat setting(s): lemmunity len: September 2006 — luary 2007.	what populations where the sample recruited from: Psychiatrists and general practitioners in Australia.  How were they recruited: Not reported.  How many participants were recruited: Approx. 598/1710 (35%) of psychiatrists. 480/2000 (24%) of GPs.  Were there specific exclusion critera: Not reported.  Were there specific inclusion criteria: Not reported.	Brief description of method and process of analysis: Not reported.  Key themes (with illustrative quotes if available) relevant to this review: Staff attitudes towards smoking cessation in patients  A. Negative beliefs regarding quitting	Limitations identified by author: None indentified.  Limitations identified by team: Very low response rate, limited methods and analysis reported, low relevance to the questions of the review  Evidence gaps and/or recommendations for future research: None indentified.  Source of funding: Not reported.

Study details	Research parameters	Population and sample	Outcomes and methods of analysis	Notes
		selection	Results	
Authors: Lucksted	What was/were the	What populations where	Brief description of method and process of	Limitations identified by
Year: 2000	research questions:	the sample recruited	analysis: After each group, the audiotape was	author: Small and non
Quality score: ++	Explored the perceived	from: Persons attending	transcribed, and the transcript was checked	representive sample.
	advantages and	mental health programs.	against the tape. During transcription and	
	disadvantages of tobacco		correction, personal names and identifying	Limitations identified by
	smoking and quitting	How were they recruited:	details were removed or replaced by	team: None identified.
	among clients in	Staff posted sign up	pseudonyms. The transcripts were then	
	psychosocial	sheets and also	subjected to thematic analysis, in which a pair of	Evidence gaps and/or
	rehabilitation programs.	individually invited clients	the researchers read each transcript	recommendations for
		they know had a	independently and noted important potential	future research: None
	What theoretical	particular interest in the	answers to the guiding global question, "What	identified.
	approach does the study	topic.	are the important issues regarding smoking or	
	take (if specified): Not		not smoking for these participants?" The pair	Source of funding: Not
	reported	How many participants	then compared notations for each transcript and	reported.
		were recruited: 40	resolved differences through discussion until	
	How were the data	participants.	they reached a consensus coding for each	
	collected: Focus groups		group's transcript. The codes for the five group	
	were held at the program	Were there specific	transcripts were then compared and discussed	
	site, one researcher	exclusion critera: None	until the researchers agreed on an overall,	
	guided the discussions,	reported.	comprehensive outline of issue categories across	
	second operated the tpe		all groups. The five transcripts were then	
	recorder, took themantic	Were there specific	recoded using this final consensus outline. In	
	notes and acted as a	inclusion criteria: Had to	addition, as we proceeded, similarities and	
	secondary facilitator.	be clients of the program,	differences were noted, along with unusual,	
	Sessions lasted 60-70	willing to take part and	common, and emphasized issues. In all stages of	
	minutes.	able to give informed	analysis we focused on capturing a wide range of	
		consent.	ideas and experiences rather than converging on	
	What method(s): Focus		a few.	
	groups			
	By whom: Not reported		Key themes (with illustrative quotes if	
	What setting(s):		available) relevant to this review:	

Community When: Summer of 1999.	Patients views, attitudes and perceptions regarding smoking  A. Reasons for/triggers of smoking: Psychological, environmental, and neurological factors  "[Patient reported the staff member told them] You have so few pleasures in your life, hold on to those you do have, including smoking."  "If you're going through a rough time, [mental] illness-wise and you're getting an enormous amount of activity in your brain, and you just want to take a break, take five, you have a cigarette, and It helps focus you, calms your thinking."
	C. Cigarettes as a currency an mechanism of control  Patients views, attitudes and perceptions regarding making a quit attempt  A. Perceived barriers to making a quit attempt "You have so many troubles, why worry about this one too?"  "It would be too stressful [to quit]."  B. Perceived facilitators to making a quit attempt

Study details	Research parameters	Population and sample	Outcomes and methods of analysis	Notes
		selection	Results	
Authors: McNally	What was/were the	What populations where	Brief description of method and process of	Limitations identified by
Year: 2010	research questions: To	the sample recruited	analysis: Basic descriptive statistics and thematic	author: Not reported
Quality score: +	examine whether smoking	from: Service managers	analysis of transcribed responses to open	
	cessation services are	or senior staff nominated	questions	Limitations identified by
	following guidance on delivery of services to	at mental health leads of		team: Small sample size
	patients with mental health	all of the NHS Stop	Key themes (with illustrative quotes if	though high response rate
	illness	Smoking Services in	available) relevant to this review:	
		London, UK	Staff perceptions of systems and policies	Evidence gaps and/or
	What theoretical		A. Priority of smoking cessation	recommendations for
	approach does the study	How were they recruited:		future research: To
	take (if specified): Not	Initial email and follow-up		examine ways in which
	reported	telephone call		appropriate mental health
		How many nauticinants		screening and liaison with mental health service
	How were the data	How many participants were recruited: 27 (93%		providers can be best
	collected:	response rate)		incorporated into the
		response rate)		routine operation of NHS
	What method(s): Survey	Were there specific		Stop Smoking Services
	with semi-structured	exclusion critera: Not		Stop Smoking Services
	interviews	reported		Source of funding: London
	By whom: Not reported	reported		Development Centre, part
	What setting(s):	Were there specific		of Commissioning Support
	Community	inclusion criteria: Not		for London
	When: Not reported	reported		
		-1		
				1

Study details	Research parameters	Population and sample	Outcomes and methods of analysis	Notes
		selection	Results	
Authors: Mikhailovich Year: 2008 Quality score: -	What was/were the research questions: An evaluation of a smoking cessation program 1) To examine the value of NRT within the programme. 2) To identify changes to behaviour, wellbeing and other factors associated with the health of participants. 3) To document programme factors and strategies that contributed towards programme success  What theoretical approach does the study take (if specified): Not reported  How were the data collected:  What method(s): Document analysis, Preand postintervention data	What populations where the sample recruited from: Mental health service operated by a local government health department offering services for people with moderate to severe mental illness.  How were they recruited: Not reported  How many participants were recruited: Semistructured interviews with key informant, n= 5. Narrative interview with program participant, n=6.  Were there specific exclusion critera: Not reported  Were there specific inclusion criteria: Not reported	Brief description of method and process of analysis: Document analysis - The analysis included content reviews of all program documentation, original funding applications, progress reports and data collection instruments. Pre- and postintervention data collection. Retrospective post intervention data was collected for participants in the 2004–2005 cohort at program completion and at 6 months postintervention. In 2006 pre- and postintervention data was collected from program participants. Semistructured interviews with key informants - were taped and transcribed. Narrative interview with program participants – were taped and transcribed  Key themes (with illustrative quotes if available) relevant to this review: Patients views, attitudes and perceptions regarding making a quit attempt  A. Perceived barriers to making a quit attempt  Patients views, attitudes and perceptions regarding successfully quitting  A. Perceived barriers of successfully quitting  C. Outcomes following successfully quitting	Limitations identified by author: None identified.  Limitations identified by team: Lack of detail regarding settings, marginal relevance to review questions, lacks generalisability to other services, data analysis unclear in places, demogrpahics of respondents not reportd  Evidence gaps and/or recommendations for future research: An evaluation of the Cancer Council ACT under more controlled conditions.  Source of funding: Not reported.

Review 5: Appendices

collection, semistruction interviews with key informants, narrative interview with programmer participants (only draw from people in drugtional services).  By whom: Not report what setting(s): Inpatients and communications services.  When: Not reported	e am awn and ted.	

Study details	Research parameters	Population and sample	Outcomes and methods of analysis	Notes
		selection	Results	
Authors: Morris	What was/were the	What populations where	Brief description of method and process of	Limitations identified by
<b>Year:</b> 2009	research questions: The	the sample recruited	analysis: Focus groups were digitally recorded	author: Limited
Quality score: +	objective of this study	from: Persons with	for later transcription. NVivo 7 qualitative data	generalizability to other
	was to qualitatively	psychiatric disorders,	analysis software. Used an editing process of	populations or settings.
	understand the factors	mental health clinicians,	analysis which encourages interpretation of the	Used a convenience
	that impede and support	and community mental	data using a team approach. Through an	sample, and did not use
	tobacco cessation efforts	health administrators.	iterative process, performed thematic audit to	probability or stratified
	from the perspectives	The focus groups included	track code usage across transcripts and examine	sampling procedures.
	of both community	participants representing	consistency in application of codes by different	
	mental health patients	both urban and rural	coders. Each of four team members initially read	Limitations identified by
	and providers. The	regions in Colorado's	and coded the data. Regular consensus meetings	team: None identified.
	findings will be utilized to	public mental health	were used to create the codebook of themes and	
	adapt evidence-based	system.	definitions.	Evidence gaps and/or
	tobacco			recommendations for
	cessation interventions to	How were they recruited:	Key themes (with illustrative quotes if	future research: This
	meet the unique	Participants were	available) relevant to this review:	qualitative exploration
	physiological,	recruited via community	Patients views, attitudes and perceptions	suggests that ongoing
	psychological,	flyers, internet, and direct	regarding smoking	study is needed to
	and social challenges	communication. Each	A. Reasons for/triggers of smoking:	determine the most
	facing persons with	participant received	Psychological, environmental, and	effective tobacco
	mental illnesses.	\$15 for the hour-long	neurological factors	cessation strategies for
		group.		persons with mental
	What theoretical		"Give me something to occupy my time. There is	illnesses
	approach does the study	How many participants	nothing to doexcept smoke, sleep, and	
	take (if specified): Not	were recruited: 62	shower."	Source of funding: Not
	reported	mental health consumers		reported.
		participated	"I more or less became a smoker because I was	
	How were the data		told it would help me with my illness. I was	
	collected:	Were there specific	taught more about it helping with my illness than	
		exclusion critera: None	I was about cancer and stuff like that."	
	What method(s): Focus	identified.		
	groups		Patients views, attitudes and perceptions	

	Not reported. Were there specific	regarding making a quit attempt
What setting		0 1
Community	, , ,	attempt
When: Not	·	"They [mental health providers] have to not
	discussion and be able to	smoke or they're not a good example for me. If
	provide consent.	they smoke, they've got nothing to tell me."
		B. Perceived facilitators to making a quit
		attempt
		Patients views, attitudes and perceptions
		regarding successfully quitting
		B. Perceived facilitators to successfully
		quitting
		"maybe a peer advocate, maybe somebody
		that's smoked and quit smoking and they have
		ideas of how they dealt with stress at that time
		and how they deal with it now."
		"I think support groups would be helpful. The
		more people that are trying to quit you can feed
		off each other's need to quit, or motivation to
		quit."
		Staff attitudes and beliefs regarding smoking in
		patients
		A. Smoking as a personal choice
		"They [mental health consumers] don't care how
		much they spend on cigarettes. Their cigarettes
		are so important to them, it doesn't matter."
		D. Cigarettes as a mechanism of control
		Staff attitudes towards smoking cessation in
		patients
		A. Negative beliefs regarding quitting

C. Influence of staff smoking status on patients  "I'm busy talking to my folks about better health maintenance overall, including smoking cessation and weight loss and exercise, and they're out there smoking with their case manager."  Perceived barriers and facilitators to quitting in patients  A. Motivation, nicotine dependence, psycholosocial, and environmental factors  "If they [mental health patient] stop and their friends are still smoking, who do they hang out with?"  Staff skills and abilities  B. Adequacy of training  "[Smoking is] something that you just keep coming back to. You talk about it every single time you see the consumer."  Staff perceptions of systems and policies  A. Priority of smoking cessation  Staff perceptions regarding interventions for smoking cessation in patients  A. Perceived effectiveness and safety of interventions  "The probles is that there isn't actually evidence that it [cessation strategies] works."  C. Lack of re-imbursement	
--------------------------------------------------------------------------------------------------------------------------------------------------------------------------------------------------------------------------------------------------------------------------------------------------------------------------------------------------------------------------------------------------------------------------------------------------------------------------------------------------------------------------------------------------------------------------------------------------------------------------------------------------------------------------------------------------------------------------------------------------------------------------------------------------------------------------------------------------------------------------------------------------------------------------------------------------------------------------------------------------------------------	--

Study details	Research parameters	Population and sample	Outcomes and methods of analysis	Notes
		selection	Results	
Authors: O'Donovan	What was/were the	What populations where	Brief description of method and process of	Limitations identified by
<b>Year:</b> 2009	research questions: To	the sample recruited	analysis: Data from the completed	author: Self report survey
Quality score: +	examine nurses' smoking	from: Sample of qualified	questionnaires were analysed using the	method, providing no
	prevalence and their role	nurses in a large	Statistical Package for the Social Sciences (2000)	opportunity to expand on
	in smoking cessation,	university teaching	for Windows version 13. Frequency tables and	answers. The smaple does
	particularly their attitudes	hospital in the city of	measures of central tendency (mean, median,	not fully represent the
	towards health promotion	Cork, Southern Ireland.	standard deviation) were generated to explore	nursing population in the
	(including the hypothesis	Included psychiatric and	the data using descriptive statistics. The	Repulic of Ireland as only
	that attitudes will differ	non-psychiatric	researcher used Pearson's chi-square test for	one large teaching
	significantly between	specialties.	independence to explore the relationship	hospital used.
	smokers and non-smokers		between respondents' smoking status and	
		How were they recruited:	attitudes towards smoking, smoking cessation	Limitations identified by
	What theoretical	A letter of introduction,	and the introduction of the smoking ban in the	team: Low relevance to
	approach does the study	explaining the purpose of	Republic of Ireland in 2004. This test was used as	review questions
	take (if specified): Not	the study, assuring	the variables in question contained only	
	reported	anonymity and	categorical data. The chi-square test is used to	Evidence gaps and/or
		confidentiality was	determine if two categorical variables are	recommendations for
	How were the data	provided to all respondents of the	related to each other, i.e. if the value of one	future research: None
			affects the value of another. the Cramer's V	identified.
	questionnaire. The		statistic was generated as it is a measure of the	
	What method(s): Survey.	questionnaire was	strength of association between two categorical	Source of funding: Not
	By whom: Not reported.	distributed personally to	variables used when one or both of these	reported.
	What setting(s):	all the applicable areas	variables has more than two categories; the Phi	
	Inpatient.	and a request was made	statistic is used when both variables have only	
	When: Not reported.	to complete and return to	two categories.	
		a designated collection		
		point on each ward.	Key themes (with illustrative quotes if	
			available) relevant to this review:	
		How many participants	Staff attitudes towards smoking cessation in	
		were recruited: 430 (70%	patients	
		response rate).	A. Postive beliefs regarding quitting	
		Were there specific	Staff skills and abilities	

Review 5: Appendices

	exclusion critera: Nurses working in certain areas of the hospital excluded as they would not be giving smoking cessation because of the acute	B. Adequacy of training  Staff perceptions in systems and policies B. Time and other resources	
	were there specific inclusion criteria: None identified.		

Study details	Research parameters	Population and sample	Outcomes and methods of analysis	Notes
		selection	Results	
Authors: Parker Year: 2012 Quality score: +	What was/were the research questions: To implement a tailored tobacco dependence service in mental health settings and assess its impact, and barriers and facilitators to implementation  What theoretical approach does the study	What populations where the sample recruited from: Patients recruited through direct contact with advisors, inpatients and community psychiatric nurses. Additionally, community patient could also be recruited via mail-drop to all patients advertsing the service	Brief description of method and process of analysis: Integrative service model in the UK's largest mental health trust. An audit of current procedures (detailing policies and information relating to treatment of smoking within patients' care pathways) was documented. Two full time mental health professionals were recruited to support patients and staff who smoked to follow a structured quit programme and assisted with reduction programmes.  Key themes (with illustrative quotes if	Limitations identified by author: Only used a pragmatic design as not possible to do a randomised controlled trial design. Only looked at NRT, did not consider buproprion or varenicline  Limitations identified by team: No further limitations identified
	take (if specified): Not specified  How were the data collected:	How were they recruited: As part of a pragmatic pilot project  How many participants	available) relevant to this review: Percived barriers and facilitators to quitting in patients  A. Motivation, nicotine dependence, psychosocial, and environmental factors	Evidence gaps and/or recommendations for future research: Recommended that smoking status was
	What method(s): Audit of clinical notes, weekly recording of barriers and facilitators By whom: Smoking cessation advisors What setting(s): Inpatient	were recruited: 2038 community based patients, 4 acute and 2 rehabilitation wards containing a total of 129 beds	Staff perceptions regarding interventions for smoking cessation in patients  A. Perceived effectiveness and safety of interventions	recorded in the community to improve service uptake and quit rates. Identified the need for research into effective relapse prevention strategies
	and community When: October 2010 to June 2011	Were there specific exclusion critera: Not specified  Were there specific inclusion criteria: Eligible if smoked and wanted to address smoking. If		Source of funding: UK Centre for Tobacco Control Studies, and Department of Health

Review	5:	<b>Appendices</b>
ILCAICAA	$\mathcal{I}$	/ ippcilaices

	inpatient, then also needed to be stable enough as assessed by clinical staff	

Study details	Research parameters	Population and sample	Outcomes and methods of analysis	Notes
		selection	Results	
Authors: Price	What was/were the	What populations where	Brief description of method and process of	Limitations identified by
<b>Year:</b> 2007a	research questions: To	the sample recruited	analysis: Survey data were analyzed using the	author: Limited to
Quality score: -	explore psychiatrists'	from: Mental health	SPSS 12.0 for Windows. The questionnaires were	community mental health
	perceptions and practices	centers with Ohio	coded to reduce survey costs and duplicate	center psychitarists only in
	relating to treating	Department of Mental	responses. Descriptive statistics, including	Ohio. Internal validatly
	smoking in patients, and	Health (ODMH)	frequencies, means, standard deviations, and	threatened by participants
	to examine whether these	certification.	medians were calculated on most variables.	answering in a socially
	perceptions and practices		Other data analysis included t-tests, chi-square	desireable way. Cross
	varied by psychiatrists'	How were they recruited:	tests, and Fisher's exact test	sectional, therefore cause
	characteristics	The researchers		and effect can not be
		conducted phone calls to	Key themes (with illustrative quotes if	drawn. The response rate
	What theoretical	all mental health centers	available) relevant to this review:	was limited.
	approach does the study	to collect the names of at	Staff attitudes towards smoking cessation in	
	take (if specified): Not	least two adult	patients	Limitations identified by
	reported	psychiatrists on staff. In	<ul> <li>A. Negative beliefs regarding quitting</li> </ul>	team: Potential for
		some cases, where		selection bias, low
	How were the data	centers were small, only	<ul> <li>B. Postive beliefs regarding quitting</li> </ul>	relevance to review
	collected:	one name was provided		questions
		by the office staff. In	D. Roles and responsibilities of staff in	
	What method(s):	order to maximize the	quitting	Evidence gaps and/or
	Questionnaire survey	response rate a three-		recommendations for
	By whom: Not reported	wave mailing procedure	Staff skills and abilities	future research: None
	What setting(s):	was used. The first wave	A. Confidence inproviding smoking	identified.
	Community	consisted of a	cessation support	
	When: Spring and	personalized, hand-signed		Source of funding: Not
	Summer of 2005.	cover letter explaining the	B. Adequacy of training	reported.
		intent of the study, a		
		green-colored	Staff perceptions in systems and policies	
		questionnaire in booklet	B. Time and other resources	
		format, a self-addressed		
		stamped envelope, and a	Staff perceptions regarding interventions for	

	Т		
\$1 incentive. The second	-	g cessation in patients	
wave, another	A.	Perceived effectiveness and safety of	
questionnaire and return		interventions	
envelope, was sent two			
weeks subsequent to the	В.	Awareness of staff of services	
first wave non-			
respondents. The third	C.	Lack of re-imbursement	
wave, a color-matched			
postcard, was sent			
approximately two weeks			
after the second wave.			
How many participants			
were recruited: 78 agreed			
to participate (53%			
response rate).			
,			
Were there specific			
exclusion critera:			
Facilities with only			
child or adolescent			
psychiatrists.			
psychiatrists.			
Were there specific			
inclusion criteria: Not			
reported.			
Teporteu.			

Study details	Research parameters	Population and sample	Outcomes and methods of analysis	Notes
		selection	Results	
Authors: Price	What was/were the	What populations where	Brief description of method and process of	Limitations identified by
<b>Year:</b> 2007b	research questions:	the sample recruited	analysis: A series of x2 tests examined the	author: Response rate was
Quality score: +	Practices and perceptions	from: The 2003	relationships among age, sex, and practice	much lower than ideal.
	of smoking cessation	membership list of the	location and placement in relationship to their	The AACAP did not have
	activities among child and	American Academy of	stages of change. A series of t tests were	available comprehensive
	adolescent psychiatrists	Child and Adolescent	calculated to examine the relationship among	demographic data
		Psychiatry (AACAP). As of	sex, age, and practice location and use of the 5	(age, race/ethnicity, years
	What theoretical	2003, AACAP had 6,634	A's. A series of t tests were calculated to	in practice, or location of
	approach does the study	members that resided	determine the relationship between sex, age,	practice) to assess
	take (if specified): Not	within the continental	practice location, stage in the stages of change	representativeness.
	reported	United States.	model, and the number of barriers identified by	Because of the widespread
			psychiatrists. A series of Pearson product	awareness of the 5 A's as
	How were the data	How were they recruited:	moment correlation coefficients were calculated	a major evidence-based
	collected:	This list was used to	to examine the relationships between the level	protocol for smoking
		randomly select 500	of confidence and perceived preparedness of the	cessation, some
	What method(s):	subjects for the study. A	psychiatrists for addressing smoking cessation	psychiatrists may have felt
	Questionnaire survey	four-wave mailing	and the number of barriers identified.	the need to respond to
	By whom: Not reported.	procedure was used.		some questionnaire items
	What setting(s):		Key themes (with illustrative quotes if	in a socially desirable way.
	Community	How many participants	available) relevant to this review:	The assessment of child
	When: Summer 2005	were recruited: 184 (47%	Staff attitudes towards smoking cessation in	and adolescent
		reponse rate)	patients	psychiatrists` perceptions
			A. Negative beliefs regarding quitting	and practices regarding
		Were there specific		smoking cessation were
		exclusion critera: Not	D. Roles and responsibilities of staff in	cross-sectional, using only
		eligible for the study -	quitting	one point in time to assess
		retired, deceased, or not		associations between the
		currently seeing child and	Staff skills and abilities	responses and the
		adolescent patients	A. Confidence inproviding smoking	characteristics of the
		'	cessation support	psychiatrists. Thus, this
		Were there specific		study cannot be used to
		inclusion criteria: Not	B. Adequacy of training	draw conclusions
		reported.		regarding cause-and-effect

Staff perceptions of systems and policies  A. Priority of smoking cessation  B. Time and other resources  Staff perceptions regarding interventions for smoking cessation in patients  A. Perceived fectiveness and safety of interventions  C. Lack of re-imbursement  Validity should any  validity	I	C+-ff.	and a state of such as a state o	and a state of the
B. Time and other resources  Staff perceptions regarding interventions for smoking cessation in patients  A. Perceived effectiveness and safety of interventions  C. Lack of re-imbursement  Evidence gaps and/or recommendations for future research. There is a dearth of large-scale investigations into what really works, particularly among adolescents with comorbid psychiatric illnesses, to help adolescents quit smoking.  Source of funding: Not				relationships between the
B. Time and other resources  Staff perceptions regarding interventions for smoking cessation in patients  A. Perceived effectiveness and safety of interventions  C. Lack of re-imbursement  Could have been a threat to he internal validity should any important alternative options not have been ilsted. This study was limited only to child and adolescent psychiatrise ilsted. This study was limited only to child and adolescent psychiatrise ilsted. This study was limited only to child and adolescent psychiatrise ilsted. This study was limited only to child and adolescent psychiatrise ilsted. This study was limited only to child and adolescent psychiatrise ilsted. This study was limited only to child and adolescent psychiatrise ilsted. This study was limited only to child and adolescent psychiatrise ilsted. This study was limited only to child and adolescent psychiatrise ilsted. This study was limited only to child and adolescent psychiatrise ilsted. This study was limited only to child and adolescent psychiatrise ilsted. This study was limited only to child and adolescent psychiatrise ilsted. This study was limited only to child and adolescent psychiatrise ilsted. This study was limited only to child and adolescent psychiatrise ilsted. This study was limited only to child and		A.	Priority of smoking cessation	•
Staff perceptions regarding interventions for smoking cessation in patients  A. Perceived effectiveness and safety of interventions  C. Lack of re-imbursement  C. Lack of re-imbursement  C. Lack of re-imbursement  C. Lack of re-imbursement  Or important alternative options not have been listed. This study was limited only to child and adolescent psychiatrists who were members of the AACAP during 2003.  Limitations identified by team: None identified.  Evidence gaps and/or recommendations for future research: There is a dearth of large-scale investigations into what really works, particularly among adolescents with comorbid psychiatric illnesses, to help adolescents quit smoking.  Source of funding: Not				•
Staff perceptions regarding interventions for smoking cessation in patients  A. Perceived effectiveness and safety of interventions  C. Lack of re-imbursement  C. Lack of re-imbursement  C. Lack of re-imbursement  C. Lack of re-imbursement  measure the various constructs on the closed-format questionnaire could have been a threat to the internal validity should any important alternative options not have been listed. This study was limited only to child and adolescent psychiatrists who were members of the AACAP during 2003.  Limitations identified by team: None identified.  Evidence gaps and/or recommendations for future research: There is a dearth of large-scale investigations into what really works, particularly among adolescents with comorbid psychiatric illnesses, to help adolescents quit smoking.  Source of funding: Not		В.	Time and other resources	-
Staff perceptions regarding interventions for smoking cessation in patients  A. Perceived effectiveness and safety of interventions  C. Lack of re-imbursement  Could have been at threat to the internal validity should any important alternative options not have been listed. This study was limited only to child and adolescent sychiatrics  C. Lack of re-imbursement  C. Lac				of choices given to
smoking cessation in patients  A. Perceived effectiveness and safety of interventions  C. Lack of re-imbursement  C. Lack of re-imbursement  C. Lack of re-imbursement  C. Lack of re-imbursement  Sumportant alternative options not have been listed. This study was limited only to child and adolescent psychiatrists who were members of the AACAP during 2003.  Limitations identified by team: None identified.  Evidence gaps and/or recommendations for future research: There is a dearth of large-scale investigations into what really works, particularly among adolescents with comorbid psychiatric illnesses, to help adolescents quit smoking.  Source of funding: Not				measure the various
A. Perceived effectiveness and safety of interventions  C. Lack of re-imbursement  Coptions not have been a  threat to the internal validity should any important alternative options not have been  Isted. This study was  limited only to child and adolescent synthematical paths and adolescents with comorbid psychiatric illnesses, to help adolescents quit smoking.  Source of funding: Not				constructs on the closed-
A. Perceived effectiveness and safety of interventions  C. Lack of re-imbursement  Coptions not have been a threat to the internal validity should any important alternative options not have been at threat to the internal validity should any important alternative options not have been a threat to the internal validity should any important alternative options not have been a threat to the internal validity should any important alternative options not have been a threat to the internal validity should any important alternative options not have been a threat to the internal validity should any important alternative options not have been a threat to the internal validity should any important alternative options not have been a threat to the internal validity should any important alternative options not have been a threat to the internative options not have been a threat to eligible wall did it will will will will wall the portant alternative options not have been at the said wall date will will will will will will will wil		smoking	g cessation in patients	format questionnaire
C. Lack of re-imbursement  C. Lack of re-imbursement  validity should any important alternative options not have been listed. This study was limited only to child and adolescent psychiatrists who were members of the AACAP during 2003.  Limitations identified by team: None identified by team: None identified.  Evidence gaps and/or recommendations for future research: There is a dearth of large-scale investigations into what really works, particularly among adolescents with comorbid psychiatric illnesses, to help adolescents quit smoking.  Source of funding: Not		A.	Perceived effectiveness and safety of	
C. Lack of re-imbursement  C. Lack of re-imbursement  validity should any important alternative options not have been listed. This study was limited only to child and adolescent psychiatrists who were members of the AACAP during 2003.  Limitations identified by team: None identified.  Evidence gaps and/or recommendations for future research: There is a dearth of large-scale investigations into what really works, particularly among adolescents with comorbid psychiatric illnesses, to help adolescents quit smoking.  Source of funding: Not			interventions	threat to the internal
C. Lack of re-imbursement  important alternative options not have been listed. This study was limited only to child and adolescent psychiatrists who were members of the AACAP during 2003.  Limitations identified by team: None identified.  Evidence gaps and/or recommendations for future research: There is a dearth of large-scale investigations into what really works, particularly among adolescents with comorbid psychiatric illnesses, to help adolescents quit smoking.  Source of funding: Not				
options not have been listed. This study was limited only to child and adolescent psychiatrists who were members of the AACAP during 2003.  Limitations identified by team: None identified.  Evidence gaps and/or recommendations for future research: There is a dearth of large-scale investigations into what really works, particularly among adolescents with comorbid psychiatric illnesses, to help adolescents quit smoking.		C.	Lack of re-imbursement	1
listed. This study was limited only to child and adolescent psychiatrists who were members of the AACAP during 2003.  Limitations identified by team: None identified.  Evidence gaps and/or recommendations for future research: There is a dearth of large-scale investigations into what really works, particularly among adolescents with comorbid psychiatric illnesses, to help adolescents quit smoking.				1
limited only to child and adolescent psychiatrists who were members of the AACAP during 2003.  Limitations identified by team: None identified.  Evidence gaps and/or recommendations for future research: There is a dearth of large-scale investigations into what really works, particularly among adolescents with comorbid psychiatric illnesses, to help adolescents quit smoking.  Source of funding: Not				1 .
adolescent psychiatrists who were members of the AACAP during 2003.  Limitations identified by team: None identified.  Evidence gaps and/or recommendations for future research: There is a dearth of large-scale investigations into what really works, particularly among adolescents with comorbid psychiatric illnesses, to help adolescents quit smoking.  Source of funding: Not				
who were members of the AACAP during 2003.  Limitations identified by team: None identified.  Evidence gaps and/or recommendations for future research: There is a deem to flarge-scale investigations into what really works, particularly among adolescents with comorbid psychiatric illnesses, to help adolescents quit smoking.  Source of funding: Not				
AACAP during 2003.  Limitations identified by team: None identified.  Evidence gaps and/or recommendations for future research: There is a dearth of large-scale investigations into what really works, particularly among adolescents with comorbid psychiatric illnesses, to help adolescents quit smoking.  Source of funding: Not				
Limitations identified by team: None identified.  Evidence gaps and/or recommendations for future research: There is a dearth of large-scale investigations into what really works, particularly among adolescents with comorbid psychiatric illnesses, to help adolescents quit smoking.				
team: None identified.  Evidence gaps and/or recommendations for future research: There is a dearth of large-scale investigations into what really works, particularly among adolescents with comorbid psychiatric illnesses, to help adolescents quit smoking.  Source of funding: Not				AACAF duffing 2003.
team: None identified.  Evidence gaps and/or recommendations for future research: There is a dearth of large-scale investigations into what really works, particularly among adolescents with comorbid psychiatric illnesses, to help adolescents quit smoking.  Source of funding: Not				Limitations identified by
Evidence gaps and/or recommendations for future research: There is a dearth of large-scale investigations into what really works, particularly among adolescents with comorbid psychiatric illnesses, to help adolescents quit smoking.  Source of funding: Not				-
recommendations for future research: There is a dearth of large-scale investigations into what really works, particularly among adolescents with comorbid psychiatric illnesses, to help adolescents quit smoking.  Source of funding: Not				team: None identified.
recommendations for future research: There is a dearth of large-scale investigations into what really works, particularly among adolescents with comorbid psychiatric illnesses, to help adolescents quit smoking.  Source of funding: Not				Evidence general / au
future research: There is a dearth of large-scale investigations into what really works, particularly among adolescents with comorbid psychiatric illnesses, to help adolescents quit smoking.  Source of funding: Not				<u> </u>
dearth of large-scale investigations into what really works, particularly among adolescents with comorbid psychiatric illnesses, to help adolescents quit smoking.  Source of funding: Not				
investigations into what really works, particularly among adolescents with comorbid psychiatric illnesses, to help adolescents quit smoking.  Source of funding: Not				
really works, particularly among adolescents with comorbid psychiatric illnesses, to help adolescents quit smoking.  Source of funding: Not				
among adolescents with comorbid psychiatric illnesses, to help adolescents quit smoking.  Source of funding: Not				_
comorbid psychiatric illnesses, to help adolescents quit smoking.  Source of funding: Not				
illnesses, to help adolescents quit smoking.  Source of funding: Not				_
adolescents quit smoking.  Source of funding: Not				
Source of funding: Not				
				adolescents quit smoking.
reported.				Source of funding: Not
				reported.

Study details	Research parameters	Population and sample	Outcomes and methods of analysis	Notes
		selection	Results	
Authors: Prochaska	What was/were the	What populations where	Brief description of method and process of	Limitations identified by
Year: 2005	research questions: The	the sample recruited	analysis: Descriptive analyses (means,	author:
Quality score: +	purpose of this study was	from: Residents (staff)	frequencies) were used to summarize residents'	Representativeness of the
	to assess the need for and	from five psychiatry	survey responses. Correlations tested	sample is unknown.
	interest in tobacco	residency programs in	associations among the constructs.	
	cessation curricula in	Northern California.		Limitations identified by
	psychiatry residency		Key themes (with illustrative quotes if	team: Medium relevance
	training. We surveyed	How were they recruited:	available) relevant to this review:	to review questions
	psychiatry residents	Residency lists provided	esidency lists provided Staff attitudes towards smoking cessation in	
	(staff) on their	by program training	patients	Evidence gaps and/or
	knowledge, attitudes, and	directors defined the	C. Influence of staff smoking status on	recommendations for
	behaviors regarding	recruitment pool. The	patients	future research: A focus
	interventions for treating	survey was mailed and/or		on training the next
	tobacco dependence in	emailed to the 155	Staff skills and abilities	generation of psychiatrists
	clinical practice.	identified residents. A	<ul> <li>A. Confidence inproviding smoking</li> </ul>	may help ensure that
		cover letter explained the	cessation support	changes in clinical practice
	What theoretical	purpose of the survey and		are achieved and that
	approach does the study	requested voluntary	<ul><li>B. Adequacy of training</li></ul>	tobacco interventions are
	take (if specified): Not	participation. Completion		delivered to this high risk
	reported	was considered consent.		group of smokers.
		Nonresponders were sent		
	How were the data	a second survey.		Source of funding:
	collected:			National Instituate of Drug
		How many participants		Abuse San Francisco
	What method(s):	were recruited: 105		Treatment Research
	Questionnaire survey	participants (68%		Centre, National Institute
	By whom: Not reported	response rate)		on Drug Abuse grants, and
	What setting(s): Inpatient			the National Institutes of
	When: Not reported.	Were there specific		Mental Health grant an a

	exclusion critera: Not reported.	Postdoctoral Fellowship from the Tobacco Related
	•	Disease Research
,	Were there specific	Program.
	inclusion criteria: Not	
	reported.	

Study details	Research parameters	Population and sample	Outcomes and methods of analysis	Notes
		selection	Results	
Authors: Prochaska Year: 2006 Quality score: +	What was/were the research questions: The purpose of the current study was to evaluate, in a national survey of residency training directors, the need for and interest in tobacco cessation training in psychiatry residency programs across the United States.	What populations where the sample recruited from: Training directors of psychiatry residency training programs across the United States.  How were they recruited: Identified from the online American Medical Association's	Brief description of method and process of analysis: Descriptive analyses (means, frequencies) were used to summarize survey responses. Correlations, chi-square, and independent sample t tests were used to evaluate associations among the constructs.  Key themes (with illustrative quotes if available) relevant to this review:  Staff skills and abilities  B. Adequacy of training	Limitations identified by author: Reliance on self report survey and not having a full representation of the psychiatry residency training programs.  Limitations identified by team: Response rate not optimal, medium relevance to review
	What theoretical approach does the study take (if specified): Not reported  How were the data collected:	Fellowship and Residency Electronic Interactive Database (FREIDA). Surveys were emailed and/or mailed to the 181 identified psychiatry residency training directors. A cover letter explained the purpose of the survey and requested	Staff perceptions of systems and policies  A. Priority of smoking cessation	relevance to review questions  Evidence gaps and/or recommendations for future research: The findings of the current study demonstrate the need for and interest in tobacco cessation curricula in psychiatry
	What method(s): Questionnaire survey By whom: Not reported What setting(s): Inpatients. When: Participants were instructed to refer to the 2004-2005 academic year.	voluntary participation. Survey completion was considered consent to participate. Respondents were provided \$50 gift certificates to national bookstores for personal or professional use.		residency training programs. A focus on training the next generation of psychiatrists may help ensure achievement of changes in clinical practice and delivery of tobacco

Review 5: Appendices

Were there specific inclusion criteria: None reported.  Abuse.
----------------------------------------------------------------

Study details	Research parameters	Population and sample	Outcomes and methods of analysis	Notes
		selection	Results	
Authors: Ratschen Year: 2009a Quality score: ++	What was/were the research questions: To investigate staff knowledge and attitudes relating to smoking prevalence, dependence, treatment, and the relationship between smoking and mental illness  What theoretical approach does the study take (if specified): Not reported  How were the data collected:  What method(s): Survey By whom: Not reported What setting(s): Inpatient When: Not reported	What populations where the sample recruited from: Staff from 25 NHS mental health trust in City Centre catchment area of Nottingham, UK  How were they recruited: Ward managers provided names of all clinical staff on wards, and inivitations to participate were posted out  How many participants were recruited: 459 (68% response rate)  Were there specific exclusion critera: Not reported  Were there specific inclusion criteria: Clinical staff involved in patient treatment and care	Brief description of method and process of analysis: Piloted questionnaire in two wards. Chi-squared and t-tests, Mann Whitney U tests, multiple logistic regression  Key themes (with illustrative quotes if available) relevant to this review:  Staff attitudes and beliefs regarding smoking in patients  B. Smoking as a means of self-medication  Staff atttitudes towards smoking cessation inpatients  D. Roles and responsibilities of staff in quitting  Staff skills and abilities  A. Confidence inproviding smoking cessation support  B. Adequacy of training  Staff perceptions in systems and policies  B. Time and other resources  Staff perceptions regarding interventions for smoking cessation in patients  A. Perceived effectiveness and safety of interventions  E. Other factors influencing the provision of smoking cessation interventions	Limitations identified by author: None reported  Limitations identified by team: Potential for selection bias  Evidence gaps and/or recommendations for future research: Deficiencies in clinician's knowledge and awareness need to be addressed  Source of funding: Institution funded

Study details	Research parameters	Population and sample	Outcomes and methods of analysis	Notes
		selection	Results	
Authors: Ratschen Year: 2009b Quality score: +	What was/were the research questions: To explore the practical implications of, and	What populations where the sample recruited from: Staff from two mixed gender adult	Brief description of method and process of analysis: Interviews recorded for transcription. Analysed using thematic analysis	Limitations identified by author: Limited generalisaility
	problems arising from, the implementation of a comprehensive smoke-	mental health wards, in one local mental health trust, Nottingham, UK	Key themes (with illustrative quotes if available) relevant to this review:  Staff attitudes and beliefs regarding smoking in	Limitations identified by team: Small sample size
	what theoretical approach does the study take (if specified): Social-cognitive theory	How were they recruited: Chosen by sampling within strata defined on purpose to captures full range of staff groups	patients A. Smoking as a personal choice "I have the impression with those patients that, often, they are really fixated on the nicotine, and they look forward to going to smoke, and it's one of their main things in life."	Evidence gaps and/or recommendations for future research: Training should be provided to staff on smoking and nicotine dependence, its treatment and relationship with
	How were the data collected:	How many participants were recruited: 16	Staff attitudes towards smoking cessation in patients  A. Negative beliefs regarding quitting	mental illness  Source of funding:
	What method(s): Semi- structured interviews By whom: Researcher What setting(s): Inpatient When: February to April 2008	Were there specific exclusion critera: Not reported  Were there specific inclusion criteria: Not reported	"They're poorly and they're going through enough as it is. For them to have to stop smoking as well is even more traumatic. I always say[] you need to get yourself right before you can stop smoking."  B. Postive beliefs regarding quitting	Institution funded
			Perceived barriers and facilitators to quitting in patients  A. Motivation, nicotine dependence, psycholosocial, and environmental factors  Staff skills and abilities  B. Adequacy of training	

Review	5:	An	pendices
INCVICAN	J.	$^{\prime}$	periarees

	Staff perceptions regarding interventions for smoking cessation in patients  D. Information and accessibility of support for patients	t
--	---------------------------------------------------------------------------------------------------------------------------------------	---

Study details	Research parameters	Population and sample	Outcomes and methods of analysis	Notes
		selection	Results	
Authors: Ratschen	What was/were the	What populations where	Brief description of method and process of	Limitations identified by
<b>Year:</b> 2010b	research questions:	the sample recruited	analysis: Interview guide, contained both	author: Sample size
Quality score: ++	To explore patients'	from: Two acute mental	structured and semi-structured exploratory	
	expereineces, smoking	health wards,	parts, interview guie adapted as appropriate	Limitations identified by
	behaviour and symptoms	Nottingham, UK	depending on patients' condition, and to allow	team: No further
	of nicotine withdrawal in		for flexibility where it was hard to maintain	limitations identified
	the context of a smoke-	How were they recruited:	structured conversations. Shortahnd notes were	
	free policy on mental	criterion sampling,	taken during the interviews by assistant. Noted	Evidence gaps and/or
	health acute wards, and	recruitment continued	transcribed verbatim and analysed in a	recommendations for
	to identify options for the	until saturation was	framework approach	future research:
	future to promote and	reached		Teachable moment of
	support smoking		Key themes (with illustrative quotes if	hospitalisation could be
	cessation and/or	How many participants	available) relevant to this review:	used to promote health in
	reduction in these	were recruited: 15	Patients views, attitudes and perceptions	this population, but the
	settings		regarding smoking	potential to promote
		Were there specific	A. Reasons for/triggers of smoking:	smoking cessation or at
	What theoretical	exclusion critera: Not	Psychological, environmental, and	least smoking reduction, in
	approach does the study	reported	neurological factors	this vulnerable population
	take (if specified): Not		"If I do exercise, I don't want to smoke at all. If I	is not being realised
	reported	Were there specific	could go to the gym here, I could stop	
		inclusion criteria:	immediately"	Source of funding:
	How were the data	Smokers, who was		Institution funded
	collected:	capable to giving	"I see that it works as a mild sedative. It keeps	
		informed consent and	me calm when I'm under stress. When I'm under	
	What method(s): Semi-	participate in the study	stress, I use cigarettes to help me relax."	
	structured interviews	without this posing risks		
	By whom: Researcher	to the patients' condition	Patients views, attitudes and perceptions	
	What setting(s): Inpatient	or to the researcher	regarding making a quit attempt	
	When: May to June 2008		A. Perceived barriers to making a quit	

attempt

"Yes, but what would be the benefit of giving up? If it's important for me to give up smoking, I have to understand the reason why I should give up smoking. My quality of life won't change if I gave up. My life is sitting watching TV, sitting around, having teas, and then sleeping. There's no motivation to give up, is there?"

B. Perceived facilitators to making a quit attempt

Patients views, attitudes and perceptions regarding successfully quitting

A. Perceived barriers of successfully quitting

"Last time I went on patches I smoked three times as much — I don't know why."

"I don't know what they've got on the market now, but I wouldn't want to take any medication, but I would try the patches or inhalers."

"No [I would not attend a support programme on the inpatient ward] because if I wanted to give up I would.... I'm only smoking a lot because I'm in hospital."

- B. Perceived facilitators to successfully quitting
- D. Suggested interventions for smoking cessation

"Just reduce smoking really, because I'm not bothered how much I smoke, but while I'm on the ward I do worry about it, because I haven't got

	much money to keep buying cigarettes and toiletries, and when I leave I have to find accommodation, and I have to sacrifice	
	something, and sacrificing cigarettes is better	
	than sacrificing my toiletries or food or	
	anything."	

Study details	Research parameters	Population and sample	Outcomes and methods of analysis	Notes
		selection	Results	
Authors: Sarna	What was/were the	What populations where	Brief description of method and process of	Limitations identified by
<b>Year:</b> 2009	research questions: To	the sample recruited	analysis: Descriptive and non-parametric	author: Relatively small
Quality score: -	describe the frequency	from: Nurses who provide	statistics	sample size, self-selection
	that psychiatric nurses'	care in a Magnet-care		of population, reported
	self-reported	facility, USA	Key themes (with illustrative quotes if	use of interventions could
	interventions to address		available) relevant to this review:	not be validated, couldn't
	smoking, and to explore	How were they recruited:	Staff attitudes towards smoking cessation in	determine if the nurses
	associatios between	Not reported	patients	work with patients with
	nurses' demographics and		C. Influence of staff smoking status on	mental health or
	professional	How many participants	patients	substance use disorders
	charactieristcs and	were recruited: 100		
	awareness of Tobacco			Limitations identified by
	Free Nurses and the 5A's	Were there specific		team: Lack of detail
		exclusion critera: Not		regarding population
	What theoretical	reported		sampled, limited
	approach does the study			generalisbility, errors in
	take (if specified): Not	Were there specific		figures presented in tables
	reported	inclusion criteria: Being a		
		nurse (registered or		Evidence gaps and/or
	How were the data	licensed practical),		recommendations for
	collected:	providing care for adult		future research: None
		inpatients, self-reported		reported
	What method(s): Survey	working in psychiatric		
	By whom: Not reported	settings		Source of funding: The
	What setting(s): Inpatient			Robert Wood Johnson
	When: Not reported			Foundation and the
				Smoking Cessation
				Leadrnship Centre,
				University of California,
				San Francisco

Study details Res	esearch parameters	Population and sample	Outcomes and methods of analysis	Notes
		selection	Results	
Year: Unpublished Quality score: +  des hos the tea tob hos and leve  Wh app tak rep  How coll  Wh and inte By Wh	hat was/were the search questions: To escribe the opinions of espitalised patients, eir relatives and care am members about bacco use in the espitalised environment dismokers' dependence vel hat theoretical eproach does the study ke (if specified): Not ported exemple the data exemple specified environment dismokers' specified environment dismokers' dependence vel environment dismokers' dependence exemple exemple exemple environment dismokers' dependence exemple exem	What populations where the sample recruited from: Acute psychiatric inpatients at a medical school, Brazil  How were they recruited: Not reported  How many participants were recruited: 25 inpatients, 25 relatives and care givers, 48 care team members  Were there specific exclusion critera: Not reported  Were there specific inclusion criteria: Not reported	Results  Brief description of method and process of analysis: Qualitative data submitted for content analysis. Fisher's exact test for quantitative data  Key themes (with illustrative quotes if available) relevant to this review: Patients views, attitudes and perceptions regarding successfully quitting  A. Perceived barriers of successfully quitting  "I believe that the patch does not work, it doesn't solve anything." (inpatient)  "I think it [NRT] doesn't solve anything, a medicine that made you feel disgust would be better." (relative)  Staff attitudes towards smoking cessation in patients  E. Perceived impact of quitting on mental health  Staff perceptions regarding interventions for smoking cessation in patients  A. Perceived effectiveness and safety of interventions  "I know the nicotine patch and I know that it doesn't work."	Limitations identified by author: None reported  Limitations identified by team: Small sample size, lack of information regarding methods  Evidence gaps and/or recommendations for future research: None reported  Source of funding: Fundação de Amparo à Pesquisa do Estado de São Paulo

Study details	Research parameters	Population and sample  Outcomes and methods of analysis		Notes
		selection	Results	
Authors: Secker-Walker Year: 1994 Quality score: +	What was/were the research questions: Assess and compare the smoking cessation councelling activities of six health professional groups – one being community mental health counselors.  What theoretical approach does the study take (if specified): Not reported  How were the data collected:  What method(s): Cross Sectional Survey By whom: Not reported What setting(s): Community When: Between May 1990 and Novemeber 1991	·	,	Limitations identified by author: The low response rate for the Mental health counselors detracts from the generalizability of the results.  Limitations identified by team: None identified.  Evidence gaps and/or recommendations for future research: Highlights education and training needs. Training in the provision of brief patient or client centred smoking cessation councelling would probably help many of the providers, particularly those spending 5 or less minutes with a client.  Source of funding: Supported by the National Institute of Health Grants.

Review 5	:	Apı	pen	dices
----------	---	-----	-----	-------

	Were there specific inclusion criteria: Not reported.	

Study details	Research parameters	Population and sample	Outcomes and methods of analysis	Notes
		selection	Results	
Authors: Sharp	What was/were the	What populations where	Brief description of method and process of	Limitations identified by
<b>Year:</b> 2009	research questions: To	the sample recruited	analysis: Descriptive statisitcs were used to	author: Low response
Quality score: +	assess psychiatric nurses'	from: A total of 4000	describe the main study variables. t Tests, chi-	rate. It is likely that the
	perspectives concerning	American Psychiatric	square (χ2), and Kendall's tau (τ)were used to	nurses that are not
	tobacco dependence	Nurses Association	compare those who referred patients with	represented in this sample
	intervention.	members.	cessation resources with those who did not.	are less interested in
	Beliefs, perceived skills,			delivering and perhaps not
	education, and clinical	How were they recruited:		as knowledgable about
	behaviors of psychiatric	Questionnaire emailed to		and/or motivated to
	nurses regarding tobacco	those with known, valid e-	Key themes (with illustrative quotes if	deliver, tobacco
	dependence. To report	mail addresses- one time	available) relevant to this review:	dependence treatment.
	the findings from the	mailing with two follow	Staff attitudes towards smoking cessation in	
	survey and to describe	up email reminders.	patients	Limitations identified by
	practice, education,	Participants responded	<ul> <li>A. Negative beliefs regarding quitting</li> </ul>	team: A valid email
	research, and policy	anonymously, completion		address was needed to
	implications.	implied consent.	B. Postive beliefs regarding quitting	complete the
				questionnaire.
	What theoretical	How many participants	Perceived barriers and facilitators to quitting in	
	approach does the study	were recruited: 1381	patients	Evidence gaps and/or
	take (if specified): Not	(31.6%) of psychiatric	A. Motivation, nicotine dependence,	recommendations for
	reported	nurses responded.	psycholosocial, and environmental	future research: The
			factors	findings from this survey
	How were the data	Were there specific		underscore the
	collected:	exclusion critera: Not	Staff skills and abilities	importance of
		reported.	A. Confidence inproviding smoking	strengthening nursing
	What method(s): Cross		cessation support	curriculum content and
	Sectional Survey	Were there specific		expanding continuing
	By whom: Not reported	inclusion criteria: A valid	B. Adequacy of training	education opportunities so
	What setting(s): Inpatient	email address.		that nurses can build their
	& Outpatient			knowledge and skills in
	When: Early 2008.		Staff perceptions of systems and policies	tobacco dependence

	A. Priority of smoking cessation	interventions.
		Source of funding: Not
		reported.

Study details	Research parameters	Population and sample	Outcomes and methods of analysis	Notes
		selection	Results	
Authors: Sidani Year: 2011 Quality score: +	What was/were the research questions: To examine the smoking cessation beliefs of clinical mental health counselors and their practices with clients.  What theoretical approach does the study take (if specified): Not reported  How were the data collected:  What method(s): Cross Sectional Survey By whom: Not reported What setting(s): Inpatient and community When: Not specified.	what populations where the sample recruited from: A nationally representative sample of 700 clinical mental health counselors were selected from among the clinical members of the American Mental Health Counselors Association (N=2987).  How were they recruited: The representartive sample of 700 clinical mental health counselor were mailed a questionnaire with a \$1 bill monetary incentive.  How many participants were recruited: 330 mental health counselors.  Were there specific exclusion critera: Not reported.  Were there specific inclusion criteria: Regisitered clinical mental health counselors.	Results  Brief description of method and process of analysis: Descriptive statistics and non parametric statistics using SPSS for Windows.  Key themes (with illustrative quotes if available) relevant to this review: Staff attitudes towards smoking cessation in patients  A. Negative beliefs regarding quitting  B. Postive beliefs regarding quitting  E. Perceived impact of quitting on mental health  Staff skills and abilities  A. Confidence inproviding smoking cessation support  B. Adequacy of training  Staff perceptions in systems and policies B. Time and other resources  Staff perceptions regarding interventions for smoking cessation in patients  A. Perceived effectiveness and safety of interventions  C. Lack of re-imbursement	Limitations identified by author: 1. Use of mail surveys may result in under- or over- reporting of certain behaviours, beliefs, or perceptions, which could undermine the internal validity.  2. Survey instrument had a closed format, may not yield as much information as an open format.  3. Monothematic nature of the survey instrument might sensitise some subjects to think about the topic in an uncharacteristic way.  4. Because cross sectional survey, no cause of effect relationship can be drawn.  5. The 53.1% response rate might be considered low enough to be a threat to external validity. 6. The majority of the respondents were Caucasian (90.7%) and female (73.3%) which limits generalizability.

]		
		Evidence gaps and/or recommendations for future research:  1. Suggests that an investigation should look at the types of smoking
		cessation interventions counselors do use using qualitative methods. 2.An
		investigation into efficacy expectations for asking clients about smoking status and advising them
		to quit smoking — might give more information on how they shape smoking cessation counseling
		behaviour. 3.Research on what lessons had been learnt from patients who
		smoke, especially what worked for patients who quit might be useful for addressing smoking cessation with clients with
		mental health diagnoses.  Source of funding: Not reported

Study details	Research parameters	Population and sample	Outcomes and methods of analysis	Notes
		selection	Results	
Authors: Snyder Year: 208	What was/were the research questions: To	What populations where the sample recruited	Brief description of method and process of analysis: Transcripts analysed using iterative	Limitations identified by author: None reported
Quality score: ++	identify personal, social	from: Patients from two	process between researchers to identify key	·
	and environmental factors that affect	psychiatric rehabilitation centes located in	ideas, themes and relevant quotations.	Limitations identified by team: Small sample size,
	smoking cessation in	Midwestern City in the	Key themes (with illustrative quotes if	lack of generalisability
	persons with serious mental illness	USA	available) relevant to this review: Patients views, attitudes and perceptions	across settings
		How were they recruited:	regarding smoking	Evidence gaps and/or
	What theoretical approach does the study take (if specified): Not reported	Researcher announced study at client council meetings and other regular informational group sessions held at	A. Reasons for/triggers of smoking: Psychological, environmental, and neurological factors "I did quit for a few days, and that makes me a person [who] chooses; nobody is forcing me."	recommendations for future research: Further research needed on the impact of smoke-free environments and severe
	How were the data collected:	each program site  How many participants	"When I'm sitting around doing nothing, I smoke more; it fills the time."	mental illness smokers' behaviour
	What method(s): Focus	were recruited: 25 (76%)	more, regins the time.	Source of funding:
	groups  By whom: Not reported  What setting(s): Inpatient	Were there specific exclusion critera: Not	"[Not smoking would mean having] nothing to look forward to."	International Society of Psychiatric-Mental Health Nurses
	When: Not reported	reported	"I wouldn't know how not to smoke. I can't remember what it was like without smoking."	Nuises
		Were there specific inclusion criteria: 24-55 years of age, willingness to discuss views, nicotine	"Smoking is a crutch for people being lonely. Begging for cigarettes gets you connected. You get introduced, and it draws attention to you. It	
		dependent, score of at least 25 on the Mini Mental Health State	helps you get to know people. It's some kind of security."	
		Examination	B. Priority of smoking "Once I was in hospital and I didn't smoke for 8	

days. I felt good. A couple [of] hours after leaving, my case worker offered me some money, and then I snapped in my head, 'I'm gonna buy some cigarettes'. I didn't have anything else to fall back on. There wasn't anything else affordable."

Patients views, attitudes, and perceptions regarding making a quit attempt

A. Perceived barriers to making a quit attempt

"I need something to knock it out of my mind completely."

"I was never able to quit longer than a few weeks. All three times I quit I really didn't have the desire to quit."

"I have a friend who doesn't smoke or drink, yet he coughs and coughs. He's a young guy, so I know it isn't just the smoking."

B. Perceived facilitators to making a quit attempt

"I think the government is trying to change the majority to the minority, and when you have the majority of people doing a certain thing, you're gonna choose to go with the majority.... If the majority of you guys didn't smoke cigarettes, I probably would not smoke. I would go with the majority."

"I would need to drag my momma, my grandmother, everybody, even my dog, to encourage me not to smoke."

smoke for seve	ng to me that I am able to not ieral weeks when I stay at my but the minute I am back in my light up."
----------------	--------------------------------------------------------------------------------------------------------

Study details	Research parameters	Population and sample selection	Outcomes and methods of analysis Results	Notes
Authors: Solty Year: 2009 Quality score: +	What was/were the research questions: To determine the prevalence of cigarette smoking and the degree of nicotine dependence, and to assess smokers attitudes towards smoking, motivation to quitting, and the frequentcy that advice to quit was provided.  What theoretical approach does the study take (if specified): Not reported  How were the data collected:  What method(s): Questionnaire survey By whom: Not reported What setting(s): Inpatient When: November 2004 – May 2005	what populations where the sample recruited from: Inpatients in the Foothills medical centre in Calgary, Alberta. Cananda.  How were they recruited: Patients were referred to participate in the study by their inpatient psychiatrist.  How many participants were recruited: 211 (62% response rate).  Were there specific exclusion critera: Not reported.  Were there specific inclusion criteria: Aged 18 and over. Adequently	Results  Brief description of method and process of analysis: Analysis was performed on SPSS version 9 software (SPSS Inc, Chicago, IL, 2006). Descriptive statistical and chi-square analysis of categorical. Chi-square analysis compared stages of change, and perceived pros and cons of smoking. Comparisons of continuous variables were conducted using ANOVA procedures with primary diagnostic groups  Key themes (with illustrative quotes if available) relevant to this review: Patients views, attitudes and perceptions regarding smoking  A. Reasons for/triggers of smoking: Psychological, environmental, and neurological factors  Patients views, attitudes and perceptions regarding making a quit attempt  B. Perceived facilitators to making a quit attempt  Patients views, attitudes, and perceptions regarding successfully quitting  A. Perceived barriers of successfully quitting	Limitations identified by author: Limited by its focus on primary psychiatric diagnosis without attention to comorbidity. Use of biological markers to vaerify self reported smoking behaviours would have improved its valiaidity.  Limitations identified by team: Lower than optimal response rate, potential for selection bias  Evidence gaps and/or recommendations for future research: Future studies should examine factors limiting the amount of smoking cessation advice given to motivated psychiatric inpatients and determine the interventions that are

Review 5: Appendices

	psychiatrically stabilized and within 1 to 2 weeks of anticipated discharge from hospital.	B. Perceived facilitators to successfully quitting	most effective for them.  Source of funding: Calgary Health Region Tobacco Cessation Committee.
--	-----------------------------------------------------------------------------------------------------	----------------------------------------------------	-------------------------------------------------------------------------------------------------

Study details	Research parameters	Population and sample	Outcomes and methods of analysis	Notes
		selection	Results	
Authors: Stubbs Year: 2004 Quality score: +	What was/were the research questions: Was to examine staff views on smoking at work in a large psychiatric hospital.  What theoretical approach does the study take (if specified): Not reported  How were the data collected:  What method(s): Cross sectional survey By whom: Not reported What setting(s): Inpatients When: January 2003.	What populations where the sample recruited from: All clinical staff of St Andrew's Hospital, Northampton, England.  How were they recruited: Sent a postal questionnaire  How many participants were recruited: 599 (40.7% response rate).  Were there specific exclusion critera: None identified.  Were there specific inclusion criteria: All clinical staff.	Brief description of method and process of analysis: The chi-squared (with Yates' correction) and Fisher's exact tests were used to test for differences in responses between smokers and non-smokers, and between psychiatrists and nurses.  Key themes (with illustrative quotes if available) relevant to this review: Staff attitudes and beliefs regarding smoking in patients  D. Cigarettes as a mechanism of control  Staff attitudes towards smoking cessation in patients  A. Negative beliefs regarding quitting  B. Postive beliefs regarding quitting  E. Perceived impact of quitting on mental health	Limitations identified by author: The distinction between smokers ans nonsmokers – those who had recently quit might call thmesleves non-smokers and there responses might be expected to differ from those who are lifelong non-smokers. Small sample size, smokers and nurses appeared to be under represented. Findings relate to those working in a specialist independent hospital with many long stay patients and therefore cannot be generalized to National Health Service acute units.  Limitations identified by team: None identified.  Evidence gaps and/or recommendations for future research: None identified.  Source of funding: Not reported.

Study details	Research parameters	Population and sample	Outcomes and methods of analysis	Notes
		selection	Results	
Authors: Tidey	What was/were the	What populations where	Brief description of method and process of	Limitations identified by
<b>Year:</b> 2009	research questions: To	the sample recruited	analysis: Group comparisons on demographic,	author: Low participantion
Quality score: -	compare positive and	from: Those who had	clinical and smoking history measures were	rate.
	negative smoking	enrolled in one of four	conducted using one-way analyses of variance	
	expectancies, and	laboratory studies of	tests (ANOVAs) and chi-square tests for	Limitations identified by
	examined relationships	smoking behaviour.	categorical variables. Internal consistency	team: Response rate not
	between expectancies		reliabilities of the 7 SEQ scales were determined	reported, low relevance to
	and intention to quit	How were they recruited:	by calculating Cronbach's alpha coefficients	review questions.
	smoking, in smokers with	Not reported.	for each group (SCZ, SCZAFF, CON). Values	
	schizophrenia, smokers		greater than 0.70 were considered acceptable	Evidence gaps and/or
	with schizoaffective	How many participants	(Kaplan and Saccuzzo, 2005). To examine how	recommendations for
	disorder, and smokers	were recruited:	positive and negative smoking expectancies	future research: A logical
	without psychiatric	Schizophrenia n=46.	were related to intention to quit smoking within	next step for this research
	illness.	Schizoaffective n= 35	each group, between-groups 3×3 analysis of	would be to examine
		(response rate not	covariance tests (ANCOVAs) were first used to	whether expectancies
	What theoretical	reported)	examine the effects of Group and Stage of	predict smoking cessation
	approach does the study		Change (Precontemplation, Contemplation,	outcomes and withdrawal
	take (if specified): Not	Were there specific	Preparation) on importance scores from the 7	symptom severity in
	reported	exclusion critera: Not	SEQ scales.	people with schizophrenia
		reported.		and schizoaffective
	How were the data		Key themes (with illustrative quotes if	disorder, as shown in
	collected:	Were there specific	available) relevant to this review:	nonpsychiatric smokers.
		inclusion criteria:	Patients views, attitudes and perceptions	
	What method(s):	Participants were heavy	regarding making a quit attempt	Source of funding:
	Questionnaire survey.	smokers with	C. Perceived facilitators to making a quit	Supported by NIDA grants
	By whom: Clinicians.	schizophrenia,	attempt	and J.W.T. and a Senior
	What setting(s): Not	schizoaffective disorder		Research Career Scientist
	reported.	or no psychiatric disorder,		Award from the
	When: Not reported.	At least 18 years of age,		Department of Veterans

Review	5:	<b>Appendices</b>
--------	----	-------------------

	smoked at least 20	Affairs to D.J.R.
	cigarettes per day and	
	had scores of at least 6 on	
	the Fagerstrom Test for	
	Nicotine Dependence.	

Study details	Research parameters	Population and sample	Outcomes and methods of analysis	Notes
		selection	Results	
Authors: Tong	What was/were the	What populations where	Brief description of method and process of	Limitations identified by
Year: 2010	research questions:	the sample recruited	analysis: The seven health professional groups	author: Heavily relies on
Quality score: +	Objective was to describe	from: Seven health care	were compared in terms of demographics,	self report responses.
	the smoking prevalence,	professional groups;	smoking-related behavior, conduct of the PHS	Smoking status is not
	smoking cessation	primary care physicians,	smoking cessation guideline 5 A's, and beliefs	biochemically validated.
	practices, and beliefs for	emergency medicine	regarding smoking cessation services using an	Lower reponse rate for
	multiple types of health	physicians, psychiatrists,	adjusted F test suitable for complex survey data.	certain health professional
	professionals across the	registered nurses,	Multivariate logistic regression was used to	groups. Only offered
	United States. Also	dentists, dental	examine factors associated with health	monetart incentives for
	examined common	hygienists, and	professionals self-reportedly performing each of	physicians, dentists, and
	factors associated with	pharmacists. In the USA.	the 5 A's. Independent variables in the	registered nurses who
	the self-reported delivery		regression analyses included health professional	initially refused the
	of tobacco dependence	How were they recruited:	smoking status, health professional subgroup,	interview may have
	treatments, while	Letters, signed by The	and beliefs about smoking cessation. Statistical	introduced a selection
	controlling for health	Robert Wood Johnson	analyses were performed with STATA 9.0	bias.
	professional and practice	Foundation and endorsed	(College Station, TX) using the "svy" command.	
	demographics.	by seven national health		Limitations identified by
		professional societies,	Key themes (with illustrative quotes if	team: None identified.
	What theoretical	were mailed describing	available) relevant to this review:	
	approach does the study	the survey prior to the	Staff attitudes towards smoking cessation in	Evidence gaps and/or
	take (if specified): Not	interviewers' first call	patients	recommendations for
	reported	American Psychiatric	B. Postive beliefs regarding quitting	future research: None
		Association. Nationwide		identified.
	How were the data	sampling frames were	Staff skills and abilities	
	collected:	obtained from	B. Adequacy of training	Source of funding: The
		professional sampling		Robert Wood Johnson
	What method(s):	companies that maintain	Staff perceptions regarding interventions for	Foundation
	Questionnaire survey.	databases.	smoking cessation in patients	
	By whom: Not reported	6	<ul> <li>A. Perceived effectiveness and safety of</li> </ul>	
	What setting(s): Inpatient	Primarily by computer-	interventions	
	and community	assisted telephone		
	When: July 2003-	interview (68%) and	C. Lack of re-imbursement	

February 2004.	supplemented by mailed questionnaires (32%) for those who could not be	
	contacted or participate	
	by telephone.	
	How many participants	
	were recruited: 2,804	
	participants – 400	
	psychiatry.	
	Were there specific	
	exclusion critera: Not	
	reported.	
	14. II	
	Were there specific	
	inclusion criteria: The	
	survey was limited to	
	health professionals	
	providing patient care 20	
	or more hours per week	
	in a non-federal practice	
	setting.	
	5	

Study details	Research parameters	Population and sample	Outcomes and methods of analysis	Notes
		selection	Results	
Authors: Tsourtos	What was/were the	What populations where	Brief description of method and process of	Limitations identified by
Year: 2011	research questions:	the sample recruited	analysis: Data were collected until data	author: Limited regarding
Quality score: ++	Focuses on why it is that	from: From the	saturation was achieved. All interviews were	the extent to which there
	non-smokers (never-	metropolitan Adelaide	audio recorded and transcribed. Analysis	is interplay between the
	smoked and ex-smokers)	who were medically	commenced after the first two interviews were	individuals internal
	are 'resilient' to smoking	diagnosed with	completed as part of discovering emerging	psychological properties
	in a population (people	depression.	themes and further developing the interview	and the external social
	diagnosed with		schedule for the remaining interviews (Ezzy	environment.
	depression) where there	How were they recruited:	2002). All data were analysed for emerging	
	is a high prevalence of	Participants were	themes and patterns through the use of NVivo	Limitations identified by
	smoking and high	identified and recruited	version 8 (a qualitative software package).	team: None identified.
	perceived stress levels, in	predominantly from		
	comparison with current	general practice and a	Key themes (with illustrative quotes if	Evidence gaps and/or
	smokers?	range of mental health	available) relevant to this review:	recommendations for
		services. The process of	Patients views, attitudes and perceptions	future research: Better
	What theoretical	recruitment involved	regarding smoking	understanding of what
	approach does the study	liaison with mental health	A. Reasons for/triggers of smoking:	facilitators should be
	take (if specified):	case workers and general	Psychological, environmental, and	employed and barriers
	Components of Grounded	practice staff.	neurological factors	that need to be overcome
	Theory were adopted		"I started smoking 90 a day because of	when implementing public
			boredom."	health programmes with
	How were the data	How many participants		regards to tobacco use.
	collected:	were recruited: Thirty-	"Smoking has been a fall back for me because it	
		four adults with a medical	has helped me in different situations; I just	Source of funding:
	What method(s):	diagnosis of depression.	needed something that was going to get me	Minister for Health,
	Interviews.		through a hard time."	Department of Heatlh
	By whom: Researchers.	Were there specific		(Government of Soth
	What setting(s):	exclusion critera: Not	B. Priority of smoking	Australia).
	Community	reported.	"It's like a security blanket."	
	When: 2008 -2009			

Review 5: Appendices

	Were there specific inclusion criteria: Not reported.	Patients views, attitudes and perceptions regarding making a quit attempt  A. Perceived barriers to making a quit attempt  "Smoking stresses my body but giving up increases stress to the max."	
		B. Perceived facilitators to making a quit attempt	

Study details	Research parameters	Population and sample	Outcomes and methods of analysis	Notes
		selection	Results	
Authors: Weinberger	What was/were the	What populations where	Brief description of method and process of	Limitations identified by
Year: 2008	research questions: The	the sample recruited	analysis: Chi-square tests were used to compare	author: Small sample size
Quality score: -	current study examined	from: Mental health	groups on demographic measures by smoking	and low response rate.
	the attitudes of clinicians	clinicians at the	status.TheKruskal-Wallistestwasrun for each	
	regarding smoking	Connecticut	of the ten Clinician Attitude Survey items with	Limitations identified by
	cessation for psychiatric	Mental Health Center	smoking group as an independent variable.	team: Potential for
	and substance abusing	(CMHC) in New Haven.	Mann-Whitney U Tests were run to compare	selection bias, medium
	patients.		responses on the Clinician Attitude Survey by	relevance to review
			gender. Nonparametric tests were run to	questions
	What theoretical		account for the unequal sample sizes within	_
	approach does the study	How were they recruited:	independent variables of interest. For all	Evidence gaps and/or
	take (if specified): Not	Not reported.	analyses, statistical significance was defined with	recommendations for
	reported		p < .05. Analyses were performed using	future research: To repeat
		How many participants	Statistical Packages for Social Sciences (SPSS)	this study with a larger
	How were the data	were recruited: 34	software v.12.0 for Windows.	independent sample of
	collected:	completed the survey for	1 1 1 1 1 1 1 1 1 1 1 1 1 1 1 1 1 1 1 1	mental health clinicians.
	w/ · · · · · · · · · · · ·	a response rate of 53%.	Key themes (with illustrative quotes if	6 (6 ):
	What method(s): Cross		available) relevant to this review:	Source of funding:
	sectional survey		Staff attitudes towards smoking cessation in	Supported in part by
	By whom: Not reported	Were there specific	patients	National Institute of Drug
	What setting(s): Inpatient When: September –	exclusion critera:	B. Postive beliefs regarding quitting	Abuse grants.
	October 1999.	More there execitie	E. Perceived impact of quitting on mental	
	October 1999.	Were there specific inclusion criteria: Mental	health	
		health clinicians at the	Health	
		Connecticut	Perceived barriers and facilitators to quitting in	
		Mental Health Center	patients	
		(CMHC) in New Haven	A. Motivation, nicotine dependence,	
		were eligible to	psycholosocial, and environmental	
		participate Included	factors	
		treatment teams for	1401010	
		patients with affective	Staff perceptions regarding interventions for	
	_	patients with ancetive	Ctan perceptions regarding interventions for	

Review 5: Appendices

	disorders, psychosis, anxiety and personality disorders, co-occurring disorders, residential programs and brief treatment.	smoking cessation in patients  B. Awareness of staff of services	
!			

Study details	Research parameters	Population and sample	Outcomes and methods of analysis	Notes
		selection	Results	
Authors: Williams	What was/were the	What populations where	Brief description of method and process of	Limitations identified by
<b>Year:</b> 2009	research questions: A	the sample recruited	analysis: All analyses were undertaken with	author: Not able to assess
Quality score: +	program evaluation study	from: The 71 participants	SAS version 8.2. Possible associations of policies	actual changes in
	was designed to	who regisitered at attend	and procedures both with assessment of	treatment practices of
	determine the	a 2 day training course	smoking status and with provision of smoking	these professionals who
	effectiveness of our	focused on training	care were investigated by using chi square	completed this training.
	training on knowledge	mental health treatment	analyses (checking for multicolinearity) and	
	acquisition (via a	providers to address	stepwise logistic regression, in which variables	Limitations identified by
	pretest/posttest) and	tobacco dependence.	with a p value of <.25 in the chi square analyses	team: Response rate not
	feedback about the		were included.	reported, medium
	quality and usefulness of	How were they recruited:		relevance to review
	the training (via a training	Training was advertised	Key themes (with illustrative quotes if	questions
	evaluation). The study	via brochures, mailings,	available) relevant to this review:	
	also included a baseline	and internet listings.	Staff attitudes and beliefs regarding smoking in	Evidence gaps and/or
	survey of participants'		patients	recommendations for
	demographic information	How many participants	A. Smoking as a personal choice	future research: Future
	in addition to attitudes	were recruited: 71 who		initiatives might include
	and current practices	attended the course	Staff attitudes towards smoking cessation in	actual chart review of
	in treating tobacco	(response rate not	patients	cases seen by practitioners
	dependence in smokers	reported)	D. Roles and responsibilities of staff in	receiving such training in
	with mental illness.		quitting	order to better
		Were there specific		deomonstatre the effect
	What theoretical	exclusion critera: None	Staff skills and abilities	of this educational
	approach does the study	reported.	B. Adequacy of training	experience on specific
	take (if specified): Not			clinical behaviours.
	reported	Were there specific	Staff perceptions of systems and policies	
		inclusion criteria: None	A. Priority of smoking cessation	Source of funding: Not
	How were the data	reported.		reported.
	collected:		B. Time and other resources	
	What method(s):			
	Questionnaire survey			

W   &   W	By whom: Not reported What setting(s): Inpatient & outpatients When: November 2006-March 2007.		

Study details Ro	Review search	Review population and	Results	Notes
pa	parameters	setting		
Authors: Williams Year: 2011 Review design: Critical review Quality score: -  Year  St cr  Ni in	Databases and website searched: Not reported Dither search methods undertaken (e.g. reference checking): Not reported Pears searched: Not reported Study type inclusion criteria: Not reported Study type exclusion criteria: Not reported Pears searched: Not reported Study type exclusion criteria: Not reported Pears Not clear Pears Not clear Pears Not reported Pears Not clear Pe	Included populations: Mental health populations  Excluded populations: Not reported  Setting of included studies: Inpatient and community based  External validity score: -	Key themes (with illustrative quotes if available) relevant to this review: Patients views, attitudes and perceptions regarding successfully quitting A. Perceived barriers to successfully quitting "Many do not believe that NRT improves a smoker's chance of quitting despite an abundance of evidence to the contrary These same barriers are even greater in the mental health system."  "Smokers are often mis-informed, mistakenly believing that nicotine is a carcinogen and that NRT poses more cardiovascular threat than smoking."  Staff skills and abilities B. Adequacy of training "In order for cessation programmes to develop and be successful, staff need to be education about evidence-based tobacco dependence treatment practices. Education can also help to improve attitudes about the hope for successful treatment and encourage providers to offer alternatives to smoking"  Staff perceptions regarding interventions for smoking cessation in patients B. Awareness of staff of services "Referral to a community of state-funded"	Limitations identified by author: None reported  Limitations identified by team: Very limited information regarding the methods of the critical review  Evidence gaps and/or recommendations for future research: None reported  Source of funding: American Legacy Foundation, the New Jersey Department of Human Services, Division of Mental Health Services, the Cancer Institute of New Jersey, and unrestricted educational grant from Pfizer, Inc.

	programmes more often than other medical colleagues"	
	D. Information and accessibility of support for patients	
	"Practical matters like not having a telephone or internet access could also be barriers to using telephone or internet-based services effectively"	

Study details	Research parameters	Population and sample	Outcomes and methods of analysis	Notes
		selection	Results	
Authors: Wye Year: 2009 Quality score: ++	What was/were the research questions: To identify smoking policies and procedures in public psychiatric inpatient settings  What theoretical approach does the study take (if specified): Not reported  How were the data collected:  What method(s): Survey By whom: Not reported What setting(s): Inpatient When: 2006	What populations where the sample recruited from: Unit managers, New Scout Wales, Australia  How were they recruited: Identified from all publicily funded psychiatric inpatient units  How many participants were recruited: 123 (94% response rate)  Were there specific exclusion critera: Not reported  Were there specific inclusion criteria: Not reported	Brief description of method and process of analysis: Mailed questionnaires to nurse unit manager of each unit. Chi-squaredtests and stepwise logistic regression, checking for multicolinearity  Key themes (with illustrative quotes if available) relevant to this review:  Staff skills and abilities  B. Adequacy of training	Limitations identified by author: Inaccurate reporting if unit manager was not actively involved in daily smokimng care activities, self-reported questionnaire (respondent bias)  Limitations identified by team: No further limitations identified  Evidence gaps and/or recommendations for future research: Recommended all psychiatric facilitatoes move towards being smoke-free institutions. Staff training is part of the solution for ensuring consistent enforcement of smoking restrictions and provision of smoking care  Source of funding: Commonwealth Department of Health and Ageing

Study details	Research parameters	Population and sample	Outcomes and methods of analysis	Notes
		selection	Results	
Authors: Wye	What was/were the	What populations where	Brief description of method and process of	Limitations identified by
Year: 2010	research questions: To	the sample recruited	analysis: Mailed questionnaires to nurse unit	author: Inaccurate
Quality score: ++	identify smoking policies	from: Unit managers,	manager of each unit. Chi-squaredtests and	reporting if unit manager
	and procedures in public	New Scout Wales,	stepwise logistic regression, checking for	was not actively involved
Please note: Same study	psychiatric inpatient	Australia	multicolinearity	in daily smokimng care
as Wye 2010	settings			activities, self-reported
		How were they recruited:	Key themes (with illustrative quotes if	questionnaire (respondent
	What theoretical	Identified from all	available) relevant to this review:	bias)
	approach does the study	publicily funded	Staff attitudes and beliefd regarding smoking in	
	take (if specified): Not	psychiatric inpatient units	patients	Limitations identified by
	reported		A. Smoking as a personal choice	team: No further
		How many participants		limitations identified
	How were the data	were recruited: 123 (94%	C. Smoking as a shared activity to build	_
	collected:	response rate)	rapport	Evidence gaps and/or
				recommendations for
	What method(s): Survey	Were there specific	Staff attitudes towards smoking cessation in	future research:
	By whom: Not reported	exclusion critera: Not	patients	Recommended all
	What setting(s): Inpatient	reported	A. Negative beliefs regarding quitting	psychiatric facilitatoes
	When: 2006			move towards being
		Were there specific	B. Postive beliefs regarding quitting	smoke-free institutions.
		inclusion criteria: Not		Staff training is part of the
		reported	Staff perceptions of systems and policies	solution for ensuring
			A. Priority of smoking cessation	consistent enforcement of
			A. Priority of smoking cessation	smoking restrictions and
			E. Other factors influencing the provisio	provision of smoking care
			of smoking cessation interventions	Source of four diagram
			or smoking cessation interventions	Source of funding: Commonwealth
				Department of Health and
	]			Ageing

Study details	Research parameters	Population and sample selection	Outcomes and methods of analysis Results	Notes
Authors: Ziedonis Year: 1997 Quality score: -	What was/were the research questions: An evaluation of a smoking cessation programme for 24 smokers with Schizophrenia.  What theoretical approach does the study take (if specified): Not reported  How were the data collected: Not reported  What method(s): Narrative evaluation of a pilot smoking cessation program. By whom: Not reported What setting(s): Community When: Not specified.	What populations where the sample recruited from: From the Connecticut Mental Health Centre (CMHC) smoking cessation program evaluation.  How were they recruited: Not reported.  How many participants were recruited: 24 individuals  Were there specific exclusion critera: Not reported.  Were there specific inclusion criteria: Enrolled on the Connecticut Mental Health Centre (CMHC) smoking cessation program evaluation.	Brief description of method and process of analysis: Not reported.  Key themes (with illustrative quotes if available) relevant to this review: Staff attitudes towards smoking cessation in patients  E. Perceived impact of quitting on mental health	Limitations identified by author: Not reported.  Limitations identified by team: Very limited information relating to methods and analysis. Small sample size, response rate not reported.  Evidence gaps and/or recommendations for future research: The role of motivation as a prognostic and outcome factor requires further study.  Source of funding: Supported in part by the L.P Markey Physician Scientist Training Program at Yale University School of Medicine.

Study details	Research parameters	Population and sample	Outcomes and methods of analysis	Notes
		selection	Results	
Authors: Zvolensky	What was/were the	What populations where	Brief description of method and process of	Limitations identified by
Year: 2005	research questions:	the sample recruited	analysis: Not reported	author: Self selection bias
Quality score: -	Gauge the degree of basic	from: Mental health	, .	due to the voluntary
	cessation councelling	professionals – especially		selection criteria. Due to
	provided by practitioners	those dealing with anxiety		time restraints no
	specialising in anxiety	disorders.	Key themes (with illustrative quotes if	descriptive information on
	disorder treatment.		available) relevant to this review:	participants (e.g. age) was
	Bench mark the level of	How were they recruited:	Staff skills and abilities	collected. Reporting error
	smoking cessation	Two methods used –	B. Adequacy of training	though self report
	knowledge amoung	surveys manually		methods.
	anxiety specialists. Assess	disseminated in a one on		
	whether practioners who	one basis by trained		Limitations identified by
	had received formal	research assistants at		team: Low response rate,
	training in smoking	three professional		lack of details relating to
	cessation in the past 3	conferences that included		analysis
	years, compared to those	or focused exclusively on		
	who didn't, spent more	anxiety disorder research,		Evidence gaps and/or
	time counceling patients	the second included		recommendations for
	to quit smoking.	having a wed based portal		future research: Findings
		located on the primary		should serve to prompt
	What theoretical	author's lab website to		mental health training
	approach does the study	advertise the study and		programs to recognise the
	take (if specified): Not	collect responses survey		lack of attention to
	reported	online.		smoking cessation
				practices among anxiety
	How were the data	How many participants		treatment specialists.
	collected:	were recruited: 75		
		mental health		Source of funding: Not
	What method(s): Cross	professional took part		reported.
	Sectional Survey	(55% response rate).		
	By whom: Not reported			
	What setting(s): Inpatient	Were there specific		

## Review 5: Appendices

and community out	exclusion critera: Not	
patients.	reported	
When: Not reported.		
	Were there specific	
	inclusion criteria: Not	
	reported.	

## APPENDIX 6. COLLABORATORS

Professor Sarah Lewis (University of Nottingham)

Dr Rachael Murray (University of Nottingham)

Dr Hayden McRobbie (Queen Mary, University of London)

Dr Katie Myers (Queen Mary, University of London)

Dr Peter Hajek (Queen Mary, University of London)

Kathryn Angus (University of Sterling)

Dr Douglas Eadie (University of Sterling)

# Component 3 "Smokefree Secondary Care Settings"

# Review 6 A review of the effectiveness of smokefree strategies and interventions in secondary care settings

To inform the NICE guidance on:

'Smoking cessation in secondary care: acute and maternity services'

### **Draft 4 - 16th July 2013**

#### **Review Team**

Kathryn Angus (University of Stirling)
Rachael Murray (University of Nottingham)
Laura MacDonald (University of Stirling)
Douglas Eadie (University of Stirling)
Alison O'Mara-Eves (Evidence for Policy and Practice Information and Co-ordinating Centre)
Claire Stansfield (Evidence for Policy and Practice Information and Co-ordinating Centre)
Jo Leonardi-Bee (University of Nottingham)

**November 2021:** NICE guidelines PH45 (June 2013) and PH48 (November 2013) have been updated and replaced by NG209.

The recommendations labelled [2013] or [2013, amended 2021] in the updated quideline were based on these evidence reviews.

See <a href="https://www.nice.org.uk/guidance/NG209">www.nice.org.uk/guidance/NG209</a> for all the current recommendations and evidence reviews.

^{&#}x27;Smoking cessation in secondary care: mental health services'

#### Acknowledgements

The authors wish like to thank Antonia Simon and Jenny Woodman (EPPI-Centre), and Elena Ratschen and Leah Jayes (University of Nottingham) for their assistance with this review. For administrative support, our thanks to Diane Dixon and Aileen Paton (University of Stirling) and the NHS Centre for Smoking Cessation and Training. Finally, our thanks to Peter Shearn, Tricia Younger and Linda Sheppard of the NICE Project Team for their guidance.

#### **Abbreviations**

AMA against medical advice
CI confidence interval
CO carbon monoxide

CPHE Centre for Public Health Excellence (in NICE)

EPPI-Centre Evidence for Policy and Practice Information and Co-ordinating Centre

ER4 Eppi-Reviewer version 4.0 software environmental tobacco smoke

FT full text

GP general practitioner HR human resources

IARC International Agency for Research on Cancer

IQR interquartile ranges

ISM Institute for Social Marketing

NA not applicable

NCC-NSC National Collaborating Centre for Nursing and Supportive Care

NCSCT National Centre for Smoking Cessation and Training NICE National Institute for Health and Clinical Excellence

NHS National Health Service (UK)
NGRI not guilty by reason of insanity

NR not reported

NRT nicotine replacement therapy

OR odds ratio

PRN pro re nata – as required (used as a direction in prescriptions)

Rev 6 Review 6 Rev 7 Review 7

SAR special administrative region (of China)

SD standard deviation SHS second-hand smoke

UBA uncontrolled before and after (study design)

UK United Kingdom

UKCTCS UK Centre for Tobacco Control Studies

USA United States of America

VA hospital United States Department of Veterans Affairs hospital

WHO World Health Organization

#### **Executive Summary**

The National Institute for Health and Clinical Excellence (NICE) commissioned this review to inform two separate pieces of complementary guidance on smoking cessation in secondary care, one relating to acute and maternity services and the other to mental health services. The guidance will address smokefree policies and smoking cessation and make recommendations on approaches to help secondary care commissioners, professionals and managers working in these two areas of healthcare.

The Health Act 2006 was passed on 16th July 2006 and required that all indoor and substantially enclosed outdoor workplaces and public places in England and Wales became smoke-free by 1st July 2007, specifically banning smoking tobacco. In March 2007, residential mental health settings were given a temporary one year exemption from the implementation date, thus were required to become smoke-free by 1st July 2008. There is no legislative requirement for smokefree grounds in England and Wales, although some individual institutions and Trusts have introduced and trialled policies requiring smokefree grounds.

The aim of this review was to systematically review the effectiveness of smokefree strategies and interventions in secondary care settings (acute, maternity and mental health settings). The initial search and screening stages were combined with a parallel review of the barriers to and facilitators for implementing smokefree strategies and interventions in secondary care settings conducted by members of the same research team.

The review aimed to address the following questions:

**Question 1:** How effective are strategies and interventions for ensuring compliance with smokefree legislation and local smokefree policies in secondary care settings?

• **Subsidiary question:** How does the effectiveness vary for different population groups, health status or speciality care services?

**Question 2:** Are there any unintended consequences from adopting smokefree approaches in acute and maternity care settings?

**Question 3:** Are there any unintended consequences from adopting smokefree approaches in mental healthcare settings?

As the extent of evidence on the effectiveness of smokefree strategies was limited to two studies for Question 1, the data are also presented from identified effectiveness studies with a comparative design to measure indicators of compliance in settings which had a smokefree policy with at least one supporting strategy covering the whole estate or an indoors-only policy.

Sensitive search strategies were developed by an information specialist in conjunction with the research team and peer-reviewed by information specialists at NICE. Searches were run in February 2012 across 22 databases and 26 selected websites. All of the literature searches were conducted for papers published in English from 1990 onwards.

All study data were uploaded and managed using the EPPI-Centre's online review software. Initial inclusion criteria were refined using four rounds of pilot screening to identify 229 papers for full-text screening from 17,000 title and abstract records. Papers were then re-screened in full-text for relevance and applicability and 27 studies (28 papers) identified for data extraction. Data were extracted and assessed for quality using recommended NICE templates and critical appraisal checklists. At all stages of the screening and rating process two or more members of the research team conducted independent assessments and a third member adjudicated on any unresolved disagreements.

Twenty-six of the included studies were published in academic or practitioner journals and one was an unpublished report. Only one of the studies identified was an experimental design (Kempf 1996 [USA +]). One study was a randomised controlled trial; the remainder were quantitative observational studies, two of which had a concurrent control group. Only two studies evaluated the effectiveness of a supporting strategy in ensuring compliance with smokefree legislation: one the effectiveness of the introduction of 'No Smoking Outdoors' signs (Nagle 1996 [Australia +]), the other nursing staff intervening to address a patient's urge to smoke (Erwin 1991 [USA -]). The majority of studies were conducted in the USA, with only two conducted in a UK setting (Cormac 2010 [UK +], Shetty 2010 [UK +]) and a small number in Europe and the rest of the world. Around half of the studies were published before 2000. The methodological quality of studies varied from low to moderate, with most rated as 'moderate'.

Sixteen of the studies were conducted in a mental healthcare setting. These studies were from four countries (France, Switzerland, UK and USA) and were published from 1991 to 2010; with the early studies all from the USA and those from 2008 onwards from European countries also. Eleven studies were conduced in an acute and/or maternity healthcare setting. These studies were from five different countries (Australia, Canada, Israel, Spain and USA) and were published from 1990 to 2010.

Thirteen of the studies were in secondary care settings that were implementing smokefree grounds; a step beyond the current smokefree legislative requirements of the UK. Seven of these were conducted in a mental healthcare setting (Cormac 2010 [England +], Haller 1996 [USA +], Hempel 2010 [USA +], Joseph 1993 [USA +], Kempf 1996 [USA +], Patten 1995 [USA +], Quinn 2000 [USA -], Shetty 2010 [England +]) and six in an acute and/or maternity healthcare setting (Gadomski 2010 [USA +], Hudzinski 1990 [USA +], Kvern 2006 [Canada -], Nagle 1996 [Australia +], Ripley-Moffitt 2010 [USA +], Wheeler 2007 [USA -]).

Briefly, some of the main findings of the review were:

- An examination of proxy indicators of compliance appear to show that smokefree legislation can be effective.
- There is no strong evidence from well-conducted trials, and there were limitations in the available evidence concerning which strategies best support compliance with smokefree policy. As a result, there are limitations to the advice that the review can give in this area.
- The review was unable to provide conclusive evidence of the effectiveness of the impact of
  different supporting strategies. Despite the requirement for at least one supporting strategy
  to be reported for the study to be included, there was a lack of clarity regarding the effects
  of multiple strategies, or the effects of individual strategies where more than one was
  reported.
- Findings in mental health settings showed that the expected adverse consequences have not been realised.
- For acute and maternity settings the largest positive effects appear to be in relation to staff smoking behaviour, with fewer negative effects found.
- Although much of the available evidence on effectiveness is relatively recent, there is limited evidence from the UK, which limits the review's applicability. However, all the included studies were conducted in similar high income countries.

The review presents 34 evidence statements.

#### **Evidence Statements**

# Effectiveness of Supporting Strategies and Interventions for Ensuring Compliance: Acute and Maternity Settings

**Evidence statement 1.1:** There is **weak** evidence from one before and after study in Australia (**Nagle 1996 [+]**) in an **acute and maternity setting** that 'no smoking outdoors' signage <u>decreases</u> compliance with state indoor (hospital buildings and vehicles) smokefree legislation in New South Wales and a local (hospital board's) outdoor partial smokefree policy. Comparing use of the outdoor sites selected to become smokefree 2 weeks before implementation of the smokefree outdoor signage, with usage 1 month after its implementation, there was a significant increase in the proportion of outdoor smokers who smoked in those areas at the intervention hospital (p<0.001, Chi-square=11.71, df=1). *Other supporting strategies* were: an implementation committee (formed by occupational health and safety team with reps from NSW Cancer Council, National Heart Foundation, hospital management, unions, and study's lead author), the policy launch incorporated into the World No Tobacco Day activities, staff newsletters, bulletin boards and information by supervisors.

**UK Applicability:** This evidence was conducted outside the UK, however the policy covers outdoor smokefree (a local policy similar to the UK context) and there is no reason to believe the strategy's effect is not applicable to the UK setting.

# Effectiveness of Supporting Strategies and Interventions for Ensuring Compliance: Mental Healthcare Settings

**Evidence statement 1.2:** There is **weak** evidence from one interrupted time series in the USA (**Erwin 1991** [-]) in a **mental healthcare setting** that staff aiding inpatients' compliance through strategies such as encouraging patients to participate in smoking cessation groups and addressing patients' urge to smoke increases patient compliance a local (US Department of Veterans Affairs') smokefree buildings policy. One week post-implementation, nursing staff ratings of their own overall individual effectiveness using policies listed above to help inpatients comply with smokefree on the wards by addressing their urge to smoke increased four weeks post-implementation (no p values calculated). **Supporting strategies** were based around nursing interventions, including encouraging patients to participate in smoking cessation groups and addressing patients with the urge to smoke.

**UK Applicability:** This evidence was conducted outside the UK and the policy covered (indoor smokefree) is already national legislation in the UK. However there is no reason to believe the strategy's effect is not applicable to the UK setting.

#### Staff Compliance with Smokefree: Smoking Behaviour (Acute & Maternity)

**Evidence statement 1.3:** There is **moderate** evidence from two cohort studies in the USA **(Stillman 1990 [+])** and Canada **(Kvern 2006 [-])**, one before and after study from Israel **(Donchin 2004 [I+])** and one interrupted time series from Spain that **(Martinez 2008 [+])** the implementation of local-level policy and national legislation for smokefree implementation in an **acute and maternity setting** decreases the number of staff smoking.

**UK Applicability:** This evidence was conducted outside the UK and the policy or national legislation covered in most (indoor smokefree) is already national legislation in the UK however one recent study's policy covers smokefree grounds (a local policy similar to the UK context); there is no reason to believe the effect is not applicable to the UK setting.

- (a) Observed Smoking Behaviour: There is evidence from two cohort studies in the USA (Stillman 1990 [+]), and Canada (Kvern 2006 [-]) that the implementation of local smokefree policies in an acute and maternity setting decreases the number of staff observed smoking. In the USA, Stillman 1990 [+] reported a significant decrease in observed staff smoking in hospital cafeterias and lounge areas at 1 and 6 months after the local (hospital board's) smokefree buildings policy was introduced (p<0.0001). Supporting strategies included written policies, an implementation committee, cessation support, an internal media and educational campaign and free health checks for employees. Kvern 2006 [-] in Canada reported that the number of contacts security personnel had with staff smokers on hospital grounds decreased over 1, 2 and 3 months post-implementation of a local (regional health authority's) smokefree grounds policy. Supporting strategies included written policies, an implementation committee, signage, staff meetings, notices in staff payslips, cessation support, pharmacotherapies, temporary abstinence support for inpatients, moving of ashtrays and shelters to the site periphery, staff training, media campaigns, bilingual information sheets for patients and the public and information on health organisations' websites.
- (b) Self-reported Smoking Behaviour: There is evidence from one before and after study in Israel (Donchin 2004 [+]) and one interrupted time series in Spain (Martinez 2008 [+]) that local-level policy and national legislation for smokefree implementation with supporting strategies decreases staff self-reported smoking during working hours in an acute and maternity setting. Donchin 2004 [+] in Israel reported a significant increase in staff smokers reporting they always usually leave their workstation to smoke following the implementation of a local (hospital board's) smokefree buildings policy, measured 3 months before and 6-9 month after implementation (p<0.0001). Supporting strategies included an implementation committee, cessation support, smoking shelters erected outside the hospital building, bans on the sale of tobacco products on site, an information campaign 2 months before the policy was introduced, a press conference launch and fines for violations. Martinez 2008 [+] reported that in 2001 "few smokers" (no data given) reported to have smoked inside the nursing rooms and, following the implementation of national indoor smokefree legislation in Spain in 2005, no employee respondents reported smoking inside the nursing rooms in 2006. In 2004 and 2006, no employees reported smoking in the smokefree cafeteria and the employees' rest areas. Supporting strategies included the closure of smoking rooms and tobacco control training for nurses.

#### Visitor Compliance with Smokefree: Smoking Behaviour (Acute & Maternity)

**Evidence statement 1.4:** There is **weak** evidence from two cohort studies, one in the USA **(Stillman 1990 [+])** and one in Canada **(Kvern 2006 [-])**, in an **acute and maternity setting** that implementation of local smokefree policies with supporting strategies decreases hospital visitor smoking.

**UK Applicability:** This evidence was conducted outside the UK, however one of the two studies' policy covers smokefree grounds (a policy implemented in parts of the UK) and there is no reason to believe the effect is not applicable to the UK setting.

In the USA, **Stillman 1990** [+] reported a significant decrease in observed visitor smoking in hospital cafeterias and lounge areas at 1 and 6 months after the local (hospital board's) smokefree buildings policy was introduced (p<0.0001). **Supporting strategies** included written policies, an implementation committee, cessation support, an internal media and educational campaign and free health checks for employees. **Kvern 2006** [-] in Canada reported that the number of contacts security personnel had with visitor smokers on hospital grounds decreased over 1, 2 and 3 months

post-implementation of a local (regional health authority's) smokefree grounds policy. *Supporting strategies* included: written policies, an implementation committee, signage, staff meetings, notices in staff payslips, cessation support, pharmacotherapies, temporary abstinence support for inpatients, moving of ashtrays and shelters to the site periphery, staff training, media campaigns, bilingual information sheets for patients and the public and information on health organisations' websites.

#### Patient Compliance with Smokefree: Smoking Behaviour (Acute & Maternity)

**Evidence statement 1.5:** There is **weak** evidence from one before and after study in Canada (**Kvern 2006** [-]) about the impact of local smokefree policies with supporting strategies on inpatient smoking behaviour in an **acute and maternity setting**.

**UK Applicability:** This evidence was conducted outside the UK, however the policy covers smokefree grounds (a policy implemented in parts of the UK) and there is no reason to believe the effect is not applicable to the UK setting.

There is **weak** evidence from one cohort study in Canada (**Kvern 2006** [-]) that the number of inpatients challenged about smoking on hospital grounds by security personnel decreased over 1, 2 and 3 months post-implementation of a local (regional health authority's) smokefree grounds policy with supporting strategies. **Supporting strategies** included written policies, an implementation committee, signage, staff meetings, notices in staff payslips, cessation support, pharmacotherapies, temporary abstinence support for inpatients, moving of ashtrays and shelters to the site periphery, staff training, media campaigns, bilingual information sheets for patients and the public and information on health organisations' websites.

#### All Hospital Users' Compliance with Smokefree: Smoking Behaviour (Acute & Maternity)

**Evidence statement 1.6:** There is **weak** evidence from two before and after studies in Canada (**Kvern 2006** [-]) and Israel (**Donchin 2004** [+]) in an **acute and maternity setting** that local smokefree policy implementation with supporting strategies decreases observed smoking amongst all hospital users as a whole (patients, staff and visitors).

**UK Applicability:** This evidence was conducted outside the UK, however one of the two studies' policy covers smokefree grounds (a policy implemented in parts of the UK) and there is no reason to believe the effect is not applicable to the UK setting.

In Israel, **Donchin 2004 [+]** reported a significant reduction in observed smoking (p<0.001), frequently observed smoking (p value not reported) and occasionally observed smoking (p value not reported) by employees of other employees, patients, or visitors in unauthorized areas in the hospital following the implementation of a local (hospital board's) smokefree buildings policy, measured 3 months before and 6-9 month after implementation. **Supporting strategies** included an implementation committee, posters/signage, staff letters/payslip notes, incorporating the policy launch with World No Tobacco Day, notices on staff bulletin boards and notification by supervisors. **Kvern 2006 [-]** in Canada reported that the number of people observed smoking on facility grounds had reduced between 1 month pre-implementation of a local (regional health authority's) smokefree grounds policy and 1 month post-implementation. **Supporting strategies** included written policies, an implementation committee, signage, staff meetings, notices in staff payslips, cessation support, pharmacotherapies, temporary abstinence support for inpatients, moving of

ashtrays and shelters to the site periphery, staff training, media campaigns, bilingual information sheets for patients and the public and information on health organisations' websites.

#### Air Quality in Acute & Maternity Settings

Evidence statement 1.7: There is evidence from two before and after studies, one in the USA (Wheeler 2007 [-]) and one in Spain (Fernandez 2008 [+]), one interrupted time series in Spain (Martinez 2008 [+]) and one cohort study in the USA (Stillman 1990 [+]) about the impact of local-level policy and national legislation for smokefree on air quality in an acute and maternity setting.

**UK Applicability:** This evidence was conducted outside the UK and the policy or national legislation covered in most (indoor smokefree) is already national legislation in the UK, however one study's policy covers smokefree grounds and buildings (a policy implemented in parts of the UK); there is no reason to believe the effect is not applicable to the UK setting.

- (a) There is moderate evidence from one before and after study in Spain (Fernandez 2008 [+]) and one cohort study in the USA (Stillman 1990 [+]) using objective measures that local-level policy and national legislation for smokefree implementation with supporting strategies decreases atmospheric nicotine vapour measurements. Fernandez 2008 [+] in Spain reported that median nicotine concentration levels declined significantly in all seven locations measured across the 44 hospitals over the 4 months pre-implementation to the same period 1 year post-implementation of national indoor smokefree legislation in Spain. The overall median nicotine concentration level significantly declined from pre- to post-implementation (p<0.01). There were no sub-group differences in median nicotine concentrations before and after indoor smokefree legislation implementation by the type or size of hospital and number of employees. Supporting strategies included cessation support to professionals, patients and visitors, staff training in tobacco control and guaranteeing common follow up and evaluation. In the USA, Stillman 1990 [+] reported a significant decrease in median levels of nicotine concentrations 8 months after the local (hospital board's) smokefree buildings policy was implemented, compared with 8 months before implementation: in visitor/patient waiting areas and in cafeterias (both p<0.001); in staff lounges and in offices (both p<0.01); in corridors and elevators and in patient areas (both p<0.05). Supporting strategies included written policies, an implementation committee, cessation support, an internal media and educational campaign and free health checks for employees.
- (b) There is **weak** evidence from one before and after study (**Wheeler 2007** [-]) in the USA and one interrupted time series (**Martinez 2008** [+]) in Spain that local-level policy and national legislation for smokefree implementation with supporting strategies decreases perceived or actual exposure to environmental tobacco smoke (subjective measures). **Wheeler 2007** [-] in the USA reported significantly fewer employees claiming that they had to walk through cigarette smoke on campus 10 months after the implementation of a local (university hospital board's) smokefree indoors and outdoors policy, than 3 months before the policy (p<0.0001). **Supporting strategies** included written policies, an implementation committee, posters, staff meetings, letters in staff payslips, patient appointments letters, cessation support, pharmacotherapies and announcements in local media. In Spain, **Martinez 2008** [+] reported the proportion of employees who claimed to work in a smokefree environment increased significantly from 2 years pre- to 1 year post-implementation of national indoor smokefree legislation in Spain, 95% CI: 26.2-39.7 in 2001 to 95% CI: 87.3-94.6 in 2006. The proportion who reported they were exposed for <1 hour and for 1-4 hours decreased significantly from pre to post ban. **Supporting strategies** included the closure of smoking rooms and staff training.

#### Other Indicators of Smokefree Compliance (Acute & Maternity)

**Evidence statement 1.8:** There is **inconsistent** evidence from one cohort study in the USA (**Stillman 1990 [+]**) in an **acute and maternity setting** that implementation of the local smokefree buildings policy with supporting strategies decreases the presence of cigarette butts in ashtrays. In the USA, **Stillman 1990 [+]** found a significant reduction in counts in indoor locations: the elevator lobby areas (p<0.01) and waiting lounges (p<0.01) in the 6 months after smokefree implementation of the local (hospital board's) smokefree buildings policy compared with the 6 months before. There was a non-significant increase in the number of butts recorded in ashtrays at the hospital entrances at the parking garages and the change was only significant (p<0.05) for the morning count in this location. **Supporting strategies** included written policies, an implementation committee, cessation support, an internal media and educational campaign and free health checks for employees.

**UK Applicability:** This evidence was conducted outside the UK and the policy covered (indoor smokefree) is already national legislation in the UK. However there is no reason to believe the effect is not applicable to the UK setting.

**Evidence statement 1.9**: There is **weak** evidence from one cohort study in the USA **(Stillman 1990 [+])** in an **acute and maternity setting** that implementation of the local (hospital board's) smokefree buildings policy with supporting strategies decreases fire incidents due to negligent smoking between the total 4 years before implementation to the total 1 year after implementation. **Supporting strategies** included written policies, an implementation committee, cessation support, an internal media and educational campaign and free health checks for employees.

**UK Applicability:** This evidence was conducted outside the UK and the policy covered (indoor smokefree) is already national legislation in the UK. However there is no reason to believe the effect is not applicable to the UK setting.

#### Inpatient Compliance with Smokefree: Requests to Terminate Smoking (Mental Healthcare)

Evidence statement 1.10: There is weak evidence from one interrupted time series in the USA (Erwin 1991 [-]) and one before and after study in the USA (Patten 1995 [+]) that implementation of local smokefree policies, one indoors only (Erwin 1991 [-]) and one indoors and outdoors (Patten 1995 [+], both in the USA), with supporting strategies may increase inpatient smoking violations in a mental healthcare setting.

**UK Applicability:** This evidence was conducted outside the UK and the policy covered in one (indoor smokefree) is already national legislation in the UK however the other study's policy covers smokefree grounds and buildings (a policy implemented in parts of the UK); there is no reason to believe the effect is not applicable to the UK setting.

One interrupted time series in the USA (Erwin 1991 [-]) reported an increase in nursing staff requesting inpatients cease smoking a lit cigarette, between 1 week post-implementation and 4 weeks post-implementation of a local (US Department of Veterans Affairs) smokefree buildings policy (no p values calculated). Supporting strategies were based around nursing interventions, including encouraging patients to participate in smoking cessation groups and addressing patients with the urge to smoke. One before and after study in the USA (Patten 1995 [+]) found that the frequency of smoking in the hospital room according to chart reports increased significantly between 3 months pre- and 3 months post-implementation of a local (hospital board's) smokefree buildings and smokefree grounds policy (p<0.05). Supporting strategies included an implementation

committee, weekly patient cessation support groups, pharmacotherapies, written information for patients and staff education sessions on the treatment of nicotine dependence.

#### Inpatient Compliance with Smokefree: Smoking-Related Contraband (Mental Healthcare)

Evidence statement 1.11: There is weak evidence from one before and after study in the USA (Matthews 2005 [-]), one interrupted time series in the USA (Erwin 1991 [-]) and one cohort study in the USA (Rauter 1997 [+]) in mental health settings that local policies for smokefree implementation indoors with supporting strategies increases occurrences of inpatient's smoking related contraband, although this is not maintained.

**UK Applicability:** This evidence was conducted outside the UK and the policy covered (indoor smokefree) is already national legislation in the UK. However there is no reason to believe the effect is not applicable to the UK setting.

Matthews 2005 [-] in the USA reported that 3 months after the implementation of a local (hospital's) smokefree buildings policy, there was a rise in nursing staff respondents reporting a perceived increase in male inpatients' smoking-related contraband post-implementation compared with respondents anticipating an increase in male inpatients' smoking-related contraband 3 months pre-implementation (p=0.05). No significant differences were found between the total number of recorded instances of contraband related to the 3 months before and 3 months after the smokefree policy was implemented. Supporting strategies included patient education about nicotine addiction and withdrawal and pharmacotherapies. Erwin 1991 [-] in the USA reported a decline in nursing staff reporting that they had discouraged family or significant others from "smuggling" cigarettes to inpatients, between 1 week post-implementation and 4 weeks post-implementation of a local (US Department of Veterans Affairs) smokefree buildings policy (no p values were calculated). Supporting strategies were based around nursing interventions, including encouraging patients to participate in smoking cessation groups and addressing patients with the urge to smoke. Rauter 1997 [-] in the USA reported instances of possession of unauthorised cigarettes and matches were raised in the 3 months before a local (hospital's) smokefree buildings policy was initiated in the psychiatric hospital's buildings, and in the first 3 months of smokefree. For the same period 1 year later, recorded incidents of contraband possession had dropped by two-thirds (no statistical analysis reported). Patients wishing to participate in smoking reduction workshops were urged to do so, but no other supporting strategies for the policy were reported.

#### **Air Quality in Mental Healthcare Settings**

Evidence statement 1.12: There is moderate evidence from two before and after studies, one in Switzerland (Etter 2008 [+] and one in France (Vorspan 2009 [+]), about the impact of local-level policy and national legislation for smokefree implementation on air quality in a mental healthcare setting. Both studies found that indoor smokefree implementation with supporting strategies decreases perceived or actual exposure to environmental tobacco smoke, whereas the Swiss study (Etter 2008 [+]) also reported that non-smoking inpatient and staff reports of annoyance from environmental tobacco smoke also decreased after the implementation of the local indoor smokefree policy.

**UK Applicability:** This evidence was conducted outside the UK and the policy or national legislation covered (indoor smokefree) is already national legislation in the UK however there is no reason to believe the effect is not applicable to the UK setting.

- (a) Impact on Hospital Staff: From 2 years pre- to 1 year post-implementation of a local (hospital administration's) smokefree buildings policy, **Etter 2008 [+]** in Switzerland found there was a significant increase in the percentage of non-smokers staff reporting that they were 'absolutely not' annoyed by ETS in their unit in dining rooms (p<0.001) and corridors (p=0.023). Between 2003 (no indoor smokefree policy) and 2006 (total indoors smokefree), there was a significant increase in the proportion of non-smoker staff reporting that they were 'never' exposed to ETS in their unit in bedrooms (p=0.041), dining rooms (p=0.004) and corridors (p=0.006). Non-smoker staff reported more exposure to ETS than patients across all surveys. *Supporting strategies included signage, cessation support, pharmacotherapies, closure of smoking rooms and staff training.* **Vorspan 2009** [+] in France reported that in a sub-sample of staff classified as "exposed" [to ETS] non-smokers preban, 1 month after the implementation of national indoor smokefree legislation in France there was a significant decrease in mean cotinine level (p=0.045). *Supporting strategies included pharmacotherapies for patients and staff, closure of smoking rooms and evaluation of patients for smoking breaks*.
- (b) Impact on Inpatients: From 2 years pre- to 1 year post-implementation of a local (hospital administration's) smokefree buildings policy, **Etter 2008 [+]** in Switzerland found there was a significant increase in the percentage of non-smoker inpatients reporting that they were 'absolutely not' annoyed by ETS in their unit in dining rooms (p=0.007). Between 2003 (no indoor smokefree policy) and 2006 (total indoors smokefree), there was a non-significant increase in the percentage of non-smoker inpatients reporting that they were 'never' exposed to ETS in their unit in corridors (p=0.029). **Supporting strategies** included signage, cessation support, pharmacotherapies, closure of smoking rooms and staff training.

#### Other Impacts on Patients: Hospital Utilization and Inpatient Retention (Acute & Maternity)

**Evidence statement 2.1:** There is **weak** evidence from two uncontrolled before and after studies in the USA **(Gadomski 2010 [+], Wheeler 2007 [-])** about the impact of local policy implementation for smokefree buildings and grounds with supporting strategies on hospital inpatient admissions in an **acute and maternity setting**.

**UK Applicability:** This evidence was conducted outside the UK, however the policies include smokefree grounds and buildings (a policy implemented in parts of the UK), the papers were published in the last 5 years, and there is no reason to believe the effect on patients is not applicable to the UK setting.

(a) There is weak evidence from two uncontrolled before and after studies in the USA (Gadomski 2010 [+], Wheeler 2007 [-]) in an acute and maternity setting that local smokefree buildings and grounds policy implementation with supporting strategies does not adversely change the number or characteristics of inpatients admitted to hospital. Gadomski 2010 [+] in the USA observed no adverse effects on inpatient volume in the 18 months before implementation of the local (hospital's) smokefree buildings and smokefree grounds policy, and in the 23 months post-implementation and there was little variation in the proportion of inpatients who smoked before and after implementation. Supporting strategies included pharmacotherapies, cessation support, a campus map detailing smokefree borders, and staff, community and patient education. Wheeler 2007 [-] in the USA reported that the 12-month mean licensed bed occupancy and the 12-month mean staffed bed occupancy increased slightly from pre-to post-implementation of a local (university hospital board's) policy for smokefree indoors and outdoors with supporting strategies. Supporting strategies included written policies, an implementation committee, posters, staff meetings, letters in

staff payslips, patient appointments letters, cessation support, pharmacotherapies and announcements in local media.

(b) There is **weak** evidence from one uncontrolled before and after study in the USA (**Gadomski 2010** [+]) in an **acute and maternity setting** that implementation of a local (hospital's) smokefree buildings and smokefree grounds policy with supporting strategies does not change the number of inpatients signing out against medical advice (AMA) due to 'having to smoke' in the 6 months before and 6 months after implementation (no p values given). Smoking amongst all inpatients signing out AMA increased between 6 months pre-smokefree and 6 months post-smokefree but returned to the pre-smokefree baseline 1 year later (no statistical analysis presented). **Supporting strategies** included pharmacotherapies, cessation support, a campus map detailing smokefree borders, and staff, community and patient education.

#### Other Impacts on Patients: Inpatient NRT Prescriptions and NRT Use (Acute & Maternity)

**Evidence statement 2.2:** There is **weak** evidence from two uncontrolled before and after studies with different samples, one in the USA (**Gadomski 2010** [+]) and one in Canada (**Kvern 2006** [-]), that **local smokefree policy implementation** with the supporting strategies of cessation support and pharmacotherapies/NRT provision increases the use of NRT by inpatients who smoke in an **acute or maternity care setting**.

**UK Applicability:** This evidence was conducted outside the UK, however the policies include smokefree grounds (a policy implemented in parts of the UK), and there is no reason to believe the effect on patients is not applicable to the UK setting.

Gadomski 2010 [+] in the USA reported that NRT prescriptions for inpatients increased in the 18 months before and 23 months after implementation of a local (hospital's) smokefree buildings and smokefree grounds policy, with a significant increase in prescriptions 1 month prior to implementation (p=0.008). Other supporting strategies included cessation support, a campus map detailing smokefree borders, and staff, community and patient education. Kvern 2006 [-] in Canada reported that NRT usage for inpatient support increased between before implementation of a local (regional health authority's) smokefree grounds policy and 3 months post-implementation. Other supporting strategies included written policies, an implementation committee, signage, staff meetings, notices in staff payslips, cessation support, temporary abstinence support for inpatients, moving of ashtrays and shelters to the site periphery, staff training, media campaigns, bilingual information sheets for patients and the public and information on health organisations' websites.

#### Other Impacts on Staff: Staff Smoking (Acute & Maternity)

Evidence statement 2.3: There is evidence from five before and after studies, four in the USA (Hudzinski 1990 [+], Gadomski 2010 [+], Wheeler 2007 [-], Daughton 1992 [+]), and one in Israel (Donchin 2004 [+]), one cohort study in the USA (Stillman 1990 [+]) and one interrupted time series in Spain (Martinez 2008 [+]) about the impact of local-level policy and national legislation for smokefree implementation on staff smoking in an acute and maternity setting.

**UK Applicability:** This evidence was conducted outside the UK, however nearly half the studies test smokefree grounds and buildings (a policy implemented in parts of the UK); the others test indoor smokefree already national legislation in the UK. There is no reason to believe the effect on staff is not applicable to the UK setting.

(a) Staff Smoking Rates: There is **moderate** evidence from three before and after studies in the USA (**Hudzinski 1990 [+], Gadomski 2010 [+], Wheeler 2007 [-]**), one cohort study in the USA (**Stillman 1990 [+]**) and one interrupted time series in Spain (**Martinez 2008 [+]**) to suggest that local-level policy and national legislation for smokefree implementation with supporting strategies **decreases** smoking rates amongst staff in an **acute and maternity setting**.

Hudzinski 1990 [+] in the USA reported that the proportion of hospital staff who self-reported that they smoked significantly decreased from 6 months pre- to 6 months post-implementation of a local (medical foundation's) smokefree (campus) buildings and grounds policy (Chi-square=11.53, p<0.003). Supporting strategies included a Smoke-Free Task Force (with clinicians, psychologists, and administrative personnel from public affairs and employee relations departments). Gadomski 2010 [+] in the USA reported a decrease in employee smoking prevalence from 1 year pre- to 1 year post-implementation of a local (hospital's) smokefree buildings and smokefree grounds policy (p<0.001). Supporting strategies included pharmacotherapies, cessation support, a campus map detailing smokefree borders, and staff, community and patient education. Wheeler 2007 [-] in the USA reported significantly fewer employees reporting that they were a current smoker 10 months after the implementation of a local (university hospital board's) policy for smokefree indoors and outdoors than 3 months before implementation (p<0.0001). Supporting strategies included written policies, an implementation committee, posters, staff meetings, letters in staff payslips, patient appointments letters, cessation support, pharmacotherapies and announcements in local media. Stillman 1990 [+] in the USA reported a significant decline in staff smoking prevalence from 8 months pre- to 6 months post-implementation of a local (hospital board's) smokefree buildings policy (p=0.0001). Supporting strategies included written policies, an implementation committee, cessation support, an internal media and educational campaign and free health checks for employees. Following implementation of national indoor smokefree legislation in Spain in 2005, Martinez 2008 [+] in Spain found a non-significant decrease in employee smoking prevalence from 4 years before the smokefree legislation (95% CI: 27.7-41.2) to 1 year after the legislation (95% CI: 24.7-36.4). **Supporting strategies** included the closure of smoking rooms and staff training.

(b) Staff Smoking by Number of Cigarettes: There is moderate evidence from three before and after studies, two in the USA (Hudzinski 1990 [USA +], Daughton 1992 [-]) and one in Israel (Donchin 2004 [+]), and one interrupted time series in Spain (Martinez 2008 [+]) to suggest that local-level policy and national legislation for smokefree implementation with supporting strategies decreases the number of cigarettes smoked by staff both during working hours and overall in an acute and maternity setting. Hudzinski 1990 [+] in the USA reported a decrease in the number of cigarettes staff reported smoking from 6 months pre- to 6 months post-implementation of a local (medical foundation's) smokefree (campus) buildings and grounds policy (data not reported). Supporting strategies included a Smoke-Free Task Force (with clinicians, psychologists, and administrative personnel from public affairs and employee relations departments). Donchin 2004 [+] in Israel reported no change in the mean number of cigarettes smoked, either in during work hours or in total following the implementation of a local (hospital board's) smokefree buildings policy, measured 3 months before and 6-9 months after implementation. Supporting strategies included an implementation committee, cessation support, smoking shelters erected outside the hospital building, bans on the sale of tobacco products on site, an information campaign 2 months before the policy was introduced, a press conference launch and fines for violations. Following implementation of a local (hospital's) smokefree buildings policy, Daughton 1992 [-] in the USA reported a significant decrease in mean cigarette consumption during work hours (p<0.0001), during workdays (p<0.001) and during non-workdays (p<0.01) by staff between 5 months and 17 months post-implementation. The significant decrease in mean cigarette consumption mostly occurred amongst staff self-reported as moderate to heavy smokers (≥10 cigs/day) (p<0.001); Light smokers (<10 cigs/day) day) showed

only a slight decrease in mean daily cigarette consumption (p<0.05). *Supporting strategies* included an implementation committee, employee bulletins and newsletters, cessation support and an inhouse media campaign. After the implementation of national indoor smokefree legislation in Spain in 2005, Martinez 2008 [+] in Spain reported a non-significant increase in the number of employees self-reporting they smoked <10 cigs/day after the implementation 1 year after the legislation (95% CI: 35.3-60.7) compared with 4 years before (95% CI: 24.8-51.19). There was a non-significant decrease in the number of employees who smoked 10-20 cigs/day and a non-significant increase in those who smoked >20 cigs/day 1 year after the legislation (95% CI: 24.6-49.3 and 95% CI: 5.1-22.8 respectively) compared with 4 years before (95% CI: 47.7-74.3 and 95% CI: 0.7-13.2 respectively). *Supporting strategies* included the closure of smoking rooms and staff training.

#### Other Impacts on Staff: Staff Quitting Activity (Acute & Maternity)

Evidence statement 2.4: There is inconsistent evidence from two before and after studies from the USA (Daughton 1992 [-], Hudzinski 1990 [+]), and two interrupted time series, one from Spain (Martinez 2008 [+]) and one from the USA (Ripley-Moffitt 2010 [+]), about the impact of local-level policy and national legislation for smokefree implementation with supporting strategies on staff quit attempts in an acute and maternity setting.

**UK Applicability:** This evidence was conducted outside the UK and the policy covered in three studies (indoor smokefree) is already national legislation in the UK, however the other study's policy is for smokefree grounds and buildings (a policy implemented in parts of the UK). There is no reason to believe the effect on staff is not applicable to the UK setting.

(a) Quit attempts: There is **inconsistent** evidence from two before and after studies from the USA (**Daughton 1992** [-], **Hudzinski 1990** [+]) and two interrupted time series, one in Spain (**Martinez 2008** [+] and one in the USA (**Ripley-Moffitt 2010** [+]), to suggest that smokefree implementation with supporting strategies decreases or has no effect on the number of quit attempts by staff.

Three studies found no change or a decrease post-implementation. Hudzinski 1990 [+] in the USA reported that the proportion of hospital staff smokers who reported that they intended to stop smoking if the institution implemented a policy was slightly higher than the proportion that staff who reported that they tried to stop smoking at six and 12 months post-implementation a local (medical foundation's) smokefree (campus) buildings and grounds policy. Supporting strategies included a Smoke-Free Task Force (with clinicians, psychologists, and administrative personnel from public affairs and employee relations departments). Following implementation of a local (hospital's) smokefree buildings policy, Daughton 1992 [-] in the USA reported no change in the rate of staff smokers self-reporting trying to quit (around two-fifths) between 5 months and 17 months postimplementation. Supporting strategies included an implementation committee, employee bulletins and newsletters, cessation support and an in-house media campaign. Following implementation of national indoor smokefree legislation in Spain in 2005, Martinez 2008 [+] in Spain reported a nonsignificant decrease the proportion of hospital employee smokers reporting having attempted to quit smoking at least once from 4 years before the smokefree legislation (95% 95% CI: 52.0-76.0) to 1 year after the legislation (95% CI: 29.8-55.0). Supporting strategies included the closure of smoking rooms and staff training.

One study found an increase post-implementation. **Ripley-Moffitt 2010** [+] in the USA reported an increase in current smokers self-reporting to have made a quit attempt in the preceding 6 months from the month pre-implementation of a local (hospital's) smokefree (campus) buildings and grounds policy to 6 months post-implementation, the proportion falling at 12 months post-

implementation but still a higher than before smokefree was in place. There was no change in the proportion of employees who currently smoked who reported plans to quit smoking in the next 30 days or 6 months across all three surveys; it was always higher than the proportion who made quit attempts. **Supporting strategies** included posters, staff meetings, an employee newsletter and cessation support.

(b) Successful quitting: There is **weak** evidence from one before and after study in the USA (**Daughton 1992** [-]) and one interrupted time series in the USA (**Ripley-Moffit 2010** [+]) to suggest that implementation of a local smokefree policy for buildings or buildings and grounds with supporting strategies does not change the proportion of staff who quit smoking. **Daughton 1992** [-] in the USA found a similar quit rate for staff who remain smoke-free for ≥3 months in the year prepolicy, at 5 months post-policy and at 7 months post-policy. **Supporting strategies** included an implementation committee, employee bulletins and newsletters, cessation support and an in-house media campaign. **Ripley-Moffitt 2010** [+] in the USA reported no change in the proportion of staff reporting that they had quit smoking in the previous 6 months at the month pre-implementation of a local (hospital's) smokefree (campus) buildings and grounds policy to those reporting at 6 months post-implementation. **Supporting strategies** included posters, staff meetings, an employee newsletter and cessation support.

#### Other Impacts on Staff: Staff Readiness to Quit (Acute & Maternity)

**Evidence statement 2.5:** There is **inconsistent** evidence from one before and after study in Israel (**Donchin 2004 [+]**) and one interrupted time series in Spain (**Martinez 2008 [+]**) that that smokefree implementation with supporting strategies may increase the number of staff smokers' readiness to quit in an acute or maternity care setting.

**UK Applicability:** This evidence was conducted outside the UK and the policy covered (indoor smokefree) is already national legislation in the UK. However there is no reason to believe the strategy's effect is not applicable to the UK setting.

Martinez 2008 [+] in Spain found a significant increase in hospital employee smokers expressing readiness to quit after the implementation of national indoor smokefree legislation in Spain in 2005 compared with before (p<0.05). Supporting strategies included the closure of smoking rooms and staff training. Whereas Donchin 2004 [+] in Israel reported an increase in staff smokers classified in the pre-contemplation stage, and a smaller decrease in those classified in the preparatory stage, following the implementation of a local (hospital board's) smokefree buildings policy, measured 3 months before and 6-9 months after implementation, indicating less readiness to quit. Supporting strategies included an implementation committee, cessation support, smoking shelters erected outside the hospital building, bans on the sale of tobacco products on site, an information campaign 2 months before the policy was introduced, a press conference launch and fines for violations. The evidence from Donchin 2004 [+] in Israel could be due to those who were most motivated to quit doing so as a result of smokefree, leaving the least motivated group; alternatively smokefree had an effect that made staff smokers less likely to want to quit.

#### Other Impacts on Staff: Employee Resignations and Hires (Acute & Maternity)

**Evidence statement 2.6:** There is **weak** evidence from one uncontrolled before and after study in the USA (**Wheeler 2007 [-]**) that implementation of a local (university hospital board's) policy for smokefree indoors and outdoors with **extensive** supporting strategies does not change the mean number of the number of employee resignations/terminations, the likelihood of employees leaving as a result of the policy, or the rate of new employee hired in an acute or maternity care setting.

**UK Applicability:** This evidence was conducted outside the UK, however the policy covers smokefree grounds and buildings (a policy implemented in parts of the UK) and there is no reason to believe the effect is not applicable to the UK setting.

Wheeler 2007 [-] in the USA found no discernible changes in mean employee resignations/terminations or new employee hires after implementation of a local (university hospital board's) policy for smokefree indoors and outdoors. More employees stated that they were likely to stay as a result of the policy or were unaffected by the policy than those who said they were likely to leave because of the policy. Supporting strategies included written policies, an implementation committee, posters, staff meetings, letters in staff payslips, patient appointments letters, cessation support, pharmacotherapies and announcements in local media.

#### Other Impacts on Patients: Inpatient Violent Incidents/Aggression (Mental Healthcare)

**Evidence statement 3.1:** There is **moderate** evidence from four before and after studies, three in the USA (**Hempel 2002 [+], Quinn 2000 [-], Haller 1996 [+])** and one in the UK (**Shetty 2010 [+]**) that smokefree implementation with supporting strategies may decrease or have no effect on inpatient verbal aggression in a mental healthcare setting. One cohort study in the USA (**Velasco 1996 [-]**) showed an immediate significant increase in verbal aggression, but this was not maintained in the long term.

**UK Applicability:** Evidence comes from one recent UK study but mostly from outside the UK. However nearly half the studies test smokefree grounds and buildings (a policy implemented in parts of the UK), the others test indoor smokefree already national legislation in the UK. There is no reason to believe the effect is not applicable to the UK setting.

In the USA, **Hempel 2002 [+]** reported a significant decline in verbal aggression in heavy smokers (≥19 cigs/day) (Z = -2.12, p=0.034) 4 weeks after implementation a local (hospital board's) smokefree (campus) buildings and smokefree grounds policy compared with 4 weeks prior to implementation. There were no significant changes for non-smokers, light smokers (1-9 cigs/day) and moderate smokers (10-18 cigs/day). **Supporting strategies** included education for staff about potential withdrawal symptoms, and any tobacco products found on patients were seized.

In the USA, **Quinn 2000** [-] reported a significant decrease in verbal acts of aggression 1 month post-implementation of a local (hospital's) smokefree (campus) buildings and smokefree grounds policy compared to the month prior to implementation (p<0.01). **Supporting strategies** included written policies, pharmacotherapy and patient education about smoking and tobacco addiction recovery.

In the USA, **Haller 1996 [+]** reported a significant decrease in verbal aggression 1 month following a local (hospital's) smokefree buildings and smokefree grounds policy, an increase during the second month, and a return to pre-policy levels at 3 and 4 months following the policy's implementation

(p<0.01). **Supporting strategies** were pharmacotherapies, staff education to recognise and treat nicotine withdrawal and written information for patients.

In the UK, **Shetty 2010** [+] reported a non-significant reduction in the number of recorded verbal aggression incidents by male patients from 3 months before implementing the national indoor smokefree legislation and a local (NHS Trust's) smokefree grounds policy, to 3 months after (P=0.9). Two male patients were involved in verbal outbursts attributed to nicotine withdrawal during the first month after implementation, however 12 months after implementation, there was no recorded verbal aggression directly related to nicotine withdrawal. **Supporting strategies** were posters, group and individual cessation support, pharmacotherapies, closure of smoking rooms and staff training.

In the USA, **Velasco 1996** [-] reported that the mean number of verbal assaults during the 6-week period immediately after implementation of local (hospital's) smokefree buildings policy in 1991 was significantly higher than in the 6-week period before implementation (p<0.001). **The supporting strategy** was that patients were notified of the indoor smoking ban prior to admission.

Evidence statement 3.2: There is inconsistent evidence from six before and after studies in the USA (Hempel 2002 [+], Quinn 2000 [-], Haller 1996 [+], Matthews 2005 [-]) and the UK (Shetty 2010 [+], Cormac 2010 [+],) two cohort studies in the USA (Rauter 1997 [+], Velasco 1996 [-]) and one interrupted time series in the USA (Erwin 1991 [-]) that smokefree implementation with supporting strategies may affect inpatient physical aggression in a mental healthcare setting.

**UK Applicability:** Evidence comes from two recent UK studies but mostly from outside the UK. However over half the studies test smokefree grounds and buildings (a policy implemented in parts of the UK), the others test indoor smokefree already national legislation in the UK. There is no reason to believe the effect is not applicable to the UK setting.

One before and after study in the UK (**Cormac 2010** [+]) showed a significant increase in inpatient violent incidents for pre-implementation smokers 4 months after implementation of the national indoor smokefree legislation in England and a local (NHS Trust's) smokefree grounds policy compared with 4 months before implementation (p=0.01). There was no significant difference between pre-ban smokers assessed 1 month pre- and 1 month post-implementation. **Supporting strategies** were pharmacotherapy, cessation support, staff training and patient surrender of smoking materials.

Five studies that reported significance values found that smokefree implementation with supporting strategies either significantly decreases inpatient physical aggression (**Quinn 2000** [-]), or has no significant effect on inpatient physical aggression (**Hempel 2002** [+], **Haller 1996** [+], **Matthews 2005** [-], **Velasco 1996** [-]). Three further studies reported a non-significant decline in inpatient physical aggression (**Shetty 2010** [+], **Rauter 1997** [-]) or a decline in inpatient physical aggression (without providing the p values) (**Erwin 1991** [-]) in a **mental healthcare setting**.

One interrupted time series in the USA (Erwin 1991 [-]) reported a decline in the proportion of nursing staff reporting that they intervened verbally or physically to prevent a patient who demanded to smoke from harming self or others, between 1 week post-implementation and 4 weeks post-implementation of a local (US Department of Veterans Affairs) smokefree buildings policy (no p values calculated). Supporting strategies were based around nursing interventions, including encouraging patients to participate in smoking cessation groups and addressing patients with the urge to smoke.

In the USA, **Hempel 2002 [+]** reported no significant changes in physical aggression in non-smokers or smokers 4 weeks after implementation a local (hospital board's) smokefree (campus) buildings and smokefree grounds policy compared with 4 weeks prior to implementation. **Supporting strategies** included education for staff about potential withdrawal symptoms, and any tobacco products found on patients were seized.

In the USA, **Quinn 2000** [-] reported a significant decrease in physical acts of aggression 1 month post-implementation of a local (hospital's) smokefree (campus) buildings and smokefree grounds policy compared to the month prior to implementation (p<0.01). **Supporting strategies** included written policies, pharmacotherapy and patient education about smoking and tobacco addiction recovery.

In the UK, **Shetty 2010** [+] reported a non-significant reduction in the number of recorded physical aggression incidents by male patients from 3 months before implementing the national indoor smokefree legislation and a local (NHS Trust's) smokefree grounds policy, to 3 months after (P=0.6). **Supporting strategies** were posters, group and individual cessation support, pharmacotherapies, closure of smoking rooms and staff training.

In the USA, **Haller 1996** [+] reported no significant change in physical aggression against other people or physical aggression against objects occurred over the 1 month preceding the local (hospital's) smokefree buildings and smokefree grounds policy or the 4 months following its implementation. There was a significant increase in physical aggression against self during the second month post-policy and a decrease to pre-policy levels at 3 and 4 months following the policy's implementation (p<0.01). **Supporting strategies** were pharmacotherapies, staff education to recognise and treat nicotine withdrawal and written information for patients.

In the USA, **Matthews 2005** [-] reported no significant differences between the number of episodes or total number of patients who committed at least 1 episode of assault or self-harm in the 3 months before and 3 months after the local (hospital's) smokefree buildings policy was implemented. **Supporting strategies** included patient education about nicotine addiction and withdrawal and pharmacotherapies.

In the USA, **Rauter 1997** [-] reported a decrease in the average monthly assault rate for the first three months of the implementation of a local (hospital's) smokefree buildings policy when compared to the same time 1 year previously. **Supporting strategies** included smoking reduction workshops and patients wishing to participate were urged to do so.

In the USA, **Velasco 1996 [-]** reported no significant change in the mean number of physical assaults between any of the three time periods: 6 weeks immediately before implementation of the local (hospital's) smokefree buildings policy, 6 weeks immediately after the 1991 ban, and the 1993 follow up. **The supporting strategy** was that patients were notified of the indoor smoking ban prior to admission.

#### Other Impacts on Patients: Inpatient Seclusion and Restraint (Mental Healthcare)

Evidence statement 3.3: There is moderate evidence from five before and after studies, one in the UK (Cormac 2010 [UK +]) and four in the USA (Haller 1996 [+], Hempel 2002 [+], Matthews 2005 [-], Patten 1995 [+]), and one interrupted time series in the USA (Erwin 1991 [-]) that the introduction of smokefree in mental healthcare settings decreases or has no significant effect on incidents of

inpatient seclusion and restraint. One poor quality cohort study in the USA (**Velasco 1996** [-]) showed a significant increase for soft restraints but no difference for leather restraints.

**UK Applicability:** Evidence comes from one recent UK study but mostly from outside the UK. However over half the studies test smokefree grounds and buildings (a policy implemented in parts of the UK), the others test indoor smokefree already national legislation in the UK. The use of mechanical or physical restraints is not a first-line response in the UK and so this is of limited applicability in the UK.

**Cormac 2010** [+] in the UK found no significant results for comparisons of the numbers of seclusions between pre-ban smokers or non-smokers or all patients for between 1 month before and 1 month after implementation of the national indoor smokefree legislation in England and a local (NHS Trust's) smokefree grounds policy, nor between 4 months before and 4 months after implementation. **Supporting strategies** were pharmacotherapy, cessation support, staff training and patient surrender of smoking materials.

**Haller 1996** [+] in the USA reported no significant changes in the proportion of patients who were secluded or the proportion of patients who were restrained over the 1 month preceding the local (hospital's) smokefree buildings and smokefree grounds policy or the 4 months following its implementation. **Supporting strategies** were pharmacotherapies, staff education to recognise and treat nicotine withdrawal and written information for patients.

**Hempel 2002** [+] in the USA reported no significant changes in mean instances per week of seclusion or restraint in non-smokers or smokers 4 weeks after implementation a local (hospital board's) smokefree (campus) buildings and smokefree grounds policy compared with 4 weeks prior to implementation. **Supporting strategies** included education for staff about potential withdrawal symptoms, and any tobacco products found on patients were seized.

**Matthews 2005** [-] in the USA reported no significant differences between the total number of patients who required seclusion or restraint in the 3 months before and 3 months after the local (hospital's) smokefree buildings policy was implemented. **Supporting strategies** included patient education about nicotine addiction and withdrawal and pharmacotherapies.

One before and after study in the USA (**Patten 1995** [+]) found no significant change in the use of restraints between 3 months pre- and 3 months post-implementation of a local (hospital board's) smokefree buildings and smokefree grounds policy (p=0.175). Seclusion rates, however, were significantly lower post-implementation (p<0.05). **Supporting strategies** included an implementation committee, weekly patient cessation support groups, pharmacotherapies, written information for patients and staff education sessions on the treatment of nicotine dependence.

One interrupted time series in the USA (**Erwin 1991** [-]) reported little change in nursing staff reporting that they had encouraged room "time outs" to decrease stimulation, between 1 week post-implementation and 4 weeks post-implementation of a local (US Department of Veterans Affairs) smokefree buildings policy (no p values calculated). *Supporting strategies* were based around nursing interventions, including encouraging patients to participate in smoking cessation groups and addressing patients with the urge to smoke.

In the USA, **Velasco 1996** [-] reported that the number of applications of soft restraints was significantly higher during the 1993 follow up period than during the period before implementation of the local (hospital's) smokefree buildings policy (p<0.001). The mean number of leather wrist or ankle bindings did not change significantly between any of the three time periods; 6 weeks

immediately before and after implementation of the policy and the 1993 follow up. *The supporting strategy* was that patients were notified of the indoor smoking ban prior to admission.

#### Other Impacts on Patients: Security Calls (Mental Healthcare)

**Evidence statement 3.4:** There is **weak** evidence from one cohort study in the USA (**Velasco 1996** [-]) that recorded security calls (for help from security officers) may not increase with the introduction of smokefree in mental healthcare settings.

**UK Applicability:** This evidence was conducted outside the UK and the policy covered (indoor smokefree) is already national legislation in the UK. However there is no reason to believe the strategy's effect is not applicable to the UK setting.

In the USA, **Velasco 1996** [-] reported no significant change in the mean number if security calls for help from security officers between any of the three time periods: 6 weeks immediately before implementation of the local (hospital's) smokefree buildings policy, 6 weeks immediately after the 1991 ban, and the 1993 follow up. **The supporting strategy** was that patients were notified of the indoor smoking ban prior to admission.

#### Other Impacts on Patients: Inpatient Medication Changes (Mental Healthcare)

Evidence statement 3.5: There is inconsistent evidence from five before and after studies, two in the UK (Cormac 2010 [+], Shetty 2010 [+]) and three in the USA (Haller 1996 [+], Hempel 2002 [+], Patten 1995 [+]), one interrupted time series in the USA (Erwin 1991 [-]) and one cohort study in the USA (Velasco 1996 [-]) that the introduction of smokefree legislation may change the required doses of inpatient PRN medication. Five before and after studies, two in the UK (Cormac 2010 [+], Shetty 2010 [+]) and three in the USA (Haller 1996 [+], Hempel 2002 [+], Patten 1995 [+]), and one interrupted time series in the USA (Erwin 1991 [-]) suggest that required doses of inpatient PRN medications do not change or may decrease, whereas one cohort study in the USA (Velasco 1996 [-]) suggests that required doses of inpatient PRN medications for agitation and aggression may increase with the introduction of smokefree in mental healthcare settings.

**UK Applicability:** Evidence comes from two recent UK studies but mostly from outside the UK. However over half the studies test smokefree grounds and buildings (a policy implemented in parts of the UK), the others test indoor smokefree already national legislation in the UK. There is no reason to believe the effect is not applicable to the UK setting.

In the UK, **Cormac 2010** [+] found a significant decline in mean dose of regular antipsychotic medication for smokers from 1 month before to 1 month after (95% CI 0.37-5.42; p=0.025) implementation of the national indoor smokefree legislation in England and a local (NHS Trust's) smokefree grounds policy. Other results were not significant for comparisons of mean dose of regular or PRN antipsychotics or benzodiazepines between pre-ban smokers or non-smokers for the 1 month pre-post or the 4 month pre-post comparisons. **Supporting strategies** were pharmacotherapy, cessation support, staff training and patient surrender of smoking materials.

One interrupted time series in the USA (**Erwin 1991** [-]) reported a reduction in the number of patients offered PRN medications, between 1 week post-implementation and 4 weeks post-implementation of a local (US Department of Veterans Affairs) smokefree buildings policy (no p values calculated). **Supporting strategies** were based around nursing interventions, including encouraging patients to participate in smoking cessation groups and addressing patients with the urge to smoke.

In the USA, Haller 1996 [+] reported no significant changes in the proportion of patients who

received PRN medications over the 1 month preceding the local (hospital's) smokefree buildings and smokefree grounds policy or the 4 months following its implementation. *Supporting strategies* were pharmacotherapies, staff education to recognise and treat nicotine withdrawal and written information for patients.

In the USA, **Hempel 2002** [+] reported no significant changes in mean instances per week of PRN for agitation and aggression in non-smokers or smokers 4 weeks after implementation a local (hospital board's) smokefree (campus) buildings and smokefree grounds policy compared with 4 weeks prior to implementation. **Supporting strategies** included education for staff about potential withdrawal symptoms, and any tobacco products found on patients were seized.

In the UK, **Shetty 2010 [+]** reported a non-statistically significant change in rates of PRN tranquilisers for male patients from 3 months before implementing the national indoor smokefree legislation and a local (NHS Trust's) smokefree grounds policy, to 3 months after (p=0.6 for lorazepam and p=0.4 for haloperidol). **Supporting strategies** were posters, group and individual cessation support, pharmacotherapies, closure of smoking rooms and staff training.

One before and after study in the USA (**Patten 1995** [+]) reported no significant differences in total PRN medication use (p=0.249) or in the percentage of patient days with PRN medication (p=0.166) between 3 months pre- and 3 months post-implementation of a local (hospital board's) smokefree buildings and smokefree grounds policy. **Supporting strategies** included an implementation committee, weekly patient cessation support groups, pharmacotherapies, written information for patients and staff education sessions on the treatment of nicotine dependence.

In the USA, **Velasco 1996** [-] reported that the use of PRN medication for anxiety was significantly higher during the 6-week period immediately after implementation of local (hospital's) smokefree buildings policy in 1991 was significantly higher than in the 6-week period before implementation (p<0.06). **The supporting strategy** was that patients were notified of the indoor smoking ban prior to admission.

**Evidence statement 3.6:** There is evidence from two before and after studies in the UK (**Cormac 2010 [+]**), **Shetty 2010 [+]**) about the impact of smokefree legislation on inpatient antipsychotic medication in a **mental healthcare setting**.

**UK Applicability:** The evidence comes from two recent UK studies thus is highly applicable.

There is **weak** evidence from one before and after study in the UK **(Cormac 2010 [+])** that required doses of antipsychotic medication significantly decreases with the introduction of a national indoor smokefree legislation and local (NHS Trust's) smokefree grounds policy (95% CI 0.37-5.42; p=0.025).

In the UK, **Cormac 2010** [+] found a significant decline in mean dose of regular antipsychotic medication for smokers from 1 month before to 1 month after (95% CI 0.37-5.42; p=0.025) implementation of the national indoor smokefree legislation in England and a local (NHS Trust's) smokefree grounds policy. Other results were not significant for comparisons of mean dose of regular or PRN antipsychotics between pre-ban smokers or non-smokers for the 1 month pre-post or the 4 month pre-post comparisons. **Supporting strategies** were pharmacotherapy, cessation support, staff training and patient surrender of smoking materials.

There is **weak** evidence from one before and after study in the UK (**Shetty 2010** [+]) that serum levels of clozapine in male patients significantly increases with the introduction of smokefree *the* national indoor smokefree legislation and a local (NHS Trust's) smokefree grounds policy (p=0.006).

In the UK, **Shetty 2010** [+] reported a statistically significant increase in serum clozapine levels (p=0.006) for male patients from 3 months before implementing the national indoor smokefree legislation and a local (NHS Trust's) smokefree grounds policy, to 3 months after. **Supporting strategies** were posters, group and individual cessation support, pharmacotherapies, closure of smoking rooms and staff training.

#### Other Impacts on Patients: Inpatient Disruptive Behaviours (Mental Healthcare)

**Evidence statement 3.7:** There is **weak** evidence from one before and after study in the USA (**Hempel 2002 [+]**) that combined measures of inpatient disruptive behaviours decreases with the introduction of smokefree in mental healthcare settings, particularly amongst moderate and heavy smokers.

Instances of PRN for agitation, PRN for aggression, verbal aggression, physical aggression, loss of privileges, and restraint and seclusion were combined to give a total for instances of inpatient 'disruptive behaviours'. Overall, there was a significant post-ban local (hospital board's) smokefree (campus) buildings and smokefree grounds policy decline in inpatient disruptive behaviours among the moderate smokers, Z = -2.24 p=0.025 and heavy smokers, Z = -2.71, p=0.007. There were no significant post-ban changes in inpatient disruptive behaviours among the non-smokers or light smokers. **Supporting strategies** include provision of education to staff about potential withdrawal symptoms, and any tobacco products found on patients were seized.

**UK Applicability:** This evidence was conducted outside the UK however the study tests smokefree grounds and buildings (a policy implemented in parts of the UK). There is no reason to believe the strategy's effect is not applicable to the UK setting.

# Other Impacts on Patients: Patient Admittance and Length of Stay or Attendance (Mental Healthcare)

Evidence statement 3.8: Impact of smokefree legislation on patient admission and inpatient length of stay/outpatient length of attendance in a mental healthcare setting

There is evidence from three before and after studies in the USA (Haller 1996 [+], Patten 1995 [+], Rees 2008 [+]), one randomised controlled trial in the USA (Kempf 1996 [+]) and two cohort studies in the USA (Sterling 1994 [-], Velasco 1996 [-]) about the impact of smokefree legislation on patient admission and inpatient length of stay/outpatient length of attendance in a mental healthcare setting.

**UK Applicability:** This evidence was conducted outside the UK. Some of the studies test smokefree grounds and buildings (a policy implemented in parts of the UK), the others test indoor smokefree already national legislation in the UK. The age of the studies and the specific settings may not very applicable to the UK setting.

There is **moderate** evidence from one before and after study with inpatients in the USA (**Rees 2008** [+]), one randomised controlled trial with inpatients in the USA (**Kempf 1996** [+]) and one cohort study with outpatients in the USA (**Sterling 1994** [-]) that the introduction of smokefree does not significantly impact on admission or retention to substance misuse treatment programmes.

In the USA, Rees 2008 [+] reported no significant changes in the number of admissions and patient demographics between the 12 months before and 12 months after implementation of a local (university hospital's) smokefree buildings policy in its inpatient medical detoxification unit. *The* 

**supporting strategy** was that patients were informed of the indoor smoking ban as part of their admission screening process.

In the USA, **Kempf 1996 [+]** reported that 2% of 105 adolescents randomly assigned to the tobaccofree residential programme based at the intervention campus, with a local (facility's) smokefree buildings and grounds (campus) policy, declined admission compared to 5% of 105 adolescents randomly assigned to the residential programme based at the control campus, with a smokefree buildings and designated outdoor areas policy. Pre-allocation, there was no significant difference between adolescents randomly assigned to either programme who declined admission (p=0.38). There was no significant difference between the two programmes for retention at 2 days (p=0.43) or retention at 2 weeks (p=0.37) Heavy smokers were significantly more likely to drop out in the first 2 days of treatment (p=0.005), although were equally likely to drop out of either programme (p=1.0). **No supporting strategies** were reported.

In the USA, **Sterling 1995** [-] reported no significant change in neither the average number of daily new admissions per week, nor average number of outpatients attending groups per week between 1 and 3 months before and 1 and 3 months after the implementation of a local (facility's) smokefree buildings policy (p>0.05). **Supporting strategies** were that outpatients were informed of the ban by a therapist and posters were displayed.

There is **weak** evidence from one before and after study in the USA (**Rees 2008** [+]) that reported a significant decrease in the length of patient stay between the 12 months before and 12 months after implementation of a local (university hospital's) smokefree buildings policy in its inpatient medical detoxification unit (p<0.05). The decrease was similar for patients who used tobacco and those who did not (p>0.10). **The supporting strategy** was that patients were informed of the indoor smoking ban as part of their admission screening process.

There is **strong** evidence from three before and after studies with inpatients in the USA (**Haller 1996** [+], **Patten 1995** [+], **Rees 2008** [+]) and two cohort studies in the USA, one with outpatients (**Sterling 1994** [-]) and one with inpatients (**Velasco** [-]), that the introduction of smokefree in mental health care settings does not significantly impact on the number of discharges against medical advice or patient attendance.

In the USA, **Haller 1996** [+] reported no significant changes in the proportion of patients who were discharged against medical advice or in the proportion of patients who eloped over the 1 month preceding the local (hospital's) smokefree buildings and smokefree grounds policy or the 4 months following its implementation. **Supporting strategies** were pharmacotherapies, staff education to recognise and treat nicotine withdrawal and written information for patients.

One before and after study in the USA (**Patten 1995** [+]) reported a non-significant increase in the number of patients who left against medical advice (p=0.500) between 3 months pre- and 3 months post-implementation of a local (hospital board's) smokefree buildings and smokefree grounds policy. **Supporting strategies** included an implementation committee, weekly patient cessation support groups, pharmacotherapies, written information for patients and staff education sessions on the treatment of nicotine dependence.

In the USA, Rees 2008 [+] reported no significant changes in the rates of patients leaving the unit against medical advice, or transfers to other inpatient facilities among tobacco users (p>0.10) between the 12 months before and 12 months after implementation of a local (university hospital's) smokefree buildings policy in its inpatient medical detoxification unit. The supporting strategy was that patients were informed of the indoor smoking ban as part of their admission screening process.

In the USA, **Sterling 1995** [-] reported no significant change in the proportion of outpatient premature terminators ('drop-outs') between 1 and 3 months before and 1 and 3 months after the implementation of a local (facility's) smokefree buildings policy (p>0.05). **Supporting strategies** were that outpatients were informed of the ban by a therapist and posters were displayed.

In the USA, **Velasco 1996** [-] reported no significant change in the mean number of discharges against medical advice between any of the three time periods: 6 weeks immediately before implementation of the local (hospital's) smokefree buildings policy, 6 weeks immediately after the 1991 ban, and the 1993 follow up. **The supporting strategy** was that patients were notified of the indoor smoking ban prior to admission.

#### Other Impacts on Patients: Inpatient Complaint Investigations (Mental Healthcare)

**Evidence statement 3.9:** There is **moderate** evidence from one before and after study in the USA (**Patten 1995 [+]**) and one cohort study in the USA (**Rauter 1997 [+]**) that the introduction of smokefree in mental health care settings, results in a small number of formal complaints from inpatients about perceived violations of their right to smoke; complaints may be higher in number in the months immediately after implementation than 1 year later (**Rauter 1997 [+]**).

**UK Applicability:** This evidence was conducted outside the UK. One of the studies tests smokefree grounds and buildings (a policy implemented in parts of the UK), the other tests indoor smokefree already national legislation in the UK. Applicability to the UK could depend on the complaints structure for mental health inpatients in UK.

In the USA, **Rauter 1997** [-] reported a decrease in formal inpatient complaints about smoking (from patients perceiving the smokefree building as a violation of their human rights) from the first 6 months of the implementation of a local (hospital's) smokefree buildings policy compared to the 1 year later. The majority from recently admitted patients **Supporting strategies** included smoking reduction workshops and patients wishing to participate were urged to do so.

In the USA, **Patten 1995** [+] reported that only one female inpatient made a complaint related to a smoking issue 3 months post-implementation of a local (hospital board's) smokefree buildings and smokefree grounds policy. No complaints were reported during the 3 months pre-implementation. **Supporting strategies** included an implementation committee, weekly patient cessation support groups, pharmacotherapies, written information for patients and staff education sessions on the treatment of nicotine dependence.

#### Other Impacts on Patients: Inpatient Smoking and Quitting Behaviours (Mental Healthcare)

Evidence statement 3.10: There is inconsistent evidence from two before and after studies (one with a control group in the USA (Joseph 1993 [+]) and one uncontrolled in Switzerland (Etter 2008 [+]) that the introduction of smokefree in mental health care settings impacts on inpatient smoking and cessation behaviour outcomes in mental healthcare settings. There was no significant change in psychiatric inpatients' mean cigarette consumption or smoking prevalence in Switzerland (Etter 2008 [+]) but in the USA Joseph 1992 [+] found significantly more male inpatients in substance abuse treatment quit for ≥1 week after discharge in the local (facility's) smokefree buildings policy (with supporting strategies) intervention group than the control group without smokefree premises.

**UK Applicability:** This evidence was conducted outside the UK and the policy covered (indoor smokefree) is already national legislation in the UK. However there is no reason to believe the effect is not applicable to the UK setting.

In the USA, **Joseph 1992** [+] reports there were no significant differences between the proportion of smokers in the control group, admitted pre-implementation of the local (facility's) smokefree buildings policy), and the intervention group, admitted post-implementation, who reported currently smoking 'more', 'the same' or 'less' compared with smoking at admission 8-21 months earlier. A significantly higher proportion of the intervention group reported to have quit smoking for at least 1 week after discharge compared the control group (p=0.02). **Supporting strategies** were that patients were informed of the policy and cessation programme prior to admission, and were required to agree in writing to nicotine abstinence during the treatment.

From 2 years pre- to 1 year post-implementation of a local (hospital administration's) smokefree buildings policy in Switzerland, **Etter 2008 [+]** reported no significant change in the cigarette consumption or smoking prevalence in the clinic of inpatients who smoked (p=0.81) and no significant change in smoking prevalence since admission to the clinic of inpatients who smoked. One year post-implementation, 2% fewer inpatients who smoked reported smoking more in the clinic than before admission compared with 2 years pre-implementation. **Supporting strategies** *included signage, cessation support, pharmacotherapies, closure of smoking rooms and staff training*.

#### Other Impacts on Patients: Long Term Smoking Cessation (Mental Healthcare)

**Evidence statement 3.11:** There is **moderate** evidence from one before and after study in the USA (**Patten 1995 [+]**) and one cohort study in the USA (**Joseph 1992 [+]**) that the introduction of smokefree with appropriate supporting strategies in mental health care settings minimal impact on long term smoking cessation.

**UK Applicability:** This evidence was conducted outside the UK and the policy covered in one study (indoor smokefree) is already national legislation in the UK, however the other study's policy is for smokefree grounds and buildings (a policy implemented in parts of the UK). There is no reason to believe the effect is not applicable to the UK setting.

In the USA, **Patten 1995** [+] reported that amongst a sub-sample of patients who were current smokers at admission during the first 3 months of a local (hospital board's) smokefree buildings and smokefree grounds policy, then followed up 16-18 months post-discharge, all reported resuming smoking immediately after hospital discharge although 2 patients reported not smoking at 6 months and 12 months after discharge. **Supporting strategies** included an implementation committee, weekly patient cessation support groups, pharmacotherapies, written information for patients and staff education sessions on the treatment of nicotine dependence.

Joseph's 1993 [+] study in the USA reported that among the n=152 patients who smoked at admission (from retrospective viewing of chart data), ten self-reported they were not current smokers at the follow-up interview (8-21 months after discharge); n=3 from the control (pre-implementation of the local (facility's) smokefree buildings policy) group and n=7 from the intervention (post-policy implementation) group. Supporting strategies were that patients were informed of the policy and cessation programme prior to admission, and were required to agree in writing to nicotine abstinence during the treatment.

#### Other Impacts on Patients: Inpatient Prescriptions For or Use of NRT (Mental Healthcare)

# Evidence statement 3.12: Impact of smokefree legislation on patient use of smoking cessation support in a mental healthcare setting

There is evidence from three before and after studies, one in the UK (Cormac 2010 [+]), one in Switzerland (Etter 2008 [+]) and one in the USA (Patten 1995 [+]), one interrupted time series in the USA (Erwin 1991 [-]) and one cohort study in the USA (Velasco 1996 [-]) about the impact of smokefree legislation on inpatient use of smoking cessation support in a mental healthcare setting.

**UK Applicability:** Evidence comes from one recent UK study but mostly from outside the UK. However the policy covered in most of the other studies (indoor smokefree) is already national legislation in the UK, however the one study's policy is for smokefree grounds and buildings (a policy implemented in parts of the UK). There is no reason to believe the effect is not applicable to the UK setting.

There is **moderate** evidence from two before and after studies, one in the UK (**Cormac 2010** [+] and one in Switzerland (**Etter 2008** [+]), and one cohort study in the USA (**Velasco 1996** [-]) that the introduction of smokefree, particularly when including cessation support and pharmacotherapy as supporting strategies, increases the amount of NRT dispensed or received by inpatients. There is **inconsistent** evidence from two before and after studies, one in Switzerland (**Etter 2008** [+] and one in the USA (**Patten 1995** [+]), and one interrupted time series in the USA (**Erwin 1991** [-]) on the impact of smokefree on inpatient use of cessation support during hospitalisation.

One before and after study in the UK (**Cormac 2010 [+]**) reported an increase in inpatients who commenced NRT after implementation of the national indoor smokefree legislation in England and a local (NHS Trust's) smokefree grounds policy (no further details are reported). **Supporting strategies** were pharmacotherapy, cessation support, staff training and patient surrender of smoking materials.

From 2 years pre- to 1 year post-implementation of a local (hospital administration's) smokefree buildings policy, **Etter 2008 [+]** in Switzerland reported a significant increase in the inpatients who smoked reporting that during their current stay a physician or nurse provided medication (like a patch, gum or Zyban) to quit smoking (p<0.001), no significant change in those reporting that staff advised them to quit smoking (p=0.006) or helped them to quit smoking (p=0.015). Staff reported that the proportion of inpatients to whom NRT was provided significantly increased 2 years pre- to 1 year post implementation (p<0.001, OR 4.0, 95% CI 1.6-9.9) and the proportion of inpatients to whom help was provided to quit smoking significantly increased from 1 year pre- to 1 year post-implementation (p=0.007, OR 3.8, 95% CI 1.6-9.3). **Supporting strategies** included signage, cessation support, pharmacotherapies, closure of smoking rooms and staff training.

One interrupted time series in the USA (**Erwin 1991** [-]) reported a decline in nursing staff reporting that they had encouraged inpatients to participate in smoking cessation groups, between 1 week post-implementation and 4 weeks post-implementation of a local (US Department of Veterans Affairs) smokefree buildings policy (no p values calculated). **Supporting strategies** were based around nursing interventions, including encouraging patients to participate in smoking cessation groups and addressing patients with the urge to smoke.

In the USA, **Patten 1995** [+] reported no change in the number of inpatient consultations to the Nicotine Dependence Centre between 3 months pre- and 3 months post-implementation of a local (hospital board's) smokefree buildings and smokefree grounds policy. **Supporting strategies** included an implementation committee, weekly patient cessation support groups,

pharmacotherapies, written information for patients and staff education sessions on the treatment of nicotine dependence.

In the USA, **Velasco 1996** [-] reported that the number of inpatients who received NRT during the 6-week period immediately after implementation of local (hospital's) smokefree buildings policy in 1991 and during the 1993 follow up was significantly higher than in the 6-week period before implementation (p<0.001). **The supporting strategy** was that patients were notified of the indoor smoking ban prior to admission.

#### Other Health Impacts on Patients (Mental Healthcare)

Inpatient Sick Calls (Mental Healthcare)
Inpatient Acuity Level (Mental Healthcare)
Inpatient Seizure Rates (Mental Healthcare)

**Evidence statement 3.13:** There is **weak** evidence from one before and after study in the USA (**Hempel 2002 [+]**) that implementation of a local smokefree buildings and smokefree grounds policy with supporting strategies results in a decline in the number of inpatient sick calls (for a physical complaint) for moderate and heavy smokers immediately following implementation in a mental healthcare setting.

**UK Applicability:** This evidence was conducted outside the UK, however the policy covers smokefree grounds (a policy implemented in parts of the UK) and there is no reason to believe the effect is not applicable to the UK setting.

In the USA, **Hempel 2002** [+] reported a significant post-implementation decline in inpatient sick calls for moderate smokers (10-18 cigs/day) (p=0.038) and for heavy smokers ((≥19 cigs/day) (p=0.008) 4 weeks after policy implementation compared with 4 weeks prior to implementation. There were no significant changes for non-smokers and light smokers (1-9 cigs/day). **Supporting strategies** included education for staff about potential withdrawal symptoms, and any tobacco products found on patients were seized.

**Evidence statement 3.14:** There is **weak** evidence from one cohort study in the USA (**Rauter 1997** [+]) that implementation of a local (hospital's) smokefree buildings policy with supporting strategies significantly decreases mean inpatient acuity levels, as recorded daily by nurses, between the preimplementation period and 9 months post-implementation in a mental healthcare setting (p=0.03). **Supporting strategies** included smoking reduction workshops and patients wishing to participate were urged to do so.

**UK Applicability:** This evidence was conducted outside the UK and the policy covered (indoor smokefree) is already national legislation in the UK. However there is no reason to believe the effect is not applicable to the UK setting.

**Evidence statement 3.15:** There is **weak** evidence from one before and after study in the USA (**Rees 2008** [+]) that a local (university hospital's) smokefree buildings policy in its inpatient medical detoxification unit with supporting strategies does not significantly change inpatient seizure rates in a mental healthcare setting, when seizure rates were measured during the 12 months before and 12 months after implementation. **The supporting strategy** was that patients were informed of the indoor smoking ban as part of their admission screening process.

**UK Applicability:** This evidence was conducted outside the UK and the policy covered (indoor smokefree) is already national legislation in the UK. However there is no reason to believe the effect is not applicable to the UK setting.

#### Other Impacts on Staff: Staff Absenteeism

**Evidence statement 3.16:** There is **weak** evidence from one before and after study in the USA (**Matthews 2005** [-]) that implementation of a local (hospital's) smokefree buildings policy with supporting strategies has no significant effect on staff absenteeism in a mental healthcare setting.

In the USA, **Matthews 2005** [-] reported no significant differences in staff absenteeism between the 3 months before and 3 months after the local (hospital's) smokefree buildings policy was implemented. **Supporting strategies** included patient education about nicotine addiction and withdrawal and pharmacotherapies.

**UK Applicability:** This evidence was conducted outside the UK and the policy covered (indoor smokefree) is already national legislation in the UK. It is unlikely to be applicable.

#### **Contents**

1. Introduction	3
1.1 Background and rationale	3
1.2 Review questions	5
2. Methodology	6
2.1 Search strategy	6
2.2 Title and Abstract Screening	7
2.3 Full Text Screening	8
2.4 Data Extraction	9
2.5 Quality Assessment	10
2.6 Synthesis Methods	11
2.7 Definitions & Outcomes Measured	13
3. Review Findings	34
3.1 Q1: How Effective Are Strategies And Interventions For Ensuring Compliance With Stages In Secondary Care Settings?	
Subsidiary question: how does the effectiveness vary for different population groups, he status or specialty care services?	
3.1.1 Effectiveness Of Supporting Strategies And Interventions For Ensuring Compliance And Maternity Settings	
3.1.1.1 Effectiveness of the Introduction of 'No Smoking Outdoors' Signs	38
3.1.1.2 How does the effectiveness vary for different population groups, by health st specialty care services?	•
3.1.2 Effectiveness Of Supporting Strategies And Interventions For Ensuring Compliance Healthcare Settings	
3.1.2.1 Effectiveness of Staff Aiding Patients' Compliance	40
3.1.2.2 How does the effectiveness vary for different population groups, by health st specialty care services?	atus or by
3.1.3 Supporting Strategies And Indicators Of Compliance With Smokefree Policy: Acute Maternity Settings	
3.1.3.1 Staff Compliance with Smokefree: Smoking Behaviour (Acute & Maternity)	42
3.1.3.2 Visitor Compliance with Smokefree: Smoking Behaviour (Acute & Maternity).	44
3.1.3.3 Patient Compliance with Smokefree: Smoking Behaviour (Acute & Maternity)	45
3.1.3.4 All Hospital Users' Compliance with Smokefree: Smoking Behaviour (Acute &	• •
3.1.3.5 Air Quality in Acute & Maternity Settings	
3.1.3.6 Other Indicators of Smokefree Compliance (Acute & Maternity)	49
3.1.4.1 Patient Compliance with Smokefree: Requests to Terminate Smoking (Menta Healthcare)	

3.1.4.2 Patient Compliance with Smokefree: Smoking-Related Contraba	•
3.1.4.3 Air Quality in Mental Healthcare Settings	
3.2 Q2: Are There Any Unintended Consequences From Adopting Smokefr And Maternity Care Settings?	
3.2.1 Other Consequences From Smokefree For Patients (Acute & Materr	nity)59
3.2.1.1 Hospital Utilization and Patient Retention (Acute & Maternity).	59
3.2.1.2 Patient NRT Prescriptions and NRT Use (Acute & Maternity)	61
3.2.2 Other Consequences From Smokefree For Staff (Acute & Maternity)	
3.2.2.1 Staff Smoking and Quitting Activity (Acute & Maternity)	62
3.2.2.2 Other Impacts on Staff (Acute & Maternity)	69
3.3 Q3: Are There Any Unintended Consequences From Adopting Smokefr Healthcare Settings?	
3.3.1 Other Consequences From Smokefree For Patients (Mental Healtho	are)76
3.3.1.1 Violent Incidents/Aggression (Mental Healthcare)	76
3.3.1.2 Seclusion and Restraint (Mental Healthcare)	81
3.3.1.3 Security Calls for Help (Mental Healthcare)	83
3.3.1.4 Medication Changes (Mental Healthcare)	85
3.3.1.5 Disruptive Behaviours (Mental Healthcare)	88
3.3.1.6 Admittance and Length of Stay (Mental Healthcare)	89
3.3.1.7 Complaint Investigations (Mental Healthcare)	92
3.3.1.8 Smoking and Quitting Behaviours (Mental Healthcare)	93
3.3.1.9 Other Health Impacts on Patients (Mental Healthcare)	97
3.3.2 Other Consequences From Smokefree For Staff (Mental Healthcare)	)99
3.3.2.1 Staff Absenteeism	99
4. Discussion	100
4.1 Background	100
4.2 Findings	101
4. 3 Applicability to UK	102
4.4 Limitations and Gaps in the Evidence	103
5. References	104
5.1 Additional References Cited	104
5.2 Review 6 Included Studies	106
5.3 Review 6 Excluded Studies	109

#### 1. Introduction

The National Institute for Health and Clinical Excellence (NICE) has been requested by the Department of Health to develop two separate pieces of complementary guidance on:

- 'Smoking cessation in secondary care: acute and maternity services' (NICE, 2011a)
- 'Smoking cessation in secondary care: mental health services' (NICE, 2011b).

The guidance will address smokefree policies and smoking cessation and make recommendations on approaches to help secondary care commissioners, professionals and managers (including patients and service users and their family or carers, visitors and staff) in hospitals and other acute, maternity or mental healthcare settings (including emergency care, planned specialist medical care or surgery, and maternity care provided in hospitals, outpatient clinics, community outreach and rural units, as well as intensive services in psychiatric units and secure hospitals).

There are **five components** of work associated with the guidance development that the CPHE has commissioned:

- 1. Smoking cessation in acute and maternity services: one review of effectiveness and one review of barriers and facilitators (Reviews 2 & 3)
- 2. Smoking cessation in mental health services: one review of effectiveness and one review of barriers and facilitators (Reviews 4 & 5)
- 3. Smokefree strategies and interventions in secondary care settings: one review of effectiveness and one review of barriers and facilitators (Reviews 6 & 7)
- 4. An economic analysis (Cost Effectiveness Review and Economic Model)
- 5. Review of effects of nicotine in secondary care (Review 1).

This systematic review is Review 6 for Component 3.

#### 1.1 Background and rationale

Awareness of the dangers of second hand smoke (SHS) exposure has been accumulating since the 1970s and it is now well established that SHS causes death and disease (IARC, 2004). Indeed in 2002, the World Health Organization declared that SHS was a human carcinogen (WHO, 2005).

For these reasons smokefree policies and legislation have now been introduced in a number of countries including the UK. The White Paper 'Choosing health: making healthier choices easier' (Department of Health 2004) set a requirement for the NHS to become smoke-free by the end of 2006.

In the UK, the implementation of national legislation varied slightly by country. The Health Act 2006¹ was passed on 16th July 2006 and required that all indoor and substantially enclosed outdoor workplaces and public places in England and Wales became smoke-free by 1st July 2007, specifically banning smoking tobacco. In March 2007, residential mental health settings were given a temporary one year exemption from the implementation date, thus were required to become smoke-free by 1st

¹ The Health Act 2006 (c.28). Online http://www.legislation.gov.uk/ukpga/2006/28/pdfs/ukpga 20060028 en.pdf

July 2008². In Northern Ireland, the Smoking (Northern Ireland) Order 2006³ was made on the 14th November 2006, and enacted as being against the law to smoke in enclosed and substantially enclosed workplaces and public places, and in certain vehicles from 30th April 2007. A temporary one year exemption for designated rooms in residential accommodation in mental health units (for patients 16 years and over) ceased to be in effect from 30th April 2008⁴. And in Scotland, the Smoking, Health and Social Care (Scotland) Act 2005⁵ was passed on 30th June 2005, and established that, from 26th March 2006, it was an offence to smoke in any wholly or substantially enclosed public space in Scotland. Under the Act, no-smoking premises in Scotland include hospitals, hospices, psychiatric hospitals, psychiatric units and health care premises, however exemptions were put in place on 26th February 2006 for designated rooms in adult care homes, adult hospices and designated rooms in psychiatric hospitals and psychiatric units⁶. (Information regarding the legislative context for other countries is provided in Appendix 1).

The application of smokefree legislation to mental health units in England was legally challenged by three patients in 2008 on the basis that the legislation was incompatible with the human rights of patients detained under Mental Health Act 1983⁷. It was argued that preventing detained mental health patients from smoking, particularly those patients detained on a long-term basis and in mental health units where it is not feasible to permit patients to smoke outdoors, was a breach of Article 8 of the European Convention on Human Rights, the right to respect for private and family life, as the mental health facility could be considered to be their home. A High Court ruling established that smoking is not a basic human right, and did not uphold the patients' challenge⁸.

Smokefree hospitals are a particularly important component of smokefree legislation because in addition to the links between SHS exposure and leading causes of death such as lung cancer and heart disease, evidence also exists of greater risk of preoperative and postoperative complications for smokers. These complications contribute to longer hospital stays and higher treatment costs (SCoTH, 2004). There is a significantly higher prevalence of smoking among people with mental health problems than among the general population (McNeill, 2001).

There is no legislative requirement for smokefree grounds in England and Wales, however many NHS secondary care settings have smokefree policies that apply to their grounds (as well as enclosed areas), although there have been problems with compliance and enforcement (Ratschen et al., 2009; Shipley and Allcock, 2008). Achieving smokefree environments in hospital buildings is challenging, as a number of studies have shown (Lawn and Pols, 2005; Kunyk et al., 2007). This is particularly the case for mental health facilities and for this reason not all psychiatric hospitals in the UK (most notably in Scotland) are smokefree. Variability also exists regarding the extent to which hospital grounds are covered by smokefree policies and the extent to which the introduction of smokefree is linked to services to stop smoking for patients and staff (Ratschen et al., 2009).

http://www.bailii.org/ew/cases/EWHC/Admin/2008/1096.html; R (N) v Secretary of State for Health; R (E) v Nottinghamshire Healthcare NHS Trust [2009] EWCA Civ 795. Online: http://www.bailii.org/ew/cases/EWCA/Civ/2009/795.html

² The Smoke-free (Exemptions and Vehicles) Regulations 2007. Statutory Instruments 2007 No. 765. Online: http://www.legislation.gov.uk/uksi/2007/765/pdfs/uksi/20070765 en.pdf

³ Smoking (Northern Ireland) Order 2006. Statutory Instruments 2006 No.2957 (NI 20). Online: <a href="http://www.dhsspsni.gov.uk/ifh-smoking-ni-order-2007.pdf">http://www.dhsspsni.gov.uk/ifh-smoking-ni-order-2007.pdf</a>

⁴ The Smoke-free (Exemptions, Vehicles, Penalties and Discounted Amounts) Regulations (Northern Ireland) 2007. Statutory Rules of Northern Ireland 2007 No. 138. Online:

http://www.dhsspsni.gov.uk/ifh-smoke-free- exemptions -vehicles -penalties-and-discounted-amounts -regulations-2008.doc

⁵ The Smoking, Health and Social Care (Scotland) Act 2005 (asp 13). Online: http://www.legislation.gov.uk/asp/2005/13/pdfs/asp 20050013 en.pdf

⁶ The Prohibition of Smoking in Certain Premises (Scotland) Regulations 2006. Scottish Statutory Instruments 2006 No.90. Online: <a href="http://www.legislation.gov.uk/ssi/2006/90/pdfs/ssi">http://www.legislation.gov.uk/ssi/2006/90/pdfs/ssi</a> 20060090 en.pdf

⁷ Mental Health Act 1983 (c.20). Online: <a href="http://www.legislation.gov.uk/ukpga/1983/20/pdfs/ukpga">http://www.legislation.gov.uk/ukpga/1983/20/pdfs/ukpga</a> 19830020 en.pdf

⁸ R (G) v Nottinghamshire Healthcare NHS Trust [2008] EWHC 1096 (Admin). Online:

Smokefree strategies and interventions in secondary care for ensuring compliance with smokefree legislation and local smokefree policies in secondary care settings include signage and enforcement in the grounds, staff residencies and inside hospitals; restrictions on staff smoking breaks; interventions that help people temporarily abstain from smoking whilst onsite; campaign and information materials to alert staff and service users of proposed and impending policy changes.

The aim of the study is to systematically review the effectiveness of smokefree strategies and interventions in secondary care settings (acute, maternity and mental health settings). Alongside a related systematic review of the barriers to and facilitators for implementing smokefree strategies and interventions in secondary care settings (acute, maternity and mental health settings) from the users' and the providers' perspectives, its purpose is to support the development by NICE of two separate pieces of complementary public health guidance: a) smoking cessation in secondary care: acute and maternity services, and b) smoking cessation in secondary care: mental health services. The reviews will provide the best available evidence on smokefree strategies and interventions in these settings.

#### 1.2 Review questions

**Question 1:** How effective are strategies and interventions for ensuring compliance with smokefree legislation and local smokefree policies in secondary care settings?

• **Subsidiary question:** How does the effectiveness vary for different population groups, health status or speciality care services?

**Question 2:** Are there any unintended consequences from adopting smokefree approaches in acute and maternity care settings?

**Question 3:** Are there any unintended consequences from adopting smokefree approaches in mental healthcare settings?

The following sections of the review report on the methodology (Section 2); the review findings, structured around the review questions (Section 3); and the Discussion (Section 4). Lists of the included and excluded papers follow this. Finally, the seven appendices are in a separate document.

#### 2. Methodology

The following methodological stages were conducted at the same time for Reviews 6 (Effectiveness) and 7 (Barriers and Facilitators): the search strategy, title and abstract screening, full text retrieval and full text screening stages. The process was then split for the subsequent stages of the two reviews, Review 6 being reported here.

#### 2.1 Search strategy

Sensitive search strategies were developed using a combination of controlled vocabulary and free-text terms, by an information specialist in conjunction with the research team and peer-reviewed by information specialists at NICE. The search strategy was initially developed in MEDLINE and was then adapted to meet the syntax and character restrictions of each database. Searches were run in February 2012. All the literature searches were conducted from 1990 onwards. Sample search strategies can be found in Appendix 2.

The following databases were searched:

AMED (Allied and Complementary Medicine)

ASSIA (Applied Social Science Index and Abstracts)

**British Nursing Index** 

CDC Smoking & Health Resource Library database

CINAHL (Cumulative Index of Nursing and Allied Health Literature)

Cochrane Central Register of Controlled Trials (includes the Cochrane Tobacco Addiction

Group Specialist Register)

Cochrane Database of Systematic Reviews (CDSR)

Conference Papers Index (years: 2008-2012)

Database of Abstracts of Reviews of Effectiveness (DARE; 'other reviews' in CDSR database)

Database of Promoting Health Effectiveness Reviews (EPPI Centre DoPHER)

**EMBASE** 

Health Evidence Canada

Health Technology Assessment (HTA) database in the CDSR database

**HMIC** 

International Bibliography of Social Sciences

Medline, including Medline in Process

**PsycINFO** 

Social Policy and Practice

Social Science Citation Index and Conference Proceedings Citation Index

Sociological Abstracts

Trials Register of Promoting Health Interventions (EPPI Centre TRoPHI)

**UK Clinical Research Network Portfolio Database** 

The following websites were also searched for research papers relevant to the review questions (see also, Appendix 4):

Action on Smoking and Health (ASH) http://www.ash.org.uk

Association for the Treatment of Tobacco Use and Dependence (ATTUD) www.attud.org

Canadian Council for Tobacco Control* <a href="http://www.cctc.ca/cctc/EN/tcrc/articles/tcarticle.2010-12-24.4349020582">http://www.cctc.ca/cctc/EN/tcrc/articles/tcarticle.2010-12-24.4349020582</a>

CDC tobacco control and prevention* <a href="http://www.cdc.gov/tobacco/">http://www.cdc.gov/tobacco/</a>

Current controlled trials www.controlled-trials.com

Globalink* <a href="http://www.globalink.org/">http://www.globalink.org/</a>

International Tobacco Control Policy Evaluation Project <a href="http://www.itcproject.org">http://www.itcproject.org</a>

International Union against Cancer <a href="http://www.uicc.org">http://www.uicc.org</a>

Joseph Rowntree Foundation http://www.jrf.org.uk/publications

National Institute on drug abuse- the science of drug abuse and addiction

http://www.nida.nih.gov/nidahome.html

NHS Centre for Smoking Cessation and Training <a href="http://www.ncsct.co.uk/">http://www.ncsct.co.uk/</a>

NHS Evidence <a href="https://www.evidence.nhs.uk/">https://www.evidence.nhs.uk/</a>

NICE http://www.nice.org.uk/

Public health observatories <a href="http://www.apho.org.uk/resource/advanced.aspx">http://www.apho.org.uk/resource/advanced.aspx</a>

Scottish Government <a href="http://www.scotland.gov.uk/topics/research">http://www.scotland.gov.uk/topics/research</a>

Smoke free <a href="http://smokefree.nhs.uk">http://smokefree.nhs.uk</a>

Society for Research on Nicotine and Tobacco http://www.srnt.org

Tobacco Harm Reduction <a href="http://www.tobaccoharmreduction.org/index.htm">http://www.tobaccoharmreduction.org/index.htm</a>

Tobacco Information Scotland* <a href="http://www.tobaccoinscotland.com/page.cfm?pageid=71">http://www.tobaccoinscotland.com/page.cfm?pageid=71</a>

Treat tobacco.net <a href="http://www.treatobacco.net/en/index.php">http://www.treatobacco.net/en/index.php</a>

UK Centre for Tobacco Control Studies <a href="http://www.ukctcs.org/ukctcs/index.aspx">http://www.ukctcs.org/ukctcs/index.aspx</a>

Welsh Government http://wales.gov.uk/

WHO Tobacco Free Initiative (TIF) <a href="http://www.who.int/tobacco/en">http://www.who.int/tobacco/en</a>

World Conference on Tobacco or Health abstracts from 2006, 2009, 2012 conferences*

http://2006.confex.com/uicc/wctoh/techprogram;

http://www.indianjcancer.com/article.asp?issn=0019-

 $\underline{509X; year=2010; volume=47; issue=5; spage=109; epage=210; aulast=\#Smokefree\%20 implementation\%}$ 

20and%20enforcement; http://wctoh2012.org

(*Searched in addition to those listed in Reviews 6 and 7's protocols.)

Electronic files of papers identified from Reviews 1, 2, 3, 4 and 5 that have potential relevance—supplied by those project teams— were also screened for eligibility. The bibliographies of other reviews identified by the search strategy were searched for further studies. As noted above, the World Conference on Tobacco or Health abstracts from the 2006, 2009 and 2012 conferences were searched online.

Studies were managed during the review using the EPPI-Centre's online review software EPPI-Reviewer version 4.0 (ER4) (Thomas et al., 2010). An initial de-duplication procedure was run using EndNote software before uploading the records to ER4.

### 2.2 Title and Abstract Screening

All records from the searches were uploaded into a database and duplicate records were removed. Where no abstract was available, a web search was first undertaken to locate one; if no abstract could be found, records were screened on title alone and full-text documents were retrieved where there was any doubt.

To trial the inclusion criteria, a pilot round of screening was conducted on a random selection of 30 document titles and abstracts. Piloting was conducted by three reviewers. A reconciliation meeting was then held to discuss disagreements and suggest changes to the inclusion criteria. An additional

three rounds of piloting, with random samples of 25, 25, and 113 records, respectively were conducted to further refine the criteria and achieve consensus. By the fourth round of piloting, a high level of agreement was achieved.

Following the pilot screening, 2,200 records (20%) were double screened. The agreement rate for double-screening was 98.3%, which was considered by the project team and NICE to be sufficiently high. As such, the remaining documents were split between the three reviewers who independently screened their allocated records. Of the double-screened items, any disagreements were resolved by a third reviewer. Throughout the entire process, the reviewers discussed difficult and ambiguous records to ensure consistency.

The final inclusion criteria for Reviews 6 and 7 are presented below (also see Appendix 3 for detailed guidance and definitions used for each criterion). The criteria were applied in a hierarchical manner.

- 1. The document must be published during or after 1990
- 2. The document must be published in English
- 3. The document must report on a piece of empirical research
- 4. The title and/or abstract must refer to smokefree strategies or interventions (including smoking bans, smoking reduction policies, or programs to reduce environmental tobacco smoke)
- 5. The study (or a component of it) must be conducted in a secondary care setting or with secondary care staff.
- 6. If the study is conducted in a community or private residence setting, it must explicitly refer to smokefree policies and be clearly relevant to secondary care workers or services in the title and/or abstract
- 7. The study design must involve a comparison (e.g. controlled trials, before-and-after) and/or views or process evaluation (e.g. interviews, surveys).

If the study met the above criteria and evaluated the effectiveness of an intervention, it was marked as relevant to Review 6. If the study met the above criteria and included evidence on barriers or facilitators (including knowledge, attitudes and beliefs) to using or implementing smokefree policy it was marked as relevant to Review 7.

After the title and abstract screening stage, full text documents were retrieved for the remaining records.

### 2.3 Full Text Screening

The retrieved full-text documents were all re-screened for relevance and applicability for inclusion in Review 6 and/or 7 on the basis of the detail available in the full-text article.

The full-text screening process was piloted using ten studies and refined using a further ten studies by four reviewers. Following this, the rest of the studies were divided between different pairings of the same four reviewers and all double-coded in batches. Early inter-rater consistency levels were below the agreed cut-off point, thus double-coding between different pairs maintained a more rigorous process. The reviewers met regularly to discuss uncertain inclusions for both Reviews 6 and 7, and disagreements were resolved by group discussion.

The final inclusion criteria for Review 6 (Effectiveness) are presented below (also see Appendix 5 for detailed guidance and definitions used for each criterion). The criteria were applied in a hierarchical manner and were the same as points 1 to 6, above, then:

- 7. The study must evaluate the effectiveness of one or more strategies or interventions to support compliance with or implementation of smokefree legislation or policies
- 8. The study design must involve a comparison (e.g. controlled trials, before-and-after studies or an interrupted time series)
- 9. Retrospective comparison studies which included self-report behaviour and/or perceptions of compliance post-implementation were excluded initially, as a less robust measure of effectiveness, but marked so they could be retrieved for Review 6 later if necessary.

The extent of evidence on the effectiveness of smokefree strategies was extremely limited, thus after consultation with the NICE Team, a re-screening of the studies marked as excluded on research design (including those marked as retrospective comparison studies) was conducted by the reviewers (also double-screened). The definition of smokefree was clarified and the following inclusion criteria were refined:

- The study must have a minimum of indoor smokefree in place, i.e. exclude studies with partial indoor bans (e.g. where smoking is permitted in a smoking room, area or cafeteria)
- As the UK has indoor smokefree legislation in place in secondary care settings at this timepoint, studies with indoor smokefree must mention at least one supporting strategy to be
  included. If the smokefree policy in the study extends to smokefree grounds and other
  areas, supporting strategies are not necessarily required for inclusion
- Point 7, above, was broadened to include studies on the effects of smokefree legislation or policies.

The documents that passed the inclusion criteria on the basis of full-text screening were included in Review 6. See Figure 2.1 for the flow of literature through the review stages.

#### 2.4 Data Extraction

Data were extracted into an evidence table using the template provided in the methods manual (NICE 2009). Included studies were shared among three reviewers, with the data extracted from the original paper by one reviewer and checked for accuracy by a second. Evidence tables for the included studies are presented in Appendix 7.

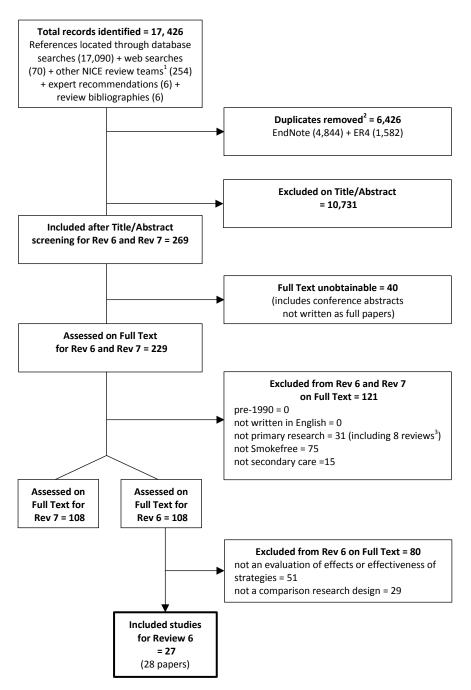


FIGURE 2.1: FLOW OF LITERATURE CHART

- 1. Teams conducting other reviews to inform guidance on smoking cessation in secondary care.
- 2. Including an initial de-duplication in EndNote before entering records into Eppi-Reviewer 4 (ER4).
- 3. Bibliographies' of the reviews were checked for additional relevant studies. Six new studies were identified for full text assessment (two of which were subsequently included in Review 7).

### 2.5 Quality Assessment

All the included full-text studies were rated for internal validity (whether the study's results were unbiased) and external validity (whether the study's findings were generalizable to the source population) using critical appraisal checklists provided in the methods manual (NICE 2009).

The quality assessment process was piloted with a pair of studies by four reviewers followed by discussions about completion. Each study was rated by one reviewer. Through the process of

synthesising the review findings the review team familiarised themselves with the details of all the included studies. Two members for the team then collaboratively considered, calibrated and finalised the scores, with disagreements resolved by a third reviewer.

Each item on the checklist was coded using the following ratings:

- ++ for that aspect, the study has been designed/conducted in such a way as to minimise the risk of bias
- the answer is not clear from the way the study is reported, or that the study may not have addressed all potential sources of bias for that aspect
- for those aspects of the study design in which significant sources of bias may persist

NR not reported

NA not applicable

For checklist items assessing applicability to the UK, studies were rated as applicable to the current UK setting in the quality appraisal checklist in the following way:

From the UK and published 2000 onwards (++)

From the UK and published pre-2000, non-UK but a high income economy country (+) From outside the UK and a high income economy country but with a contrasting or country-specific setting (-)

The full critical appraisal checklists and the score for each checklist item for each study are given in Appendix 6. An overall quality grading score was assigned using the following ratings for internal validity and external validity:

- ++ All or most of the checklist criteria have been fulfilled, where they have not been fulfilled the conclusions are very unlikely to alter.
- + Some of the checklist criteria have been fulfilled, where they have not been fulfilled, or not adequately described, the conclusions are unlikely to alter.
- Few or no checklist criteria have been fulfilled and the conclusions are likely or very likely to alter.

Both the internal and external validity scores are reported in the evidence tables and the internal validity score as part of each study's citation.

### 2.6 Synthesis Methods

Twenty-seven studies, published in English since 1990, were included in Review 6 to answer the review questions on the effectiveness of smokefree strategies and interventions in secondary care settings and any other consequences from their adoption in mental healthcare or acute and maternity healthcare settings.

#### Sample Characteristics

Thirteen studies were published between 1990 and 2000, 12 from the USA and one in 1996 from Australia (two from 1990, one from 1991, one from 1992, one from 1993, one from 1994, one from 1995, four from 1996, one from 1997 and one from 2000). Fourteen included studies were published in the last 12 years, the four most recent in 2010 (one from 2002, one from 2004, one from 2005, one from 2006, one from 2007, four from 2008, one from 2009 and four from 2010).

Twenty-six of the studies were published in academic or practitioner journals and one is an unpublished report (Kvern 2006 -).

Countries: Two of the included studies were from the UK, both in England (Cormac 2010 +, Shetty 2010 +), and a further four were from Europe, two from Spain (Fernandez 2008 +, Martinez 2008 +), and one from France (Vorspan 2009 +) and Switzerland (Etter 2008 +). The majority of included studies were conducted in the USA (Daughton 1992 -, Erwin 1991 +, Gadomski 2010 +, Haller 1996 +, Hempel 2010+, Hudzinski 1990+, Joseph 1993 +, Kempf 1996 +, Matthews 2005 -, Patten 1995 +, Quinn 2000 -, Rauter 1997 +, Rees 2008 +, Ripley-Moffitt 2010 +, Sterling 1994 -, Stillman 1990 +, Velasco 1996 -, Wheeler 2007 -); and there was one study from Canada (Kvern 2006 -), one from Australia (Nagle 1996 +) and one from Israel (Donchin 2004 +).

**Study design:** One of the included studies was a randomised controlled trial (Kempf 1996 +). The rest of the included studies were quantitative observational studies, only one had a concurrent control group in the study (Nagle 1996 +). Fernandez 2008 [+] was a before and after measurement of air vapour-phase nicotine; eleven were before and after studies with different samples at follow-up (Cormac 2010 +, Donchin 2004 +, Etter 2008 +, Haller 1996 +, Joseph 1993 +, Kvern 2006 -, Matthews 2005 -, Nagle 1996 +, Patten 1995 +, Rees 2008 +, Wheeler 2007 -); and seven studies were before and after studies with the same samples at follow-up (Daughton 1992 -, Erwin 1991 +, Hempel 2002+, Hudzinski 1990 +, Quinn 2000 -, Shetty 2010 +, Vorspan 2009 +). One before and after study (Gadomski 2010 +) used the same staff sample and a different patient sample before and after). Four were cohort studies ((Rauter 1997 +, Sterling 1994 -, Stillman 1990 +, Velasco 1996 -) and two were interrupted time series (Martinez 2008 +, Ripley-Moffitt 2010 +).

**Secondary healthcare setting:** Sixteen of the studies were conducted in a mental healthcare setting (Cormac 2010 +, Erwin 1991 +, Etter 2008 +, Haller 1996 +, Hempel 2010 +, Joseph 1993 +, Kempf 1996 +, Matthews 2005 -, Patten 1995 +, Quinn 2000 -, Rauter 1997 +, Rees 2008 +, Shetty 2010 +, Sterling 1994 -, Velasco 1996 -, Vorspan 2009 +). These studies were from four countries (France, Switzerland, UK and USA) and were published from 1991 to 2010, the early evidence all being from the USA and those from 2008 onwards from the other countries also.

Eleven studies were conduced in an acute and/or maternity healthcare setting (Daughton 1992 -, Donchin 2004 +, Fernandez 2008 +, Gadomski 2010 +, Hudzinski 1990 +, Kvern 2006 -, Martinez 2008 +, Nagle 1996 +, Ripley-Moffitt 2010 +, Stillman 1990 +, Wheeler 2007 -). These studies were from five different countries (Australia, Canada, Israel, Spain and USA) and were published from 1990 to 2010.

Patient population: Of the n=16 studies conducted in a mental healthcare setting, n=15 studies were at conducted at a facility for inpatients. Only one study (Sterling 1994 -) was for an outpatient program, and reports patient outcomes. Of the n=11 studies conducted in an acute or maternity secondary care setting, five studies report on patient outcomes. Nagle 1996 [+] and Donchin 2004 [+] report findings for all hospital users – staff, patients and visitors – without distinguishing between inpatients and outpatients. Studies by Gadmomski 2010 [+] and Kvern 2006 [-] report on findings for inpatients and Wheeler 2007 [-] reports bed occupancy rates, thus relevant to inpatients. The review's evidence statements refer to the evidence for inpatients and outpatients from these studies.

**Type of ban:** Thirteen of the studies were in secondary care settings that were implementing smokefree grounds, seven of these in a mental healthcare setting (Cormac 2010 +, Haller 1996 +, Hempel 2010, Kempf 1996 +, Patten 1995 +, Quinn 2000 -, Shetty 2010 +) and six of these in an acute and/or maternity healthcare setting (Gadomski 2010 +, Hudzinski 1990 +, Kvern 2006 -, Nagle 1996 +, Ripley-Moffitt 2010 +, Wheeler 2007 -). The other 14 studies were in settings that were implementing smokefree buildings policies or indoor smokefree legislation; the same level as the current smokefree legislative requirements of the UK.

### **Quality Scores**

Twenty studies were rated as '+' for overall internal validity and seven studies were rated as '-' for overall internal validity. Nineteen studies were rated as '+' for external validity, four studies were rated as '-' and four studies were rated as '++' for external validity. See Appendix 6 for the quality scores for each study.

### Narrative Synthesis

A narrative synthesis approach was adopted:

- Studies were first grouped according to their outcome measure for assessing compliance (to answer Research Question 1) and their outcome measures for assessing other consequences according to their secondary healthcare setting (to answer Research Questions 2 and 3).
- The key features of each study were described individually.
- Notable similarities and differences in methods or results across studies were described and interpreted.
- Evidence statements were devised.

### Strength of Evidence

The strength of evidence rating for studies grouped together for an evidence statement was applied in the following way:

**Weak evidence** – a single study (- or +); two studies (-- or - +); three studies (- - - or - - +) with the same direction of effect, or no change in effect.

**Moderate evidence** – two studies (+ +); three studies (+ + -, + + +); four studies (- - + +) or better) with the same direction of effect, or no change in effect.

**Inconsistent evidence** – where two or more studies do not agree

#### 2.7 Definitions & Outcomes Measured

**Smokefree:** the review uses the World Health Organization's FTCT definition of smokefree as "air that is 100% smoke free. This definition includes, but is not limited to, air in which tobacco smoke cannot be seen, smelled, sensed or measured" (FTCT 2008).

### Indoor and/or Outdoor Smokefree terms used:

- Indoor policies includes smokefree buildings, and vehicles where mentioned; "hospital smoking ban" was coded as an indoor policy.
- Outdoor policies includes "smokefree grounds" and "smokefree campus". If is unclear from the use of 'campus' whether it covers indoor and outdoor, an assumption has been that 'campus' refers to both.
- Local policy an indication is given for who instigated the policy e.g. hospital board, local health authority. Where this is unclear, 'hospital' is used.
- National or state legislation for smokefree (indoor in all cases).

Table 2.1 Characteristics of smoke-free in studies in mental health settings and Table 2.2 Characteristics of smoke-free in studies in acute and maternity settings provided a summary for each study of the type of ban, its implementation stage (the most recent stage addressed in the study),

when it was assessed, the legislation, policy or other impetus for introducing smokefree in secondary care setting, and detail of the supporting strategies mentioned in the paper.

**Settings:** Throughout the report acute and maternity (non-mental health) secondary care settings are referred to as **Acute and Maternity Settings**; those in mental health secondary care settings are referred to as **Mental Health Settings**. It should be noted that some Acute and Maternity Settings may also include mental health services or wards, although this was not reported in the studies. For the purposes of the review they are referred to as Acute and Maternity Settings. Finally, no studies were identified that were set in a maternity setting.

In addition to the list of included outcomes below, tables are included at the beginning of each of the 3 findings sub-sections to summarise the outcome measures used in each study (Tables 3.1, 3.2 and 3.3).

Compliance Outcome Measures: Outcome measures for compliance with the smokefree policy or legislation in place in the secondary healthcare setting were not restricted at the screening stage and have all been included in the synthesis. Objective measures of compliance included: measures of atmospheric nicotine vapour as a proxy for environmental tobacco smoke; hospital records relating to incidences of patients' possession of smoking-related contraband, patients' violations of smokefree or fire incidents due to negligent smoking. Observation checklists to count smokers violating the smokefree policy, recorded security incidents and counts of cigarette butts were included as less objective compliance measures. Subjective measures of compliance included: self-reported compliance, observations of other people's compliance, self-reported challenges to smokefree violators, and perceived or actual exposure to environmental tobacco smoke.

Unintended Consequences Outcome Measures: 'Unintended consequences' have been interpreted in the review as 'other consequences'. Relevant outcomes, adverse or beneficial, were not restricted at the screening stage and have all been included in the synthesis. Measures of other outcomes in acute and maternity settings included: other consequences for patients such as smoking and cessation behaviours, use of cessation pharmacotherapies, signing out of hospital against medical advice, use of and attendance at acute hospitals; and other consequences for staff such as smoking and cessation behaviours, use of cessation pharmacotherapies; decrease work productivity, employee resignations, terminations and hires. Measures of other outcomes in mental healthcare settings included: other consequences for patients such as smoking and cessation behaviours, use of cessation pharmacotherapies, violent incidents/aggression, seclusion and restraint, medication changes, acuity levels, seizure rates, complaint investigations; and other consequences for staff such as absenteeism from work.

Table 2.1: Characteristics of smoke-free in st	udies in mental health settings		
<ul> <li>Title</li> <li>Study design</li> <li>Acute and/or Maternity Setting</li> <li>Type of ban</li> <li>Implementation stage (the most recent stage addressed in the study)</li> <li>When assessed</li> </ul>	Legislation, policy or other impetus (As reported in the paper. If national legislation or a national or local policy is not cited in the article, other statements from the study are provided. All papers typically report the health risks to smokers and those around them in their introduction or literature review.)	Supporting strategies/ interventions	Sample size & characteristics
Studies with Smokefree Grounds			
Rempf 1996 [USA +] Randomised controlled trial  The New Jersey Substance Abuse Treatment Campus, a 350 bed residential substance abuse treatment facility which incorporates a central intake unit and around the clock medical services.  Intervention campus (18 month therapeutic community model): Smokefree building(s) Smokefree doorways/entrances Smokefree grounds  Control campus (6 month chemical dependency model): Smokefree building(s) Designated outdoor areas for smoking  Smokefree in place: (implementation date not reported)  After implementation – multiple time points:	"A primary goal and responsibility of the treatment community is to give patients the opportunity to recover from all their addictions, including nicotine addiction." [p.2]	Cessation support Medical support for nicotine addiction available to all residents if nicotine abstinence is part of the addiction treatment plan	Total sample n=155 adolescents (figure cannot be broken down by random allocation to intervention or control)  Sample characteristics: Age range 13-17 years, average 15.7 years; 82% male; 40% African-American, 32% Hispanic; 28% Caucasian; average highest school grade completed 8th; 41% have health insurance; 80% have an arrest record (other than traffic offences); 85% (n=132) smoke cigarettes, of these 25% smoke 1-5 cigs/day, 36% smoke a half pack (6-15 cigs)/day; 39% smoke a pack or more (16-35 cigs)/day; Drug of preference: 63% marijuana/hashish, 17% heroin/cocaine, 13% alcohol, 7% other.

Review 6: Effectiveness of smokefree strategies in secondary care settings

Hempel 2002 [USA +]	"As a mandate from the superintendent	Pharmacotherapies/NRT	Total sample
Uncontrolled before-and-after study (with	of the North Texas State Hospital, all	Other strategies:	140 patients
same sample after intervention)	nicotine products were banned from both	Patient education about potential	,
,	of its campuses, effective December 1,	symptoms of withdrawal.	Sample characteristics: 86% male,
A maximum security forensic campus (Vernon	1998." [p.509]	Any tobacco product found on	14% female
Campus) of the North Texas State Hospital		patients would be considered	50% Black, 31% White, 16%
		contraband, seized and appropriate	Hispanic, 2% Asian.
Smokefree building(s)		actions taken against the individual.	Aged 19- 75 years (mean 39
Smokefree "other description":		-	years).
States "on hospital property"			Almost all suffered from a disorder
			that resulted in psychosis at some
Smokefree in place: Implemented 1st Dec 98			time prior to or during their
			hospitalization: most common
Before implementation – single time point: 4			diagnosis was schizophrenia,
weeks prior to implementation			paranoid type; remaining
After implementation – single time point: 4			diagnosed with another form of
weeks post implementation			schizophrenia, schizoaffective
			disorder, bipolar disorder, delusion
			disorders or major depression.
			Four groups: (i) non-smoker
			(n=30), (ii) light (n=30), 1-9
			cigs/day, (iii) moderate (n=34), 10-
			18 cigs/day, (iv) heavy (n=46), ≥19
			cigs/day. Smokers consumed
			mean 14 cigs/day, usually filtered.
Quinn 2000 [USA -]	"To provide patients at Wichita Falls State	Written policy(ies)	Total sample
Uncontrolled before-and-after study (with	Hospital the opportunity to be free of	Cessation support	Nov 98: average daily census
same sample after intervention)	tobacco use, the facility implemented a	Patient education about smoking and	n=190; admissions n=68
	tobacco-free policy" [p.451]	tobacco addiction recovery.	Jan 99: average daily census
Wichita Falls State Hospital		Pharmacotherapies/NRT	n=188; admissions n=73
Conclusion lathous description!			Samuela abaya etapiatian Con-liin-
Smokefree "other description":			Sample characteristics: Smoking
"Tobacco could not be used on any part of the			status not reported; aged 18-65
hospital campus" (applied to patients, staff and			years; both acute and newly
visitors)			admitted psychiatrically ill

Review 6: Effectiveness of smokefree strategies in	n secondary care settings
·	

Smokefree in place: <i>Implemented</i> 1 st <i>Dec</i> 98	T Secondary care security		patients; 98% patients admitted on an involuntary basis.
Before implementation – single time point: <i>Nov</i> 98			
After implementation – single time point: <i>Jan 99</i>	"The Health Act 2006 introduced	Dostova/signogo	Tatal as manla
Shetty 2010 [UK +] Uncontrolled before-and-after study (with	legislation that prohibited smoking in all	Posters/signage	Total sample n=56
same sample after intervention)	enclosed public areas and workplaces. In-	Cessation support In-patients groups and individual	N=30
same sample after intervention)	patient mental health units in England and	sessions	Sample characteristics:
NHS 60-bed medium secure unit that admits	Wales were obliged to ensure that wards	Pharmacotherapies/NRT	All adult males with primary
adult men with primary diagnoses of mental	and communal areas became smoke-free,	Closure of smoking rooms	diagnoses of mental illness.
illness. In-patients are distributed between 3	and from 1 July 2008 the legislation	Staff training	89% patients smoked; mean 21
wards (assessment, continuing care and	covered any enclosed or substantially	Other strategies:	(range 5-50) cigarettes/patient;
rehabilitation) according to levels of risk.	enclosed part of a mental health unit	Engagement with patients: individual	average daily cigarette
The state of the s	Nottinghamshire Healthcare National	& group discussions, patient	consumption in Ward 1
Smokefree building(s)	Health Service (NHS) Trust introduced a	advocates. A physical and procedural	(assessment) n=19 cigs/day, in
Smokefree grounds	smoke-free policy in March 2007	security infrastructure already	Ward 2 (continuing care) n=23
Smokefree "other description": All in-patients in	prohibiting the use of tobacco products	adapted to the prevention of illicit	cigs/day, in Ward 3
medium secure units were required to abstain	within the buildings and grounds of all	substance use.	(rehabilitation) n=22 cigs/day
from tobacco (unenforceable for small number with unescorted community leave)	Trust premises" [p.287]		
Ban exclusions: If the clinical team agreed there			
was a clinical reason not to enforce abstinence			
(in practice, none) or for the small number of			
patients who had unescorted community leave.			
patients who had anescorted community leave.			
Smokefree in place: Implemented Mar 07			
Before implementation – single time point: 3			
months pre-ban			
After implementation – multiple time points: 3			
months post-ban, 12 months post-ban			
Cormac 2010 [UK +]	"The Health Act 2006 required that all	Cessation support	Total sample

Review 6: Effectiveness of	smokefree	strategies in	secondary	care settings

	ii secondary care securigs		,
Uncontrolled before-and-after study (with	indoor and substantially enclosed outdoor	Pharmacotherapies/NRT	Patients n=175 (pre-ban) n=115
different sample after intervention)	workplaces and public places in England	Staff training	(post-ban); Staff n=1038 (pre-ban)
Pre- and post-ban responses not linked but most	and Wales became smoke-free by 1 July	Other strategies:	n=670 (post-ban)
sample the same (n=298 patients for study	2007. Residential mental health settings	Information provision (no further	
duration)	were given a temporary exemption for 1	details)	Sample characteristics: Patients
	year only." [p.413]	Surrender of smoking materials (in-	pre-ban (89% male, 70% smokers
A high secure, long-stay psychiatric hospital for		patients)	pre-ban) Patients post-ban (85%
patients with complex mental health disorders		On the weekend of policy	male, 87% smokers pre-ban); Staff
who are a grave and immediate danger to the		introduction, all wards were fully	pre-ban (46% male, 23% smokers
public or themselves (the majority have		staffed and additional activities were	pre-ban, 61% nursing staff) Staff
committed serious offences)		provided as a distraction.	post-ban (38% male, 22% smokers
			pre-ban, 54% nursing staff)
Smokefree building(s)			
Smokefree grounds			
Smokefree in place: Implemented 31 Mar 07			
Before implementation – multiple time points:			
Dec 06, Mar 07			
After implementation – multiple time points:			
Apr 07, Jul 07			
Haller 1996 [USA +]	"In 1992, the <b>Joint Commission on</b>	Pharmacotherapies/NRT	Total sample
Uncontrolled before-and-after study (with	Accreditation of Healthcare Organizations	Prescriptions for patients	Patients: n=27 (pre-ban), n=26 (1
different sample after intervention)	mandated that hospitals must be smoke-	Other strategies:	month post-ban), n=30 (2 months
	free." [p.329]	Staff education to recognize and	post-ban), n=36 (3 months post-
A 16-bed locked inpatient unit in San Francisco,		treat nicotine withdrawal	ban), n=43 (4 months post-ban)
CA, with a 2-week mean length of stay.		symptoms/cigarette cravings; written	(n=135 total post-ban)
		information for patients (use of	
Smokefree building(s)		nicotine gum and how to manage	Sample characteristics:
Smokefree grounds		cravings)	Schizophrenia 19% (pre-ban) 32%
			(post-ban), Mood disorder 48%
Smokefree in place: (Implementation date not			(pre-) 28% (post-), Other (pre-)
reported, early 1990s)			33% (post-) 40%; 83% of the
			patients discharged over the 5
Before implementation – single time point:			months of the study were civilly

Review 6: Effectiveness	of smokefree	strategies in	secondary	care settings

Review 6: Effectiveness of smokerree strategies i	Ti secondary care settings	T	<u> </u>
Chart data 1 month pre-ban			committed; Current smoker: Yes
After implementation – multiple time points:			41% (pre-) 53% (post-), No 59%
Chart data 1, 2, 3 and 4 months post-ban			(pre-) 47% (post-); Mean age 44
			years (pre-) 42 years (post-); Male
			41% (pre-) 57% (post-); White 63%
			(pre-) 71% (post-), Non-white 37%
			(pre-) 29% (post-). No statistically
			significant differences in
			demographic and clinical features
			between pre- and post-ban
			sample.
Patten 1995 [USA +]	"The Joint Commission on Accreditation	Implementation committee	Total sample
Uncontrolled before-and-after study (with	of Healthcare Organizations accreditation	Cessation support	Patients: n=184 (pre-ban), n=178
different sample after intervention)	standards In 1987 Mayo Medical Center	Patients' weekly support group led by	(post-ban)
	initiated a smoke-free policy the	Nicotine Dependence Center	
A 28-bed locked adult inpatient psychiatric unit	psychiatric units were initially excluded	Pharmacotherapies/NRT	Sample characteristics: Smoker
in Saint Marys Hospital, Rochester, Minnesota	from complete adherence." [p.372]	Nicotine gum (patients)	43.3% (pre-ban) 33.3% (post-ban);
		Other strategies:	Mean years of smoking (smokers
Smokefree building(s)		Staff education sessions on the	only) 16.2 (SD=11.0) (pre-ban)
Smokefree grounds		treatment of nicotine dependence;	16.9 (SD=12.6) (post-ban) Range
		written information for patients	1-55 years (pre-ban) 1-64 years
Ban exclusions: Patients with off-unit privileges,			(post-ban); Cigarettes per day
at an appropriate level, were granted brief			(smokers only) mean 27.1
passes to leave the building unaccompanied to			(SD=17.8) (pre-ban) 28.7
smoke ("very few patients")			(SD=28.7) (post-ban) Range 5-100
			(pre-ban) 5-170 (post-ban); Mean
Smokefree in place: <i>Implemented</i> 1 st Jan 91			age 39.3 (SD=16.2) years (pre-ban)
			39.3 (SD=18.6) years (post-ban)
Before implementation – single time point:			Range 11-82 years (pre-ban) 14-83
Records data 3 months pre-implementation			years (post-ban); Male 40.8% (pre-
After implementation – single time point: Rev 6:			ban) 48.3% (post-ban); Diagnosis:
Records data 3 months post-implementation			Mood disorders 32% (pre-ban)
			35% (post-ban); Adjustment
			disorders 19% (pre-ban) 19%
			(post-ban); Psychotic disorders not

Review 6: Effectiveness of smokefree strategies in	n secondary care settings		
J			elsewhere classified 11% (pre-ban) 16% (post-ban); Schizophrenia 11% (pre-ban) 6% (post-ban); Psychoactive substance use disorders 7% (pre-ban) 8% (post-ban); (see Evidence Table for list of disorders occurring ≤4%). No statistically significant differences between the pre-ban and post-ban samples.
Studies with Smokefree Indoors Only			
Erwin 1991 [USA -] Uncontrolled before-and-after study (with same sample after intervention)  A VA (US Dept. of Veterans Affairs) hospital in an urban centre in Illinois. Two 21-bed acute care psychiatric wards for veterans with diagnose including schizophrenia, depression and post-traumatic stress disorder  Smokefree "other description": Smokefree acute psychiatric wards (presume from the paper's introduction, the rest of hospital is smokefree)  Smokefree in place: Implemented 1 st Mar 90 (announced 2 months earlier)  Before implementation — single time point: No date reported After implementation — multiple time points: 1 week following implementation and 4 weeks following implementation	"In December 1988, officials of the VA announced the goal of establishing smoke-free acute care sections by mid-1989. Patients excluded from this original proclamation included those hospitalized on psychiatric wards The Department of Psychiatry responded to the intentions of VA officials by following through with the proposal of establishing smoke-free environments for veteran patients" [p.12-3]	Cessation support Nursing interventions included "Encouraged patients to participate in smoking cessation groups" Other strategies: Interventions by nursing staff that address patients with the urge to smoke on the psychiatric ward (e.g. encouraging activities that foster energy replenishment/use; promoting physical benefits of not smoking and preventing harm; individualising care (p.r.n. medications, time outs); involving significant others in care).	Total sample n=29 nursing staff  Sample characteristics: 66% (n=19) registered nurses, 17% (n=5) licensed practical nurses, 17% (n=5) nurses aides
Vorspan 2009 [France +]	"Psychiatric facilities were included in the	Pharmacotherapies/NRT	Total sample

Review 6: Effectiveness	of smokefree	strategies in	secondary	care settings
nerien of Effectiveness	or sillowerree	July a control	occomaa, ,	car c sectings

Uncontrolled before-and-after study (with same sample after intervention)	general smoking ban in public places that occurred in France, in 2007." [p.529]	For inpatients experiencing withdrawal symptoms (patches 10-	n=42 staff
Psychiatry department of Fernand Widal hospital, in Paris		40mg/day, inhalators and ad libitum gum); therapies available for staff willing to quit	Sample characteristics: 76%  women; mean age 37 (SD=10)  years; location in hospital 62%  ground floor, 38% 1st floor, 100%
Smokefree building(s)		Closure of smoking rooms Indoor smoking areas were closed Other strategies:	ground floor, 38% 1st floor; 100% non-smokers, 100% smokerlyser CO measures <5ppm, n=2 lived
Smokefree in place: <i>Implemented</i> 1 st Feb 07		Patients evaluated for outdoor smoking breaks, ranging from none,	with smoker.
Before implementation – single time point: 1 month pre-ban (Jan 07)		limited and accompanied by a nurse, to unlimited.	
After implementation – single time point: 1		to animinted.	
month post-ban (Mar 07)			
Etter 2008 [Switzerland +]	"The hospital administration decided that	Posters/signage	Total sample
Uncontrolled before-and-after study (with	smoking would be banned everywhere	Cessation support	2003 (no ban) n=106 (n=49
different sample after intervention)	inside hospital buildings beginning January	Pharmacotherapies/NRT	patients, n=57 staff), 2006 (total
(The staff sample consisted of largely the same	2006. The smoking rooms were then	NRT free for patients, not for staff.	ban) n=134 (n=77 patients, n=57
people who answered successive surveys,	removed. Smoking continued to be	Closure of smoking rooms	staff)
although results not linked)	allowed outdoors, and patients (except those in locked rooms) and staff were	Staff training	Sample characteristics: <i>Patients</i>
Two in-patient, adult units of the Psychiatry	allowed to leave the unit to smoke		2003 (no ban) 91.8% Ever smoked
Department of the Geneva University Hospitals:	outdoors." [p.573]		100+ cigarettes, Daily smokers
an admission and short-stay unit (16 beds,	ο ατασοίο. [β.ο/ο]		73.5%, Occasional (non-daily)
mean duration of stays=17 days, median=7			smokers 6.1%, Former smokers
days) and a medium-stay unit (16 beds, mean			12.2%, Never smokers 8.2%; mean
duration of stays=37 days, median=15 days).			age 39.9 years; 59.2% men.
advation of stays or adys, median 15 adys).			Patients 2006 (total ban) 81.6%
Smokefree building(s): Patients (except those in			Ever smoked 100+ cigarettes,
locked rooms) and staff were allowed to leave			Daily smokers 65.8%, Occasional
the unit to smoke outside			(non-daily) smokers 2.6%, Former
			smokers 15.8%, Never smokers
Smokefree in place: Implemented in Jan 06			15.8%; mean age 41.0 years;
p i i i i i i i i i i i i i i i i i i i			60.0% men.
Before implementation – multiple time points:			

Review 6: Effectiveness of smokefree strategies in secondary care settings

Review 6: Effectiveness of smokefree strategies i	ii secondary care securigs		
Oct 03 (pre ban), Apr 04 (2 months post-partial			Staff 2003 (no ban) 64.9% Ever
ban), Dec 05 (20 months post-partial ban/pre-			smoked 100+ cigarettes, Daily
total ban)			smokers 26.3%, Occasional (non-
After implementation – single time point: <i>Mar</i> -			daily) smokers 7.0%, Former
May 06 (3-5 months post-total ban)			smokers 22.8%, Never smokers
			43.9%; mean age 38.8 years;
			35.1% men. Staff 2006 (total ban)
			57.9% Ever smoked 100+
			cigarettes, Daily smokers 26.3%,
			Occasional (non-daily) smokers
			7.0%, Former smokers 22.8%,
			Never smokers 43.9%; mean age
			40.7 years; 37.5% men.
Joseph 1993 [USA +]	"In June 1988, the Minneapolis Veterans	Other strategies:	Total sample
	Affairs Medical Center (MVAMC) Drug	Patients informed of policy and	All patients n=314, Respondents
Cohort study	Dependency Treatment Program (DDTP)	cessation programme prior to	n=197
	implemented a smoke-free policy on the	admission. They were required to	
The Minnesota Veterans Affairs Medical Centre	inpatient unit. Simultaneously, the	agree in writing to nicotine	Sample characteristics
Drug Dependency Treatment Programme	program began to include treatment for	abstinence during treatment and	(respondents): 100% male
	nicotine addiction along with other	asked to abstain from smoking even	patients; 18-65 years, mean 39.9
Smokefree building(s)	substances." [p.636]	when off-site.	years; mean length of stay 22.4
			days; 79% smoker on admission;
Smokefree in place: <i>Implemented in Jun 88</i>			81% high school graduate; 45%
			divorced/separated; 61%
Before implementation – single time point: 1 st			unemployed on admission; 49% no
Jan 88 – 19 th May 88			medical conditions, 12%
After implementation – single time point: 19 th			cardiovascular disease, 7% lung
Jul 88 – 31 st Dec 88			disease, 11% liver disease, 20%
			psychiatric disease.
Matthews 2005 [USA -]	"The Joint Commission of Healthcare	Cessation support	Total sample
Uncontrolled before-and-after study (with	Organizations (JCAHO) (2005) has	Patients - education about nicotine	Patients n=420 admissions (pre-
different sample after intervention)	mandated that hospitals develop and	addiction and withdrawal	ban) n=428 admissions (post-ban);
	implement policies to prohibit smoking but	Pharmacotherapies/NRT	Nursing staff n=14 (pre-ban) n=13
An 18-bed acute crisis stabilization unit where	allows hospitals to permit patients'	Patients - given nicotine gum (up to	(post-ban)
all male patients are first admitted, for up to 3	smoking only in areas designated separate	12 mg per day was typically	

Review 6: Effectiveness of	smokefree	strategies in	secondary	care settings

Review 6: Effectiveness of smokerree strategies i	ii secondary care securigs		
days, by which time patients are either	from care, treatment, and service We	prescribed) or patches (offered in 7	Sample characteristics: Patients:
discharged or referred to the male acute	implemented the ban because of our	mg, 14 mg, or 21 mg strengths	100% males; a statistically
treatment unit. The unit is within Dorothea Dix	frustration with having to schedule	(depending on the number of	significant difference in diagnostic
State Psychiatric Hospital, which provides care	assessments and therapeutic activities	cigarettes the patients had reported	composition of the patient groups
to people in the south central region of North	around patients' smoking breaks. In	smoking prior to admission)) to ease	before and after implementation.
Carolina. Approx. 3,000 patients (1,800 men,	addition, there were seemingly endless	withdrawal symptoms.	
1,200 women) are admitted to adult psychiatry	discussions (usually initiated by patients)		
service per year (approx. 95% involuntarily).	about how many smoking breaks should be		
	offered, how long they should last, and		
Smokefree "other description": Described as	how many cigarettes they could have."		
"smoking ban"	[p.34]		
Smokefree in place: <i>Implemented 21st Oct 02</i>			
Before implementation – single time point:			
Clinical data 3 months pre-ban; other data not			
reported			
After implementation – single time point:			
Clinical data 3 months post-ban; other data not			
reported			
Rees 2008 [USA +]	"In August of 2000, Louisiana State	Other strategies:	Total sample
Uncontrolled before-and-after study (with	University Medical Center, Lafayette	Patients informed of smoking ban	n=516 patients (pre-ban), n=561
different sample after intervention)	(UMC) prohibited smoking, but made an	policy as part of their admission	patients (post-ban)
	exception for its inpatient acute medical	screening process	
The 13-bed First-Step Unit at Louisiana State	detoxification facility observations such		Sample characteristics:
University Medical centre is a publically funded	as these [tobacco-related mortality rates]		Mean age 36.7 years (SEM=0.41)
inpatient substance abuse detoxification unit.	were influential in the decision of the First		(pre-ban) 35.7 years (SEM=0.41)
	Step Unit to discontinue all patient smoke		(post-ban); 69.6% males (pre-)
Smokefree "other description": Ban on tobacco	breaks and ban tobacco". [p.343]		73.6% males (post-); 72.7%
and discontinuation of patient smoke breaks.			European Americans (pre-) 76.5%
			European Americans (post-).
Smokefree in place: Apr 01			
Defere implementation single time resists 12			
Before implementation – single time point: 12			
months pre-ban			

Review 6: Effectiveness of smokefree strategies in secondary care settings

After implementation – single time point: 12			
months post-ban Rauter 1997 [USA +]	"In response to enlightened state	Cessation supportSessions from the	Total sample
Cohort study	legislative deliberations and concerns for a healthy patient environment the	New Hampshire Lung Association and workshops using hypnosis to quit	Pre-ban period 1: average daily census n=126; average admissions
New Hampshire Hospital. Public inpatient psychiatric hospital, state of New Hampshire consisting of an acute psychiatric service (APS) with a 145 bed capacity, an adolescent program, and a psychiatric nursing home. APS has approx. 850 admissions annually.	hospital administration implemented a strict smoking policy." [p.36]	smoking were offered to employees; 10 % signed up. Patients wishing to participate in smoking reduction workshops were urged to do so.	n=67; pre-ban period 2: average daily census n=129; average admissions n=56; post-ban period 1: average daily census n=129; average admissions n=55.
Smokefree building(s) Other: Designated open-air smoking areas established outside the buildings			Sample characteristics: Patients typically admitted on an involuntary basis with an age range from 18-65 years. A small percentage remains hospitalised
Smokefree in place: <i>All units smokefree 1st Jan</i> 91			for ≥6 months.
Before implementation — multiple time points: Two pre- implementation baseline measures: Oct 89-Mar 90 (for 6m, starting 15m pre-) and Oct 90-Dec 90 (for 3m pre-)			
After implementation – multiple time points: Two post-implementation measures: Jan 91-			
Mar 91 (3m post-) and Jan 92-Jun 92 (for 6m, starting 12m post-). (Acuity measures: Jan 91-Jun 91 (6m post-) only).			
Sterling 1994 [USA -]	"Nearly all health care facilities have by	Posters/signage	Total sample
Cohort study	now adopted smoke-free environment	Closure of smoking rooms	Outpatients: n=204
,	policies reports [of surveys of substance	Prior to the ban, smoking was	,
Outpatient cocaine treatment program.	abuse as well as other psychiatric	restricted to one large room	Sample characteristics:
	inpatient and outpatient programs	Other strategies:	93.1% African American; 60.3%
Smokefree building(s)	instituting smokefree policies] are encouraging for administrators who have	Outpatients informed by therapist	female; average age at admission 31.6 years (SD=6.4).

Review 6: Effectiveness of smokefree strategies in secondary care settings

Review 6: Effectiveness of smokefree strategies i	ii secondary care securigs		
Smokefree in place: Implemented Sep YYYY	considered smoke-free policies, these		
(year not stated, early 1990s?)	results are based primarily on attitudes		
	and perceptions, and not on actual patient		
Before implementation – multiple time points: 3	behaviour we decided to conduct an		
months pre-ban (Jun-Aug) breakdown; sub-	empirical evaluation." [p.162]		
sample 1 month pre-ban (Aug)			
After implementation – multiple time points: 3			
months post-ban (Sep-Nov) breakdown; sub-			
sample 1 month post-ban (Sep)			
Velasco 1996 [USA -]	"The Joint Commission on Accreditation	Posters/signage	Total sample
Cohort study	of Healthcare Organizations (JCAHO)	Pharmacotherapies/NRT	1991 (immediately prior and
	declared that all accredited hospitals be	Other strategies:	immediately post-ban combined):
25 bed, locked inpatient psychiatric service in	smoke-free as of January 1992." [p.200]	Patient notification prior to	n=193 patients; 1993: n=96
the university of Louisville Hospital which serves		admission.	patients
primarily an inner city population.			
			Sample characteristics: 1991
Smokefree "other description": Prohibited			(immediately prior and
cigarette smoking of inpatients.			immediately post-ban combined):
			52% female; 70% Caucasian, 28%
Smokefree in place: Implemented 1st Oct 91			African American, 2% other; About
			40% of the patients have
Before implementation – single time point: 6			psychoses, 40% have an affective
weeks immediately prior (14 th Aug-30 th Sep 91)			disorder, and 20% have a chemical
After implementation – multiple time points: 6			dependence or personality or
weeks immediately after (1 st Oct-12 th Nov 91)			organic mental disorders". 1993:
and 6 weeks two years later (1 st Oct-3 rd Nov 93)			53% women; 63% Caucasian, 36%
			African American, 1% other.
			Average length of stay
			approximately 9 days in 1991 and
			in 1993; and daily patient census
			and patient diagnosis similar in
			both years.

Table 2.2: Characteristics of smoke-free in studies in acute and/or maternity (or non-mental health) setting	Table 2.2: Characteristics of	f smoke-free in studies in	n acute and/or maternity	(or non-mental health) setting
--------------------------------------------------------------------------------------------------------------	-------------------------------	----------------------------	--------------------------	--------------------------------

Table 2.2: Characteristics of smoke-free in st	udies in acute and/or maternity (or non-m	ental health) settings	
<ul> <li>Title</li> <li>Study design</li> <li>Acute and/or Maternity Setting</li> <li>Type of ban</li> <li>Implementation stage (the most recent stage addressed in the study)</li> <li>When assessed</li> </ul>	Legislation, policy or other impetus (As reported in the paper. If national legislation or a national or local policy is not cited in the article, other statements from the study are provided. All papers typically report the health risks to smokers and those around them in their introduction or literature review.)	Supporting strategies/ interventions	Sample size & characteristics
Studies with Smokefree Grounds			
Nagle 1996 [Australia +]	"In Australia, legislation was introduced in	Implementation committee	Control/Comparison sample
Controlled before-and-after study (with different	1988, in New South Wales (NSW), which	H1: Formed by occupational health and	Hospital 2: T1 n=2414 observations;
sample after intervention)	required a total prohibition of smoking by all	safety team with reps from NSW Cancer	T2 n=1943 observations. 67 sites
	staff, patients, and visors, in all hospital	Council, National Heart Foundation,	mapped and observed at different
Hospital 1 (H1 intervention): A large urban teaching	buildings and vehicles Recently a few	hospital management, unions, and	time points over 7 days: 3 courtyards,
hospital of 530 beds. Hospital 2 (H2 control): A	hospitals have undertaken initiatives aimed	study's lead author	5 main entrances, 22 secondary
smaller rural hospital of 156 beds with similar case	at the gradual implementation of totally	Posters/signage	entrances, 2 covered exit
mix to H1.	smoke-free hospital sites (that is restrictions	H1: all signs displayed either the words	passageways, 16 verandas, 1 internal
	that include parts or all of the grounds outside	"No Smoking" or the symbol and all were	and 3 external firestairs, 7 pathways
Smokefree building(s)	the buildings." [p.199-200]	attached to the outer walls of the	>10m and <50m from any entrance,
Smokefree grounds		building in 22 sites (16%); H2: signs	and 8 lawns/car parks >10m and
Partial - both H1 and H2 retained "smoking areas"		displayed the words "You are now	<50m from entrances.
within the grounds		entering a smoke-free environment,	
		please extinguish your cigarette" and	Intervention sample
Smokefree in place: Indoor since 1988; partial		were positioned at the entrance of the	Hospital 1: T1 n=4252 observations;
outdoor in 1991 in H1, already in place in H2.		site accompanied by an ashtray in 11	T2 n=2787 observations. 135 sites
		sites (16%).	mapped and observed at different
Before implementation – single time point: 2 weeks		Staff letters/payslip notes	time points over 7 days: 8 courtyards,
pre-implementation at H1 (both H1 and H2) in 1991		H1: Newsletters notified staff	5 main entrances, 8 secondary
After implementation – single time point: 1 month		Other strategies:	entrances, 9 covered exit
post-implementation at H1 (both H1 and H2) in 1991		H1: Policy launch incorporated into	passageways, 88 verandas, 5 internal
		World No Tobacco Day Activities. Staff	and 3 external firestairs, 9 pathways
		notified by bulletin boards and their	>10m and <50m from any entrance,
		supervisors.	and 4 lawns/car parks >10m and
			<50m from entrances
Wheeler 2007 [USA -]	"Despite these concerns [such policies would	Written policy(ies)	Total sample
Uncontrolled before-and-after study (with different	lead employees and patients to migrate to	Implementation committee	Questionnaire site 1 (staff): n=842

### Review 6: Effectiveness of smokefree strategies in secondary care settings

#### sample after intervention)

Two sites: Site 1: Arkansas's university hospital and academic medical center; and Site 2: a smaller, private children's hospital that uses the university's faculty and residents for its medical staff.

Smokefree building(s)
Smokefree vehicles
Smokefree grounds
Smokefree "other description":
All property owned or leased.

Smokefree in place: Site 1: announced 29th Oct 03, implemented 4th Jul 04; Site 2: announced Spring 04, implemented 6 months later (employees) and Spring 05 (12 months later) (employees, visitors, patients)

Before implementation – single time point: Site 1: Apr 04 (questionnaire), Jul 03-Jun 04 monthly mean (hospital utilisation), Jan 04 (employee resignations, terminations, hires); Site 2: 2 months after employee only ban (= 4 months pre-full smokefree) (questionnaire), May 04-Oct 04 monthly mean (hospital utilisation)

After implementation – single time point: Site 1: May 05 (questionnaire), Aug 04-Jul 05 monthly mean (hospital utilisation), Jan 05 (employee resignations, terminations, hires); Site 2: May 05-Oct 05 monthly mean (hospital utilisation)

### Kvern 2006 [Canada -]

Uncontrolled before-and-after study (with different sample after intervention)

A number of Winnipeg Regional Health Authority operations including Deer Lodge Centre (a long-term care facility), Health Sciences Centre (a tertiary care facility), community sites, Saint Boniface General Hospital and other long-term care facilities.

other institutions, create difficult enforcement roles for hospitals, and cause hospitals to be viewed as uncaring and judgmental toward patients and families], the leadership of Arkansas's only university hospital and academic medical center decided to adopt a smoke-free campus policy at the urging of the university's chancellor. Soon thereafter, a similar policy was adopted by a smaller, private children's hospital that uses the university's faculty and residents for its medical staff." [p.745]

Posters/signage
Staff meetings
Staff letters/payslip notes
Patient appointment letters
Cessation support
Pharmacotherapies/NRT
Site 1: free to employees for 6m (Apr-Sep 04), on sale on campus to non-employees. Site 2: free to employees
(open-ended), n sale on campus to non-employees.
Other strategies:

Staff appointed (site 1: wellness director, site 2: tobacco control specialist with cessation expertise); Site 1: portable pagers in emergency dept. for patrons/visitors who needed to leave campus to smoke; Scripts for staff to deal with patrons smoking; Staff violations dealt with by HR dept.; Written policy in new employees packs; Neighbouring businesses notified; Announcements in

local media.

(pre-implementation), n=912 (post-implementation)

Sample characteristics: occupation distribution changed significantly due to a change in nurse respondents from 19% (pre-) to 11% (post-) (p<0.0001) and education distribution changed significantly due to decreases in 'high school or less' and 'college graduate' and an increases in 'professional or post-college education' (p=0.015). Gender (p=0.8964), age and race distributions did not change significantly between measures

"In April 2003, the WRHA [Winnipeg Regional Health Authority] Smoke-free Policy Working Group (SFPWG) provided a smoke-free policy background paper to the WRHA Board for their information and consideration, and to request permission to develop a smoke-free policy.

Once the SFPWG received this permission, they developed WRHA's Smoke-free Policy (10.000.010), which was approved by the

Written policy(ies)
Smokefree Policy; a Comprehensive
Communications plan
Implementation committee
Smokefree Policy Working Group
Posters/signage
Signage; no-smoking symbols painted on
pavements + driveways
Staff meetings

Total sample

Data reported from a range of
hospitals and care facilities.

Review 6: Effectiveness of smokefree strategies in secondary	v care settings
neview of Effectiveness of smokenee strategies in secondary	, care secongs

	Board in June 2003. The Board then tasked the	Staff letters/payslip notes	
Smokefree building(s)	SFPWG with developing a policy	Posted notices, pay stub inserts, facility	
Smokefree doorways/entrances	implementation plan for the smoke-free	newsletters	
Smokefree grounds	grounds aspect of this policy and to make	Cessation support	
Smokefree grounds policy excludes mental health	recommendations on its operational	Staff: Information resources, on-site	
services and home-based services	implications; this was done over the ensuing	cessation groups	
	year. After much planning, the smoke-free	Pharmacotherapies/NRT	
Smokefree in place: Smokefree grounds	grounds aspect of the Smoke-free Policy began	Staff: reimbursement for smoking	
implemented 5 th Jul 04	a phased-in implementation on July 5, 2004."	cessation medication	
,	[p.1]	In-patients: prescribing aids to assist	
Before implementation – single time point: <i>Policy</i>		appropriate NRT	
compliance observation (31 May – 09 Jun '04)		Temporary abstinence support	
After implementation – single time point: <i>Policy</i>		In-patients	
compliance observation (26 Jul – 9 Aug '04); Support		Moved ashtrays/shelters	
for inpatients (NRT use) (Jul-Sep '04)		To the site periphery	
After implementation – multiple time points: <i>Policy</i>		Staff training	
compliance security contacts (Jul '04, Aug '04, Sep		Admissions training for new staff (inform	
′04)		policy, identify NRT needs); Security staff	
- ,		trained to address non-compliance with a	
		'graded approach' – used info sheet as	
		an aid, ask to extinguish cigarette or	
		move off-site.	
		Other strategies:	
		Media (paid and earned) to inform public	
		and patient groups; health organisations'	
		websites; bilingual information sheet for	
		inpatients and general public	
Hudzinski 1990 [USA +]	"The Ochsner Medical Institutions (New	Implementation committee	Total sample
Uncontrolled before-and-after study (with same	Orleans, LA) have been a prime health care	Smoke-Free Task Force (included	Staff: n=1946 (pre-ban), n=1608 (6m
sample after intervention)	provider advocating this health risk ever since	clinicians, psychologists, and	post-ban), n=684 (12m post-ban)
	one of our founders, Alton Ochsner, first	administrative personnel from public	
A health care institution (clinic and medical	reported the association of smoking and lung	affairs and employee relations	Sample characteristics: At 12 months
foundation) with inpatient units employing staff	cancer in 1939. More recently, we have	departments)	follow-up: 18% physicians, 82% other
physicians and psychologists	established one of the first health care	,	employees; 4% <35years, 29% 35-44
	institution policies that enforced a		years, 27% ≥45 years; 29% male
Smokefree building(s)	comprehensive campus-wide smokefree		, ,
Smokefree "other description":	environment." [p.1198]		
A "comprehensive campus-wide smokefree			
environment"			

Review 6: Effectiveness of smokefree strategies in secondary care settings

	in secondary care security		
Ban exclusions:  Patient smoking permitted on the acute psychiatry inpatient unit by physician approval.  Smokefree in place: Implemented 1986  Before implementation – single time point: 6 months pre-ban  After implementation – multiple time points: 6 months post-ban and 12 months post-ban  Gadomski 2010 [USA +]  Uncontrolled before-and-after study (with different patient sample), (with same staff sample)  A 180-bed, acute care inpatient teaching facility in a small town in upstate New York  Smokefree building(s)  Smokefree doorways/entrances  Smokefree grounds  No description of how comprehensive grounds ban is.  Smokefree in place: Implemented 1 st Jul 06  Before implementation – single time point: Staff: Mar-Jun 05  Before implementation – multiple time points: Patients: each month Jan 05-Jun 06  After implementation – single time point: Staff: Mar-Jun 06  After implementation – multiple time points: Patients: each month Jul 06-Sep 08	"Prior to the implementation of the smoke-free medical campus policy, it was common to see employees, visitors, and patients lined up outdoors around the main hospital entrances and smoking just beyond the "no smoking" signage. Inpatients could look out their windows at the main entrance or into the courtyard and see hospital staff, other patients, and visitors smoking." [p.51]	Cessation support Pharmacotherapies/NRT Other strategies: Campus map detailing new smoke-free borders. Staff, community and patient education	Total sample Average of n=959 patients per month pre-ban, n=988 per month post-ban.  Cohort of n=489 staff reporting in both 05 and 07. n=624 staff with anniversary date Mar-Jun 05; n=661 staff with anniversary date Mar-Jun 06; n=1112 staff with anniversary date Mar-Jun 07 (07 sample includes new hires and management staff).  Sample characteristics: not reported
Ripley-Moffitt 2010 [USA +]	"With all U.S. hospitals having eliminated	Posters/signage	Total sample
Interrupted time series	indoor smoking, an increasing number have	Staff meetings	n=2024 employees (37%) pre-
	shown interest in adopting 100% tobacco-free	Staff letters/payslip notes	smokefree; n=210 (68% smokers from
University-affiliated hospital system in North	hospital campus (TFHC) policies" [p.e25]	Employee newsletters	baseline) enrolled in follow-up
Carolina		Cessation support	, , ,
			Sample characteristics (of smoking
		Employees offered free smoking	Sample characteristics (of smoking

Review 6: Effectiveness	of smokefree	strategies in	secondary	care settings

Review 6: Effectiveness of smokefree strategies i	n secondary care settings		
Smokefree buildings		cessation services through occupational	cohort): average age 42 years
Smokefree grounds		health	(SD=10); 82% female 73% White
"100% tobacco-free hospital campus"			(higher percentages than in the full-
			time employee population as a
Smokefree in place: Implemented 4 th Jul 07			whole). 90% post-high school
			education; 97% private insurance
Before implementation – single time point: 1 month			(most with the state employee health
prior to smokefree			plan)
After implementation – multiple time points: 6			,
months and 1 year after smokefree			
Studies with Smokefree Indoors Only			
Fernández 2008 [Spain +]	"On January 1 st 2006, <b>Spain enacted a</b>	Cessation support	Total sample
Uncontrolled before-and-after study (air vapour-	comprehensive regulation to prevent and	to professionals, patients and visitors	n=44 public hospitals
phase nicotine samples)	control smoking. Smoking is banned in all	Staff training	
	indoor public workplaces, public transport,	tobacco control training	Sample characteristics: 22 county
44 of 61 public hospitals (directly managed by or	hospitality venues (with some exceptions),	Other strategies:	hospitals of basic health care level, 10
serving the national health service), all who have	schools and universities, retail stores and	Guaranteeing common follow up and	reference hospitals and 12 university
joined the Catalan Network for Smoke-Free hospitals	shopping centers, as well as hospitals and other	evaluation	hospitals. Median number of
and implemented the Smokefree Hospital Project.	health care facilities smoking is now totally		beds=250, with 18 hospitals >300
	banned in any location within hospitals and		beds. Median number of
Smokefree building(s)	health care buildings, eliminating smoking		employees=612, with one third
	rooms, smokers' cafeterias and smokers' areas		hospitals >800 workers.
Smokefree in place: 1 st Jan 06	within cafeterias" [p.624]		·
·			
Before implementation – single time point: Sep-Dec			
05			
After implementation – single time point: Sep-Dec 06			
Donchin 2004 [Israel +]	"Based on the U.S. experience, and in	Implementation committee	Total sample
Uncontrolled before-and-after study (with different	accordance with these laws, the general	Cessation support	n=368 staff (pre-policy), n=364 (post-
sample after intervention)	director of Hadassah Hospital implemented a	Employees	policy)
	complete "smoke-free" policy in the hospital	Other strategies:	
A 959-bed university hospital in Jerusalem,	as of November 2000 In August 2001 (15	Smoking shelters ("booths") erected	Sample characteristics (pre- and post-
employing over 3,700 salaried workers and	months later), antismoking law was revised in	outside the hospital building; sale of	policy):
accommodating 42,580 inpatients and 201,185	Israel. The revised law called for, among other	tobacco products banned on site;	Doctors and dentists 17.1% (pre-)
outpatient visits (2001).	things, a complete ban of smoking in all	Information campaign (2 months pre-	13.5% (post-), nurses 27.4% 31.9%,
	hospitals." [p.589-90]	policy) and press conference launch;	administrators and clerks 14.9%
Smokefree building(s)		Fines for violations authorised	17.0%,technicians 28.0% 26.6%,
			unskilled workers 12.5% 11.0%; <35
Smokefree in place: Implemented 1 Nov '00			years 23.1% (pre-) 22.5% (post-), 35–

Review 6: Effectiveness of smokefree strategies in secondary care settings	Review 6: Effectiveness	of smokefree	strategies in	secondary	v care settings
----------------------------------------------------------------------------	-------------------------	--------------	---------------	-----------	-----------------

Before implementation – single time point: 3 months pre-policy After implementation – single time point: 6-9 months post-policy			44 years 26.9% 28.3%, 45—54 years 29.3% 27.7%, 55+ years 20.7% 21.4%; Males 36.1% (pre-) 30.2% (post-); 0-12 years of education 23.2% (pre-) 25.4% (post-), 13-15 years of education 23.5% 18.5%, 16+ years of education 53.3% 56.1%. Smoking status: current smokers 19% (pre-) 19.5% (post-), past smokers 12.5% 19.5%.
Stillman 1990 [USA +]	"In 1987, the Board of Trustees of The Johns	Written policy(ies)	Total sample
Cohort study Prospective descriptive study	Hopkins Hospital voted to eliminate smoking as of July 1, 1988, in all areas of the hospital	Implementation committee Steering committee of representatives of	n=5190 staff pre-implementation (59%); of those still employed post-
The Johns Hopkins Hospital. Maryland, USA. A large	complex the previous policy allowed	all major departments was formed to	implementation, n=2877 (64%).
urban medical centre encompassing 24 buildings in a	smoking in the designated areas except in	implement the smokefree environment	,
12-square-block area. (Same location as Stillman	The Children's Center. Smoking also persisted	Cessation support	n=1260 minutes of observations of
1995 study)	among visitors, patients, and staff in non-	Free to all employees: multi component	employee and visitor smoking in the
	designated areas through the institution."	8-week smoking cessation groups, 1-hour	cafeterias and n=1440 minutes in the
Smokefree building(s)	[p.1565]	quitting clinics, individualised counselling, and self-help manuals	lounges
Smokefree in place: Announced 1 st Jan 88,		Staff training	
implemented 1 st Jul 88.		Targeted at all hospital managers,	
,		supervisors and security personnel to	
Before implementation – single time point: Survey		ensure proper policy enforcement	
Nov 87 (2 months pre-announcement); Ashtray butt		Other strategies:	
counts monthly for 6 months pre-ban; Smoking		Internal media and educational	
observations monthly for 8 months pre-ban Before implementation – multiple time points:		campaign; Free employee screening for cholesterol, blood pressure, CO,	
Nicotine vapour monitoring 8 months and 1 month		cardiovascular risk assessment	
pre-ban		counselling 6 months before	
After implementation – single time point: Survey		implementation and continued to the	
Nov-Dec 88 (1 year follow-up, 6 months post-ban);		present.	
Nicotine vapour monitoring 8 months post-ban;			
Ashtray butt counts monthly for 6 months post-ban;			
Smoking observations monthly for 8 months post- ban			
Martínez 2008 [Spain +]	"After the ratification of the Framework	Closure of smoking rooms	Total sample
Interrupted time series 4 surveys between 2001-	Convention on Tobacco Control on January 27,	Staff training	Staff: n=188 in 2001, n=186 in 2002,
2006	2005, a new law for Prevention and Control of	For nurses: tobacco control educational	n=206 in 2004, n=237 in 2006

Review 6: Effectiveness	of smokefree	strategies in	secondary	care settings

	Smoking has been implanted in Spain.	and training courses	
The Catalan Institute of Oncology, a Comprehensive	Restrictions in selling, advertising, and using	3	Sample characteristics: Occupation
Cancer Centre in Barcelona	tobacco in public places, workplaces and		2001 20% doctors 34% nurses 56%
	hospitals have been establishedThe Catalan		administrative employees 35.3%
Smokefree "other description":	Institute of Oncology (ICO), a Comprehensive		other; 2002 24.3% doctors 32.3%
The Hospital became "entirely smoke-free" in 2005	Cancer Center in Barcelona, Spain, began the		nurses 46.7% administrative
The Hospital became entirely smoke free III 2005	implementation of the "smoke-free" policy in		employees 30.7% other; 2004 17.2%
Smokefree in place	1997. Before the official launching, ICO		doctors 30% nurses 31.3%
A smoke free policy was introduced progressively	gradually developed a smoke-free policy plan		administrative employees 47.8%
from '97: in '03, smoking was only allowed in 1	whose main element was to facilitate an		other; 2006 15.2% doctors 32.6%
smoking area, exclusively for employees. In Jul '05,	organizational change." [p.89]		nurses 37% administrative employees
the Hospital became entirely smoke-free.	organizational change. [p.65]		35.7% other.
the mospitul became entirely smoke-free.			Smoking status: 2001 34.5% smokers
After implementation – multiple time points			38.3% never smokers 27.1% former
2001, 2002 and 2004 (all pre-full ban			smokers; 2002 32.8% smokers 44.6%
1 1 1			never smokers 22.6% former smokers;
implementation) 2006 (post-full ban			2004 34% smokers 37.9% never
implementation)			
			smokers 28.2% former smokers; 2006
			30.6% smokers 39.4% never smokers
			30.1% former smokers.
Daughton 1992 [USA -]	Not reported	Implementation committee	Total sample
Uncontrolled before-and-after study (with same		32-member Smoke-Free Campus Task	Staff Survey 1: n=1070
sample after intervention)		Force	
(Post-sample is a sub-sample of the pre-sample)		Staff letters/payslip notes	Sample characteristics: n=589 non-
		Employee bulletins and newsletters	smokers, n=284 ex-smokers (self-
"In a hospital setting"		Cessation support	report abstinent for >5 months prior
		Hospital-promoted cessation programs,	to ban announcement), n=16 ban-
Smokefree building(s)		and offer to subsidise costs of locally	year quitters (self-report abstinent for
A "total indoor smoking ban"		available cessation programs.	≥3 months), n=181 smokers (n=55
		Other strategies:	light smokers <10 cigs/day, n=110
Smokefree in place		In-house media campaign	moderate smokers 10-29 cigs/day,
No implementation date reported			n=22 heavy smokers ≥30 cigs/day).
			Occupations (of those who identified
After implementation – multiple time points			themselves) included: physicians,
Post-ban Survey 1 (1 year after policy announced, 5			nurses, cafeteria workers, painters,
months after implementation); Post-ban Survey 2 (2			mailroom clerks, laboratory
years after policy announced, 17 months after			technicians, administrators,
implementation)			secretaries, researchers and
			environmental service workers.

Review 6: Effectiveness of smokefree strategies in	secondary care settings

	Staff survey 2: n=88

### 3. Review Findings

Twenty-seven studies, published in English since 1990, were included in Review 6 to answer the review questions on the effectiveness of smokefree strategies and interventions in secondary care settings and any other consequences from their adoption in mental healthcare or acute and maternity healthcare settings. This section is structured by the three research questions:

- Q1: How effective are strategies and interventions for ensuring compliance with smokefree legislation and local smokefree policies in secondary care settings? (And how does the effectiveness vary for different population groups, by health status or by specialty care services?)
- Q2: Are there any unintended consequences from adopting smokefree approaches in acute and maternity care settings?
- Q3: Are there any unintended consequences from adopting smokefree approaches in mental healthcare settings?

Each of the three sections begins with a summary table outlining the outcomes measured by each study used to answer the question, followed by a figure containing descriptive summaries of the main features of the studies. Findings from the studies are then organised by outcome measure for acute and maternity services then mental health services in secondary care settings, and the evidence statements and their applicability to the UK setting are presented throughout. The full evidence tables for each study are appended (Appendix 7) and the tables summarising the type and extent of each study's smokefree policy and supporting strategies can also be referred to in the previous section (Table 2.1 for mental health setting studies and Table 2.2 for acute and maternity setting studies).

# 3.1 Q1: How Effective are Strategies and Interventions for Ensuring Compliance with Smokefree Legislation and Local Smokefree Policies in Secondary Care Settings?

**Subsidiary question:** how does the effectiveness vary for different population groups, health status or specialty care services?

Thirteen studies were identified and included in the review which addressed this question, seven conducted in acute and maternity settings and six in mental healthcare settings. The outcomes measures of effectiveness for each study are presented in Table 3.1 and the studies are summarised in full detail in the evidence tables in Appendix 7. The findings from the studies are presented (studies are annotated with the country and internal validity score in parentheses following the citation).

Table 3.1: Outcome measures of compliance with smokefree by setting, type of ban & study

	Table 3.1: Outcome measures of compliance with smokefree by setting, type of ban & study			
Title	Type of ban	Outcomes measured: compliance with smokefree		
Study design Acute And Maternity Setting	าตร			
Smokefree Grounds				
Nagle 1996	Smokefree building(s)	Outcomes: compliance with smokefree		
[Australia +]  Before-and-after study (with different sample after intervention)	Smokefree Building(s)  Smokefree grounds  Partial - both H1 and H2  retained "smoking  areas" within the  grounds	Number of smokers (anyone who was either lighting, stubbing out, or smoking a cigarette, pipe or cigar) and non-smokers observed in pre-defined outdoor sites (researcher observation).  Outcomes: effectiveness of strategy to ensure		
		compliance Number of smokers (anyone who was either lighting, stubbing out, or smoking a cigarette, pipe or cigar) and non-smokers observed in pre-defined outdoor sites (researcher observation).		
Wheeler 2007 [USA -]	Smokefree building(s) Smokefree vehicles	Proportion of employees exposed to ETS (self-report to walking through cigarette smoke on campus).		
Uncontrolled before- and-after study (with different sample after	Smokefree grounds Smokefree "other description":			
intervention)	All property owned or leased.			
Kvern 2006 [Canada -]	Smokefree building(s) Smokefree	Number of individuals smoking on the property (1 individual, made all observations at both time points).		
Uncontrolled before-	doorways/entrances Smokefree grounds	Number of contacts security personnel had with staff smokers smoking on facility grounds (data records).		
		Number of contacts security personnel had with contractor smokers smoking on facility grounds (data records).		
		Number of contacts security personnel had with visitor smokers smoking on facility grounds (data records).		
		Number of contacts security personnel had with inpatient smokers smoking on facility grounds (data records).		
		Measured but no pre- comparator; outcome excluded from review:  number of complaints received about policy (data records).		
Smokefree Indoors Only				
Fernández 2008 [Spain +]  Before-and-after study (air vapour-phase	Smokefree building(s)	Overall change in median airborne nicotine concentrations across the hospitals (sampled using a plastic cassette, with a windscreen on one side, containing a 37mm diameter filter treated with sodium bisulphate.)		
nicotine samples)		Change in median airborne nicotine concentrations by locations (7 public and staff locations: cafeterias, surgical area staff dressing rooms, general surgery unit corridors, general medicine hospitalization unit		

	corridors, top floor fire escapes, emergency department waiting rooms, and main entrance halls) across the hospitals (sampled using a plastic cassette,
	with a windscreen on one side, containing a 37mm diameter filter treated with sodium bisulphate.)
Smokefree building(s)	Rate of observed smoking in unauthorized areas by staff (How often do you see people [employees, patients or visitors] smoking at work in places where smoking is banned?' Frequently, occasionally, never.)
	Proportion of staff reporting they usually leave their workstation to smoke (Do you usually leave your work station to smoke? Always, sometimes, never).
Smokefree building(s)	Proportion of staff observed actively smoking (in hospital cafeterias, in lounges)
	Proportion of visitors observed actively smoking (in hospital cafeterias, in lounges)
	Median levels of vapour-phase nicotine concentration (a proxy for ETS) levels in 7 indoor locations around the hospital (using passive diffusion nicotine monitors)
	Number of cigarette remnants (in ashtrays, morning and afternoon, at Elevator lobbies, Waiting lounges, Hospital entrances at the parking garages)
	Number of negligent smoking fires (hospital incident reports)
Smokefree "other description":	Proportion of employees reporting to have smoked in selected hospital areas (self-reported measure).
The Hospital became "entirely smoke-free" in 2005	Proportion of employees reporting to work in a smokefree environment (Asked to estimate the number of hours they are exposed to ETS during their shift: zero hours (smokefree), <1 hour, 1-4 hours, >4 hours).
Type of ban	Outcomes: compliance with smokefree
ls and/or Buildings	
Smokefree building(s)	Frequency of incidents of patients smoking in the
Smokefree grounds	hospital room (data from patient charts)
Ran evelusions:	
Patients with off-unit privileges, at an appropriate level, were granted brief passes to leave the building unaccompanied to smoke ("very few patients")	
	Smokefree building(s)  Smokefree "other description":  The Hospital became "entirely smoke-free" in 2005  Type of ban  s and/or Buildings  Smokefree building(s)  Smokefree grounds  Ban exclusions:  Patients with off-unit privileges, at an appropriate level, were granted brief passes to leave the building unaccompanied to smoke ("very few")

Shetty 2010	Smokefree building(s)	Measured but no pre- comparator; outcome excluded
[UK +]	Smokefree grounds	from review:
	_	frequency of illicit use or possession of tobacco (from
Uncontrolled before- and-after study (with same sample after  Sinokeriee other description":  All in-patients in	Smokefree "other description":	chart data and hospital records)
	All in-patients in	
intervention)	medium secure units	
	were required to abstain	
	from tobacco (unenforceable for small	
	number with unescorted	
	community leave)	
	, ,	
	Ban exclusions:	
	If the clinical team	
	agreed there was a	
	clinical reason not to	
	enforce abstinence (in practice, none) or for	
	the small number of	
	patients who had	
	unescorted community	
	leave.	
Smokefree Buildin		
Erwin 1991 [USA -]	Smokefree "other description":	Outcomes: effectiveness of strategy to ensure compliance
[USA -]		•
Interrupted time series	Smokefree acute psychiatric wards	Staff's rating of their own overall individual effectiveness (use of strategies, regardless of the
	(presume from the	number and type) to help patients comply with
	paper's introduction,	smokefree on the wards by addressing their urge to
	the rest of hospital is	smoke (self-report measure).
	smokefree)	Data for 'mildly effective', 'moderately effective' ratings reported.
		Data for 'not effective' or 'very effective' not reported, no p values calculated
		Outcomes: compliance with smokefree
		Frequency of nursing staff reporting they requested
		patients to terminate smoking a lit cigarette (self-report measure).
		Frequency of nursing staff reporting they requested family to desist 'smuggling' cigarettes to patients (self-
		report measure).
Vorspan 2009	Smokefree building(s)	Non-smoking staff exposure to ETS measured by
[France +]		salivary cotinine levels (quantified by high
Uncontrolled before		performance liquid chromatography). Employees
Uncontrolled before- and-after study (with		were defined as "exposed" before the ban if cotinine level >25ng/ml.
same sample after		•
intervention)		Subjective measures of exposure to ETS before and after smokefree both taken after implementation;
		excluded from review.
Etter 2008	Smokefree building(s)	Perceived exposure to ETS among non-smokers
[Switzerland +]	Patients (except those in	patients in unit (bedrooms, dining rooms, corridors) –

Uncontrolled before- and-after study (with different sample after intervention)  (The staff sample consisted of largely the same people who answered successive surveys, although results not linked)	locked rooms) and staff were allowed to leave the unit to smoke outside	never, sometimes, often (self-report measure).  Perceived exposure to ETS among non-smokers staff in unit (bedrooms, dining rooms, corridors) – never, sometimes, often (self-report measure).  Annoyance from ETS among non-smokers patients in unit (bedrooms, dining rooms, corridors) – absolutely not, somewhat, a lot (self-report measure).  Annoyance from ETS among non-smokers staff in unit (bedrooms, dining rooms, corridors) (self-report measure).
Matthews 2005 [USA -] Uncontrolled beforeand-after study (with different sample after intervention)	Smokefree "other description": Described as "smoking ban"	Staff anticipating/reporting an increase in patients' smoking-related contraband (self report measure) Instances of smuggling smoking-related contraband (Patient records data)
Rauter 1997 [USA +] Cohort study	Smokefree building(s) Other: Designated open-air smoking areas established outside the buildings	Frequency of possession of unauthorised cigarettes or matches incidents (hospital incident reports)

# 3.1.1 Effectiveness of Supporting Strategies and Interventions for Ensuring Compliance: Acute and Maternity Settings

One study was identified which specifically looked at the effectiveness of supporting strategies for ensuring compliance with a smokefree policy or national legislation in an acute and maternity setting. It showed a decrease in indicators of compliance with a local-level smokefree policy.

### 3.1.1.1 Effectiveness of the Introduction of 'No Smoking Outdoors' Signs

One before and after study reported outcomes relating to the effectiveness of the introduction of 'no smoking outdoors' signs for ensuring compliance with a local (hospital board's) outdoor partial smokefree policy (see Table 2.2 above). It showed a decrease in indicators of compliance with a local (hospital board's) outdoor partial smokefree policy, at a hospital that had already implemented New South Wales state legislation for indoor (hospital buildings and vehicles) smokefree.

⁹Nagle's 1996 [Australia +] controlled before and after study (with different sample after) described the type and location of smokers on the grounds of hospitals with local smokefree policies, and the impact of introducing smokefree signs in outdoor areas of the grounds. Assessments were conducted at the intervention hospital (H1) at a single time point before and after

_

⁹ A discrepancy is noted in Table 3 of Nagle et al., 1996 (p.202) between the raw data and percentages given: the "n/total n" figures do not correspond to the (%) figures for Hospital 1 at Time 1 (32% and 68%, also quoted in the text on p.202 and the abstract). From our calculations, the Chi-square test results do correspond to the "n/total n" figures as printed and we believe the percentages may be incorrect (by our calculations, 18% and 82% for Hospital 1 at Time 1). As the two percentages are the only discrepant figures in the data in Table 3, we have made the assumption that the frequencies data is correct and used it in our review.

the policy was implemented, and at a control hospital (H2) at the same two time periods. Supporting strategies included an implementation committee, posters, a policy launch incorporated into the World No Tobacco Day activities, staff newsletters, bulletin boards and information by supervisors. In the intervention hospital 2 weeks before the implementation of smokefree areas in the grounds, Nagle 1996 [Australia +] reports that 18% of all outdoor smokers (105/593) used the outdoors sites selected to become smokefree. There was a significant increase to 28% of all outdoor smokers (83/301) observed in those sites 1 month following the implementation of smokefree outdoor areas signage (p<0.001). In the control hospital, there was no significant change in the proportion of all outdoor smokers who smoked in outdoor sites with smokefree signage at 2 weeks before implementation (48%, 62/130) and at 1 month following implementation (46%, 68/148) (p=0.771).

The study provides limited details about which outdoor sites at the control hospital (H2) were smokefree and which were smoking areas, but the authors note that in the main entrance site "clear geographical boundaries existed and the smokefree signs were positioned at all entries to the area with the wording 'You are now entering a smoke-free environment, please extinguish your cigarette". Only 7% of all outdoor smokers were observed in the main entrance location in violation of the signs at 1 week pre- and 1 month post-intervention. Sites within 10m of entrances and exits of the control and intervention hospitals were more popular with outdoor smokers at both time points (82% (1 week pre-), 82% (1 month post-) and 90% (1 week pre-), 93% (1 month post-) respectively) than sites more than 10m and less than 50m from entrances in exits of the control and intervention hospitals. These two zones are not further sub-divided in the report, however, into those with smokefree sites and those with smoking areas.

### Effectiveness of Supporting Strategies and Interventions for Ensuring Compliance: Acute and Maternity Settings

**Evidence statement 1.1:** There is **weak** evidence from one before and after study in Australia (**Nagle 1996 [+]**) in an **acute and maternity setting** that 'no smoking outdoors' signage <u>decreases</u> compliance with state indoor (hospital buildings and vehicles) smokefree legislation in New South Wales and a local (hospital board's) outdoor partial smokefree policy. Comparing use of the outdoor sites selected to become smokefree 2 weeks before implementation of the smokefree outdoor signage, with usage 1 month after its implementation, there was a significant increase in the proportion of outdoor smokers who smoked in those areas at the intervention hospital (p<0.001, Chi-square=11.71, df=1). *Other supporting strategies* were: an implementation committee (formed by occupational health and safety team with reps from NSW Cancer Council, National Heart Foundation, hospital management, unions, and study's lead author), the policy launch incorporated into the World No Tobacco Day activities, staff newsletters, bulletin boards and information by supervisors.

**UK Applicability:** This evidence was conducted outside the UK, however the policy covers outdoor smokefree (a local policy similar to the UK context) and there is no reason to believe the strategy's effect is not applicable to the UK setting.

### 3.1.1.2 How does the effectiveness vary for different population groups, by health status or by specialty care services?

There were no sub-group analyses for different population groups, by health status or by specialty care services in the only study (Nagle 1996 [Australia +]) which specifically looked at the

effectiveness of supporting strategies for ensuring compliance with a local outdoor partial smokefree policy in an acute and maternity setting.

# 3.1.2 Effectiveness of Supporting Strategies and Interventions for Ensuring Compliance: Mental Healthcare Settings

One study was identified which specifically looked at the effectiveness of supporting strategies for ensuring compliance with a smokefree policy or national legislation in a mental healthcare setting. It showed an increase in indicators of compliance with a local-level smokefree policy.

### 3.1.2.1 Effectiveness of Staff Aiding Patients' Compliance

One before and after study in a mental healthcare setting reported outcomes relating to the effectiveness of staff aiding inpatients' compliance with a local smokefree buildings policy by the US Department of Veteran's affairs.

### Erwin 1991 [USA -] interrupted time series

This study presents the reactions of 29 nursing staff members on two inpatient psychiatric wards at a Veterans Affairs hospital who experienced the transition to smokefree status after the introduction of a local smokefree buildings policy by the US Department of Veterans Affairs. Assessments were conducted before implementation, and at 1 week and 4 weeks following implementation. Outcomes relevant to this review were only reported for two post-implementation time points. Nursing interventions included encouraging patients to participate in smoking cessation groups and addressing patients with the urge to smoke to support the strategy.

**Erwin 1991 [USA -]** reports that 1 week post-implementation, nursing staff ratings of their own overall individual effectiveness (use of strategies, regardless of the number and type) to help inpatients comply with smokefree on the wards by addressing their urge to smoke were 80% and 70% (Wards A and B) 'mildly' or 'moderately effective'; and 75% and 90% (Wards A and B) 'mildly' or 'moderately effective' 4 weeks post-implementation. (Data for 'not effective' or 'very effective' were not reported, no p values calculated). Nursing Interventions used by nursing staff to address a patient's urge to smoke on the psychiatric ward included: encouraging patients to participate in smoking cessation groups; encouraging activities that foster energy replenishment or energy use; promoting the physical benefits of not smoking and preventing harm; individualising care (e.g. p.r.n. medications, "time outs"); and involving significant others in care.

### Effectiveness of Supporting Strategies and Interventions for Ensuring Compliance: Mental Healthcare Settings

**Evidence statement 1.2:** There is **weak** evidence from one interrupted time series in the USA (**Erwin 1991** [-]) in a **mental healthcare setting** that staff aiding inpatients' compliance through strategies such as encouraging patients to participate in smoking cessation groups and addressing patients' urge to smoke increases patient compliance a local (US Department of Veterans Affairs') smokefree buildings policy. One week post-implementation, nursing staff ratings of their own overall individual effectiveness using policies listed above to help inpatients comply with smokefree on the wards by addressing their urge to smoke increased four weeks post-implementation (no p values calculated). **Supporting strategies** were based around nursing interventions, including encouraging patients to participate in smoking cessation groups and addressing patients with the urge to smoke.

UK Applicability: This evidence was conducted outside the UK and the policy covered (indoor

smokefree) is already national legislation in the UK. However there is no reason to believe the strategy's effect is not applicable to the UK setting.

### 3.1.2.2 How does the effectiveness vary for different population groups, by health status or by specialty care services?

There were no sub-group analyses for different population groups, by health status or by specialty care services in the only study (**Erwin 1991 [USA -]**) which specifically looked at the effectiveness of supporting strategies for ensuring compliance with a local (US Department of Veterans Affairs) smokefree buildings policy in a mental healthcare setting.

# 3.1.3 Supporting Strategies and Indicators of Compliance with Smokefree Policy: Acute and Maternity Settings

As the extent of evidence on the effectiveness of smokefree strategies was limited to two studies, the data presented in the following two sections reviews studies using a comparative design to measure indicators of compliance in settings which had a smokefree policy covering the whole estate or an indoors-only smokefree policy with at least one supporting strategy. This section covers studies conducted in secondary care acute and maternity settings, and is organised into the following six measured outcome sub-headings: staff compliance with smokefree: smoking behaviour; visitor compliance with smokefree: smoking behaviour; patient compliance with smokefree: smoking behaviour; all hospital users compliance with smokefree: smoking behaviour; air quality; and other indicators of smokefree compliance. The subsequent section (Section 3.1.4) covers studies conducted in mental healthcare settings.

### Figure 3.1: Study descriptions for studies with supporting strategies and indicators of compliance with smokefree policy: acute and maternity settings

### Donchin 2004 [Israel +] before and after study (with different sample)

This study was a process and outcome evaluation of a local (hospital board's) smokefree buildings policy implementation using two successive random-sample surveys among hospital employees, assessing attitudes towards the policy, changes in employee smoking behaviour and short term impact on smoking in unauthorised areas. Assessments were conducted 3 months before and between 6 and 9 months after the policy was introduced. Supporting strategies included an implementation committee, cessation support, smoking shelters erected outside the hospital building, bans on the sale of tobacco products on site, an information campaign 2 months before the policy was introduced, a press conference launch and fines for violations.

### Martinez 2008 [Spain +] interrupted time series

This study examined the extent of smoking compliance with tobacco restrictions among hospital employees where a smokefree policy was progressively introduced to comply with national indoor smokefree legislation which came into force in 2005. Assessments were conducted annually for 6 years after policy implementation. Supporting strategies included the closure of smoking rooms and staff training.

### Stillman 1990 [USA +] cohort study

This study evaluated a local (hospital board's) smokefree buildings policy in a large urban medical centre among employees at the hospital and school of medicine. Assessments were conducted before and after implementation of the policy. Supporting strategies included written policies, an

implementation committee, cessation support, an internal media and educational campaign and free health checks for employees.

### Kvern 2006 [Canada -] before and after study (with different sample)

This study evaluated the processes used to implement a local (regional health authority's) smokefree grounds policy. Assessments were conducted at a single time point before and after the implementation of the policy. Supporting strategies included written policies, an implementation committee, signage, staff meetings, notices in staff payslips, cessation support, pharmacotherapies, temporary abstinence support for inpatients, moving of ashtrays and shelters to the site periphery, staff training, media campaigns, bilingual information sheets for patients and the public and information on health organisations' websites.

### Wheeler 2007 [USA -] before and after study

This study measured the impact of a local (university hospital board's) smokefree indoors and outdoors policy on employees and patients at two sites on a hospital campus. Pre ban assessments were conducted between 2003 and 2004; prior to full implementation at site one, and between the implementation of an employee only ban and full ban to also include patients and visitors. Post ban assessments were conducted between August 2004 and October 2005. Supporting strategies included written policies, an implementation committee, posters, staff meetings, letters in staff payslips, patient appointments letters, cessation support, pharmacotherapies and announcements in local media.

### Fernandez 2008 [Spain +] before and after study

This study measured airborne nicotine concentrations in public hospitals in Catalonia, Spain to assess changes in second hand smoke exposure after introduction of national indoor smokefree legislation. Assessments were made at a single time point before and after the implementation of smokefree policy. Supporting strategies included cessation support to professionals, patients and visitors, staff training in tobacco control and guaranteeing common follow up and evaluation.

### 3.1.3.1 Staff Compliance with Smokefree: Smoking Behaviour (Acute & Maternity)

Two cohort studies, one before and after study and one interrupted time series, in an acute and maternity setting reported outcomes relating to staff smoking at work (see study descriptions in Figure 3.1 and Table 2.2 above). All showed an increase in indicators of compliance with local-level smokefree policy or national smokefree legislation.

Donchin 2004's [Israel +] before and after study (with different sample) reported a significant increase in staff smokers reporting they always usually leave their workstation to smoke after implementation of a local (hospital board's) smokefree buildings policy (62.1%) compared with prepolicy (16.9%) (p<0.0001). Post-policy self-reported compliance (leaving workstation to smoke) of smokers with the new regulations was associated with occupation: clerical staff (85.7%), nurses (76.5%) and doctors (66.7%) were most likely to comply while technicians (40.0%) and unskilled workers (e.g. cleaners, 47.1%)) were least likely to do so (p=0.04). There was no significant association found for gender or years of education. In Martinez 2008's [Spain +] interrupted time series, a smokefree policy was introduced progressively from 1997: in 2003, smoking was only permitted in one smoking area exclusively for employees, and in July 2005 the Hospital became entirely smokefree to comply with national indoor smokefree legislation. In a series of annual cross-sectional surveys from 2001-2006, hospital staff were asked whether they smoked in selected smokefree areas. In 2001 "few smokers" (no data given) reported to have smoked inside the nursing rooms and in 2006 no employee respondents reported smoking inside the nursing rooms. In 2004

and 2006, no employees reported smoking in the smokefree cafeteria and the employees' rest areas. A **cohort study** by **Stillman 1990 [USA +]** reported that in the 8 months before the local (hospital board's) smokefree buildings policy was introduced, 2% staff (of 422 staff observed) were recorded actively smoking in two of the hospital cafeterias with a significant decrease to 0% staff (of 330 observed) recorded at 1 and 6 months after the policy was introduced (p<0.0001). A similar observation in four lounge areas of the hospital found a significant decrease in observed staff smoking from 39% (of 23 staff observed) to 0% (of 17 staff observed) before and after the smokefree policy was introduced (p<0.0001). In **Kvern 2006's [Canada -] before and after study (with different sample)**, the number of contacts security personnel had with staff smokers decreased from 22 in the first month post implementation of a local (regional health authority's) smokefree grounds policy to eight in the second month post-implementation to two in the third month post-implementation.

### Staff Compliance with Smokefree: Smoking Behaviour (Acute & Maternity)

**Evidence statement 1.3:** There is **moderate** evidence from two cohort studies in the USA **(Stillman 1990 [+])** and Canada **(Kvern 2006 [-])**, one before and after study **(Donchin 2004 [Israel +])** and one interrupted time series from Spain that **(Martinez 2008 [Spain +])** the implementation of local-level policy and national legislation for smokefree implementation in an **acute and maternity setting** decreases the number of staff smoking.

**UK Applicability:** This evidence was conducted outside the UK and the policy or national legislation covered in most (indoor smokefree) is already national legislation in the UK however one recent study's policy covers smokefree grounds (a local policy similar to the UK context); there is no reason to believe the effect is not applicable to the UK setting.

- (a) Observed Smoking Behaviour: There is evidence from two cohort studies in the USA (Stillman 1990 [+] and Canada (Kvern 2006 [-]) that the implementation of local smokefree policies in an acute and maternity setting decreases the number of staff observed smoking. In the USA, Stillman 1990 [+] reported a significant decrease in observed staff smoking in hospital cafeterias and lounge areas at 1 and 6 months after the local (hospital board's) smokefree buildings policy was introduced (p<0.0001). Supporting strategies included written policies, an implementation committee, cessation support, an internal media and educational campaign and free health checks for employees. Kvern 2006 [-] in Canada reported that the number of contacts security personnel had with staff smokers on hospital grounds decreased over 1, 2 and 3 months post-implementation of a local (regional health authority's) smokefree grounds policy. Supporting strategies included written policies, an implementation committee, signage, staff meetings, notices in staff payslips, cessation support, pharmacotherapies, temporary abstinence support for inpatients, moving of ashtrays and shelters to the site periphery, staff training, media campaigns, bilingual information sheets for patients and the public and information on health organisations' websites.
- (b) Self-reported Smoking Behaviour: There is evidence from one before and after study in Israel (Donchin 2004 [+]) and one interrupted time series in Spain (Martinez 2008 [+]) that local-level policy and national legislation for smokefree implementation with supporting strategies decreases staff self-reported smoking during working hours in an acute and maternity setting. Donchin 2004 [+] in Israel reported a significant increase in staff smokers reporting they always usually leave their workstation to smoke following the implementation of a local (hospital board's) smokefree buildings policy, measured 3 months before and 6-9 month after implementation (p<0.0001). Supporting strategies included an implementation committee, cessation support, smoking shelters erected outside the hospital building, bans on the sale of tobacco products on site, an information campaign 2 months before the policy was introduced, a press conference launch and fines for violations.

  Martinez 2008 [+] reported that in 2001 "few smokers" (no data given) reported to have smoked

inside the nursing rooms and, following the implementation of national indoor smokefree legislation in Spain in 2005, no employee respondents reported smoking inside the nursing rooms in 2006. In 2004 and 2006, no employees reported smoking in the smokefree cafeteria and the employees' rest areas. **Supporting strategies** included the closure of smoking rooms and tobacco control training for nurses.

### 3.1.3.2 Visitor Compliance with Smokefree: Smoking Behaviour (Acute & Maternity)

One cohort study and one before and after study in an acute and maternity setting reported outcomes relating to visitors' smoking (see study descriptions in Figure 3.1 and Table 2.2 above). All showed an increase in indicators of compliance with local-level smokefree policy.

In the **cohort study** by **Stillman 1990 [USA +]**, during the 8 months before the local (hospital board's) smokefree buildings policy was introduced, 13% visitors (of 424 visitors observed) were recorded actively smoking in two of the hospital cafeterias with a significant decrease to 0.3% visitors (equivalent to 1 visitor of 329 observed) recorded at 1 and 6 months after the policy was introduced (p<0.0001). A similar observation in four lounge areas of the hospital found a significant decrease in observed visitors smoking from 41% (of 64 visitors observed) to 0% (of 68 visitors observed) before and after the smokefree policy was introduced (p<0.0001). In **Kvern 2006's [Canada -] before and after study (with different sample)**, the number of contacts security personnel had with visitor smokers decreased from 173 in the first month post implementation of a local (regional health authority's) smokefree grounds policy to 86 in the second month post-implementation to 26 in the third month post-implementation.

### Visitor Compliance with Smokefree: Smoking Behaviour (Acute & Maternity)

**Evidence statement 1.4:** There is **weak** evidence from two cohort studies, one in the USA **(Stillman 1990 [+])** and one in Canada **(Kvern 2006 [-])**, in an **acute and maternity setting** that implementation of local smokefree policies with supporting strategies decreases hospital visitor smoking.

**UK Applicability:** This evidence was conducted outside the UK, however one of the two studies' policy covers smokefree grounds (a policy implemented in parts of the UK) and there is no reason to believe the effect is not applicable to the UK setting.

In the USA, **Stillman 1990** [+] reported a significant decrease in observed visitor smoking in hospital cafeterias and lounge areas at 1 and 6 months after the local (hospital board's) smokefree buildings policy was introduced (p<0.0001). **Supporting strategies** included written policies, an implementation committee, cessation support, an internal media and educational campaign and free health checks for employees. **Kvern 2006** [-] in Canada reported that the number of contacts security personnel had with visitor smokers on hospital grounds decreased over 1, 2 and 3 months post-implementation of a local (regional health authority's) smokefree grounds policy. **Supporting strategies** included: written policies, an implementation committee, signage, staff meetings, notices in staff payslips, cessation support, pharmacotherapies, temporary abstinence support for inpatients, moving of ashtrays and shelters to the site periphery, staff training, media campaigns, bilingual information sheets for patients and the public and information on health organisations' websites.

### 3.1.3.3 Patient Compliance with Smokefree: Smoking Behaviour (Acute & Maternity)

One before and after study in acute and maternity setting reports outcomes relating to patients observed smoking in hospital grounds (see study descriptions in Figure 3.1 and Table 2.2 above). It showed an increase in indicators of compliance with local-level smokefree policy.

**Kvern 2006's [Canada -] before and after study (with different sample)** reported that the number of contacts security personnel had with inpatient smokers decreased from 65 in the first month post implementation of a local (regional health authority's) smokefree grounds policy to 14 in the second month post-implementation to 16 in the third month post-implementation.

### Patient Compliance with Smokefree: Smoking Behaviour (Acute & Maternity)

**Evidence statement 1.5:** There is **weak** evidence from one before and after study in Canada (**Kvern 2006** [-]) about the impact of local smokefree policies with supporting strategies on inpatient smoking behaviour in an **acute and maternity setting**.

**UK Applicability:** This evidence was conducted outside the UK, however the policy covers smokefree grounds (a policy implemented in parts of the UK) and there is no reason to believe the effect is not applicable to the UK setting.

There is **weak** evidence from one cohort study in Canada (**Kvern 2006** [-]) that the number of inpatients challenged about smoking on hospital grounds by security personnel decreased over 1, 2 and 3 months post-implementation of a local (regional health authority's) smokefree grounds policy with supporting strategies. **Supporting strategies** included written policies, an implementation committee, signage, staff meetings, notices in staff payslips, cessation support, pharmacotherapies, temporary abstinence support for inpatients, moving of ashtrays and shelters to the site periphery, staff training, media campaigns, bilingual information sheets for patients and the public and information on health organisations' websites.

# 3.1.3.4 All Hospital Users' Compliance with Smokefree: Smoking Behaviour (Acute & Maternity)

Two before and after studies in an acute and maternity setting, report outcomes relating to observed smoking in contrary to smokefree policy (see study descriptions in Figure 3.1 and Table 2.2 above). All showed an increase in indicators of compliance with local-level smokefree policy.

In a before and after study (with different sample), Donchin 2004 [Israel +] found a significant reduction in observed smoking (by employees, patients, or visitors) in unauthorized areas was reported by staff in the hospital building after implementation of a local (hospital board's) smokefree buildings policy: frequently observe smoking in unauthorized places (63.2% pre- vs. 41.4% post-, p value not given), occasionally observe smoking in unauthorized places (22.6% pre- vs. 16.3% post-, p value not given), never observe smoking in unauthorized places (14.2% pre- vs. 42.3% post-, p<0.001). Smokers and non-smokers responded similarly in the pre-policy survey. However, smokers were less likely to report observation of smoking in unauthorized places than non-smokers post-policy (p=0.03). No significant association was found for gender, age or occupation. **Kvern 2006's [Canada -] before and after study (with different sample)** reported that, over 6 days of observation covering five locations and four standard break-times, 1 month before implementation of a local (regional health authority's) smokefree grounds policy n=314 (tertiary care centre) and n=115 (long-term care facility) people were observed smoking on facility grounds. Post-policy, at the same times and locations 1 month later, the number of people observed smoking on facility grounds

had reduced to n=32 (tertiary care centre) and n=6 (long-term care facility). No further statistical analysis was provided.

### All Hospital Users' Compliance with Smokefree: Smoking Behaviour (Acute & Maternity)

**Evidence statement 1.6:** There is **weak** evidence from two before and after studies in Canada (**Kvern 2006** [-]) and Israel (**Donchin 2004** [+]) in an **acute and maternity setting** that local smokefree policy implementation with supporting strategies decreases observed smoking amongst all hospital users as a whole (patients, staff and visitors).

**UK Applicability:** This evidence was conducted outside the UK, however one of the two studies' policy covers smokefree grounds (a policy implemented in parts of the UK) and there is no reason to believe the effect is not applicable to the UK setting.

In Israel, **Donchin 2004** [+] reported a significant reduction in observed smoking (p<0.001), frequently observed smoking (p value not reported) and occasionally observed smoking (p value not reported) by employees of other employees, patients, or visitors in unauthorized areas in the hospital following the implementation of a local (hospital board's) smokefree buildings policy, measured 3 months before and 6-9 month after implementation. **Supporting strategies** included an implementation committee, posters/signage, staff letters/payslip notes, incorporating the policy launch with World No Tobacco Day, notices on staff bulletin boards and notification by supervisors. In Canada, **Kvern 2006** [-] reported that the number of people observed smoking on facility grounds had reduced between 1 month pre-implementation of a local (regional health authority's) smokefree grounds policy and 1 month post-implementation. **Supporting strategies** included written policies, an implementation committee, signage, staff meetings, notices in staff payslips, cessation support, pharmacotherapies, temporary abstinence support for inpatients, moving of ashtrays and shelters to the site periphery, staff training, media campaigns, bilingual information sheets for patients and the public and information on health organisations' websites.

### 3.1.3.5 Air Quality in Acute & Maternity Settings

Two before and after studies and two cohort studies report outcomes relating to air quality in an acute and maternity setting (see study descriptions in Figure 3.1 and Table 2.2 above). All showed an increase in indicators of compliance with local-level smokefree policy or national smokefree legislation.

Two studies used objective measures of air quality. A **before and after study** by **Fernandez 2008** [Spain +], reported that 198 standard locations across 44 hospitals were sampled for vapour-phase nicotine before and after the implementation of a smokefree policy to comply with national indoor smokefree legislation (in Sep-Dec '05 and in Sep-Dec '06 respectively). Airborne nicotine was detected in 96.5% of the locations in 2005 (191/198) and decreased to 66.2% of the locations in 2006 (131/198 sample). No p-value reported. The overall median nicotine concentration level significantly declined by 56.5%, from 0.23 mcg/m3 (IQR, 0.13–0.63) in 2005 (pre-implementation) to 0.10 mcg/m3 (Inter quartile range (IQR) 0.02–0.19) in 2006 (post-implementation) (p<0.01). There were no sub-group differences in median nicotine concentrations before and after smokefree implementation by the type of hospital (county, reference or university) or the size of hospital (number of beds and number of employees). Median nicotine concentration levels declined significantly in all seven locations measured across the 44 hospitals between 2005 and 2006.

Before smokefree implementation to comply with the legislation, median nicotine concentrations were highest in cafeterias (0.62 mcg/m³, IQR 0.23–3.43), followed by top-floor fire escapes (0.31 mcg/m³, IQR 0.14–0.87) dropping by 83.9% (to 0.10 mcg/m³, IQR 0.02–0.18) and by 51.6% (to 0.15 mcg/m³, IQR, 0.02–0.22), respectively (p<0.01). Before smokefree legislation, median nicotine concentrations were lowest in staff dressing rooms (in the surgical area) (0.18 mcg/m³, IQR 0.18–1.17) dropping by 83.3% (to 0.03 mcg/m³, IQR 0.02–0.22, p<0.05). The greatest declines in median nicotine concentration levels after smokefree implementation occurred in general surgery hospitalization unit corridors, dropping by 97.8% (from 0.23 mcg/m³, IQR 0.09–0.42) to concentrations under the limit of quantification (0.01 mcg/m³, IQR 0.01–0.14, p<0.01); and in general medicine hospitalization unit corridors, dropping by 97.2% (from 0.18 mcg/m³, IQR 0.10–0.33) to concentrations also under the limit of quantification (0.01 mcg/m³, IQR 0.01–0.10, p<0.01).

Following the implementation of smokefree to comply with national legislation, airborne nicotine concentrations declined to a lesser extent in the emergency department waiting rooms, by 30.4% (from 0.23 mcg/m³ (IQR 0.15–0.52) to 0.16 mcg/m³ (IQR 0.7–0.24), p<0.01), and at the main hall entrance, by 31.6% (from 0.19 mcg/m³ (IQR 0.13–0.63) to 0.13 mcg/m³ (IQR 0.06–0.22), p<0.01). For the 33 hospitals where airborne nicotine concentrations levels were measured in the cafeterias, before the smokefree legislation was implemented, smoking was still totally permitted in the cafeteria in 3 hospitals, partially permitted in the cafeteria in six hospitals and already totally prohibited in the cafeteria in 24 hospitals. The median nicotine concentrations were highest in cafeterias where smoking was partially permitted (3.67 mcg/m³ (IQR, 3.04–6.25)) and totally permitted before the ban (3.61 mcg/m³ (IQR, 0.82–11.48)) dropping by 93.2% (to 0.25 mcg/m³ (IQR, 0.03–0.42), p<0.01) and by 97.0% (to 0.11 mcg/m³ (IQR, 0.05–0.19), p=0.109) after the ban, respectively. The median nicotine concentration level was already low in hospital cafeterias where smoking was already prohibited in 2005 (0.48 mcg/m³ (IQR 0.18–0.68)) and declined by 81.3% after implementation (to 0.09 mcg/m³ (IQR, 0.02–0.17), p<0.01).

In a **cohort study, Stillman 1990 [USA +]** used passive diffusion nicotine monitors to measure atmospheric nicotine vapour as a proxy for environmental tobacco smoke (ETS) levels in seven indoor locations around the hospital at 1 and 8 months pre-implementation of a local (hospital board's) smokefree buildings policy and 8 months post-implementation. In six locations there was a significant decrease in median levels of nicotine concentrations after smokefree was implemented: in visitor/patient waiting areas (from 3.88 to 0.28 mcg/m³) and in cafeterias (from 7.06 to 0.22 mcg/m³) (both p<0.001); in staff lounges (from 2.43 to 0.12 mcg/m³) and in offices (from 2.05 to 0.12 mcg/m³) (both p<0.01); in corridors and elevators (from 2.28 to 0.20 mcg/m³) and in patient areas (from 0.84 to 0.12 mcg/m³) (both p<0.05). The decrease in median concentration of vapour-phase nicotine in restrooms of to 17.71 to 10.00 mcg/m³ was not significant, and the levels of ETS were high before and after implementation of smokefree.

Wheeler 2007 [USA -] in a before and after study reported that significantly fewer employees at site one reported that they had to walk through cigarette smoke on campus after implementation of a local (university hospital board's) smokefree indoors and outdoors policy than before implementation (18.0% vs. 43.1%, p<0.0001). In the interrupted time series by Martinez 2008 [Spain +], it is reported that smokefree policy was introduced progressively from 1997: in 2003, smoking was only permitted in one smoking area exclusively for employees, and in July 2005 the Hospital became entirely smokefree to comply with national indoor smokefree legislation in Spain. In a series of annual cross-sectional surveys from 2001-2006, hospital staff were asked to estimate the number of hours they are exposed to environmental tobacco smoke during their shift. The proportion of employees who reported working in a smokefree environment (i.e. reported exposure to ETS for 0 hours during their shifts) increased significantly from 33.0% (95% CI: 26.2-39.7) in 2001

(pre-implementation) to 91.4% (95% CI: 87.3-94.6) in 2006 (1 year post-implementation). One year after smokefree implementation, some hospital employees still reported being exposed to ETS during their shifts: 5.3% (95% CI: 2.4-8.1) were exposed for <1 hour in 2006 (a significant decrease from 46.3% in 2001 (95% CI: 39.1-53.4)); and 1% (95% CI: 0-2.2) were exposed for 1 to 4 hours in 2006 (a significant decrease from 18.1% in 2001 (95% CI: 12.6-23.6)).

### **Air Quality in Acute & Maternity Settings**

**Evidence statement 1.7:** There is evidence from two before and after studies, one in the USA (Wheeler 2007 [-] and one in Spain (Fernandez 2008 [+]), one interrupted time series in Spain (Martinez 2008 [+]) and one cohort study in the USA (Stillman 1990 [USA +]) about the impact of local-level policy and national legislation for smokefree on air quality in an acute and maternity setting.

**UK Applicability:** This evidence was conducted outside the UK and the policy or national legislation covered in most (indoor smokefree) is already national legislation in the UK, however one study's policy covers smokefree grounds and buildings (a policy implemented in parts of the UK); there is no reason to believe the effect is not applicable to the UK setting.

- (a) There is moderate evidence from one before and after study in Spain (Fernandez 2008 [+]) and one cohort study in the USA (Stillman 1990 [+]) using objective measures that local-level policy and national legislation for smokefree implementation with supporting strategies decreases atmospheric nicotine vapour measurements. Fernandez 2008 [+] in Spain reported that median nicotine concentration levels declined significantly in all seven locations measured across the 44 hospitals over the 4 months pre-implementation to the same period 1 year post-implementation of national indoor smokefree legislation in Spain. The overall median nicotine concentration level significantly declined from pre- to post-implementation (p<0.01). There were no sub-group differences in median nicotine concentrations before and after indoor smokefree legislation implementation by the type or size of hospital and number of employees. Supporting strategies included cessation support to professionals, patients and visitors, staff training in tobacco control and guaranteeing common follow up and evaluation. In the USA, Stillman 1990 [USA +] reported a significant decrease in median levels of nicotine concentrations 8 months after the local (hospital board's) smokefree buildings policy was implemented, compared with 8 months before implementation: in visitor/patient waiting areas and in cafeterias (both p<0.001); in staff lounges and in offices (both p<0.01); in corridors and elevators and in patient areas (both p<0.05). Supporting strategies included written policies, an implementation committee, cessation support, an internal media and educational campaign and free health checks for employees.
- (b) There is **weak** evidence from one before and after study in the USA (**Wheeler 2007** [-]) and one interrupted time series in Spain (**Martinez 2008** [+]) that local-level policy and national legislation for smokefree implementation with supporting strategies decreases perceived or actual exposure to environmental tobacco smoke (subjective measures). In the USA, **Wheeler 2007** [**USA** -] reported significantly fewer employees claiming that they had to walk through cigarette smoke on campus 10 months after the implementation of a local (university hospital board's) smokefree indoors and outdoors policy, than 3 months before the policy (p<0.0001). **Supporting strategies** included written policies, an implementation committee, posters, staff meetings, letters in staff payslips, patient appointments letters, cessation support, pharmacotherapies and announcements in local media. In Spain, **Martinez 2008** [+] reported the proportion of employees who claimed to work in a smokefree environment increased significantly from 2 years pre- to 1 year post-implementation of national indoor smokefree legislation in Spain, 95% CI: 26.2-39.7 in 2001 to 95% CI: 87.3-94.6 in 2006. The

proportion who reported they were exposed for <1 hour and for 1-4 hours decreased significantly from pre to post ban. *Supporting strategies* included the closure of smoking rooms and staff training.

### 3.1.3.6 Other Indicators of Smokefree Compliance (Acute & Maternity)

One cohort study used other indicators of compliance with local-level smokefree buildings policy. It measured the quantity of cigarette butts in ashtrays, and examined records for fire incidents due to negligent smoking.

### Cigarette Butts from Ashtrays

One cohort study in an acute and maternity setting reported outcomes relating to the presence of cigarette butts from ashtrays (see study descriptions in Figure 3.1 and Table 2.2 above). The study found mixed results but an increase in indicators of compliance with local-level smokefree policy in most of the locations measured.

In a **cohort study, Stillman 1990 [USA +]**, morning and afternoon counts of cigarette butts from ashtrays at the hospital's elevator lobbies, waiting lounges and hospital entrances at the parking garages were conducted monthly in the 6 months before implementation of a local (hospital board's) smokefree buildings policy and at one, 3 and 6 months following implementation. (Ashtrays remained in place after implementation as they were wall-mounted). A significant reduction of 80.7% in counts was recorded in the elevator lobby areas after smokefree implementation (from n=958 to n=184, p<0.01) and a significant decrease of 96.8% was recorded in the waiting lounges after implementation (from n=342 to n=11, p<0.01). There was a non-significant increase of 7.7% in the number of butts recorded in ashtrays at the hospital entrances at the parking garages (from n=90 to n=97); the change was only significant (p<0.05) for the morning count in this location which increased by 88.2% (from n=17 to n=32).

### Fire Incidents Due to Negligent Smoking

One cohort study in an acute and maternity setting reports outcomes relating to fires caused by negligent smoking (see study descriptions in Figure 3.1 and Table 2.2 above), which showed an increase in compliance with local-level smokefree buildings policy.

**Stillman's 1990 [USA +] cohort study** reports that in the 4 years preceding the implementation of a local (hospital board's) smokefree buildings policy, there was an average of 20 fire incidents per year in the hospital (range, 12-29 incidents). There were no fire incidents due to negligent smoking within the first year of the smokefree policy.

### Other Indicators of Smokefree Compliance (Acute & Maternity)

**Evidence statement 1.8:** There is **inconsistent** evidence from one cohort study in the USA (**Stillman 1990 [+]**) in an **acute and maternity setting** that implementation of the local smokefree buildings policy with supporting strategies decreases the presence of cigarette butts in ashtrays. In the USA, **Stillman 1990 [+]** found a significant reduction in counts in indoor locations: the elevator lobby areas (p<0.01) and waiting lounges (p<0.01) in the 6 months after smokefree implementation of the local (hospital board's) smokefree buildings policy compared with the 6 months before. There was a non-significant increase in the number of butts recorded in ashtrays at the hospital entrances at the parking garages and the change was only significant (p<0.05) for the morning count in this location.

**Supporting strategies** included written policies, an implementation committee, cessation support, an internal media and educational campaign and free health checks for employees.

**UK Applicability:** This evidence was conducted outside the UK and the policy covered (indoor smokefree) is already national legislation in the UK. However there is no reason to believe the effect is not applicable to the UK setting.

**Evidence statement 1.9**: There is **weak** evidence from one cohort study in the USA **(Stillman 1990 [+])** in an **acute and maternity setting** that implementation of the local (hospital board's) smokefree buildings policy with supporting strategies decreases fire incidents due to negligent smoking between the total 4 years before implementation to the total 1 year after implementation. **Supporting strategies** included written policies, an implementation committee, cessation support, an internal media and educational campaign and free health checks for employees.

**UK Applicability:** This evidence was conducted outside the UK and the policy covered (indoor smokefree) is already national legislation in the UK. However there is no reason to believe the effect is not applicable to the UK setting.

# 3.1.4 Supporting strategies and indicators of compliance with smokefree policy: Mental Healthcare Settings

This section covers studies conducted in mental health settings, and is organised into the following three measured outcome sub-headings: patient compliance with smokefree: requests to terminate smoking; patient compliance with smokefree: smoking-related contraband; and air quality in mental healthcare settings.

# Figure 3.2: Study descriptions for studies with supporting strategies and indicators of compliance with smokefree policy: mental healthcare settings

### Erwin 1991 [USA -] interrupted time series

This study presents the reactions of 29 nursing staff members on two inpatient psychiatric wards at a Veterans Affairs hospital who experienced the transition to smoke-free status with the introduction of a local (US Department of Veterans Affairs) smokefree buildings policy. Assessments were conducted before implementation, and at 1 week and 4 weeks following implementation. Outcomes relevant to this review were only reported for two post-implementation time points. Nursing interventions included encouraging patients to participate in smoking cessation groups and addressing patients with the urge to smoke to support the strategy.

### Patten 1995 [USA +] uncontrolled before and after study (with different sample)

This study evaluates the effect of a local (hospital board's) smokefree buildings and smokefree grounds policy on the behaviour of inpatients. Hospital chart data were examined for the 3 months prior to implementation and the 3 months post implementation. The strategy was supported by an implementation committee, weekly patient cessation support groups, pharmacotherapies, written information for patients and staff education sessions on the treatment of nicotine dependence.

### Matthews 2005 [USA -] uncontrolled before and after study (with different sample)

This study aimed to evaluate the implementation of a local (hospital's) smokefree buildings policy on an acute crisis stabilization (psychiatric) unit for men. Assessments were conducted with 14 staff 3 months prior to implementation and 13 staff 3 months post-implementation. The strategy was supported by patient education about nicotine addiction and withdrawal and pharmacotherapies.

### Rauter 1997 [USA +] cohort study

This study described the effects of a local (hospital's) smokefree buildings policy (introduced on January 1st 1991) in a major 145-bed psychiatric hospital, focussing on assault rates and other indicators. Assessments were made twice pre implementation at 15 months (Oct '89-Mar '90) and 3 months (Oct '90-Dec '90), immediately after implementation (Jan '91-Mar '91) and 1 year post implementation (Jan '92-Jun '92). Patients wishing to participate in smoking reduction workshops were urged to do so, but no other supporting strategies for the policy were reported.

### Etter 2008 [Switzerland +] uncontrolled before and after study (with different sample)

This study compares the acceptability and efficacy of a partial and total smoking ban (via the local (hospital administration's) smokefree buildings policy) amongst 240 patients and staff in an inpatient psychiatric hospital. Assessments were conducted prior to implementation, 2 months post partial implementation, 20 months post partial implementation/pre total implementation and 3 to 5 months post total implementation of the smokefree buildings policy. The strategy was supported by posters and/or signage, cessation support, pharmacotherapies, closure of smoking rooms and staff training.

Vorspan 2009 (before and after study in different sample and cross sectional study, France, +) This study evaluated smoking exposure in employees of a psychiatric facility in France, after the implementation of national indoor smokefree legislation in France. Assessments were conducted 1 month before and 1 month after the introduction of the policy. Supporting strategies included pharmacotherapies for patients and staff, closure of smoking rooms and evaluation of patients for smoking breaks.

## 3.1.4.1 Patient Compliance with Smokefree: Requests to Terminate Smoking (Mental Healthcare)

One interrupted time series and one before and after study in a mental healthcare setting reported outcomes relating to patients' compliance by requests from staff to terminate their smoking (see study descriptions in Figure 3.2 and Table 2.1 above). All showed a decrease in indicators of compliance with local-level smokefree policy.

In **Erwin's 1991 [USA -] interrupted time series**, there was an increase in the proportion of nursing staff reporting that they requested patients to terminate smoking a lit cigarette, from 30% and 20% (Wards A and B) 1 week post-implementation to 63% and 40% respectively 4 weeks post-implementation of a local (US Department of Veterans Affairs) smokefree buildings policy (no p values calculated). In **Patten's 1995 [USA +] uncontrolled before and after study** examining hospital chart data, there was a significant increase in the frequency of smoking in the hospital room from zero to 18 instances between 3 months pre- and 3 months post-implementation of a local (hospital board's) smokefree buildings and smokefree grounds policy (p<0.05).

### Inpatient Compliance with Smokefree: Requests to Terminate Smoking (Mental Healthcare)

**Evidence statement 1.10:** There is **weak** evidence from one interrupted time series in the USA (**Erwin 1991** [-]) and one before and after study in the USA (**Patten 1995** [+]) that implementation of local smokefree policies, one indoors only (**Erwin 1991** [-]) and one indoors and outdoors (**Patten 1995** [+], both in the USA), with supporting strategies may increase inpatient smoking violations in a **mental healthcare setting.** 

**UK Applicability:** This evidence was conducted outside the UK and the policy covered in one (indoor smokefree) is already national legislation in the UK however the other study's policy covers smokefree grounds and buildings (a policy implemented in parts of the UK); there is no reason to believe the effect is not applicable to the UK setting.

One interrupted time series (**Erwin 1991 [USA -**]) reported an increase in nursing staff requesting inpatients cease smoking a lit cigarette, between 1 week post-implementation and 4 weeks post-implementation of a local (US Department of Veterans Affairs) smokefree buildings policy (no p values calculated). *Supporting strategies* were based around nursing interventions, including encouraging patients to participate in smoking cessation groups and addressing patients with the urge to smoke. One before and after study (**Patten 1995 [USA +**]) found that the frequency of smoking in the hospital room according to chart reports increased significantly between 3 months pre- and 3 months post-implementation of a local (hospital board's) smokefree buildings and smokefree grounds policy (p<0.05). *Supporting strategies* included an implementation committee, weekly patient cessation support groups, pharmacotherapies, written information for patients and staff education sessions on the treatment of nicotine dependence.

# 3.1.4.2 Patient Compliance with Smokefree: Smoking-Related Contraband (Mental Healthcare)

One before and after study, one cohort study and one interrupted time series, all in a mental healthcare settings reported outcomes relating to patient's smoking-related contraband (see study descriptions in Figure 3.2 and Table 2.1 above). All showed a decrease in indicators of compliance with local-level smokefree policy.

In an uncontrolled before and after study (with different sample) (Matthews 2005 [USA -]), two of the 14 nursing staff respondents anticipated an increase in male inpatients' smoking-related contraband 3 months before the local (hospital's) smokefree buildings policy was implemented. There was a significant increase to seven of 13 respondents reporting a perceived increase in contraband post-implementation (p=0.05). No significant differences were found between the 3 months before and after the ban was implemented related to the total number of instances of contraband.

Rauter's 1997 [USA +] cohort study, using data from hospital incident reports found 25 reports of possession of unauthorised cigarettes or matches in the 3 months prior to the implementation of a local (hospital's) smokefree buildings policy, 20 of these reports in the final month. There was an increase to 36 reports of contraband possession in the first 3 months of the smokefree policy. For the same period 1 year later, 12 incidents of contraband possession were recorded. (No further statistical analysis was provided.)

In **Erwin's 1991 [USA -] interrupted time series**, there was a decline in the proportion of nursing staff reporting that they had discouraged family or significant others from "smuggling" cigarettes to inpatients, from 40% and 75% (Wards A and B) 1 week post-implementation to 20% and 60% respectively 4 weeks post-implementation of a local (US Department of Veterans Affairs) smokefree buildings policy (no p values calculated).

### Inpatient Compliance with Smokefree: Smoking-Related Contraband (Mental Healthcare)

Evidence statement 1.11: There is weak evidence from one before and after study in the USA (Matthews 2005 [-]), one interrupted time series in the USA (Erwin 1991 [-]) and one cohort study in the USA (Rauter 1997 [+]) in mental health settings that local policies for smokefree implementation indoors with supporting strategies increases occurrences of inpatient's smoking related contraband, although this is not maintained.

**UK Applicability:** This evidence was conducted outside the UK and the policy covered (indoor smokefree) is already national legislation in the UK. However there is no reason to believe the effect is not applicable to the UK setting.

Matthews 2005 [-] in the USA reported that 3 months after the implementation of a local (hospital's) smokefree buildings policy, there was a rise in nursing staff respondents reporting a perceived increase in male inpatients' smoking-related contraband post-implementation compared with respondents anticipating an increase in male inpatients' smoking-related contraband 3 months pre-implementation (p=0.05). No significant differences were found between the total number of recorded instances of contraband related to the 3 months before and 3 months after the smokefree policy was implemented. Supporting strategies included patient education about nicotine addiction and withdrawal and pharmacotherapies. Erwin 1991 [-] in the USA reported a decline in nursing staff reporting that they had discouraged family or significant others from "smuggling" cigarettes to inpatients, between 1 week post-implementation and 4 weeks post-implementation of a local (US Department of Veterans Affairs) smokefree buildings policy (no p values were calculated). **Supporting strategies** were based around nursing interventions, including encouraging patients to participate in smoking cessation groups and addressing patients with the urge to smoke. Rauter 1997 [-] in the USA reported instances of possession of unauthorised cigarettes and matches were raised in the 3 months before a local (hospital's) smokefree buildings policy was initiated in the psychiatric hospital's buildings, and in the first 3 months of smokefree. For the same period 1 year later, recorded incidents of contraband possession had dropped by two-thirds (no statistical analysis reported). Patients wishing to participate in smoking reduction workshops were urged to do so, but no other supporting strategies for the policy were reported.

### 3.1.4.3 Air Quality in Mental Healthcare Settings

Two before and after studies in a mental healthcare setting reported outcomes relating to perceived or actual exposure environmental tobacco smoke (ETS); and one of these before and after studies also reported outcomes relating to annoyance from (ETS) (see study descriptions in Figure 3.2 and Table 2.1 above). All showed an increase in indicators of compliance with local-level smokefree policy or national smokefree legislation.

In Etter's 2008 [Switzerland +] uncontrolled before and after study (with different samples), between 2003 (2 years pre-) and 2006 (1 year post-implementation of a local (hospital administration's) smokefree buildings policy), there was a significant increase in the percentage of non-smoker inpatients reporting that they were 'absolutely not' annoyed by ETS in their unit in bedrooms (61.5% to 76.9%, p=0.108), in dining rooms (38.5% to 80.8%, p=0.007) and in corridors (38.5% to 69.2%, p=0.162). For the same time period, there was a significant increase in the percentage of non-smokers staff reporting that they were 'absolutely not' annoyed by ETS in their unit in dining rooms (31.0% to 81.00%, p<0.001) and a significant increase in bedrooms (23.8% to 45.2%, p=0.095), and in corridors (23.8% to 52.4%, p=0.023). After the 2006 total ban, 15.8% of non-smokers (staff and inpatients) reported that they were 'a lot' or 'somewhat' annoyed by ETS in their

unit in bedrooms, 13.6% in corridors and 1.8% in dining rooms (no p values given). Non-smoker staff reported more annoyance from ETS than inpatients across all surveys.

The same study (Etter 2008 [Switzerland +]) examined perceived or actual exposure to environmental tobacco smoke. Between 2003 (2 years pre-) and 2006 (1 year post-implementation of a local (hospital administration's) smokefree buildings policy), there was a non-significant increase in the percentage of non-smoker inpatients reporting that they were 'never' exposed to ETS in their unit in bedrooms (69.2% to 88.5%, p=0.058), in dining rooms (30.8% to 73.1%, p=0.09) and in corridors (23.1% to 65.4%, p=0.029). Over the same time period, there was a significant increase in the proportion of non-smoker staff reporting that they were 'never' exposed to ETS in their unit in bedrooms (16.7% to 31.0%, p=0.041), in dining rooms (26.2% to 71.4%, p=0.004) and in corridors (9.5% to 38.1%, p=0.006). After the 2006 total ban, 31% of non-smokers (staff and inpatients) reported that they were 'often' or 'sometimes' exposed to ETS in their unit in bedrooms, 12.0% were 'often' exposed to ETS in corridors (no p values given) and none reported that they were 'often' exposed to ETS in dining rooms and offices. Non-smoker staff reported more exposure to ETS than inpatients across all surveys.

In a before and after study, with the same sample after (Vorspan 2009 [France +]), reported that 1 month before the implementation of national indoor smokefree legislation in France, 83% (n=34) of non-smoking staff in the psychiatry department had a median of Ong/ml cotinine level, thus defined as "non-exposed" to ETS at work (cotinine ≤25ng/ml); 17% (n=7) of the staff had cotinine levels >25ng/ml and were defined as "exposed" to ETS at work pre-legislation. (Exposed sub-sample characteristics: none lived with a smoker; occupation: nurse-assistant (n = 4), nurse (n = 2), pharmacist (n = 1); mean age 47 years; n=5 women; all worked on the ground floor (44% ground floor staff)). One month after the implementation of a national indoor smoking legislation, 83% (n=34) of non-smoking staff in the psychiatry department remained "non-exposed" to ETS at work (median of Ong/ml cotinine level). In the sub-sample of "exposed" non-smokers (n=7), 1 month after the implementation of an indoor smoking legislation there was a significant 8ng/ml decrease in mean cotinine level from 40 (SD=17) ng/ml pre-legislation to 32 (SD=8) ng/ml post-legislation (p=0.045) but this sub-sample remained "exposed" (>25ng/ml) cotinine.

### **Air Quality in Mental Healthcare Settings**

Evidence statement 1.12: There is moderate evidence from two before and after studies, one in Switzerland (Etter 2008 [+] and one in France (Vorspan 2009 [+]), about the impact of local-level policy and national legislation for smokefree implementation on air quality in a mental healthcare setting. Both studies found that indoor smokefree implementation with supporting strategies decreases perceived or actual exposure to environmental tobacco smoke, whereas the Swiss study (Etter 2008 [+]) also reported that non-smoking inpatient and staff reports of annoyance from environmental tobacco smoke also decreased after the implementation of the local indoor smokefree policy.

**UK Applicability:** This evidence was conducted outside the UK and the policy or national legislation covered (indoor smokefree) is already national legislation in the UK however there is no reason to believe the effect is not applicable to the UK setting.

(a) Impact on Hospital Staff: From 2 years pre- to 1 year post-implementation of a local (hospital administration's) smokefree buildings policy, **Etter 2008 [+]** in Switzerland found there was a significant increase in the percentage of non-smokers staff reporting that they were 'absolutely not' annoyed by ETS in their unit in dining rooms (p<0.001) and corridors (p=0.023). Between 2003 (no

indoor smokefree policy) and 2006 (total indoors smokefree), there was a significant increase in the proportion of non-smoker staff reporting that they were 'never' exposed to ETS in their unit in bedrooms (p=0.041), dining rooms (p=0.004) and corridors (p=0.006). Non-smoker staff reported more exposure to ETS than patients across all surveys. *Supporting strategies* included signage, cessation support, pharmacotherapies, closure of smoking rooms and staff training. Vorspan 2009 [+] in France reported that in a sub-sample of staff classified as "exposed" [to ETS] non-smokers preban, 1 month after the implementation of national indoor smokefree legislation in France there was a significant decrease in mean cotinine level (p=0.045). *Supporting strategies* included pharmacotherapies for patients and staff, closure of smoking rooms and evaluation of patients for smoking breaks.

(b) Impact on Inpatients: From 2 years pre- to 1 year post-implementation of a local (hospital administration's) smokefree buildings policy, **Etter 2008 [+]** in Switzerland found there was a significant increase in the percentage of non-smoker inpatients reporting that they were 'absolutely not' annoyed by ETS in their unit in dining rooms (p=0.007). Between 2003 (no indoor smokefree policy) and 2006 (total indoors smokefree), there was a non-significant increase in the percentage of non-smoker inpatients reporting that they were 'never' exposed to ETS in their unit in corridors (p=0.029). **Supporting strategies** included signage, cessation support, pharmacotherapies, closure of smoking rooms and staff training.

### 3.2 Q2: Are There Any Unintended Consequences from Adopting **Smokefree Approaches in Acute And Maternity Care Settings?**

Nine studies were identified and included in the review which addressed this question. The outcomes measures of effects of smokefree implementation for each study are presented in Table 3.2 and the studies are summarised in full detail in the evidence tables in Appendix 7.

This section covers studies conducted in secondary care acute and maternity settings, and is organised into the following two measured outcome sub-headings: other consequences from smokefree for patients; and other consequences from smokefree for staff. The findings from the studies are presented (studies are annotated with the country and internal validity score in parentheses following the citation).

Table 3.2: Outcome me	Table 3.2: Outcome measures of other consequences from smokefree by type of ban & study		
Title Study design	Type of ban	Outcomes measured: other consequences from smokefree implementation	
Smokefree Ground	Smokefree Grounds		
Hudzinski 1990	Smokefree building(s)	Number of staff by smoking behaviours (smoking	
[USA +]	Smokefree "other description":	status, cigs per day, smoking during/after work hours) (all self-reported using Likert-scales)	
Uncontrolled before-and- after study (with same sample after intervention)	A "comprehensive campus-wide smokefree environment"	Number of staff by cessation intention and behaviour (all self-reported using Likert-scales)	
·	Ban exclusions:		
	Patient smoking permitted on the acute psychiatry inpatient unit by physician approval.		
Gadomski 2010	Smokefree building(s)	Number of patients signing out against medical advice	
[USA +]	Smokefree	(hospital records)	
Uncontrolled before-and-	doorways/entrances	Mean inpatient volume per month (hospital records)	
after study (with different sample after	Smokefree grounds No description of how	Rates of inpatients smoking (self-report to admitting nurse)	
intervention)  Patient sample	comprehensive grounds ban is.	Number of NRT prescriptions for inpatients (hospital records)	
Uncontrolled before-and-		Rates of staff smoking (self-reported)	
after study (with same			
sample after			
intervention) Staff sample			
Wheeler 2007	Smokefree building(s)	Hospital utilisations (Monthly occupancy rates	
[USA -]	Smokefree vehicles	calculated using licensed bed and staffed bed counts,	
Uncontrolled before-and-	Smokefree grounds	Mean patient bed days and Mean daily censuses) (hospital records).	
after study (with	Smokefree "other	Number of employees reporting they are 'currently a	
different sample after intervention)	description":	cigarette smoker' (self-report).	

Review 6: Effectiveness of smokefree strategies in secondary care settings

	A# '	
	All property owned or leased.	Cessation support utilisation
	leuseu.	Mean employee resignations/terminations (hospital records).
		Mean employee new hires (hospital records).
Kvern 2006 [Canada -]	Smokefree building(s) Smokefree	Volume of nicotine patches and gum dispensed to inpatients (hospital records).
Uncontrolled before-and- after study (with different sample after intervention)	doorways/entrances Smokefree grounds	Measured but no pre-comparator; excluded from review:  volume of requests from staff for smoking cessation medication costs reimbursements (data records).
Ripley-Moffitt 2010 [USA +] Interrupted time series	Smokefree buildings Smokefree grounds "100% tobacco-free hospital campus"	Proportion of employee smokers by current quitting status (self-reported measure)
-		
Smokefree Indoors	-	
Daughton 1992 [USA -]	Smokefree building(s)  A "total indoor smoking	Number of staff trying to quit smoking (self-reported).
Uncontrolled before-and- after study (with same	ban"	Mean number of cigarettes during work hours; during work days; during non-work days (self-reported measures).
sample after intervention)		Measured but no pre-/post- comparator; excluded from review:  percentage of staff reporting decreased work
(Post-sample is a sub- sample of the pre- sample)		productivity (self-reported): percentage of staff reporting changed eating locations to smoke (self-reported).
Donchin 2004 [Israel +]	Smokefree building(s)	Mean cigs/day smoked by staff (self-reported measure)
Uncontrolled before-and- after study (with		Mean cigs/working hours smoked by staff (self-reported measure)
different sample after intervention)		Proportion of staff smokers by readiness to quit (based on self-reported answers to series of questions related to Prochaska's stages of change model)
Stillman 1990 [USA +]	Smokefree building(s)	Rate of current smoking by employees (self-reported measure)
Cohort study Prospective descriptive study		Measured but no post-comparator; excluded from review:  employee quit rates (self-reported measure)
Martínez 2008 [Spain +]	Smokefree "other description":	Rate of current smoking by employees (self-reported measure).
Interrupted time series 4 surveys between 2001-	The Hospital became "entirely smoke-free" in	Number of cigs/day smoked by employee smokers (self-reported measure).
2006	2005	Proportion of employee smokers reporting at least one previous attempt to quit smoking (self-reported measure).
		Proportion of employee smokers expressing their readiness to plan to quit (self-reported measure).

# Figure 3.2: Study descriptions for studies with supporting strategies and indicators of other consequences from adoption of smokefree: acute and maternity settings

# Gadomski 2010 [USA +] uncontrolled before and after study (with same sample – staff; with different sample – patients)

This study investigates the effect of a local (hospital's) smokefree buildings and smokefree grounds policy on inpatient smoking rates, number of patients signing out against medical advice, and the extended effects of the ban on employee smoking rates. Assessments were conducted before and after implementation at a single time point with staff and multiple time points with patients. Supporting strategies included pharmacotherapies, cessation support, a campus map detailing smokefree borders, and staff, community and patient education.

### Wheeler 2007 [USA -] uncontrolled before and after study

This study measured the impact of a local (university hospital board's) smokefree indoors and outdoors policy on employees and patients at 2 sites on a hospital campus. Pre ban assessments were conducted between 2003 and 2004; prior to full implementation at site one (a university hospital), and between the implementation of an employee only ban and full ban to also include patients and visitors at site 2 (a private children's hospital). Post ban assessments were conducted between August 2004 and October 2005. Supporting strategies included written policies, an implementation committee, posters, staff meetings, letters in staff payslips, patient appointments letters, cessation support, pharmacotherapies and announcements in local media.

### Kvern 2006 [Canada -] uncontrolled before and after study (with different sample)

This study evaluated the processes used to implement a local (regional health authority's) smokefree grounds policy. Assessments were conducted at a single time point before and after the implementation of the policy. Supporting strategies included written policies, an implementation committee, signage, staff meetings, notices in staff payslips, cessation support, pharmacotherapies, temporary abstinence support for inpatients, moving of ashtrays and shelters to the site periphery, staff training, media campaigns, bilingual information sheets for patients and the public and information on health organisations' websites.

### Hudzinski 1990 [USA +] uncontrolled before and after study (with same sample)

This study investigated the effects of tobacco smoke on employees and patients at a healthcare institution, the acceptance of a smokefree policy and the consequences of the policy for employees who were smokers. Assessments were conducted 6 months before, and at 6 and 12 months after the implementation of a local (medical foundation's) smokefree (campus) buildings and grounds policy. Supporting strategies included an implementation committee.

### Donchin 2004 [Israel +] uncontrolled before and after study (with different sample)

This study was a process and outcome evaluation of implementation of a local (hospital board's) smokefree buildings policy using 2 successive random-sample surveys among hospital employees, assessing attitudes towards the policy, changes in employee smoking behaviour and short term impact on smoking in unauthorised areas. Assessments were conducted 3 months before and between 6 and 9 months after the policy was introduced. Supporting strategies included an implementation committee, cessation support, smoking shelters erected outside the hospital building, bans on the sale of tobacco products on site, an information campaign 2 months before the policy was introduced, a press conference launch and fines for violations.

### Stillman 1990 [USA +] cohort study

This study evaluated a local (hospital board's) smokefree buildings policy in a large urban medical centre among employees at the hospital and school of medicine. Assessments were conducted

before and after implementation of the policy. Supporting strategies included written policies, an implementation committee, cessation support, an internal media and educational campaign and free health checks for employees.

### Martinez 2008 [Spain +] interrupted time series

This study examined the extent of compliance with smoking restrictions among hospital employees where a smokefree policy was progressively introduced, to comply with national indoor smokefree legislation in Spain. Assessments were conducted annually for 6 years after policy implementation. Supporting strategies included the closure of smoking rooms and staff training.

### Daughton 1992 [USA -] uncontrolled before and after study (with same sample)

This study examined the early and long term influence of a local (hospital's) smokefree buildings policy on smoking cessation rates, smoker behaviour and comfort in a hospital setting. Assessments were conducted at 5 and 17 months after policy implementation. Supporting strategies included an implementation committee, employee bulletins and newsletters, cessation support and an in-house media campaign.

### Ripley-Moffitt 2010 [USA +] interrupted time series

This study examined the influence of a local (hospital's) smokefree (campus) buildings and grounds policy on smoking behaviour amongst employees. Assessments were conducted immediately prior to the implementation of smokefree and at 6 months and 1 year after. Supporting strategies included posters, staff meetings, an employee newsletter and cessation support.

### 3.2.1 Other Consequences from Smokefree for Patients (Acute & Maternity)

This section is organised into the following sub-headings: hospital utilisation and patient retention; and patient NRT prescriptions and NRT use.

### 3.2.1.1 Hospital Utilization and Patient Retention (Acute & Maternity)

### **Hospital Utilizations**

Two uncontrolled before and after studies report outcomes relating to the impact of local policy implementation for smokefree buildings and grounds with supporting strategies on hospital utilizations in acute or maternity care settings (see study descriptions in Figure 3.2 and Table 2.2 above). Both showed no adverse change in effects from local-level smokefree policy implementation.

# Gadomski's 2010 [USA +] uncontrolled before and after study (with different patient samples) observes that for the 18 months before implementation of a local (hospital's) smokefree buildings and smokefree grounds policy, there was an average of 959 inpatients admitted per month and for the 23 months post-ban, there was an average of 988 inpatients admitted per month. The authors state "no adverse effects were observed on inpatient volume" (no statistical analysis presented). Inpatients were screened for smoking status by the admitting nurse. The monthly average of admitted patients who smoke was approximately 21.6% following the ban. The authors note that "There has been little variation in the percentage of inpatients who smoke pre-ban and post-ban except for the start-up period in 2006 and the onset of the 2007 respiratory illness season", however precise data is not reported.

In Wheeler's 2007 [USA -] uncontrolled before and after study at Site 1 (a university hospital), the 12-month mean licensed bed occupancy increased slightly from 57.0% before implementation of a

local (university hospital board's) smokefree indoors and outdoors policy to 58.1% postimplementation, similarly the 12-month mean staffed bed occupancy increased slightly from 87.2% pre-implementation to 87.8% post-implementation. Over the measured 24 months, the mean monthly occupancy rate using staffed beds and licensed beds was 87.4% and 57.5%, respectively. Comparing the 12-month means before and after smokefree implementation, the mean monthly number of patient bed days at site 1 was 7,012, with a low of 6,649 occurring before policy implementation (Nov 03) and a high of 7,409 occurring after implementation (Jul 05) (no statistical analysis presented). The Mean Daily Census for the 12 months pre-implementation was 228.2 and for post-implementation was 232.6. Over the 24 months of the study period, the Mean Daily Census was 230.1, with the lowest census (218.9) and the highest census (244.4) both occurring prior to implementation (in Aug 03 and Feb 04 respectively) (no statistical analysis presented). At site 2 (a private children's hospital) in Wheeler's 2007 [USA -] study, comparisons of the 6-month averages before and after implementation local (university hospital board's) smokefree indoors and outdoors policy show that the licensed bed occupancy rate increased slightly after implementation (from 73.3% to 74.7%) and the staffed bed occupancy rate declined slightly after implementation (from 79.3% to 71.6%). (There was a concurrent increase in the number of staffed beds over this period due to hospital expansion activities.) The mean monthly occupancy rate using staffed beds was 74.4%, with the lowest being 69.4% in May 2005 (post-implementation) and the highest being 82.8% in June 2004 (pre-implementation). The equivalent mean monthly occupancy rate for licensed beds was 73.8%, the lowest being 70.4% in August 2004 (pre-implementation) and the highest being 76.8% in June 2005 (post-implementation). Comparisons of the 6-month averages before and after implementation of the campus-wide smoke-free policy at site 2 show that the mean patient bed days increased slightly after implementation (from 6298 to 6413). During that period, the mean monthly patient days at site two were 6,305, with a low of 5,766 in Feb 05 and a high of 6,590 in May 04, both pre-implementation. The overall Mean Daily Census was 206.7, with August 2004 having the lowest Mean Daily Census (197.1, pre-implementation) and June 2005 having the highest Mean Daily Census (215.3, post-implementation). Comparisons of the six-month averages before and after implementation of the campus-wide smoke-free policy at site two show that the Mean Daily Census increased slightly after implementation (from 205.4 to 209.2). Overall demand for hospital services increased after implementation as indicated by 2% in mean patient bed days and mean daily censuses (no statistical analysis presented).

### Patients Signing Out Against Medical Advice

One uncontrolled before and after study reported outcomes relating to the impact of local policy implementation for smokefree buildings and grounds with supporting strategies on patients signing out against medical advice in acute or maternity care settings (see study descriptions in Figure 3.2 and Table 2.2 above). It showed no adverse change in effects from local-level smokefree policy implementation.

In **Gadomski 2010 [USA +]**, the proportion of inpatients signing out against medical advice giving the reason of 'having to smoke' varied little between 6 months pre- and 6 months post-implementation of a local (hospital's) smokefree buildings and smokefree grounds policy (13.8% pre ban, 13.6% post ban); dropping to 0% in 2007. Smoking amongst all inpatients signing out against medical advice increased from 48.3% 6 months pre ban, to 59% 6 months post ban and 50.8% 2007 (no statistical analysis presented).

### Other Impacts on Patients: Hospital Utilization and Inpatient Retention (Acute & Maternity)

**Evidence statement 2.1:** There is **weak** evidence from two uncontrolled before and after studies in the USA **(Gadomski 2010 [+], Wheeler 2007 [-])** about the impact of local policy implementation for smokefree buildings and grounds with supporting strategies on hospital inpatient admissions in an **acute and maternity setting**.

**UK Applicability:** This evidence was conducted outside the UK, however the policies include smokefree grounds and buildings (a policy implemented in parts of the UK), the papers were published in the last 5 years, and there is no reason to believe the effect on patients is not applicable to the UK setting.

- (a) There is weak evidence from two uncontrolled before and after studies in the USA (Gadomski 2010 [+], Wheeler 2007 [-]) in an acute and maternity setting that local smokefree buildings and grounds policy implementation with supporting strategies does not adversely change the number or characteristics of inpatients admitted to hospital. Gadomski 2010 [+] in the USA observed no adverse effects on inpatient volume in the 18 months before implementation of the local (hospital's) smokefree buildings and smokefree grounds policy, and in the 23 months post-implementation and there was little variation in the proportion of inpatients who smoked before and after implementation. Supporting strategies included pharmacotherapies, cessation support, a campus map detailing smokefree borders, and staff, community and patient education. Wheeler 2007 [-] in the USA reported that the 12-month mean licensed bed occupancy and the 12-month mean staffed bed occupancy increased slightly from pre-to post-implementation of a local (university hospital board's) policy for smokefree indoors and outdoors with supporting strategies. Supporting strategies included written policies, an implementation committee, posters, staff meetings, letters in staff payslips, patient appointments letters, cessation support, pharmacotherapies and announcements in local media.
- (b) There is **weak** evidence from one uncontrolled before and after study in the USA (**Gadomski 2010** [+]) in an **acute and maternity setting** that implementation of a local (hospital's) smokefree buildings and smokefree grounds policy with supporting strategies does not change the number of inpatients signing out against medical advice (AMA) due to 'having to smoke' in the 6 months before and 6 months after implementation (no p values given). Smoking amongst all inpatients signing out AMA increased between 6 months pre-smokefree and 6 months post-smokefree but returned to the pre-smokefree baseline 1 year later (no statistical analysis presented). **Supporting strategies** included pharmacotherapies, cessation support, a campus map detailing smokefree borders, and staff, community and patient education.

### 3.2.1.2 Patient NRT Prescriptions and NRT Use (Acute & Maternity)

Two uncontrolled before and after studies report outcomes relating to the impact of local policy implementation for smokefree with supporting strategies (including pharmacotherapy provision) on patient prescriptions for NRT or patients' use of NRT in acute or maternity care settings (see study descriptions in Figure 3.2 and Table 2.2 above). Both showed an increase in effects from local-level smokefree policy or national smokefree legislation implementation.

In Gadomski's 2010 [USA +] uncontrolled before and after study (with different patients sample), NRT prescriptions for inpatients increased from n=832 in the 2 years prior (April 1st 2004-March 31st 2006) to the implementation of a local (hospital's) smokefree buildings and smokefree grounds policy, to n=2,475 in the 2 years after the policy (April 1st 2006-March 31st 2008). In a time series

analysis of the NRT orders, there was a highly significant increase in prescriptions for inpatients between May and June 2006, 1 month prior to ban (p=0.008), with the linear rise continuing to climb more steeply in the following months. In **Kvern's 2006 [Canada -] uncontrolled before and after study (with different sample)**, evaluating a local (regional health authority's) smokefree grounds policy, from a pre-implementation utilisation level of zero for NRT support for inpatients, one hospital reported using just under n=150 NRT patches and a tertiary care facility reported using approximately n=550 NRT patches and n=650 pieces of NRT gum during the first 3 months of the policy.

### Other Impacts on Patients: Inpatient NRT Prescriptions and NRT Use (Acute & Maternity)

**Evidence statement 2.2:** There is **weak** evidence from two uncontrolled before and after studies with different samples, one in the USA (**Gadomski 2010** [+]) and one in Canada (**Kvern 2006** [-]), that **local smokefree policy implementation** with the supporting strategies of cessation support and pharmacotherapies/NRT provision increases the use of NRT by inpatients who smoke in an **acute or maternity care setting**.

**UK Applicability:** This evidence was conducted outside the UK, however the policies include smokefree grounds (a policy implemented in parts of the UK), and there is no reason to believe the effect on patients is not applicable to the UK setting.

Gadomski 2010 [+] in the USA reported that NRT prescriptions for inpatients increased in the 18 months before and 23 months after implementation of a local (hospital's) smokefree buildings and smokefree grounds policy, with a significant increase in prescriptions 1 month prior to implementation (p=0.008). Other supporting strategies included cessation support, a campus map detailing smokefree borders, and staff, community and patient education. Kvern 2006 [-] in Canada reported that NRT usage for inpatient support increased between before implementation of a local (regional health authority's) smokefree grounds policy and 3 months post-implementation. Other supporting strategies included written policies, an implementation committee, signage, staff meetings, notices in staff payslips, cessation support, temporary abstinence support for inpatients, moving of ashtrays and shelters to the site periphery, staff training, media campaigns, bilingual information sheets for patients and the public and information on health organisations' websites.

### 3.2.2 Other Consequences from Smokefree for Staff (Acute & Maternity)

This section is organised into the following sub-headings: staff smoking; staff quitting activity; staff readiness to quit; and employee resignations and hires.

### 3.2.2.1 Staff Smoking and Quitting Activity (Acute & Maternity)

### **Staff Smoking Rates**

Three before and after studies, one cohort study and one interrupted time series report outcomes relating to the impact of local policy implementation for smokefree buildings and grounds and national legislation for smokefree implementation with supporting strategies on staff smoking in acute or maternity care settings (see study descriptions in Figure 3.2 and Table 2.2 above). All showed an increase in beneficial effects from local-level smokefree policy or national smokefree legislation implementation.

In an uncontrolled before and after study (with same sample), Hudzinski 1990 [USA +] found that 6 months before and after a local (medical foundation's) smokefree (campus) buildings and grounds policy was implemented was implemented, 22% and 20% respectively, of hospital staff self-reported that they smoked, and this was reduced to 14% of hospital staff 12 months after the policy was implemented (Chi-square=11.53, p<0.003). In an uncontrolled before and after study (with same staff sample), Gadomski 2010 [USA +] reported that among a cohort of 489 staff, there was a 12% smoking prevalence in 2005, this decreased significantly to 7.5% in 2006 after implementation of a local (hospital's) smokefree buildings and smokefree grounds policy (p<0.001). Among all employees, smoking prevalence was 14.3% March-June 2005, 14.8% March-June 2006, decreasing significantly to 9.4% March-June 2007 (p<0.0002). Wheeler 2007's [USA -] uncontrolled before and after study finds that significantly fewer employees reported they were 'currently a cigarette smoker' after implementation of a local (university hospital board's) smokefree indoors and outdoors policy than before implementation (2.6% vs. 9.6%, p<0.0001). As the authors were concerned that the rates in the survey were biased by smokers who did not report their behaviours, they attempted to validate their results using other self-report surveys with that hospital's employees and found pre-implementation prevalence of 16.4%, and a further survey report postimplementation prevalence of 8% (no statistical analysis presented). Stillman 1990's [USA +] cohort study reports that during the year between surveys, the reported cross sectional smoking prevalence declined by 25%, from 21.7% 8 months pre- to 16.2% 6 months post-implementation of a local (hospital board's) smokefree buildings policy (p=0.0001).

Martinez 2008's [Spain +] interrupted time series around the implementation of national indoor smokefree legislation in Spain in 2005, found a non-significant decrease in employee smoking prevalence from 34.5% (95% CI: 27.7-41.2) in 2001 (before the complete ban) to 30.6% (95% CI: 24.7-36.4) in 2006 (after the complete ban). There were non-significant decreases in occupational sub-groups: smoking prevalence among doctors decreased from 20.0% in 2001 (95% CI: 6.7-33.2) before the complete ban implementation to 15.2% in 2006 (95% CI: 2.9-27.4), after the complete ban implementation (not significant); decreased among nurses, from 34.0% in 2001 (95% CI: 24.4-43.5) to 32.6% in 2006 (95% CI: 22.8-42.3) (not significant); decreased among administrative employees, from 56.0% in 2001 (95% CI: 36.5-75.4) to 37.0% in 2006 (95% CI: 18.7-55.2) (not significant); and remained the same among other employees at 35.3% in 2001 (95% CI: 19.1-51.2) and 35.7% in 2006 (95% CI: 21.2-50.2) (not significant).

### Staff Smoking by Number of Cigarettes

Three before and after studies and one interrupted time series report outcomes relating to the impact of local policy implementation for smokefree and national legislation for smokefree with supporting strategies on the number of cigarettes smoked by staff in acute or maternity care settings (see study descriptions in Figure 3.2 and Table 2.2 above). All showed an increase in beneficial effects from local-level smokefree policy or national smokefree legislation implementation.

In Donchin 2004's [Israel +] uncontrolled before and after study (with different sample), there was no appreciable change in the mean number of cigarettes smoked (in total or during work hours only) before and after implementation of a local (hospital board's) smokefree buildings policy. (Mean total cigarettes per day 13.6 (SD=10.4) (pre-), 12.9 (SD=10.4) (post-); mean cigarettes smoked during work hours 5.38 (SD=4.7) (pre-) 4.9 (SD=4.7) (post-), no further statistical analysis presented.) In an uncontrolled before and after study (with same sample) by Daughton 1992 [USA -], 5 months after implementation and 17 months after implementation of a local (hospital's) smokefree buildings policy, there was a significant decrease in mean cigarette consumption during work hours by staff, from 7.3 cigarettes (SD=0.45) to 4.2 cigarettes (SD=0.26) (p<0.0001); during workdays, from 15.6 cigarettes (SD=0.83) to 12.7 cigarettes (SD=0.69), p<0.001; and during non-workdays, from 19.6

cigarettes (SD=0.92) to 18.6 cigarettes (SD= 0.89), p<0.01. This significant decrease in mean cigarette consumption mostly occurred amongst staff self-reported as moderate to heavy smokers (≥10 cigs/day) who reduced from 21.1 (SD=0.93) to 14.7 (SD=0.80) cigarettes, p<0.001. Light smokers (<10 cigs/day) day) showed only a slight decrease in mean daily cigarette consumption from 4.8 (SD=0.39) to 4.4 (SD=0.44) cigarettes, p<0.05. In a second **uncontrolled before and after study (with same sample)**, **Hudzinski 1990 [USA +]** 12 months after a local (medical foundation's) smokefree (campus) buildings and grounds policy was implemented, fewer cigarettes were smoked by staff in comparison to the previous year's data; after 12 months, 81% of smokers reported using <8 cigarettes per day (no other data reported). Approximately 1 in 4 staff smokers self-reported that they no longer smoked cigarettes during work hours 6 and 12 months after policy implementation. Approximately 40% of staff smokers self-reported that their cigarette consumption after work hours remained unchanged at both 6 and 12 months after policy implementation.

Martinez 2008's [Spain +] interrupted time series of annual assessments around the implementation of national indoor smokefree legislation in Spain in 2005, found that one year after the complete ban was implemented, in 2006 48.8% employees smoked <10 cigs/day (95% CI: 35.3-60.7), an increase from 30.8% in 2001 (95% CI: 24.8-51.19) (not significant). In 2001, 61.5% of employee smokers smoked 10-20 cigs/day (95% CI: 47.7-74.3), decreasing to 37.2% in 2006 (95% CI: 24.6-49.3), a year after complete ban implementation (not significant). Hospital employees smoking >20 cigs/day increased between 2001 (pre-implementation of the complete ban) and 2006 (post-implementation) from 7.7% (95% CI: 0.7-13.2) to 14.0% (95% CI: 5.1-22.8) (not significant).

### Other Impacts on Staff: Staff Smoking (Acute & Maternity)

Evidence statement 2.3: There is evidence from five before and after studies, four in the USA (Hudzinski 1990 [+], Gadomski 2010 [+], Wheeler 2007 [-], Daughton 1992 [+]), and one in Israel (Donchin 2004 [+]), one cohort study in the USA (Stillman 1990 [+]) and one interrupted time series in Spain (Martinez 2008 [+]) about the impact of local-level policy and national legislation for smokefree implementation on staff smoking in an acute and maternity setting.

**UK Applicability:** This evidence was conducted outside the UK, however nearly half the studies test smokefree grounds and buildings (a policy implemented in parts of the UK); the others test indoor smokefree already national legislation in the UK. There is no reason to believe the effect on staff is not applicable to the UK setting.

(a) Staff Smoking Rates: There is **moderate** evidence from three before and after studies in the USA (**Hudzinski 1990** [+], **Gadomski 2010** [+], **Wheeler 2007** [-]), one cohort study in the USA (**Stillman 1990** [+]) and one interrupted time series in Spain (**Martinez 2008** [+]) to suggest that local-level policy and national legislation for smokefree implementation with supporting strategies **decreases** smoking rates amongst staff in an **acute and maternity setting**.

**Hudzinski 1990** [+] in the USA reported that the proportion of hospital staff who self-reported that they smoked significantly decreased from 6 months pre- to 6 months post-implementation of a local (medical foundation's) smokefree (campus) buildings and grounds policy (Chi-square=11.53, p<0.003). *Supporting strategies* included a Smoke-Free Task Force (with clinicians, psychologists, and administrative personnel from public affairs and employee relations departments). **Gadomski 2010** [+] in the USA reported a decrease in employee smoking prevalence from 1 year pre- to 1 year post-implementation of a local (hospital's) smokefree buildings and smokefree grounds policy (p<0.001). *Supporting strategies* included pharmacotherapies, cessation support, a campus map detailing smokefree borders, and staff, community and patient education. **Wheeler 2007** [-] in the

USA reported significantly fewer employees reporting that they were a current smoker 10 months after the implementation of a local (university hospital board's) policy for smokefree indoors and outdoors than 3 months before implementation (p<0.0001). *Supporting strategies* included written policies, an implementation committee, posters, staff meetings, letters in staff payslips, patient appointments letters, cessation support, pharmacotherapies and announcements in local media.

Stillman 1990 [+] in the USA reported a significant decline in staff smoking prevalence from 8 months pre- to 6 months post-implementation of a local (hospital board's) smokefree buildings policy (p=0.0001). *Supporting strategies* included written policies, an implementation committee, cessation support, an internal media and educational campaign and free health checks for employees. Following implementation of national indoor smokefree legislation in Spain in 2005, Martinez 2008 [+] in Spain found a non-significant decrease in employee smoking prevalence from 4 years before the smokefree legislation (95% CI: 27.7-41.2) to 1 year after the legislation (95% CI: 24.7-36.4). *Supporting strategies* included the closure of smoking rooms and staff training.

(b) Staff Smoking by Number of Cigarettes: There is moderate evidence from three before and after studies, one in the USA (Hudzinski 1990 [USA +], Daughton 1992 [-]) and one in Israel (Donchin 2004 [+]), and one interrupted time series in Spain (Martinez 2008 [+]) to suggest that local-level policy and national legislation for smokefree implementation with supporting strategies decreases the number of cigarettes smoked by staff both during working hours and overall in an acute and maternity setting. Hudzinski 1990 [+] in the USA reported a decrease in the number of cigarettes staff reported smoking from 6 months pre- to 6 months post-implementation of a local (medical foundation's) smokefree (campus) buildings and grounds policy (data not reported). Supporting strategies included a Smoke-Free Task Force (with clinicians, psychologists, and administrative personnel from public affairs and employee relations departments). Donchin 2004 [+] in Israel reported no change in the mean number of cigarettes smoked, either in during work hours or in total following the implementation of a local (hospital board's) smokefree buildings policy, measured 3 months before and 6-9 months after implementation. Supporting strategies included an implementation committee, cessation support, smoking shelters erected outside the hospital building, bans on the sale of tobacco products on site, an information campaign 2 months before the policy was introduced, a press conference launch and fines for violations. Following implementation of a local (hospital's) smokefree buildings policy, Daughton 1992 [-] in the USA reported a significant decrease in mean cigarette consumption during work hours (p<0.0001), during workdays (p<0.001) and during non-workdays (p<0.01) by staff between 5 months and 17 months post-implementation. The significant decrease in mean cigarette consumption mostly occurred amongst staff self-reported as moderate to heavy smokers (≥10 cigs/day) (p<0.001); Light smokers (<10 cigs/day) day) showed only a slight decrease in mean daily cigarette consumption (p<0.05). Supporting strategies included an implementation committee, employee bulletins and newsletters, cessation support and an inhouse media campaign. After the implementation of national indoor smokefree legislation in Spain in 2005, Martinez 2008 [+] in Spain reported a non-significant increase in the number of employees self-reporting they smoked <10 cigs/day after the implementation 1 year after the legislation (95% CI: 35.3-60.7) compared with 4 years before (95% CI: 24.8-51.19). There was a non-significant decrease in the number of employees who smoked 10-20 cigs/day and a non-significant increase in those who smoked >20 cigs/day 1 year after the legislation (95% CI: 24.6-49.3 and 95% CI: 5.1-22.8 respectively) compared with 4 years before (95% CI: 47.7-74.3 and 95% CI: 0.7-13.2 respectively). **Supporting strategies** included the closure of smoking rooms and staff training.

### Staff Quitting Activity

Two before and after studies and two interrupted time series report outcomes relating to the impact of local policy implementation for smokefree and national legislation for smokefree with supporting strategies on staff quitting activity in acute or maternity care settings (see study descriptions in

Figure 3.2 and Table 2.2 above). There were inconsistent results showing no change or a decrease in beneficial effects from local-level smokefree policy or national smokefree legislation implementation.

In an uncontrolled before and after study (with same sample) by Daughton 1992 [USA -], 5 months after the implementation of a local (hospital's) smokefree buildings policy, 39% of the surveyed staff smokers (n=79) self-reported trying to quit: 22 enrolled in a stop-smoking program and 57 used a non-program approach. Of those enrolled in a smoking program, 32% (n=7) reported abstinence ≥6 months and of those using a non-program approach, 16% (n=9) reported being smokefree ≥3 months. Of the 284 ex-smokers sampled, 7% (n=20) had stopped smoking in the year pre-ban, which was only slightly lower than the 8% quit rate (16 of 203) achieved during the ban year (nonsignificant). Seventeen months after implementation of a total indoor ban on smoking at the hospital, 41% staff smokers (n=36) self-reported trying to quit during the second year of the ban. Two years after the policy was announced, 8% staff smokers (n=7) were reportedly smoke-free for ≥3 months (a similar rate to both pre-ban and ban-year institutional quit rates). In an uncontrolled before and after study (with same sample), Hudzinski 1990 [USA +] report that 6 months before a local (medical foundation's) smokefree (campus) buildings and grounds policy was implemented, 28% of staff smokers reported that they intended to stop smoking if the institution implemented a policy; 12 months post-Implementation, "most who expressed that interest had attempted to do so" (no data given). Twenty-five percent and 21% of staff smokers reported that they tried to stop smoking at 6 and 12 months post-implementation respectively.

Martinez 2008's [Spain +] interrupted time series around the implementation of national indoor smokefree legislation in Spain in 2005, found a non-significant decrease in the proportion of hospital employee smokers reporting having attempted to quit smoking at least once decreased from 64.6% in 2001 (95% CI: 52.0-76.0), before the implementation of a complete ban, to 42.4% in 2006 (95% CI: 29.8-55.0), 1 year after the implementation of a complete ban.

Ripley-Moffitt's 2010 [USA +] interrupted time series, was conducted 1 month prior to the implementation of a local (hospital's) smokefree (campus) buildings and grounds policy and at 6 months and 12 months post-implementation. At 1 month before implementation, 31 participants (15%) reported that they had quit smoking in the previous 6 months pre-implementation. Of the 179 current smokers, 45% reported a quit attempt within the previous 6 months. Six months after the policy took effect, 33 participants (15.7%) reported not smoking; this included 16 who reported quitting more than 6 months previously, plus 17 who reported quitting during the intervening 6 months. Among the 133 participants who reported currently smoking, 53% reported quit attempts in the intervening 6 months (no statistical analysis presented). Among the 117 who reported current smoking at the 12-month survey, 48% reported attempts to quit smoking in the preceding 6 months. At each survey, approximately 60% of employees who currently smoked reported plans to quit smoking in the next 30 days or 6 months (no statistical analysis presented). The majority of employees who had self-reported either not smoking or making quit attempts stated that the smokefree (campus) buildings and grounds policy had some influence on their behaviour. Over a third (39%) of those not smoking reported a strong influence of the policy at baseline, and 36% indicated a strong influence at 6- and 12-month follow ups. Those who smoked also reported a strong influence of the policy on their quit attempts (20% at baseline, and 24% and 20% at follow-up surveys).

### Other Impacts on Staff: Staff Quitting Activity (Acute & Maternity)

**Evidence statement 2.4:** There is **inconsistent** evidence from two before and after studies from the USA **(Daughton 1992 [-], Hudzinski 1990 [+])**, and two interrupted time series, one from Spain **(Martinez 2008 [+])** and one from the USA **(Ripley-Moffitt 2010 [+])**, about the impact of local-level policy and national legislation for smokefree implementation with supporting strategies on staff quit attempts in an **acute and maternity setting**.

**UK Applicability:** This evidence was conducted outside the UK and the policy covered in three studies (indoor smokefree) is already national legislation in the UK, however the other study's policy is for smokefree grounds and buildings (a policy implemented in parts of the UK). There is no reason to believe the effect on staff is not applicable to the UK setting.

(a) Quit attempts: There is **inconsistent** evidence from two before and after studies from the USA (**Daughton 1992** [-], **Hudzinski 1990** [+]) and two interrupted time series, one in Spain (**Martinez 2008** [+] and one in the USA (**Ripley-Moffitt 2010** [+]), to suggest that smokefree implementation with supporting strategies decreases or has no effect on the number of quit attempts by staff.

Three studies found no change or a decrease post-implementation. Hudzinski 1990 [+] in the USA reported that the proportion of hospital staff smokers who reported that they intended to stop smoking if the institution implemented a policy was slightly higher than the proportion that staff who reported that they tried to stop smoking at six and 12 months post-implementation a local (medical foundation's) smokefree (campus) buildings and grounds policy. Supporting strategies included a Smoke-Free Task Force (with clinicians, psychologists, and administrative personnel from public affairs and employee relations departments). Following implementation of a local (hospital's) smokefree buildings policy, Daughton 1992 [-] in the USA reported no change in the rate of staff smokers self-reporting trying to quit (around two-fifths) between 5 months and 17 months postimplementation. Supporting strategies included an implementation committee, employee bulletins and newsletters, cessation support and an in-house media campaign. Following implementation of national indoor smokefree legislation in Spain in 2005, Martinez 2008 [+] in Spain reported a nonsignificant decrease the proportion of hospital employee smokers reporting having attempted to quit smoking at least once from 4 years before the smokefree legislation (95% 95% CI: 52.0-76.0) to 1 year after the legislation (95% CI: 29.8-55.0). Supporting strategies included the closure of smoking rooms and staff training.

One study found an increase post-implementation. **Ripley-Moffitt 2010** [+] in the USA reported an increase in current smokers self-reporting to have made a quit attempt in the preceding 6 months from the month pre-implementation of a local (hospital's) smokefree (campus) buildings and grounds policy to 6 months post-implementation, the proportion falling at 12 months post-implementation but still a higher than before smokefree was in place. There was no change in the proportion of employees who currently smoked who reported plans to quit smoking in the next 30 days or 6 months across all three surveys; it was always higher than the proportion who made quit attempts. **Supporting strategies** included posters, staff meetings, an employee newsletter and cessation support.

(b) Successful quitting: There is **weak** evidence from one before and after study in the USA (**Daughton 1992** [-]) and one interrupted time series in the USA (**Ripley-Moffit 2010** [+]) to suggest that implementation of a local smokefree policy for buildings or buildings and grounds with supporting strategies does not change the proportion of staff who quit smoking. **Daughton 1992** [-] in the USA found a similar quit rate for staff who remain smoke-free for ≥3 months in the year prepolicy, at 5 months post-policy and at 7 months post-policy. **Supporting strategies** included an

implementation committee, employee bulletins and newsletters, cessation support and an in-house media campaign. Ripley-Moffitt 2010 [+] in the USA reported no change in the proportion of staff reporting that they had quit smoking in the previous 6 months at the month pre-implementation of a local (hospital's) smokefree (campus) buildings and grounds policy to those reporting at 6 months post-implementation. Supporting strategies included posters, staff meetings, an employee newsletter and cessation support.

### Staff Readiness to Quit

One before and after study and one interrupted time series report outcomes relating to the impact of local policy implementation for smokefree and national legislation for smokefree with supporting strategies on staff readiness to quit¹⁰ in acute or maternity care settings (see study descriptions in Figure 3.2 and Table 2.2 above). There were inconsistent results showing some increases and decreases in beneficial effects from local-level smokefree policy or national smokefree legislation implementation.

In Donchin 2004's [Israel +] uncontrolled before and after study (with different sample), the majority of staff smokers in both surveys, one pre- and one post- implementation of a local (hospital board's) smokefree buildings policy, were classified in the pre-contemplation stage (49.2% pre- and 57.4% post-policy); few were classified in the preparatory stage (12.7% pre- and 8.2% post-policy). The distribution by stages of change was not associated with age, gender, education or occupation, or with degree of compliance to the new policy (no further statistical analysis presented). Martinez 2008's [Spain +] interrupted time series around the implementation of national indoor smokefree legislation in Spain in 2005, found a significant increase in hospital employee smokers expressing readiness to quit increased significantly from 40.3% in 2001 (95% CI: 28.4-52.2), in 2001 (before the complete ban) to 58.6% in 2006 (95% CI: 55.4-61.8), in 2006 (after the complete ban) (p<0.05).

### Other Impacts on Staff: Staff Readiness to Quit (Acute & Maternity)

**Evidence statement 2.5:** There is **inconsistent** evidence from one before and after study in Israel (**Donchin 2004 [+]**) and one interrupted time series in Spain (**Martinez 2008 [+]**) that that smokefree implementation with supporting strategies may increase the number of staff smokers' readiness to quit in an acute or maternity care setting.

**UK Applicability:** This evidence was conducted outside the UK and the policy covered (indoor smokefree) is already national legislation in the UK. However there is no reason to believe the strategy's effect is not applicable to the UK setting.

Martinez 2008 [+] in Spain found a significant increase in hospital employee smokers expressing readiness to quit after the implementation of national indoor smokefree legislation in Spain in 2005 compared with before (p<0.05). Supporting strategies included the closure of smoking rooms and staff training. Whereas Donchin 2004 [+] in Israel reported an increase in staff smokers classified in the pre-contemplation stage, and a smaller decrease in those classified in the preparatory stage, following the implementation of a local (hospital board's) smokefree buildings policy, measured 3 months before and 6-9 months after implementation, indicating less readiness to quit. Supporting strategies included an implementation committee, cessation support, smoking shelters erected outside the hospital building, bans on the sale of tobacco products on site, an information campaign 2 months before the policy was introduced, a press conference launch and fines for violations. The evidence from Donchin 2004 [+] in Israel could be due to those who were most motivated to quit

-

¹⁰ Prochaska JO, DiClemente CC, Velicer WF, Rossi JS (1993). Standardized, individualized, interactive, and personalized self-help programs for smoking cessation. *Health Psychology*, 12(5): 399-405.

doing so as a result of smokefree, leaving the least motivated group; alternatively smokefree had an effect that made staff smokers less likely to want to quit.

### 3.2.2.2 Other Impacts on Staff (Acute & Maternity)

### **Employee Resignations and Hires**

One uncontrolled before and after study reports outcomes relating to the impact of local policy implementation for smokefree indoors and outdoors with supporting strategies on employee resignations and hires in acute or maternity care settings (see study descriptions in Figure 3.2 and Table 2.2 above). The study showed no adverse change in effects from local-level smokefree policy implementation.

One uncontrolled before and after study (Wheeler 2007 [USA -]) reports no discernible changes in mean employee resignations/terminations after implementation of the local (university hospital board's) policy for smokefree indoors and outdoors at either site. At site 1, the mean resignations/terminations rate for the 6 month period pre- implementation was 6.14% of all active employees, this decreased slightly to 6.05% for the 6 month period post-implementation. There were no discernible changes in rate of new employee hires after implementation of the campus smoking ban at either site. More employees stated that they were likely to stay as a result of the policy (more than 30% in both years) or were unaffected by the policy (60% or greater in both years) than those who said they were likely to leave because of the policy (less than 5% in both years). Researchers were "concerned that underrepresentation of smokers, who may have chosen not to return the survey, might have influenced results" and reweighted the data (more weight to smokers to bring the prevalence in April 2004 (2 months pre-implementation) and May 2005 up to 15% and reduced weights to non-smokers). On reanalysis of the 'likelihood to leave as a result of the new policy' variable, percentages changed proportionally in both years, but only by 2-3% without any effect on significance testing. No further statistical analysis presented.

### Other Impacts on Staff: Employee Resignations and Hires (Acute & Maternity)

**Evidence statement 2.6:** There is **weak** evidence from one uncontrolled before and after study in the USA (**Wheeler 2007** [-]) that implementation of a local (university hospital board's) policy for smokefree indoors and outdoors with **extensive** supporting strategies does not change the mean number of the number of employee resignations/terminations, the likelihood of employees leaving as a result of the policy, or the rate of new employee hired in an acute or maternity care setting.

**UK Applicability:** This evidence was conducted outside the UK, however the policy covers smokefree grounds and buildings (a policy implemented in parts of the UK) and there is no reason to believe the effect is not applicable to the UK setting.

Wheeler 2007 [-] in the USA found no discernible changes in mean employee resignations/terminations or new employee hires after implementation of a local (university hospital board's) policy for smokefree indoors and outdoors. More employees stated that they were likely to stay as a result of the policy or were unaffected by the policy than those who said they were likely to leave because of the policy. Supporting strategies included written policies, an implementation committee, posters, staff meetings, letters in staff payslips, patient appointments letters, cessation support, pharmacotherapies and announcements in local media.

# 3.3 Q3: Are There Any Unintended Consequences from Adopting Smokefree Approaches in Mental Healthcare Settings?

Fifteen studies were identified and included in the review which addressed this question. The outcomes measures of effects of smokefree implementation for each study are presented in Table 3.3 and the studies are summarised in full detail in the evidence tables in Appendix 7.

This section covers studies conducted in secondary care mental healthcare settings, and is organised into the following two measured outcome sub-headings: other consequences from smokefree for patients; and other consequences from smokefree for staff. The findings from the studies are presented (studies are annotated with the country and internal validity score in parentheses following the citation).

	usures of other consequ	uences from smokefree by type of ban & study
Title	Type of ban	Outcomes measured: other consequences from smokefree implementation
Study design		Shokenee implementation
Smokefree Ground	ls	
Kempf 1996 [USA +]	Intervention campus (18 month therapeutic community model):	Recruitment into treatment programme (declined admission to the tobacco-free programme) (records data).
Randomised controlled trial	Smokefree building(s) Smokefree doorways/entrances Smokefree grounds	Programme retention rates at 2 days and 2 weeks (records data).
	Control campus (6 month chemical dependency model):	
	Smokefree building(s)	
	Designated outdoor areas for smoking	
Hempel 2002 [USA +] Uncontrolled before-and-	Smokefree building(s) Smokefree "other description":	Verbal aggression incidents: behaviour viewed by staff as hostile or threatening and directed towards a person or object without the application of physical force (patient's chart data).
after study (with same sample after intervention)	States "on hospital property"	Physical aggression incidents: behaviour viewed by staff as hostile or threatening toward a person or object with the application of physical force. (patient's chart data).
		Instances of PRN medication for agitation (irritability or restlessness) (patient's chart data).
		Instances of PRN medication for verbal or physical aggression (patient's chart data).
		Instances of restraint (physical or chemical) and seclusion (quiet room under observation) (patient's chart data).

Quinn 2000   (USA -]			Instances of sick call (visit of patient to medical doctor for a physical complaint) (patient's chart data).
Uncontrolled before-and- after study (with same sample after intervention)  Shetty 2010 [UK +]  Cormac 2010  Cormac			'
Smokefree grounds Smokefree "other description":  All in-patients in medium secure units were required to obstain from tobacco (unenforceable for small number with unescorted community leave)  Ban exclusions:  If the clinical team agreed there was a clinical reason not to enforce abstinence (in practice, none) or for the small number of patients who had unescorted community leave)  Cormac 2010 [UK +]  Uncontrolled before-andafter study (with different sample after intervention)  Pre- and post-ban responses not linked but most sample the some (n=298 patients for study duration)  Haller 1996 [USA +]  Uncontrolled before-andafter study (with different sample after intervention)  Smokefree grounds  Smokefree building(s) Smokefree grounds  Smokefree building(s) Smokefree grounds  Smokefree grounds  Smokefree grounds  Average daily dose of 4 classes of psychotropic medication: regular antipsychotics, pRN benzodiazepines, PNR antipsychotics, PRN benzodiazepines (patient's chart data).  Number of patients receiving NRT (patient's chart data).  Proportion of 8 hours shifts with and without aggressive behaviour: physical aggression against other people  Proportion of 8 hours shifts with and without aggressive behaviour: physical aggression against other people	after study (with same sample after	used on any part of the hospital campus" (applied to patients,	
Smokefree grounds	[UK +] Uncontrolled before-and- after study (with same sample after	Smokefree grounds Smokefree "other description": All in-patients in medium secure units were required to abstain from tobacco (unenforceable for small number with unescorted community leave)  Ban exclusions: If the clinical team agreed there was a clinical reason not to enforce abstinence (in practice, none) or for the small number of patients who had unescorted community	chart data and hospital records) Incidents of smoking-related physical aggression (from chart data and hospital records) PRN tranquillising medication levels (from chart data and hospital records) Clozapine serum levels (from chart data and hospital records) Use of NRT (from chart data and hospital records) Measured but no pre- comparator; excluded from review:
different sample after intervention)  Pre- and post-ban responses not linked but most sample the same (n=298 patients for study duration)  Haller 1996 [USA +]  Uncontrolled before-andafter study (with different sample after intervention)  Average daily dose of 4 classes of psychotropic medication: regular antipsychotics, regular benzodiazepines, PRN antipsychotics, PRN benzodiazepines (patient's chart data).  Number of patients receiving NRT (patient's chart data).  Proportion of 8 hours shifts with and without aggressive behaviour: physical aggression against objects	[UK +] Uncontrolled before-and-		harm (threats or actual), verbal abuse (or aggression or threats), physical aggression (attempted or actual),
responses not linked but most sample the same (n=298 patients for study duration)  Haller 1996 [USA +]  Uncontrolled before-andafter study (with different sample after intervention)  medication: regular antipsychotics, regular benzodiazepines, PRN antipsychotics, PRN benzodiazepines (patient's chart data).  Number of patients receiving NRT (patient's chart data).  Proportion of 8 hours shifts with and without aggressive behaviour: physical aggression against objects	different sample after		threatening behaviour, attacks on staff, attacks on
Haller 1996 [USA +]  Uncontrolled before-andafter study (with different sample after intervention)  Mata).  Proportion of 8 hours shifts with and without aggressive behaviour: physical aggression against other people  Proportion of 8 hours shifts with and without aggressive behaviour: physical aggression against objects	responses not linked but most sample the same (n=298 patients for study		medication: regular antipsychotics, regular benzodiazepines, PRN antipsychotics, PRN benzodiazepines (patient's chart data).
[USA +]  Uncontrolled before-and- after study (with different sample after intervention)  Smokefree grounds  aggressive behaviour: physical aggression against other people  Proportion of 8 hours shifts with and without aggressive behaviour: physical aggression against objects	,		data).
after study (with different sample after intervention)  After study (with aggressive behaviour: physical aggression against objects	[USA +]		aggressive behaviour: physical aggression against
LITAAATIAATAA OHAAA SIINTS WALLI GIID WILLIAMI	after study (with different sample after		aggressive behaviour: physical aggression against objects

Patten 1995 [USA +]  Uncontrolled before-and-after study (with different sample after intervention)	Smokefree building(s) Smokefree grounds  Ban exclusions: Patients with off-unit privileges, at an appropriate level, were granted brief passes to leave the building unaccompanied to smoke ("very few patients")	aggressive behaviour: physical aggression against self Proportion of 8 hours shifts with and without aggressive behaviour: verbal aggression Proportion of patients secluded Proportion of patients restrained Proportion of patients received p.r.n. medication Proportion of patients discharged against medical advice Proportion of patients eloped Rate of patients in seclusion (data from patient charts) Rate of use of restraints for patients (data from patient charts) Total PRN medication use (data from patient charts) Proportion of patient days with PRN medication (data from patient charts) Number of patients who left against medical advice (data from patient charts) Patients' smoking status (self-reported) Number of patient consultations to the Nicotine Dependence Center (unit records) Number of recorded patient complaint investigations related to right to smoke (unit records) Measured but no pre- comparator; excluded from review: patient use of cessation support during hospitalisation; and patient use of cessation support following hospital discharge (self-reported).
Smokefree Indoors Erwin 1991 [USA -] Interrupted time series	Smokefree "other description":  Smokefree acute psychiatric wards (presume from the paper's introduction, the rest of hospital is smokefree)	Frequency of nursing staff reporting they intervened verbally or physically to prevent a patient who demanded to smoke from harming self or others (self-report measure).  Frequency of nursing staff reporting they encouraged room "time outs" to decrease stimulation (self-report measure).  Frequency of nursing staff reporting they offered medications as needed (p.r.n. medications) (self-report measure).  Frequency of nursing staff reporting they encouraged patients to participate in smoking cessation groups (self-report measure).
Etter 2008 [Switzerland +]  Uncontrolled before-and-after study (with different sample after intervention)	Smokefree building(s) Patients (except those in locked rooms) and staff were allowed to leave the unit to smoke outside	Smoking behaviour of patients who smoke (self-report measures: mean cigs/day, now; mean cigs/day, before admission; smoke more/less/same since admission)  Frequency of use of smoking cessation by patients who smoke  Measured but no pre- comparator; excluded from

(The staff sample consisted of largely the same people who answered successive surveys, although results not linked)		review: provision of smoking cessation interventions for patients by staff
Joseph 1993 [USA +]	Smokefree building(s)	Patient smoking/quitting status (self reported measure).
Cohort study		Patient smoking habits at time of interview compared with at hospital admission (less, the same, more) (self reported measure).
Matthews 2005	Smokefree "other	Number of patients who committed at least one
[USA -]	description":	episode of assault or self-harm (clinical data).
Uncontrolled before-and- after study (with	Described as "smoking ban"	Number of episodes of assault or self-harm (clinical data).
different sample after intervention)		Number of patients who required seclusion or restraint (clinical data).
		Number of episodes of seclusion or restraint (clinical data).
		Number of callouts (i.e., scheduled staff not coming in for their shift, absenteeism) (HR records).
Rees 2008	Smokefree "other	Rates of patients leaving the unit against medical
[USA +]	description":	advice (records).
Uncontrolled before-and- after study (with	Ban on tobacco and discontinuation of	Rates of patient transfers to other inpatient facilities (records).
different sample after	patient smoke breaks.	Number of programme admissions (records).
intervention)		Average length of patient stay (records).
		Rates of seizure among patients (records).
Rauter 1997 [USA +]	Smokefree building(s) Other:	Number of assault rates involving a patient (incident reports).
Cohort study	Designated open-air smoking areas	Number of smoking-related assault rates involving a patient (incident reports).
	established outside the buildings	Average monthly patient acuity level (from one, most acute, to five, ready for discharge) (recorded daily by nurses).
		Recorded patient complaint investigations related to smoking & perceived rights violations (incident reports).
Sterling 1994 [USA -]	Smokefree building(s)	Proportion of 'premature terminators' (drop-outs) from program (program records).
Cohort study		Average number of outpatients attending groups (program records).
		Average number of daily new admissions per week (program records).
Velasco 1996 [USA -]	Smokefree "other description":	Number of verbal assaults (openly expressed anger such as threats, personal insults, or other derogatory
Cohort study	Prohibited cigarette smoking of inpatients.	remarks directed at other patients or staff) per shift (records).

Number of physical assaults per shift (records).
Number of applications of patient seclusion per shift (records).
Number of applications of leather restraints (wrist or ankle bindings) per shift (records).
Number of applications of soft restraints (cloth devices e.g. poesy vest) per shift (records).
Number of security calls (for help from security officers) per shift (records).
Number of administrations of PRN medication for anxiety per day (records).
Number of discharges against medical advice each day (records).
Number of patients who received nicotine gum or transdermal nicotine per day (records).

Figure 3.3: Study descriptions for studies with supporting strategies and indicators of other consequences from adoption of smokefree: mental healthcare settings

### Erwin 1991 [USA -] interrupted time series

This study presents the reactions of 29 nursing staff members on two inpatient psychiatric wards at a veterans affairs hospital who experienced the transition to smoke-free status with the introduction of a local (US Department of Veterans Affairs) smokefree buildings policy. Assessments were conducted before implementation, and at 1 week and 4 weeks following implementation. Outcomes relevant to this review were only reported for two post-implementation time points. Nursing interventions included encouraging patients to participate in smoking cessation groups and addressing patients with the urge to smoke to support the strategy.

### Hempel 2002 [USA +] uncontrolled before and after study (with same sample)

This study investigated the effects of a total smoking ban via a local (hospital board's) smokefree (campus) buildings and smokefree grounds policy on the behaviour of 140 forensic patients in a maximum security psychiatric hospital. Assessments were conducted 4 weeks prior to, and 4 weeks after implementation. Staff were provided with education about potential withdrawal symptoms, and any tobacco products found on patients were seized. Patient charts were reviewed for records of 'disruptive behaviours' including verbal or physical aggression towards a person or object and loss of privileges as a result of disruptive behaviours.

### Quinn 2000 [USA -] uncontrolled before and after study (with same sample)

This study investigated rates of verbal and physical aggression amongst inpatients, and compared the number of incidents before (November 1998) and after (January 1999) the implementation of a local (hospital's) smokefree (campus) buildings and smokefree grounds policy. Written policies supported the strategy, and pharmacotherapy and cessation support education about smoking and tobacco addiction recovery were provided.

### Shetty 2010 [UK +] uncontrolled before and after study (with same sample)

This study retrospectively evaluates changes in behaviour, incidents and medication requirements of 56 patients in a medium secure male hospital smokefree due to national indoor smokefree legislation in England and a local (NHS Trust's) smokefree grounds policy. Assessments were conducted 3 months prior to the implementation of policy and at three and 12 months post implementation. The strategy was supported by posters/signage, group and individual cessation support, pharmacotherapies, closure of smoking rooms and staff training.

### Cormac 2010 [UK +] uncontrolled before and after study (with different sample)

This study evaluates the impact of a total smoking ban, due to national indoor smokefree legislation in England and a local (NHS Trust's) smokefree grounds policy, on 298 patients in buildings and grounds of a high secure psychiatric hospital. Assessments were conducted prior to implementation in December 2006 and March 2007, and post implementation in April and July 2007. The strategy was supported by pharmacotherapy, cessation support, staff training and patient surrender of smoking materials.

### Haller 1996 [USA +] uncontrolled before and after study (with different sample)

This study investigates the effect of a complete smoking ban via a local (hospital's) smokefree buildings and smokefree grounds policy on patient or ward disruption on a 16 bed locked psychiatric unit. Patient charts were assessed 1 month prior to implementation (n=26), and at 1, 2, 3 and 4 months post implementation (n=135). The strategy was supported by pharmacotherapies, staff education to recognise and treat nicotine withdrawal and written information for patients.

### Matthews 2005 [USA -] uncontrolled before and after study (with different sample)

This study aimed to evaluate the implementation of a local (hospital's) smokefree buildings policy on an acute crisis stabilization (psychiatric) unit for men. Assessments were conducted with 14 staff 3 months prior to implementation and 13 staff 3 months post-implementation. The strategy was supported by patient education about nicotine addiction and withdrawal and pharmacotherapies.

### Rauter 1997 [USA +] cohort study

This study described the effects of a local (hospital's) smokefree buildings policy (introduced on January 1st 1991) in a major 145-bed psychiatric hospital, focussing on assault rates and other indicators. Assessments were made twice pre implementation at 15 months (Oct '89-Mar '90) and 3 months (Oct '90-Dec '90), immediately after implementation (Jan '91-Mar '91) and 1 year post implementation (Jan '92-Jun '92). Patients wishing to participate in smoking reduction workshops were urged to do so, but no other supporting strategies for the policy were reported.

### Velasco 1996 [USA -] cohort study

This study examines the effect of a local (hospital's) smokefree buildings policy on the behaviour of patients on a 25 bed locked psychiatric inpatient unit. Assessments of daily recorded data were made over a 6 week period immediately before and over a 6 week period immediately after the implementation of the smoking ban on October 1st 1991, and again 2 years later in 1993. Patients were notified of the ban prior to admission in support of the policy.

### Patten 1995 [USA +] uncontrolled before and after study (with different sample)

This study evaluates the effect of a local (hospital board's) smokefree buildings and smokefree grounds policy on the behaviour of inpatients. Hospital chart data were examined for the 3 months prior to implementation and the 3 months post implementation. The strategy was supported by an implementation committee, weekly patient cessation support groups, pharmacotherapies, written information for patients and staff education sessions on the treatment of nicotine dependence.

### Rees 2008 [USA +] uncontrolled before and after study

This study examined whether a local (university hospital's) smokefree buildings policy in its inpatient medical detoxification unit would deter patients. Assessment of patient records was carried out for the 12 month period before (n=516) and after (n=561) the ban. Patients were informed of the smoking ban as part of their admission screening process but no other strategies to support the policy was reported.

### Sterling 1994 [USA -] cohort study

This study examined the impact of adopting a local (facility's) smokefree buildings policy on admissions and attendance on 204 admissions to a cocaine treatment programme offering outpatient group therapy sessions for 3 half days per week. Assessments were conducted at 1 and 3 months pre and post implementation. Outpatients were informed of the ban by a therapist and posters were displayed to support the strategy.

### Kempf 1996 [USA +] randomised controlled trial

This study assesses the effect of a local (facility's) smokefree campus policy on adolescent patient intake and retention in a 350-bed residential substance abuse treatment facility. One hundred and fifty five adolescents admitted had smoking data available, 105 of which were allocated to the tobacco-free programme (smokefree indoors and outdoors), 50 to the other programme (smoking permitted in designated outdoor areas). No strategies to support the policy were reported.

### Etter 2008 [Switzerland +] uncontrolled before and after study (with different sample)

This study compares the acceptability and efficacy of a partial and total smoking ban (via the local (hospital administration's) smokefree buildings policy) amongst 240 patients and staff in an inpatient psychiatric hospital. Assessments were conducted prior to implementation, 2 months post partial implementation, 20 months post partial implementation/pre total implementation and 3 to 5 months post total implementation of the smokefree buildings policy. The strategy was supported by posters and/or signage, cessation support, pharmacotherapies, closure of smoking rooms and staff training.

### Joseph 1993 [USA +] cohort study

This study investigated the potential impact of local (facility's) smokefree buildings policy and smoking interventions on the results of treatment for drug and alcohol use among 314 male inpatients. Assessments were made before implementation with one patient cohort's (admitted during January-May 1998) chart data retrospectively reviewed and interviewed 14-21 months after discharge; and after implementation with a second patient cohort's (July-December 1988) chart data retrospectively reviewed and interviewed 8-19 months after discharge. Inpatients in the smokefree cohort were informed of the policy and cessation programme prior to admission, and were required to agree in writing to nicotine abstinence during the treatment but no other supporting strategies are reported.

### 3.3.1 Other Consequences from Smokefree for Patients (Mental Healthcare)

This section is organised into the following sub-headings: violent incidents/aggression; seclusion and restraint; security calls for help; medication changes; disruptive behaviours; admittance and length of stay; complaint investigations; smoking and quitting behaviours; and other health impacts on patients.

### 3.3.1.1 Violent Incidents/Aggression (Mental Healthcare)

Six uncontrolled before and after, two cohort studies and one interrupted time series(report outcomes relating to the impact of local policy or national legislation for implementation of smokefree buildings and/or grounds with supporting strategies on violent incidents and aggression in mental healthcare settings (see study descriptions in Figure 3.3 and Table 2.1 above). There were inconsistent results showing no change, a decrease or an increase in beneficial effects from local-level smokefree policy or national smokefree legislation implementation.

In **Erwin's 1991 [USA -]** interrupted time series, there was a decline in the proportion of nursing staff reporting that they intervened verbally or physically to prevent a patient who demanded to smoke from harming self or others, from 20% and 37% (Wards A and B) 1 week post-implementation to 20% and 10% respectively 4 weeks post-implementation of a local (US Department of Veterans Affairs) smokefree buildings policy (no p values calculated).

In Hempel's 2002 [USA +] before and after study with the same sample of forensic patients assessed 4 weeks prior to, and 4 weeks after implementation a local (hospital board's) smokefree (campus) buildings and smokefree grounds policy, there was a significant post-implementation decline in verbal aggression in heavy smokers (≥19 cigarettes/day) (Z = -2.12, p=0.034). There were no significant changes post-implementation in verbal aggression for light (1-9 cigarettes/day) and moderate smokers (10-18 cigarettes/day) and a decline in non-smokers closely approached significance (Z = -1.91, p=0.056). There were no significant changes 4 weeks after implementation of the smokefree policy in physical aggression for non-smokers, light smokers, moderate smokers or heavy smokers, compared with 4 weeks pre-implementation.

In Quinn's 2000 [USA -] uncontrolled before and after study (with same sample), there were n=1,184 verbal acts of aggression during the month of November 1998, the month before implementation of the local (hospital's) smokefree (campus) buildings and smokefree grounds policy on 1st December 1998. There were n=656 verbal acts of aggression a month later, during January 1999, which corresponded to a significant 45% decrease (p<0.01). One month pre-implementation, there were n=266 physical acts of aggression and 1 month post-policy, there were n=133 physical acts of aggression, which corresponded to a significant 50% decrease (p<0.01).

One uncontrolled before and after study (with the same sample) set in England (Shetty 2010 [UK +]) found a reduction in the number of recorded physical aggression incidents by male patients from 3 months before implementing the national indoor smokefree legislation and a local (NHS Trust's) smokefree grounds policy, to 3 months after (20 incidents versus 11 incidents); the change in rates of physical aggression was not statistically significant (p=0.6). Twelve months post-implementation, there was no recorded physical aggression by male patients directly related to nicotine withdrawal. Three months pre-implementation of the national indoor legislation and local outdoors policy, n=3 male patients threatened violence to staff or other patients if forced to abstain, however none of the patients who threatened violence were involved in any aggressive incident during the follow-up period. There was a reduction in the number of recorded verbal aggression incidents by male patients from 3 months before implementation to 3 months after (29 incidents versus 16 incidents); the change in rates of verbal aggression was not statistically significant (P=0.9). Three months postimplementation, n=2 male patients were involved in verbal outbursts attributed to nicotine withdrawal during the first month after policy implementation. Twelve months postimplementation, there was no recorded verbal aggression by male patients directly related to nicotine withdrawal.

In Cormac's 2010 [UK +] uncontrolled before and after study (with a different patient sample), there were significantly more violent incidents for pre-ban smokers in July 2007 (n=198) after implementation of the national indoor smokefree legislation in England and a local (NHS Trust's) smokefree grounds policy than in December 2006 before its implementation (n=158) (p=0.01). Other results were not significant for comparisons between pre-ban smokers or non-smokers or all patients for either time period comparison.

In an **uncontrolled before and after study, Haller 1996 [USA +]** reported there was no significant change in the proportion of 8-hour shifts in which physical aggression against other people or

physical aggression against objects occurred over the month preceding a local (hospital's) smokefree buildings and smokefree grounds policy and during the 4 months following its implementation. The proportion of 8-hour shifts in which physical aggression against self occurred increased during the second month of the smokefree policy (from 1.2% to 17.9%), then returned to the preimplementation level by 3 months (1.2%) and 4 months (14.3%) into its implementation (p<0.01). The proportion of 8-hour shifts in which verbal aggression occurred decreased 1 month following the policy's implementation (from 35.7% to 21.4%), increased during the second month (60.7%), and returned to the pre-implementation levels at 3 (23.8%) and 4 months (35.7%) (p<0.01).

In an uncontrolled before and after study (with different sample) (Matthews 2005 [USA -]), no significant differences were found in the 3 months before and 3 months after the local (hospital's) smokefree buildings policy was implemented related to the total number of patients who committed at least 1 episode of assault or self-harm. No significant differences were found in the total number of episodes of assault or self-harm between the time periods pre- and post- policy implementation.

Rauter's 1997 [USA +] cohort study found that the highest frequency of assaults was during the 6 months of baseline period one (15 months prior to the implementation of a local (hospital's) smokefree buildings policy), with an average of 49 incidents per month. The first 3 months of the ban showed a decrease in the average monthly assault rate (46.30 incidents) when compared to the same time 1 year previously (58.67 incidents). One year after implementation, an average of 28.5 monthly assault rates occurred in the first 6 months of the year. No further statistical analysis reported. A sub-set of recorded patient assaults were related to smoking. Three smoking-related assaults occurred in the final month of baseline period two (3 months prior to the ban) and four smoking-related assaults occurred in the first 3 months of the policy. One year after smokefree implementation, four smoking-related assaults occurred in the first 6 months of the year.

Another cohort study in the USA (**Velasco 1996 [USA -]**) reported that the mean number of verbal assaults during the period immediately after implementation of a local (hospital's) smokefree buildings policy in 1991 was significantly higher than in the period before implementation (F=8.80, df=2,109, p<0.001), but there was no difference in the number of assaults before implementation and in the 1993 follow up. The mean number of physical assaults did not change significantly between any of the three time periods; 6 weeks immediately before implementation of the ban, 6 weeks immediately after the 1991 ban, and the 1993 follow up.

### Other Impacts on Patients: Inpatient Violent Incidents/Aggression (Mental Healthcare)

**Evidence statement 3.1:** There is **moderate** evidence from four before and after studies, three in the USA (**Hempel 2002 [+], Quinn 2000 [-], Haller 1996 [+])** and one in the UK (**Shetty 2010 [+]**) that smokefree implementation with supporting strategies may decrease or have no effect on inpatient verbal aggression in a mental healthcare setting. One cohort study in the USA (**Velasco 1996 [-]**) showed an immediate significant increase in verbal aggression, but this was not maintained in the long term.

**UK Applicability:** Evidence comes from one recent UK study but mostly from outside the UK. However nearly half the studies test smokefree grounds and buildings (a policy implemented in parts of the UK), the others test indoor smokefree already national legislation in the UK. There is no reason to believe the effect is not applicable to the UK setting.

In the USA, **Hempel 2002 [+]** reported a significant decline in verbal aggression in heavy smokers (≥19 cigs/day) (Z = -2.12, p=0.034) 4 weeks after implementation a local (hospital board's) smokefree

(campus) buildings and smokefree grounds policy compared with 4 weeks prior to implementation. There were no significant changes for non-smokers, light smokers (1-9 cigs/day) and moderate smokers (10-18 cigs/day). *Supporting strategies* included education for staff about potential withdrawal symptoms, and any tobacco products found on patients were seized.

In the USA, **Quinn 2000** [-] reported a significant decrease in verbal acts of aggression 1 month post-implementation of a local (hospital's) smokefree (campus) buildings and smokefree grounds policy compared to the month prior to implementation (p<0.01). **Supporting strategies** included written policies, pharmacotherapy and patient education about smoking and tobacco addiction recovery.

In the USA, **Haller 1996** [+] reported a significant decrease in verbal aggression 1 month following a local (hospital's) smokefree buildings and smokefree grounds policy, an increase during the second month, and a return to pre-policy levels at 3 and 4 months following the policy's implementation (p<0.01). **Supporting strategies** were pharmacotherapies, staff education to recognise and treat nicotine withdrawal and written information for patients.

In the UK, **Shetty 2010** [+] reported a non-significant reduction in the number of recorded verbal aggression incidents by male patients from 3 months before implementing the national indoor smokefree legislation and a local (NHS Trust's) smokefree grounds policy, to 3 months after (P=0.9). Two male patients were involved in verbal outbursts attributed to nicotine withdrawal during the first month after implementation, however 12 months after implementation, there was no recorded verbal aggression directly related to nicotine withdrawal. **Supporting strategies** were posters, group and individual cessation support, pharmacotherapies, closure of smoking rooms and staff training.

In the USA, **Velasco 1996** [-] reported that the mean number of verbal assaults during the 6-week period immediately after implementation of local (hospital's) smokefree buildings policy in 1991 was significantly higher than in the 6-week period before implementation (p<0.001). **The supporting strategy** was that patients were notified of the indoor smoking ban prior to admission.

Evidence statement 3.2: There is inconsistent evidence from six before and after studies in the USA (Hempel 2002 [+], Quinn 2000 [-], Haller 1996 [+], Matthews 2005 [-]) and the UK (Shetty 2010 [+], Cormac 2010 [+],) two cohort studies in the USA (Rauter 1997 [+], Velasco 1996 [-]) and one interrupted time series in the USA (Erwin 1991 [-]) that smokefree implementation with supporting strategies may affect inpatient physical aggression in a mental healthcare setting.

**UK Applicability:** Evidence comes from two recent UK studies but mostly from outside the UK. However over half the studies test smokefree grounds and buildings (a policy implemented in parts of the UK), the others test indoor smokefree already national legislation in the UK. There is no reason to believe the effect is not applicable to the UK setting.

One before and after study in the UK (**Cormac 2010** [+]) showed a significant increase in inpatient violent incidents for pre-implementation smokers 4 months after implementation of the national indoor smokefree legislation in England and a local (NHS Trust's) smokefree grounds policy compared with 4 months before implementation (p=0.01). There was no significant difference between pre-ban smokers assessed 1 month pre- and 1 month post-implementation. **Supporting strategies** were pharmacotherapy, cessation support, staff training and patient surrender of smoking materials.

Five studies that reported significance values found that smokefree implementation with supporting strategies either significantly decreases inpatient physical aggression (**Quinn 2000 [-]**), or has no

significant effect on inpatient physical aggression (Hempel 2002 [+], Haller 1996 [+], Matthews 2005 [-], Velasco 1996 [-]). Three further studies reported a non-significant decline in inpatient physical aggression (Shetty 2010 [+], Rauter 1997 [-]) or a decline in inpatient physical aggression (without providing the p values) (Erwin 1991 [-]) in a mental healthcare setting.

One interrupted time series in the USA (Erwin 1991 [-]) reported a decline in the proportion of nursing staff reporting that they intervened verbally or physically to prevent a patient who demanded to smoke from harming self or others, between 1 week post-implementation and 4 weeks post-implementation of a local (US Department of Veterans Affairs) smokefree buildings policy (no p values calculated). Supporting strategies were based around nursing interventions, including encouraging patients to participate in smoking cessation groups and addressing patients with the urge to smoke.

In the USA, **Hempel 2002** [+] reported no significant changes in physical aggression in non-smokers or smokers 4 weeks after implementation a local (hospital board's) smokefree (campus) buildings and smokefree grounds policy compared with 4 weeks prior to implementation. **Supporting strategies** included education for staff about potential withdrawal symptoms, and any tobacco products found on patients were seized.

In the USA, **Quinn 2000** [-] reported a significant decrease in physical acts of aggression 1 month post-implementation of a local (hospital's) smokefree (campus) buildings and smokefree grounds policy compared to the month prior to implementation (p<0.01). **Supporting strategies** included written policies, pharmacotherapy and patient education about smoking and tobacco addiction recovery.

In the UK, **Shetty 2010** [+] reported a non-significant reduction in the number of recorded physical aggression incidents by male patients from 3 months before implementing the national indoor smokefree legislation and a local (NHS Trust's) smokefree grounds policy, to 3 months after (P=0.6). **Supporting strategies** were posters, group and individual cessation support, pharmacotherapies, closure of smoking rooms and staff training.

In the USA, **Haller 1996** [+] reported no significant change in physical aggression against other people or physical aggression against objects occurred over the 1 month preceding the local (hospital's) smokefree buildings and smokefree grounds policy or the 4 months following its implementation. There was a significant increase in physical aggression against self during the second month post-policy and a decrease to pre-policy levels at 3 and 4 months following the policy's implementation (p<0.01). **Supporting strategies** were pharmacotherapies, staff education to recognise and treat nicotine withdrawal and written information for patients.

In the USA, **Matthews 2005** [-] reported no significant differences between the number of episodes or total number of patients who committed at least 1 episode of assault or self-harm in the 3 months before and 3 months after the local (hospital's) smokefree buildings policy was implemented. **Supporting strategies** included patient education about nicotine addiction and withdrawal and pharmacotherapies.

In the USA, **Rauter 1997** [-] reported a decrease in the average monthly assault rate for the first three months of the implementation of a local (hospital's) smokefree buildings policy when compared to the same time 1 year previously. **Supporting strategies** included smoking reduction workshops and patients wishing to participate were urged to do so.

In the USA, **Velasco 1996** [-] reported no significant change in the mean number of physical assaults between any of the three time periods: 6 weeks immediately before implementation of the local (hospital's) smokefree buildings policy, 6 weeks immediately after the 1991 ban, and the 1993 follow up. **The supporting strategy** was that patients were notified of the indoor smoking ban prior to admission.

#### 3.3.1.2 Seclusion and Restraint (Mental Healthcare)

Six before and after studies, one with a cross sectional component, and one cohort study report outcomes relating to the impact of local policy or national legislation for implementation of smokefree buildings and/or grounds with supporting strategies on patient seclusion and restraint in mental healthcare settings (see study descriptions in Figure 3.3 and Table 2.1 above). There was generally a decrease or no change in adverse effects from local-level smokefree policy or national smokefree legislation implementation.

All studies reporting outcome measures for the application of restraints are from the USA. The most recent guidance for the application of mechanical (or physical) restraints in the UK, states that "Mechanical restraints are not a first-line response or standard means of managing disturbed/violent behaviour in acute mental health care settings. In the event that they are used, it must be a justifiable, reasonable and proportionate response to the risk posed by the service user, and only after a multidisciplinary review has taken place. Legal, independent expert medical and ethical advice should be sought and documented" (NCC-NSC, 2005: p. 99). The Guidance notes that mechanical restraints are used only in "exceptional circumstances" in the UK, and there is limited evidence for their use¹¹.

In Cormac's 2010 [UK +] uncontrolled before and after study (with a different patient sample), there were no significant results for comparisons of the numbers of seclusions between 1 month before and 1 month after implementation of the national indoor smokefree legislation in England and a local (NHS Trust's) smokefree grounds policy, nor between 4 months before and 4 months after implementation, for smokers or non-smokers or all patients for either time period comparison.

In **Erwin's 1991 [USA -]** interrupted time series, there was little change in nursing staff reporting that they had encouraged room "time outs" to decrease stimulation, from 40% and 88% (Wards A and B) 1 week post-implementation to 60% and 70% (Wards A and B) 4 weeks post-implementation of a local (US Department of Veterans Affairs) smokefree buildings policy (no p values calculated).

In an **uncontrolled before and after study, Haller 1996 [USA +]** reported there were no significant changes (to p<0.05 level) in the proportion of patients who were secluded 1 month prior to a local (hospital's) smokefree buildings and smokefree grounds policy (26% of n=27) and during the 4 months following its implementation (23% of n=26 patients 1 month after implementation, 20% of n=30 patients 2 months after, 25% of n=36 patients 3 months after and 14% of n=43 patients 4 months after implementation). Nor were there significant changes (to p<0.05 level) in the proportion of patients who were restrained (19% of n=27 patients 1 month prior, 15% of n=26

81

¹¹ An update of the guideline is currently in the process of being scheduled into the work programme, however no new evidence relating to the safe use of physical interventions (seclusion or restraint) in health and social care settings for short term management of violent/aggressive psychiatric patients which may potentially change the current recommendation(s) was identified (<a href="http://www.nice.org.uk/nicemedia/live/10964/58082/58082.pdf">http://www.nice.org.uk/nicemedia/live/10964/58082/58082.pdf</a>, accessed 15th October 2012).

patients 1 month post, 7% of n=30 patients 2 months post, 6% of n=36 patients 3 months post and 7% of n=43 patients 4 months post implementation).

Hempel's 2002 [USA +] before and after study assessed the same sample of forensic patients 4 weeks prior to, and 4 weeks after implementation of a local (hospital board's) smokefree (campus) buildings and smokefree grounds policy. There were no significant changes in the mean instances per week of seclusion or restraint prior to the policy and following its implementation for non-smokers, light smokers (1-9 cigarettes/day), moderate smokers (10-18 cigarettes/day), or heavy smokers (≥19 cigarettes/day).

In an uncontrolled before and after study (with different sample) (Matthews 2005 [USA -]), no significant differences were found in the 3 months before and 3 months after the local (hospital's) smokefree buildings policy was implemented related to the total number of patients who required seclusion or restraint.

In Patten's 1995 [USA +] uncontrolled before and after study examining hospital chart data, there was no significant change in the use of restraints between 3 months pre- and 3 months post-implementation of a local (hospital board's) smokefree buildings and smokefree grounds policy (p=0.175). Seclusion rates, however, were significantly lower post-implementation (p<0.05).

In **Velasco's 1996 [USA -] cohort study**, the number of applications of soft restraints (cloth devices e.g. poesy vest) was significantly higher during the 1993 follow up period than during the period before implementation of the local (hospital's) smokefree buildings policy (F=14.36, df=2,105, p<0.001). The mean number of leather wrist or ankle bindings did not change significantly between any of the three time periods; 6 weeks immediately before implementation of the policy, 6 weeks immediately after the 1991 ban, and the 1993 follow up.

#### Other Impacts on Patients: Inpatient Seclusion and Restraint (Mental Healthcare)

Evidence statement 3.3: There is moderate evidence from five before and after studies, one in the UK (Cormac 2010 [UK +]) and four in the USA (Haller 1996 [+], Hempel 2002 [+], Matthews 2005 [-], Patten 1995 [+]), and one interrupted time series in the USA (Erwin 1991 [-]) that the introduction of smokefree in mental healthcare settings decreases or has no significant effect on incidents of inpatient seclusion and restraint. One poor quality cohort study in the USA (Velasco 1996 [-]) showed a significant increase for soft restraints but no difference for leather restraints.

**UK Applicability:** Evidence comes from one recent UK study but mostly from outside the UK. However over half the studies test smokefree grounds and buildings (a policy implemented in parts of the UK), the others test indoor smokefree already national legislation in the UK. The use of mechanical or physical restraints is not a first-line response in the UK and so this is of limited applicability in the UK.

**Cormac 2010** [+] in the UK found no significant results for comparisons of the numbers of seclusions between pre-ban smokers or non-smokers or all patients for between 1 month before and 1 month after implementation of the national indoor smokefree legislation in England and a local (NHS Trust's) smokefree grounds policy, nor between 4 months before and 4 months after implementation. **Supporting strategies** were pharmacotherapy, cessation support, staff training and patient surrender of smoking materials.

**Haller 1996** [+] in the USA reported no significant changes in the proportion of patients who were secluded or the proportion of patients who were restrained over the 1 month preceding the local (hospital's) smokefree buildings and smokefree grounds policy or the 4 months following its implementation. **Supporting strategies** were pharmacotherapies, staff education to recognise and treat nicotine withdrawal and written information for patients.

**Hempel 2002** [+] in the USA reported no significant changes in mean instances per week of seclusion or restraint in non-smokers or smokers 4 weeks after implementation a local (hospital board's) smokefree (campus) buildings and smokefree grounds policy compared with 4 weeks prior to implementation. **Supporting strategies** included education for staff about potential withdrawal symptoms, and any tobacco products found on patients were seized.

**Matthews 2005** [-] in the USA reported no significant differences between the total number of patients who required seclusion or restraint in the 3 months before and 3 months after the local (hospital's) smokefree buildings policy was implemented. **Supporting strategies** included patient education about nicotine addiction and withdrawal and pharmacotherapies.

One before and after study in the USA (**Patten 1995** [+]) found no significant change in the use of restraints between 3 months pre- and 3 months post-implementation of a local (hospital board's) smokefree buildings and smokefree grounds policy (p=0.175). Seclusion rates, however, were significantly lower post-implementation (p<0.05). **Supporting strategies** included an implementation committee, weekly patient cessation support groups, pharmacotherapies, written information for patients and staff education sessions on the treatment of nicotine dependence.

One interrupted time series in the USA (**Erwin 1991** [-]) reported little change in nursing staff reporting that they had encouraged room "time outs" to decrease stimulation, between 1 week post-implementation and 4 weeks post-implementation of a local (US Department of Veterans Affairs) smokefree buildings policy (no p values calculated). *Supporting strategies* were based around nursing interventions, including encouraging patients to participate in smoking cessation groups and addressing patients with the urge to smoke.

In the USA, **Velasco 1996** [-] reported that the number of applications of soft restraints was significantly higher during the 1993 follow up period than during the period before implementation of the local (hospital's) smokefree buildings policy (p<0.001). The mean number of leather wrist or ankle bindings did not change significantly between any of the three time periods; 6 weeks immediately before and after implementation of the policy and the 1993 follow up. **The supporting strategy** was that patients were notified of the indoor smoking ban prior to admission.

## 3.3.1.3 Security Calls for Help (Mental Healthcare)

One cohort study reported outcomes relating to the impact of local policy for implementation of smokefree buildings with supporting strategies on security calls in mental healthcare settings (see study descriptions in Figure 3.3 and Table 2.1 above). There was no change in adverse effects from local-level smokefree policy or national smokefree legislation implementation.

In **Velasco's 1996 [USA -] cohort study**, the mean number of security calls (for help from security officers) did not change significantly between any of the three time periods: 6 weeks immediately before implementation of the local (hospital's) smokefree buildings policy, 6 weeks immediately after the 1991 ban, and the 1993 follow up.

Review 6:	Effectiveness	ot smoketree	strategies in	secondary	care settings

#### Other Impacts on Patients: Security Calls (Mental Healthcare)

**Evidence statement 3.4:** There is **weak** evidence from one cohort study in the USA (**Velasco 1996** [-]) that recorded security calls (for help from security officers) may not increase with the introduction of smokefree in mental healthcare settings.

**UK Applicability:** This evidence was conducted outside the UK and the policy covered (indoor smokefree) is already national legislation in the UK. However there is no reason to believe the strategy's effect is not applicable to the UK setting.

In the USA, **Velasco 1996** [-] reported no significant change in the mean number if security calls for help from security officers between any of the three time periods: 6 weeks immediately before implementation of the local (hospital's) smokefree buildings policy, 6 weeks immediately after the 1991 ban, and the 1993 follow up. **The supporting strategy** was that patients were notified of the indoor smoking ban prior to admission.

# 3.3.1.4 Medication Changes (Mental Healthcare)

Five before and after studies, one before and after and cross sectional study and one cohort study report outcomes relating to the impact of local policy or national legislation for implementation of smokefree buildings and/or grounds with supporting strategies on changes in medications in mental healthcare settings (see study descriptions in Figure 3.3 and Table 2.1 above). Almost all related to as required (PRN) medications, although one (Shetty 2010 [UK +]) also reported changes to serum clozapine (an antipsychotic drug) levels and one (Cormac 2010 [UK +]) reported changes to regular antipsychotics and benzodiazepines. There were inconsistent results showing no change, a decrease or an increase in adverse effects from local-level smokefree policy or national smokefree legislation implementation.

In Cormac's 2010 [UK +] uncontrolled before and after study (with a different patient sample), there was a significant decline in mean dose of regular antipsychotic medication for smokers from 1 month before (M=64.1, SD 39.4) to 1 month after (M=61.2, SD 37.4, 95% CI 0.37-5.42; p=0.025) implementation of the national indoor smokefree legislation in England and a local (NHS Trust's) smokefree grounds policy. Other results were not significant for comparisons of mean dose of regular or PRN antipsychotics or benzodiazepines between pre-ban smokers or non-smokers for either time period comparison (1 month pre- versus 1 month post-implementation and 4 months pre- versus 4 months post implementation).

In **Erwin's 1991 [USA -] interrupted time series**, there was a reduction in the number of patients offered PRN medications, from 60% and 75% (Wards A and B) 1 week post-implementation to 40% and 40% (Wards A and B) 4 weeks post-implementation of a local (US Department of Veterans Affairs) smokefree buildings policy (no p values calculated).

In an **uncontrolled before and after study, Haller 1996 [USA +]** reported there were no significant changes (to p<0.05 level) in the proportion of patients who received PRN medications 1 month prior to a local (hospital's) smokefree buildings and smokefree grounds policy (74% of n=27) and during the 4 months following its implementation (62% of n=26 patients 1 month after implementation, 70% of n=30 patients 2 months after, 61% of n=36 patients 3 months after and 51% of n=43 patients 4 months after implementation).

**Hempel's 2002 [USA +]** before and after study assessed the same sample of forensic patients 4 weeks prior to, and 4 weeks after implementation of a local (hospital board's) smokefree (campus)

buildings and smokefree grounds policy. There were no significant changes in the mean instances per week of PRN for agitation and PRN for aggression prior to the policy and following its implementation for non-smokers, light smokers (1-9 cigarettes/day), moderate smokers (10-18 cigarettes/day), or heavy smokers (≥19 cigarettes/day).

In Patten's 1995 [USA +] uncontrolled before and after study examining hospital chart data, there were no significant differences in total PRN medication use (p=0.249) or in the percentage of patient days with PRN medication (p=0.166) between 3 months pre- and 3 months post-implementation of a local (hospital board's) smokefree buildings and smokefree grounds policy. Seclusion rates, however, were significantly lower post-implementation (p<0.05).

One **uncontrolled before and after study** (with the same sample) set in England (**Shetty 2010 [UK +]**) found no statistically significant change in rates of PRN tranquilisers for male patients from 3 months before implementing the national indoor smokefree legislation and a local (NHS Trust's) smokefree grounds policy, to 3 months after (p=0.6 for lorazepam and p=0.4 for haloperidol). Twenty-three male patients received clozapine (it was not specifically reported at which time point), all of whom were smokers; the increase in serum clozapine levels was significant post-implementation (p=0.006). It was necessary to reduce the dose in four patients (it was not specifically reported at which time point).

In **Velasco's 1996 [USA -] cohort study**, the use of PRN medication for agitation, including anxiety, was significantly higher during the 6 week period immediately after implementation of the local (hospital's) smokefree buildings policy than during the 6 week period immediately before (F=2.89, df=2,107, p<0.06).

#### Other Impacts on Patients: Inpatient Medication Changes (Mental Healthcare)

Evidence statement 3.5: There is inconsistent evidence from five before and after studies, two in the UK (Cormac 2010 [+], Shetty 2010 [+]) and three in the USA (Haller 1996 [+], Hempel 2002 [+], Patten 1995 [+]), one interrupted time series in the USA (Erwin 1991 [-]) and one cohort study in the USA (Velasco 1996 [-]) that the introduction of smokefree legislation may change the required doses of inpatient PRN medication. Five before and after studies, two in the UK (Cormac 2010 [+], Shetty 2010 [+]) and three in the USA (Haller 1996 [+], Hempel 2002 [+], Patten 1995 [+]) and one interrupted time series in the USA (Erwin 1991 [-]) suggest that required doses of inpatient PRN medications do not change or may decrease, whereas one cohort study in the USA (Velasco 1996 [-]) suggests that required doses of inpatient PRN medications for agitation and aggression may increase with the introduction of smokefree in mental healthcare settings.

**UK Applicability:** Evidence comes from two recent UK studies but mostly from outside the UK. However over half the studies test smokefree grounds and buildings (a policy implemented in parts of the UK), the others test indoor smokefree already national legislation in the UK. There is no reason to believe the effect is not applicable to the UK setting.

In the UK, **Cormac 2010 [+]** found a significant decline in mean dose of regular antipsychotic medication for smokers from 1 month before to 1 month after (95% CI 0.37-5.42; p=0.025) implementation of the national indoor smokefree legislation in England and a local (NHS Trust's) smokefree grounds policy. Other results were not significant for comparisons of mean dose of regular or PRN antipsychotics or benzodiazepines between pre-ban smokers or non-smokers for the 1 month pre-post or the 4 month pre-post comparisons. **Supporting strategies** were pharmacotherapy, cessation support, staff training and patient surrender of smoking materials.

One interrupted time series in the USA (**Erwin 1991** [-]) reported a reduction in the number of patients offered PRN medications, between 1 week post-implementation and 4 weeks post-implementation of a local (US Department of Veterans Affairs) smokefree buildings policy (no p values calculated). **Supporting strategies** were based around nursing interventions, including encouraging patients to participate in smoking cessation groups and addressing patients with the urge to smoke.

In the USA, **Haller 1996 [+]** reported no significant changes in the proportion of patients who received PRN medications over the 1 month preceding the local (hospital's) smokefree buildings and smokefree grounds policy or the 4 months following its implementation. **Supporting strategies** were pharmacotherapies, staff education to recognise and treat nicotine withdrawal and written information for patients.

In the USA, **Hempel 2002** [+] reported no significant changes in mean instances per week of PRN for agitation and aggression in non-smokers or smokers 4 weeks after implementation a local (hospital board's) smokefree (campus) buildings and smokefree grounds policy compared with 4 weeks prior to implementation. **Supporting strategies** included education for staff about potential withdrawal symptoms, and any tobacco products found on patients were seized.

In the UK, **Shetty 2010 [+]** reported a non-statistically significant change in rates of PRN tranquilisers for male patients from 3 months before implementing the national indoor smokefree legislation and a local (NHS Trust's) smokefree grounds policy, to 3 months after (p=0.6 for lorazepam and p=0.4 for haloperidol). **Supporting strategies** were posters, group and individual cessation support, pharmacotherapies, closure of smoking rooms and staff training.

One before and after study in the USA (**Patten 1995** [+]) reported no significant differences in total PRN medication use (p=0.249) or in the percentage of patient days with PRN medication (p=0.166) between 3 months pre- and 3 months post-implementation of a local (hospital board's) smokefree buildings and smokefree grounds policy. **Supporting strategies** included an implementation committee, weekly patient cessation support groups, pharmacotherapies, written information for patients and staff education sessions on the treatment of nicotine dependence.

In the USA, **Velasco 1996** [-] reported that the use of PRN medication for anxiety was significantly higher during the 6-week period immediately after implementation of local (hospital's) smokefree buildings policy in 1991 was significantly higher than in the 6-week period before implementation (p<0.06). **The supporting strategy** was that patients were notified of the indoor smoking ban prior to admission.

**Evidence statement 3.6:** There is evidence from two before and after studies in the UK (**Cormac 2010** [+]), **Shetty 2010** [+]) about the impact of smokefree legislation on inpatient antipsychotic medication in a **mental healthcare setting**.

**UK Applicability:** The evidence comes from two recent UK studies thus is highly applicable.

There is **weak** evidence from one before and after study in the UK (**Cormac 2010** [+]) that required doses of antipsychotic medication significantly decreases with the introduction of a national indoor smokefree legislation and local (NHS Trust's) smokefree grounds policy (95% CI 0.37-5.42; p=0.025).

In the UK, **Cormac 2010 [+]** found a significant decline in mean dose of regular antipsychotic medication for smokers from 1 month before to 1 month after (95% CI 0.37-5.42; p=0.025) implementation of the national indoor smokefree legislation in England and a local (NHS Trust's)

smokefree grounds policy. Other results were not significant for comparisons of mean dose of regular or PRN antipsychotics between pre-ban smokers or non-smokers for the 1 month pre-post or the 4 month pre-post comparisons. *Supporting strategies* were pharmacotherapy, cessation support, staff training and patient surrender of smoking materials.

There is **weak** evidence from one before and after study in the UK (**Shetty 2010** [+]) that serum levels of clozapine in male patients significantly increases with the introduction of smokefree *the* national indoor smokefree legislation and a local (NHS Trust's) smokefree grounds policy (p=0.006).

In the UK, **Shetty 2010** [+] reported a statistically significant increase in serum clozapine levels (p=0.006) for male patients from 3 months before implementing the national indoor smokefree legislation and a local (NHS Trust's) smokefree grounds policy, to 3 months after. **Supporting strategies** were posters, group and individual cessation support, pharmacotherapies, closure of smoking rooms and staff training.

## 3.3.1.5 Disruptive Behaviours (Mental Healthcare)

One before and after study reported outcomes relating to the impact of local policy for implementation of smokefree buildings and grounds with supporting strategies on a combined measure of disruptive behaviours in mental healthcare settings (see study descriptions in Figure 3.3 and Table 2.1 above). There was a decrease in adverse effects from local-level smokefree policy or national smokefree legislation implementation.

Hempel's 2002 [USA +] before and after study assessed the same sample of forensic patients 4 weeks prior to, and 4 weeks after implementation of a local (hospital board's) smokefree (campus) buildings and smokefree grounds policy. Instances of PRN for agitation, PRN for aggression, verbal aggression, physical aggression, loss of privileges, and restraint and seclusion were combined to give a total for instances of 'disruptive behaviours'. Overall, there was a significant 49% post-implementation decline in disruptive behaviours among the moderate smokers (10-18 cigarettes/day) (Z = -2.24 p=0.025) and heavy smokers (≥19 cigarettes/day) (Z = -2.71, p=0.007). There were no significant post-implementation changes in disruptive behaviours among the non-smokers or light smokers (1-9 cigarettes/day).

# Other Impacts on Patients: Inpatient Disruptive Behaviours (Mental Healthcare)

**Evidence statement 3.7:** There is **weak** evidence from one before and after study in the USA (**Hempel 2002 [+]**) that combined measures of inpatient disruptive behaviours decreases with the introduction of smokefree in mental healthcare settings, particularly amongst moderate and heavy smokers. Instances of PRN for agitation, PRN for aggression, verbal aggression, physical aggression, loss of privileges, and restraint and seclusion were combined to give a total for instances of inpatient 'disruptive behaviours'. Overall, there was a significant post-ban local (hospital board's) smokefree (campus) buildings and smokefree grounds policy decline in inpatient disruptive behaviours among the moderate smokers, Z = -2.24 p=0.025 and heavy smokers, Z = -2.71, p=0.007. There were no significant post-ban changes in inpatient disruptive behaviours among the non-smokers or light smokers. **Supporting strategies** include provision of education to staff about potential withdrawal symptoms, and any tobacco products found on patients were seized.

**UK Applicability:** This evidence was conducted outside the UK however the study tests smokefree grounds and buildings (a policy implemented in parts of the UK). There is no reason to believe the strategy's effect is not applicable to the UK setting.

#### 3.3.1.6 Admittance and Length of Stay (Mental Healthcare)

Four before and after studies and two cohort studies report outcomes relating to the impact of local policy for implementation of smokefree buildings and/or grounds with supporting strategies on patient attendance and premature terminators ('drop-outs') in mental healthcare settings (see study descriptions in Figure 3.3 and Table 2.1 above). In five of the studies, this was specifically related to inpatients signing out against medical advice (AMA), however one also reported the number of inpatients who eloped (Haller 1996 [USA +]) and one only reported premature terminators from the outpatient programme (Sterling 1994 [USA -]). There was no change in adverse effects from local-level smokefree policy or national smokefree legislation implementation.

In an **uncontrolled before and after study, Haller 1996 [USA +]** reported there were no significant changes (to p<0.05 level) in the proportion of patients who were secluded 1 month prior to a local (hospital's) smokefree buildings and smokefree grounds policy (4% of n=27) and during the 4 months following its implementation (zero of n=26 patients 1 month after implementation, 20% of n=30 patients 2 months after, 8% of n=36 patients 3 months after and 7% of n=43 patients 4 months after implementation). Nor were there significant changes (to p<0.05 level) in the proportion of patients who eloped (zero % of n=27 patients 1 month prior, 15 zero of n=26 patients 1 month post, 7% of n=30 patients 2 months post, 3% of n=36 patients 3 months post and zero of n=43 patients 4 months post implementation).

In Patten's 1995 [USA +] uncontrolled before and after study examining hospital chart data, it was reported that two patients left against medical advice 3 months post-implementation of a local (hospital board's) smokefree buildings and smokefree grounds policy. None were reported to have left during the 3 months pre-implementation however this difference was not significant (p=0.500).

In an **uncontrolled before and after study, Rees 2008 [USA +]** reported there was no evidence of increased rates of patients leaving the unit against medical advice, or transfers to other inpatient facilities among tobacco users between the 12 months before and 12 months after implementation of a local (university hospital's) smokefree buildings policy in its inpatient medical detoxification unit (p>0.10). The number of admissions appeared to remain stable, with 516 in the 12 months before, and 561 in the 12 months after implementation of the smokefree buildings policy the ban. The average length of stay significantly decreased after the implementation; in the 12 months presmokefree, the average stay was 5.15 days and in the 12 months post-smokefree, the average stay was 4.79 days (p<0.05). The decrease was similar for patients who used tobacco and those who did not (p>0.10). Patient demographics also remained similar before and after; mean age: pre-ban 36.7 years; post-ban 35.7 years, gender pre-ban 69.6% male, post-ban 73.6% male, tobacco users pre-ban 80.2%; post-ban 84.0%, European Americans; Pre-ban 72.7% Post-ban 76.5% (all not significant).

In **Sterling's 1995 [USA -] cohort study**, there was no significant increase in the proportion of outpatient premature terminators ('drop-outs') observed at 1 and 3 months following the implementation of a local (facility's) smokefree buildings policy compared with 1 and 3 months before (p>0.05). The average number of daily new admissions per week did not change significantly between the 3 months prior to smokefree buildings policy implementation (1.74 (SD=0.55)) and the 3 months following (1.43 (SD=0.59), t(24)=1.40, p>0.05). Results indicated that the average number of outpatients attending groups per week did not decrease significantly following the smokefree buildings policy implementation, with a mean of 21.75 (SD=2.18) group attendees for 1 and 3 months before, and 19.75 (SD=2.99) for 1 and 3 months following, (t(24)=1.96, p> 0.05).

In **Velasco's 1996 [USA -] cohort study**, the mean number of discharges against medical advice did not change significantly between any of the three time periods: 6 weeks immediately before implementation of the local (hospital's) smokefree buildings policy, 6 weeks immediately after the 1991 ban, and the 1993 follow up.

In a randomised controlled trial (**Kempf 1996 [USA +]**), 2% of 105 adolescents randomly assigned to the tobacco-free residential programme based at the intervention campus, with a local (facility's) smokefree buildings and grounds (campus) policy, declined admission compared to 5% of 105 adolescents randomly assigned to the residential programme based at the control campus, with a smokefree buildings and designated outdoor areas policy. Pre-allocation, 17% of 105 adolescents randomly assigned to the tobacco-free programme declined admission compared to 22% of those randomly to the programme based at the control campus, this difference was non-significant (p=0.38). Retention at 2 days was slightly higher in the programme based at the control campus compared with the intervention campus (95% vs. 91%), although this difference is non-significant (p=0.43). Retention at 2 weeks was slightly higher in the programme at the intervention campus with the smokefree campus policy (80% vs. 74%), although this difference is non-significant (p=0.37). Heavy smokers were much more likely to drop out in the first 2 days of treatment (p=0.005), although were equally likely to drop out of either programme (p=1.0).

# Other Impacts on Patients: Patient Admittance and Length of Stay or Attendance (Mental Healthcare)

Evidence statement 3.8: Impact of smokefree legislation on patient admission and inpatient length of stay/outpatient length of attendance in a mental healthcare setting

There is evidence from three before and after studies in the USA (Haller 1996 [+], Patten 1995 [+], Rees 2008 [+]), one randomised controlled trial in the USA (Kempf 1996 [+]) and two cohort studies in the USA (Sterling 1994 [-], Velasco 1996 [-]) about the impact of smokefree legislation on patient admission and inpatient length of stay/outpatient length of attendance in a mental healthcare setting.

**UK Applicability:** This evidence was conducted outside the UK. Some of the studies test smokefree grounds and buildings (a policy implemented in parts of the UK), the others test indoor smokefree already national legislation in the UK. The age of the studies and the specific settings may not very applicable to the UK setting.

There is **moderate** evidence from one before and after study with inpatients in the USA (**Rees 2008** [+]), one randomised controlled trial with inpatients in the USA (**Kempf 1996** [+]) and one cohort study with outpatients in the USA (**Sterling 1994** [-]) that the introduction of smokefree does not significantly impact on admission or retention to substance misuse treatment programmes.

In the USA, Rees 2008 [+] reported no significant changes in the number of admissions and patient demographics between the 12 months before and 12 months after implementation of a local (university hospital's) smokefree buildings policy in its inpatient medical detoxification unit. The supporting strategy was that patients were informed of the indoor smoking ban as part of their admission screening process.

In the USA, **Kempf 1996 [+]** reported that 2% of 105 adolescents randomly assigned to the tobaccofree residential programme based at the intervention campus, with a local (facility's) smokefree buildings and grounds (campus) policy, declined admission compared to 5% of 105 adolescents randomly assigned to the residential programme based at the control campus, with a smokefree

buildings and designated outdoor areas policy. Pre-allocation, there was no significant difference between adolescents randomly assigned to either programme who declined admission (p=0.38). There was no significant difference between the two programmes for retention at 2 days (p=0.43) or retention at 2 weeks (p=0.37) Heavy smokers were significantly more likely to drop out in the first 2 days of treatment (p=0.005), although were equally likely to drop out of either programme (p=1.0). *No supporting strategies were reported.* 

In the USA, **Sterling 1995** [-] reported no significant change in neither the average number of daily new admissions per week, nor average number of outpatients attending groups per week between 1 and 3 months before and 1 and 3 months after the implementation of a local (facility's) smokefree buildings policy (p>0.05). **Supporting strategies** were that outpatients were informed of the ban by a therapist and posters were displayed.

There is **weak** evidence from one before and after study in the USA (**Rees 2008** [+]) that reported a significant decrease in the length of patient stay between the 12 months before and 12 months after implementation of a local (university hospital's) smokefree buildings policy in its inpatient medical detoxification unit (p<0.05). The decrease was similar for patients who used tobacco and those who did not (p>0.10). **The supporting strategy** was that patients were informed of the indoor smoking ban as part of their admission screening process.

There is **strong** evidence from three before and after studies with inpatients in the USA (**Haller 1996** [+], **Patten 1995** [+], **Rees 2008** [+]) and two cohort studies in the USA, one with outpatients (**Sterling 1994** [-]) and one with inpatients (**Velasco** [-]), that the introduction of smokefree in mental health care settings does not significantly impact on the number of discharges against medical advice or patient attendance.

In the USA, **Haller 1996** [+] reported no significant changes in the proportion of patients who were discharged against medical advice or in the proportion of patients who eloped over the 1 month preceding the local (hospital's) smokefree buildings and smokefree grounds policy or the 4 months following its implementation. **Supporting strategies** were pharmacotherapies, staff education to recognise and treat nicotine withdrawal and written information for patients.

One before and after study in the USA (**Patten 1995** [+]) reported a non-significant increase in the number of patients who left against medical advice (p=0.500) between 3 months pre- and 3 months post-implementation of a local (hospital board's) smokefree buildings and smokefree grounds policy. **Supporting strategies** included an implementation committee, weekly patient cessation support groups, pharmacotherapies, written information for patients and staff education sessions on the treatment of nicotine dependence.

In the USA, **Rees 2008** [+] reported no significant changes in the rates of patients leaving the unit against medical advice, or transfers to other inpatient facilities among tobacco users (p>0.10) between the 12 months before and 12 months after implementation of a local (university hospital's) smokefree buildings policy in its inpatient medical detoxification unit. **The supporting strategy** was that patients were informed of the indoor smoking ban as part of their admission screening process.

In the USA, **Sterling 1995** [-] reported no significant change in the proportion of outpatient premature terminators ('drop-outs') between 1 and 3 months before and 1 and 3 months after the implementation of a local (facility's) smokefree buildings policy (p>0.05). **Supporting strategies** were that outpatients were informed of the ban by a therapist and posters were displayed.

In the USA, Velasco 1996 [-] reported no significant change in the mean number of discharges

against medical advice between any of the three time periods: 6 weeks immediately before implementation of the local (hospital's) smokefree buildings policy, 6 weeks immediately after the 1991 ban, and the 1993 follow up. *The supporting strategy* was that patients were notified of the indoor smoking ban prior to admission.

#### 3.3.1.7 Complaint Investigations (Mental Healthcare)

One cohort study and one before and after study reported outcomes relating to the impact of local policy for implementation of smokefree buildings and/or grounds with supporting strategies on patients' perceived violations of their right to smoke in mental healthcare settings (see study descriptions in Figure 3.3 and Table 2.1 above). There was a small increase in adverse effects from local-level smokefree policy or national smokefree legislation implementation.

Rauter's 1997 [USA +] cohort study found that the for the first 6 months of the local (hospital's) smokefree buildings policy, 15 formal patient complaints about smoking (from patients perceiving the smokefree building as a violation of their human rights) were submitted, the majority from recently admitted patients. For the same period the following year there were four complaints.

In Patten's 1995 [USA +] uncontrolled before and after study examining hospital chart data, it was reported that only one female patient made a complaint related to a smoking issue 3 months post-implementation of a local (hospital board's) smokefree buildings and smokefree grounds policy. No formal complaints were reported during the 3 months pre-implementation.

#### Other Impacts on Patients: Inpatient Complaint Investigations (Mental Healthcare)

**Evidence statement 3.9:** There is **moderate** evidence from one before and after study in the USA (**Patten 1995 [+]**) and one cohort study in the USA (**Rauter 1997 [+]**) that the introduction of smokefree in mental health care settings, results in a small number of formal complaints from inpatients about perceived violations of their right to smoke; complaints may be higher in number in the months immediately after implementation than 1 year later (**Rauter 1997 [+]**).

**UK Applicability:** This evidence was conducted outside the UK. One of the studies tests smokefree grounds and buildings (a policy implemented in parts of the UK), the other tests indoor smokefree already national legislation in the UK. Applicability to the UK could depend on the complaints structure for mental health inpatients in UK.

In the USA, **Rauter 1997** [-] reported a decrease in formal inpatient complaints about smoking (from patients perceiving the smokefree building as a violation of their human rights) from the first 6 months of the implementation of a local (hospital's) smokefree buildings policy compared to the 1 year later. The majority from recently admitted patients. **Supporting strategies** included smoking reduction workshops and patients wishing to participate were urged to do so.

In the USA, **Patten 1995** [+] reported that only one female inpatient made a complaint related to a smoking issue 3 months post-implementation of a local (hospital board's) smokefree buildings and smokefree grounds policy. No complaints were reported during the 3 months pre-implementation. **Supporting strategies** included an implementation committee, weekly patient cessation support groups, pharmacotherapies, written information for patients and staff education sessions on the treatment of nicotine dependence.

#### 3.3.1.8 Smoking and Quitting Behaviours (Mental Healthcare)

## Inpatient Smoking and Quitting Behaviours

One uncontrolled before and after study cohort study reported outcomes relating to the impact of local policy for smokefree buildings with supporting strategies on outcomes relating to patient smoking and cessation behaviours in mental healthcare settings (see study descriptions in Figure 3.3 and Table 2.1 above). There were inconsistent findings for adverse effects from local-level smokefree policy or national smokefree legislation implementation.

In Etter's 2008 [Switzerland +] uncontrolled before and after study (with different samples), there was no significant change in the cigarette consumption in the clinic of patients who smoked between 2003 (2 years pre-) and 2006 (1 year post-implementation of a local (hospital administration's) smokefree buildings policy) (24.1 to 23.7 mean cigarettes per day now (p=0.81) and 24.3 to 29.4 mean cigarettes per day before admission (p=0.17)). There was no significant change in smoking prevalence since admission in the clinic of patients who smoked between 2 years pre- and 1 year post-implementation of the smokefree buildings policy. Two years before implementation, 42.2% patients who smoked reported smoking more in the clinic than before admission compared with 39.6% 1 year post-implementation (no p values given).

In Joseph's 1993 [USA +] cohort study, 65% of smokers in the control group (pre-implementation of the local (facility's) smokefree buildings policy) and 61% of smokers in the intervention group (post-implementation) described their smoking habits at the time of interview as "the same" as on hospital admission. Twenty-two percent (control) and 22% (intervention) reported "less" smoking, and 10% (control) and 7% (intervention) reported "more" smoking than on admission. The differences between intervention and control groups were not significant. A significantly higher proportion of the intervention group (admitted after the smokefree policy was implemented) self-reported to have quit smoking for at least 1 week after discharge compared the control group (admitted before implementation): 19% (13 of 69) versus 6% (5 of 83), respectively (p=0.02).

#### Other Impacts on Patients: Inpatient Smoking and Quitting Behaviours (Mental Healthcare)

Evidence statement 3.10: There is inconsistent evidence from two before and after studies (one with a control group in the USA (Joseph 1993 [+]) and one uncontrolled in Switzerland (Etter 2008 [+]) that the introduction of smokefree in mental health care settings impacts on inpatient smoking and cessation behaviour outcomes in mental healthcare settings. There was no significant change in psychiatric inpatients' mean cigarette consumption or smoking prevalence in Switzerland (Etter 2008 [+]) but in the USA Joseph 1992 [+] found significantly more male inpatients in substance abuse treatment quit for ≥1 week after discharge in the local (facility's) smokefree buildings policy (with supporting strategies) intervention group than the control group without smokefree premises.

**UK Applicability:** This evidence was conducted outside the UK and the policy covered (indoor smokefree) is already national legislation in the UK. However there is no reason to believe the effect is not applicable to the UK setting.

In the USA, **Joseph 1992** [+] reports there were no significant differences between the proportion of smokers in the control group, admitted pre-implementation of the local (facility's) smokefree buildings policy), and the intervention group, admitted post-implementation, who reported currently smoking 'more', 'the same' or 'less' compared with smoking at admission 8-21 months earlier. A significantly higher proportion of the intervention group reported to have quit smoking for at least 1 week after discharge compared the control group (p=0.02). **Supporting strategies** were

that patients were informed of the policy and cessation programme prior to admission, and were required to agree in writing to nicotine abstinence during the treatment.

From 2 years pre- to 1 year post-implementation of a local (hospital administration's) smokefree buildings policy in Switzerland, **Etter 2008 [+]** reported no significant change in the cigarette consumption or smoking prevalence in the clinic of inpatients who smoked (p=0.81) and no significant change in smoking prevalence since admission to the clinic of inpatients who smoked. One year post-implementation, 2% fewer inpatients who smoked reported smoking more in the clinic than before admission compared with 2 years pre-implementation. **Supporting strategies** *included signage, cessation support, pharmacotherapies, closure of smoking rooms and staff training*.

#### Long Term Smoking Cessation (Mental Healthcare)

One before and after study and one cohort study reported outcomes relating to the impact of local policy for smokefree buildings with supporting strategies on long term smoking status in mental healthcare settings (see study descriptions in Figure 3.3 and Table 2.1 above). There were no changes for beneficial effects from local-level smokefree policy or national smokefree legislation implementation.

In Patten's 1995 [USA +] uncontrolled before and after study examining hospital chart data, 50 smokers (assessed at admission) were admitted to the psychiatric unit during the first 3 months of a local (hospital board's) smokefree buildings and smokefree grounds policy. Of these, n=19 were followed up 16-18 months after discharge. Ninety-five per cent (n=18) patients reported that they were current smokers; all of these patients reported resuming smoking immediately after hospital discharge; n=2 patients reported not smoking at 6 months and 12 months after discharge.

In **Joseph's 1993 [USA +] cohort study**, among the n=152 patients who smoked at admission (from retrospective viewing of chart data), ten self-reported they were not current smokers at the follow-up interview (8-19 months after discharge for the control group and 14-21 months after discharge for the intervention group); n=3 from the control (pre-implementation of the local (facility's) smokefree buildings policy) group and n=7 from the intervention (post-policy implementation) group.

#### Other Impacts on Patients: Long Term Smoking Cessation (Mental Healthcare)

**Evidence statement 3.11:** There is **moderate** evidence from one before and after study in the USA (**Patten 1995 [+]**) and one cohort study in the USA (**Joseph 1992 [+]**) that the introduction of smokefree with appropriate supporting strategies in mental health care settings minimal impact on long term smoking cessation.

**UK Applicability:** This evidence was conducted outside the UK and the policy covered in one study (indoor smokefree) is already national legislation in the UK, however the other study's policy is for smokefree grounds and buildings (a policy implemented in parts of the UK). There is no reason to believe the effect is not applicable to the UK setting.

In the USA, **Patten 1995** [+] reported that amongst a sub-sample of patients who were current smokers at admission during the first 3 months of a local (hospital board's) smokefree buildings and smokefree grounds policy, then followed up 16-18 months post-discharge, all reported resuming smoking immediately after hospital discharge although 2 patients reported not smoking at 6 months

and 12 months after discharge. **Supporting strategies** included an implementation committee, weekly patient cessation support groups, pharmacotherapies, written information for patients and staff education sessions on the treatment of nicotine dependence.

Joseph's 1993 [+] study in the USA reported that among the n=152 patients who smoked at admission (from retrospective viewing of chart data), ten self-reported they were not current smokers at the follow-up interview (8-21 months after discharge); n=3 from the control (pre-implementation of the local (facility's) smokefree buildings policy) group and n=7 from the intervention (post-policy implementation) group. Supporting strategies were that patients were informed of the policy and cessation programme prior to admission, and were required to agree in writing to nicotine abstinence during the treatment.

# Inpatient Prescriptions For or Use of NRT (Mental Healthcare)

Three uncontrolled before and after studies, one cohort study and one interrupted time series reported outcomes relating to the impact of local policy or national legislation for implementation of smokefree buildings and/or grounds with supporting strategies on patient use of smoking cessation support in mental healthcare settings (see study descriptions in Figure 3.3 and Table 2.1 above). There were no changes for beneficial effects from local-level smokefree policy or national smokefree legislation implementation.

In Cormac's 2010 [UK +] uncontrolled before and after study (with a different patient sample), n=149 inpatients commenced NRT in the 4 months pre-implementation of the national indoor smokefree legislation in England and a local (NHS Trust's) smokefree grounds policy. Post-implementation, an additional n=18 patients commenced NRT (month measurement taken was not reported).

An uncontrolled before and after study (Etter 2008 [Switzerland 2008]) reported a significant increase in the inpatients who smoked reporting that during their current stay a physician or nurse provided medication (a patch, gum or Zyban) to quit smoking (5.1% to 52.2%, p<0.001) and non-significant increase in those reporting staff advised them to quit smoking (15.4% to 42.6%, p=0.006) and staff helped them to quit smoking (2.6% to 19.6%, p=0.015) between 2 years pre- and 1 year post-implementation of a local (hospital administration's) smokefree buildings policy. Two years before and one year after implementation of the policy, there was a significant increase in staff reporting that the proportion of inpatients to whom NRT was provided significantly increased from 42.3% to 74.5% in 2006 (p<0.001, OR 4.0, 95% CI 1.6-9.9). There was a significant increase in the proportion of inpatients to whom help was provided to quit smoking increased from 26.9% in 2005 (post-partial indoor ban) to 58.2% in 2006 (post-implementation of the smokefree buildings policy) (p=0.007, OR 3.8, 95% CI 1.6-9.3).

In **Velasco's 1996 [USA -] cohort study**, the number of inpatients who received NRT after the smoking ban compared with the period 6 weeks before the local (hospital's) smokefree buildings policy was higher both during the 6-week period immediately after implementation of the policy and for the 1993 follow up (F=8.09, df=2,106, p<0.001).

In **Erwin's 1991 [USA -] interrupted time series**, there was a decline in nursing staff reporting that they had encouraged inpatients to participate in smoking cessation groups from 80% and 100% (Wards A and B) 1 week post-implementation to 60% and 50% (Wards A and B) 4 weeks post-implementation of a local (US Department of Veterans Affairs) smokefree buildings policy (no p values calculated).

In Patten's 1995 [USA +] uncontrolled before and after study examining hospital chart data, there was no change in the number of inpatient consultations to the Nicotine Dependence Centre between 3 months pre- and 3 months post-implementation of a local (hospital board's) smokefree buildings and smokefree grounds policy. Thirteen inpatients attended the Centre's weekly support group.

#### Other Impacts on Patients: Inpatient Prescriptions For or Use of NRT (Mental Healthcare)

# Evidence statement 3.12: Impact of smokefree legislation on patient use of smoking cessation support in a mental healthcare setting

There is evidence from three before and after studies, one in the UK (Cormac 2010 [+]), one in Switzerland (Etter 2008 [+]) and one in the USA (Patten 1995 [+]), one interrupted time series in the USA (Erwin 1991 [-]) and one cohort study in the USA (Velasco 1996 [-]) about the impact of smokefree legislation on inpatient use of smoking cessation support in a mental healthcare setting.

**UK Applicability:** Evidence comes from one recent UK study but mostly from outside the UK. However the policy covered in most of the studies (indoor smokefree) is already national legislation in the UK, however the one study's policy is for smokefree grounds and buildings (a policy implemented in parts of the UK). There is no reason to believe the effect is not applicable to the UK setting.

There is **moderate** evidence from two before and after studies, one in the UK (**Cormac 2010** [+] and one in Switzerland (**Etter 2008** [+]), and one cohort study in the USA (**Velasco 1996** [-]) that the introduction of smokefree, particularly when including cessation support and pharmacotherapy as supporting strategies, increases the amount of NRT dispensed or received by inpatients. There is **inconsistent** evidence from two before and after studies, one in Switzerland (**Etter 2008** [+] and one in the USA (**Patten 1995** [+]), and one interrupted time series in the USA (**Erwin 1991** [-]) on the impact of smokefree on inpatient use of cessation support during hospitalisation.

One before and after study in the UK (**Cormac 2010** [+]) reported an increase in inpatients who commenced NRT after implementation of the national indoor smokefree legislation in England and a local (NHS Trust's) smokefree grounds policy (no further details are reported). **Supporting strategies** were pharmacotherapy, cessation support, staff training and patient surrender of smoking materials.

From 2 years pre- to 1 year post-implementation of a local (hospital administration's) smokefree buildings policy, **Etter 2008 [+]** in Switzerland reported a significant increase in the inpatients who smoked reporting that during their current stay a physician or nurse provided medication (like a patch, gum or Zyban) to quit smoking (p<0.001), no significant change in those reporting that staff advised them to quit smoking (p=0.006) or helped them to quit smoking (p=0.015). Staff reported that the proportion of inpatients to whom NRT was provided significantly increased 2 years pre- to 1 year post implementation (p<0.001, OR 4.0, 95% CI 1.6-9.9) and the proportion of inpatients to whom help was provided to quit smoking significantly increased from 1 year pre- to 1 year post-implementation (p=0.007, OR 3.8, 95% CI 1.6-9.3). **Supporting strategies** included signage, cessation support, pharmacotherapies, closure of smoking rooms and staff training.

One interrupted time series in the USA (Erwin 1991 [-]) reported a decline in nursing staff reporting that they had encouraged inpatients to participate in smoking cessation groups, between 1 week post-implementation and 4 weeks post-implementation of a local (US Department of Veterans Affairs) smokefree buildings policy (no p values calculated). Supporting strategies were based

around nursing interventions, including encouraging patients to participate in smoking cessation groups and addressing patients with the urge to smoke.

In the USA, **Patten 1995** [+] reported no change in the number of inpatient consultations to the Nicotine Dependence Centre between 3 months pre- and 3 months post-implementation of a local (hospital board's) smokefree buildings and smokefree grounds policy. **Supporting strategies** included an implementation committee, weekly patient cessation support groups, pharmacotherapies, written information for patients and staff education sessions on the treatment of nicotine dependence.

In the USA, **Velasco 1996** [-] reported that the number of inpatients who received NRT during the 6-week period immediately after implementation of local (hospital's) smokefree buildings policy in 1991 and during the 1993 follow up was significantly higher than in the 6-week period before implementation (p<0.001). **The supporting strategy** was that patients were notified of the indoor smoking ban prior to admission.

## 3.3.1.9 Other Health Impacts on Patients (Mental Healthcare)

## Inpatient Sick Calls (Mental Healthcare)

One before and after study reported outcomes relating to the impact of local policy implementation of smokefree buildings and grounds with supporting strategies on outcomes related to a visit of the patient by the medical doctor for a physical complaint (inpatient sick calls) in mental healthcare settings (see study descriptions in Figure 3.3 and Table 2.1 above). There was a decline in adverse effects from local-level smokefree policy implementation.

Hempel's 2002 [USA +] before and after study assessed the same sample of forensic patients 4 weeks prior to, and 4 weeks after implementation of a local (hospital board's) smokefree (campus) buildings and smokefree grounds policy. There was a significant 54% post-implementation decline in sick calls for moderate smokers (10-18 cigarettes/day) (p=0.038) and a significant 61% post-implementation decline in sick calls for heavy smokers (≥19 cigarettes/day) (p=0.008). There were no significant changes for non-smokers and light smokers (1-9 cigarettes/day).

#### Inpatient Acuity Level (Mental Healthcare)

One cohort study reported outcomes relating to the impact of local policy implementation of smokefree buildings with supporting strategies on outcomes related to patient acuity levels (intensive nursing requirements) in mental healthcare settings (see study descriptions in Figure 3.3 and Table 2.1 above). There was a decline in adverse effects from local-level smokefree policy implementation.

Rauter's 1997 [USA +] cohort study found that the average inpatient monthly acuity level (from one, most acute, to five, ready for discharge as recorded daily by nurses) for the period before implementation of a local (hospital's) smokefree buildings policy was significantly lower than the average level for the first 9 months of the ban (2.62 and 2.74 respectively, t=2.57, p=0.03).

## Inpatient Seizure Rates (Mental Healthcare)

One before and after study reported outcomes relating to the impact of local policy implementation of smokefree buildings with supporting strategies on outcomes related to seizure rates in inpatients in mental healthcare settings (see study descriptions in Figure 3.3 and Table 2.1 above). There was a no change in adverse effects from local-level smokefree policy implementation.

In an **uncontrolled before and after study, Rees 2008 [USA +]** reported a non-significant decrease in inpatient seizure rates from 0.58% per year to 0.18% per year between the 12 months before and 12 months after implementation of a local (university hospital's) smokefree buildings policy in its inpatient medical detoxification unit.

#### Other Health Impacts on Patients (Mental Healthcare)

Inpatient Sick Calls (Mental Healthcare)
Inpatient Acuity Level (Mental Healthcare)
Inpatient Seizure Rates (Mental Healthcare)

**Evidence statement 3.13:** There is **weak** evidence from one before and after study in the USA (**Hempel 2002 [+]**) that implementation of a local smokefree buildings and smokefree grounds policy with supporting strategies results in a decline in the number of inpatient sick calls (for a physical complaint) for moderate and heavy smokers immediately following implementation in a mental healthcare setting.

**UK Applicability:** This evidence was conducted outside the UK, however the policy covers smokefree grounds (a policy implemented in parts of the UK) and there is no reason to believe the effect is not applicable to the UK setting.

In the USA, **Hempel 2002** [+] reported a significant post-implementation decline in inpatient sick calls for moderate smokers (10-18 cigs/day) (p=0.038) and for heavy smokers ((≥19 cigs/day) (p=0.008) 4 weeks after policy implementation compared with 4 weeks prior to implementation. There were no significant changes for non-smokers and light smokers (1-9 cigs/day). **Supporting strategies** included education for staff about potential withdrawal symptoms, and any tobacco products found on patients were seized.

**Evidence statement 3.14:** There is **weak** evidence from one cohort study in the USA (**Rauter 1997** [+]) that implementation of a local (hospital's) smokefree buildings policy with supporting strategies significantly decreases mean inpatient acuity levels, as recorded daily by nurses, between the preimplementation period and 9 months post-implementation in a mental healthcare setting (p=0.03). **Supporting strategies** included smoking reduction workshops and patients wishing to participate were urged to do so.

**UK Applicability:** This evidence was conducted outside the UK and the policy covered (indoor smokefree) is already national legislation in the UK. However there is no reason to believe the effect is not applicable to the UK setting.

**Evidence statement 3.15:** There is **weak** evidence from one before and after study in the USA (**Rees 2008** [+]) that a local (university hospital's) smokefree buildings policy in its inpatient medical detoxification unit with supporting strategies does not significantly change inpatient seizure rates in a mental healthcare setting, when seizure rates were measured during the 12 months before and 12 months after implementation. **The supporting strategy** was that patients were informed of the indoor smoking ban as part of their admission screening process.

**UK Applicability:** This evidence was conducted outside the UK and the policy covered (indoor smokefree) is already national legislation in the UK. However there is no reason to believe the effect is not applicable to the UK setting.

# 3.3.2 Other Consequences from Smokefree for Staff (Mental Healthcare)

This section has one measured outcome: staff absenteeism.

#### 3.3.2.1 Staff Absenteeism

One before and after study reports outcomes relating to the impact of local policy implementation of smokefree buildings with supporting strategies on outcomes related to staff absenteeism in mental healthcare settings (see study descriptions in Figure 3.3 and Table 2.1 above). There was no change in effects from local-level smokefree policy implementation.

In an uncontrolled before and after study (with different sample) (Matthews 2005 [USA -]), no significant differences were found in the 3 months before and 3 months after the local (hospital's) smokefree buildings policy was implemented related to the number of callouts (i.e. scheduled staff not coming in for their shift at the acute crisis stabilization unit). Pre-implementation 36/252 shifts reported at least one callout and post-implementation 38/252 shifts reported at least one callout.

#### Other Impacts on Staff: Staff Absenteeism

**Evidence statement 3.16:** There is **weak** evidence from one before and after study in the USA (**Matthews 2005** [-]) that implementation of a local (hospital's) smokefree buildings policy with supporting strategies has no significant effect on staff absenteeism in a mental healthcare setting.

In the USA, **Matthews 2005** [-] reported no significant differences in staff absenteeism between the 3 months before and 3 months after the local (hospital's) smokefree buildings policy was implemented. **Supporting strategies** included patient education about nicotine addiction and withdrawal and pharmacotherapies.

**UK Applicability:** This evidence was conducted outside the UK and the policy covered (indoor smokefree) is already national legislation in the UK. It is unlikely to be applicable.

# 4. Discussion

# 4.1 Background

The current situation in England and Wales is that all indoor spaces in secondary care settings, including mental health and acute settings, are required to be smokefree (as of the 2007 legislation). There is no legislative requirement for smokefree grounds in England and Wales, although some individual institutions and Trusts such as Nottingham Healthcare Trust and Addenbrooke's Hospital in Cambridgeshire have introduced and trialled policies requiring smokefree grounds. A similar situation exists in Scotland where legislation banning smoking in enclosed public places came into force in 2006. However, psychiatric facilities are one of the few settings exempted by the legislation in Scotland.

This effectiveness review uses the World Health Organization's FTCT definition of smokefree as "air that is 100% smoke free. This definition includes, but is not limited to, air in which tobacco smoke cannot be seen, smelled, sensed or measured" (FTCT, 2008). The primary intention of smokefree policies and legislation is to protect non-smokers and smokers from second-hand smoke (SHS). Non-smokers (and smokers) can become exposed to SHS when they breathe this contaminated air (IARC, 2009). As contaminants from SHS can be absorbed (and later released) by materials in the environment (e.g. furniture coverings, curtains), the potential for SHS exposure lasts considerably longer than the act of smoking. There has been no safe level of SHS exposure identified.

Other potential consequences from the introduction of smokefree can be either positive or negative. Potential adverse consequences include: patients signing out against medical advice, a decrease in hospital utilisation, employees resigning, an increase in patient disruptive behaviours; while examples of potential beneficial consequences include: staff and patient quitting smoking, related health improvements; a decrease in patient disruptive behaviour and an improved working environment and healthful image of the hospital.

Recent cross-sectional studies conducted in English secondary care settings after the implementation of the (indoor) smokefree legislation with supporting strategies, have found restricted compliance in both settings of interest. In acute and maternity settings:

- Eighty-three per cent of surveyed representatives from English NHS Acute Trusts indicated
  'at least daily' or 'at least weekly' reported and observed smokefree policy infringements at
  their institution (Ratschen et al., 2008). Observation data from acute site visits observed
  patients and visitors smoking in the grounds at 94% of sites and (identifiable) staff smokers
  at 35% (Ratschen et al., 2008).
- Sixty per cent of healthcare (medical and nursing) staff at an NHS hospital in Tyne and Wear reported awareness of other members of staff smoking on site seven months after smokefree site implementation (Shipley and Alcock, 2008). In terms of challenging smokers on the hospital site to comply with its smokefree policy, there was a trend towards hospital staff being more likely to have challenged patients smoking (25%) over visitors (13%) and over other staff (8%) smoking on site; and a trend towards never smokers staff stating they had challenged others smoking on the hospital site more often than ever smokers and current smokers staff.

In mental healthcare settings:

- Fifty per cent of surveyed representatives from English NHS mental health settings indicated 'at least daily' or 'at least weekly' reported and observed smokefree policy infringements at their institution (Ratschen et al., 2008).
- When surveyed four months after the introduction of smokefree legislation, 13% of staff surveyed at a medium secure psychiatric unit in West Yorkshire reported filling in an incident form if a patient violated the smoking ban. However, 51% of staff said they would not fill in an incident form (Garg et al., 2009).
- At a city mental health hospital in the Midlands, 59% of nursing staff agreed with the statement "The non-smoking policy causes secret smoking during work hours" (Bloor et al., 2006) and 94% of the nursing staff surveyed reported that they continued to smoke at work since the introduction of the smokefree policy.

Strategies and interventions to enhance the implementation of and compliance with smokefree are therefore important.

# 4.2 Findings

This review of the effectiveness of smokefree legislation in secondary healthcare settings comprises a relatively small body of evidence. Twenty-seven studies were identified, of which only one was a randomised controlled trial (Kempf 1996 [USA +]), the remainder were quantitative observational studies. Only two studies evaluated the effectiveness of a supporting strategy in ensuring compliance with smokefree legislation (Nagle 1996 [Australia +], Erwin 1991 [USA -]). The majority of studies were conducted in the USA, with only two conducted in a UK setting (Cormac 2010 [UK +], Shetty 2010 [UK +]) and a small number in Europe and the rest of the world. Around half of the studies were published before 2000. The methodological quality of studies varied from 'low' to 'moderate', with most rated as 'moderate'. The review presents 34 evidence statements.

The review of the evidence relating to implementation of outdoor smokefree policies and strategies identified a number of important findings:

- Examination of proxy indicators of compliance appear to show that smokefree legislation can be effective. Few studies showed a decrease in 'compliance', although one study (Nagle 1996 [Australia +]) found a *decrease* in compliance in its evaluation of the effectiveness of the introduction of 'No Smoking Outdoors' signs.
- The review is unable to provide conclusive evidence of the effectiveness of the impact of different supporting strategies. However, all but one of the studies described some level of support as part of the implementation process. An overall review of the findings suggests that there is no general pattern between the number (some studies reported on one, others multiple) and type of supporting strategies (some were structural changes, others education or information provisions, and others related to cessation) and overall effectiveness at sustaining compliance with the policy or legislation. One supporting strategy, the provision of NRT to patients or staff (used in 13 studies), was also a measured 'other consequence' of smokefree implementation ('Patient NRT Prescriptions and NRT Use', i.e. the changes in prescription and use before and after implementation) but nothing conclusive can be attributed to the strategy.
- Findings in mental health settings identified a number of concerns related to adverse
  consequences, including the need to monitor drug levels, increased abuse and aggression
  and increased discharges against medial advice. However, the review has shown that in
  most cases these detrimental effects were not realised. These findings are consistent with
  those found by Lawn and Pols (2005) in their review of effectiveness of smoking bans in
  inpatient psychiatric services. They found no increase in aggression, use of seclusion,

discharge against medical advice or increased use of PRN medication in most studies following smokefree implementation. Similarly, El-Guebaly et al.'s (2002) review of total and partial smoking bans in inpatient psychiatric or addiction settings (which included studies from 1987 to 2000) concluded that the evidence "suggests that policies that ban smoking have no major long-standing untoward effects in terms of the behavioral indicators of unrest or noncompliance" (p. 1621). However, as there is an absence of strong data on compliance it is not possible to confirm if these measures are true reflections, or just indicative.

Similar patterns emerged from those studies conducted in acute and maternity settings. The
largest positive effects appear to be in relation to staff smoking behaviour, with fewer
negative effects found. However, as with studies conducted in mental health settings the
lack of reliable compliance data makes verification of these effects difficult.

# 4. 3 Applicability to UK

Although much of the available evidence on effectiveness is relatively recently, there is limited evidence from the UK, which limits the review's applicability. However, all the included studies were conducted in similar high income countries.

In addition, there was also judged to be relatively strong applicability in terms of smokefree policy. Six studies in acute and maternity settings and seven studies in mental health settings examined the effects of smokefree grounds or smokefree grounds and buildings policies. The rest examined the effects of smokefree indoor policies or legislation; the same level as the current smokefree legislation requirements of the UK.

Like the studies conducted in England (Cormac 2010 +, Shetty 2010 +), studies conducted in both France (Vorspan 2009 +) and Spain (Fernandez 2008 +, Martinez 2008 +) had national indoor smokefree legislation as the impetus for smokefree. Israel brought in national legislation after Donchin's 2004 [+] study conducted, while the Australian study (Nagle 1996 +) had state-wide indoor smokefree legislation as its impetus. All of the other studies were based on localised policies, mostly localised to hospitals, but some to wider regions or provinces. Both of the UK studies (Cormac 2010 +, Shetty 2010 +) also implemented local smokefree grounds/campus policies, reportedly because Nottinghamshire Healthcare NHS Trust brought in their regional policy in 2007.

All studies identified relating to the use of restraints in mental healthcare settings were conducted in the USA, however the use of mechanical or physical restraints in the UK is not a first-line response and so this evidence has particularly limited generalizability to the UK.

In UK mental health settings, smoking outdoors, but within the grounds of a hospital or facility, may not be a feasible option due to the nature of the hospital estate in terms of safe access for an inpatient or others to an outdoors smoking space; or whether it is appropriate for the patient to leave the ward at particular times, or at all. It was often unclear in the included studies in mental healthcare settings with only indoor smokefree policies or legislation in place (n=9 studies), all non-UK, whether inpatients were escorted to outdoor areas to smoke or whether outdoor smoking areas were secure or enclosed for detained patients. One study in a hospital psychiatric department in Switzerland (Etter 2008 +) stated that inpatients, except those in locked rooms, were allowed to leave the unit to smoke outside and that after the total ban some patients left the clinic to go out and buy cigarettes. No further details were given for those in locked rooms in the article. Another European study in a hospital psychiatry department in France (Vorspan 2009 +) reported that patients were evaluated for outdoor smoking breaks, ranging from none, limited and accompanied by a nurse, to unlimited. Finally, a USA study in a public inpatient psychiatric hospital (Rauter 1997 +), described the establishment of open-air smoking areas outside the buildings. Only one study in

the USA (Velasco 1996 -) described its setting as a secure ("locked") inpatient psychiatric service, but no further details were provided.

Included studies in mental healthcare settings with smokefree grounds policies or legislation in place (n=7 studies) rarely described whether inpatients left campus to smoke or were escorted off-campus to allow them to smoke. Two studies, one in a "medium secure unit" in the UK (Shetty 2010 +) and one in a "locked adult inpatient psychiatric unit" in the USA (Patten 1995 +), described smokefree as unenforceable for inpatients with unescorted community leave (the former study) and for inpatients with off-unit privileges who were granted brief passes to leave the building unaccompanied to smoke (the latter study).

# 4.4 Limitations and Gaps in the Evidence

A number of gaps and limitations in the evidence were identified:

- As already noted, the evidence from the UK, although recent, is extremely limited.
- There is no strong evidence from well-conducted trials, and there were limitations in the available evidence concerning which strategies best support compliance with smokefree policy. As a result, there are limitations to the advice that the review can give in this area. Of the two relevant studies, Erwin 1991 [USA -] was judged to be highly subjective and had a comparatively small sample, while Nagle 1996 [Australia +] found compliance to decrease post-implementation. The available evidence is further hindered by the way in which compliance with smokefree polices was assessed with few studies using objective outcome measures.
- Few studies directly answered the main research question to assess the effectiveness of support strategies. Most studies were designed to evaluate overall effect. Or, as one study (Gadomski et al., 2010) noted, the impact of the individual support strategies in their intervention, which included an inpatient cessation programme, staff education and an implantation plan could not be evaluated as "they were intentionally implemented simultaneously in order to achieve a synergistic effect" (p.53).
- While description of the smokefree supporting strategy was an inclusion criteria for this
  review, few studies reported in detail the individual supporting strategies used, the main
  exception to this being Kvern 2006, which was an evaluation report with no apparent word
  count limitations. Given these inclusion criteria it should be noted that this review does not
  address wider questions concerning the effectiveness of smokefree policy.
- Only one of the studies identified by the review used an experimental design. The remainder were observational studies, only one of which had a concurrent control group.
- There was a clear difference between study populations in the two review settings: studies
  in mental health settings tended to report on patient outcomes, and those in acute and
  maternity settings tended to report on staff outcomes. Outcomes relating to compliance
  with smokefree or other consequences of smokefree were limited for visitors, friends and
  relatives of inpatients in both settings.

# 5. References

#### 5.1 Additional References Cited

Bloor R N; Meeson L, Crome I B; (2006) The effects of a non-smoking policy on nursing staff smoking behaviour and attitudes in a psychiatric hospital. *Journal Of Psychiatric And Mental Health Nursing*. 13: 188-196.

El-Guebaly N, Cathcart J, Currie S, Brown D, Gloster S (2002). Public health and therapeutic aspects of smoking bans in mental health and addiction settings. *Psychiatric Services*, 53(12): 1617-1622.

FCTC (2008). *Article 8 Guidelines On Protection From Exposure To Tobacco Smoke*. WHO: Geneva. Online http://www.who.int/fctc/cop/art%208%20guidelines_english.pdf

Garg Shruti, Shenoy Suraj, Badee May, Varghese Joe, Quinn Patrick, Kent John (2009) Survey of staff attitudes to the smoking ban in a medium secure unit. *Journal Of Forensic And Legal Medicine*. 16: 378-380.

HM Government (2006) Smoke-free regulations 2006 [online]. Available from www.legislation.gov.uk/

http://www.dhsspsni.gov.uk/ifh-smoke-free-exemptions -vehicles -penalties-and-discounted-amounts -regulations-2008.doc

IARC Handbooks of Cancer Prevention, Tobacco Control, Vol. 13: Evaluating the effectiveness of smoke-free policies (2009: Lyon, France).

Kunyk D, Els C, Predy G, Haase M (2007). Development and introduction of a comprehensive tobacco control policy in a Canadian regional health authority. *Preventing Chronic Disease*, 4(2): A30. http://www.cdc.gov/pcd/issues/2007/apr/pdf/06_0095.pdf

Lawn S, Pols R (2005) Smoking Bans in Psychiatric Inpatient Settings? A Review of the Research. *Australian and New Zealand Journal of Psychiatry*. 39: 866-885.

McNeill, A (2001). Smoking and Mental Health: A Review of the Literature. Action on Smoking and Health (ASH), UK.

Mental Health Act 1983 (c.20). Online:

http://www.legislation.gov.uk/ukpga/1983/20/pdfs/ukpga 19830020 en.pdf

National Collaborating Centre for Nursing and Supportive Care (NCC-NSC) (2005). *Violence. The short-term management of disturbed/violent behaviour in in-patient psychiatric settings and emergency departments*. Commissioned by the National Institute for Health and Clinical Excellence (NICE). London: Royal College of Nursing; February. Online:

http://www.nice.org.uk/nicemedia/live/10964/29719/29719.pdf

NHS (2011). The NHS structure. Online:

http://www.nhs.uk/NHSEngland/thenhs/about/Pages/nhsstructure.aspx

NICE (2009). *Methods for the Development of NICE Public Health Guidance*. Second edition. London: National Institute for Health and Clinical Excellence, April.

NICE (2011a). *Public Health Guidance Scope: Smoking Cessation - Acute and Maternity Services*. Online: http://guidance.nice.org.uk/PHG/51/Scope/pdf/English

NICE (2011b). *Public Health Guidance Scope: Smoking Cessation - Mental Health Services*. Online: <a href="http://guidance.nice.org.uk/PHG/54/Scope/pdf/English">http://guidance.nice.org.uk/PHG/54/Scope/pdf/English</a>

Nottinghamshire Healthcare NHS Trust (2010). Smoke-Free Policy. Online:

http://www.nottinghamshirehealthcare.nhs.uk/EasysiteWeb/getresource.axd?AssetID=5621&type=Full&servicetype=Attachment

Ratschen E, Britton J, McNeill A (2009). Implementation of smokefree policies in mental health inpatient settings in England. *The British Journal of Psychiatry*, 194(6): 547-551.

Ratschen Elena, Britton John, McNeill Ann (2008) Smoke-free hospitals - the English experience: results from a survey, interviews, and site visits. *BMC Health Services Research*. 8: 41-41.

Regina (G) v Nottinghamshire Healthcare NHS Trust [2008] EWHC 1096 (Admin). Online: <a href="http://www.bailii.org/ew/cases/EWHC/Admin/2008/1096.html">http://www.bailii.org/ew/cases/EWHC/Admin/2008/1096.html</a>

Regina (N) v Secretary of State for Health; Regina (E) v Nottinghamshire Healthcare NHS Trust [2009] EWCA Civ 795. Online: http://www.bailii.org/ew/cases/EWCA/Civ/2009/795.html

Scientific Committee on Tobacco and Health (SCoTH) (2004). Secondhand Smoke: Review of evidence since 1998. Update of evidence on health effects of secondhand smoke. London: Department of Health.

Shipley Mark, Allcock Robert (2008) Achieving a smoke-free hospital: reported enforcement of smoke-free regulations by NHS health care staff. *Journal Of Public Health (Oxford, England)*. 30: 2-7.

*Smoking (Northern Ireland) Order 2006.* Statutory Instruments 2006 No.2957 (NI 20). Online: http://www.dhsspsni.gov.uk/ifh-smoking-ni-order-2007.pdf

The Health Act 2006 (c.28). Online http://www.legislation.gov.uk/ukpga/2006/28/pdfs/ukpga 20060028 en.pdf

The Prohibition of Smoking in Certain Premises (Scotland) Regulations 2006. Scottish Statutory Instruments 2006 No.90. Online: <a href="http://www.legislation.gov.uk/ssi/2006/90/pdfs/ssi">http://www.legislation.gov.uk/ssi/2006/90/pdfs/ssi</a> 20060090 en.pdf

The Smoke-free (Exemptions and Vehicles) Regulations 2007. Statutory Instruments 2007 No. 765. Online: http://www.legislation.gov.uk/uksi/2007/765/pdfs/uksi 20070765 en.pdf

The Smoke-free (Exemptions, Vehicles, Penalties and Discounted Amounts) Regulations (Northern Ireland) 2007. Statutory Rules of Northern Ireland 2007 No. 138. Online:

The Smoking, Health and Social Care (Scotland) Act 2005 (asp 13). Online: http://www.legislation.gov.uk/asp/2005/13/pdfs/asp 20050013 en.pdf

Thomas J, Brunton J, Graziosi S (2010). *EPPI-Reviewer 4: software for research synthesis*. EPPI-Centre Software. London: Social Science Research Unit, Institute of Education.

World Health Organization (2005) *WHO Framework Convention on Tobacco Control*, http://www.who.int/fctc/text_download/en/index.html

## 5.2 Review 6 Included Studies

#### Cormac 2010 [UK +]

Cormac I (2010). Impact of a total smoking ban in a high secure hospital. *The Psychiatrist Online*, 34(10): 413-417.

#### Daughton 1992 [USA -]

Daughton DM, Andrews CE, Orona CP, Patil KD, Rennard SI (1992). Total indoor smoking ban and smoker behaviour. *Preventive Medicine*, 21: 670-676.

#### Donchin 2004 [Israel +]

Donchin M, Baras M (2004). A "smoke-free" hospital in Israel--a possible mission. *Preventive Medicine*, 39: 589-595.

### Erwin 1991 [USA -]

Erwin S, Biordi D (1991). A smoke-free environment: psychiatric nurses respond. *Journal of Psychosocial Nursing and Mental Health Services*, 29(5): 12-18.

#### Etter 2008 [Switzerland +]

Etter M, Khan AN, Etter J (2008). Acceptability and impact of a partial smoking ban followed by a total smoking ban in a psychiatric hospital. *Preventive Medicine*, 46: 572-578.

#### Fernandez 2008 [Spain +]

Fernández E, Fu M, Martínez C, Martínez-Sánchez JM; López MJ; Martín-Pujol A, Centrich F, Muñoz G, Nebot M, Saltó E (2008). Secondhand smoke in hospitals of Catalonia (Spain) before and after a comprehensive ban on smoking at the national level. *Preventive Medicine*, 47: 624-628.

#### Gadomski 2010 [USA +]

Gadomski AM, Stayton M, Krupa N, Jenkins P (2010). Implementing a smoke-free medical campus: impact on inpatient and employee outcomes. *Journal of Hospital Medicine*, 5: 51-54.

#### Haller 1996 [USA +]

Haller E, McNiel DE, Binder RL (1996). Impact of a smoking ban on a locked psychiatric unit. *The Journal of Clinical Psychiatry*, 57(8): 329-332.

#### Hempel 2002 [USA +]

Hempel AG, Kownacki R, Malin D H, Ozone SJ, Cormack TS, Sandoval III, BG, Leinbach AE (2002). Effect of a total smoking ban in a maximum security psychiatric hospital. *Behavioral Sciences and the Law*, 20: 507-522.

#### Hudzinski 1990 [USA +]

Hudzinski LG, Frohlich ED (1990). One-year longitudinal study of a no-smoking policy in a medical institution. *Chest*, 97(5): 1198-1202.

#### Joseph 1993 [USA +]

Joseph AM, Nichol KL, Anderson H (1993). Effect of treatment for nicotine dependence on alcohol and drug treatment outcomes. *Addictive Behaviors*, 18: 635-644.

#### Kempf 1996 [USA +]

Kempf J, Stanley A (1996). Impact of tobacco-free policy on recruitment and retention of adolescents in residential substance abuse treatment. *Journal of Addictive Diseases*, 15(2): 1-11.

#### Kvern 2006 [Canada -]

Kvern MA (2006). *Smoke Free Grounds Implementation*. The 13th World Conference on Tobacco OR Health, July 12-15, 2006, Washington, DC, USA.

#### Martinez 2008 [Spain +]

Martinez C, Garcia M, Mendez E, Peris M, Fernandez E (2008). Barriers and challenges for tobacco control in a smoke-free hospital. *Cancer Nursing*, 31(2): 88-94.

## Matthews 2005 [USA -]

Matthews LS, Diaz B, Bird P, Cook A, Stephenson AE, Kraus JE, Sheitman BB (2005). Implementing a smoking ban in an acute psychiatric admissions unit. *Journal of Psychosocial Nursing and Mental Health Services*, 43(11): 33-36.

#### Nagle 1996 [Australia +]

Nagle AL, Schofield MJ, Redman S (1996). Smoking on hospital grounds and the impact of outdoor smoke-free zones. *Tobacco Control*, 5: 199-204.

# Patten 1995 [USA +]

Patten CA, Bruce BK, Hurt RD, Offord KP, Richardson JW, Clemensen LR, Persons SM (1995). Effect of a Smoke-free Policy on an Inpatient Psychiatric Unit. *Tobacco Control*, 4: 372-379.

#### Quinn 2000 [USA -]

Quinn J, Inman J D, Fadow P (2000). Results of the conversion to a tobacco-free environment in a state psychiatric hospital. *Administration and Policy in Mental Health*, 27: 451-453.

#### Rauter 1997 [USA +]

Rauter UK, de Nesnera A, Grandfield S (1997). Up in smoke? Linking patient assaults to a psychiatric hospital's smoking ban. *Journal of Psychosocial Nursing and Mental Health Services*, 35(6): 35-40.

#### Rees 2008 [USA ++]

Rees AC, Reehlmann DO, Stewart D, Jones G (2008). Banning smoking on a substance abuse treatment unit: does it deter patients? *The Journal of the Louisiana State Medical Society,* 160(6): 343-347.

#### Ripley-Moffitt 2010 [USA +]

Ripley-Moffitt C, Viera AJ, Goldstein AO, Steiner JB, Kramer KD (2010). Influence of a tobacco-free hospital campus policy on smoking status of hospital employees. *American Journal of Health Promotion*, 25: e25-e28.

#### Shetty 2010 [UK ++]

Shetty A, Alex R, Bloye D (2010). The experience of a smoke-free policy in a medium secure hospital. *The Psychiatrist*, 34: 287-289.

#### Sterling 1994 [USA -]

Sterling RC, Gottheil E, Weinstein SP, Kurtz JW, Menduke H (1994). The effect of a no-smoking policy on recruitment and retention in outpatient cocaine treatment. *Journal of Addictive Diseases*, 13(4): 161-168.

#### Stillman 1990 [USA +]

Stillman FA, Becker DM, Swank RT, Hantula D, Moses H, Glantz S, Waranch HR (1990). Ending smoking at the Johns Hopkins Medical Institutions. An evaluation of smoking prevalence and indoor air pollution. *JAMA*, 264(12): 1565-1569.

## Velasco 1996 [USA -]

Velasco J, Eells T D, Anderson R, Head M, Ryabik B, Mount R, Lippmann S (1996). A two-year follow-up on the effects of a smoking ban in an inpatient psychiatric service. *Psychiatric Services*, 47(8): 869-871.

Ryabik BM, Lippmann S B, Mount R (1994). Implementation of a smoking ban on a locked psychiatric unit. *General Hospital Psychiatry*, 16(3): 200-204.

#### Vorspan 2009 [France +]

Vorspan F, Bloch V, Guillem E, Dupuy G, Pirnay S, Jacob N, Lépine J P (2009). Smoking ban in a psychiatry department: are nonsmoking employees less exposed to environmental tobacco smoke? *European Psychiatry*, 24: 529-532.

#### Wheeler 2007 [USA -]

Wheeler JG, Pulley L, Felix HC, Bursac Z, Siddiqui NJ, Stewart MK, Mays GP, Gauss CH, World Health Organization, International Union Against Tuberculosis Lung Disease (2007). Impact of a Smoke-free Hospital Campus Policy on Employee and Consumer Behavior. *Public Health Reports*, 122: 744-752.

#### 5.3 Review 6 Excluded Studies

#### Not primary research (*review – reference chased)

- 1. Adriaanse H, van Reek, J (1991) Tobacco prevention in hospitals needs prolonged and sustained effort. *British Journal Of Addiction*. 86: 703-704.
- 2. Alam Faouzi Dib; (2007) Smoking has no place in psychiatric hospitals. Psychiatric Bulletin. 31: .
- 3. Allaz A F; Ducel G, Waehri M, Leconte D, Rougemont A (1995) Benefits of Evaluating a Smoke-free Hospital Campaign. In: K Slama *Tobacco and Health: Proceedings of the Ninth World Conference on Tobacco and Health, Paris, France, October 10-14, 1994.* New York: Plenum Press, 771-772.
- 4. Anon (1998) Med center: pre-fab smoking shelters have reduced enforcement problems. *Hospital Security And Safety Management*. 18(12): 11-12.
- 5. Anon (2005) Cigarette patrols have little to do with patient care, say staff. Nursing Standard. 19: 7-7.
- 6. Anon (2006) Survey finds staff against banning smoking indoors. Mental Health Practice. 10: 4-4.
- 7. Anon (2009) Smoking ban not enforced in most psychiatric units. Community Care.: 6-6.
- 8. Bullard Robert (2008) No butts, not problem. Community Care.: 34-35.
- 9. Davis C (2006) Clean Break: To Mark No Smoking Day 2006, Carol Davis Reports on One Hospital Trust's Successful Move to Become Smoke Free. *Nursing Standard*. 20(26): 16-18.
- 10. Dickens G (2008) Be prepared for the ban. Br J Healthcare Assistants. 2(4): 185-188.
- 11. *El-Guebaly Nady, Cathcart Janice, Currie Shawn, Brown Diane, Gloster Susan (2002) Public health and therapeutic aspects of smoking bans in mental health and addiction settings. *Psychiatric Services (Washington, D.C.)*. 53: 1617-1622.
- 12. Farchaus Stein, Karen, Sharp Daryl L; (2009) A clinical translation of the research article titled, "the impact of opening a smoking room on psychiatric inpatient behavior following implementation of a hospital-wide smoking ban". *Journal Of The American Psychiatric Nurses Association*. 15: 401-403.
- 13. Foulds Jonathan, Williams Jill, Order-Connors Bernice, Edwards Nancy, Dwyer Martha, Kline Anna, Ziedonis Douglas M; (2006) Integrating tobacco dependence treatment and tobacco-free standards into addiction treatment: New Jersey's experience. *Alcohol Research & Health: The Journal Of The National Institute On Alcohol Abuse And Alcoholism.* 29: 236-240.
- 14. Hirayama T (1995) Smoke-free Medical Centers. In: Slama K *Tobacco and Health. Proceedings of the Ninth World Conference on Tobacco and Health, Paris, France, October 10-14, 1994.* New York: Plenum Press, pages 485-487.
- 15. *Hopkins D P; Briss P A; Ricard C J; Husten C G; (2001) Review of evidence regarding interventions to reduce tobacco use and exposure to environmental tobacco smoke. *Am J Prev Med*. 20: 16-66.
- 16. *Hopkins D P; Razi S, Leeks K D; Priya Kalra, G , Chattopadhyay S K; Soler R E; (2010) Smokefree policies to reduce tobacco use. A systematic review. *American Journal of Preventive Medicine*. 38: S275-89.
- 17. Hurt R D; Offord K P; (1995) Smoke-free Medical Center Policies: A Process in Evolution. In: K Slama *Tobacco and Health: Proceedings of the Ninth World Conference on Tobacco and Health, Paris, France, October 10-14, 1994.* . New York: Plenum Press, 491-494.
- 18. Kralikova E, Kozak J (1995) Promoting the No-smoking Policy Among the Health Professionals in a Transforming Health Care System. In: Slama K *Tobacco and Health. Proceedings of the Ninth World Conference on Tobacco and Health, Paris, France, October 10-14, 1994.* New York: Plenum Press, pages 769-770.
- 19. *Lawn Sharon, Pols Rene (2005) Smoking Bans in Psychiatric Inpatient Settings? A Review of the Research. Australian and New Zealand Journal of Psychiatry. 39: 866-885.
- 20. Lawrence David, Lawn Sharon, Kisely Stephen, Bates Ann, Mitrou Francis, Zubrick Stephen R; (2011) The potential impact of smoke-free facilities on smoking cessation in people with mental illness. *The Australian And New Zealand Journal Of Psychiatry*. 45: 1053-1060.
- 21. Martinez Cristina (2009) Barriers and challenges of implementing tobacco control policies in hospitals: applying the institutional analysis and development framework to the Catalan Network of Smoke-Free Hospitals. *Policy, Politics & Nursing Practice*. 10: 224-232.
- 22. Mayne K (1995) A smoker's own perspective of policy. Occupational Health. 47(3).
- 23. McMillan Ian A; (2009) No smoke without fire. Mental Health Today (Brighton, England).: 10-12.
- 24. *Nicholson L (2010) Implementation guidance for mental health services on going smoke-free: report of literature review and stakeholder interviews; 2010....
- 25. *Nicholson Linda (2011) Smoke-free mental health services in Scotland. Implementation guidance. Edinburgh: NHS Health Scotland. http://www.healthscotland.com/uploads/documents/15151-NHS%20Smoke%20free%20mental%20health.pdf
- 26. Odenigbo Emeka, Mohan Damian (2006) Smoking ban in psychiatric services. *Psychiatric Bulletin*. 30: 435.
- 27. Quinn T, Peterson B (1990) Smoking cessation intervention. Minnesota Medicine. 73(11): 8-8.
- 28. Radecki S E; Brunton S A; (1994) Going smoke-free in the 1990s: lessons learned at a teaching hospital. *American Journal Of Public Health*. 84(10): 1689-1691.
- 29. Rigotti N A; Munafo M R; Stead L F; (2007) Interventions for smoking cessation in hospitalised patients. *Cochrane Database Of Systematic Reviews (Online)*.: CD001837.

- 30. Seymour L, Batten L (1994) "I can see clearly now': achieving a smoke-free NHS. *Health Education Journal*. 53(3): pp348.
- 31. *The Research Shop; (2010) Implementation Guidance for Mental Health Services on Going Smoke-Free:

  Background Working Paper for Advisory Group. Edinburgh: NHS Health Scotland.

  http://www.healthscotland.com/uploads/documents/14200-smokefreeBackgroundPaperLiteratureReview.pdf

#### Not examining smokefree (smokefree excludes partial indoor bans)

- 1. Anderson C, Sengupta S, Coleman J (1999) Implementing smoking policies within trusts: nurses' perceptions and views of effectiveness and implications. *Journal Of Nursing Management*. 7: 349-354.
- 2. Andrea M S; Walter V, Elena B, Alfea F, Piersante S (2001) A comparison of smoking habits, beliefs and attitudes among Tuscan student nurses in 1992 and 1999. European Journal Of Epidemiology. 17: 417-421.
- Barnoya Joaquin, Mendoza-Montano Carlos, Navas-Acien Ana (2007) Secondhand smoke exposure in public places in Guatemala: comparison with other Latin American countries. Cancer Epidemiology, Biomarkers & Prevention: A Publication Of The American Association For Cancer Research, Cosponsored By The American Society Of Preventive Oncology. 16: 2730-2735.
- 4. Batlle E, Boixet M, Agudo A, Almirall J, Salvador T (1991) Tobacco prevention in hospitals: long-term follow-up of a smoking control programme. *British Journal Of Addiction*. 86: 709-717.
- Bekic A J; Ristic S, Mandic V (2009) Cancer patients' attitudes on smoking, quitting and total ban at cancer hospitals. : .://WOS:000270645900637
- 6. Bittoun R, McMahon M, Bryant D H; (1991) Smoking in hospitalised patients. Addictive Behaviors. 16: 79-81.
- Callaghan Russell C; Brewster Joan M; Johnson Joy, Taylor Lawren, Beach Glenn, Lentz Tim (2007) Do total smoking bans affect the recruitment and retention of adolescents in inpatient substance abuse treatment programs? A 5-year medical chart review, 2001-2005. Journal Of Substance Abuse Treatment. 33: 279-285.
- 8. Centers for Disease Control and Prevention; (1990) Evaluation of an employee smoking policy--Pueblo, Colorado, 1989-90. MMWR. Morbidity And Mortality Weekly Report. 39(38): 673-676.
- Cormac I, Brown A, Creasey S, Ferriter M, Huckstep B (2010) A retrospective evaluation of the impact of total smoking cessation on psychiatric inpatients taking clozapine. Acta Psychiatrica Scandinavica. 121: 393-397.
- 10. Crockford David, Kerfoot Karin, Currie Shawn (2009) The impact of opening a smoking room on psychiatric inpatient behavior following implementation of a hospital-wide smoking ban. *Journal Of The American Psychiatric Nurses Association*. 15: 393-400.
- 11. David J (1992) A Survey of hospice staff smoking behaviour and their opinions on smoking at work. *European Journal of Cancer Care*. 1: 19-21.
- 12. Dickens G L; Stubbs J H; Haw C M; (2004) Smoking and mental health nurses: a survey of clinical staff in a psychiatric hospital. *Journal Of Psychiatric And Mental Health Nursing*. 11: 445-451.
- 13. Dickens G, Stubbs J, Popham R, Haw C (2005) Smoking in a forensic psychiatric service: a survey of inpatients' views. *Journal Of Psychiatric And Mental Health Nursing*. 12: 672-678.
- 14. D'Mello D A; Bandlamudi G R; Colenda C C; (2001) Nicotine replacement methods on a psychiatric unit. *The American Journal Of Drug And Alcohol Abuse*. 27: 525-529.
- 15. Dohi Shuji, lida Mami, lida Hiroki, Nagase Kiyoshi, Nagata Chisato (2007) Implementation of smoke-free policy in university hospital decreases carboxyhemoglobin level in inpatients undergoing surgery. *Anesthesiology*. 106: 406-407.
- 16. Downey K K; Pomerleau C S; Huth A C; Silk K R; (1998) The effect of a restricted smoking policy on motivation to quit smoking in psychiatric patients. *Journal Of Addictive Diseases*. 17: 1-7.
- 17. Dwyer Trudy, Bradshaw Julie, Happell Brenda (2009) Comparison of mental health nurses' attitudes towards smoking and smoking behaviour. *International Journal Of Mental Health Nursing*. 18: 424-433.
- 18. Etter Manuela, Etter Jean-François (2007) Acceptability and impact of a partial smoking ban in a psychiatric hospital. *Preventive Medicine*. 44: 64-69.
- 19. Feinson Judith, Chidekel Aaron (2006) Strengthening tobacco-related messages relayed in pediatric offices in Delaware: results of a pilot intervention. *Clinical Pediatrics*. 45: 79-82.
- 20. Feinson Judith, Raughley Erin, Chang Christine D; Chidekel Aaron (2003) A snapshot of tobacco-related messages relayed in pediatric offices in Delaware. *Delaware Medical Journal*. 75(10): 377-381.
- 21. Frescura Marina (2006) Reacting to a context specific reprimand: A study of an Italian speech community. *Journal of Pragmatics*. 38: 2144-2157.
- 22. Gritz E R; Carr C R; Rapkin D A; Chang C, Beumer J, Ward P H; (1991) A smoking cessation intervention for head and neck cancer patients: trial design, patient accrual, and characteristics. *Cancer Epidemiology, Biomarkers & Prevention: A Publication Of The American Association For Cancer Research, Cosponsored By The American Society Of Preventive Oncology.* 1: 67-73.
- 23. Heloma A, Reijula K, Tikkanen J, Nykyri E (1998) The attitudes of occupational health personnel to smoking at work. *American Journal Of Industrial Medicine*. 34: 73-78.
- 24. Hope A, Kelleher C C; O'Connor M (1998) Lifestyle practices and the health promoting environment of hospital nurses. *Journal Of Advanced Nursing*. 28: 438-447.
- 25. Hymowitz N, Schwab J, Haddock C, Pyle S, Moore G, Meshberg S (2005) The pediatric resident training on tobacco project: baseline findings from the Parent/Guardian Tobacco Survey. *Preventive Medicine*. 41: 334-41.

- 26. Iida Hiroki, Iida Mami, Dohi Shuji, Fukuoka Naokazu, Iida Miki (2008) Preoperative smoking cessation and smoke-free policy in a university hospital in Japan. *Canadian Journal Of Anaesthesia = Journal Canadian D'anesthésie*. 55: 316-318.
- 27. Jessup Martha A; Song Yeonsu (2008) Tobacco-related practices and policies in residential perinatal drug treatment programs. *Journal Of Psychoactive Drugs*. Suppl 5: 357-364.
- 28. Joseph A M; Nichol K L; Willenbring M L; Korn J E; Lysaght L S; (1990) Beneficial effects of treatment of nicotine dependence during an inpatient substance abuse treatment program. *JAMA: The Journal Of The American Medical Association*. 263: 3043-3046.
- 29. Keizer Ineke, Descloux Virginie, Eytan Ariel (2009) Variations in smoking after admission to psychiatric inpatient units and impact of a partial smoking ban on smoking and on smoking-related perceptions. *The International Journal Of Social Psychiatry*. 55: 109-123.
- 30. Knapp J M; Rosheim C L; Meister E A; Kottke T E; (1993) Managing tobacco dependence in chemical dependency treatment facilities: A survey of current attitudes and policies. *Journal of Addictive Diseases*. 12(4): 89-104.
- 31. Kochersberger G, Clipp E C; (1996) Resident smoking in long-term care facilities--policies and ethics. *Public Health Reports (Washington, D.C.: 1974)*. 111: 66-70.
- 32. L'Heureux Juliana (2009) Second-hand smoke exposure: responses from home care and therapeutic group home nurses: a call to action. *Home Healthcare Nurse*. 27(2): 114-119.
- 33. Longo D R; Brownson R C; Johnson J C; Hewett J E; Kruse R L; Novotny T E; Logan R A; (1996) Hospital smoking bans and employee smoking behavior: Results of a national survey. *JAMA: The Journal Of The American Medical Association*. 275(16): 1252-1257.
- 34. Longo D R; Brownson R C; Kruse R L; (1995) Smoking bans in US hospitals. Results of a national survey. *JAMA: The Journal Of The American Medical Association*. 274(6): 488-491.
- 35. Longo D R; Feldman M M; Kruse R L; Brownson R C; Petroski G F; Hewett J E; (1998) Implementing smoking bans in American hospitals: results of a national survey. *Tobacco Control*. 7: 47-55.
- 36. Longo D R; Johnson J C; Kruse R L; Brownson R C; Hewett J E; (2001) A prospective investigation of the impact of smoking bans on tobacco cessation and relapse. *Tobacco Control*. 10: 267-272.
- 37. Ma Shao-Jun, Wang Jun-Fang, Mei Cui-Zhu, Xu Xue-Fang, Yang Gong-Huan (2007) Passive smoking in China: contributing factors and areas for future interventions. *Biomedical And Environmental Sciences: BES.* 20: 420-425.
- 38. Mansfield Jerry Alden; (2011) *Reports and ratings of experiences of hospitalized smokers and non-smokers in a tobacco-free academic medical center.*: ProQuest Information & Learning.
- 39. Martínez Cristina, Fu Marcela, Martínez-Sánchez Jose M; Ballbè Montse, Puig Montse, García Montse, Carabasa Esther, Saltó Esteve, Fernández Esteve (2009) Tobacco control policies in hospitals before and after the implementation of a national smoking ban in Catalonia, Spain. BMC Public Health. 9: 160-160.
- 40. McNally Lisa, Oyefeso Adenekan, Annan Jan, Perryman Katherine, Bloor Roger, Freeman Steve, Wain Barbara, Andrews Hilary, Grimmer Martin, Crisp Arthur, Oyebode Deji, Ghodse A Hamid; (2006) A survey of staff attitudes to smoking-related policy and intervention in psychiatric and general health care settings. *Journal Of Public Health (Oxford, England)*. 28: 192-196.
- 41. Merrill Ray M; Madanat Hala, Kelley Alan T; (2010) Smoking prevalence, attitudes, and perceived smoking prevention and control responsibilities and practices among nurses in Amman, Jordan. *International Journal Of Nursing Practice*. 16(6): 624-632.
- 42. Minihan P M; (1999) Smoking policies and practices in a state-supported residential system for people with mental retardation. *American Journal Of Mental Retardation: AJMR*. 104: 131-142.
- 43. Montner P, Bennett G, Brown C, Green S (1996) Smoking policy and cessation in an inner-city hospital. *Journal Of The National Medical Association*. 88: 43-47.
- 44. Nebot M, López M J; Gorini G, Neuberger M, Axelsson S, Pilali M, Fonseca C, Abdennbi K, Hackshaw A, Moshammer H, Laurent A M; Salles J, Georgouli M, Fondelli M C; Serrahima E, Centrich F, Hammond S K; (2005) Environmental tobacco smoke exposure in public places of European cities. *Tobacco Control*. 14: 60-63.
- 45. NSW Health (2006) The Clean Air for All project. Managing nicotine dependence in two mental health units in Sydney South West. Sydney: NSW Department of Health. http://www.health.nsw.gov.au/resources/publichealth/healthpromotion/grants/pdf/clean_air_for_all.pdf
- 46. Ohida T, Osaki Y, Kobayashi Y, Sekiyama M, Minowa M (1999) Smoking prevalence of female nurses in the national hospitals of Japan. *Tobacco Control*. 8: 192-195.
- 47. Olive K E; Ballard J A; (1996) Changes in employee smoking behavior after implementation of restrictive smoking policies. *Southern Medical Journal*. 89: 699-706.
- 48. Painter A F; Barnes H V; Markert R J; Gillen J C; (1992) Potential influences of residencies' health risk policies on their rankings by Ohio applicants. *Academic Medicine: Journal Of The Association Of American Medical Colleges*. 67(5): 340-341.
- 49. Palipudi Krishna Mohan; Sinha Dhirendra N; Choudhury Sohel, Mustafa Zaman, Andes Linda, Asma Samira (2011) Exposure to tobacco smoke among adults in Bangladesh. *Indian Journal Of Public Health*. 55(3): 210-219.
- 50. Patten C A; Martin J E; Hofstetter C R; Brown S A; Kim N, Williams C (1999) Smoking cessation following treatment in a smoke-free Navy Alcohol Rehabilitation program. *Journal Of Substance Abuse Treatment*. 16: 61-69.

- 51. Polyzos A, Gennatas C, Veslemes M, Daskalopoulou E, Stamatiadis D, Katsilambros N (1995) The smoking-cessation promotion practices of physician smokers in Greece. *Journal Of Cancer Education: The Official Journal Of The American Association For Cancer Education*. 10: 78-81.
- 52. Prignot J J; Jamart J (2005) What can be learnt from tobacco butts? An observational study in a realistic hospital setting. The International Journal Of Tuberculosis And Lung Disease: The Official Journal Of The International Union Against Tuberculosis And Lung Disease. 9: 210-215.
- 53. Prochaska Judith J; Gill Patricia, Hall Sharon M; (2004) Treatment of tobacco use in an inpatient psychiatric setting. *Psychiatric Services (Washington, D.C.)*. 55: 1265-1270.
- 54. Ravara Sofia B; Calheiros Jose M; Aguiar Pedro, Barata Luis Taborda; (2011) Smoking behaviour predicts tobacco control attitudes in a high smoking prevalence hospital: a cross-sectional study in a Portuguese teaching hospital prior to the national smoking ban. *BMC Public Health*. 11: 720-720.
- 55. Rigotti N A; Arnsten J H; McKool K M; Wood-Reid K M; Singer D E; Pasternak R C; (1999) The use of nicotine-replacement therapy by hospitalized smokers. *American Journal of Preventive Medicine*. 17(4): 255-259.
- 56. Rissel C, Salmon A, Hughes A M; (2000) Evaluation of a (pilot) stage-tailored brief smoking cessation intervention among hospital patients presenting to a hospital pre-admission clinic. *Australian Health Review: A Publication Of The Australian Hospital Association*. 23: 83-93.
- 57. Sarna Linda, Bialous Stella Aguinaga; Wewers Mary Ellen; Froelicher Erika Sivarajan; Danao Leda (2005) Nurses, smoking, and the workplace. *Research In Nursing & Health*. 28(1): 79-90.
- 58. Scharf Deborah, Fabian Tanya, Fichter-DeSando Cecilia, Douaihy Antoine (2011) Nicotine replacement prescribing trends in a large psychiatric hospital, before and after implementation of a hospital-wide smoking ban. *Nicotine & Tobacco Research: Official Journal Of The Society For Research On Nicotine And Tobacco.* 13: 466-473.
- 59. Sciamanna C N; Stillman F A; Hoch J S; Butler J H; Gass K G; Ford D E; (2000) Opportunities for improving inpatient smoking cessation programs: a community hospital experience. *Preventive Medicine*. 30: 496-503.
- 60. Shmueli Dikla, Fletcher Lindsay, Hall Stephen E; Hall Sharon M; Prochaska Judith J; (2008) Changes in psychiatric patients' thoughts about quitting smoking during a smoke-free hospitalization. *Nicotine & Tobacco Research: Official Journal Of The Society For Research On Nicotine And Tobacco*. 10: 875-881.
- 61. Smith C M; Pristach C A; Cartagena M (1999) Obligatory cessation of smoking by psychiatric inpatients. *Psychiatric Services (Washington, D.C.)*. 50: 91-94.
- 62. Sperber Ami D; Geftler A, Goren M, Cohen H (1995) Medical students' contribution to the development of a smoke-free hospital policy in a university medical centre: A relevant learning experience. *Medical Education*. 29(1): 43-47.
- 63. Strobl J, Latter S (1998) Qualified nurse smokers' attitudes towards a hospital smoking ban and its influence on their smoking behaviour. *Journal Of Advanced Nursing*. 27(1): 179-188.
- 64. Stubbs Jean, Haw Camilla, Garner Liz (2004) Survey of staff attitudes to smoking in a large psychiatric hospital. *Psychiatric Bulletin*. 28(6): 204-207.
- 65. Tarbuck P (1996) Smoking with patients: policy vs therapy. *British Journal Of Nursing (Mark Allen Publishing)*. 13(5 (4)): 224-229.
- 66. Taylor N E; Rosenthal R N; Chabus B, Levine S, Hoffman A S; Reynolds J, Santos L, Willets I, Friedman P (1993) The feasibility of smoking bans on psychiatric units. *General Hospital Psychiatry*. 15: 36-40.
- 67. Thompson J R; Stauber C, Phillips B, Tucker T C; (1993) The 1990/91 Kentucky hospital smoking policy survey: a follow-up. *The Journal Of The Kentucky Medical Association*. 91: 48-52.
- 68. Trudeau D L; Isenhart C, Silversmith D (1995) Efficacy of smoking cessation strategies in a treatment program. Journal Of Addictive Diseases. 14(1): 109-116.
- 69. Tsushima W T; Shimizu A A; (1991) Effects of a no-smoking policy upon medical center employees. *The International Journal Of The Addictions*. 26(1): 23-28.
- 70. Vardavas Constantine I; Mpouloukaki Izolde, Linardakis Manolis, Ntzilepi Penelope, Tzanakis Nikos, Kafatos Anthony (2008) Second hand smoke exposure and excess heart disease and lung cancer mortality among hospital staff in Crete, Greece: a case study. *International Journal Of Environmental Research And Public Health*. 5: 125-129.
- 71. Willemsen M C; Görts C A; Van Soelen , P , Jonkers R, Hilberink S R; (2004) Exposure to environmental tobacco smoke (ETS) and determinants of support for complete smoking bans in psychiatric settings. *Tobacco Control*. 13: 180-185.
- 72. Wye Paula M; Bowman Jennifer A; Wiggers John H; Baker Amanda, Knight Jenny, Carr Vaughan J; Terry Margarett, Clancy Richard (2009) Smoking restrictions and treatment for smoking: policies and procedures in psychiatric inpatient units in Australia. *Psychiatric Services (Washington, D.C.)*. 60: 100-107.
- 73. Yaacob I, Abdullah Z A; (1993) Smoking habits and attitudes among doctors in a Malaysian hospital. *The Southeast Asian Journal Of Tropical Medicine And Public Health*. 24(1): 28-31.
- 74. Zołnierczuk-Kieliszek Dorota, Wachowska-Gil Karolina (2004) Attitudes of patients and staff towards tobacco smoking in hospital. *Annales Universitatis Mariae Curie-Skłodowska. Sectio D: Medicina*. 59(2): 19-25.
- 75. Zullino Daniele Fabio; Besson Jacques, Favrat Bernard, Krenz Sonia, Zimmermann Gregoire, Schnyder Christiane, Borgeat François (2003) Acceptance of an intended smoking ban in an alcohol dependence clinic. *European Psychiatry: The Journal Of The Association Of European Psychiatrists*. 18: 255-257.

#### Not secondary health care

- Ashley M J; Bull S B; Pederson L L; (1995) Support among smokers and nonsmokers for restrictions on smoking. *American Journal Of Preventive Medicine*. 11(5): 283-287.
- 2. Batten Liz (1990) Managing change: smoking policies in the NHS.:.
- Blanco-Marquizo Adriana, Goja Beatriz, Peruga Armando, Jones Miranda R; Yuan Jie, Samet Jonathan M; Breysse Patrick N; Navas-Acien Ana (2010) Reduction of secondhand tobacco smoke in public places following national smoke-free legislation in Uruguay. *Tobacco Control*. 19: 231-234.
- 4. Bull S B; Pederson L L; Ashley M J; (1994) Restrictions on smoking: Growth in population support between 1983 and 1991 in Ontario, Canada. *Journal of Public Health Policy*.:.
- 5. CDC (1991) Public Attitudes Regarding Limits on Public Smoking and Regulation of Tobacco Sales and Advertising -- 10 U.S. Communities, 1989. *MMWR Weekly*. 40(21): 344-345,353.
- Clegg Smith Katherine; Siebel Catherine, Pham Luu, Cho Juhee, Singer Rachel Friedman; Chaloupka Frank Joseph; Griswold Michael, Wakefield MelanieAF Affiliation Johns Hopkins Bloomberg School of Publ; (2008) News on Tobacco and Public Attitudes toward Smokefree Air Policies in the United States. *Health Policy*. Apr;86(1): 42-52.
- 7. Dart Gavin S; van Beurden, Eric K, Zask Avigdor, Lord Chalta, Kia Annie M; Tokley Ros (2010) Reduction in staff smoking rates in North Coast Area Health Service, NSW, following the introduction of a smoke-free workplace policy. *New South Wales Public Health Bulletin*. 21: 263-266.
- 8. Gallus Silvano, Rosato Valentina, Zuccaro Piergiorgio, Pacifici Roberta, Colombo Paolo, Manzari Marco, La Vecchia, Carlo (2012) Attitudes towards the extension of smoking restrictions to selected outdoor areas in Italy. *Tobacco Control*. 21: 59-62.
- 9. Gilpin E A; Lee L, Pierce J P; (2004) Changes in population attitudes about where smoking should not be allowed: California versus the rest of the USA. *Tobacco Control*. 13: 38-44.
- 10. Kassab J, Davies C (1992) Smoking prevalence and attitudes of Gwynedd Health Authority staff towards passive smoking and the Authority's non-smoking policy. *English Health Trends*. 24(1): 8-13.
- 11. Ljubicic D, Schneider N K; Vrazic H (2008) Attitudes and knowledge of third year medical students in Croatia about tobacco control strategies: Results of the Global Health Professionals Pilot Survey in Croatia, 2005. *Public Health*. 122: 1339-1342.
- 12. Mullooly J P; Schuman K L; Stevens V J; Glasgow R E; Vogt T M; (1990) Smoking behavior and attitudes of employees of a large HMO before and after a work site ban on cigarette smoking. *Public Health Reports* (Washington, D.C.: 1974). 105: 623-628.
- 13. Nimpitakpong P, Dhippayom T, Chaiyakunapruk N, Aromdee J, Chotbunyong S, Charnnarong S (2010) Compliance of drugstores with a national smoke-free law: a pilot survey. *Public Health*. 124: 131-135.
- 14. Offord K P; Hurt R D; Berge K G; Frusti D K; Schmidt L (1992) Effects of the implementation of a smoke-free policy in a medical center. *Chest*. 102: 1531-1536.
- 15. Stave G M; Jackson G W; (1991) Effect of a total work-site smoking ban on employee smoking and attitudes. Journal Of Occupational Medicine.: Official Publication Of The Industrial Medical Association. 33(8): 884-890.

#### Not a relevant evaluation of effectiveness or effects

- 1. Anderson Kay Lynn; Larrabee June H; (2006) Tobacco ban within a psychiatric hospital. *Journal Of Nursing Care Quality*. 21: 24-29.
- 2. Baile W F; Gibertini M, Ulschak F, Snow-Antle S, Hann D (1991) Impact of a hospital smoking ban: changes in tobacco use and employee attitudes. *Addictive Behaviors*. 16: 419-426.
- Bauld Linda, Ferguson Janet, Kerr Ann, McKenzie Kerry, McNeill Ann (2007) Moving towards smoke-free mental health services. Mental Health Review Journal. 12(2): 18-24. / McNeill A; Bauld L; Ferguson J (2007) Moving towards smoke-free in mental health services in Scotland. Edinburgh: NHS Health Scotland. Online: <a href="http://www.healthscotland.com/uploads/documents/5914-RE036FinalReport0607.pdf">http://www.healthscotland.com/uploads/documents/5914-RE036FinalReport0607.pdf</a>
- Campion Jonathan, Lawn Sharon, Brownlie Andrew, Hunter Ernest, Gynther Bruce, Pols Rene (2008)
   Implementing smoke-free policies in mental health inpatient units: learning from unsuccessful experience.
   Australasian Psychiatry: Bulletin Of Royal Australian And New Zealand College Of Psychiatrists. 16: 92-97.
- 5. Cole Miranda L; Trigoboff Eileen, Demler Tammie Lee; Opler Lewis A; (2010) Impact of smoking cessation on psychiatric inpatients treated with clozapine or olanzapine. *Journal Of Psychiatric Practice*. 16: 75-81.
- 6. Cooke A (1991) Maintaining a smoke-free psychiatric ward. *Dimensions In Health Service*. 68(5): 14-15.
- Crofton J, Michell L (1991) Anti-smoking policies and practice in Scottish Health Boards: progress 1985-89.
   Scottish Tobacco Group. Health Bulletin. 49(1): 27-33.
- 8. Donath Carolin, Metz Karin, Chmitorz Andrea, Gradl Sabine, Piontek Daniela, Flöter Stephanie, Kröger Christoph, Reschke Konrad (2009) Prediction of alcohol addicted patients' smoking status through hospital tobacco control policy: A multi-level-analysis. *Drugs: Education, Prevention & Policy*. 16: 53-70.
- 9. Drach Linda L; Morris Daniel, Cushing Cathryn, Romoli Cinzia, Harris Richard L; (2012) Promoting smoke-free environments and tobacco cessation in residential treatment facilities for mental health and substance addictions, Oregon, 2010. *Preventing Chronic Disease*. 9: E23-E23.
- 10. Emmons K M; Biener L (1993) The impact of organizational characteristics on smoking policy restrictions in midwestern hospitals. *American Journal Of Health Promotion: AJHP*. 8: 43-49.

- 11. Emmons K M; Cargill B R; Hecht J, Goldstein M, Milman R, Abrams D B; (1998) Characteristics of patients adhering to a hospital's no-smoking policy. *Preventive Medicine*. 27: 846-853.
- 12. Fitzpatrick Patricia, Gilroy Irene, Doherty Kirsten, Corradino Deborah, Daly Leslie, Clarke Anna, Kelleher Cecily C. A. F. Affiliation Department of Preventive Medi; Health Promotion, St Vincent's University Hospital Elm Park Dublin Ireland; (2009) Implementation of a campus-wide Irish hospital smoking ban in 2009: prevalence and attitudinal trends among staff and patients in lead up. *Health Promotion International*. 24(3): 211-222.
- 13. Gajendra Sangeeta, Ossip Deborah J; Panzer Robert J; McIntosh Scott (2011) Implementing a Smoke-free Campus: a Medical Center initiative. *Journal Of Community Health*. 36: 684-692.
- 14. Hahn E J; Warnick T A; Plemmons S (1999) Smoking cessation in drug treatment programs. *Journal Of Addictive Diseases*. 18: 89-101.
- 15. Harris Grant T; Parle Daniel, Gagné Joseph (2007) Effects of a tobacco ban on long-term psychiatric patients. *The Journal Of Behavioral Health Services & Research*. 34: 43-55.
- 16. Hollen Vera, Ortiz Glorimar, Schacht Lucille, Mojarrad Maryam G; Lane G Michael, Jr; Parks Joseph J; (2010) Effects of adopting a smoke-free policy in state psychiatric hospitals. *Psychiatric Services (Washington, D.C.)*. 61: 899-904.
- 17. HUG Highland Users Group; (2007) *The Smoking ban (How we have been affected by it)*.:. http://www.hug.uk.net/reports_pdf/THE%20SMOKING%20BAN%20Feb.pdf
- 18. Iversen O E; Hafstad A (1996) Non-smoking policies and practices in Norwegian delivery units in 1994. *Tobacco Control*. 5: 139-141.
- 19. Jones T E E; Williams J (2010) Smoking prevalence and perspectives on smoking on campus by employees in Australian teaching hospitals.. *Internal medicine journal*. 42(3): 311-6.
- 20. Joseph A M; (1993) Nicotine treatment at the Drug Dependency Program of the Minneapolis VA Medical Center. A researcher's perspective. *Journal Of Substance Abuse Treatment*. 10: 147-152.
- 21. Joseph A M; Knapp J M; Nichol K L; Pirie P L; (1995) Determinants of compliance with a national smoke-free hospital standard. *JAMA: The Journal Of The American Medical Association*. 274(6): 491-494.
- 22. Kales S N; (1993) Smoking restrictions at Boston-area hospitals, 1990-1992. A serial survey. *Chest.* 104: 1589-1591.
- 23. Kannegaard Pia Nimann; Kreiner Svend, Gregersen Per, Goldstein Henri (2005) Smoking habits and attitudes to smoking 2001 among hospital staff at a Danish hospital--comparison with a similar study 1999. *Preventive Medicine*. 41: 321-327.
- 24. Kaplan S L; Busner J, Rogers E, Wassermann E (1990) Patient, parent, and staff attitudes toward allowing adolescent psychiatric inpatients to smoke. *Journal Of The American Academy Of Child And Adolescent Psychiatry*. 29: 925-928.
- 25. Karan L D; (1993) Initial encounters with tobacco cessation on the Inpatient Substance Abuse Unit of the Medical College of Virginia. *Journal Of Substance Abuse Treatment*. 10: 117-123.
- Lin David, Stahl Douglas C; Iklé David, Grannis Frederic W; Jr (2006) Employee attitudes and smoking behavior at the City of Hope National Medical Center smoke-free campus. *Journal Of The National Comprehensive Cancer Network: JNCCN*. 4(6): 535-542.
- 27. Neighbor W E; Jr, Stoop D H; Ellsworth A (1994) Smoking cessation counseling among hospitalized smokers. American Journal Of Preventive Medicine. 10(3): 140-144.
- 28. Parks Tom, Wilson Clare Vr; Turner Kenrick, Chin Joel We; (2009) Failure of hospital employees to comply with smoke-free policy is associated with nicotine dependence and motives for smoking: a descriptive cross-sectional study at a teaching hospital in the United Kingdom. *BMC Public Health*. 9: 238-238.
- 29. Patterson Patrick, Hawe Penelope, Clarke Paul, Krause Christina, Dijk Marlies van; Penman Yvette, Shiell Alan (2008) The worldview of hospital security staff: implications for health promotion policy implementation. *Journal of contemporary ethnography, vol.* 38 (8): pp336-357.
- 30. Praveen Kudlur Thyarappa; Kudlur Swamy Nirvana Chandrappa; Hanabe Rudresh Paramishiyaiah; Egbewunmi Adeyemi Tiwalade; (2009) Staff Attitudes to Smoking and the Smoking Ban. *Psychiatric Bulletin*. 33(3): 84-88.
- 31. Pritchard Catherine, McNeill Ann, Sturdy Steve (2008) Are smoke-free buildings and grounds in mental health units a realistic aspiration?. *Mental Health Review Journal*. 13: 27-32.
- 32. Prochaska Judith J; Fletcher Lindsay, Hall Stephen E; Hall Sharon M; (2006) Return to smoking following a smoke-free psychiatric hospitalization. *The American Journal On Addictions / American Academy Of Psychiatrists In Alcoholism And Addictions*. 15: 15-22.
- 33. Ratschen Elena, Britton John, Doody Gillian A; Leonardi-Bee Jo, McNeill Ann (2009) Tobacco dependence, treatment and smoke-free policies: a survey of mental health professionals' knowledge and attitudes. *General Hospital Psychiatry*. 31(6): 576-582.
- 34. Ratschen Elena, Britton John, Doody Gillian, McNeill Ann (2010) Smoking attitudes, behaviour and nicotine dependence among mental health acute inpatients: an exploratory study. *The International Journal Of Social Psychiatry*. 56(2): 107-118.
- 35. Richter Kimber P; Choi Won S; Alford Daniel P; (2005) Smoking policies in U.S. outpatient drug treatment facilities. *Nicotine & Tobacco Research: Official Journal Of The Society For Research On Nicotine And Tobacco*. 7: 475-480.

- 36. Rigotti N A; Arnsten J H; McKool K M; Wood-Reid K M; Pasternak R C; Singer D E; (2000) Smoking by patients in a smoke-free hospital: prevalence, predictors, and implications. *Preventive Medicine*. 31: 159-166.
- 37. Rodell Jessica B; Colquitt Jason A; (2009) Looking ahead in times of uncertainty: the role of anticipatory justice in an organizational change context. *The Journal Of Applied Psychology*. 94: 989-1002.
- 38. Rustin T A; (1998) Incorporating nicotine dependence into addiction treatment. *Journal Of Addictive Diseases*. 17: 83-108.
- 39. Sabidó Meritxell, Sunyer Jordi, Masuet Cristina, Masip Joan (2006) Hospitalized smokers: compliance with a nonsmoking policy and its predictors. *Preventive Medicine*. 43: 113-116.
- 40. Schultz Annette S. H; Bottorff Joan L; Johnson Joy L; (2006) An ethnographic study of tobacco control in hospital settings. *Tobacco Control*. 15(4): 317-322.
- 41. Seymour Linda (2000) *Tobacco control policies within the NHS: case studies of effective practice*. London: Health Development Agency. http://www.nice.org.uk/niceMedia/documents/tobac controlpol.pdf
- 42. Sheffer Christine, Stitzer Maxine, Wheeler J Gary; (2009) Smoke-free medical facility campus legislation: support, resistance, difficulties and cost. *International Journal of Environmental Research And Public Health*. 6: 246-258.
- 43. Steiner J L; (1991) Becoming a smoke-free day hospital. *International Journal Of Partial Hospitalization*. 7(2): 155-159
- 44. Steiner Jeanne L; Weinberger Andrea H; O'Malley Stephanie S; (2009) A survey of staff attitudes about smoking cessation. *Psychiatric Services*. 60(5): 707-708.
- 45. Stillman F A; Hantula D A; Swank R (1994) Creating a smoke-free hospital: attitudes and smoking behaviors of nurses and physicians. *American Journal Of Health Promotion: AJHP.* 9(2): 108-114.
- 46. Vardavas Constantine I; Bouloukaki Izolde, Linardakis Manolis K; Tzilepi Penelope, Tzanakis Nikos, Kafatos Anthony G; (2009) Smoke-free hospitals in Greece: Personnel perceptions, compliance and smoking habit. *Tobacco Induced Diseases*. 5: 8-8.
- 47. Vitavasiri Chanthana, Pausawasdi Somsri (2010) Implementation of 100% smoke-free hospital in Thailand. Journal Of The Medical Association Of Thailand = Chotmaihet Thangphaet. 93(7): 860-864.
- 48. Wang Jun-Fang, Ma Shao-Jun, Mei Cui-Zhu, Xu Xue-Fang, Wang Chun-Ping, Yang Gong-Huan (2008) Exploring barriers to implementation of smoking policies: a qualitative study on health professionals from three county-level hospitals. *Biomedical And Environmental Sciences: BES.* 21(3): 257-263.
- 49. Whitman Marilyn V; Harbison Phillip Adam; (2010) Examining general hospitals' smoke-free policies. *Health Education*. 110: 98-108.
- 50. Wye Paula, Bowman Jenny, Wiggers John, Baker Amanda, Knight Jenny, Carr Vaughan, Terry Margarett, Clancy Richard (2010) Total smoking bans in psychiatric inpatient services: a survey of perceived benefits, barriers and support among staff. *BMC Public Health*. 10: 372-372.
- 51. Zanetti F, Gambi A, Bergamaschi A, Gentilini F, De Luca, G, Monti C, Stampi S (1998) Smoking habits, exposure to passive smoking and attitudes to a non-smoking policy among hospital staff. *Public Health*. 112(1): 57-62.

#### Ineligible research design (no comparator)

- 1. Arack R, Blake H, Lee S, Coulson N (2009) An evaluation of the effects of the smoking ban at an acute NHS trust. *International Journal of Health Promotion & Education*. 47: 112-118.
- 2. Bloor R N; Meeson L, Crome I B; (2006) The effects of a non-smoking policy on nursing staff smoking behaviour and attitudes in a psychiatric hospital. *Journal Of Psychiatric And Mental Health Nursing*. 13: 188-196.
- Boomer Melanie Jean; Rissel Chris (2002) An evaluation of a smoke free environment policy in two Sydney hospitals. Australian Health Review: A Publication Of The Australian Hospital Association. 25: 179-184.
- 4. Fraser Trish, Fishburn Burke (2009) *Tobacco-free Healthcare. A tobacco-free futures action guide*. Edinburgh: International Union Against Tuberculosis and Lung Disease.
- 5. Garcia M, Mendez E, Martinez C, Peris M, Fernandez E (2006) Implementing and complying with the Smoke-free Hospitals Project in Catalonia, Spain. *European Journal of Cancer Prevention*. 15(5): 446-452.
- 6. Garg Shruti, Shenoy Suraj, Badee May, Varghese Joe, Quinn Patrick, Kent John (2009) Survey of staff attitudes to the smoking ban in a medium secure unit. *Journal Of Forensic And Legal Medicine*. 16: 378-380.
- 7. Goldstein A O; Westbrook W R; Howell R E; Fischer P M; (1992) Hospital efforts in smoking control: remaining barriers and challenges. *The Journal Of Family Practice*. 34(6): 729-734.
- 8. Hill Robert, Cooper Warren, Harris Jennifer, Frederick Marina, Ahmad Zeeshan, Keaney Francis, Gossop Michael (2007) 'Don't you think we're giving up enough already?' Attitudes of patients and staff on an in-patient addiction treatment service towards a proposed 'no smoking' policy. *Journal of Substance Use*. 12: 225-231.
- 9. Jessup Martha A; (2007) Organizational change in a perinatal treatment setting: integration of clinical practice and policies on tobacco and smoking cessation. *Journal Of Psychoactive Drugs*. 39: 461-472.
- 10. Johnson Joy L; Moffat Barbara M; Malchy Leslie A; (2010) In the shadow of a new smoke free policy: A discourse analysis of health care providers' engagement in tobacco control in community mental health. *International Journal Of Mental Health Systems*. 4: 23-23.
- 11. Knudsen Hannah K; Boyd Sara E; Studts Jamie L; (2010) Substance abuse treatment counselors and tobacco use: a comparison of comprehensive and indoor-only workplace smoking bans. *Nicotine & Tobacco Research: Official Journal Of The Society For Research On Nicotine And Tobacco*. 12: 1151-1155.

- 12. Kotz M M; (1993) A smoke-free chemical dependency unit. The Cleveland Clinic experience. *Journal Of Substance Abuse Treatment*. 10: 125-131.
- 13. Lawn Sharon, Campion Jonathan (2010) Factors associated with success of smoke-free initiatives in Australian psychiatric inpatient units. *Psychiatric Services (Washington, D.C.)*. 61: 300-305.
- 14. Lewis K E; Shin D, Davies G (2011) Smoking habits and attitudes toward tobacco bans among United Kingdom hospital staff and students. *The International Journal Of Tuberculosis And Lung Disease: The Official Journal Of The International Union Against Tuberculosis And Lung Disease*. 15: 1122-1126.
- 15. Mental Health Centre Penetanguishene's Smoke-Free Task Force; (2004) Going 100% smoke-free in a secure setting: one hospital's successful experience. *Healthcare Quarterly*. 7(2): 42-48.
- 16. Mental Health Foundation; (2009) Death of the smoking den: the initial impact of no smoking legislation in psychiatric units in England in 2008. London: Mental Health Foundation, ISBN 978-1-906162-38-2.
- 17. Ratschen Elena, Britton John, Doody Gillian A; McNeill Ann (2009) Smoke-free policy in acute mental health wards: avoiding the pitfalls. *General Hospital Psychiatry*. 31(2): 131-136.
- 18. Ratschen Elena, Britton John, McNeill Ann (2008) Smoke-free hospitals the English experience: results from a survey, interviews, and site visits. *BMC Health Services Research*. 8: 41-41.
- 19. Ratschen Elena, Britton John, McNeill Ann (2009) Implementation of smoke-free policies in mental health inpatient settings in England. *The British Journal Of Psychiatry: The Journal Of Mental Science*. 194: 547-551.
- 20. Rosen A K; McCarthy E P; Moskowitz M A; (1995) Effect of a hospital nonsmoking policy on patients' knowledge, attitudes, and smoking behavior. *American Journal Of Health Promotion: AJHP*. 9(5): 361-370.
- 21. Schultz Annette S. H; Finegan Barry, Nykiforuk Candace I. J; Kvern Margaret A; (2011) A qualitative investigation of smoke-free policies on hospital property. *CMAJ: Canadian Medical Association Journal = Journal De L'association Medicale Canadienne*. 183: E1334-E1344.
- 22. Shipley Mark, Allcock Robert (2008) Achieving a smoke-free hospital: reported enforcement of smoke-free regulations by NHS health care staff. *Journal Of Public Health (Oxford, England)*. 30: 2-7.
- 23. Smith Jennifer, O'Callaghan Charlotte AF Affiliation Assertive Outreach Team Arundel House; (2008) Exploration of In-Patient Attitudes towards Smoking within a Large Mental Health Trust. *Psychiatric Bulletin*. 32(5): 166-169.
- 24. Stillman FA, Warshow M, Aguinaga S (1995). Patient Compliance With a Hospital No-smoking Policy. *Tobacco Control*, 4: 145.
- 25. Sureda Xisca, Fu Marcela, López María José; Martínez-Sánchez Jose M; Carabasa Esther, Saltó Esteve, Martínez Cristina, Nebot Manel, Fernández Esteve (2010) Second-hand smoke in hospitals in Catalonia (2009): a cross-sectional study measuring PM2.5 and vapor-phase nicotine. *Environmental Research*. 110(8): 750-755.
- 26. Tillgren P, Jansson M, Höijer Y, Ullén H (1998) Maintaining a smoke-free policy: an observational and interview study at a university hospital in Sweden. *European Journal Of Cancer Prevention: The Official Journal Of The European Cancer Prevention Organisation (ECP)*. 7(5): 403-408.
- 27. Ullén H, Höijer Y, Ainetdin T, Tillgren P (2002) Focusing management in implementing a smoking ban in a university hospital in Sweden. *European Journal Of Cancer Prevention: The Official Journal Of The European Cancer Prevention Organisation (ECP)*. 11(2): 165-170.
- 28. Voci Sabrina, Bondy Susan, Zawertailo Laurie, Walker Louise, George Tony P; Selby Peter (2010) Impact of a smoke-free policy in a large psychiatric hospital on staff attitudes and patient behavior. *General Hospital Psychiatry*. 32(6): 623-630.
- 29. Wareing H, Gray I (2012) Draft Abstract for NICE PDG May 2012: To investigate the application of smokefree legislation to mental health settings after two years of implementation. (Unpublished).

# Component 3 Smokefree Secondary Care Settings

Review 6

## **APPENDICES**

**Draft 4 - 16th July 2013** 

**November 2021:** NICE guidelines PH45 (June 2013) and PH48 (November 2013) have been updated and replaced by NG209.

The recommendations labelled [2013] or [2013, amended 2021] in the updated guideline were based on these evidence reviews.

See <a href="https://www.nice.org.uk/guidance/NG209">www.nice.org.uk/guidance/NG209</a> for all the current recommendations and evidence reviews.

## **APPENDIX 1: Summary of Included Study Countries' Smokefree Status**

Country States/Provinces	Public places with complete national indoor smokefree legislation for Health-Care Facilities at 31 st December 2008 ¹	Public places with complete subnational indoor smokefree legislation for Health-Care Facilities at 31 st December 2008 ¹¹	Additional Information (from Review 6 and Review 7's included papers)
Australia	No		
Australian Capital Territory, New South Wales, Northern Territory, Queensland, South Australia, Tasmania, Victoria, Western Australia		Yes (all)	<ul> <li>New South Wales State: legislation introduced in 1988 which required a total prohibition of smoking by all staff, patients and visitors in all hospital buildings and vehicles (Nagle, 1996).</li> <li>Queensland State: As of 2005, there was no formal policy regarding smoking in any acute mental health unit in the State (Campion 2008).</li> <li>South Australia State: Smoking banned inside hospitals in the State 'for many years' but smoking has been allowed outdoors either in defined areas or alternatively, areas where smoking is banned are defined (Jones, 2010).</li> </ul>
Canada	No		
Alberta, British Columbia, Manitoba, New Brunswick, Newfoundland and Labrador, Northwest Territories, Nova Scotia, Nunavut, Ontario, Prince Edward Island, Quebec,		Yes (all)	<ul> <li>Ontario Province: Tobacco Control Act 1994 banned smoking in all government buildings. Large psychiatric facilities sought and received special dispensation from the Provincial Ministry of Health and Long Term Care to allow patients and some staff to smoke in specially ventilated rooms (Parle, 2004). The Smoke-Free Ontario Act (enacted May 31st 2006) prohibits smoking in all enclosed workplaces and public places in Ontario. All long-term and residential care facilities, including psychiatric facilities, are exempted from this legislation and are permitted to provide controlled designated smoking rooms to allow residents, but not staff, to smoke (Voci, 2010).</li> </ul>

1

¹ **Data Source:** World Health Organization (2009). *WHO Report on the Global Tobacco Epidemic, 2009: Implementing smoke-free environments*. Geneva: World Health Organization. <a href="http://whqlibdoc.who.int/publications/2009/9789241563918_eng_full.pdf">http://whqlibdoc.who.int/publications/2009/9789241563918_eng_full.pdf</a>. [WHO defines "indoor smokefree" as "Smoking is not allowed at any time in any indoor area under any circumstances"]

Saskatchewan, Yukon			<ul> <li>Calgary City: Calgary Health Region (CHR) went entirely smokefree on May 31st 2002, banning tobacco use indoors as well as on all CHR-owned property. It was the first health region in Canada to do so (Patterson, 2008).</li> </ul>
France	Yes		<ul> <li>General smoking ban in public places occurred in France in 2007 (Vorspan, 2009).</li> </ul>
Israel	Yes		<ul> <li>2001 anti-smoking law completely banned smoking in all hospitals in Israel (Donchin, 2004).</li> </ul>
Spain	Yes		<ul> <li>After the ratification of the Framework Convention on Tobacco Control in January 2005, Spain enacted a comprehensive regulation to prevent and control smoking on January 1st 2006. The regulation restricted the selling, advertising, and using tobacco in public places, workplaces and hospitals. Smoking was banned in any location within hospitals and health care buildings, eliminating smoking rooms, smokers' cafeterias and smokers' areas within cafeterias (Fernández 2008; Martínez 2008).</li> </ul>
Switzerland	No		
Ticino		Yes	
UK	Yes		

England , Northern	Yes (all)	England and Wales:
Ireland, Scotland, Wales	Yes (all)	<ul> <li>The National Service Framework for Coronary Heart Disease required that by April 2001, all NHS bodies, in collaboration with Local Authorities, must have implemented a smoking policy (Arack, 2009; Bloor, 2006).</li> <li>The 2004 Department of Health White Paper Choosing Health: Making Healthier Choices Easier made a commitment to a smokefree NHS by the end of 2006 (Arack, 2009; Parks, 2009; Praveen, 2009).</li> <li>The Health Act 2006 banned smoking in all enclosed or substantially enclosed public places and workplaces, including health care facilities from July 1st 2007 (Arack, 2009; Cormac, 2010; Garg, 2009; Parks, 2009; Praveen, 2009; Pritchard, 2008; Smith, 2008; Ratschen, 2008). Mental health facilities were granted a temporary exemption for one year during which time designated smoking rooms meeting specified requirements were permitted (Hill, 2007; Praveen, 2009; Pritchard, 2008; Smith, 2008). From July 1st 2008 smoking was banned in any enclosed or substantially enclosed part of mental health establishments (Hill, 2007; Mental Health Foundation, 2009; Pritchard, 2008; Smith, 2008).</li> <li>Scotland</li> <li>Legislation banning smoking in enclosed public places came into force in 2006. Psychiatric facilities were one of the few settings exempt from the ban (HUG, 2007;</li> </ul>
		<ul> <li>Scotland</li> <li>Legislation banning smoking in enclosed public places came into force in 2006.</li> </ul>

USA	No		<ul> <li>In December 1988, officials of the United States Department of Veterans Affairs (VA) announced the goal of establishing smoke-free VA acute care facilities by mid-1989. Psychiatric facilities were excluded from this proclamation (Erwin, 1991).</li> <li>In May 1988 the Surgeon General and the Medicare Administrator sent letters to 7,000 Medicare hospitals asking for action to establish smokefree environments in their facilities (Baile, 1991).</li> <li>A bill requiring all hospitals participating in Federal Health Programs to adopt nosmoking policies was introduced in Congress in the late 1980s, but the bill was defeated (Baile, 1991).</li> <li>The Joint Commission on the Accreditation of HealthCare Organizations (JCAHO) declared that all accredited hospitals in the USA must be smokefree as of January 1992 (Haller, 1996; Ryabik, 1995; Velasco, 1996).</li> <li>Effective December 31st 1993, the JCAHO introduced indoor restrictions on smoking as a quality indicator (Sheffer, 2009).</li> <li>The JCAHO required all hospitals in the USA to be smokefree from January 1st 1994 (Stillman, 1995).</li> </ul>
Alaska, Arizona, Arkansas, Colorado, Connecticut, Delaware, District of Columbia, Hawaii, Idaho, Illinois, Iowa, Maryland, Massachusetts, Minnesota, Montana, Nebraska, Nevada, New Hampshire, New Jersey, New Mexico, New York, North Dakota, Ohio, Oregon, Pennsylvania, Rhode Island, South Dakota, Tennessee, Utah, Washington, Wisconsin		Yes	

California, Florida,	No	
Georgia, Kansas,		
Louisiana, Maine,		
Michigan, Mississippi,		
Missouri, North		
Carolina, Oklahoma,		
Vermont, Virginia,		
West Virginia		
Alabama, Indiana,	Not reported	
Kentucky, South	by WHO	
Carolina, Texas,		
Wyoming		

# APPENDIX 2: Sample database search strategies for Smokefree strategies and interventions in secondary care settings (Reviews 6 &7)

#### **MEDLINE (includes Medline in Process)**

Database host: EBSCO Host Search date: 7/2/2012 Number of records: 4269

#	Query
S29	S25 NOT S28 Limiters - Date of Publication from: 19900101-20121231
S28	S27 NOT S26
S27	(MH "Animals")
S26	(MH "Animals") AND (MH "HUMANS")
S25	S23 or S24
S24	((S18 OR S19) AND S17)
S23	(S22 AND S16)
S22	(S18 or S19 or S20 or S21)
S21	TI ("acute care" OR "acute service#" OR "acute setting#" OR "acute trust#" OR "ambulance#" OR "health centre#" OR "care centre#" OR "health centre#" OR "care centre#" OR "inhospital" OR "national health service" OR "national health services" OR "secondary care" OR accident OR (acute N2 department#) OR "acute unit#" OR emergency OR "health authorities" OR "health board#" OR "clinical care" OR "clinical unit#" OR "care facilities" OR "care facility" OR "care unit#" OR "care trust" OR "elective care" OR "medical care" OR "health service#" OR "health system#" OR "health trust#" OR "health unit#" OR "health care unit#" OR "health authority" OR hospice# OR hospitalised OR hospitalized OR hospital OR hospitals OR maternity OR prenatal OR perinatal OR antenatal OR obstetric# OR inpatient# OR "prison healthcare" OR "prison health" OR "NHS Trust#" OR outpatient# OR patient# OR psychiatric OR PCTs OR "mental health*" OR (secure W3 unit#) OR surgery OR "residential care" OR "long term care" OR "specialist unit#" OR "specialist care" OR "speciality care" OR "staff residence" OR "staff residency" OR "staff residence" OR "staff residence" OR "staff residency" OR "staff residence" OR "staff accommodation" OR ward#)
S20	AB ("acute care" OR "acute service#" OR "acute setting#" OR "acute trust#" OR "ambulance#" OR "health centre#" OR "care centre#" OR "health center#" OR "care center#" OR "inhospital" OR "national health service" OR "national health services" OR "secondary care" OR accident OR (acute N2 department#) OR "acute unit#" OR emergency OR "health authorities" OR "health board#" OR "clinical care" OR "clinical unit#" OR "care facilities" OR "care facility" OR "care unit#" OR "care trust" OR "elective care" OR "medical care" OR "health service#" OR "health system#" OR "health trust#" OR "health unit#" OR "health care unit#" OR "health authority" OR hospice# OR hospitalised OR hospitalized OR hospital OR hospitals OR maternity OR prenatal OR perinatal OR antenatal OR obstetric# OR inpatient# OR "prison healthcare" OR "prison health" OR "NHS Trust#" OR outpatient# OR patient# OR psychiatric OR PCTs OR "mental health*" OR (secure W3 unit#) OR surgery OR "residential care" OR "long term care" OR "specialist unit#" OR "specialist care" OR "speciality care" OR "staff residence" OR "staff residency" OR "staff residence" O
\$19	(MH "Administrative Personnel") OR (MH "Adolescent, Hospitalized") OR (MH "Cancer Care Facilities") OR (MH "Cardiac Care Facilities") OR (MH "Child, Hospitalized") OR (MH "Emergency Medical Services") OR (MH "Emergency Service, Hospital+") OR (MH "Home Care Services") OR (MH "Home Care Services, Hospital-Based") OR (MH "Hospital+") OR (MH "Hospital Administration") OR (MH "Hospital Administrators") OR (MH "Hospital Communication Systems") OR (MH "Hospital Design and Construction") OR (MH "Hospital Units+") OR (MH "Hospitalization+") OR (MH "Hospitals, Chronic Disease") OR (MH "Hospitals, Community") OR (MH "Hospitals, Convalescent") OR (MH "Hospitals, County") OR (MH "Hospitals, District") OR (MH "Hospitals, Federal") OR (MH "Hospitals, General") OR (MH "Hospitals, Isolation") OR (MH "Hospitals, Maternity") OR (MH "Hospitals, Private") OR (MH "Hospitals, Proprietary") OR (MH "Hospitals, Psychiatric") OR (MH "Hospitals, Public") OR (MH "Hospitals, Religious") OR (MH "Hospitals, Rural") OR (MH "Hospitals, Satellite") OR (MH "Hospitals, Special") OR (MH "Hospitals, Naternity") OR (MH "Hospitals, Special") OR (MH "Hospitals, State") OR (MH "Hospitals, State") OR (MH "Hospitals, Statel") OR (MH "Hospitals, University") OR (MH "Hospitals,

	Urban") OR (MH "Hospitals, Voluntary") OR (MH "Hospitals+") OR (MH "Inpatients") OR (MH "Legislation, Hospital") OR (MH "Maintenance and Engineering, Hospital") OR (MH "Maternal Health Services+") OR
	(MH "Medical Staff, Hospital") OR (MH "Nurse-Patient Relations") OR (MH "Nursing Staff, Hospital") OR (MH "Obstetrics and Gynecology Department, Hospital") OR (MH "Outpatient Clinics, Hospital+") OR (MH
	"Outpatients") OR (MH "Patient Acceptance of Health Care") OR (MH "Patient Admission") OR (MH
	"Patient Advocacy") OR (MH "Patient Compliance") OR (MH "Patients") OR (MH "Personnel, Hospital") OR
	(MH "Physician-Patient Relations") OR (MH "Psychiatric Department, Hospital") OR (MH "Psychiatric
	Nursing") OR (MH "Surgicenters") OR (MH "Visitors to Patients")
S18	(MH "Health Facilities+") OR (MH "Health Facility Administration+") OR (MH "Health Facility Environment+")
	(MH "Smoking/PC") OR (MH "Tobacco Use Disorder/PC") OR (MH"Tobacco Use Cessation")
	S1 OR S2 OR S3 OR S4 OR S5 OR S6 OR S7 OR S8 OR S9 OR S10 OR S11 OR S15
S15	((S13 OR S14) AND S12)
S14	TI (smoking OR tobacco OR cigarette# OR smokers OR smoke OR nonsmoking OR nonsmokers) OR AB
	(smoking OR tobacco OR cigarette# OR smokers OR smoke OR nonsmoking OR nonsmokers)
S13	Cessation")
S12	(MH "Social Control Policies") OR (MH "Social Control, Formal") OR (MH "Legislation as Topic") OR (MH
512	"Legislation, Hospital") OR (MH "Organizational Policy") OR (MH "Public Policy") OR (MH "Health Policy")
S11	(MH "Tobacco Smoke Pollution/LJ") OR (MH "Tobacco Smoke Pollution/PC") OR (MH "Smoking/LJ") OR (MH "Smoking Cessation/LJ")
	(TI ((bans OR ban OR banning OR restrict* OR prohibit* OR sanction# OR eliminat* OR remov* OR
	restrict* OR eradicat* OR sanction* OR curbs OR curb OR curbing OR enforce# OR enforcing OR control*
	OR prevent*)) N3 (("second hand" N1 smok*) OR (secondhand N1 smok*) OR (passive N1 smok*) OR
	(environmental N2 smoke) OR "involuntary smoking" OR (pollution N2 tobacco) OR (pollution N2
S10	cigarette#))) OR (AB ((bans OR ban OR banning OR restrict* OR prohibit* OR sanction# OR eliminat* OR
	remov* OR restrict* OR eradicat* OR sanction* OR curbs OR curb OR curbing OR enforce# OR enforcing
	OR control* OR prevent*)) N3 (("second hand" N1 smok*) OR (secondhand N1 smok*) OR (passive N1
	smok*) OR (environmental N2 smoke) OR "involuntary smoking" OR (pollution N2 tobacco) OR (pollution
	N2 cigarette#)))
	AB ((workplace# OR place# OR zone# OR space# OR facility OR facilities OR area# OR location# OR
	premises OR propert* OR site# OR building# OR campus* OR ground# OR establishment# OR room# OR
S9	shelter# OR environment# OR enclos* OR hospital#) N1 ("non smoking" OR nonsmoking)) OR (AB
	(smoking OR "smoking break#" OR smoke OR smoker#) N1 (place# OR zone# OR space# OR facility OR
	facilities OR area# OR location# OR premises OR building# OR room# OR shelter# OR site# OR enclos*))
	TI ((workplace# OR place# OR zone# OR space# OR facility OR facilities OR area# OR location# OR
	premises OR propert* OR site# OR building# OR campus* OR ground# OR establishment# OR room# OR
S8	shelter# OR environment# OR enclos* OR hospital#) N1 ("non smoking" OR nonsmoking)) OR (TI (smoking
	OR "smoking break#" OR smoke OR smoker#) N1 (place# OR zone# OR space# OR facility OR facilities OR
	area# OR location# OR premises OR building# OR room# OR shelter# OR site# OR enclos*))
	(TI ("tobacco control#" OR "cigarette# control#" OR "smoking control#" OR ("control tobacco" OR
	"control cigarette#" OR "control smoking"))) OR (TI ("control* tobacco" OR "control* cigarette#" OR
	"control* smoking")) OR (TI ("smoking break#" OR smoke) N2 (control* OR prevent OR preventing OR
	prevents OR prevention)) OR (TI (tobacco OR cigarette# OR smoking) N2 (prevent OR preventing OR
S7	prevents OR prevention)) OR (AB ("tobacco control#" OR "cigarette# control#" OR "smoking control#" OR
	("control tobacco" OR "control cigarette#" OR "control smoking"))) OR (AB ("control* tobacco" OR
	"control* cigarette#" OR "control* smoking")) OR (AB ("smoking break#" OR smoke) N2 (control* OR
	prevent OR preventing OR prevents OR prevention)) OR (AB (tobacco OR cigarette# OR smoking) N2
	(prevent OR preventing OR prevents OR prevention))
	TI ((smoking OR tobacco OR cigarette# OR smokers OR "smoking break#" OR smoke) N3 (bans OR ban OR
	banning OR restrict* OR prohibit* OR eliminat* OR remov* OR restrict* OR eradicat* OR sanction* OR
S6	curbs OR curb OR curbing OR enforce# OR enforcing)) OR AB ((smoking OR tobacco OR cigarette# OR
	smokers OR "smoking break#" OR smoke) N3 (bans OR ban OR banning OR restrict* OR prohibit* OR
	eliminat* OR remov* OR restrict* OR eradicat* OR sanction* OR curbs OR curb OR curbing OR enforce#
	=
<b>S</b> 5	OR enforcing)) TI ((act or acts or policy OR policies OR rule# OR "hospital guideline#" OR law# OR regulation# OR rules

	OR rule OR ordinance# OR legislat* OR code# OR compliance) N3 (smoking OR tobacco OR cigarette# OR smokers OR nonsmoking OR nonsmokers OR smoke)) OR AB ((act or acts or policy OR policies OR rule# OR law# OR regulation# OR rules OR rule OR "hospital guideline#" OR ordinance# OR legislat* OR code# OR compliance) N3 (smoking OR tobacco OR cigarette# OR smokers OR nonsmoking OR nonsmokers OR smoke))
S4	TI ("no smoking" OR antitobacco OR "anti tobacco" OR "antismoking" OR "anti smoking") OR AB ("no smoking" OR antitobacco OR "anti tobacco" OR "antismoking" OR "anti smoking")
<b>S</b> 3	TI ("end smoking") OR TI ("ending smoking") OR AB (("end smoking") OR ("ending smoking"))
S2	TI ((tobacco W2 free) OR (cigarette W2 free)) OR AB ((tobacco W2 free) OR (cigarette W2 free))
<b>S</b> 1	TI ("smoke free" OR "smoking free" OR smokefree) OR AB ("smoke free" OR "smoking free" OR smokefree)

#### Trials Register of Promoting Health Interventions (TRoPHI)

Database host: EPPI-Centre

Database coverage dates: 2005-current

Search date: 14/2/2012

Number of records retrieved: 126

344 Focus of the report: tobacco 823

345 Type(s) of intervention: environmental modification OR legislation OR regulation 387

346 344 AND 345 49

347 Freetext (item record) smokefree 3

351 Freetext (item record) antitobacco 1

352 Freetext (item record) antismoking 16

353 Freetext (item record) "anti smoking" 17

354 Freetext (item record) "anti tobacco" 5

355 Freetext (item record) "smoke free" 23

356 Freetext (item record) "smoking free" 0

357 Freetext (item record) "smokefree" 3

358 Freetext (item record) "tobacco free" 2

359 Freetext (item record) "cigarette free" 0

361 Freetext (item record) "end smoking" 0

362 Freetext (item record) "ending smoking" 0

363 Freetext (item record) "non smoking" 16

364 351 OR 352 OR 353 OR 354 OR 355 OR 356 OR 357 OR 358 OR 359 OR 361 OR 362 OR 363 78

365 Freetext (item record) smoke 134

366 Freetext (item record) smoking 690

367 Freetext (item record) tobacco 270

368 Freetext (item record) "cigarette*" 226

369 Freetext (item record) "environment*" 378

370 365 OR 366 OR 367 OR 368 OR 369 1148

371 Freetext (item record) "ban*" 102

372 Freetext (item record) "prohibit*" 4

373 Freetext (item record) "hospital" 297

374 Freetext (item record) hospitals 46

375 371 OR 372 OR 373 OR 374 420

376 370 AND 375 81

378 364 AND 375 10

379 346 OR 376 OR 378 126

# APPENDIX 3: Inclusion decision questions applied at title and abstract screening stage, with guidance notes (Reviews 6 &7)

Criter	rion	Guidance notes	Decision
1.	YEAR: Was the document published during or after	Include studies published during or after 1990.	If yes, proceed to 2.
	1990?	Exclude studies before 1990.	If no, use EX1 – NOT YEAR
2.	LANGUAGE: Was the document published in	Include English-language documents.	If yes, proceed to 3.
	English?	Exclude documents in languages other than English.	If no, use EX2 – NOT LANGUAGE
3.	RESEARCH: Does the document report on a piece	Include documents that are primary research, in that data have been collected during that study through interaction with or observation of study	If yes, proceed to 4.
	of research?	participants, or secondary research, such as systematic reviews of the literature.	If no, use EX3 – NOT RESEARCH
		Examples of non-research documents include opinion pieces, commentaries, or legislation.	
4.	SMOKEFREE: Does the title or abstract refer to	Include studies of specific activities or strategies designed to support the implementation of smokefree legislation or policies. If the legislation or	If yes, proceed to 5.
	smokefree strategies or	policy is not explicitly stated, interventions where the removal of second-	If no, use EX4 – NOT
	interventions?	hand smoke or environmental tobacco smoke is an explicit aim will be	SMOKEFREE
		included. Examples of interventions include, but are not restricted to:	
		restrictions to eliminate smoking on hospital and other secondary	
		care properties and estates, both indoors and outdoors, including signage and enforcement	
		restrict ions on staff smoking breaks	

Criterion	Guidance notes	Decision
	<ul> <li>revised job descriptions to include policy enforcement by staff</li> <li>creation of smokefree 'champions'</li> <li>campaign and information materials to alert staff and service users of proposed and impending policy changes</li> <li>interventions that help people temporarily abstain from smoking whilst onsite.</li> </ul>	
	<ul> <li>Activities/interventions that will not be covered</li> <li>Programmes or interventions exclusively aimed at preventing the uptake of tobacco use.</li> <li>Programmes or interventions exclusively aimed at supporting tobacco use cessation.</li> </ul>	
5. SECONDARY CARE: Was the study conducted in a secondary care setting or with secondary care staff?	Include studies where the smoking policy is conducted in a mental health, acute or maternity secondary care settings. Also include other settings where secondary care staff undertake their work where second-hand smoke may be present.  Secondary care is defined as a service provided by medical specialists who generally do not have first contact with patients—usually referred to by a GP—such as psychiatrist, dermatologist, etc.  Included secondary care settings are the buildings and grounds of hospitals (including accident and emergency departments), psychiatric units, mental health units, secure hospitals, maternity units, outpatient clinics and staff residencies.  The buildings and grounds of prison healthcare units and tertiary care services where secondary healthcare staff are employed, or secondary healthcare is provided, are settings that will be included.  Smokefree legislation in the UK covers enclosed vehicles for paid and voluntary work, thus ambulances and hospital vehicles are also included as settings.	If yes, proceed to 6.  If no, use EX5 – NOT SECONDARY CARE

Criterion	Guidance notes	Decision
	<ul> <li>Activities/interventions that will not be covered:</li> <li>Strategies and interventions for ensuring smokefree compliance in primary care settings (e.g., GP surgeries).</li> <li>Studies looking at policies that apply to public spaces more generally (e.g., national legislation banning smoking in all closed public places) - even if the public spaces might include secondary health care settings.</li> </ul>	
6. COMMUNITY SETTINGS BUT NOT SMOKEFREE: Was the study conducted in a secondary care setting (same as Q5), OR in a community or private residence setting AND explicitly refers to smokefree policies and secondary care workers/services?	Exclude community and private residences settings where it is not EXPLICIT from the study paper's title or abstract that they relate to i) smokefree policies/legislation and ii) the secondary care worker/the type of secondary care delivered.  Include any other type of secondary care setting, or any community and private residences settings where it is that the study relates to i) smokefree policies/legislation and ii) the secondary care worker/the type of secondary care delivered.	If yes, proceed to 7.  If no, use EX6 - COMMUNITY SETTINGS BUT NOT SMOKEFREE
7. RESEARCH DESIGN: Is the study design a comparison (e.g., controlled trials, before-and-after) and/or views or process evaluation (e.g., interviews, surveys)?	The study must be a comparison design or include views/process data on barriers and facilitators.  Eligible comparison designs: reviews of reviews, systematic reviews and guidelines (including NICE guidelines), randomised controlled trials, controlled trials, controlled before and after studies, interrupted time series, and uncontrolled before and after studies.  Eligible views/process evaluations: This includes trials (controlled and noncontrolled), descriptive studies (including questionnaire surveys, and process evaluations), qualitative studies (including, but not restricted to, ethnographies, phenomenologies, and grounded theory studies), discussion	If yes, proceed to 8.  If no, use EX7 – NOT RESEARCH DESIGN

Criterion	Guidance notes	Decision
	papers or reports, and 'views studies' (which are written based on a multiple perspective approach with an emphasis on guidance for health professionals).	
	Any studies without these research designs (e.g., single case studies) should be excluded.	
8. EFFECTIVENESS: Does the study evaluate the effectiveness of an intervention?	Include if the study evaluates the effectiveness of an intervention.  The study must evaluate the effectiveness of an intervention (or interventions) either through a comparison with a control group or comparison across time, or through reviews of the evidence. Specifically: reviews of reviews, systematic reviews and guidelines (including NICE guidelines), randomised controlled trials, controlled trials, controlled before and after studies, interrupted time series, and uncontrolled before and after studies.	If yes, use IN1 - EFFECTIVENESS. Then proceed to 9.  If no, proceed to 9.
9. BARRIERS/FACILITATORS: Does the title or abstract include barriers or facilitators (including knowledge, attitudes and beliefs) of using or implementing smoking	Include if the title or abstract includes barriers or facilitators (including knowledge, attitudes and beliefs) of using or implementing an intervention. The study must include qualitative and/or quantitative evidence of views and opinions – questionnaire surveys, process evaluations and qualitative studies; both primary studies and systematic reviews.	If yes, use IN2 - BARRIERS/FACILITATORS. End of criteria.
cessation interventions/ services?		
Marker1	Marker for not high income country.	
	Mark any study that was not conducted in a high income country. High income countries are: Andorra, Aruba, Australia, Austria, Bahamas, The, Bahrain, Barbados, Belgium, Bermuda, Brunei Darussalam, Canada, Cayman Islands, Channel Islands, Croatia, Curaçao, Cyprus, Czech Republic,	

Criterion	Guidance notes	Decision
	Denmark, Equatorial Guinea, Estonia, Faeroe Islands, Finland, France,	
	French Polynesia, Germany, Gibraltar, Greece, Greenland, Guam, Hong	
	Kong SAR, China, Hungary, Iceland, Ireland, Isle of Man, Israel, Italy, Japan,	
	Korea, Rep., Kuwait, Liechtenstein, Luxembourg, Macao SAR, China, Malta,	
	Monaco, Netherlands, New Caledonia, New Zealand, Northern Mariana	
	Islands, Norway, Oman, Poland, Portugal, Puerto Rico, Qatar, San Marino,	
	Saudi Arabia, Singapore, Sint Maarten (Dutch part), Slovak Republic,	
	Slovenia, Spain, St. Martin (French part), Sweden, Switzerland, Trinidad and	
	Tobago, Turks and Caicos Islands, United Arab Emirates, United Kingdom,	
	United States, Virgin Islands (U.S.)	

## **APPENDIX 4: Websites search summary (Reviews 6 &7)**

#	Websites searched	Results
1.	Smoke free http://smokefree.nhs.uk	0
2.	NHS Centre for Smoking Cessation and Training <a href="http://www.ncsct.co.uk/">http://www.ncsct.co.uk/</a>	0
3.	Action on Smoking and Health (ASH) http://www.ash.org.uk	0
4.	Treat tobacco.net <a href="http://www.treatobacco.net/en/index.php">http://www.treatobacco.net/en/index.php</a>	0
5.	Society for Research on Nicotine and Tobacco <a href="http://www.srnt.org">http://www.srnt.org</a>	0
6.	International Union against Cancer <a href="http://www.uicc.org">http://www.uicc.org</a>	0
7.	WHO Tobacco Free Initiative (TIF) http://www.who.int/tobacco/en	0
8.	International Tobacco Control Policy Evaluation Project <a href="http://www.itcproject.org">http://www.itcproject.org</a>	0
9.	Tobacco Harm Reduction <a href="http://www.tobaccoharmreduction.org/index.htm">http://www.tobaccoharmreduction.org/index.htm</a>	0
10.	Current controlled trials <u>www.controlled-trials.com</u>	0
11.	Association for the treatment of tobacco use and dependence (ATTUD) www.attud.org	0
12.	National Institute on drug abuse- the science of drug abuse and addiction <a href="http://www.nida.nih.gov/nidahome.html">http://www.nida.nih.gov/nidahome.html</a>	0
13.	NICE <a href="http://www.nice.org.uk/">http://www.nice.org.uk/</a>	0
14.	Public health observatories <a href="http://www.apho.org.uk/resource/advanced.aspx">http://www.apho.org.uk/resource/advanced.aspx</a>	0
15.	Scottish Government <a href="http://www.scotland.gov.uk/topics/research">http://www.scotland.gov.uk/topics/research</a>	0
16.	Welsh Government <a href="http://wales.gov.uk/">http://wales.gov.uk/</a>	0
17.	NHS Evidence https://www.evidence.nhs.uk/	1
18.	Joseph Rowntree Foundation <a href="http://www.jrf.org.uk/publications">http://www.jrf.org.uk/publications</a>	0
19.	UK Centre for Tobacco Control Studies <a href="http://www.ukctcs.org/ukctcs/index.aspx">http://www.ukctcs.org/ukctcs/index.aspx</a>	0
20.	World Conference on Tobacco or Health abstracts from 2006, 2009, 2012 conferences	57
21.	Globalink http://www.globalink.org/	0
22.	CDC tobacco control and prevention <a href="http://www.cdc.gov/tobacco/">http://www.cdc.gov/tobacco/</a>	1
23.	Canadian Council for Tobacco Control <a href="http://www.cctc.ca/cctc/EN/tcrc/articles/tcarticle.2010-12-24.4349020582">http://www.cctc.ca/cctc/EN/tcrc/articles/tcarticle.2010-12-24.4349020582</a>	11
24.	Tobacco Information Scotland <a href="http://www.tobaccoinscotland.com/page.cfm?pageid=71">http://www.tobaccoinscotland.com/page.cfm?pageid=71</a>	0
Total	number of records found	70

## APPENDIX 5: Inclusion decision questions applied at full text screening stage, with guidance notes (Reviews 6 &7)

#### Notes:

- Shading: reviews 6 & 7; review 6 only; review 7 only
- Each study should have either **one** EX1-EX5 code or **two** review-specific codes

Criterion	Guidance notes	Decision
1. YEAR: Was the document published during or after	Include studies published during or after 1990.	If yes, proceed to 2.
1990?	Exclude studies before 1990.	If no, use EX1 on FT – NOT YEAR
2. LANGUAGE: Was the document published in	Include English-language documents.	If yes, proceed to 3.
English?	Exclude documents in languages other than English.	If no, use EX2 on FT – NOT LANGUAGE
3. RESEARCH: Does the document report on a piece of	Include documents that are primary research, in that data have been collected during that study through interaction with or observation of study participants.	If yes, proceed to 4.
primary research?		If no, use EX3 on FT – NOT
	Exclude reviews but mark systematic reviews to be checked for relevant included studies for Reviews 6	PRIMARY RESEARCH
	and 7.	&
		mark if a systematic review
	Examples of non-research documents include opinion pieces, commentaries, or legislation.	
Marker 1: Review	Review excluded but the included studies are to be checked for relevant studies for our reviews.	
4. SMOKEFREE: Does the document examine smokefree	Include studies that examine smokefree legislation or policies or a smokefree intervention(s).	If yes, proceed to 5.
legislation, smokefree	If the legislation or policy is not explicitly stated, examination of interventions where the removal of	If no, use EX4 on FT – NOT
<pre>policy(ies) or smokefree intervention(s)?</pre>	second-hand smoke or environmental tobacco smoke is an explicit aim will be included. Examples of interventions include, but are not restricted to:	EXAMINING SMOKEFREE
	<ul> <li>restrictions to eliminate smoking on hospital and other secondary care properties and estates, both indoors and outdoors, including signage and enforcement</li> <li>restrictions on staff smoking breaks</li> </ul>	
	<ul> <li>revised job descriptions to include policy enforcement by staff</li> <li>creation of smokefree 'champions'</li> </ul>	
	<ul> <li>campaign and information materials to alert staff and service users of proposed and impending policy changes</li> </ul>	
	<ul> <li>interventions that help people temporarily abstain from smoking whilst onsite.</li> </ul>	
	Exclude: activities/interventions that will not be covered	
	<ul> <li>Programmes or interventions exclusively aimed at preventing the uptake of tobacco use.</li> </ul>	

Review 6: Appendices

Criterion	Guidance notes	Decision
5. SECONDARY CARE: Was the	<ul> <li>Programmes or interventions exclusively aimed at supporting tobacco use cessation.</li> <li>Exclude studies that do not mention smokefree legislation or policies or a smokefree intervention(s). Also exclude studies conducted in smokefree contexts and settings but which do not examine smokefree implementation process and effect.</li> <li>Include studies where the smoking policy is conducted in a mental health, acute or maternity secondary</li> </ul>	If yes, proceed to 6.
study conducted in a secondary care setting or with secondary care staff, users or visitors?	<ul> <li>care settings. Also include other settings where secondary care staff undertake their work where secondhand smoke may be present.</li> <li>Secondary care is defined as a service provided by medical specialists who generally do not have first contact with patients—usually referred to by a GP—such as psychiatrist, dermatologist, etc.</li> <li>Included secondary care settings are the buildings and grounds of hospitals (including accident and emergency departments), psychiatric units, mental health units, secure hospitals, maternity units, outpatient clinics and staff residencies.</li> <li>The buildings and grounds of prison healthcare units and tertiary care services where secondary healthcare staff are employed, or secondary healthcare is provided, are settings that will be included.</li> <li>Smokefree legislation in the UK covers enclosed vehicles for paid and voluntary work, thus ambulances and hospital vehicles are also included as settings.</li> <li>Activities/interventions that will not be covered:</li> <li>Strategies and interventions for ensuring smokefree compliance in primary care settings (e.g., GP surgeries).</li> <li>Studies looking at policies that apply to public spaces more generally (e.g., national legislation banning smoking in all closed public places) - even if the public spaces might include secondary</li> </ul>	If no, use EX5 on FT – NOT SECONDARY CARE
6. EVALUATION OF EFFECTIVENESS: Does the study evaluate the effectiveness of strategy/ies or intervention/s to support compliance/implementation of smokefree legislation/policies?	health care settings.  Include evaluations of specific activities or strategies designed to support the compliance with or implementation of smokefree legislation or policies. If the legislation or policy is not explicitly stated, interventions where the removal of second-hand smoke or environmental tobacco smoke is an explicit aim will be included. Examples of interventions include, but are not restricted to:  • restrictions to eliminate smoking on hospital and other secondary care properties and estates, both indoors and outdoors, including signage and enforcement  • restrictions on staff smoking breaks  • revised job descriptions to include policy enforcement by staff  • creation of smokefree 'champions'  • campaign and information materials to alert staff and service users of proposed and impending policy changes  • interventions that help people temporarily abstain from smoking whilst onsite.  Activities/interventions that will not be covered	If yes proceed to 7  If no, use Rev 6:EX6 on FT – NOT EVALUATION OF EFFECTIVENESS. Then proceed to 8.

Criterion	Guidance notes	Decision
	Programmes or interventions exclusively aimed at preventing the uptake of tobacco use.	
	<ul> <li>Programmes or interventions exclusively aimed at supporting tobacco use cessation.</li> </ul>	
	Exclude studies that do not evaluate a strategy or intervention to support compliance or implementation	
7 DECEARCH DECICAL to the	with smokefree legislation or policy.	If you was Day CilN1 on FT
7. RESEARCH DESIGN: Is the study design a comparison	The study must be a comparison design.	If yes, use Rev 6:IN1 on FT – EFFECTIVENESS REVIEW.
(e.g., controlled trials, before-	Eligible comparison designs: guidelines (including NICE guidelines), randomised controlled trials,	Then proceed to 8.
and-after)?	controlled trials, controlled before and after studies, interrupted time series, and uncontrolled before and	Then proceed to o.
,	after studies.	If no, use Rev 6:EX7 on FT – NOT
		RESEARCH DESIGN
	Any studies without these research designs (e.g., single case studies) should be excluded at this stage.	& mark if retrospective comparison
	However retrospective comparison studies which include self-report behaviour and/or perceptions of	study
	compliance post-implementation could provide a valid measure of effectiveness and should be marked so	
Adamban 2. Datus an atting	they can be retrieved for Review 6 later if deemed necessary.	
Marker 2: Retrospective	Retrospective comparison study which includes self-report behaviour and/or perceptions of compliance post-implementation provide a less robust yet valid measure of effectiveness.	
comparison	post-implementation provide a less robust yet valia measure of effectiveness.	
	These studies should be given a marker so they can be retrieved for Review 6 later if deemed necessary	
8. COUNTRY: Was the study	Include any study that was conducted in a high income country(ies). High income countries are: Andorra,	If yes, proceed to 9
conducted in a high income	Aruba, Australia, Austria, Bahamas, The, Bahrain, Barbados, Belgium, Bermuda, Brunei Darussalam,	
country(ies)?	Canada, Cayman Islands, Channel Islands, Croatia, Curaçao, Cyprus, Czech Republic, Denmark, Equatorial	If no, use Rev7:EX8 on FT – NOT HI
	Guinea, Estonia, Faeroe Islands, Finland, France, French Polynesia, Germany, Gibraltar, Greece, Greenland,	COUNTRY
	Guam, Hong Kong SAR, China, Hungary, Iceland, Ireland, Isle of Man, Israel, Italy, Japan, Korea, Rep.,	
	Kuwait, Liechtenstein, Luxembourg, Macao SAR, China, Malta, Monaco, Netherlands, New Caledonia, New	
	Zealand, Northern Mariana Islands, Norway, Oman, Poland, Portugal, Puerto Rico, Qatar, San Marino,	
	Saudi Arabia, Singapore, Sint Maarten (Dutch part), Slovak Republic, Slovenia, Spain, St. Martin (French part), Sweden, Switzerland, Trinidad and Tobago, Turks and Caicos Islands, United Arab Emirates, United	
	Kingdom, United States, Virgin Islands (U.S.)	
	Timigatini, Oniced States, Virgin Islands (O.S.)	
	If a study was conducted in a mixture of high and non-high income countries, include the study.	
	Exclude studies conducted in countries not in this list.	
9. BARRIERS/FACILITATORS:	Include if the document includes barriers or facilitators (including knowledge, attitudes and beliefs) to	If yes, use Rev 7:IN2 on FT –
Does the document	implementing or complying with smokefree policies/legislation or smokefree interventions.	BARRIERS/FACILITATORS REVIEW.
include barriers or	The study must include qualitative and/or quantitative avidence of views and eninities and eninities.	
facilitators (including knowledge, attitudes and	The study must include qualitative and/or quantitative evidence of views and opinions – questionnaire surveys, process evaluations and qualitative studies. This includes trials (controlled and non-controlled),	If no, use Rev 7:EX9 on FT – NO
beliefs) to implementing	descriptive studies (including questionnaire surveys, and process evaluations), qualitative studies	BARRIERS/FACILITATORS

Criterion	Guidance notes	Decision
or complying with smokefree policies/legislation or smokefree interventions?	(including, but not restricted to, ethnographies, phenomenologies, and grounded theory studies), discussion papers or reports, and 'views studies' (which are written based on a multiple perspective approach with an emphasis on guidance for health professionals)  Relevant data may come from papers from process or implementation issues encountered in trials.	End of criteria.
QUERY on FT	Query for team discussion	
Marker 3	Smoking cessation interventions in acute & maternity care	
Marker 4	Smoking cessation interventions in mental health care	
Marker 5	Cost-effectiveness	
Marker 6	Useful background information	

#### **APPENDIX 6: Quality Assessment Details for Review 6 Included Studies**

#### **Checklist: quantitative correlation studies**

- 1.1 Is the source population or source area well described?
- 1.2 Is the eligible population or area representative of the source population or area?
- 1.3 Do the selected participants or areas represent the eligible population or area?
- 2.1 Selection of exposure (and comparison) group. How was selection bias minimised?
- 2.2 Was the selection of explanatory variables based on a sound theoretical basis?
- 2.3 Was the contamination acceptably low?
- 2.4 How well were likely confounding factors identified and controlled?
- 2.5 Is the setting applicable to the UK?
- 3.1 Were the outcome measures and procedures reliable?
- 3.2 Were all outcome measurements complete?
- 3.3 Were all the important outcomes assessed?
- 3.4 Was there a similar follow-up time in exposure and comparison groups?
- 3.5 Was follow-up time meaningful?
- 4.1 Was the study sufficiently powered to detect an intervention effect (if one exists)?

- 4.2 Were multiple explanatory variables considered in the analyses?
- 4.3 Were the analytical methods appropriate?
- 4.4 Was the precision of association given or calculable? Is association meaningful?
- 5.1 Are the study results internally valid (i.e. unbiased)?
- 5.2 Are the findings generalisable to the source population (i.e. externally valid)?
- ++ for that aspect, the study has been designed/conducted in such a way as to minimise the risk of bias
- the answer is not clear from the way the study is reported, or that the study may not have addressed all potential sources of bias for that aspect
- for those aspects of the study design in which significant sources of bias may persist

NR not reported

**NA** not applicable

Title	1.1	1.2	1.3	2.1	2.2	2.3	2.4	2.5	3.1	3.2	3.3	3.1	3.5	4.1	4.2	4.3	4.4	5.1	5.2
Cormac (2010)	+	++	+	NA	NA	NA	NR	++	+	++	++	NA	++	NR	NA	++	+	+	+
Daughton (1992)	-	++	-	NA	NA	NA	NR	-	-	+	+	NA	+	NR	NA	++	++	-	-
																		Demographic data not collected; no control	Source population not described; potential
																		group	selection/respondent bias
Donchin (2004)	++	+	++	NA	NA	NA	NR	+	+	NR	+	NA	+	NR	NA	++	++	+	+
																		No control group for temporal confounders	

Review 6: Appe	endic	es																	
Erwin (1991)	++	++	+	NA	NA	NA	NR	-	-	NR	+	NA	+	NR	NA	NR	NR	- Data analysis unreported	+
Etter (2008)	++	++	+	NA	NA	NA	NR	+	-	+	+	NA	+	-	NA	+	++	+ Follow-up measures taken 3-5 months post- total ban, subject selection was consistent with no significant diffs btw group demogs	+ Small sample size
Fernández (2008)	+	NA	NA	NA	NR NA	NA	NR	+	++	NA	NR	NA	NA	++	NR	++	+	+	++
Gadomski (2010)	+	++	++	NA	NR NA	NA	NR NA	+	-	++	+	NA	NA	NA	NR	++	+	+ No baseline group.	++
Haller (1996)	+	++	++	+	NA	NA	NR	-	+	NR	+	NA	++	NR	NA	++	++	+ Risk self-selection bias, unvalidated outcome measures, no control group	+
Hempel (2002)	+	++	++	NA	NR NA	NR	NR	+	++	++	+	NA	+	NA	NR	++	++	+	+
Hudzinski (1990)	+	++	-	NA	NA	NA	-	+	+	NR	+	NA	+	NR	NA	+	-	+ Same sample but may have become desensitised to questionnaire; no control group	+
Joseph (1993)	++	++	++	NR	NR	NA	-	+	-	+	+	NA	+	++	+	++	+	+	+ Did the patients decline admission in the intervention group because of the restrictive smoking policy - the study did not measure this.
Kvern (2006)	+	NA	NA	NA	NA	NA	NR	+	+	NR	+	NA	++	NR	NA	-	-	- Limited detail for decision but broad range of mostly cross-sectional measures in source settings.	+
Martinez (2008)	-	-	-	NA	+	NA	NR	+	-	NR	NA	NA	++	+	NR	+	++	+	+
Matthews (2005)	+	-	-	NA	NA	NA	NR	-	-	NR	+	NA	++	NR	NA	++	++	- Paper lacks detail on methods/analysis to answer this	- Patient source population possibly; no details to assess this for staff source population
Patten (1995)	+	++	-	NA	NA	NA	NR	+	+	NR	+	NA	++	NR	NA	++	++	+ Risk self-selection bias, unvalidated outcome measures, no control group	+ Patient chart data possibly, not staff and patient survey results
Quinn (2000)	-	NR	NR	NA	NR	NA	NR	+	-	-	-	NA	+	+	-	-	-	-	+
Rauter (1997)	+	++	NR	NA	+	NA	NA	+	+	++	NA	NA	+	-	-	-	-	+	+ Only to this specific population
Rees (2008)	++	NA	NA	NA	NA	NA	+	+	++	NR	++	NA	+	NR	NA	++	+	+ Patients' logs data, no control or random assignment.	++
Ripley-Moffitt (2010)	-	+	+	NA	-	NA	+	+	-	+	+	NA	++	NA	+	NR	-	+	+ Fairly low response rate plus the fact that

																			16% of employees were not invited to take
																			part as did not have an email address. No
																			demographics of those who took part at
																			baseline or of the source population.
Shetty (2010)	++	NA	NA	NA	NA	NA	NR	++	+	NR	++	NA	++	NR	NA	++	+	+	++
																		Used objective measures and same sample	
																		for follow-ups, no control group. Some	
																		checklist items not reported.	
Sterling (1994)	-	-	+	NA	-	NA	-	+	+	+	-	NA	+	+	-	-	+	-	+
Stillman (1990)	+	+	+	NA	+	NA	NR	+	+	++	+	NA	++	++	+	++	+	+	+
																			69% initial response rate - findings from one
																			hospital.
Velasco (1996)	+	++	NA	NA	+	NA	-	+	-	NR	NA	NA	++	+	-	+	-	-	-
Vorspan (2009)	+	+	+	NA	NA	NA	+	+	++	++	+	NA	++	NR	NA	++	++	+	+
																		No control group for temporal trends	Non-smoker day staff only
Wheeler (2007)	+	++	+	NA	NA	NA	NR	+	+	NR	+	NA	+	NR	NA	++	-	-	+
																		Limited reporting as many measures/parts	
																		to the study; self-selection bias; no control	
																		group	

#### **Checklist: quantitative intervention studies**

- 1.1 Is the source population or source area well described?
- 1.2 Is the eligible population or area representative of the source population or area?
- 1.3 Do the selected participants or areas represent the eligible population or area?
- 2.1 Allocation to intervention (or comparison). How was selection bias minimised?
- 2.2 Were interventions (and comparisons) well described and appropriate?
- 2.3 Was the allocation concealed?
- 2.4 Were participants and/or investigators blind to exposure and comparison?
- 2.5 Was the exposure to the intervention and comparison adequate?
- 2.6 Was contamination acceptably low?
- 2.7 Were other interventions similar in both groups?
- 2.8 Were all participants accounted for at study conclusion?
- 2.9 Did the setting reflect usual UK practice?
- 2.10 Did the intervention or control comparison reflect usual UK practice?
- 3.1 Were outcome measures reliable?
- 3.2 Were all outcome measurements complete?
- 3.3 Were all important outcomes assessed?
- 3.4 Were outcomes relevant?
- 3.5 Were there similar follow-up times in exposure and comparison groups?
- 3.6 Was follow-up time meaningful?
- 4.1 Were exposure and comparison groups similar at baseline? If not, were these adjusted?
- 4.2 Was Intention To Treat (ITT) analysis conducted?
- 4.3 Was the study sufficiently powered to detect an intervention effect (if one exists)?

- 4.4 Were the estimates of effect size given or calculable?
- 4.5 Were the analytical methods appropriate?
- 4.6 Was the precision of intervention effects given or calculable? Were they meaningful?
- 5.1 Are the study results internally valid (i.e. unbiased)?
- 5.2 Are the findings generalisable to the source population (i.e. externally valid)?

## ++ for that aspect, the study has been designed/conducted in such a way as to minimise the risk of bias

- the answer is not clear from the way the study is reported, or that the study may not have addressed all potential sources of bias for that aspect
- for those aspects of the study design in which significant sources of bias may persist

NR not reported

**NA** not applicable

Title	1.1	1.2	1.3	2.1	2.2	2.3	2.4	2.5	2.6	2.7	2.8	2.9	2.10	3.1	3.2	3.3	3.4	3.5	3.6	4.1	4.2	4.3	4.4	4.5	4.6	5.1	5.2
Kempf (1996)	++	++	++	++	++	+	-	+	++	-	++	+	+	++	++	NR	-	++	++	++	NA	-	-	-	+	+	-
Nagle (1996)	++	++	++	-	++	NA	+	++	NR	+	NA	+	+	++	++	NA	++	++	++	+	NA	NR	NR	+	+	+	+

## **APPENDIX 7: Evidence Tables for Review 6 Included Studies**

Charles detelle	Danislation and aution	Method of allocation to	Outcomes and methods	Deculto	Natas
Study details	Population and setting	intervention/control	of analysis	Results	Notes
Cormac (2010)	Country	Method of allocation	Primary outcomes	Primary outcomes	Limitations identified by
	England	Not applicable	Other consequence(s) - objective	Untoward incidents: significantly more	author(s)
Authors	Urban/Rural setting	Minimising of confounders not reported	Untoward incidents: self-harm (threats	violent incidents for pre-ban smokers	Identified by author(s)
Cormac et al.	Not reported	Smokefree implementation stage	or actual), verbal abuse (or aggression	in Jul 07 (198) than in Dec 06 (158)	The opportunistic nature of the
Year	Secondary Care Setting	Smokefree in place	or threats), physical aggression	(p=0.01, d.f.=1), other results were not	evaluation meant there were
2010	Mental Health	When assessed	(attempted or actual), damage to	significant for comparisons between	limits to the data that were
Aim of study	Source population	Before implementation – multiple time	property. Episodes of seclusion due to:	pre-ban smokers or non-smokers or all	available for evaluation. Data
To evaluate the impact of a	Patients	points	threatening behaviour, attacks on	patients for either time period	were available only for four
total smoking ban in	Source population demographics	Dec 06, Mar 07	staff, attacks on fellow patients. Data	comparison.	time periods. The statistically
buildings and grounds in a	Smoking status	After implementation – multiple time points	from hospital risk department,	Episodes of seclusion: no significant	significant result for the
high secure psychiatric	72.8% patients resident in the	Apr 07, Jul 07	validation not reported.	results for comparisons of numbers of	comparison of Dec 06 and Jul
hospital.	hospital for the full evaluation	Where	Changes in psychotropic medication:	seclusions between pre-ban smokers	07 incidents may be an artefact
Study design	period were smokers before the ban	Mental Health	average daily dose of 4 classes of	or non-smokers or all patients for	of a potentially seasonal drop
Before-and-after study	Recruitment	Smokefree coverage	psychotropic medication: regular	either time period comparison.	in incidents in the period before
(with different sample after	Not applicable	Smokefree building(s)	antipsychotics, regular	Changes in psychotropic medication: a	Christmas. Cannot say whether
intervention)	Population selection criteria	Smokefree grounds	benzodiazepines, PRN antipsychotics,	significant decline in mean dose of	any patients were transferred
No control group. Pre- and	Inclusion criteria not applicable	Supporting strategies/ interventions	PRN benzodiazepines.	regular antipsychotic medication in	or discharged during the study
post-ban responses not	Exclusion criteria not applicable	Cessation support	Number of patients receiving NRT	smokers from Mar 07 (M=64.1, SD	period for reasons connected
linked but most sample the	% participation not reported	Pharmacotherapies/NRT	Follow-up periods	39.4) to Apr 07 (M=61.2, SD 37.4)	with the smoking ban.
same (n=298 patients for	Potential sources of bias	Staff training	Follow-up period(s)	(t(165)=2.27, p=0.025) (95% CI 0.37-	Limitations identified by
study duration)	Selection bias possible for the	Other	8 months	5.42). Other results were not	review team
Quality score	staff/patient survey - most	Information provision (without further	Method of analysis	significant for comparisons of mean	Evidence gaps/future research
+	motivated to complete the survey,	detail)	Method(s) of analysis	dose of medication between pre-ban	recommendations
External validity score	however the patient incidents,	Surrender of smoking materials (in-patients)	Untoward incidents: chi-square test	smokers or non-smokers for either	Future research
+	medication and NRT data should be	On the weekend of policy introduction, all	comparing Mar 07 and Apr 07, Dec 06	time period comparison.	recommendations
	representative	wards were fully staffed and additional	and Jul 07, for both pre-ban smokers	Number of patients receiving NRT: 149	A long-term evaluation of the
	Setting	activities were provided as a distraction.	and non-smokers. Changes in	patients commenced pre-ban (Dec 06-	health benefits of smoke-free
	A high secure, long-stay psychiatric	Sample size	psychotropic medicine: t-test	Mar 07), an additional 18 patients	environments to patients in
	hospital for patients with complex	Not applicable	comparing Mar 07 with Apr 07 and	commenced post-ban.	long-stay NHS facilities.
	mental health disorders who are a	Baseline comparison	Dec 06 with Jul 07.	Attrition details	Source of funding
	grave and immediate danger to the	Not applicable		Not applicable	Not reported
	public or themselves (the majority	Study sufficiently powered?			
	have committed	Not reported			
	serious offences).				

Ctddataila	Demulation and setting	Method of allocation to	Outcomes and methods	Desults	Notes
Study details	Population and setting	intervention/control	of analysis	Results	Notes
Daughton (1992)	Country	Method of allocation	Primary outcomes	Primary outcomes	Limitations identified by
	USA	Investigator did not assign exposure	Other consequence(s) - subjective	Relevant results - other	author(s)
Authors	Nebraska	Minimising of confounders not reported	Survey 1: Effect on smoking cessation;	Effect on smoking cessation: Five	Identified by author(s)
Daughton et al.	Urban/Rural setting	Smokefree implementation stage	Effect on cigarette consumption	months after implementation of a	Results may have been
Year	Not reported	Smokefree in place	(unclear if asked to recall pre-ban	total indoor ban on smoking, 39% of	influenced by limitations of
1992	Secondary Care Setting	No implementation date reported	consumption); Reported decreased	the surveyed staff smokers (n=79) self-	study design (e.g. anonymous
Aim of study	Not Mental Health (Acute and/or	When assessed	work productivity; Changed eating	reported trying to quit: 22 enrolled in	initial survey hindered long-
To examine the early and	Maternity)	After implementation – multiple time points	locations to smoke (all self-reported)	a stop-smoking program and 57 used	term follow-up assessment;
long-term influence of a	Source population	Post-ban Survey 1 (1 year after policy	Survey 2: Effect on smoking cessation	a non-program approach. Of those	incomplete/ unreturned
total indoor smoking ban on	Staff	announced, 5 months after	(self-reported)	enrolled in a smoking program, 32%	questionnaires may have
institutional smoking	Hospital employees	implementation); Post-ban Survey 2 (2 years	Follow-up periods	(n=7) reported abstinence ≥6 months	introduced a selection bias;
cessation rates, as well as	Source population demographics	after policy announced, 17 months after	Follow-up period(s)	and of those using a non-program	smoking level subgroups may
on smoker behaviour and	None reported	implementation)	1 year	approach, 16% (n=9) reported being	have been over- or under-
comfort in a hospital	Recruitment	Where	Method of analysis	smokefree ≥3 months. Comparison	represented.
setting.	Recruitment method	Not Mental Health	Method(s) of analysis	with pre-implementation annual quit	Limitations identified by
Study design	Survey 1: Hospital departments	Smokefree coverage	Fisher's exact test was used to analyse	rates: Of the 284 ex-smokers sampled,	review team
Before-and-after study	circulated a 1-page questionnaire	Smokefree building(s)	categorical data and Student's t test	7% (n=20) had stopped smoking	Demographic data not
(with same sample after	generally accompanied by a letter of	A "total indoor smoking ban"	for continuous data. Comparison	during the previous pre-ban year, a	collected; no control group
intervention)	support from a department	Supporting strategies/ interventions	values are expressed as means ±	percentage only slightly lower than	Evidence gaps/future research
Post-sample is a sub-sample	representative. Isolated employees	Implementation committee	standard error of the mean.	the 8% quit rate (16 of 203) achieved	recommendations
of the pre-sample	who indicated they had not received	32-member Smoke-Free Campus Task Force		during the ban year (NS, two-tailed	None reported
Quality score	a department questionnaire were	Staff letters/payslip notes		Fisher's exact test).	Source of funding
-	provided with one. Survey 2: the	Employee bulletins and newsletters			Not reported
External validity score	first survey, although anonymous,	Cessation support		Seventeen months after	
-	had space for contact details if	Hospital-promoted cessation programs, and		implementation of a total indoor ban	
	willing to be re-contacted.	offer to subsidise costs of locally available		on smoking at the hospital, and 2	
	Population selection criteria	cessation programs.		years after the policy was announced,	
	Inclusion criteria	Other		41% staff smokers (n=36) self-reported	
	Survey 1 – all employees (those	In-house media campaign		trying to quit during the second year	
	working in departments and	Sample size		of the ban. Two years after the policy	
	isolated employees); Survey 2 –	Total sample		was announced, 8% staff smokers	
	smokers who participated in Survey	Survey 1: n=1070		(n=7) were reportedly smoke-free for	
	1 who had provided contact details.	Sample characteristics: n=589 non-smokers,		≥3 months (a similar rate to both pre-	
	Exclusion criteria	n=284 ex-smokers (self-report abstinent for		ban and ban-year institutional quit	
	Survey 1: Pipe and cigar smokers	>5 months prior to ban announcement),		rates).	
	(n=7), individuals in process of	n=16 ban-year quitters (self-report			
	quitting (<5 months abstinence).	abstinent for ≥3 months), n=181 smokers		Effect on mean cigarette consumption:	
	Survey 2: those no longer employed	(n=55 light smokers <10 cigs/day, n=110		Five months after implementation, a	
	by hospital (n=11)	moderate smokers 10-29 cigs/day, n=22		total indoor ban on smoking was	

Review 6: Appendices

Study details	Population and setting	Method of allocation to	Outcomes and methods	Results	Notes
otuuy uetalis	ropulation and setting	intervention/control	of analysis		
	% participation agreement	heavy smokers ≥30 cigs/day). Occupations		associated with a significant decrease	
	"approximately one-third" Survey 1;	(of those who identified themselves)		in mean cigarette consumption during	
	47% Survey 2	included: physicians, nurses, cafeteria		work hours by staff, from 7.3	
	Potential sources of bias	workers, painters, mail room clerks,		cigarettes (SD=0.45) to 4.2 cigarettes	
	Self-selection response to survey;	laboratory technicians, administrators,		(SD=0.26), p<0.0001; during workdays,	
	low participation ("approx. a third");	secretaries, researchers and environmental		from 15.6 cigarettes (SD=0.83) to 12.7	
	follow-up relies on first survey	service workers.		cigarettes (SD=0.69), p<0.001; and	
	respondents providing contact	Survey 2: n=88		during non-workdays, from 19.6	
	details (preventing anonymity); no	Baseline comparison		cigarettes (SD=0.92) to 18.6 cigarettes	
	demographics for non-responders	Not applicable		(SD= 0.89), p<0.01.	
	Setting	Study sufficiently powered?		Sub-group differences: The significant	
	"In a hospital setting"	Not reported		decrease in mean cigarette	
				consumption 5 months after the ban	
				implementation mostly occurred	
				amongst staff self-reported as	
				moderate to heavy smokers (≥10	
				cigs/day) who reduced from 21.1	
				(SD=0.93) to 14.7 (SD=0.80) cigarettes,	
				p<0.001. Light smokers (<10 cigs/day)	
				day) showed only a slight decrease in	
				mean daily cigarette consumption	
				from 4.8 (SD=0.39) to 4.4 (SD=0.44)	
				cigarettes, p<0.05.	
				Reported decreased productivity: Sub	
				group differences: Five months after	
				implementation of a total indoor ban	
				on smoking, more staff heavy smokers	
				(≥30 cigs/day) (46%) than moderate	
				(10-29 cigs/day) (30%) or light	
				smokers (<10 cigs/day) (4%) reported	
				that the smoking ban had a negative	
				effect on their work productivity	
				(p<0.001). The authors note this was	
				"apparently because of their need to	
				leave the work area in order to smoke"	
				[p.674].	
				[[.074].	
				Changed eating locations to smoke:	
				Changed eating locations to smoke:	

Review 6: Appendices

Ct., d., dataila	Danulation and satting	Method of allocation to Outcomes and methods	Desults	Natas	
Study details	Population and setting	intervention/control	of analysis	Results	Notes
				Five months after implementation of a total indoor ban on smoking, 42% smoker staff respondents reported that the smoke-free policy affected where they ate their workday meals (n=75), eating at least one meal a week away from the hospital in order	
				to smoke. Sub-group differences: Staff who self-reported as heavy smokers (≥30 cigs/day) were more likely to report that the smoke-free policy affected where they ate their workday	
				meals: 73% heavy smokers compared with 44% moderate smokers (10-29 cigs/day) and 26% light smokers (<10 cigs/day)(p=0.0008).  Attrition details  Not applicable	
Donchin (2004)	Country	Method of allocation	Primary outcomes	Primary outcomes	Limitations identified by
	Israel	Investigator did not assign exposure	Compliance - subjective	Relevant results - compliance	author(s)
Authors	Urban/Rural setting	Minimising of confounders not reported	Observed smoking in unauthorized	Observed smoking in unauthorized	None identified by author(s)
Donchin & Baras	Urban	Smokefree implementation stage	areas ("How often do you see people	areas: A significant reduction in	Limitations identified by
Year	City	Smokefree in place	[employees, patients or visitors]	observed smoking (by employees,	review team
2004	Secondary Care Setting	Implemented 1 Nov '00	smoking at work in places where	patients, or visitors) in unauthorized	no control group for temporal
Aim of study	Not Mental Health (Acute and/or	When assessed	smoking is banned?"); Locations of	areas was reported by staff in the	confounders
A process and outcome	Maternity)	Before implementation – single time point	observed unauthorized smoking (post-	hospital building after policy	Evidence gaps/future research
evaluation of policy	Source population	3 months pre-policy	policy only); Smoking habits at work	implementation: frequently observe	recommendations
implementation using two	Staff	After implementation – single time point	(staff smokers)	smoking in unauthorized places	Evidence gaps
successive random-sample	Hospital's general employee	6-9 months post-policy	Other consequence(s) - subjective	(63.2% pre- vs. 41.4% post-, p value	Collecting specific data as to
surveys among hospital	population on payroll July 2000	Where	Mean cigarettes smoked (staff	not given), occasionally observe	whom the covert smokers
employees (before the	(n=3670)	Not Mental Health	smokers, self-reported) in total and	smoking in unauthorized places	might be (hospital staff, or
introduction and 6 months	Source population demographics	Smokefree coverage	during work hours only)	(22.6% pre- vs. 16.3% post-, p value	patients and visitors to the
after) assessing attitudes	Occupation	Smokefree building(s)	Other consequence(s) - objective	not given), never observe smoking in	hospital) and how common the
toward the policy, short-	Doctors and dentists 18.0%, nurses	Supporting strategies/ interventions	Readiness to quit (staff smokers,	unauthorized places (14.2% pre- vs.	practice really is would be
term impact on smoking in	30.3%, administrators and clerks	Implementation committee	based on Prochaska's stages of	42.3% post-, p<0.001).	helpful to tailor-make further
unauthorized areas in the	16.9%, technicians 22.8%, unskilled	Cessation support	change model)		interventions aimed at
hospital, and changes in	workers 12.0%	Employees	Follow-up periods	Observed smoking in unauthorized	eliminating smoking in the
employee smoking	Age	Other	Follow-up period(s)	areas, sub-group differences: smokers	hospital.
behaviour.	<35 years 24.5%, 35– 44 years	Smoking shelters ("booths") erected outside	9-12 months	and non-smokers responded similarly	Source of funding

Review 6: Appendices

Ctudu dotoilo	Denulation and satting	Method of allocation to	Outcomes and methods	Doculto	Notes
Study details	Population and setting	intervention/control	of analysis	Results	Notes
Study design	27.8%, 45–54 years 29.4%, 55+ years 18.3%	the hospital building; sale of tobacco	Method of analysis	in the pre-policy survey. However,	Not reported
Before-and-after study	,	products banned on site; Information	Method(s) of analysis	smokers were less likely to report	
(with different sample after	Sex Males 36.5%	campaign (2 months pre-policy) and press	36 employees participated in both	observation of smoking in	
intervention)		conference launch; Fines for violations	surveys. Their data were included in	unauthorized places than non-smokers	
Quality score	Education	authorised	the pre-policy survey findings only.	post-policy (p=0.03). Both smoker and	
Tytomal validity seems	No data available	Sample size	Univariate comparisons between pre-	non-smoker reporting in the post-	
External validity score	Recruitment	Total sample	and post-policy responses between the	policy survey was associated with	
+	Recruitment method	n=368 staff (pre-policy), n=364 (post-policy)	two surveys or between 'smoker' and	education (p=0.03 and p=0.0001,	
	Simple random sampling method		'non-smoker' responses within each	respectively), the reporting of	
	was used: pre-policy survey based	Sample characteristics (pre- and post-	survey were made using Fisher's Exact	frequently observed smoking in	
	on a sample of 11% of 3,670	policy):	test for dichotomies and chi-square	unauthorized areas increased with the	
	hospital workers; the post-policy	Doctors and dentists 17.1% (pre-) 13.5%	tests for categorical variables with	number of years of education. No	
	survey drew a 12% sample of 3,705	(post-), nurses 27.4% 31.9%, administrators	more than two categories. Wherever a	significant association was found for	
	workers employed at that time to	and clerks 14.9% 17.0%,technicians 28.0%	table contained a cell with an	gender, age or occupation.	
	allow for the exclusion of workers	26.6%, unskilled workers 12.5% 11.0%; <35	expected frequency <5, the P value		
	who already participated in the first	years 23.1% (pre-) 22.5% (post-), 35– 44	reported is exact and not asymptotic.	Locations of observed unauthorized	
	survey. Surveys conducted by	years 26.9% 28.3%, 45– 54 years 29.3%	Logistic regression was the main tool	smoking (post-policy only): 31% in	
	hospital's occupational health unit	27.7%, 55+ years 20.7% 21.4%; Males 36.1%	used for multivariate analysis.	public domain areas (corridors,	
	and school of public health.	(pre-) 30.2% (post-); 0-12 years of education		balconies, staircases), 10.5% in several	
	Interviewers sought out every	23.2% (pre-) 25.4% (post-), 13-15 years of		sites, 7.7% in the workstation, and	
	worker entering each sample	education 23.5% 18.5%, 16+ years of		4.6% in covert areas (closed rooms,	
	survey, presenting them with the	education 53.3% 56.1%. Smoking status:		toilets).	
	questionnaire that was completed	current smokers 19% (pre-) 19.5% (post-),			
	immediately and returned directly	past smokers 12.5% 19.5%.		Smoking habits at work (staff	
	to interviewers. Confidentiality was	Baseline comparison		smokers): A significant increase in	
	promised though the questionnaires	Not applicable		staff smokers reporting they always	
	were not anonymous.	Study sufficiently powered?		usually leave their workstation to	
	Population selection criteria	Not reported		smoke post-policy (62.1%) compared	
	Inclusion criteria			with pre-policy (16.9%) (p<0.0001).	
	All salaried employees on the				
	payroll in July 2000 (pre-policy			Smoking habits at work (staff	
	sample) and April 2001 (post-policy			smokers), sub-group differences: post-	
	sample) were eligible			policy self-reported compliance	
	Exclusion criteria not reported			(leaving workstation to smoke) of	
	% participation agreement			smokers with the new regulations was	
	90.4% (pre-policy), 92.8% (post-			associated with occupation: clerical	
	policy)			staff (85.7%), nurses (76.5%) and	
	Potential sources of bias			doctors (66.7%) were most likely to	
	Authors state pre- and post-			comply while technicians (40.0%) and	

Review 6: Appendices

Study details	Donulation and setting		Outcomes and methods of analysis	Results	Notes
Study details	Population and setting				
	samples are representative of			unskilled workers (e.g. cleaners,	
	eligible population; comparable			47.1%)) were least likely to do so	
	demogs in Table 1 (no stats			(p=0.04). No significant association	
	analysis)			was found for gender or years of	
	Setting			education.	
	A 959-bed university hospital in			Relevant results - other	
	Jerusalem, employing over 3,700			Mean cigarettes smoked (staff	
	salaried workers and			smokers): No appreciable change in	
	accommodating 42,580 inpatients			the number of cigarettes smoked (in	
	and 201,185 outpatient visits			total or during work hours only) pre-	
	(2001).			and post-policy implementation.	
				(Mean total cigarettes per day 13.6	
				(SD=10.4) (pre-), 12.9 (SD=10.4) (post-	
				); mean cigarettes smoked during	
				work hours 5.38 (SD=4.7) (pre-) 4.9	
				(SD=4.7) (post-).)	
				Readiness to quit (based on	
				Prochaska's stages of change model)	
				(staff smokers): The majority of staff	
				smokers, in both surveys, were	
				classified in the pre-contemplation	
				stage (49.2% pre- and 57.4% post-	
				policy); few were classified in the	
				preparatory stage (12.7% pre- and	
				8.2% post-policy). The distribution by	
				stages of change was not associated	
				with age, gender, education or	
				occupation, or with degree of	
				compliance to the new policy.	
				Attrition details	
				Not applicable	
Erwin (1991)	Country	Method of allocation	Primary outcomes	Primary outcomes	Limitations identified by
	USA	Investigator did not assign exposure	Compliance - subjective	Relevant results - compliance	author(s)
Authors	Illinois	Minimising of confounders not reported	Psychiatric patients' compliance (rate	Psychiatric patients' compliance:	None identified by author(s)
Erwin & Biordi	Urban/Rural setting	Smokefree implementation stage	of requests to patients to terminate	Patient compliance with the	Identified by review team
Year	Urban	Smokefree in place	smoking a lit cigarette, rate of	smokefree policy, as reported by	No description of analysis or
1991	Secondary Care Setting	Implemented 1 Mar '90 (announced 2	requests to family to desist	nursing staff, was higher 1 week after	significance values
Aim of study	Mental Health	months earlier)	'smuggling' cigarettes to patients);	implementation than it was 3 weeks	Limitations identified by

Ctddataila	Demulation and setting	Method of allocation to	Outcomes and methods	Desults	Notes
Study details	Population and setting	intervention/control	of analysis	Kesuits	Notes
This study presents the reactions of nursing staff members on two VA inpatient psychiatric wards who experienced the transition to smoke-free status.  Study design Before-and-after study (with same sample after intervention) Quality score - External validity score +	Source population Staff Nursing staff Source population demographics Occupation Ward A: 12 registered nurses, 2 licensed practical nurses, 2 nurses aides Ward B: 7 registered nurses, 3 licensed practical nurses, 3 nurses aides Recruitment Recruitment method Memos and reminders sent by head nurses to nursing staff to collect questionnaire from a confidential site. Population selection criteria Inclusion criteria		of analysis  Staff's rating of their own overall individual effectiveness (use of strategies) to help patients comply with smokefree (all self-report measures) Other consequence(s) - subjective Nursing staff's involvement in nursing interventions post-implementation that addressed patient's urge to smoke (all self-report measures): offered medications as needed (p.r.n. medications), encouraged room "time outs" to decrease stimulation, intervened verbally or physically to prevent a patient who demanded to smoke from harming self or others, encouraged patients to participate in smoking cessation groups.	Results  Iater: 30% nursing staff on Ward A and 20% on Ward B requested patients to terminate smoking a lit cigarette 1 week post-implementation; these rates rose to 63% and 40% respectively 4 weeks post-implementation. (No p values calculated) After smokefree implementation, there was a decline in nursing staff reporting that they had discouraged family or significant others from "smuggling" cigarettes to patients, from 40% and 75% (Wards A and B) 1 week post-implementation to 20% and 60% 4 weeks post-implementation. (No p values calculated)  Staff's rating of their own overall	review team Data analysis unreported Evidence gaps/future research recommendations Evidence gaps Few articles document the effects of establishing smokefree psychiatric units (1991) Source of funding Not reported
	Inclusion criteria All nursing staff members on the two acute psychiatric wards Exclusion criteria not reported % participation agreement 100% (Pre-ban ward A), 100% (Pre- ban ward B), 63% (1 week post-ban ward A), 50% (1 week post-ban ward B), 100% (4 weeks post-ban ward A), 77% (4 weeks post-ban ward B) Potential sources of bias 100% before; 50-63% 1wk after; 77- 100% 4wk after; self-selection, small convenience sample Setting A VA (US Dept. of Veterans Affairs) hospital in an urban centre in Illinois. Two 21-bed acute care psychiatric wards for veterans with diagnose including schizophrenia,	Other Interventions by nursing staff that address patients with the urge to smoke on the psychiatric ward (e.g. encouraging activities that foster energy replenishment/use; promoting physical benefits of not smoking and preventing harm; individualising care (p.r.n. medications, time outs); involving significant others in care).  Sample size Total sample n=29 Sample characteristics: 66% (n=19) registered nurses, 17% (n=5) licensed practical nurses, 17% (n=5) nurses aides Baseline comparison Not applicable Study sufficiently powered? Not reported	Follow-up periods Follow-up period(s) <3 months (date of baseline survey not stated) Method of analysis Not reported	Staff's rating of their own overall individual effectiveness (use of strategies) to help patients comply with smokefree: One week postimplementation, nursing staff ratings of their own overall individual effectiveness (use of strategies, regardless of the number and type) to help patients comply with smokefree on the wards by addressing their urge to smoke were 80% and 70% (Wards A and B) 'mildly' or 'moderately effective'; and 75% and 90% 'mildly' or 'moderately effective' 4 weeks postimplementation. (Data for 'not effective' or 'very effective' not reported). (No p values calculated) Relevant results - other After smokefree implementation, there was a decline in nursing staff reporting that they had offered	

Study details	Population and setting	Method of allocation to intervention/control	Outcomes and methods	Results	Notes
Study details			of analysis		
	depression and post-traumatic			medications as needed (p.r.n.	
	stress disorder			medications), from 60% and 75%	
				(Wards A and B) 1 week post-	
				implementation to 40% and 40% 4	
				weeks post-implementation. (No p	
				values calculated)	
				After smokefree implementation,	
				there was little change in nursing staff	
				reporting that they had encouraged	
				room "time outs" to decrease	
				stimulation, from 40% and 88%	
				(Wards A and B) 1 week post-	
				implementation to 60% and 70% 4	
				weeks post-implementation. (No p	
				values calculated)	
				After smokefree implementation,	
				there was a decline in nursing staff	
				reporting that they intervened verbally	
				or physically to prevent a patient who	
				demanded to smoke from harming self	
				or others, from 20% and 37% (Wards A	
				and B) 1 week post-implementation to	
				20% and 10% 4 weeks post-	
				implementation. (No p values	
				calculated)	
				After smokefree implementation,	
				there was a decline in nursing staff	
				reporting that they had encouraged	
				patients to participate in smoking	
				cessation groups from 80% and 100%	
				(Wards A and B) 1 week post-	
				implementation to 60% and 50% 4	
				weeks post-implementation. (No p	
				values calculated)	
				Attrition details	
				Not applicable	

Ctddataila	Denulation and satting	Method of allocation to	Outcomes and methods	Dogulto	Notes
Study details	Population and setting	intervention/control	of analysis	Results	Notes
Etter (2008)	Country	Method of allocation	Primary outcomes	Primary outcomes	Limitations identified by
	Switzerland	Not applicable	Compliance - subjective	Relevant results - compliance	author(s)
Authors	Urban/Rural setting	Smokefree implementation stage	Perceived exposure to ETS among non-	Perceived exposure to ETS among non-	Identified by author(s)
Etter, Khan & Etter	Not reported	Smokefree in place	smokers (patients and staff) in unit	smokers (patients and staff) in unit	Self-reports are subject to
Year	Secondary Care Setting	Implemented in Jan 06	(bedrooms, dining rooms, corridors);	(bedrooms, dining rooms, corridors):	social desirability bias.
2008	Mental Health	When assessed	Annoyance from ETS among non-	Between 2003 (no ban) and 2006	Independent sample t-tests are
Aim of study	Source population	Before implementation – multiple time	smokers (patients and staff) in unit	(total ban), there was a non-	too conservative and may
To compare the	Patients	points	(bedrooms, dining rooms, corridors)	significant increase in the percentage	underestimate the statistical
acceptability and efficacy of	Staff	Oct 03 (pre ban), Apr 04 (2 months post-	Other consequence(s) - subjective	of non-smokers patients reporting that	significance (as many of the
a partial smoking ban and	Specific Ward(s)/Department(s)	partial ban), Dec 05 (20 months post-partial	Smoking behaviour of patients who	they were 'never' exposed to ETS in	same staff took part in several
total ban in an in-patient	Source population demographics	ban/pre-total ban)	smoke (Mean cigarettes per day, now;	their unit in bedrooms (69.2% to	surveys). The 2006 survey was
psychiatric hospital	Health status	After implementation – single time point	Mean cigarettes per day, before	88.5%, p=0.058), in dining rooms	conducted 3 months after
Study design	Patients: had mainly psychotic	Mar-May 06 (3-5 months post-total ban)	admission; Smoke more/less/same	(30.8% to 73.1%, p=0.09) and in	implementation and may not
Before-and-after study	disorders, depression and	Where	since admission); Smoking cessation of	corridors (23.1% to 65.4%, p=0.029).	reflect long-term acceptability
(with different sample after	personality disorders.	Mental Health	patients who smoke; Provision of	Between 2003 (no ban) and 2006	and impact. The sample size
intervention)	Age	Smokefree coverage	smoking cessation interventions (by	(total ban), there was a non-	was relatively small, which
(The staff sample consisted	Adults	Smokefree building(s)	staff) (measured in 2005 and 2006	significant increase in the percentage	increases the risk of type II
of largely the same people	Recruitment	Patients (except those in locked rooms) and	only)	of non-smokers staff reporting that	error. Without a control group,
who answered successive	Recruitment method	staff were allowed to leave the unit to	Follow-up periods	they were 'never' exposed to ETS in	naturally occurring time trends
surveys, although results	A physician, nurse or psychologist	smoke outside	Follow-up period(s)	their unit in bedrooms (16.7% to	could not be distinguished.
not linked)	distributed self-report	Supporting strategies/ interventions	29-31 months	31.0%, p=0.041), in dining rooms	Limitations identified by
Quality score	questionnaires to patients and staff	Posters/signage	Method of analysis	(26.2% to 71.4%, p=0.004) and in	review team
+	after explaining the study and	Cessation support	Method(s) of analysis	corridors (9.5% to 38.1%, p=0.006).	Follow-up measures taken 3-5
External validity score	obtaining written informed consent.	Pharmacotherapies/NRT	Chi-square tests and odds ratios to	After the 2006 total ban, 31% of non-	months post-total ban, subject
+	Patients answered the survey as	NRT free for patients, not for staff.	compare proportions, and	smokers (staff and patients) reported	selection was consistent with
	soon as their condition allowed	Closure of smoking rooms	independent-sample t tests to	that they were 'often' or 'sometimes'	no significant diffs btw group
	(about 1 week after admission for	Staff training	compare means.	exposed to ETS in their unit in	demographics
	most). The distributing staff	Sample size		bedrooms, 12.0% were 'often' exposed	Evidence gaps/future research
	completed the questionnaires with	Total sample		to ETS in corridors (no p values given)	recommendations
	patients who were unable to answer	2003 (no ban) n=106 (n=49 patients, n=57		and none reported that they were	Evidence gaps
	by themselves.	staff), 2006 (total ban) n=134 (n=77		'often' exposed to ETS in dining rooms	"The acceptability and impact
	Population selection criteria	patients, n=57 staff)		and offices. Non-smoker staff reported	of total smoking bans in
	Inclusion criteria	Sample characteristics: Patients 2003 (no		more exposure to ETS than patients	psychiatry hospitals is
	All patients and staff present at the	ban) 91.8% Ever smoked 100+ cigarettes,		across all surveys.	incompletely documented, in
	time of data collection	Daily smokers 73.5%, Occasional (non-daily)			particular in Europe."
	Exclusion criteria not reported	smokers 6.1%, Former smokers 12.2%,		Annoyance from ETS among non-	Source of funding
	% participation agreement	Never smokers 8.2%; mean age 39.9 years;		smokers (patients and staff) in unit	Other
	Patients: 86.0% (2003 no ban),	59.2% men. Patients 2006 (total ban) 81.6%		(bedrooms, dining rooms, corridors):	
	67.5% (2006 total ban); Staff: 100%	Ever smoked 100+ cigarettes, Daily smokers		Between 2003 (no ban) and 2006	

Review 6: Appendices

Study details	Donulation and satting	Method of allocation to	Outcomes and methods	Results	Notes
Study details	Population and setting	intervention/control	of analysis		
	(2003 no ban), 91.9% (2006 total	65.8%, Occasional (non-daily) smokers 2.6%,		(total ban), there was a non-	
	ban)	Former smokers 15.8%, Never smokers		significant increase in the percentage	
	Potential sources of bias	15.8%; mean age 41.0 years; 60.0% men.		of non-smokers patients reporting that	
	staff 92-100% participation ('03,			they were 'absolutely not' annoyed by	
	'06), patients 86-68%. No data on	Staff 2003 (no ban) 64.9% Ever smoked		ETS in their unit in bedrooms (61.5% to	
	non-responders. Small sample size.	100+ cigarettes, Daily smokers 26.3%,		76.9%, p=0.108), in dining rooms	
	Setting	Occasional (non-daily) smokers 7.0%,		(38.5% to 80.8%, p=0.007) and in	
	Two in-patient, adult units of the	Former smokers 22.8%, Never smokers		corridors (38.5% to 69.2%, p=0.162).	
	Psychiatry Department of the	43.9%; mean age 38.8 years; 35.1% men.		Between 2003 (no ban) and 2006	
	Geneva University Hospitals: an	Staff 2006 (total ban) 57.9% Ever smoked		(total ban), there was a significant	
	admission and short-stay unit (16	100+ cigarettes, Daily smokers 26.3%,		increase in the percentage of non-	
	beds, mean duration of stays=17	Occasional (non-daily) smokers 7.0%,		smokers staff reporting that they were	
	days, median=7 days) and a	Former smokers 22.8%, Never smokers		'absolutely not' annoyed by ETS in	
	medium-stay unit (16 beds, mean	43.9%; mean age 40.7 years; 37.5% men.		their unit in dining rooms (31.0% to	
	duration of stays=37 days,	Baseline comparison		81.00%, p<0.001) and a non-	
	median=15 days). Patients had	Not applicable		significant increase in bedrooms	
	mainly psychotic disorders,	Study sufficiently powered?		(23.8% to 45.2%, p=0.095), and in	
	depression and personality	-		corridors (23.8% to 52.4%, p=0.023).	
	disorders.	Authors note that the sample size was		After the 2006 total ban, 15.8% of	
		relatively small, which increases the risk of		non-smokers (staff and patients)	
		type II error.		reported that they were 'a lot' or	
				'somewhat' annoyed by ETS in their	
				unit in bedrooms, 13.6% in corridors	
				and 1.8% in dining rooms (no p values	
				given). Non-smoker staff reported	
				more annoyance from ETS than	
				patients across all surveys.	
				Relevant results - other	
				Smoking behaviour of patients who	
				smoke: There was no significant	
				change in the cigarette consumption	
				in the clinic of patients who smoked	
				between 2003 (pre-ban) and 2006	
				(total ban) (24.1 to 23.7 mean	
				cigarettes per day now (p=0.81) and	
				24.3 to 29.4 mean cigarettes per day	
				before admission (p=0.17)). There was	
				no significant change in smoking	
				prevalence since admission in the clinic	

Review 6: Appendices

Study details	Population and setting	Method of allocation to	Outcomes and methods	Results	Notes
•		intervention/control	of analysis		
				of patients who smoked between 2003	
				(pre-ban) and 2006 (total ban). In	
				2003, 42.2% patients who smoked	
				reported smoking more in the clinic	
				than before admission and in 2006	
				39.6% reported smoking more in the	
				clinic than before admission (no p	
				values given).	
				Smoking cessation of patients who	
				smoke: Between 2003 (no ban) and	
				2006 (total ban) there was a	
				significant increase in the patients	
				who smoked reporting that during	
				their current stay a physician or nurse	
				provided medication (like a patch,	
				gum or Zyban) to quit smoking (5.1%	
				to 52.2%, p<0.001) and non-significant	
				increase in those reporting staff	
				advised them to quit smoking (15.4%	
				to 42.6%, p=0.006) and staff helped	
				them to quit smoking (2.6% to 19.6%,	
				p=0.015).	
				Provision of smoking cessation	
				interventions (by staff): Staff reported	
				that the proportion of patients to	
				whom help was provided to quit	
				smoking increased from 26.9% in 2005	
				(post-partial ban) to 58.2% in 2006	
				(full ban) (p=0.007, OR 3.8, 95% CI	
				(1.6-9.3)). Staff reported that the	
				proportion of patients to whom NRT	
				was provided significantly increased	
				from 42.3% in 2005 (post-partial ban)	
				to 74.5% in 2006 (full ban) (p<0.001,	
				OR 4.0, 95% CI (1.6-9.9)).	
				Attrition details	
				Not applicable	

Fernández (2008)   Country   Method of allocation   Not applicable   Country   Spain   Urban/Rural setting	Study dotails	Donulation and setting	Method of allocation to	Outcomes and methods	Results	Notes
Authors  Under Neural Setting Not applicable Not applicable Secondary Care Setting Not reported Source population Very non on the premises Source population demographics Assertant-hand smoke sepostate by means of airbone incidine Recruitment Recruitment Recruitment Recruitment Recruitment Recruitment Recruitment Recruitment Reprimentation All hospitals who had actively Source population demographics Not applicable Population selection criteria not applicable Refer in place All hospitals who had actively Spaint before and offer or comentrations in public hospitals of Catalonia Spaint before and offer or comentrations in public hospitals of Catalonia Spaint before and offer or comentrations in public hospitals of Catalonia Spaint before and offer or comentrations in public hospitals of Catalonia Spaint before and offer or comentrations in public hospitals of Catalonia Spaint before and offer or comentrations in public hospitals of Catalonia Spaint before and offer or comentrations in public hospitals of Catalonia Spaint before and offer or comentrations in public hospitals of Catalonia Spaint before and offer or comentrations in public hospitals of Catalonia Spaint before and offer or comentration in the publicable Report and offer Population selection criteria Discussion criteria not applicable Referred and offer or measurement of air vapour phose incicitine Population selection criteria Localision criteria not applicable Not applicable Not applicable Setting  1 or Population selection interior Consideration or structure Not applicable Not applicable Setting  1 or Population selection interior Consideration or structure Not applicable Not appli	Study details	Population and Setting	intervention/control	of analysis	Results	Notes
Authors   Fernindez et al.   Verair (straing)   V	Fernández (2008)	Country	Method of allocation	Primary outcomes	Primary outcomes	Limitations identified by
Secondary Care Setting   Not reported   Source population   Source population   Secondary Care Setting   Not reported   Source population   Source population   Source population demographics   Source population selection of the concentrations in public   After implementation - single time point   Soprimber-December 2005   After implementation - single time point   Soprimber-December 2006   After implementation - single time point   Soprimber 2005   After implementation - single time point		Spain	Not applicable	Compliance - objective	Relevant results - compliance	author(s)
Secondary Care Setting Not reported Aim of study To assess changes in second-hand snoke sexposure by means of airborne nicotine concentrations in public hospitals of Catalonia (Spain) before and after a control treating and approximate the concentration of a policable Concentrations in public hospitals of Catalonia (Spain) before and after a control the most personal and actively were included Not applicable Population selection criteria Inclusion criteria not applicable All partial sources of bias Not applicable Cetternal validity score + External validity score + Catalon Network for Smoke-Free hospitals and implemented the Smokefree Hospital Project.  Smokefree in place Jonuary 131 2006 Levense on the premises September December 2005 After implementation – single time point September December 2006 Where All hospitols who had actively implementation on the premise of the sample dospitals before and after a implementation of smokefree implementation. After implementation.	Authors	Urban/Rural setting	Minimising of confounders not reported	Overall change in median airborne	Overall change in median airborne	Identified by author(s)
Alm of study To ussess changes in second-hand smoke Everyone on the premises Source population Everyone on the premise of the Cotaton across the hospitals, which and septicate of the Cotaton across the hospitals for an adoptive store in the Cotaton and state of the Cotaton and stat	Fernández et al.	Not reported	Smokefree implementation stage	nicotine concentrations across the	nicotine concentrations across the 44	Airborne nicotine measured in
Source population Everyone on the premises Scorad-hand snoke exposure by means of oin/brome incitatine concentrations in public concentrations in public flower and after concentrations in public c	Year	Secondary Care Setting	Smokefree in place	hospitals before and after smokefree	sampled hospitals before and after the	the 44 hospitals voluntarily
To assess changes in second hand smoke exposure by means of airborne nicotine concentrations in public hospitals of Catolonia (Spani) before and after a comprehensive national smoking ban.  Study design Other External validity score + External validity score + External validity score + External validity score + Smokefree Hospital Project.  A formal manufacture of the Catalan Network for Smokefree Hospital Project.  Before implementation – single time point September-December 2005  After implementation – single time point September-December 2006  Where Avaborae microine exponentiation level support in place of the profession of the possibility of the service of the professionals, patients and visitors Staff training of the possibility of the service), all who have joined the Catalan Network for Smokefree  **External validity score**  **External validity sc	2008	Not reported	January 1st 2006	implementation; Change in median	implementation of smokefree	affiliated to the Catalan
Second-hand smoke exposure by means of airborne nicotine concentrations in public concentration of previous Catalan In a public concentration of the comprehensive national concentration of the service in comprehensive national concentration of the service in public and statistics in the service in public and statistics in the service in comprehensive national concentration level somewhat in the service in public and statistics in the service in previous Catalan In a windown provious Catalan In a windown provious Catalan In a comprehensive in the concentration of the provious Catalan In a windown provious Catalan In a comprehensive in the concentration of the provious Catalan In a windown provious Catalan In a comprehensive in the provious Catalan In a windown provious Catalan In a windown provious Catalan In a windown provious Catalan In a comprehensive in the provious Catalan In a windown provious Catalan In a windown provious Catalan In a comprehensive in the provious Catalan In a windown provious Catalan In a comprehensive in the provious Catalan In a windown provious Catalan In a	Aim of study	Source population	When assessed	airborne nicotine concentrations by	legislation:	Network of Smoke-free
exposure by means of airborne nicotine Concentrations in public Concentration of smokefree Policy Were included All hospitals who had actively implemented the smoke-free policy were included Smoking ban. Study design Other Concentration of Internation of Smoking in Concentration of Smokefree Coverage Smokefree overage Smokefree building(s) Supporting strategies/ Interventions Coessation support to professionals, patients and visitors Staff training Coessation of Coessation on Creparate Population selection criteria and applicable Exclusion criteria not applicable Exclusion criteria not applicable Potential sources of bias Not applicable Setting Country phase nicotine Concentration levels sample date of the Control on Network for Smoke Free Pollow Unpersonable Concentration Intervent Coessation Coessation on Creparate Coessation Criteria and applicable Concentration of Coessation Created Coessation Criteria and applicable Concentration of Coessation Created Coessation Create	To assess changes in	Everyone on the premises	Before implementation – single time point	location across the hospitals before	198 standard locations across 44	Hospitals, which are thought to
airborne nicotine concentrations in public hospitals of Catalonia (Spain) before and after a comprehensive national smoking ban. Study design Other Before and after measurement of air vapour- phase nicotine Quality score +- Her Catloin Network for Smoke- the Catloin Network for Smoke- the Catloin Network for Smoke- smoker Hospitals Project.  More  Setting  Settemal validity score +- Her Catloin Network for Smoke- hospitals and implemented the Smokefree Hospital Project.  Smokeries bed workers.  Baseline comparision Not applicable Smokers.  Sampled using a plastic cassette (with a windscreen on one side) containing a windscreen on one side) containing a windscreen on one side) containing a symmit sould wis with 200 beds. Sedices in hospitals sources of bias Not applicable Setting  Settenal validity score +- Her Catloin Network for Smoke- hospitals and implemented the Smokefree Hospital Project.  More  Smokefree bed building(s) Supporting strategies/ interventions Cessation support to professionals, potients and visitors Staff training Other Cessation support to professionals, potients and visitors Staff training Other Cessation support to professionals, potients and visitors Staff training Other Cessation support to professionals, potients and visitors Staff training Other Cessation support to professionals, potients and visitors Staff training Other Cessation support to professionals, potients and visitors Staff training Other Cessation support to professionals, potients and visitors Staff training Other Cessation support to public nad staff locations: capterians, surgical area staff dressing rooms, general support unit corridors, periodic speriodic previous delivers in the hospitals and incidence concentration level where Her Catloon Network for Smoke-Fee hospitals and implemented the Smokefree building(s) Support Other Cessation support Other Cessation support Total sample Other Cessation support Total	second-hand smoke	Source population demographics	September-December 2005	and after smokefree implementation.	hospitals were sampled for vapour-	perform better in tobacco
Recruitment method All hospitals of Catalonia (Spain) before and after a comprehensive national smoking ban. Study design Other Before and after a general recruitment of a population selection criteria in chapplicable Before and after a general surgers and after a before and after a linclusion criteria not applicable Before and after a general surgery unit corridors, general surgery unit corridors, and main health service, all who have properted to Smoke/ree bowled in the Catalan Network for Smoke-ree hospitals and implemented the Smoke/ree Hospital Project.  Where  Not applicable Smokefree building(s) Supporting strategles/ interventions Supporting strategles/ interventions Cessition support Cessition support to professionals, patients and visitors Before and after a general surgery unit corridors, general medicine hospitals and implemented the Smokefree hospitals and implemented the Smokefree bioliding and the Catalan Network for Smoke-ree hospitals and implemented the Smokefree  **Not applicable**  **External validity score**  **H  **Extern	exposure by means of	None reported	After implementation – single time point	Airborne nicotine concentration levels	phase nicotine (a proxy measure for	control than those hospitals
All hospitals who had actively implemented the smoke-free policy comprehensive national smoking before and after a comprehensive national smoking ban.  Study design Other Before and after and applicable Population selection criteria in classion criteria not applicable Exclusion criteria not applicable Not applicable Not applicable Smokefree building(s) Supporting strategies/ interventions Cessation support Other Quality score +   External validity score +   Staff training Setting Ad f) before and after wanaged by or serving the national health service), all who have joined the Catalon Network for Smoke-free hospitals and implemented the Smokefree Hospitals Project.  More applicable Smokefree building(s) Supporting strategies/ interventions Cessation support devices in hospitals 4:00 beds. Devices in hospital 4:00 beds. Devices in hospital 4:00 beds. Devices in hospital 4:00 beds. D	airborne nicotine	Recruitment	September-December 2006	sampled using a plastic cassette (with	ETS) before and after the	(n=17) still not affiliated. The
Smokefree coverage   Smokefree coverage   Smokefree coverage   Smokefree building(s)   Smokefree full due to professionals, patients and visitors   Staff training   Staff tra	concentrations in public	Recruitment method	Where	a windscreen on one side) containing a	implementation of smokefree	previous Catalan legislation
Comprehensive national smoking ban.   Study design   Population selection criteria   Supporting strategies   interventions   Supporting strategies   Supporting strategies   Supporting strategies   interventions   Supporting strategies   Supporting strategies   Supporting strategies   Supporting strategies   Supporting str	hospitals of Catalonia	All hospitals who had actively	Not reported	37mm diameter filter treated with	legislation (in Sep-Dec '05 and in Sep-	banned smoking in hospitals,
Smoking ban.  Study design  Other  Before and after measurement of air vapour-phase nicotine  Quality score ++  External validity score ++  External validity score +-  External validity score +-  Smokefree Hospitals national mignature for baspitals and implemented the Smokefree Hospitals Project.  Smokefree Hospitals Project.  Smoking ban.  Supporting strategies/ interventions Cessation support Cessation support Cessation support Comparison of cessation support Comparison of the project of the pr	(Spain) before and after a	implemented the smoke-free policy	Smokefree coverage	sodium bisulphate. 7 devices in	Dec '06 respectively). Airborne nicotine	although smoking rooms and
Study design Other Before and after measurement of air vapour- phase nicotine  Verternal validity score + H  Setting External validity score + H  Somokefree Hospital Project.  Smokefree Hospital Project.  Smokefree Hospital Project.  Study design Other Smokefree Hospital Project.  Study design Other Study design Other Other Before and ofter measurement of air vapour- phase nicotine Other Other Setting Setting Setting Setting  Setting Setting  Setting Setting  Autolic for public and staff incations: cafeterias, surgical area staff dressing rooms, and main entrance halls. Devices installed by trained researcher in 7 public and staff incations: cafeterias, surgical area staff dressing rooms, general surgery unit corridors, general medicine hospitalisation unit corridors, top floor fire escapes, emergency the department waiting rooms, and main entrance halls. Devices installed (free-honging, away from regular smoking areas, corners, shelves and curtains) for 7 days in the same locations during september—December in 2005 and hospitals and implementation by the size of hospital country, reference hospitals and 12 university hospitals  Not reported  Sound a fee follow-up periods Follow-up periods Follow-up periods Study sufficiently powered?  Other Other Other Inclusion criteria not applicable Staff training public and staff locations: cafeterias, surgical area staff dressing rooms, general surgery unit corridors, general unit corridors, general surgery unit corridors, general surgery unit corridors, general unit corridors, general medicine hospital staff training Other Guaranteeing common follow up and evaluation  Other Other Guaranteeing common follow up and evaluation  Setting  Setting  Setting  Aut of 61 public hospitals (frectly managed by or serving the national health service), all the hospital self-rectly depart to public hospital self-rectly into the score on the hospital self-rectl	comprehensive national	were included	Smokefree building(s)	hospitals with ≥300 beds, 5 devices in	was detected in 96.5% of the locations	cafeterias for smokers or with
Other Before and after Exclusion criteria not applicable Exclusion criteria not applicable Exclusion criteria not applicable Staff training Measurement of air vapour-phase nicotine Potential sources of bias Other Guarity score H A of 61 public hospitals (directly managed by or serving the national health service), all who have joined the Catalan Network for Smoke-Free hospital Project.  Sample characteristics: 22 county hospitals of basic health care level, 10 reference hospitals and implemented the Smokefree Hospital Project.  Before and after Exclusion criteria not applicable Exclusion criteria not applicable Staff training tobacco control training Other Guaranteeing common follow up and evaluation Medican hospitals and implemented the Smokefree Hospital Project.  Before and after Exclusion criteria not applicable Exclusion criteria not applicable Staff training tobacco control training Other Guaranteeing common follow up and evaluation Medican hospitals and implemented the Smokefree Hospital Project.  Baseline comparison Not applicable Staff training tobacco control training Other Guaranteeing common follow up and evaluation Medican hospitals and implemented the Staff training tobacco control training Other Guaranteeing common follow up and evaluation medicine hospitals and implementation plot tobacco control training medicine hospitals in medicine prospital in medicine hospitals per per scapes, emergency department waiting rooms, and main incornect in median inicotine concentrations before and after smokefree in median inicotine concentration by to tobacco control in this study had smo does to five per escapes, emergency department waiting rooms, and main incornectors. For a variety	smoking ban.	Not applicable	Supporting strategies/ interventions	hospitals with 100-300 beds and 3	in 2005 (191/198) and decreased to	smoking areas were allowed.
Exclusion criteria not applicable measurement of air vapour-phase nicotine   Quality score   Cuality score   Cuality score   Cuality score   H	Study design	Population selection criteria	Cessation support	devices in hospitals <100 beds. Devices	66.2% of the locations in 2006	Before the new law, most of
measurement of air vapour- phase nicotine  Quality score +  4 of 61 public hospitals (directly managed by or serving the national health service), all who have joined the Catalan Network for Smoke-Free hospitals and implemented the Smokefree Hospital Project.  Median number of beds=250, with 18 hospitals >300 beds. Median number of employees=612, with one third hospitals >800 workers. Baseline comparison Not applicable Surgical area staff dressing rooms, general surgery unit corridors, general medicine hospitalization unit corridors, top floor fire escapes, emergency department waiting rooms, and main entrance halls. Devices installed (free- hanging, away from regular smoking areas, corners, shelves and curtains) for 7 days in the same locations during hospitals >300 beds. Median number of employees=612, with one third hospitals >800 workers. Baseline comparison Not applicable Study sufficiently powered?  Method of analysis  significantly declined by 56.5%, from 0.23 mcg/m3 (IQR, 0.13–0.63) in 2005 (pre-implementation) to 0.10 mcg/m3 (IQR, 0.02–0.19) in 2006 (post- implementation) to 0.10 mcg/m3 (IQR, 0.02–0.19) in 2006 (post- implementation) (p<0.001). There were no sub-group differences in median nicotine concentrations before and after smokefree mplementation by the type of hospital (county, reference or university) or the size of hospital (number of beds and number of employees).  Change in median airborne nicotine concentrations by location across the and some of them developed initiativ medicine hospitalization unit corridors, top floor fire escapes, emergency department waiting rooms, and main entrance halls. Devices installed (free- hanging, away from regular smoking areas, corners, shelves and curtains) for 7 days in the same locations during for 7 days in the same locations during for 8 year the same locations during for 9 days in the same locations during for 9 days in the same locations for 4 year the same locations during for 1 days in the same locations for 1 days in the same locations for 1 days	Other	Inclusion criteria not applicable	to professionals, patients and visitors	installed by trained researcher in 7	(131/198 sample). The overall median	the hospitals not included in
Potential sources of bias Not applicable Setting A do fo public hospitals (directly managed by or serving the national health service), all who have joined the Catalan Network for Smoke-Free hospital Project.  Mot applicable Smokefree Hospitals (directly managed by or serving the national health service), all who have joined the Catalan Network for Smoke-Free hospitals and implemented the Smokefree Hospital Project.  Mot applicable Stating  Other Guaranteeing common follow up and evaluation evaluation Sample size Otola sample department waiting rooms, and main entrance halls. Devices installed (free halls). Devices installed (	Before and after	Exclusion criteria not applicable	Staff training	public and staff locations: cafeterias,	nicotine concentration level	this study had smoking rooms,
Quality score + Setting ++ Patternal validity score ++ Setting ++ Patternal validity score ++ Patternal validity score +- Patternal validity s	measurement of air vapour-	% participation not reported	tobacco control training	surgical area staff dressing rooms,	significantly declined by 56.5%, from	and some of them had
External validity score ++  Setting  44 of 61 public hospitals (directly managed by or serving the national health service), all who have joined the Catalan Network for Smoke-Free hospitals and implemented the Smokefree Hospital Project.  Median number of beds=250, with 18 hospitals >300 beds. Median number of employees=612, with one third hospitals >800 workers.  Baseline comparison Not applicable  Sample did of 1 public hospitals (directly managed by or serving the national health service), all who have joined the Catalan Network for Smoke-Free hospitals (directly and implemented the Smokefree Hospital Project.  Sample size  Total sample  Total sample  Total sample  Total sample  Total sample  Total sample  A number of lost of department waiting rooms, and main entrance halls. Devices installed (free-hanging, away from regular smoking areas, corners, shelves and curtains) for 7 days in the same locations during or 1 days in the same locat	phase nicotine	Potential sources of bias	Other	general surgery unit corridors, general	0.23 mcg/m3 (IQR, 0.13-0.63) in 2005	developed initiatives for
External validity score ++  ### 44 of 61 public hospitals (directly managed by or serving the national health service), all who have joined the Catalan Network for Smoke-Free hospitals and implemented the Smokefree Hospital Project.  #### 55 Sample size  ### 44 of 61 public hospitals (directly managed by or serving the national health service), all who have joined the Catalan Network for Smoke-Free hospitals and implemented the Smokefree Hospital Project.  ### 55 Sample size  ### Total sample  ### 44 public hospitals (directly managed by or serving the national health service), all who have joined the Catalan Network for Smoke-Free hospitals and implemented the Smokefree level, 10 reference hospitals and 12 university hospitals.  ### Median number of beds=250, with 18 hospitals 300 beds. Median number of employees=612, with one third hospitals pemployees=612, with one third hospitals p	Quality score	Not applicable	Guaranteeing common follow up and	medicine hospitalization unit corridors,	(pre-implementation) to 0.10 mcg/m3	tobacco control on their own.
++	+	Setting	evaluation	top floor fire escapes, emergency	(IQR, 0.02–0.19) in 2006 (post-	
health service), all who have joined the Catalan Network for Smoke-Free hospitals and implemented the Smokefree Hospital Project.  Ad public hospitals  Sample characteristics: 22 county hospitals of basic health care level, 10 reference hospitals and 12 university hospitals.  Median number of beds=250, with 18 hospitals >300 beds. Median number of employees=612, with one third hospitals  >800 workers.  Baseline comparison Not applicable  Study sufficiently powered?  Ad public hospitals  Ad public hospitals  Sample characteristics: 22 county hospitals areas, corners, shelves and curtains) for 7 days in the same locations during safet smokefree implementation by the type of hospital (county, reference or university) or the size of hospital (number of beds and number of employees).  September—December in 2005 and 2006.  Secondary outcomes  Follow-up periods  Follow-up periods  Follow-up period(s)  12 months  Method of analysis  nicotine concentrations before and after smokefree implementation by the type of hospital (county, reference or university) or the size of hospital (number of beds and number of employees).  Not applicable Study sufficiently powered?  Mathod of analysis	External validity score	44 of 61 public hospitals (directly	Sample size	department waiting rooms, and main	implementation) (p<0.01). There were	A number of lost devices
the Catalan Network for Smoke-Free hospitals and implemented the Smokefree Hospital Project.  Sample characteristics: 22 county hospitals of basic health care level, 10 reference hospitals and 12 university hospitals.  Median number of beds=250, with 18 hospitals >300 beds. Median number of employees=612, with one third hospitals >800 workers.  Baseline comparison Not applicable  Sample characteristics: 22 county hospitals areas, corners, shelves and curtains) for 7 days in the same locations during the type of hospital (county, reference such as fire escape or university) or the size of hospital (number of beds and number of employees).  September–December in 2005 and 2006.  Secondary outcomes Not reported  Follow-up periods Follow-up periods Follow-up period(s) To applicable To a days in the same locations during the type of hospital (county, reference such as fire escape or university) or the size of hospital (number of beds and number of employees).  Secondary outcomes Follow-up periods Follow-up periods Follow-up period(s) To applicable To a days in the same locations during the type of hospital (county, reference such as fire escape or university) or the size of hospital (number of beds and number of employees).  September–December in 2005 and (number of employees).  Secondary outcomes Follow-up periods Follow-up periods Follow-up period(s) To applicable To a day in the same locations during the type of hospital (number of employees).  September–December in 2005 and (number of employees).  Secondary outcomes Follow-up periods Follow-up periods To applicable To applicable To a day in the same locations during the type of hospital (number of employees).  September–December in 2005 and (number of employees).  Secondary outcomes To applicable To ap	++	managed by or serving the national	Total sample	entrance halls. Devices installed (free-	no sub-group differences in median	occurred in places where high
hospitals and implemented the Smokefree Hospital Project.  of basic health care level, 10 reference hospitals and 12 university hospitals.  Median number of beds=250, with 18 hospitals >300 beds. Median number of employees=612, with one third hospitals >800 workers.  Baseline comparison Not applicable Study sufficiently powered?  of basic health care level, 10 reference hospitals for 7 days in the same locations during September—December in 2005 and 2006.  Secondary outcomes Secondary outcomes Not reported Follow-up periods Follow-up period(s) 12 months Method of analysis  the type of hospital (county, reference or university) or the size of hospital or emergency depart (number of beds and number of emergency depart rooms. Although the loss could reduce on nicotine or emergency depart rooms. Although the same locations during or university) or the size of hospital (county, reference or university) or the size of hospital (number of beds and number of emergency depart rooms. Although the same locations during or university) or the size of hospital (number of beds and number of employees).  Secondary outcomes Follow-up periods Follow-up periods Follow-up period(s) 12 months Method of analysis The type of hospital (county, reference or university) or the size of hospital (number of beds and number of emergency depart (number of beds and number of employees).  Secondary outcomes Follow-up periods Follow-up periods 12 months Method of analysis The type of hospital (county, reference or university) or the size of hospital (number of beds and number of employees).  Follow-up periods 10 secondary outcomes 10		health service), all who have joined	44 public hospitals	hanging, away from regular smoking	nicotine concentrations before and	nicotine
Smokefree Hospital Project.  hospitals and 12 university hospitals.  Median number of beds=250, with 18 hospitals >300 beds. Median number of employees=612, with one third hospitals >800 workers.  Baseline comparison Not applicable Not applicable Smokefree Hospital Project.  September—December in 2005 and 2006. (number of beds and number of employees). (number of beds and number of emergency depart rooms. Although the losses could reduce nicotine concentrations by location across the nicotine concentration of smokefree 12 months 44 sampled hospitals before and after the implementation of smokefree Limitations identified		the Catalan Network for Smoke-Free	Sample characteristics: 22 county hospitals	areas, corners, shelves and curtains)	after smokefree implementation by	concentrations were found,
Median number of beds=250, with 18 hospitals >300 beds. Median number of employees=612, with one third hospitals >800 workers.  Baseline comparison Not applicable Study sufficiently powered?  Median number of beds and number of emergency depart rooms. Although the employees).  Pollow-up periods Follow-up periods 10 concentrations by location across the analyses by location consistent pattern the implementation of smokefree Inumber of beds and number of emergency depart rooms. Although the losses could reduce the comparison and reduce the comparison and reduce the consistent pattern Secondary outcomes Pollow-up periods Follow-up periods 12 months Method of analysis The implementation of smokefree Limitations identified		hospitals and implemented the	of basic health care level, 10 reference	for 7 days in the same locations during	the type of hospital (county, reference	such as fire escapes, cafeterias
hospitals >300 beds. Median number of employees=612, with one third hospitals >800 workers.  Baseline comparison Not applicable Secondary outcomes Not reported Follow-up periods Follow-up period(s) 12 months Follow-up periods 12 months Method of analysis Follow-up period(s) 12 months Method of analysis Follow-up period(s) 44 sampled hospitals before and after consistent pattern Limitations identification		Smokefree Hospital Project.	hospitals and 12 university hospitals.	September–December in 2005 and	or university) or the size of hospital	or
employees=612, with one third hospitals >800 workers.  Baseline comparison Not applicable Study sufficiently powered?  Not reported Follow-up periods Follow-up periods Follow-up period(s) Follow-up period(s) Follow-up period(s) Change in median airborne nicotine nicotine concentrations by location across the analyses by location to concentrations by location across the A4 sampled hospitals before and after the implementation of smokefree Limitations identified			Median number of beds=250, with 18	2006.	(number of beds and number of	emergency department waiting
>800 workers.  Baseline comparison Not applicable Study sufficiently powered?  Follow-up periods Follow-up periods Follow-up period(s) Follow-up period(s) Change in median airborne nicotine concentrations by location across the analyses by location 44 sampled hospitals before and after the implementation of smokefree Limitations identified Li			hospitals >300 beds. Median number of	Secondary outcomes	employees).	rooms. Although these selective
Baseline comparison Not applicable Study sufficiently powered?  Follow-up period(s) 12 months 12 months Wethod of analysis Concentrations by location across the analyses by location 44 sampled hospitals before and after consistent pattern the implementation of smokefree Limitations identified			employees=612, with one third hospitals	Not reported		losses could reduce the overall
Not applicable 12 months 44 sampled hospitals before and after consistent pattern Study sufficiently powered? Method of analysis the implementation of smokefree Limitations identifi			>800 workers.	Follow-up periods	Change in median airborne nicotine	nicotine concentrations, the
Study sufficiently powered? Method of analysis the implementation of smokefree Limitations identified			Baseline comparison	Follow-up period(s)	concentrations by location across the	analyses by location show a
			Not applicable	12 months	44 sampled hospitals before and after	consistent pattern of decrease
++ Method(s) of analysis legislation: review team			Study sufficiently powered?	Method of analysis	the implementation of smokefree	Limitations identified by
			++	Method(s) of analysis		review team
Medians and interquartile ranges   Median nicotine concentration levels   Evidence gaps/fut				Medians and interquartile ranges	Median nicotine concentration levels	Evidence gaps/future research
(IQR) to describe the data. (a proxy measure for ETS levels) recommendations				(IQR) to describe the data.	(a proxy measure for ETS levels)	recommendations

Review 6: Appendices

Study details	Population and setting	Method of allocation to	Outcomes and methods	Results	Notes
		intervention/control	of analysis	de Perd de l'Orant de la 117 le colte	Newscard
			Paired differences compared using	declined significantly in all 7 locations	None reported
			Wilcoxon signed rank test for bivariate analyses	measured across the 44 hospitals between 2005 (before smokefree	Source of funding Government
			unuiyses	implementation) and 2006 (after	Government
				smokefree implementation). Before	
				smokefree implementation, median	
				nicotine concentrations were highest	
				in cafeterias (0.62 mcg/m3, IQR 0.23-	
				3.43), followed by top-floor fire	
				escapes (0.31 mcg/m3, IQR 0.14–0.87)	
				dropping by 83.9% (to 0.10 mcg/m3,	
				IQR 0.02–0.18) and by 51.6% (to 0.15	
				mcg/m3, IQR, 0.02–0.22), respectively	
				(p<0.01). Before smokefree	
				implementation, median nicotine	
				concentrations were lowest in staff	
				dressing rooms (in the surgical area)	
				(0.18 mcg/m3, IQR 0.18–1.17)	
				dropping by 83.3% (to 0.03 mcg/m3,	
				IQR 0.02–0.22, p<0.05). The greatest	
				declines in median nicotine	
				concentration levels after smokefree	
				implementation occurred in general	
				surgery hospitalization unit corridors,	
				dropping by 97.8% (from 0.23	
				mcg/m3, IQR 0.09-0.42) to	
				concentrations under the limit of	
				quantification (0.01 mcg/m3, IQR	
				0.01–0.14, p<0.01); and in general	
				medicine hospitalization unit corridors,	
				dropping by 97.2% (from 0.18	
				mcg/m3, IQR 0.10–0.33) to	
				concentrations also under the limit of	
				quantification (0.01 mcg/m3, IQR	
				0.01–0.10, p<0.01). Following the	
				implementation of smokefree,	
				airborne nicotine concentrations	
				declined to a lesser extent in the	
				emergency department waiting	

Review 6: Appendices

Ctudu dataila	Donulation and satting	Method of allocation to	Outcomes and methods	Dogulto	Notes
Study details	Population and setting	intervention/control	of analysis	Results	Notes
				rooms, by 30.4% (from 0.23 mcg/m3	
				(IQR 0.15-0.52) to 0.16 mcg/m3 (IQR	
				0.7–0.24), p<0.01), and at the main	
				hall entrance, by 31.6% (from 0.19	
				mcg/m3 (IQR 0.13-0.63) to 0.13	
				mcg/m3 (IQR 0.06–0.22), p<0.01).	
				Sub-group differences: For the 33	
				hospitals where airborne nicotine	
				concentrations levels were measured	
				in the cafeterias, before the smokefree	
				legislation was implemented, smoking	
				was still totally permitted in the	
				cafeteria in 3 hospitals, partially	
				permitted in the cafeteria in 6	
				hospitals and already totally	
				prohibited in the cafeteria in 24	
				hospitals. The median nicotine	
				concentrations were highest in	
				cafeterias where smoking was	
				partially permitted (3.67 mcg/m3	
				(IQR, 3.04–6.25)) and totally permitted	
				before the ban (3.61 mcg/m3 (IQR,	
				0.82–11.48)) dropping by 93.2% (to	
				0.25 mcg/m3 (IQR, 0.03–0.42),	
				p<0.01) and by 97.0% (to 0.11	
				mcg/m3 (IQR, 0.05–0.19), p=0.109)	
				after the ban, respectively. The	
				median nicotine concentration level	
				was already low in hospital cafeterias	
				where smoking was already prohibited	
				in 2005 (0.48 mcg/m3 (IQR 0.18-	
				0.68)) and declined by 81.3% after	
				implementation (to 0.09 mcg/m3 (IQR,	
				0.02-0.17), p<0.01).	
				Attrition details	
0 1 11/00:03				Not applicable	
Gadomski (2010)	Country	Method of allocation	Primary outcomes	Primary outcomes	Limitations identified by
	USA	Not applicable	Other consequence(s) - objective	Relevant results - other	author(s)

Ctudu dotoila	Donulation and satting	Method of allocation to	Outcomes and methods	Dogulto	Notes
Study details	Population and setting	intervention/control	of analysis	Results	Notes
Authors	Urban/Rural setting	Minimising of confounders not reported	Inpatient volume	18 months pre-ban, average or 959	Identified by author(s)
Gadomski et al.	Not reported	Smokefree implementation stage	Percentage of patients who smoke	patients admitted/month; 23 months	Cannot evaluate individual
Year	Secondary Care Setting	Smokefree in place	Patients signing out against medical	post-ban, average of 988 patients	components of the University
2010	Not Mental Health (Acute and/or	1st July 2006	advice	admitted/month	of Michigan Smoke Free
Aim of study	Maternity)	When assessed	NRT prescriptions		Hospitals Implementation Plan
To addresses the following	Source population	Before implementation – single time point	Staff smoking rates	Monthly average of patients who	as they were all implemented
questions: Does the	Patients	Staff: March-June 05	Follow-up periods	smoke approximately 21.6% following	simultaneously.
institution of hospital	Staff	Before implementation – multiple time	Follow-up period(s)	ban, little variation pre ban to post	
smoking bans reduce the	Source population demographics	points	1 year: March-June pre and post ban	ban	Smoking status was self
percentage of inpatients	None reported	Patients: each month January 05-June 06	Method of analysis		reported
who smoke or increase the	Recruitment	After implementation – single time point	Method(s) of analysis	% patients signing out AMA with	Limitations identified by
percentage who sign out	Recruitment method	Staff: March-June 06	Inpatient Electronic Medical Record	reason of having to smoke 13.8% 6	review team
against medical advice?	All patients admitted to hospital in	After implementation – multiple time points	was used to monitor inpatient	months pre ban, 13.6% post ban, 0%	No baseline group.
What are the extended	study period	Patients: July 06-Spetember 08	smoking prevalence.	in 2007	Evidence gaps/future research
effects (beyond 1 year after	Population selection criteria	Where			recommendations
implementation) of medical	Inclusion criteria	Not Mental Health	Nursing records of patients signing out	Smoking amongst all patients signing	None reported
campus smoking bans on	Patients: all admitted to hospital	Smokefree coverage	against medical advice	out AMA 48.3% 6 months pre ban,	Source of funding
employee smoking rates?	Staff: those reporting in both 2005	Smokefree building(s)		59% 6 months post ban, 50.8% 2007	Other
Study design	and 2007 with anniversary dates	Smokefree doorways/entrances	Computerised inpatient doctors orders		
Before-and-after study	between March and June AND/OR	Smokefree grounds	to pharmacy for NRT	NRT prescriptions increased from 832	
(with different sample after	all those employees who reported	Although doesn't say how comprehensive		2 years prior to ban (April 1st 2004-	
intervention)	pre ban smoking status	grounds ban is	No data given on analysis methods for	March 31st 2006) to 2475 in 2 years	
Patients	% participation not reported	Supporting strategies/ interventions	the above.	post ban (April 1st 2006-March 31st	
Before-and-after study	Potential sources of bias	Cessation support		2008). Chow test highly significant for	
(with same sample after	All participants during time frame.	Pharmacotherapies/NRT	Smoking prevalence amongst cohort	a break point in June 2006 (p=.008, 1	
intervention)	Setting	Other	of staff (n=489) pre and post ban in	month prior to ban).	
Staff	A 180-bed, acute care inpatient	Campus map detailing new smoke free	paired replicates compared using		
Quality score	teaching facility in a small town in	borders.	McNemar test.	Employee smoking:	
+	upstate New York	Staff, community and patient education		Among cohort of 489, 12% self-	
External validity score		Sample size	Smoking prevalence amongst all	reported smoking rates in 2005, 7.5%	
++		Total sample	employees in database compared	2007 (McNemar significant at P <	
		Average of n=959 patients per month pre-	using a t test.	0.001).	
		ban, n=988 per month post-ban.		Among all employees, self-reported	
		Cohort of n=489 staff reporting in both 05		smoking rates of 14.3% March-June	
		and 07. n=624 staff with anniversary date		2005, 14.8% march-June 2006, 9.4%	
		Mar-Jun 05; n=661 staff with anniversary		March-June 2007 (P < 0.0002).	
		date Mar-Jun 06; n=1112 staff with		Attrition details	
		anniversary date Mar-Jun 07 (07 sample		Not reported	
		includes new hires and management staff).		Not reported for staff smoking	
		includes new hires and management staff).		Not reported for staff smoking	

Ctddataila	Demulation and satting	Method of allocation to	Outcomes and methods	Booulto	Notos
Study details	Population and setting	intervention/control	of analysis	Results	Notes
		Sample characteristics: not reported  Baseline comparison  Not reported  Study sufficiently powered?  Not applicable		prevalence calculations  Not applicable	
Haller (1996)	Country	Method of allocation	Primary outcomes	Primary outcomes	Limitations identified by
( ,	USA	Investigator did not assign exposure	Other consequence(s) - objective	Relevant results - other	author(s)
Authors	California	Minimising of confounders not reported	Indicators of patient disruption/ward	Indicators of patient disruption/ward	Identified by author(s)
Haller, McNiel & Binder	Urban/Rural setting	Smokefree implementation stage	functioning: received p.r.n.	functioning: A review of chart data for	The study was completed in an
Year	Not reported	Smokefree in place	medication, secluded, restrained,	patients discharged from the unit	area with a reputation for
1996	Secondary Care Setting	Yes (implementation date not reported,	discharged against medical advice,	compared data from 1 month before	"health consciousness" (San
Aim of study	Mental Health	early 1990s)	eloped (chart data retrospectively	the ban with data from 1, 2, 3 and 4	Francisco), and only half the
To study the effects of a	Source population	When assessed	abstracted). Proportion of 8 hours	months after the ban.	patients were current smokers.
complete smoking ban on a	Patients	Before implementation – single time point	shifts with and without aggressive	,	Smoking rates may differ
locked psychiatric unit,		chart data 1 month pre-ban	behaviour: physical aggression against	A review of patient chart data showed	across the country.
specifically: what are the	Source population demographics	After implementation – multiple time points	other people, against objects or	no significant differences across the	Limitations identified by
staff and patient attitudes	Health status	chart data 1, 2, 3 and 4 months post-ban	against self, verbal aggression (using	five time periods in the proportion of	review team
toward initiating a total	PATIENTS Diagnosis: Schizophrenia	Where	the Overt Aggression Scale (Yudofsky	patients who were secluded: 26% (of	Risk self-selection bias,
smoking ban on a locked	19% (pre-ban) 32% (post-ban),	Mental Health	et al '86), a behavioural checklist	n=27) patients 1 month prior, 23% (of	unvalidated outcome
unit with no smoking area	Mood disorder 48% (pre-ban) 28%	Locked inpatient unit	routinely completed at end of every 8	n=26) patients 1 month post, 20% (of	measures, no control group
or "smoking passes"? How	(post-ban), Other (pre-ban) 33%	Smokefree coverage	hour shift).	n=30) patients 2 months post, 25% (of	Evidence gaps/future research
do these attitudes change	(post-ban) 40%	Smokefree building(s)	Follow-up periods	n=36) patients 3 months post and 14%	recommendations
after a ban had been in	Speciality care	Smokefree grounds	Follow-up period(s)	(of n=43) patients 4 months post	Evidence gaps
effect? What is the ban's	PATIENTS 83% of the patients	Supporting strategies/ interventions	3-5 months	implementation (p<0.05). Nor	Studies of smoking bans in
impact on the unit milieu?	discharged over the 5 months of the	Pharmacotherapies/NRT	Method of analysis	significant differences in the	psychiatric facilities which do
Study design	study were civilly committed	Prescriptions for patients	Method(s) of analysis	proportion of patients who were	not permit smoking in specified
Before-and-after study	Smoking status	Other	Pre-post comparisons were analysed	restrained: 19% (of n=27) patients 1	areas or smoking passes
(with different sample after	PATIENTS Current smoker: Yes 41%	Staff education to recognize and treat	with t-test (two-tailed). Evaluation of	month prior, 15% (of n=26) patients 1	Source of funding
intervention)	(pre-ban) 53% (post-ban), No 59%	nicotine withdrawal symptoms/cigarette	the impact of the ban on objective	month post, 7% (of n=30) patients 2	Not reported
Quality score	(pre-ban) 47% (post-ban)	cravings; written information for patients	indices of ward functioning was	months post, 6% (of n=36) patients 3	
+	Age	(use of nicotine gum and how to manage	conducted using chi-square analyses,	months post and 7% (of n=43) patients	
External validity score	PATIENTS Mean age 44 years (pre-	cravings)	in which the 1 month pre-ban (pre-	4 months post implementation	
+	ban) 42 years (post-ban)	Sample size	test) and each of the first 4 months	(p<0.05).	
	Sex	Total sample	post-ban were compared (post-tests).		
	PATIENTS Male 41% (pre-ban) 57%	Rev 6: n=27 (pre-ban), n=26 (1 month post-		There were no significant differences	
	(post-ban)	ban), n=30 (2 months post-ban), n=36 (3		in the proportion of patients who	
	Ethnicity	months post-ban), n=43 (4 months post-		received PRN medications across the	
	PATIENTS White 63% (pre-ban) 71%	ban) (n=135 total post-ban)		five assessment periods: 74% (of n=27)	
	(post-ban), Non-white 37% (pre-	Sample characteristics = Source population		patients 1 month prior, 62% (of n=26)	

Review 6: Appendices

Study dotails	Donulation and satting	Method of allocation to	Outcomes and methods	Poculto	Notos
Study details	Population and setting	intervention/control	of analysis	Results	Notes
	ban) 29% (post-ban)	characteristics. No statistically significant		patients 1 month post, 70% (of n=30)	
	Recruitment	differences in demographic and clinical		patients 2 months post, 61% (of n=36)	
	Recruitment method	features between the pre-ban sample and		patients 3 months post and 51% (of	
	Not applicable	the total post-ban sample.		n=43) patients 4 months post	
	Population selection criteria	Baseline comparison		implementation (p<0.05).	
	Inclusion criteria	Not applicable			
	Chart data for all hospitalised	Study sufficiently powered?		There were no significant differences	
	patients discharged 1 month before	Not reported		across the five time periods in the	
	and 1, 2, 3, and 4 months after ban			proportion of patients who were	
	implementation			discharged against medical advice: 4%	
	Exclusion criteria not reported			(of n=27) patients 1 month prior, zero	
	% participation agreement			(of n=26) patients 1 month post, 20%	
	not applicable			(of n=30) patients 2 months post, 8%	
	Potential sources of bias			(of n=36) patients 3 months post and	
	patients 78% (pre-ban) 85% (post-			7% (of n=43) patients 4 months post	
	ban), staff 81% (pre-ban) 64% (post-			implementation (p<0.05). Nor	
	ban) participation; chart data for			significant differences in the	
	100% patients			proportion of patients who eloped:	
	Setting			zero (of n=27) patients 1 month prior,	
	A 16-bed locked inpatient unit in			zero (of n=26) patients 1 month post,	
	San Francisco, CA, with a 2 week			7% (of n=30) patients 2 months post,	
	mean length of stay.			3% (of n=36) patients 3 months post	
				and zero (of n=43) patients 4 months	
				post implementations (p<0.05).	
				Proportion of 8 hours shifts with and	
				without aggressive behaviour: There	
				was no significant change in the	
				proportion of 8 hour shifts in which	
				physical aggression against other	
				people or physical aggression against	
				objects occurred over the 1 month	
				preceding the ban and the 4 months	
				following the ban. The proportion of 8	
				hour shifts in which physical	
				aggression against self occurred	
				increased during the second month	
				(from 1.2% to 17.9%), and returned to	
				baseline 3 months (1.2%) and 4	

Review 6: Appendices

Study details	Population and setting	Method of allocation to	Outcomes and methods	Results	Notes
otaay actans	operation and setting	intervention/control	of analysis	nesares	Notes
				months (14.3%) following the ban	
				(Chi-square=33.77, df=4, p<0.01). The	
				proportion of 8 hour shifts in which	
				verbal aggression occurred decreased	
				1 month following the ban (from	
				35.7% to 21.4%), increased during the	
				second month (60.7%), and returned	
				to baseline at 3 (23.8%) and 4 months	
				(35.7%) following the ban (Chi-	
				square=20.45, df=4, p<0.01).	
				[Direction of effect favours smokefree]	
				Attrition details	
				Not applicable	
Hempel (2002)	Country	Method of allocation	Primary outcomes	Primary outcomes	Limitations identified by
	USA	Not applicable	Other consequence(s) - subjective	Relevant results - other	author(s)
Authors	Urban/Rural setting	Minimising of confounders not reported	DISRUPTIVE BEHAVIOURS	SICK CALLS	Identified by author(s)
Hempel et al	Not reported	Smokefree implementation stage		There were non-significant post-ban	The design of this study
Year	Secondary Care Setting	Smokefree in place	Verbal aggression: Verbal behaviour	declines in the non-smokers,	provided little detail about the
2002	Mental Health	December 1st 1998	viewed by staff or physician as hostile	Z = -0.62, and in the light smokers $Z = -$	first few days of smoking
Aim of study	Source population	When assessed	or threatening and directed towards a	0.36. There was a significant 54%	cessation when withdrawal
To determine the effects of	Patients	Before implementation – single time point	person or object without the	decline in the moderate smokers, $Z = -$	signs and symptoms generally
a total smoking ban on the	Source population demographics	Four weeks prior to implementation	application of physical force. This was	2.07, p=0.038. There was a significant	reach their peak
health and behaviour of	Health status	After implementation – single time point	to be recorded in the patient's chart by	61% decline in the heavy smokers, $Z = -$	
forensic patients in a	Patients are under one of the	Four weeks post implementation	staff or physician.	2.67, p=0.008.	Data still would have been
maximum security	following designations: incompetent	Where			more complete if nicotine
psychiatric hospital	to stand trial, not guilty by reason of	Mental Health	Physical aggression: Behaviour viewed	DISRUPTIVE BEHAVIOURS	replacement therapy had been
Study design	insanity (NGRI), or the civilly	Smokefree coverage	by staff or physician as hostile or	There was a non-significant post-ban	systematically recorded.
Before-and-after study	committed who are found to be	Smokefree building(s)	threatening toward a person or object	decline in disruptive behaviours	
(with same sample after	manifestly dangerous	Other	with the application of physical force.	among the non-smokers, $Z = -0.26$ .	As a result of its archival
intervention)	Recruitment	States 'on hospital property'	This was to be documented in the	There was a non-significant increase	nature, the study focused on
Quality score	Recruitment method	Supporting strategies/ interventions	patient's chart.	among the light smokers, $Z = -0.41$ .	observable incidents, recorded
+	Retrospective chart review	Pharmacotherapies/NRT		There was a significant 49% decline in	in the medical records.
External validity score	performed on 140 patients who had	Other	Loss of privileges: Behaviours observed	disruptive behaviours among the	
+	been resident on the units for four	Education about potential symptoms of	by staff or physician, whether physical	moderate smokers, Z = -2.24 p=0.025	Due to some cigarette
	weeks prior to and four weeks post	withdrawal	or verbal, resulting in physician orders	and heavy smokers, Z = -2.71, p=0.007	smuggling, the researchers
	implementation	Any tobacco product found on patients	mandating a loss of privilege.		could not be certain of the
	Population selection criteria	would be considered contraband, seized and		The only significant change in	exact degree and timing of
	Inclusion criteria	appropriate actions taken against the	Other consequence(s) - objective	individual components of the	tobacco abstinence.
	To be included, a patient must have	individual	DISRUPTIVE BEHAVIOURS	'disruptive behaviours' was a post ban	Limitations identified by

Review 6: Appendices

Ctddataila	Demulation and catting	Method of allocation to	Outcomes and methods	Deculto	Notes
Study details	Population and setting	intervention/control	of analysis	Results	Notes
	resided on the unit at least four	Sample size		decline in verbal aggression in heavy	review team
	weeks prior to and four weeks after	Total sample	PRN for agitation: Instances of a	smokers, Z = -2.12, p=0.034. The post	Evidence gaps/future research
	the start of the study	140 patients.	medication specifically prescribed on	ban decline in verbal aggression in non	recommendations
	Exclusion criteria not reported	Sample characteristics: 86% male, 14%	the physician order sheet for	smokers closely approached	Future research
	Potential sources of bias	female; 50% Black, 31% White, 16%	"agitation." Agitation was commonly	significance, Z = -1.91, p=0.56. The	recommendations
	Setting	Hispanic, 2% Asian. Aged 19- 75 years	noted as irritability or restlessness as	only suggestion of adverse changes	Future studies of a smoking
	A maximum security forensic	(mean 39 years). Almost all suffered from a	observed by the staff or verbalized by	were non-significant increases in	ban affecting this sort of
	campus (Vernon Campus) of the	disorder that resulted in psychosis at some	the patient to staff.	seclusion/restraint in light smokers	population might provide
	North Texas State Hospital	time prior to or during their hospitalization:		and in PRN medications for aggression	additional insight through
		most common diagnosis was schizophrenia,	PRN for aggression: Instances of a	in light and heavy smokers	recording the subjective
		paranoid type; remaining diagnosed with	medication specifically prescribed on	Attrition details	responses of the patients
		another form of schizophrenia,	the physician's order sheet for what	Not applicable	before and during the
		schizoaffective disorder, bipolar disorder,	was characterized as ''verbal'' or		withdrawal period.
		delusion disorders or major depression.	"physical" aggression.		
		Four groups: (i) non-smoker (n=30), (ii) light			As the smoking ban affected
		(n=30), 1-9 cigs/day, (iii) moderate (n=34),	Restraint and seclusion: Due to their		hospital staff at least as much
		10-18 cigs/day, (iv) heavy (n=46), ≥19	similarity and low numbers of		as the patients, systematically
		cigs/day. Smokers consumed mean 14	occurrence, these were combined into		recording staff expectations
		cigs/day, usually filtered.	one category. Seclusion was		and responses would add to
		Baseline comparison	operationally defined as mandatory		the total picture of a
		Not applicable	restriction of a patient either to a		psychiatric hospital smoking
		Study sufficiently powered?	quiet room or other designated area		ban and its consequences.
		Not applicable	of the hospital ward under observation		
			by designated staff. Restraint was		There remains a need for
			defined as mandatory restriction of a		prospective studies of
			patient in a restraint room with the		psychiatric hospital smoking
			application of leather restraints		bans, including effects on both
			and/or chemical sedation. Both		staff and patients, as well as
			restraint and seclusion were ordered		physical data on nicotine
			by a physician and documented in		consumption.
			physician orders.		Source of funding
					Not reported
			NON-DISRUPTIVE BEHAVIOURS		
			Sick call: As documented in the		
			physician's orders, a visit of the		
			patient to the medical doctor for a		
			physical complaint. Common		
			complaints were upper and lower		

Review 6: Appendices

Ctudu dataila	Donulation and satting	Method of allocation to	Outcomes and methods	Deculto	Notes
Study details	Population and setting	intervention/control	of analysis	Results	Notes
			respiratory tract difficulties,		
			gastrointestinal difficulties, and pain.		
			Weight: Weights were recorded		
			weekly for all patients. A mean weight		
			was obtained for the ten-week pre-		
			test period as well as a mean weight		
			for the ten week post-test period.		
			Follow-up periods		
			Follow-up period(s)		
			Four weeks, with the exception of		
			weight which was 10 weeks post ban		
			Method of analysis		
			Method(s) of analysis		
			Sick calls and disruptive behaviours		
			pre and post ban were compared		
			using the Wilcoxon signed ranks test		
Hudzinski (1990)	Country	Method of allocation	Primary outcomes	Primary outcomes	Limitations identified by
	USA	Investigator did not assign exposure	Other consequence(s) - subjective	Relevant results - other	author(s)
Authors	Louisiana	Minimising of confounders not reported	Staff smoking behaviours (smoking	Smoking status (staff): Six months	Identified by author(s)
Hudzinski & Frohlich	Urban/Rural setting	Smokefree implementation stage	status, cigarettes per day, smoking	before and	Uncontrolled factors may have
Year	Not reported	Smokefree in place	during/after work hours); Staff	after the policy was implemented, 22%	influenced the results;
1990	Secondary Care Setting	Implemented 1986	cessation intention and behaviour (all	and 20% respectively, of hospital staff	repetitive questionnaires may
Aim of study	Both	When assessed	self-reported using Likert-scales)	self-reported that they smoked, and	have sensitized employees and
To research how tobacco	Source population	Before implementation – single time point	Follow-up periods	12 months after the policy was	patients in their responses;
smoke affects employees or	Staff	6 months pre-ban	Follow-up period(s)	implemented this was reduced to 14%	smoking cessation programs
patients while at the	Employees and staff physicians	After implementation – multiple time points	12 months and 18 months	of hospital staff (Chi-square=11.53,	may have influenced
institution, the acceptance	Source population demographics	6 months post-ban and 12 months post-ban	Method of analysis	p<0.003).	employees' attitudes rather
of a no-smoking policy	None reported	Where	Method(s) of analysis		than the policy itself or the
before and after its	Recruitment	Not Mental Health	Responses (nominal and ordinal data)	Cigarettes per day (staff): 12 months	national trend in stopping
implementation, and the	Recruitment method	Smokefree coverage	were coded and the "data were	after the policy was implemented,	smoking.
consequences of the policy	Questionnaire (including statement	Smokefree building(s)	analyzed using survey statistical	fewer cigarettes were smoked in	Limitations identified by
on the smoker (particularly	of purpose and completion	Ban exclusions	methods (Rosenberg 1986)". All	comparison to the previous year's	review team
confined to responses of	instructions) mailed to all employees	Patient smoking permitted on the acute	physician data were collapsed into the	data; after 12 months, 81% of smokers	Same sample but may have
employees).	and to +2000 randomly selected	psychiatry inpatient unit by physician	employee response category.	reported using <8 cigarettes per day	become desensitised to
Study design	patients. The same individuals were	approval		(no other data reported).	questionnaire; no control group
Before-and-after study	re-contacted and invited to respond	Other			Evidence gaps/future research
(with same sample after	to a similar questionnaire 6 and 12	A "comprehensive campus-wide smokefree		Smoking cigarettes during and after	recommendations
intervention)	months later.	environment"		work hours (staff): "Approximately	None reported

Review 6: Appendices

Study details	Population and setting	Method of allocation to	Outcomes and methods	Results	Notes
Study details	Population and Setting	intervention/control	of analysis	Results	Notes
Quality score	Population selection criteria	Supporting strategies/ interventions		one-fourth" of staff smokers self-	Source of funding
+	Inclusion criteria	Implementation committee		reported that they no longer smoked	Not reported
External validity score	All employees (including medical	Smoke-Free Task Force (included clinicians,		cigarettes during work 6 months after	
+	and scientific staff)	psychologists, and administrative personnel		policy implementation and 12 months	
	Exclusion criteria not reported	from public affairs and employee relations		after policy implementation (no data	
	% participation agreement	departments)		given). "Approximately 40%" of staff	
	Employees: 46% (pre-ban), 38% (6m	Sample size		smokers self-reported that their	
	post-ban), 16% (12m post-ban)	Total sample		cigarette consumption after work	
	Potential sources of bias	Employees: n=1946 (pre-ban), n=1608 (6m		hours remained unchanged at both 6	
	low staff response rate (same	post-ban), n=684 (12m post-ban)		months after policy implementation	
	sample): 46% (pre-ban), 38% (6m	Sample characteristics: At 12 months		and 12 months after policy	
	post-ban), 16% (12m post-ban); no	follow-up: 18% physicians 82% other		implementation (no data given).	
	patient response rate reported;	employee; 4% <35years, 29% 35-44 years,			
	exclusion criteria not reported for	27% ≥45 years; 29% male.		Cessation intentions/behaviours	
	patients; no data for non-	Baseline comparison		(staff): At 6 months pre-ban, 28% staff	
	responders	Not applicable		smokers reported that they intended	
	Setting	Study sufficiently powered?		to stop smoking if the institution	
	A health care institution (clinic and	Not reported		implemented a policy; 12 months post-	
	medical foundation) with inpatient			ban "most who expressed that interest	
	units employing staff physicians and			had attempted to do so" (no data	
	psychologists			given). 25% staff smokers reported	
				that they physically tried to stop	
				smoking at 6 months post-	
				implementation and 21% at 12	
				months post-implementation.	
				Attrition details	
				Not applicable	
Joseph (1993)	Country	Method of allocation	Primary outcomes	Primary outcomes	Limitations identified by
	USA	Investigator did not assign exposure	Other consequence(s) - objective	Relevant results - other	author(s)
Authors	Urban/Rural setting	Based on date of admission	Smoking habits at admission and	65% of smokers described their	Identified by author(s)
Joseph, Nichol & Anderson	Not reported	Minimising of confounders not reported	follow up	smoking habits at the time of	Fairly high non-response rate
Year	Secondary Care Setting	Smokefree implementation stage	Follow-up periods	interview as "the same" as on hospital	
1993	Mental Health	Smokefree in place	Follow-up period(s)	admission. Twenty-two percent	Use of a historic control is
Aim of study	Source population	When assessed	Time to interview for intervention	reported "less" smoking, and 9%	limited by several forms of bias
To address the potential	Patients	Before implementation – single time point	participants averaged 10.8 months,	reported "more" smoking than on	and does not establish
impact of a policy banning	Source population demographics	January 1st 1988-May 19th 1988	16.2 months for control	admission (differences between	causality
smoking and smoking	None reported	After implementation – single time point	Method of analysis	intervention and control groups not	
interventions on the results	Recruitment	July 19th 1988-December 31st 1988	Method(s) of analysis	significant).	The validity of self-reported
of treatment for alcohol and	Recruitment method	Where	Chi-square tests for comparison of	,	smoking status in post-

Review 6: Appendices

Study details P		Method of allocation to	Outcomes and methods	n II.	A1 - 1
	Population and setting	intervention/control	of analysis	Results	Notes
Study design Before-and-after study (with different sample after intervention) Quality score + External validity score +  fried   All eligible patients charts screened Population selection criteria Inclusion Incl			Among respondents who smoked at the time of admission (n = 152), 10 said they were not current smokers at the time of follow-up interview: 7 in the intervention group and 3 in the control group. Eighteen patients quit smoking for at least 1 week after discharge from the hospital: 6% (5 of 83) in the control group and 19% (13 of 69) in the intervention group (p = .02). Of 13 patients who quit smoking in the intervention group, 10 did so during the hospitalization.  If non-respondents are assumed to be continuing smokers, the differences in rates of "quitting smoking for >1 week" and "not currently smoking" are not statistically significant.  Attrition details  Number lost to follow-up 62 intervention group, 55 control group  Attrition group differences  Not significant	cessation clinic populations is controversial and patients may have over-estimated quit rates.  Patients may have declined admission because of the restrictive smoking policies Limitations identified by review team Evidence gaps/future research recommendations Future research recommendations More careful studies of drug and alcohol treatment outcomes under different smoking interventions is needed Source of funding Other	

Review 6: Appendices

Kempf (1996)  Authors  Kempf & Stanley Year  1996  Aim of study To assess the effect of smoke free policy on patient intake and retention in residential treatment	Country USA Urban/Rural setting Not reported Secondary Care Setting Mental Health Source population Patients Staff Specific Ward(s)/Department(s) Only one treatment group	intervention/control  Method of allocation Investigator did not assign exposure Randomly assigned to programme on entering the campus Minimising of confounders not reported Smokefree implementation stage Smokefree in place (implementation date not reported) Where	of analysis  Primary outcomes Other consequence(s) - objective Recruitment into treatment programme Retention rates at 2 days and 2 weeks Follow-up periods Not applicable Method of analysis	Primary outcomes Relevant results - other 2% (n=2) of 105 adolescents assigned to the tobacco-free programme declined admission compared to 5% (n=5) of those assigned to the other programme.	Notes  Limitations identified by author(s)  None identified by author(s)  Limitations identified by review team
Authors  Kempf & Stanley Year 1996 Aim of study To assess the effect of smoke free policy on patient intake and retention in residential treatment	USA Urban/Rural setting Not reported Secondary Care Setting Mental Health Source population Patients Staff Specific Ward(s)/Department(s)	Investigator did not assign exposure Randomly assigned to programme on entering the campus Minimising of confounders not reported Smokefree implementation stage Smokefree in place (implementation date not reported) Where	Other consequence(s) - objective Recruitment into treatment programme Retention rates at 2 days and 2 weeks Follow-up periods Not applicable Method of analysis	Relevant results - other  2% (n=2) of 105 adolescents assigned to the tobacco-free programme declined admission compared to 5% (n=5) of those assigned to the other	author(s)  None identified by author(s)  Limitations identified by
Authors  Kempf & Stanley  Year  1996  Aim of study  To assess the effect of smoke free policy on patient intake and retention in residential treatment	Urban/Rural setting Not reported Secondary Care Setting Mental Health Source population Patients Staff Specific Ward(s)/Department(s)	Randomly assigned to programme on entering the campus Minimising of confounders not reported Smokefree implementation stage Smokefree in place (implementation date not reported) Where	Recruitment into treatment programme Retention rates at 2 days and 2 weeks Follow-up periods Not applicable Method of analysis	2% (n=2) of 105 adolescents assigned to the tobacco-free programme declined admission compared to 5% (n=5) of those assigned to the other	None identified by author(s)  Limitations identified by
Kempf & Stanley Year 1996 Aim of study To assess the effect of smoke free policy on patient intake and retention in residential treatment	Not reported  Secondary Care Setting  Mental Health  Source population  Patients  Staff  Specific Ward(s)/Department(s)	entering the campus Minimising of confounders not reported Smokefree implementation stage Smokefree in place (implementation date not reported) Where	programme Retention rates at 2 days and 2 weeks Follow-up periods Not applicable Method of analysis	to the tobacco-free programme declined admission compared to 5% (n=5) of those assigned to the other	Limitations identified by
Year S 1996 N Aim of study S To assess the effect of smoke free policy on patient intake and retention in residential treatment C	Secondary Care Setting Mental Health Source population Patients Staff Specific Ward(s)/Department(s)	Minimising of confounders not reported  Smokefree implementation stage  Smokefree in place (implementation date not reported)  Where	Retention rates at 2 days and 2 weeks Follow-up periods Not applicable Method of analysis	declined admission compared to 5% (n=5) of those assigned to the other	•
1996 N. Aim of study S. To assess the effect of smoke free policy on patient intake and retention in residential treatment C.	Mental Health  Source population  Patients  Staff  Specific Ward(s)/Department(s)	Smokefree implementation stage Smokefree in place (implementation date not reported) Where	Follow-up periods Not applicable Method of analysis	(n=5) of those assigned to the other	review team
Aim of study To assess the effect of smoke free policy on patient intake and retention in residential treatment S S	Source population Patients Staff Specific Ward(s)/Department(s)	Smokefree in place (implementation date not reported) Where	Not applicable  Method of analysis		
To assess the effect of smoke free policy on patient intake and retention in residential treatment C	Patients Staff Specific Ward(s)/Department(s)	(implementation date not reported) Where	Method of analysis	programme.	
smoke free policy on patient S intake and retention in residential treatment C	Staff Specific Ward(s)/Department(s)	Where	•		
intake and retention in S residential treatment C	Specific Ward(s)/Department(s)			İ	Evidence gaps/future research
residential treatment C	. ,,, ,	Manufal Haalila	Not reported	Pre allocation, 17% of 105 adolescents	recommendations
	Only one treatment group	Mental Health	Was Intention To Treat (ITT) analysis	assigned to the tobacco-free	Future research
settina e.		Smokefree coverage	conducted? (intervention QA)	programme declined admission	recommendations
	experienced a full site ban	Intervention campus	Not applicable	compared to 22% of those assigned to	Replication of the study in an
Study design R	Recruitment	Smokefree building(s)		the other programme, this difference	adult residential treatment
Randomised controlled trial R	Recruitment method	Smokefree doorways/entrances		was non-significant (p=0.38)	setting
Quality score A	All adolescents entering the	Smokefree grounds			Source of funding
+ t	treatment programme	Control campus:		Retention at 2 days is slightly higher in	Government
External validity score P	Population selection criteria	Smokefree building(s)		the programme without a smoke free	
- In	Inclusion criteria	Designated outdoor areas for smoking		policy (95% vs 91%), although this	
A	Adolescents who entered the	Supporting strategies/ interventions		difference is non-significant (p=0.43)	
p	programme during a one year	Cessation support			
p	period February 1994-February	Medical support for nicotine addiction		Retention at 2 weeks is slightly higher	
1	1995	available to all residents if nicotine		in the programme with a smoke free	
E	Exclusion criteria not reported	abstinence is part of the addiction		policy (80% vs 74%), although this	
9/	% participation agreement	treatment plan		difference is non-significant (p=0.37)	
2	210 applied for admission to the	Sample size			
p	programme	Total sample		Heavy smokers were much more likely	
4	4 not admitted due to	n=155 adolescents (figure cannot be broken		to drop out in the first 2 days of	
iı	inappropriateness and referral to	down by random allocation to intervention		treatment (p=0.005), although were	
О	other treatment	or control)		equally likely to drop out of either	
4	48 not admitted due to failure to	Sample characteristics: Age range 13-17		programme (p=1.0)	
s	show for intake appointment,	years, average 15.7 years; 82% male; 40%		, , ,	
	decision not to seek admission	African-American, 32% Hispanic; 28%			
ď	during initial phone contact or	Caucasian; average highest school grade			
	refusal of assigned treatment	completed 8 th ; 41% have health insurance;			
	programme (n=7)	80% have an arrest record (other than			
'		traffic offences); 85% (n=132) smoke			
1	158 adolescents admitted, smoking	cigarettes, of these 25% smoke 1-5 cigs/day,			
	data available for 155	36% smoke a half pack (6-15 cigs)/day; 39%			
	Potential sources of bias	smoke a pack or more (16-35 cigs)/day;			

Review 6: Appendices

Ctddataila	Donulation and satting	Method of allocation to Out	Outcomes and methods	Desults	Notes
Study details	Population and setting	intervention/control	of analysis	Results	
	Setting	Drug of preference: 63% marijuana/hashish,			
	The New Jersey Substance Abuse	17% heroin/cocaine, 13% alcohol, 7% other.			
	Treatment Campus, a 350 bed	Baseline comparison			
	residential substance abuse	Yes differences btw groups			
	treatment facility which	The only statistical difference between			
	incorporates a central intake unit	groups was the proportion of African-			
	and around the clock medical	Americans (more in the programme without			
	services.	a smoking policy, p=0.009)			
		Study sufficiently powered? (intervention			
		QA)			
		-			
Kvern (2006)	Country	Method of allocation	Primary outcomes	Primary outcomes	Limitations identified by
	Canada	Investigator did not assign exposure	Compliance - objective	Relevant results - compliance	author(s)
Authors	Winnipeg	Minimising of confounders not reported	Observation schedule to count number	Number of individuals smoking on the	None identified by author(s)
Kvern	Urban/Rural setting	Smokefree implementation stage	of individuals smoking on the property	property: Over 6 days of observation	NB: not written as an academic
Year	Not reported	Smokefree in place	(1 individual, made all observations at	covering 5 locations and 4 standard	journal article where
Unpublished	Secondary Care Setting	Smokefree grounds implemented 5 Jul 04	both time points); Number of contacts	break-times, one month pre-policy	limitations would be expected
Report (2005) and WCToH	Not Mental Health (Acute and/or	When assessed	security personnel have with people	n=314 people (tertiary care centre)	Limitations identified by
poster presentation (2006)	Maternity)	Before implementation – single time point	smoking on facility grounds; Number	and n=115 people (long-term care	review team
Aim of study	Source population	Policy compliance observation (31 May – 09	of complaints received about policy	facility) were observed smoking on	Limited detail for decision but
To evaluate the processes	Staff	Jun '04)	(data records).	facility grounds. Post-policy, at the	broad range of mostly cross-
used to implement	Source population demographics	After implementation – single time point	Other consequence(s) - objective	same times and locations one month	sectional measures in source
smokefree grounds policy	None reported	Policy compliance observation (26 Jul – 9	NRT support for in-patients (volume of	later, the number of people observed	settings.
Study design	Recruitment	Aug '04); Support for inpatients (NRT use)	patches and gum used); Information	smoking on facility grounds had	Evidence gaps/future research
Before-and-after study	Not applicable	(Jul-Sep '04)	sheet for patients and general public	reduced to n=32 people (tertiary care	recommendations
(with different sample after	Population selection criteria	After implementation – multiple time points	distribution (print requests); Support	centre) and n=6 people (long-term	None reported
intervention)	Inclusion criteria not applicable	Policy compliance security contacts (Jul '04,	for staff (volume of smoking cessation	care facility).	See study limitations above,
Policy compliance -	Most data from observation or	Aug '04, Sep '04)	medication costs reimbursements,		recommendations are for policy
observation	health authority records	Where	from data records)	Number of contacts security personnel	implementation, not research
Quality score	Exclusion criteria not applicable	Not Mental Health	Follow-up periods	have with people smoking on facility	Source of funding
-	As above	Smokefree grounds policy excludes mental	Follow-up period(s)	grounds: During the first month of	Government
External validity score	Potential sources of bias	health services and home-based services	2 months (Policy compliance –	smokefree grounds implementation,	
+	Not applicable	Smokefree coverage	observation)	the mean number of contacts per day	
	Setting	Smokefree building(s)		security personnel had with smokers	
	A number of Winnipeg Regional	Smokefree doorways/entrances		on the tertiary care facility grounds	
	Health Authority operations	Smokefree grounds		was 11.95, this reduced to 5.40	
	including Deer Lodge Centre (a long-	Supporting strategies/ interventions		contacts/day the following month, and	
	term care facility), Health Sciences	Written policy(ies)		further reduced to 4.89 contacts/day	
	Centre (a tertiary care facility),	Smokefree Policy; a Comprehensive		during the third month post-	

Review 6: Appendices

Study dotails	y details Penulation and setting	Method of allocation to	Outcomes and methods	Poculto	Notos
Study details	Population and setting	intervention/control	of analysis	Results	Notes
	community sites, Saint Boniface	Communications plan		implementation.	
	General Hospital and other long-	Implementation committee		Sub-group differences: The number of	
	term care facilities.	Smokefree Policy Working Group		contacts security personnel had with	
		Posters/signage		staff smokers reduced over the first 3	
		Signage; no-smoking symbols painted on		months of smokefree grounds	
		pavements + driveways		implementation from 22 to 8 to 2.	
		Staff meetings		Contacts with in-patient smokers	
		Staff letters/payslip notes		changed from 65 to 14 to 16; contact	
		Posted notices, pay stub inserts, facility		with visitor smokers reduced from 173	
		newsletters		to 86 to 26; and contacts with	
		Cessation support		contractor smokers reduced from 3 to	
		Staff: Information resources, on-site		0 during the first 3 months of	
		cessation groups		smokefree grounds.	
		Pharmacotherapies/NRT			
		Staff: reimbursement for smoking cessation		Number of complaints received about	
		medication		policy: Three months after smokefree	
		In-patients: prescribing aids to assist		grounds policy implementation, the	
		appropriate NRT		long-term care facility reported 1	
		Temporary abstinence support		complaint about non-compliance, the	
		In-patients		tertiary care facility reported 3	
		Moved ashtrays/shelters		complaints and quality managers and	
		To the site periphery		patient representatives reported	
		Staff training		having had "few, if any" complaints.	
		Admissions training for new staff (inform		Relevant results - other	
		policy, identify NRT needs); Security staff		NRT support for in-patients: From a	
		trained to address non-compliance with a		pre-implementation utilisation level of	
		'graded approach' – used info sheet as an		nil for NRT support for in-patients,	
		aid, ask to extinguish cigarette or move off-		during the first 3 months of smokefree	
		site.		grounds, one hospital reported using	
		Other		just under 150 NRT patches and a	
		Media (paid and earned) to inform public		tertiary care facility reported using	
		and patient groups; health organisations'		approximately 550 NRT patches and	
		websites; bilingual information sheet for		650 pieces of NRT gum.	
		inpatients and general public			
		Sample size		Bilingual information sheet for	
		Total sample		patients and general public, print	
		Data reported from a range of hospitals and		requests: Post-policy implementation,	
		care facilities.		acute care facilities made 3 orders for	
		Baseline comparison		a total 1500 copies of the bilingual	

Review 6: Appendices

Ctd., dataila	Demulation and satting	Method of allocation to	Outcomes and methods	Deculte	Nietes
Study details	Population and setting	intervention/control	of analysis	Results	Notes
		Not applicable Study sufficiently powered? Not reported		information sheet for patients and general public; community area offices made 5 orders for 625 copies and long-term care facilities made 2 orders for 100 copies.	
				Smoking cessation medication costs reimbursement for staff smokers: After smokefree grounds policy implementation, the tertiary care facility reported 50 requests for	
				reimbursement of staff's smoking cessation medication costs (total staff n=5600), the long-term care facility reported 7 requests for reimbursement of staff's smoking cessation	
				medication costs (total staff n=970), and Community care reported 9 reimbursement requests. Attrition details Not applicable	
Martínez (2008)	Country	Method of allocation	Primary outcomes	Primary outcomes	Limitations identified by
	Spain	Not applicable	Compliance - subjective	Relevant results - compliance	author(s)
Authors	Urban/Rural setting	Smokefree implementation stage	Number of hours exposed to	Number of hours exposed to	Identified by author(s)
Martínez et al.	Not reported	Smokefree in place	environmental tobacco smoke during	environmental tobacco smoke during	Repeated cross-sectional and
Year	Secondary Care Setting	A smoke free policy was introduced	their hospital duty; whether	their hospital duty:	comparable surveys, therefore
2008	Not Mental Health (Acute and/or	progressively from '97: in '03, smoking was	employees smoked in 12 selected		some selection bias due to
Aim of study	Maternity)	only allowed in 1 smoking area, exclusively	areas (e.g. nursing rest areas,	A smokefree policy was introduced	selective participation is
To identify the extent of	Source population	for employees. In Jul '05, the Hospital	cafeteria, offices, and lifts) (both self-	progressively from 1997: in 2003,	probable.
smoking and compliance	Staff	became entirely smoke-free.	report)	smoking was only permitted in one	
with tobacco restrictions	Source population demographics	When assessed	Other consequence(s) - subjective	smoking area exclusively for	The use of self-reported
among employees where a	Smoking status	After implementation – multiple time points	Smoking prevalence; Smokers: number	employees, and in July 2005 the	smoking status can cause
smoke-free policy was	"The sample sizes were estimated	2001, 2002 and 2004 (all pre-full ban	of cigarettes smoked per day, previous	Hospital became entirely smoke-free.	errors in
progressively introduced	taking into account the smoking	implementation) 2006 (post-full ban	attempts to quit and readiness to quit	In a series of annual cross-sectional	classification in intervention
Study design	prevalence among healthcare	implementation)	smoking (all self-report)	surveys from 2001-2006, hospital staff	studies of smoking cessation,
Interrupted time series	professionals in Catalonia in 1998	Where	Follow-up periods	were asked to estimate the number of	but
4 surveys between 2001-	(35%) and assuming a 95%	Not Mental Health	Not applicable	hours they are exposed to	it is an adequate form of
2006	confidence level and an error ±4."	Smokefree coverage	Method of analysis	environmental tobacco smoke during	classifying smokers in
Quality score	[p.89]	Other	Method(s) of analysis	their shift. The proportion of	observational

Review 6: Appendices

Chirdre dataile	Demulation and catting	Method of allocation to	Outcomes and methods	Deculte	Notes
Study details	Population and setting	intervention/control	of analysis	Results	Notes
+ External validity score +	Recruitment Recruitment method Not fully reported. (An interviewer administered questionnaire to preselected employees.) Population selection criteria Inclusion criteria not reported Data were obtained from a 'representative sample' of employees of the Catalan Institute of Oncology Exclusion criteria not reported % participation not reported Potential sources of bias Not described - only a power calculation. Setting The Catalan Institute of Oncology, a Comprehensive Cancer Centre in Barcelona	the Hospital became "entirely smoke-free" in 2005  Supporting strategies/ interventions Closure of smoking rooms Staff training For nurses: tobacco control educational and training courses Sample size Total sample n=188 in 2001, n=186 in 2002, n=206 in 2004, n=237 in 2006  Sample characteristics: Occupation 2001 20% doctors 34% nurses 56% administrative employees 35.3% other; 2002 24.3% doctors 32.3% nurses 46.7% administrative employees 30.7% other; 2004 17.2% doctors 30% nurses 31.3% administrative employees 47.8% other; 2006 15.2% doctors 32.6% nurses 37% administrative employees 35.7% other.  Smoking status: 2001 34.5% smokers 38.3% never smokers 27.1% former smokers; 2002 32.8% smokers 44.6% never smokers 22.6% former smokers; 2004 34% smokers 37.9% never smokers 28.2% former smokers; 2006 30.6% smokers 39.4% never smokers 30.1% former smokers.  Baseline comparison Not applicable Study sufficiently powered?	Computed the proportion of participants according to their response using the Statistical Package for Social Sciences 11.0	employees who reported working in a smokefree environment (i.e. reported exposure to ETS for zero hours during their shifts) increased from 33.0% (95% CI: 26.2-39.7) in 2001 (pre-implementation) to 91.4% (95% CI: 87.3-94.6) in 2006 (1 year post-implementation). One year after smoke-free implementation, some hospital employees still reported being exposed to ETS during their shifts: 5.3% (95% CI: 2.4-8.1) were exposed for <1 hour in 2006 (a decrease from 46.3% in 2001 (95% CI: 39.1-53.4)); and 1% (95% CI: 0-2.2) were exposed for 1-4 hours in 2006 (a decrease from 18.1% in 2001 (95% CI: 12.6-23.6)).  2001: None 33% (95% CI: 26.3-39.7) <1h 46.3% (95% CI: 39.1-53.4) 1-4h 18.1% (95% CI: 12.6-23.6) >4h 2.1% (95% CI: 0.5-4.14) 2002: None 31.2% (95% CI: 24.5-37.8) <1h 47.3% (95% CI: 40.1-54.5) 1-4h 17.2% (95% CI: 1.86-22.7) >4h 4.3% (95% CI: 1.38-7.21) 2004: None 55.3% (95% CI: 48.4-62.2) <1h 38.6% (95% CI: 31.8-45.4) 1-4h 5.5% (95% CI: 2.3-8.8) >4h 0.5% (95% CI: 0.5-1.4) 2006: None 91.4% (95% CI: 87.3-94.6) <1h 5.3% (95% CI: 2.4-8.1) 1-4h 1% (95% CI: 0-2.2) >4h 0%  Whether employees smoked in selected smokefree areas: In 2001 "few smokers" (no data given) reported to have smoked inside the	studies. Furthermore, the questionnaire was interviewer administered, and this methodology has shown higher estimates of sensitivity and specificity than self-administered questionnaires. Limitations identified by review team Evidence gaps/future research recommendations None reported Source of funding Other

Review 6: Appendices

Study details	Population and setting	Method of allocation to	Outcomes and methods	Results	Notes
Study actums	r opalation and setting	intervention/control	of analysis	Results	Notes
				employee respondents reported	
				smoking inside the nursing rooms. In	
				2004 and 2006, no employees	
				reported smoking in the smoke-free	
				cafeteria and the employees' rest	
				areas.	
				Relevant results - other	
				Smoking prevalence: Employee	
				smoking prevalence had slightly	
				decreased from 34.5% (95% CI: 27.7-	
				41.2) in 2001 (before the complete	
				ban) to 30.6% (95% CI: 24.7-36.4) in	
				2006 (after the complete ban). Sub-	
				group differences: Smoking prevalence	
				among doctors decreased from 20.0%	
				in 2001 (95% CI: 6.7-33.2) before the	
				complete ban implementation to	
				15.2% in 2006 (95% CI: 2.9-27.4), after	
				the complete ban implementation;	
				decreased among nurses, from 34.0%	
				in 2001 (95% CI: 24.4-43.5) to 32.6% in	
				2006 (95% CI: 22.8-42.3); decreased	
				among administrative employees,	
				from 56.0% in 2001 (95% CI: 36.5-	
				75.4) to 37.0% in 2006 (95% CI: 18.7-	
				55.2); and remained the same among	
				Other employees at 35.3% in 2001	
				(95% CI: 19.1-51.2) and 35.7% in 2006	
				(95% CI: 21.2-50.2).	
				Smokers: Number of cigarettes	
				smoked per day: One year after the	
				complete ban was implemented, in	
				2006 48.8% employees smoked <10	
				cigs/day (95% CI: 35.3-60.7), an	
				increase from 30.8% in 2001 (95% CI:	
				24.8-51.19). In 2001, 61.5% of	
				employee smokers smoked 10-20	
				cigs/day (95% CI: 47.7-74.3),	

Review 6: Appendices

Ctddataila	Donulation and catting	Method of allocation to	Outcomes and methods	Deculte	Notos
Study details	Population and setting	intervention/control	of analysis	Results	Notes
				decreasing to 37.2% in 2006 (95% CI:	
				24.6-49.3), a year after complete ban	
				implementation. Hospital employees	
				smoking >20 cigs/day increased	
				between 2001 (pre-implementation of	
				the complete ban) and 2006 (post-	
				implementation) from 7.7% (95% CI:	
				0.7-13.2) to 14.0% (95% CI: 5.1-22.8).	
				Smokers: Previous attempts to quit:	
				Hospital employee smokers reporting	
				having attempted to quit smoking at	
				least once decreased from 64.6% in	
				2001 (95% CI: 52.0-76.0), before the	
				implementation of a complete ban to	
				42.4% in 2006 (95% CI: 29.8-55.0), 1	
				year after the implementation of a	
				complete ban.	
				Smokers: Readiness to quit: Hospital	
				employee smokers expressing	
				readiness to quit increased slightly	
				from 40.3% in 2001 (95% CI: 28.4-	
				52.2), before the implementation of a	
				complete ban to 58.6% in 2006 (95%	
				CI: 55.4-61.8), 1 year after the	
				implementation of a complete ban.	
				Attrition details	
				Not applicable	
Matthews (2005)	Country	Method of allocation	Primary outcomes	Primary outcomes	Limitations identified by
	USA	Investigator did not assign exposure	Compliance - subjective	Relevant results - compliance	author(s)
Authors	North Carolina	Minimising of confounders not reported	Staff: anticipating/reporting an	Data staff: instances of contraband	Identified by author(s)
Matthews et al.	Urban/Rural setting	Smokefree implementation stage	increase in patients' smoking-related	Pre-implementation, 2 of the 14	Diagnostic differences in the
Year	Not reported	Smokefree in place	contraband	nursing staff respondents anticipated	patient populations before and
2005	Secondary Care Setting	Implemented 21 Oct '02	Compliance - objective	an increase in patients' smoking-	after implementation of the
Aim of study	Mental Health	When assessed	Clinical data patients: number of	related contraband, there was an	smoking ban; as patients only
To evaluate implementation	Source population	Before implementation – single time point	instances of smuggling smoking-	increase to 7 of 13 respondents	remain on unit for up to 3 days,
of a smoking ban on an	Patients	Clinical data 3 months pre-ban; other data	related contraband	reporting an increase in contraband	cannot comment longer period
acute crisis stabilization	Staff	not reported	Other consequence(s) - objective	post-implementation (p=0.05).	benefits. In addition, the

Ctudu dotoila	Donulation and satting	Method of allocation to	Outcomes and methods	Results	Notes
Study details	Population and setting	intervention/control	of analysis	Results	Notes
(psychiatric) unit for men	Nursing staff	After implementation – single time point	Clinical data patients: number of	[Direction of effect does not support	patient sample consisted solely
Study design	Specific Ward(s)/Department(s)	Clinical data 3 months post-ban; other data	patients who required seclusion or	smokefree]	of men, 95% of whom were
Before-and-after study	Male acute crisis stabilization unit	not reported	restraint; the number of episodes of		involuntarily committed.
(with different sample after	Source population demographics	Where	seclusion or restraint; number of	Clinical data patients: No significant	Finally, staff perceptions of
intervention)	Health status	Mental Health	patients who committed at least one	differences were found between the 3	increased contraband, not
Quality score	Approx. 95% are admitted to the	Smokefree coverage	episode of assault or self-harm;	months before and 3 months after the	supported by the data, may
-	unit involuntarily	Not reported	number of episodes of assault or self-	ban was implemented related to the	suggest problems with data
External validity score	Sex	Described as "smoking ban"	harm.	total number of instances of	collection.
-	100% male	Supporting strategies/ interventions		contraband.	Limitations identified by
	None reported	Cessation support	Data staff: absenteeism (the number	Relevant results - other	review team
	Staff	Patients - education about nicotine	of callouts (i.e., scheduled staff not	Clinical data patients: No significant	Paper lacks detail on
	Recruitment	addiction and withdrawal	coming in for their shift))	differences were found between the 3	methods/analysis to answer
	Not applicable	Pharmacotherapies/NRT	Follow-up periods	months before and 3 months after the	this
	Population selection criteria	Patients - given nicotine gum (up to 12 mg	Follow-up period(s)	ban was implemented related to the	Evidence gaps/future research
	Inclusion criteria not reported	per day was typically prescribed) or patches	6 months	total number of patients who required	recommendations
	(staff survey)	(offered in 7 mg, 14 mg, or 21 mg strengths	Method of analysis	seclusion or restraint; to the total	Future research
	Inclusion criteria not applicable	(depending on the number of cigarettes the	Method(s) of analysis	number of patients who committed at	recommendations
	(clinical data)	patients had reported smoking prior to	Categorical data by Chi Square except	least one episode of assault or self-	To determine whether there
	Exclusion criteria not reported	admission)) to ease withdrawal symptoms.	in cases of a low frequency in one of	harm; or to the total number of	are any post-discharge benefits
	% participation agreement	Sample size	the cells, when Fischer's exact (two-	episodes of assault or self-harm. A	or possible risks from abrupt
	(staff survey) - Staff 58% (pre-ban)	Total sample	tailed) test was substituted.	significant difference was found in the	smoking cessation in acute
	54% (post-ban)	Patients n=420 admissions (pre-ban) n=428	Continuous data were assessed using	number of episodes of seclusion or	psychiatric patients.
	% participation not reported	admissions (post-ban)	a Student's t test.	restraint between the 3 months before	Source of funding
	(clinical data) not relevant	Sample characteristics: 100% males. There		and 3 months after the ban was	Not reported
	Potential sources of bias	were no statistically significant differences		implemented (Chi-square = 7.11, df=1,	
	Not applicable for patient data (no	between the pre- and post-ban patient		p<0.01), however one non-smoker	
	recruitment, data taken from	groups related to the number of admissions,		patient was responsible for nine	
	records); No inclusion/exclusion for	average daily census, or average patient		episodes of restraint during the post-	
	staff, low participation rate: 58%	age pre- and post-implementation. A		ban period; when that patient was	
	(pre-ban) 54% (post-ban)	statistically significant difference was found		excluded from the analysis, no	
	Setting	in the diagnostic composition of the patient		significant difference existed (Chi-	
	An 18-bed acute crisis stabilization	groups before and after implementation		square =1.74, df=1, not significant).	
	unit where all male patients are first	(Chi-square=45.6, df=2, p<0.001). The		(No further data reported.) Results in	
	admitted, for up to 3 days, by which	authors reanalysed the data, combining two		favour of smokefree.	
	time patients are either discharged	categories to assess whether a shift in			
	or referred to the male acute	diagnostic practices had occurred. A		Data staff: absenteeism	
	treatment unit. The unit is within	statistically significant difference remained		No significant difference was found in	
	Dorothea Dix State Psychiatric	(Chi-square=7.76, df=1, p<0.01).		the number of callouts (i.e., scheduled	
	Hospital, which provides care to			staff not coming in for their shift) in	
	Freezy p. orraco care co		l	, joi enen sinjej in	

Review 6: Appendices

Ctd., dataila	Demulation and satting	Method of allocation to	Outcomes and methods	Dogulto	Notes
Study details	Population and setting	intervention/control	of analysis	Results	Notes
	people in the south central region of North Carolina. Approx. 3,000 patients (1,800 men, 1,200 women) are admitted to adult psychiatry service per year (approx. 95% involuntarily).	Nursing staff n=14 (pre-ban) n=13 (post-ban)  Baseline comparison  Not applicable  Study sufficiently powered?  Not reported		the 3 months before the ban was implemented (36/252 shifts reported at least 1 callout) and the 3 months after the ban was implemented (38/252 shifts reported at least 1 callout). No further statistical information is available. Results in favour of smokefree.  Attrition details	
				Not applicable	
Nagle (1996)	Country	Method of allocation	Primary outcomes	Primary outcomes	Limitations identified by
	Australia	Investigator did not assign exposure	Compliance - objective	Relevant results – compliance	author(s)
Authors	New South Wales	Smokefree implementation stage	Number of smokers (anyone who was	A discrepancy is noted in Table 3 of	Identified by author(s)
Nagle, Schofield & Redman	Urban/Rural setting	Smokefree in place	either lighting, stubbing out, or	Nagle et al 1996 (p.202) between the	Observations are only from two
Year	Urban	Indoor - state legislation since 1988; partial	smoking a cigarette, pipe or cigar) and	raw data and percentages given: the	hospitals, findings may not be
1996	Intervention hospital	outdoor – hospital/local policy (in 1991 in	non-smokers observed in a particular	"n/total n" figures do not correspond	generalizable and the impact of
Aim of study	Rural	H1, already in place in H2)	outdoor site; locations of outdoor	to the (%) figures for Hospital 1 at	the introduction of smokefree
To describe the type and	Control hospital	When assessed	smokers observed (mapped sites	Time 1 (32% and 68%, also quoted in	outdoor zones observed in one
location of smokers on the	Secondary Care Setting	Before implementation – single time point	divided into those <10m from hospital	the text on p.202 and the abstract).	only. Rainy weather reduced
grounds of smoke-free	Not Mental Health (Acute and/or	2 weeks pre-implementation at H1 (both H1	entrances and those >10m and <50m	From our calculations, the Chi-square	the observation periods at time
public hospitals and to	Maternity)	and H2) in 1991	from hospital entrances); number of	test results do correspond to the	2 and a greater proportion of
observe the impact of	Source population	After implementation – single time point	'staff' (anyone wearing a uniform, or a	"n/total n" figures as printed and we	observations was lost from the
introducing smoke-free	Patients	1 month post-implementation at H1 (both	hospital identification badge, or	believe the percentages may be	intervention hospital due to
signs in outdoor areas of	Staff	H1 and H2) in 1991	carrying a stethoscope), 'patient''	incorrect (by our calculations, 18%	rain. The control and
the hospital grounds.	Visitors	Where	(wearing night wear, or a hospital	and 82% for Hospital 1 at Time 1). As	intervention hospital varied at
Study design	Source population demographics	Not Mental Health	gown, or a patient wrist band), or	the two percentages are the only	baseline by urban/rural
Before-and-after study	None reported	Smokefree coverage	'visitor' (those not classified as staff or	discrepant figures in the data in Table	location and size.
(with different sample after	Recruitment	Smokefree building(s)	patient) outdoor smokers or non-	3, we have made the assumption that	Limitations identified by
intervention)	Not applicable	Smokefree grounds	smokers. (Reliability: a pilot	the frequencies data is correct.	review team
Non-participant	Population selection criteria	Both H1 and H2 retained "smoking areas"	observation circuit made by both	Number of smokers observed: In the	See note in the column to the
observation	Inclusion criteria not applicable	within the grounds	observers simultaneously and	intervention hospital 2 weeks before	left. The authors report a
Quality score	No recruitment, observation	Supporting strategies/ interventions	independently at H1 was conducted	the implementation of smokefree	decrease from 32% to 28% in
+	Exclusion criteria	Implementation committee	before the study with 98.5% inter-	areas in the grounds (T1), 18% of all	violations, whereas the raw
External validity score	Children <12 years excluded from	H1: Formed by occupational health and	rater agreement.)	outdoor smokers (105/593) used the	data suggests a different
+	counts; observations made during	safety team with reps from NSW Cancer	Secondary outcomes	outdoors sites selected to become	direction of effect, an increase
	rainy weather excluded from	Council, National Heart Foundation, hospital	Not applicable	smokefree. There was a significant	in violations from 18% to 28%.
	analysis.	management, unions, and study's lead	Follow-up periods	increase to 28% of all outdoor smokers	Evidence gaps/future research
	% participation agreement	author	Follow-up period(s)	(83/301) observed in those sites 1	recommendations

Review 6: Appendices

Charles debelle	Study dotails   Donulation and cotting	Method of allocation to	Outcomes and methods	Bassika	Natas
Study details	Population and setting	intervention/control	of analysis	Results	Notes
	Not applicable	Posters/signage	6 weeks	month following the implementation	None reported
	Potential sources of bias	H1: all signs displayed either the words "No	Method of analysis	of smokefree outdoor areas signage	Source of funding
	Setting	Smoking" or the symbol and all were	Method(s) of analysis	(T2) (Chi-square=11.71, df=1,	Not reported
	Hospital 1 (intervention): A large	attached to the outer walls of the building in	Outdoor smoking rate, description of	p<0.001). In the control hospital, there	
	urban teaching hospital of 530 beds.	22 sites (16%); H2: signs displayed the	outdoor smokers and location of	was no significant change in the	
	Hospital 2 (control): A smaller rural	words "You are now entering a smoke-free	smokers were calculated as	proportion of all outdoor smokers who	
	hospital of 156 beds with similar	environment, please extinguish your	proportions of the total people (or	smoked in outdoor sites with	
	case mix to H1.	cigarette" and were positioned at the	smokers) observed on the grounds.	smokefree signage at T1 (48%,	
		entrance of the site accompanied by an	Effectiveness of smokefree signs was	62/130) and at T2 (46%, 68/148) (Chi-	
		ashtray in 11 sites (16%).	calculated as the percentage of all	square=0.09, df=1, p=0.771).	
		Staff letters/payslip notes	outdoor smokers who were observed		
		H1: Newsletters notified staff	smoking in these targeted sites, in	Locations of outdoor smokers	
		Other	both hospitals, before and after the	observed: There is limited detail about	
		H1: Policy launch incorporated into World	introduction of the signs in H1. Any	which outdoor sites at the control	
		No Tobacco Day Activities. Staff notified by	changes from pre-test to post-test in	hospital (H2) were smoke-free and	
		bulletin boards and their supervisors.	the intervention hospital (H1) were	which were smoking areas, but the	
		Sample size	compared with changes from pre-test	authors note that, in the main	
		Control/Comparison sample	to post-test in the control hospital	entrance site "clear geographical	
		Hospital 2: T1 n=2414 observations; T2	(H2).	boundaries existed and the smoke-free	
		n=1943 observations. 67 sites mapped and	Was Intention To Treat (ITT) analysis	signs were positioned at all entries to	
		observed at different time points over 7	conducted? (intervention QA)	the area with the wording 'You are	
		days: 3 courtyards, 5 main entrances, 22	Not applicable	now entering a smoke-free	
		secondary entrances, 2 covered exit		environment, please extinguish your	
		passageways, 16 verandas, 1 internal and 3		cigarette'. Only 7% of all out-door	
		external firestairs, 7 pathways >10m and		smokers were observed in the main	
		<50m from any entrance, and 8 lawns/car		entrance location" in violation of the	
		parks >10m and <50m from entrances.		signs at T1 and T2. Sites within 10m of	
		Intervention sample		entrances and exits of the control and	
		Hospital 1: T1 n=4252 observations; T2		intervention hospitals were more	
		n=2787 observations. 135 sites mapped and		popular with outdoor smokers at both	
		observed at different time points over 7		time points (82% (T1), 82% (T2) and	
		days: 8 courtyards, 5 main entrances, 8		90% (T1), 93% (T2) respectively) than	
		secondary entrances, 9 covered exit		sites more than 10m and less than	
		passageways, 88 verandas, 5 internal and 3		50m from entrances in exits of the	
		external firestairs, 9 pathways >10m and		control and intervention hospitals.	
		<50m from any entrance, and 4 lawns/car		These two zones are not further sub-	
		parks >10m and <50m from entrances		divided in the report, however, into	
		Baseline comparison		those with smokefree sites and those	
		Yes differences btw groups		with smoking areas.	

Review 6: Appendices

Ctudu dotoilo	Donulation and satting	Method of allocation to	Outcomes and methods	Dogulto	Notes
Study details	Population and setting	intervention/control	of analysis	Results	Notes
		Intervention (H1) and Control hospitals (H2) varied in size and urban/rural location but there was no significant difference in the proportions of observed outdoor smokers classified as staff, patients or visitors at baseline (Chi-square=4.72, df=2, p<0.095). Study sufficiently powered? (intervention QA)  Not reported		Number of staff, patient and visitor outdoor smokers: At both the control and intervention hospitals overall, patients (those observed wearing night wear, or a hospital gown, or a patient wrist band) made up 5-16% of all outdoor smokers observed, visitors (those not classified as staff or patients) made up 33-40% of all those observed as smokers outdoors, and staff (anyone observed wearing a uniform, or a hospital identification badge, or carrying a stethoscope) comprised 47-61% of all outdoor smokers observed. There was a significant difference in the proportions of observed outdoor smokers classified as staff at the control hospital (61%) compared with staff at the intervention hospital (47%) (Chi-square=11.81, df=2, p<0.003). These three groups are not further sub-divided, however, into those complying by smoking in the outdoor smoking areas and those violating the policy by smoking in the outdoor sites with smokefree signage.  Attrition details	
Patten (1995)	Country	Method of allocation	Primary outcomes	Not applicable  Primary outcomes	Limitations identified by
	USA	Investigator did not assign exposure	Compliance - objective	Relevant results - compliance	author(s)
Authors	Minnesota	Minimising of confounders not reported	Patient behavioural indicators of	Compliance - objective	Identified by author(s)
Patten et al.	Urban/Rural setting	Smokefree implementation stage	acting out (frequency of smoking in	Patient behavioural indicators of	Low response rate at follow-up
Year	Not reported	Smokefree in place	the hospital room, frequency of	acting out: The frequency of smoking	limits the extent to which
1995	Secondary Care Setting	Implemented 1 Jan '91	additional nursing assistance) (data	in the hospital room increased	findings can be generalised. No
Aim of study	Mental Health	When assessed	from patient charts)	significantly pre- and post-	biochemical validation of
To evaluate the effects of	Source population	Before implementation – single time point	Other consequence(s) - subjective	implementation (from 0 to 18, Chi-	psychiatric patients' smoking
the smokefree policy on the	Patients	Records data 3 months pre-implementation	Staff perceptions of whether policy	square=17.719, df=1, p<0.05) and the	status.

Study dotails	Donulation and catting	Method of allocation to	Outcomes and methods	Results	Notes
Study details	Population and setting	intervention/control	of analysis	Results	Notes
behavioural functioning of	Staff	After implementation – single time point	had affected the occurrence of rule	need for additional nursing assistance	Limitations identified by
patients and on staff	Source population demographics	Records data 3 months post-	infractions (self-reported); Patients'	increased significantly pre- and post-	review team
attitudes. Also to examine	Health status	implementation; Patient survey 16-18	long-term smoking status; Patient use	implementation (from 2 to 18, Chi-	risk self-selection bias,
long term smoking status of	PATIENTS Diagnosis: Mood	months post-discharge; Staff survey 6	of cessation support during	square=12.543, df=1, p<0.05). The	unvalidated outcome
patients who were admitted	disorders 32% (pre-ban) 35% (post-	months post-implementation	hospitalisation; Patient use of	authors note that 17 of the 18	measures, no control group
to hospital after	ban); Adjustment disorders 19%	Where	cessation following hospital discharge	instances of additional nursing	Evidence gaps/future research
implementation of the	(pre-ban) 19% (post-ban); Psychotic	Mental Health	(all self-reported)	assistance "involved the same patient,	recommendations
smokefree policy	disorders not elsewhere classified	Locked inpatient psychiatric unit	Other consequence(s) - objective	who was reportedly distressed	Evidence gaps
Study design	11% (pre-ban) 16% (post-ban);	Smokefree coverage	Patient medication use and patient	because she was not able to smoke.	Little known about the long
Before-and-after study	Schizophrenia 11% (pre-ban) 6%	Smokefree building(s)	behavioural indicators of acting out	The patient was a female smoker who	term smoking status of
(with different sample after	(post-ban); Psychoactive substance	Smokefree grounds	(left against medical advice, use of	was also responsible for the only	psychiatric patients after
intervention)	use disorders 7% (pre-ban) 8% (post-	Ban exclusions	restraints, seclusion, television	recorded patient complaint related to	hospital admission in a
records data (all), staff	ban); Axis II disorders 4% (pre-ban)	Patients with off-unit privileges, at an	monitors use) (data from patient	a smoking issue" [p376].	smokefree unit
survey (some outcome	4% (post-ban); Organic mental	appropriate level, were granted brief passes	charts); number of patient	Relevant results - other	Future research
measures))	disorders 4% (pre-ban) 3% (post-	to leave the building unaccompanied to	consultations to the Nicotine	Other consequence(s) - objective	recommendations
Cross-sectional study	ban); Anxiety disorders 4% (pre-ban)	smoke ("very few patients")	Dependence Center (records);	Patient medication use: No significant	Research to determine which
patient post-ban survey,	2% (post-ban); Psychoactive	Supporting strategies/ interventions	Recorded patient complaint	differences were found in total p.r.n.	smoking cessation procedures
staff survey (some post-ban	substance induced organic mental	Implementation committee	investigations related to smoking.	medication use (Chi-square=1.337,	are most effective and
outcome measures)	disorders 2% (pre-ban) 2% (post-	Cessation support	Follow-up periods	df=1, p=0.249) or in the percentage of	acceptable to psychiatric
Quality score	ban); Axis III disorders 1% (pre-ban)	Patients' weekly support group led by	Follow-up period(s)	patient days with p.r.n. medication	patients.
+	1% (post-ban); Organic mental	Nicotine Dependence Center	6 months (clinical records data)	(Chi-square=1.937, df=1, p=0.166)	Source of funding
External validity score	disorders (axis III) 0% (pre-ban) 1%	Pharmacotherapies/NRT	Not applicable	before and after the implementation	Not reported
+	(post-ban); Somatoform disorders	Nicotine gum (patients)	staff survey, patient survey	of the policy. [In favour of smokefree]	
	2% (pre-ban) 2% (post-ban); Others	Other	Method of analysis	Patient behavioural indicators of	
	2% (pre-ban) 2% (post-ban)	Staff education sessions on the treatment of	Method(s) of analysis	acting out: Two patients left against	
	Speciality care	nicotine dependence; written information	To asses the effects of the policy on	medical advice post-implementation	
	PATIENTS Treatment duration 12.5	for patients	patients' behaviours and medication	and none left pre-implementation	
	(SD=10.8) days (pre-ban) 11.6	Sample size	use, data from pre-ban period and	however the difference in rates was	
	(SD=11.7) days (post-ban): Range 1-	Total sample	post-ban period were compared using	not significant (Chi-square=1.961,	
	53 days (pre-ban) 1-70 days (post-	PATIENTS (chart data sample) n=184 (pre-	Fisher's exact t-test. t-tests and Chi-	df=1, p=0.500); nor was the rates in	
	ban)	ban), n=178 (post-ban)	square tests used, and two-tailed p	use of restraints before and after the	
	Smoking status	Sample characteristics = Source population	values of <0.05 were considered	implementation of the policy. (Chi-	
	PATIENTS Smoker 43.3% (pre-ban)	characteristics. No statistically significant	evidence of statistical significance.	square=2.088, df=1, p=0.175).	
	33.3% (post-ban); Mean years of	differences in age, sex, treatment duration,		Seclusion rates were significantly	
	smoking (smokers only) 16.2	psychiatric diagnosis, smoking status,		lower post-implementation (Chi-	
	(SD=11.0) (pre-ban) 16.9 (SD=12.6)	cigarettes smoked per day, or number of		square=6.944, df=1, p<0.05) and the	
	(post-ban) Range 1-55 years (pre-	years smoking between the pre-ban and		rates of television monitors use was	
	ban) 1-64 years (post-ban);	post-ban samples.		significantly lower post	
	Cigarettes per day (smokers only)	PATIENTS (survey sample) n=19 (post-ban)		implementation (Chi-square=19.113,	

Review 6: Appendices

Study details P	Population and setting	Method of allocation to	Outcomes and methods	Poculto	Notos
	Population and setting	intervention/control	of analysis	Results	Notes
	mean 27.1 (SD=17.8) (pre-ban) 28.7	Sample characteristics: 18/19 smokers		df=1, p<0.05). [In favour of smokefree]	
	(SD=28.7) (post-ban) Range 5-100	(95%)		Patient cessation support: There was	
	(pre-ban) 5-170 (post-ban)	STAFF (survey sample) n=137 (pre-ban)		no change in the number of	
	Age	n=126 (post-ban)		consultations to the Nicotine	
	PATIENTS Mean age 39.3 (SD=16.2)	Sample characteristics - Smoking status:		Dependence Center from the pre-	
	years (pre-ban) 39.3 (SD=18.6) years	Current smokers 9.5% (pre-) 7% (post-),		implementation to the post-	
	(post-ban) Range 11-82 years (pre-	former smokers 36.5% (pre-) 26% (post-),		implementation period. N=13 patients	
	ban) 14-83 years (post-ban)	never smokers 52.0% (pre-) 63% (post-), no		attended the Center's weekly support	
	Sex	response 2.0% (pre-) 4% (post-). Occupation:		group.	
	PATIENTS Male 40.8% (pre-ban)	Responses from staff psychiatrists and		Recorded patient complaint	
	48.3% (post-ban)	psychologists, resident physicians, nurses,		investigations related to smoking:	
	Recruitment	nurse clinicians, psychiatric social workers,		"The patient was a female smoker	
	Recruitment method	activity therapists and unit assistants from		who was also responsible for the only	
	Patient survey – patients mailed a	all 3 units (pre-). 90% (post-) work involved		recorded patient complaint related to	
	form asking for permission to call	direct contact with patients in the		a smoking issue" [p376]	
	them for a telephone interview.	psychiatric units.			
	Those returned signed informed			Other consequence(s) - subjective	
	consent were telephoned 16-18	Rev 7: STAFF (survey sample) n=137 (pre-		Occurrence of rule infractions: Post-	
	months after discharge from	ban) n=126 (post-ban)		implementation, staff rated whether	
	hospital. Staff survey – distributed	Sample characteristics - Smoking status:		the smokefree policy in the adult	
	to staff in the units (no further	Current smokers 9.5% (pre-) 7% (post-),		psychiatric (locked and unlocked) units	
	details).	former smokers 36.5% (pre-) 26% (post-),		had affected the 'occurrence of rule	
	Not applicable	never smokers 52.0% (pre-) 63% (post-), no		infractions'. 58% all staff perceived an	
	chart data	response 2.0% (pre-) 4% (post-). Occupation:		increase in rule infractions, 20%	
	Population selection criteria	Responses from staff psychiatrists and		perceived no effect, 10% perceived a	
	Inclusion criteria	psychologists, resident physicians, nurses,		decrease in rule infractions, and 12%	
	Chart data for all patients admitted	nurse clinicians, psychiatric social workers,		did not respond. (The rules were not	
	from Oct '90 to Mar '91; Patient	activity therapists and unit assistants from		specified.)	
	survey – all smoker patients	all 3 units (pre-). 90% (post-) work involved			
	admitted to the hospital post-ban	direct contact with patients in the		Patients' long-term smoking status: At	
	(Jan-Mar '91); Staff survey – all staff	psychiatric units.		follow-up survey 16-18 months after	
	in the 3 adult psychiatric units at	Baseline comparison		hospital discharge, 95% (n=18)	
	Saint Marys Hospital (1 locked, 2	Not applicable		patients reported that they were	
	open units)	Study sufficiently powered?		current smokers. All patients reported	
	Exclusion criteria not reported	Not reported		resuming smoking immediately after	
	% participation agreement			hospital discharge; n=2 patients	
	Patient survey 38% (post-ban); staff			reported not smoking at 6 months and	
	survey 67% (pre-ban) 56% (post-			at 12 months after discharge.	
	ban)			Patient use of cessation support	

Review 6: Appendices

Ctd., dataila	Donulation and setting	Method of allocation to Outcomes and met	Outcomes and methods	Results	Notes
Study details	Population and setting	intervention/control	of analysis		
	Potential sources of bias			during hospitalisation: At follow-up	
	Not applicable for patient data (no			survey 16-18 months after hospital	
	recruitment, data taken from			discharge, 26% (n=5) patients reported	
	records); unlikely for the staff and			that they used nicotine gum during	
	follow-up patient surveys - self-			their period of hospitalisation.	
	selecting and no detail of non-			Patient use of cessation following	
	responders. Although reports			hospital discharge: At follow-up survey	
	responses from a range of staff			16-18 months after hospital discharge,	
	occupations across the wards.			21% (n=4) patients participated in any	
	Setting			formal smoking cessation intervention	
	A 28-bed locked adult inpatient			16% (n=3) had used nicotine gum, and	
	psychiatric unit in Saint Marys			none had used nicotine patches.	
	Hospital, Rochester, Minnesota			Attrition details	
				Not applicable	
Quinn (2000)	Country	Method of allocation	Primary outcomes	Primary outcomes	Limitations identified by
	USA	Not applicable	Other consequence(s) - subjective	Relevant results - other	author(s)
Authors	Urban/Rural setting	Smokefree implementation stage	Rate of verbal acts of aggression per	There were 1,184 verbal acts of	Identified by review team
Quinn, Inman & Fadow	Not reported	Smokefree in place	month; rate of physical acts of	aggression during the month of	Does not take into account
Year	Guessing Rural.	Implemented 1 st Dec 98	aggression per month	November 1998. There were 656	demographics of the patients -
2000	Secondary Care Setting	When assessed	Follow-up periods	verbal acts of aggression during	type of illness. Could education
Aim of study	Mental Health	Before implementation – single time point	Follow-up period(s)	January 1999, which corresponded to	and extra time spend with
Study patient aggression	Source population	Nov 98	One time point January 1999, 1 month	a 45% decrease. This result was	patients be a reason for less
both verbally and physically	Patients	After implementation – single time point	after smoke free policy implemented	significant (t=3.752, df=376, p<.01).	aggression - presuming the
and compare the number of	average daily census 190 patients in	Jan 99	Method of analysis		staff gave the cessation
incidents before and after	November 1998 and 188 in January	Where	Method(s) of analysis	There were 266 physical acts of	education (it does not say in
the implementation of the	1999. Admissions, 68 during	Mental Health	The results were analysed with t -tests	aggression during November 1998.	the article).
policy.	November 1998 and 73 during	Smokefree coverage	(two tailed) to determine significance.	There were 133 physical acts of	Limitations identified by
Study design	January 1999. Adults aged 18 to 65	Other		aggression during January1999, which	review team
Before-and-after study	years, representing both acute,	"Tobacco could not be used on any part of		corresponded to a 50% decrease. This	Evidence gaps/future research
(with same sample after	newly admitted psychiatrically ill	the hospital campus" (applied to patients,		result was significant (t=4.217, df=376,	recommendations
intervention)	patients, and those who had been	staff and visitors)		p<.01).	None reported
Quality score	hospitalised for longer term	Supporting strategies/ interventions		Attrition details	Source of funding
-	illnesses.	Written policy(ies)		Not reported	Not reported
External validity score	Source population demographics	Cessation support			
+	Health status	Patient education about smoking and			
	representing both acute, newly	tobacco addiction recovery.			
	admitted psychiatrically ill patients,	Pharmacotherapies/NRT			
	and those who had been	Sample size			
	hospitalised for longer term	Total sample			

Review 6: Appendices

Ctudu dotoilo	Danulation and satting	Method of allocation to	Outcomes and methods	Results	Notes
Study details	Population and setting	intervention/control	of analysis	Results	Notes
	illnesses.	Nov 98: average daily census n=190;			
	Speciality care	admissions n=68			
	98% admitted on involuntary basis -	Jan 99: average daily census n=188;			
	psychiatric illness	admissions n=73			
	Place of residence	Sample characteristics: Smoking status not			
	Wichita Falls state hospital	reported; aged 18- 65 years; both acute and			
	Recruitment	newly admitted psychiatrically ill patients;			
	Not applicable	98% patients admitted on an involuntary			
	All those in the hospital who smoked	basis.			
	recruited - no figures given on this.	Baseline comparison			
	Population selection criteria	Not applicable			
	Inclusion criteria	Study sufficiently powered?			
	Adults aged 18 to 65 years,	+			
	representing both acute, newly	Simply a t-test. Confounders not adjusted			
	admitted psychiatrically ill patients,	for.			
	and those who had been				
	hospitalised for longer term				
	illnesses.				
	% participation agreement				
	Hospital went smoke free so no				
	agreement.				
	Potential sources of bias				
	Not reported				
	No info on sample				
	Setting				
	Wichita Falls State Hospital/ state				
	hospital/98% of patients admitted				
	on an involuntary basis.				
Rauter (1997)	Country	Method of allocation	Primary outcomes	Primary outcomes	Limitations identified by
	USA	Not reported	Compliance - objective	Relevant results - compliance	author(s)
Authors	New Hampshire	Minimising of confounders not reported	Possession of unauthorised cigarettes	Contraband	None identified by author(s)
Rauter, de Nesnera &	Urban/Rural setting	Smokefree implementation stage	or matches (hospital incident reports)	Data from hospital incident reports	Limitations identified by
Grandfield	Not reported	Smokefree in place	Other consequence(s) - objective	showed 25 reports of possession of	review team
Year	Secondary Care Setting	All units smokefree January 1st 1991	Overall and smoking-related patient	unauthorised cigarettes matches in	Evidence gaps/future research
1997	Mental Health	When assessed	assault rates	the 3 months before smokefree was	recommendations
Aim of study	Source population	Before implementation – multiple time	Use of incident reports routinely	initiated in the psychiatric hospital's	None reported
Describe the efforts of a	Patients	points	submitted to the Department of	buildings (20 of these in the final	Source of funding
building wide smoking ban	Staff	Two baseline measures: Oct '89-Mar '90 (for	standards and Quality Management	month). This figure rose to 36 reports	Not reported
in a major public psychiatric	Source population demographics	6m, starting 15m pre-) and Oct '90-Dec '90	formed the basis for evaluating	of possession in the first 3 months of	

Study dotails	Donulation and catting	Method of allocation to	Outcomes and methods	Doculto	Notes
Study details	Population and setting	intervention/control	of analysis	Results	Notes
hospital, focusing on assault	None reported	(for 3m pre-imp)	assault rates. The reports, completed	smokefree. For the same period 1 year	
rates and other indicators	Recruitment	After implementation – multiple time points	daily by a unit nurse, mental health	later, 12 incidents of contraband	
prior to and after the	Recruitment method	2 post-implementation measures: Jan '91-	worker, or clinician, document any	possession were recorded.	
implementation of the	Incident reports	Mar '91 (3m post-) and Jan '92-Jun '92 (for	accident or behavioural incident	Relevant results - other	
smoking ban.	Use of incident reports routinely	6m, starting 12m post-). (Acuity measures:	occurring on the unit involving a	Overall and smoking-related patient	
Study design	submitted to the Department of	Jan '91-Jun '91 (6m post-) only).	patient.	assault rates	
Cohort study	standards and Quality Management	Where		The highest frequency of assaults was	
Quality score	formed the basis for evaluating	Mental Health	Patient acuity level.	during the 6 months of baseline period	
+	assault rates. The reports,	Smokefree coverage	Daily assessed by nurses. Level 1	1 (15 months prior to the ban), with an	
External validity score	completed daily by a unit nurse,	Smokefree building(s)	requires more intensive nursing	average of 49 incidents per month.	
+	mental health worker, or clinician,	Other: Designated open-air smoking areas	contact down to level 5. Assumed that	The first 3 months of the ban showed	
	document any accident or	established outside the buildings	smoking ban would affect these levels.	a decrease in the average monthly	
	behavioural incident occurring on	Supporting strategies/ interventions		assault rate (46.30 incidents) when	
	the unit involving a patient.	Cessation support	Recorded patient complaint	compared to the same time one year	
		Sessions from the New Hampshire Lung	investigations related to smoking &	previously (58.67 incidents). One year	
	Patient acuity levels	Association and workshops using hypnosis	perceived rights violations	after ban implementation, an average	
	Daily assessed by nurses. Level 1	to quit smoking were offered to employees.	Follow-up periods	of 28.5 monthly assault rates occurred	
	requires more intensive nursing	10 % signed up.	Follow-up period(s)	in the first 6 months of the year.	
	contact down to level 5. Assumed	Patients wishing to participate in smoking	Two baseline assessments - baseline 1	A sub-set of recorded patient assaults	
	that smoking ban would affect these	reduction workshops were urged to do so.	9 months prior, baseline 2 3 months	were related to smoking. Three	
	levels.	Sample size	prior. Then after smoke free policy	smoking-related assaults occurred in	
		Total sample	implemented - 3 months after ban.	the final month of baseline period 2 (3	
	Not applicable	Pre-ban period 1: average daily census	Method of analysis	months prior to the ban) and four	
	Data assessed included all current	n=126; average admissions n=67; pre-ban	Not reported	smoking-related assaults occurred in	
	inpatients.	period 2: average daily census n=129;	•	the first 3 months of the ban. One year	
	Population selection criteria	average admissions n=56; post-ban period		after smokefree implementation, four	
	% participation agreement	1: average daily census n=129; average		smoking-related assaults occurred in	
	Reports reviewed so no consent	admissions n=55.		the first 6 months of the year.	
	required.	Sample characteristics: Patients typically			
	% participation not reported	admitted on an involuntary basis with an		Patient acuity level	
	Reports reviewed so no consent	age range from 18-65 years. A small		The average monthly acuity level	
	required.	percentage remains hospitalised for ≥6		(from 1, most acute, to 5, ready for	
	Potential sources of bias	months.		discharge) for the pre ban period was	
	Not reported	Baseline comparison		significantly lower than the average	
	data derived from incident reports,	Not applicable		level for the first nine months of the	
	patient acuity level, complaints and	Study sufficiently powered?		ban (2.62 and 2.74 respectively,	
	population density. All inpatients	-		t=2.57, p=0.03).	
	included, none selected.	No info given on power/analysis		, , ,	
	Setting	, - 5 6 40 6 4 4 4		Complaint investigations (Recorded	
				praint in congations (necoracu	

Review 6: Appendices

Cr. d. data Na	Dec lating and action	Method of allocation to	Outcomes and methods	Dec II.	Nicho
Study details	Population and setting	intervention/control	of analysis	Results	Notes
	New Hampshire Hospital. Public inpatient psychiatric hospital, state			patient complaint investigations related to smoking & perceived rights	
	of New Hampshire consisting of an acute psychiatric service (APS) with			violations)  First 6 months of the smoking ban, 15	
	a 145 bed capacity, an adolescent			formal patients complaints about	
	program, and a psychiatric nursing			smoking were submitted, majority	
	home. APS has approx. 850			from recently admitted patients. For	
	admissions annually.			the same period the year later, four	
				complaints.	
				Attrition details	
				Not applicable	
Rees (2008)	Country	Method of allocation	Primary outcomes	Primary outcomes	Limitations identified by
	USA	Not applicable	Other consequence(s) - objective	Relevant results - other	author(s)
Authors	Urban/Rural setting	Smokefree implementation stage	Comparison of number of admissions	The number of admissions before and	Identified by author(s)
Rees et al	Not reported	Smokefree in place	before and after the ban.	after the ban appeared to remain	The study was conducted in a
Year	Secondary Care Setting	April 2001	Comparison of patient demographics	stable, with 516 in the 12 months	detoxification unit, so results
2008	Mental Health	When assessed	before and after the ban.	before, and 561 in the 12 months after	may only apply to similar
Aim of study	Source population	Before implementation – single time point	Comparison of length of patient stay	the ban.	detoxification units rather than
To examine whether a	Patients	12 months pre-ban	before and after the ban.	Patient demographics also remained	long-term substance abuse
smoking ban in an inpatient	Source population demographics	After implementation – single time point	Comparison of seizure rates among	similar before and after.	treatment centres.
medical detoxification unit	Smoking status	12 months post-ban	patients before and after the ban.	Mean age: pre-ban 36.7 years; post-	Prior to the smoking ban, there
would deter patients.	smokers and non-smokers	Where	Rates of patients leaving the unit	ban 35.7 years (difference not	was no assessment of
Study design	Recruitment	Mental Health	against medical advice; transfers to	significant).	cigarettes smoked per day;
Before-and-after study	Not applicable	Smokefree coverage	other inpatient facilities.	Gender: pre-ban 69.6% male; post-ban	anecdotally, however
(with different sample after	Population selection criteria	Other	Follow-up periods	73.6% male (difference not	scheduled smoke breaks were well attended.
intervention)	Inclusion criteria not applicable	Ban on tobacco and discontinuation of	Not applicable	significant).	
Analysis of patient records	Exclusion criteria not applicable	patient smoke breaks.	Method of analysis	Pre-ban 72.7% European Americans;	There is concern that the lack
for patients admitted in the	% participation agreement	Supporting strategies/ interventions Other	Method(s) of analysis	Post-ban 76.5% European Americans	of publically funded
12 months before the ban, and for patients admitted in	Not applicable.  Potential sources of bias	Patients informed of smoking ban policy as	When a patient had multiple admissions in the 24 months	(difference not significant).  Tobacco users: pre-ban 80.2%; post-	detoxification units may have limited patients' options thus
	(association QA)	part of their admission screening process	examined, one admission was	ban 84.0% (difference not significant).	undermining the study's ability
the 12 months after the ban.	++	Sample size	•	bun 64.0% (uijjerence not signijicunt).	to detect the impact of the
Document/Content analysis	Setting	Total sample	randomly selected for inclusion in the analyses. For continuous variables,	Average length of stay significantly	smoking ban. However,
Quality score	The 13-bed First-Step Unit at	n=516 patients (pre-ban), n=561 patients	means and standard errors of the	decreased after the ban: pre-ban	patients did have access to two
+	Louisiana State University Medical	(post-ban)	means were obtained. The averages	average stay 5.15 days; post-ban	other publically funded medical
External validity score	centre is a publically funded	Sample characteristics: <i>Mean age 36.7</i>	for the pre-ban period were compared	average stay 4.79 days (p<0.05). The	detoxification centres, as well
++	inpatient substance abuse	years (SEM=0.41) (pre-ban) 35.7 years	to averages from the post-ban period	decrease was similar for patients who	as to other hospitals.
• •	detoxification unit.	(SEM=0.41) (post-ban); 69.6% males (pre-)	using T-tests. Analysis of variance was	used tobacco and those who, did not	Consequently patients had
	accompleation and	73.6% males (post-); 72.7% European	used to compare the effect of the ban	(p>0.10).	some choice in the matter.
	1	75.576 maics (post ), 72.776 Europeum	asea to compare the ejject of the bull	(p. 0.10).	some choice in the matter.

Review 6: Appendices

Ct. d. dataila	Demolation and setting	Method of allocation to	Outcomes and methods	Danilla	Nistas
Study details	Population and setting	intervention/control	of analysis	Results	Notes
		Americans (pre-) 76.5% European Americans (post-). Baseline comparison Not applicable Study sufficiently powered? Not reported	on tobacco-users and non-users. For nominal data, proportions were obtained. Proportions from the pre- ban and post-ban periods were compared using Fischer's Exact Tests.	There was no evidence of increased rates of patients leaving the unit against medical advice, or transfers to other inpatient facilities among tobacco users (p>0.10).  Although not statistically significant,	There were no control units to contrast the results with and no random assignment and contrast these results with Limitations identified by review team Evidence gaps/future research recommendations
				seizure rates decreased from 0.58% per year to 0.18% per year.	None reported Source of funding
				Attrition details Not applicable	Not reported
Ripley-Moffitt (2010)	Country	Method of allocation	Primary outcomes	Primary outcomes	Limitations identified by
	USA	Not applicable	Other consequence(s) - objective	Relevant results - other	author(s)
Authors	North Carolina	Smokefree implementation stage	Quit attempts, and influence of policy	At baseline, 31 participants (15%)	Identified by author(s)
Ripley-Moffitt et al.	Urban/Rural setting	Smokefree in place	on behaviour	reported that they had quit smoking in	Other factors may have played
Year	Not reported	Implemented 4 th Jul 07	Follow-up periods	the previous 6 months. Of the 179	a role in the employee reports
2010	Secondary Care Setting	When assessed	Follow-up period(s)	participants reporting that they were	of quit attempts and reports of
Aim of study	Not Mental Health (Acute and/or	Before implementation – single time point	6 months and 12 months after policy	currently smoking, 45% reported a	not smoking. Advertising of the
To examine the influence of	Maternity)	1 month prior to the smoke free	Method of analysis	quit attempt within the previous 6	North Carolina tobacco use
a tobacco-free hospital	Source population	After implementation – multiple time points	Method(s) of analysis	months. Six months after the policy	Quitline (1-800-QUITNOW) ran
campus (TFHC) policy on	Staff	6 months and 1 year after smokefree	Data were imported into SPSS 16.0	took effect, 33 participants (15.7%)	statewide during this time
employee smoking	Source population demographics	Where	and analyzed using descriptive	reported not smoking. These non-	period.
behaviour.	None reported	Not Mental Health	statistics.	smokers included 16 who reported	Other threats to internal
Study design	Recruitment	Smokefree coverage		quitting more than 6 months	validity could include concern
Interrupted time series	Recruitment method	Smokefree buildings		previously, plus 17 who reported	over dropouts from cohort
Quality score	Contacted 5534 full-time employees	Smokefree grounds		quitting during the intervening 6	members. However, response
+	with e-mail addresses from the UNC	'100% tobacco-free hospital campus		months. Among the 133 participants	rates at each follow-up were
External validity score	hospital payroll database. One	Supporting strategies/ interventions		who reported currently smoking, 53%	around 75%, with 85% of the
+	month before the TFHC policy took	Posters/signage		reported quit attempts in the	cohort responding to at least
	effect, these employees received an	Staff meetings		intervening 6 months.	one follow-up survey. Response
	invitation to participate in an initial	Staff letters/payslip notes			bias should have been limited
	two-question survey assessing	Employee newsletters		Among the 117 who reported current	by offering incentives to
	attitudes toward the new TFHC	Cessation support		smoking at the 12-month survey, 48%	participants, regardless of
	policy and current smoking	Employees offered free smoking cessation		reported attempts to quit smoking in	smoking status.
	prevalence. Non-respondents	services through occupational health		the preceding 6 months. At each	A more significant limitation to
	received follow-up invitations 3 days	Sample size		survey, approximately 60% of	this research is the lack of a
	and 1 week later. Employees who	Total sample		employees who currently smoked	control group. In addition, 16%
	indicated current smoking or	Of 5534 employees invited to participate,		reported plans to quit smoking in the	of full-time employees did not

Review 6: Appendices

Ctddataila	Demulation and setting	Method of allocation to	Outcomes and methods	Beaute	Notes
Study details	Population and setting	intervention/control	of analysis	Results	Notes
	quitting smoking within the previous	2024 (37%) responded to the initial two-		next 30 days or the next 6 months.	have e-mail addresses and
	6 months were immediately invited	question survey (67% to first e-mail and 31%			were excluded from the study.
	to participate in a study about how	to first reminder). The 247 employees (12%)		The majority of employees reporting	Among the 2024 employees
	the TFHC policy might influence	currently smoking and the 60 (3%) who		either not smoking or making quit	responding to the initial survey,
	their smoking behaviour. Those	reported that they had quit smoking in the		attempts reported that the TFHC	only 12% indicated current
	accepting the invitation received a	past 6 months were invited to enrol in the		policy had some influence on their	smoking, about 10% lower than
	link to the baseline questionnaire,	follow-up surveys, with 210 (68%) choosing		behavior (Figure 2). Over a third (39%)	the state population prevalence
	and links to follow-up	to participate.		of those not smoking reported a	at that time, possibly reflecting
	questionnaires 6 months and 1 year	Sample characteristics (of smoking cohort):		strong influence of the policy at	selection bias, as other studies
	later.	average age 42 years (SD=10); 82% female		baseline, and 36% indicated a strong	have found prevalence of
	Population selection criteria	73% White (higher percentages than in the		influence at 6- and 12-month follow	smoking among employees in
	Inclusion criteria	full-time employee population as a whole).		ups. Those who smoked also reported	hospital settings to be closer to
	Full-time employees, excluding	90% post-high school education; 97%		a strong influence of the policy on	population prevalence.2,6
	physicians, at a hospital system	private insurance (most with the state		their quit attempts (20% at baseline,	Finally, reports of cessation and
	affiliated with a public university	employee health plan)		and 24% and 20% at follow-up	quit attempts were not
	medical school.	health plan.		surveys).	validated, possibly overstating
	Exclusion criteria	Baseline comparison		Attrition details	success.
	Excluded physicians	Not applicable		Number lost to follow-up	Limitations identified by
	% participation agreement	Study sufficiently powered?		Of 5534 employees invited to	review team
	Of 5534 employees invited to	Not applicable		participate, 2024 (37%) responded to	Evidence gaps/future research
	participate, 2024 (37%) responded			the initial two-question survey (67% to	recommendations
	to the initial two-question survey			first e-mail and 31% to first reminder).	Future research
	(67% to first e-mail and 31% to first			The 247 employees (12%) currently	recommendations
	reminder). The 247 employees (12%)			smoking and the 60 (3%) who reported	More rigorous studies are
	currently smoking and the 60 (3%)			that they had quit smoking in the past	needed to assess the impact of
	who reported that they had quit			6 months were invited to enroll in the	expanded outdoor smoke-free
	smoking in the past 6 months were			follow-up surveys, with 210 (68%)	boundaries on smoking
	invited to enroll in the follow-up			choosing to participate.	behavior, particularly looking
	surveys, with 210 (68%) choosing to				at issues of compliance over
	participate.				time. Additional studies might
	Potential sources of bias				also look at the relationship
	None selected - all invited and sent				between cessation and the
	the questionnaire however 16% of				provision of tobacco treatment
	those employed full time is not have				services, determining optimal
	an email address, again no				levels of services needed to
	demographics given on these.				assist employees in tobacco
	Setting				cessation.
	University-affiliated hospital system				Source of funding
	in North Carolina				Other

Shetty (2010)	Population and setting  Country England	intervention/control	of analysis	Results	Notes
Authors	-		=		
Authors	England	Method of allocation	Primary outcomes	Primary outcomes	Limitations identified by
	0	Investigator did not assign exposure	Compliance - objective	Relevant results - compliance	author(s)
ı	Urban/Rural setting	Minimising of confounders not reported	Illicit use or possession of tobacco	From a review of clinical records and	None identified by author(s)
Shetty, Alex & Bloye	Not reported	Smokefree implementation stage	(from chart data and hospital records)	incident forms, n=7 patients had	Limitations identified by
Year	Secondary Care Setting	Smokefree in place	Other consequence(s) - objective	contravened the smokefree policy by	review team
2010	Mental Health	Implemented Mar '07	Cessation behaviour, use of NRT,	way of illicit use or possession of	Used objective measures, same
Aim of study	Source population	When assessed	incidents of smoking-related verbal	tobacco during the 12 months post-	sample for follow-ups, no
This evaluation	Patients	Before implementation – single time point	and physical aggression, p.r.n.	implementation of smokefree. No	control group
retrospectively reviewed the	Source population demographics	3 months pre-ban	tranquillising medication and	comparative data were reported for	Evidence gaps/future research
outcome in a medium	Health status	After implementation – multiple time points	clozapine serum levels (all from chart	before implementation.	recommendations
secure hospital of a Trust-	All primary diagnoses of mental	3 months post-ban, 12 months post-ban	data and hospital records).	Relevant results - other	Future research
wide smoke-free policy by	illness	Where	Follow-up periods	Cessation behaviours: 3 months pre-	recommendations
focusing on recorded	Smoking status	Mental Health	Follow-up period(s)	implementation, n=10 patients (20%)	Evaluation of the long-term
	89% patients smoked; mean 21	Medium secure male unit	6 months and 15 months	attended a smoking cessation course,	impact of a smoke-free policy
incidents and prescribing	(range 5-50) cigarettes/patient;	Smokefree coverage	Method of analysis	n=7 (14%) were already contemplating	Source of funding
Study design	average daily cigarette consumption	Smokefree building(s)	Method(s) of analysis	abstinence and n=2 patients gave up	Not reported
Before-and-after study i	in Ward 1 (assessment) n=19	Smokefree grounds	Mann-Whitney U-test for statistical	smoking.	
(with same sample after	cigs/day, in Ward 2 (continuing	Ban exclusions	differences between data before and		
intervention)	care) n=23 cigs/day, in Ward 3	If the clinical team agreed there was a	after implementation, and P<0.05 was	Use of NRT: 3 months post-	
Quality score	(rehabilitation) n=22 cigs/day.	clinical reason not to enforce abstinence (in	considered significant. Results were	implementation, n=27 (54%) patients	
+	Age	practice, none) or for the small number of	analysed using SPSS v.16.	used NRT, some requiring treatment	
External validity score	All adults	patients who had unescorted community		for longer than the 3-month period	
++	Sex	leave		recommended in local guidelines.	
	All males	Other		12 months post-implementation, n=10	
	Recruitment	All in-patients in medium secure units were		(20%) patients were receiving NRT, of	
	Not applicable	required to abstain from tobacco		whom n=4 had received intermittent	
	Reviewed multidisciplinary clinical	(unenforceable for small number with		nicotine replacement for over 12	
I I	records, primary healthcare records	unescorted community leave)		months.	
	and incident forms.	Supporting strategies/ interventions			
	Population selection criteria	Posters/signage		Physical aggression: There was a	
1	Inclusion criteria	Cessation support		reduction in the number of recorded	
	All in-patients resident at the time	In-patients groups and individual sessions		physical aggression incidents from 3	
	Exclusion criteria not applicable	Pharmacotherapies/NRT		months before the ban to 3 months	
	% participation agreement	Closure of smoking rooms		after than ban (20 incidents versus 11	
	Not applicable (chart data)	Staff training		incidents); the change in rates of	
	Potential sources of bias	Other		physical aggression was not	
	Not applicable	Engagement with patients: individual &		statistically significant (P = 0.6). 12	
	records data (no recruitment)	group discussions, patient advocates. A		months post-implementation, there	
	Setting	physical and procedural security		was no recorded physical aggression	

Review 6: Appendices

Study details	Population and setting	Method of allocation to	Outcomes and methods	Results	Notes
Study details	ropulation and setting	intervention/control	of analysis	Results	
	NHS 60-bed medium secure unit	infrastructure already adapted to the		directly related to nicotine withdrawal	
	that admits adult men with primary	prevention of illicit substance use.		1 year after implementation.	
	diagnoses of mental illness. In-	Sample size			
	patients are distributed between 3	Total sample		Verbal aggression: 3 months pre-	
	wards (assessment, continuing care	N=56		implementation, n=3 patients	
	and rehabilitation) according to	Sample characteristics = Source population		threatened violence to staff or other	
	levels of risk.	characteristics		patients if forced to abstain, however	
		Baseline comparison		none of the patients who threatened	
		Not applicable		violence were involved in any	
		Study sufficiently powered?		aggressive incident during the follow-	
		Not reported		up period.	
				There was a reduction in the number	
				of recorded verbal aggression	
				incidents from 3 months before the	
				ban to 3 months after than ban (29	
				incidents versus 16 incidents); the	
				change in rates of verbal aggression	
				was not statistically significant	
				(P=0.9).	
				3 months post-implementation, n=2	
				patients were involved in verbal	
				outbursts attributed to nicotine	
				withdrawal during the first month	
				after policy implementation. 12	
				months post-implementation, there	
				was no recorded verbal aggression	
				directly related to nicotine withdrawal	
				1 year after implementation.	
				Use of p.r.n. tranquilliser medication:	
				Comparing the rates of use of	
				tranquillisers for patients 3 months	
				pre-implementation with rates 3	
				months post-implementation, there	
				was no statistically significant change	
				in rates (P=0.6 for lorazepam and	
				P=0.4 for haloperidol).	
				Clozapine serum levels: Twenty-three	

Review 6: Appendices

Study details	Population and setting	Method of allocation to	Outcomes and methods	Results	Notes
		intervention/control	of analysis		
				(41%) patients received clozapine (at	
				3-months post-implementation? (not	
				reported when)), all of whom were	
				smokers; the increase in clozapine	
				levels was significant (P=0.006). It was	
				necessary to reduce the dose in four	
				(17%) patients (again, not reported	
				when).	
				Attrition details	
				Not applicable	
Sterling (1994)	Country	Method of allocation	Primary outcomes	Primary outcomes	Limitations identified by
	USA	Not applicable	Other consequence(s) - subjective	Relevant results - other	author(s)
Authors	Urban/Rural setting	Smokefree implementation stage	Program attendance: average number	Outpatient enrolment	Identified by author(s)
Sterling et al.	Not reported	Smokefree in place	of patients attending groups; Patient	The average number of daily new	Made no direct attempt to
Year	Secondary Care Setting	Implemented Sep YYYY (year not stated,	enrolment: average number of daily	admissions per week did not decrease	assess patient or staff distress
1994	Mental Health	early 1990s?)	new admissions per week in the 3	significantly following the policy	as a consequence of banning
Aim of study	Outpatient cocaine treatment	When assessed	months prior to and following the ban;	change (t (24)=1.40, p>0.05) and 1.43	smoking.
Was to examine the impact	program.	Before implementation – multiple time	proportion of premature terminators	(S.D = 0.59) for the 3 months prior to,	Limitations identified by
of admissions and	Source population	points	from program	and the 3 months following the ban,	review team
attendance of adopting a	Patients	3 months pre-ban (Jun-Aug) breakdown;	Follow-up periods	respectively.	Evidence gaps/future research
smoke free policy at a	Source population demographics	sub-sample 1 month pre-ban (Aug)	Follow-up period(s)		recommendations
cocaine treatment program	None reported	After implementation – multiple time points	The main analysis breaks it down into	Outpatient Attendance.	None reported
offering outpatient group	Recruitment	3 months post-ban (Sep-Nov) breakdown;	a three month before and three month	no significant increase in the	Source of funding
therapy sessions 3 half days	Recruitment method	sub-sample 1 month post-ban (Sep)	after ban, however other results give a	proportion of premature terminators	Other
a week.	They studied the 204 first admission	Where	break down of one month before and	was observed following the smoking	
Study design	cases.	Mental Health	one month after ban.	ban (x2 = 2.54, 5d.f, p>0.05).	
Cohort study	Population selection criteria	Smokefree coverage	Method of analysis		
Quality score	Inclusion criteria	Smokefree building(s)	Method(s) of analysis	Results indicated that the average	
-	Those who enrolled in the university	Supporting strategies/ interventions	Not stated. However T values and	number of outpatients attending	
External validity score	sponsored, community based	Posters/signage	levels of significance reported. T-tests?	groups per week did not decrease	
+	outpatient cocaine treatment	Closure of smoking rooms		significantly following the ban, with a	
	program in the three months prior	Prior to the ban, smoking was restricted to		mean of 21.75 (S.D = 2.18) group	
	and three months following the	one large room		attendees before, and 19.75 (S.D =	
	September ban. They studied the	Other		2.99) following, (t(24) = 1.96, p> 0.05).	
	204 first admission cases.	Informed by therapist			
	Potential sources of bias	Sample size			
	Setting	Total sample			
	Outpatient cocaine treatment	n=204			
	program.	Sample characteristics: 93.1% African			

Ctudu dotoilo	Donulation and setting	Method of allocation to	Outcomes and methods	Deculte	Notes
Study details	Population and setting	intervention/control	of analysis	Results	
		American; 60.3% female; average age at			
		admission 31.6 years (SD=6.4).			
		Baseline comparison			
		Not applicable			
		Study sufficiently powered?			
Stillman (1990)	Country	Method of allocation	Primary outcomes	Primary outcomes	Limitations identified by
	USA	Not applicable	Compliance - subjective	Relevant results - compliance	author(s)
Authors	Urban/Rural setting	Minimising of confounders not reported	Counts of cigarette remnants (in	The percentage of people observed	None identified by author(s)
Stillman et al.	Urban	Smokefree implementation stage	ashtrays, morning and afternoon, at	actively smoking indoors declined	Limitations identified by
Year	Secondary Care Setting	Smokefree in place	Elevator lobbies, Waiting lounges,	dramatically, indicating widespread	review team
1990	Not Mental Health (Acute and/or	Announced 1 st Jan 88, implemented 1 st Jul	Hospital entrances at the parking	compliance with the smokefree	Evidence gaps/future research
Aim of study	Maternity)	88.	garages);	environment.	recommendations
Evaluation of a policy	Source population	When assessed			None reported
ending smoking in a large	Staff	Before implementation – single time point	Observations of employee smoking	Observations of employee smoking	Source of funding
urban medical centre.	Full and part time employees at the	Survey Nov 87 (2 months pre-	indoors (% staff observed actively	indoors:	Not reported
Study design	hospital and school of medicine.	announcement); Ashtray butt counts	smoking (in cafeteria, in lounge);	In the 8 months before the smokefree	
Cohort study	Source population demographics	monthly for 6 months pre-ban; Smoking	Observations of visitor smoking	policy was introduced, 2% staff (of 422	
Prospective descriptive	None reported	observations monthly for 8 months pre-ban	indoors (% visitors observed actively	staff observed) were recorded actively	
study	Recruitment	Before implementation – multiple time	smoking (in cafeteria, in lounge))	smoking in two of the hospital	
Quality score	Recruitment method	points	Compliance - objective	cafeterias with a significant decrease	
+	All full and part time staff identified	Nicotine vapour monitoring 8 months and 1	Measures of atmospheric nicotine	to 0% staff (of 330 observed) recorded	
External validity score	and sent via their paycheck an initial	month pre-ban	vapour as a proxy for environmental	at 1 and 6 months after the policy was	
+	survey 2 months before policy	After implementation – single time point	tobacco smoke (ETS); Counts of	introduced (p<0.0001). A similar	
	announcement. Respondents from	Survey Nov-Dec 88 (1 year follow-up, 6	negligent smoking fires (hospital	observation in four lounge areas of the	
	this initial survey were then sent the	months post-ban); Nicotine vapour	incident reports)	hospital found a significant decrease	
	follow up surveys at 6m and 1 y	monitoring 8 months post-ban; Ashtray butt	Other consequence(s) - subjective	in observed staff smoking from 39%	
	after implementation.	counts monthly for 6 months post-ban;	Self-report employee current smoking	(of 23 staff observed) to 0% (of 17	
	Population selection criteria	Smoking observations monthly for 8 months	behaviour; self-report employee quit	staff observed) before and after the	
	Inclusion criteria	post-ban	rates	smokefree policy was introduced	
	Full and part time permanent	Where	Follow-up periods	(p<0.0001).	
	employees of the hospital and the	Not Mental Health	Follow-up period(s)		
	school of medicine	Smokefree coverage	1 year after the initial survey and 6	Observations of visitor smoking	
	Potential sources of bias	Smokefree building(s)	months after policy implementation.	indoors:	
	Self selection bias	Supporting strategies/ interventions	Method of analysis	In the 8 months before the smokefree	
	6050/8742 (69.2%) completed initial	Written policy(ies)	Method(s) of analysis	policy was introduced, 13% visitors (of	
	questionnaire, of these 5190 were	Implementation committee	Continuous variables were compared	424 visitors observed) were recorded	
	usable under the study criteria.	Steering committee of representatives of all	from baseline to follow up with	actively smoking in two of the hospital	
	Setting	major departments was formed to	Students paired t test for variables	cafeterias with a significant decrease	

Review 6: Appendices

Outcomes and methods	Doculto	Notes
of analysis	Results	Notes
emonstrated to be normally istributed by the Wilk-shapiro test for formality. Categorical variables were compared by means of cross abulation tables and x2 statistics. Vicotine vapour concentrations of .24mg/m3 were below the analytical mit of detection. The median point of .12mg/m3 was used to calculate medians for areas with levels .0.24mg/m3. Wilcoxon Rank-Sum Test for calculating significance of changes in nicotine vapour concentrations.	to 0.3% visitors (equivalent to 1 visitor of 329 observed) recorded at 1 and 6 months after the policy was introduced (p<0.0001). A similar observation in four lounge areas of the hospital found a significant decrease in observed visitors smoking from 41% (of 64 visitors observed) to 0% (of 68 visitors observed) before and after the smokefree policy was introduced (p<0.0001).  Cigarette butt count from ashtrays: Morning and afternoon counts of cigarette butts from ashtrays at the hospital's elevator lobbies, waiting lounges and hospital entrances at the parking garages were conducted monthly in the 6 months before policy implementation and at 1, 3 and 6 months following implementation. (Note that the ashtrays remained in place after implementation as they were wall-mounted). A significant reduction of 80.7% in counts was recorded in the elevator lobby areas after smokefree implementation (from n=958 to n=184, p<0.01) and a significant decrease of 96.8% was recorded in the waiting lounges after implementation (from n=342 to n=11, p<0.01). There was a non-significant increase of 7.7% in the number of butts recorded in ashtrays at the hospital entrances at the parking garages (from n=90 to n=97); the change was only significant (p<0.05)	
emistromabu	analysis  nonstrated to be normally ributed by the Wilk-shapiro test for mality. Categorical variables were npared by means of cross ulation tables and x2 statistics. otine vapour concentrations of Amg/m3 were below the analytical at of detection. The median point of 2mg/m3 was used to calculate dians for areas with levels 24mg/m3. Wilcoxon Rank-Sum Test calculating significance of changes	to 0.3% visitors (equivalent to 1 visitor of 329 observed) recorded at 1 and 6 months after the policy was introduced (p<0.0001). A similar observation in four lounge areas of the hospital found a significant decrease in observed) before and after the smokefree policy was introduced (p<0.0001). William and afternoon counts of cigarette butts from ashtrays at the hospital entrances at the parking garages were conducted monthly in the 6 months before policy implementation as they were wall-mounted). A significant reduction of 80.7% in counts was recorded in the elevator lobby areas after smokefree implementation (from n=958 to n=184, p<0.01) and a significant increase of 7.7% in the number of butts recorded in ashtrays at the hospital entrances at the parking garages (from n=90 to n=97); the

Review 6: Appendices

Study details	Population and setting	Method of allocation to	Outcomes and methods	Results	Notes
Study details	Population and Setting	intervention/control	of analysis	Results	Notes
				to n=32).	
				Counts of negligent smoking fires:	
				During the 4 years preceding	
				implementation of the smokefree	
				policy, there was an average of 20 fire	
				incidents per year in the hospital	
				(range, 12-29 incidents). There were	
				no fire incidents due to negligent	
				smoking within the first year of the	
				smokefree policy.	
				Change in indoor ETS levels:	
				Passive diffusion nicotine monitors	
				were used to measure atmospheric	
				nicotine vapour as a proxy for	
				environmental tobacco smoke (ETS)	
				levels in seven indoor locations around	
				the hospital at 1 and 8 months pre-	
				implementation and 8 months post-	
				implementation. In six locations there	
				was a significant decrease in median	
				levels of nicotine concentrations after	
				smokefree was implemented: in	
				visitor/patient waiting areas (from	
				3.88 to 0.28 mg/m3) and in cafeterias	
				(from 7.06 to 0.22 mg/m3) (both	
				p<0.001); in staff lounges (from 2.43	
				to 0.12 mg/m3) and in offices (from	
				2.05 to 0.12 mg/m3) (both p<0.01); in	
				corridors and elevators (from 2.28 to	
				0.20 mg/m3) and in patient areas	
				(from 0.84 to 0.12 mg/m3) (both	
				p<0.05). The decrease in median	
				concentration of vapour-phase	
				nicotine in restrooms of to 17.71 to	
				10.00 mg/m3 was not significant, and	
				the levels of ETS were high before and	
				after implementation of smokefree.	

Review 6: Appendices

Ct. d. detelle	Danulation and satting	Method of allocation to	Outcomes and methods	Deculto	Notes
Study details	Population and setting	intervention/control	of analysis	Results	Notes
				Relevant results - other During the year between surveys, the reported cross sectional smoking prevalence declined by 25%, from 21.7% to 16.2% (p=0.0001).	
				The self reported sustained quitting rate in the respondents in the year between surveys was 20.4% (91/446). Attrition details Number lost to follow-up Only those who filled in the initial	
				survey and still working for the hospital were followed up at the 6 months and 1 year time point. At 6	
				months - 5190 who had filled in the questionnaire were still working for the hospital	
Velasco (1996)	Country	Method of allocation	Primary outcomes	Primary outcomes	Limitations identified by
	USA	Not applicable	Other consequence(s) - objective	Relevant results - other	author(s)
Authors	Urban/Rural setting	Smokefree implementation stage	Number of incidents before and after	Means for the three time periods	Identified by author(s)
Velasco et al.	Not reported	Smokefree in place	implementation of the ban in 1991	compared showed significant	lack of control group and
[Ryabik, Lippmann &	Secondary Care Setting	Implemented 1 st Oct 91	and during the follow up period in	differences in-	possible cohort effects.
Mount]	Mental Health	When assessed	1993.		Some smoking patients were
Year	Source population	Before implementation – single time point		Number of verbal assaults (F=8.80,	only partially abstinent from
1996	Patients	6 weeks immediately prior (14 th Aug-30 th	Nursing staff prospectively	df=2,109, p<0.001) during the period	tobacco, as they continued to
A two-year follow-up on the	Source population demographics	Sep 91)	documented the following data: daily	immediately after implementation in	smoke during out of hospital
effects of a smoking ban in	Health status	After implementation – multiple time points	census; number of security calls,	1991 was significantly higher than in	activities. It may be that the
an inpatient psychiatric	About 40% have psychosis, 40%	6 weeks immediately after (1 st Oct-12 th Nov	applications of seclusion and restraint,	the period before implementation, but	study would have found more
service.	affective disorder, 20% chemical	91) and 6 weeks two years later (1 st Oct-3 rd	verbal assaults, and physical assaults	no difference in the number of	significant results had the
1994	dependence or personality or	Nov 93)	per shift; number of administrations of	assaults before implementation and in	researchers been able to ensure
[An earlier paper reported	organic mental disorders.	Where	prn medication for anxiety per day;	1993 follow up.	that absolutely no smoking had
on the first 2 waves of data	Smoking status	Mental Health	number of patients per day who		taken place during the
collection: Implementation	Smokers and non-smokers.	Smokefree coverage	received nicotine gum or transdermal	Number of applications of soft	hospitalisation period.
of a smoking ban on a	Recruitment	Other	nicotine; and number of discharges	restraints (F=14.36, df=2,105,	Retrospectively it was noted
locked psychiatric unit. ]	Not applicable	Prohibited cigarette smoking of inpatients.	against medical advice per day.	p<0.001) were applied significantly	that there were some brief
	No recruitment. Observations of	Supporting strategies/ interventions	Follow-up periods	more often during the 1993 follow up	gaps of data collection in the
Aim of study	those in inpatient facility.	Posters/signage	Follow-up period(s)	period than during the period before	second 6 week period. Because
The effects of prohibiting	Population selection criteria	Pharmacotherapies/NRT	Method of analysis	implementation of the ban.	of this, data were aggregated

Review 6: Appendices

Carrel and a section	Danielation and satting	Method of allocation to	Outcomes and methods	Desults	Nistas
Study details	Population and setting	intervention/control	of analysis	Results	Notes
cigarette smoking on the behaviour of patients on a psychiatric inpatient unit were assessed immediately after implementation of a smoking ban and two years later. Study design Cohort study Quality score - External validity score	% participation not reported Participation of all those in inpatient facility. Potential sources of bias Not applicable Setting 25 bed, locked inpatient psychiatric service in the university of Louisville Hospital which serves primarily an inner city population.	Other strategies: Patient notification prior to admission Sample size Total sample 1991 (immediately prior and immediately post-ban combined): n=193 patients; 1993: n=96 patients Sample characteristics: 991 (immediately prior and immediately post-ban combined): 52% female; 70% Caucasian, 28% African American, 2% other. 1993: 53% women; 63% Caucasian, 36% African American, 1% other. Average length of stay approximately 9 days in 1991 and in 1993; and daily patient census and patient diagnosis similar in both years. Baseline comparison Not applicable Study sufficiently powered? + Does not state was significance level is used however 0.06 is outlined as significant in the paper.	Method(s) of analysis Means for the three time periods were compared using analysis of variance. Simple F tests were used to compare means for the period before implementation of the smoking ban with means for each of the two periods after the ban.	Number of patients who received replacement nicotine (F=8.09, df=2,106, p<0.001) compared with the period before the ban, consumption of replacement nicotine was higher both during the period immediately after implementation of the ban and during the 1993 follow up.  The use of prn medication for anxiety (f=2.89, df=2,107, p<0.06) was significantly higher during the period immediately after implementation of the ban than during the period before the ban.  The mean number of physical assaults, security calls and discharges against medical advice did not change significantly between any of the three time periods.  Attrition details Not applicable	into time increments of 7 day units for analysis. This resulted in a 6 week baseline with a 4- week post smoking ban test period. Generalisability of the findings may be limited to patients in inner city teaching hospitals. Limitations identified by review team Evidence gaps/future research recommendations Additional research should include studies of a longer duration. As the current study period was only 12 weeks long, it may be that the increase in agitation was due in part to the novelty of the situation. Future patient populations who have become more accustomed to smoke-free environments might be less affected by this change. Source of funding Not reported
Vorspan (2009)	Country	Method of allocation	Primary outcomes	Primary outcomes	Limitations identified by
Authors	France Urban/Rural setting	Investigator did not assign exposure  Minimising of confounders not reported	Compliance - subjective  Self-reported exposure to	Relevant results - compliance Self-reported exposure to	author(s)  None identified by author(s)
Vorspan et al.	Urban	Smokefree implementation stage	environmental tobacco smoke	environmental tobacco smoke:	Limitations identified by
Year	City	Smokefree in place	(recalled before ban; after the ban;	Surveyed after the ban was	review team
2009	Secondary Care Setting	Implemented 1 Feb '07	respiratory symptoms (coughing,	implemented, n=40 non-smoking staff	No control group for temporal
Aim of study	Mental Health	When assessed	wheezing) or sensory symptoms (dry	(97.5%) perceived that they were	trends
To evaluate smoking	Source population	Before implementation – single time point	eyes, tobacco smells on your clothes)	exposed to environmental tobacco	Evidence gaps/future research
exposure in employees from	Staff	1 month pre-ban (Jan '07), objective	since the ban).	smoked (ETS) at work before the	recommendations
a psychiatric facility, when	Staff members (nurses, nursing	measures only	Compliance - objective	indoor smoking ban.	None reported
smoking became forbidden	assistants, psychiatrists, residents,	After implementation – single time point	Smoking exposure measured by	Surveyed after the ban, 76.2% non-	Source of funding
in all closed public places in	administrative assistants)	1 month post-ban (Mar '07 ), objective and	salivary cotinine levels (quantified by	smoking staff perceived that they	Not reported
France	Source population demographics	subjective measures	high performance liquid	were less exposed to smoking at work	
rrunce	Source population demographics	subjective measures	nign performance liquia	were less exposed to smoking at work	

Review 6: Appendices

Ctddata!la	Demulation and setting	Method of allocation to	Outcomes and methods	Dogulto	Notos
Study details	Population and setting	intervention/control	of analysis	Results	Notes
Study design Before-and-after study (with same sample after intervention) Cross-sectional study Quality score + External validity score +	Smoking status All non-smokers Recruitment Recruitment method Advertising poster in psychiatry dept.; oral consent given; participation was anonymous. Population selection criteria Inclusion criteria Employees on day duty in the psychiatry dept.; non-smokers only. Exclusion criteria Staff working on night duty because patients smoke less at night. Smokers (n=14), assessed by CO smokerlyser ≥10ppm, were excluded from the analysis because of high variability in cotinine levels before and after the ban. % participation agreement 100% Potential sources of bias 100% participation; 25% (the smokers) excluded from the analysis Setting Psychiatry department of Fernand Widal hospital, in Paris	intervention/control  Where  Mental Health Psychiatry department Smokefree coverage Smokefree building(s) Supporting strategies/ interventions Pharmacotherapies/NRT For inpatients experiencing withdrawal symptoms (patches 10-40mg/day, inhalators and ad libitum gum); therapies available for staff willing to quit Closure of smoking rooms Indoor smoking areas were closed Other Patients evaluated for outdoor smoking breaks, ranging from none, limited and accompanied by a nurse, to unlimited. Sample size Total sample N=42 Sample characteristics: 76% women; mean age 37 (SD=10) years; location in hospital 62% ground floor, 38% 1st floor; 100% non- smokers, 100% smokerlyser CO measures <5ppm, n=2 lived with smoker. Baseline comparison Not applicable Study sufficiently powered? Not reported	of analysis  chromatography). Employees were defined as "exposed" before the ban if cotinine level >25ng/ml. Follow-up periods Follow-up period(s) 3 months Method of analysis Method(s) of analysis Paired pre-ban and post-ban decrease in cotinine levels was tested with a one-tailed nonparametric Mann- Whitney U test. Subjective measures are described and compared according to pre-ban exposition with Chi-Square tests. Statistical analyses were performed with SPSS 12.0. One respondent excluded as cotinine result was missing.	after smokefree implementation. Subgroup differences: The level of perceived improvement in exposure to smoking at work after the ban was 100% among the "exposed" to ETS staff (who had high cotinine levels before the ban) (n=7) and 70.6% among the "non-exposed" to ETS staff (who had ≤25ng/ml cotinine levels) (n= 34). The difference in perceived improvement between groups was not statistically significant (Chi-Square=3, df=1, p=0.089).  Sub-group differences: The level of perceived improvement in respiratory and sensory symptoms at work after the ban was 75% among the "exposed" to ETS staff (who had high cotinine levels before the ban) (n=7) and 41% among the "non-exposed" to ETS staff (who had ≤25ng/ml cotinine levels) (n= 34). The difference in perceived improvement between groups was not statistically significant (Chi-Square=2, df=1, p=0.091). [subjective measures favour (direction of effect) smokefree]  Smoking exposure measured by salivary cotinine levels: One month before the implementation of an indoor smoking staff in the psychiatry department had a median of Ong/ml cotinine level, thus defined as "non-exposed" to ETS at work (cotinine ≤25ng/ml); 17% (n=7) of the staff had	Notes

Review 6: Appendices

Study dotails	Donulation and setting	Method of allocation to	Outcomes and methods	Doculto	Notes
Study details	Population and setting	intervention/control	of analysis	Results	Notes
				pre-ban. (Exposed sub-sample	
				characteristics: none lived with a	
				smoker; occupation: nurse-assistant (n	
				= 4), nurse (n = 2), pharmacist (n = 1);	
				mean age 47 years; n=5 women; all	
				worked on the ground floor (44%	
				ground floor staff).	
				One month after the implementation	
				of an indoor smoking ban, 83% (n=34)	
				of non-smoking staff in the psychiatry	
				department remained "non-exposed"	
				to ETS at work (median of 0ng/ml	
				cotinine level). In the sub-sample of	
				"exposed" non-smokers (n=7), one	
				month after the implementation of an	
				indoor smoking ban there was a	
				significant 8ng/ml decrease in mean	
				cotinine level from 40 (SD=17) ng/ml	
				pre-ban to 32 (SD=8) ng/ml post-ban	
				(one-tailed Mann-Whitney U=1.69,	
				p=0.045) but this sub-sample	
				remained "exposed" (>25ng/ml	
				cotinine).	
				The authors hypothesise that, "the	
				garden was already a smoking area	
				before the ban and remained a	
				smoking area after the ban, smoking	
				patients and employees may smoke	
				close enough to the windows, doors	
				and halls of the ground floor facility to	
				expose non-smokers remaining	
				smoking exposure originating from	
				places other than work [another]	
				hypothesis is that the ban was broken"	
				[p.531]	
				Attrition details	
				Not applicable	
Wheeler (2007)	Country	Method of allocation	Primary outcomes	Primary outcomes	Limitations identified by
	USA	Investigator did not assign exposure	Compliance - subjective	Relevant results - compliance	author(s)

## Review 6: Appendices

Study dotails	Population and setting	Method of allocation to	Outcomes and methods	Results	Notes
Study details	Population and Setting	intervention/control	of analysis	Results	Notes
Authors	Arkansas	Minimising of confounders not reported	Site 1 (staff only): Employee exposure	Site 1 (staff only): Employee exposure:	Identified by author(s)
Wheeler et al.	Urban/Rural setting	Smokefree implementation stage	(self-report walking through cigarette	significantly fewer employees reported	Study restricted to two hospital
Year	Not reported	Smokefree in place	smoke on campus)	that they had to walk through	campuses and not all outcomes
2007	Secondary Care Setting	Site 1: announced 29th Oct 03, implemented	Other consequence(s) - subjective	cigarette smoke on campus after the	were measured on both
Aim of study	Not Mental Health (Acute and/or	4th Jul 04; Site 2: announced Spring 04,	Site 1 (staff only): Employee smoking	ban than before the ban (18.0% vs.	campuses. Efforts to enrol
To measure the impact of	Maternity)	implemented 6 months later (employees)	rates (self-report current smoker);	43.1%, p<0.0001). Results in favour of	other regional hospitals were
the new smoke-free campus	Source population	and Spring 05 (12 months later) (employees,	[Employee likelihood to leave as a	smokefree.	limited by the hesitancy of
policies on employees and	Patients	visitors, patients)	result of the new policy – attitude]	Relevant results - other	institutions to commit to
patients at the two	Staff	When assessed	Other consequence(s) - objective	Employee resignations/terminations	smoke-free and concerns about
institutions on the hospital	Source population demographics	Before implementation – single time point	Employee resignations/terminations	and new hires: There were no	sharing proprietary information
campus.	Smoking status	Site 1: Apr 04 (questionnaire), Jul 03-Jun 04	and new hires; Hospital utilisations	discernible changes in mean employee	about employment statistics.
Study design	Staff: convenience data collected for	monthly mean (hospital utilisation), Jan 04	(Monthly occupancy rates calculated	resignations/terminations after	Limitations identified by
Before-and-after study	2706/8484 (31.9%) current	(employee resignations, terminations,	using licensed bed and staffed bed	implementation of the campus	review team
(with different sample after	employees (site 1) by the	hires); Site 2: 2 months after employee only	counts, Meant patient bed days and	smoking ban at site 1 or site 2. At site	Limited reporting as many
intervention)	occupational health office showed a	ban (= 4 months pre-full smokefree)	Mean daily censuses (MDCs));	1, the mean resignations/terminations	measures/parts to the study;
Quality score	16.4% rate of smoking on 1st Jul 04	(questionnaire), May 04-Oct 04 monthly	Cessation support utilisation (site 1	rate for the 6-month period pre-	self-selection bias; no control
-	(3 days pre-implementation).	mean (hospital utilisation)	staff only)	implementation was 6.14% of all	group
External validity score	Recruitment	After implementation – single time point	Follow-up periods	active employees, and 6.05% for the 6-	Evidence gaps/future research
+	Recruitment method	Site 1: May 05 (questionnaire), Aug 04-Jul	Follow-up period(s)	month period post-implementation.	recommendations
	Questionnaire site 1 (staff): staff	05 monthly mean (hospital utilisation), Jan	13 months (questionnaire, site 1 only),	There were no discernible changes in	Evidence gaps
	roster from HR Dept. used to	05 (employee resignations, terminations,	12 months (other measures, sites 1	rate of new employee hires after	"Reasons that hospitals have
	randomly sample 1,400 from ~9,000	hires); Site 2: May 05-Oct 05 monthly mean	and 2)	implementation of the campus	not volunteered to go smoke-
	employees without replacement	(hospital utilisation)	Method of analysis	smoking ban at site 1 or site 2. (No	free have not been carefully
	Not applicable	Where	Method(s) of analysis	further data reported.)	studied"
	For records data (hospital	Not Mental Health	Descriptive statistical methods of		Source of funding
	utilisation, employee resignations,	Smokefree coverage	analyses included proportions and	Hospital utilisations (consumers' use	Government
	terminations, hires)	Smokefree building(s)	their standard errors. Rao-Scott Chi-	of hospital): Site 1: The 12-month	Voluntary/Charity
	Population selection criteria	Smokefree vehicles	square tests for independence (a	mean licensed bed occupancy changed	
	Inclusion criteria	Smokefree grounds	design-adjusted version of the Pearson	little pre- and post implementation	
	Questionnaire site 1 (staff):	Other	Chi-square test) were applied to	(57.0% to 58.1%), similarly the 12-	
	university and hospital and faculty	All property owned or leased.	compare the equality in proportions	month mean staffed bed occupancy	
	staff	Supporting strategies/ interventions	before and after policy	changed little pre- and post	
	Exclusion criteria not reported	Written policy(ies)	implementation. Fisher's exact test	implementation (87.2% to 87.8%).	
	Questionnaire site 1 (staff)	Implementation committee	was applied in instances where Chi-	Over the measured 24 months, the	
	% participation agreement	Posters/signage	square cell expectancy assumptions	mean monthly occupancy rate using	
	60.1% (pre-implementation), 65.1%	Staff meetings	were not met.	staffed beds and licensed beds was	
	(post-implementation) for	Staff letters/payslip notes		87.4% and 57.5%, respectively. For	
	Questionnaire site 1	Patient appointment letters		both measures, the lowest and highest	
	Potential sources of bias	Cessation support		monthly means occurred in the year	

Review 6: Appendices

Ctd dataila	Demulation and catting	Method of allocation to	Outcomes and methods	Dooulto	Notes
Study details	Population and setting	intervention/control	of analysis	Results	Notes
	Mixed: Not applicable for	Pharmacotherapies/NRT		before policy implementation.	
	patient/staff records data (no	Site 1: free to employees for 6m (Apr-Sep		Comparing the 12-month means	
	recruitment); Staff survey used HR	04), on sale on campus to non-employees.		before and after smokefree	
	roster to randomly sample 1,400	Site 2: free to employees (open-ended), n		implementation, the mean monthly	
	from ~9,000 employees without	sale on campus to non-employees.		number of patient bed days at site 1	
	replacement, weighted by gender	Other		was 7,012, with a low of 6,649	
	and age groups for representative	Staff appointed (site 1: wellness director,		occurring before policy	
	estimates of employee population.	site 2: tobacco control specialist with		implementation (Nov 03) and a high of	
	60.1% (pre-), 65.1% (post-)	cessation expertise); Site 1: portable pagers		7,409 occurring after implementation	
	participation. No demographics for	in emergency dept. for patrons/visitors who		(Jul 05).	
	non-responders.	needed to leave campus to smoke; Scripts		The Mean Daily Census for the 12	
	Setting	for staff to deal with patrons smoking; Staff		months pre-implementation was 228.2	
	Two sites: 1) Arkansas's university	violations dealt with by HR dept.; Written		and for post-implementation was	
	hospital and academic medical	policy in new employees packs;		232.6. Over the 24 months of the	
	center and 2) a smaller, private	Neighbouring businesses notified;		study period, the Mean Daily Census	
	children's hospital that uses the	Announcements in local media.		was 230.1, with the lowest census	
	university's faculty and residents for	Sample size		(218.9) and the highest census (244.4)	
	its medical staff.	Total sample		both occurring prior to	
		Questionnaire site 1 (staff): n=842 (pre-		implementation (in Aug 03 and Feb 04	
		implementation), n=912 (post-		respectively).	
		implementation)		Site 2: Comparisons of the 6-month	
				averages before and after	
		Sample characteristics: occupation		implementation of the campus-wide	
		distribution changed significantly due to a		smoke-free policy at site 2 show that	
		change in nurse respondents from 19% (pre-		the licensed bed occupancy rate	
		) to 11% (post-) (p<0.0001) and education		increased slightly after	
		distribution changed significantly due to		implementation (from 73.3% to 74.7%)	
		decreases in 'high school or less' and		and the staffed bed occupancy rate	
		'college graduate' and an increases in		declined slightly after implementation	
		'professional or post-college education'		(from 79.3% to 71.6%). (There was a	
		(p=0.015). Gender (p=0.8964), age and race		concurrent increase in the number of	
		distributions did not change significantly		staffed beds over this period due to	
		between measures.		hospital expansion activities.) The	
				mean monthly occupancy rate using	
		Questionnaire site 2 (staff): n=183		staffed beds was 74.4%, with the	
		Baseline comparison		lowest being 69.4% in May 2005 (post-	
		Not applicable		implementation) and the highest	
		Study sufficiently powered?		being 82.8% in June 2004 (pre-	
		Not reported		implementation). The equivalent mean	

Review 6: Appendices

Study details	Population and setting	Method of allocation to	Outcomes and methods	Results	Notes
Study details	Population and Setting	intervention/control	of analysis	Results	Notes
				monthly occupancy rate for licensed	
				beds was 73.8%, with the lowest being	
				70.4% in August 2004 (pre-	
				implementation) and the highest	
				being 76.8% in June 2005 (post-	
				implementation). Comparisons of the	
				6-month averages before and after	
				implementation of the campus-wide	
				smoke-free policy at site 2 show that	
				the mean patient bed days increased	
				slightly after implementation (from	
				6298 to 6413). During that period, the	
				mean monthly patient days at site 2	
				were 6,305, with a low of 5,766 in Feb	
				05 and a high of 6,590 in May 04, both	
				pre-implementation. The overall Mean	
				Daily Census was 206.7, with August	
				2004 having the lowest Mean Daily	
				Census (197.1, pre-implementation)	
				and June 2005 having the highest	
				Mean Daily Census (215.3, post-	
				implementation). Comparisons of the	
				6-month averages before and after	
				implementation of the campus-wide	
				smoke-free policy at site 2 show that	
				the Mean Daily Census increased	
				slightly after implementation (from	
				205.4 to 209.2).	
				Overall demand for hospital services	
				increased after implementation as	
				indicated by 2% in mean patient bed	
				days and mean daily censuses (in	
				favour of smokefree).	
				Consistion support willianting faits 4	
				Cessation support utilisation (site 1	
				staff only): The cessation services at	
				site 1 reported that 210 staff used one	
				of the several cessation options	
				offered. Quit rates were not reported.	

Review 6: Appendices

Ctd., dataila	tudy details Population and cetting	Method of allocation to Outcomes and methods	Results	Notes	
Study details Population and setting	intervention/control	of analysis			
				No further details are reported,	
				including the date of this data.	
				Employee smoking rates (Site 1 staff	
				only): significantly fewer employees	
				reported they were 'currently a	
				cigarette smoker' after the ban than	
				before the ban (2.6% vs. 9.6%,	
				p<0.0001). (The researchers were	
				"concerned that the rates in the survey	
				were biased by smokers who did not	
				report their behaviors" (p.751) and	
				attempted to validate their results	
				using other self-report surveys with	
				site 1 employees: another survey	
				reported pre-implementation	
				prevalence as 16.4% and a further	
				survey report post-implementation	
				prevalence as 8%). Results in favour of	
				smokefree.	
				[Canalanaa lihalihaad ta lamaa na n	
				[Employee likelihood to leave as a	
				result of the new policy: Staff only (site	
				1 pre- and post-measures, not	
				reported if includes site 2 cross-	
				sectional measures): "more employees	
				stated that they were likely to stay as	
				a result of the policy (more than 30%	
				in both years) or were unaffected by	
				the policy (60% or greater in both	
				years) than those who said they were	
				likely to leave because of the policy	
				(less than 5% in both years)" (p.750).	
				(The researchers were "concerned that	
				underrepresentation of smokers, who	
				may have chosen not to return the	
				survey, might have influenced our	
				results" (p.751) and reweighted the	
				data (more weight to smokers to bring	

## Review 6: Appendices

Study details	Population and setting	Method of allocation to intervention/control	Outcomes and methods of analysis	Results	Notes
				the prevalence in Apr 04 and May 05	
				up to 15% and reduced weights to	
				non-smokers). On reanalysis of the	
				ʻlikelihood to leave as a result of the	
				new policy' variable, percentages	
				changed proportionally in both years,	
				but only by 2-3% without any effect on	
				significance testing. The results were	
				still in favour of smokefree.)]	
				Attrition details	
				Not applicable	

# Component 3 "Smokefree Secondary Care Settings"

# Review 7

A review of the barriers and facilitators to implementing smokefree strategies and interventions in secondary care settings

To inform the NICE guidance on:

# Draft 3 25th October 2012

#### **Review Team**

Douglas Eadie (University of Stirling)
Laura Macdonald (University of Stirling)
Kathryn Angus (University of Stirling)
Rachael Murray (University of Nottingham)
Alison O'Mara-Eves (Evidence for Policy and Practice Information and Co-ordinating Centre)
Claire Stansfield (Evidence for Policy and Practice Information and Co-ordinating Centre)
Jo Leonardi-Bee (University of Nottingham)

**November 2021:** NICE guidelines PH45 (June 2013) PH48 (November 2013) have been updated and replaced by NG209. The recommendations labelled [2013] or [2013, amended 2021] in the updated guideline were based on these evidence reviews. See <a href="www.nice.org.uk/guidance/NG209">www.nice.org.uk/guidance/NG209</a> for all the current recommendations and evidence reviews.

^{&#}x27;Smoking cessation in secondary care: acute and maternity services'

^{&#}x27;Smoking cessation in secondary care: mental health services'

# Acknowledgements

The authors wish like to thank Antonia Simon and Jenny Woodman (EPPI-Centre) for their assistance with this review. For administrative support, our thanks to Diane Dixon and Aileen Paton (University of Stirling) and the NHS Centre for Smoking Cessation and Training. Finally, our thanks to Peter Shearn, Tricia Younger and Linda Sheppard of the NICE Project Team for their guidance.

#### **Abbreviations**

ASH Alice Springs Hospital
BAS before and after study
BHS broader health care setting

CAMH Centre for Addiction and Mental Health

CEO chief executive officer
CI confidence interval

CPHE Centre for Public Health Excellence (in NICE)

CS case study

EPPI-Centre Evidence for Policy and Practice Information and Co-ordinating Centre

ER4 Eppi-Reviewer version 4.0 software ETS environmental tobacco smoke

FMC Flinders Medical Centre

FT full text

GP general practitioner HCP health care professional

HR human resources HUG Highland Users' Group

IARC International Agency for Research on Cancer

IQR interquartile ranges

ISM Institute for Social Marketing

HI high income [country]
MHS mental health setting
MMS mixed methods study

NA not applicable

NCSCT National Centre for Smoking Cessation and Training NICE National Institute for Health and Clinical Excellence

NHS National Health Service (UK)

NR not reported

NRT nicotine replacement therapy

OR odds ratio

PRN pro re nata – as required (used as a direction in prescriptions)

QS qualitative study

RAH Royal Adelaide Hospital RCSS repeat cross-sectional study

Rev 6 Review 6 Rev 7 Review 7

SCSS single cross-sectional study

SD standard deviation SHS second-hand smoke

TQEH The Queen Elizabeth Hospital

UAMS University of Arkansas Medical Sciences University Hospital

UK United Kingdom

UKCTCS UK Centre for Tobacco Control Studies

US Unites States (of America)
USA United States of America

VA hospital United States Department of Veterans Affairs hospital

WHO World Health Organization

# **Executive summary**

The National Institute for Health and Clinical Excellence (NICE) commissioned this review to inform two separate pieces of complementary guidance on smoking cessation in secondary care, one relating to acute and maternity services and the other to mental health services. The guidance will address smokefree policies and smoking cessation and make recommendations on approaches to help secondary care commissioners, professionals and managers working in these two areas of healthcare.

The Health Act 2006 was passed on 16th July 2006 and required that all indoor and substantially enclosed outdoor workplaces and public places in England and Wales became smoke-free by 1st July 2007, specifically banning smoking tobacco. In March 2007, residential mental health settings were given a temporary one year exemption from the implementation date, thus were required to become smoke-free by 1st July 2008. There is no legislative requirement for smokefree grounds in England and Wales, although some individual institutions and Trusts have introduced and trialled policies requiring smokefree grounds.

The aim of this review was to systematically review the barriers to and facilitators for implementing smokefree strategies and interventions in secondary care settings (acute, maternity and mental health settings) from service users' and service providers' perspectives. The initial search and screening stages were combined with a parallel review of the effectiveness of smokefree strategies and interventions in secondary care settings conducted by members of the same research team.

This review aimed to address one overarching question; what are the barriers and facilitators affecting adoption of, support for, and compliance with smokefree policies in secondary care settings?; and was guided by three subsidiary questions:

- How does support for smokefree policy differ by population group, service provider and type of policy?
- What factors have an impact on acceptance of smokefree policies?
- What are the adverse events and other consequences associated with smokefree policies?

Sensitive search strategies were developed by an information specialist in conjunction with the research team and peer-reviewed by information specialists at NICE. Searches were run in February 2012 across 22 databases and 26 selected websites. All of the literature searches were conducted for papers published in English from 1990 onwards.

All study data were uploaded and managed using the EPPI-Centre's online review software. Initial inclusion criteria were refined using four rounds of pilot screening to identify 229 papers for full-text screening from more than 17,000 title and abstract records. Papers were then re-screened in full for relevance and applicability and 53 studies (54 papers) identified for data extraction. Data were extracted and assessed for quality using recommended NICE templates and critical appraisal checklists. At all stages of the screening process two or more members of the researcher team conducted assessments and a third member adjudicated on any unresolved disagreements.

Forty-eight of the included studies were published in academic or practitioner journals, four were published as reports and one was an unpublished report. Nineteen studies used qualitative designs, 29 used quantitative designs and five used a mixed methods approach. The majority (n=20) of the included studies were conducted in the UK: 16 in England, two in Scotland and one in Wales. All of

the included studies were conducted in a high-income country to ensure relevance to UK secondary care settings.

Thirty-one of the 53 included studies were conducted exclusively in mental health settings, all but one of which (n=24) was published in the last decade. The other twenty-two studies were conducted in broader secondary care settings likely to include acute and maternity services. In some cases these studies may also include the views of service users and providers working in mental health services. The overall quality of the included studies was judged to be moderate.

The review provided a large body of qualitative and quantitative data relating to factors affecting the adoption of, support for and compliance with smokefree policies and interventions in secondary care settings. This enabled the team to conduct a narrative synthesis of related evidence incorporating both staff and patient perspectives, leading to the construction of 52 separate evidence statements. Forty-seven of the statements were judged to provide conclusive views-based evidence of barriers and facilitators to implementation of smokefree policy, and included conclusive evidence of seven perceived adverse consequences. The evidence statements are generally judged to have high applicability with the majority (36 out of 52) derived from data drawn predominantly from UK studies.

The evidence statements addressing each review question are as follows:

- 1. How does support for smokefree policy differ by population group, service provider and type of policy?
- Eight studies (one UK, seven non-UK), five relating to mental health and three to broader secondary care settings found that staff support for smokefree policy increased post-implementation (Cormac 2010 [England, MHS, BAS+]; Erwin 1991 [USA, MHS, BAS-]; Haller 1996 [USA, MHS, BAS+]; Matthews 2005 [USA, MHS, BAS-]; Sheffer 2009 [USA, BHS, BAS+]; Voci 2010 [Canada, MHS, RCSS++]; Wheeler 2007 [USA, BHS, MMS-]; Hudzinski 1990 [USA, BHS, BAS+]). One study conducted in a US mental health setting found that staff support declined post-implementation (Steiner 1991 [USA, MHS, BAS+]).
- 1.2 Barrier: differences in level of support by smoking status and occupational group. Nine studies (three UK, six non-UK), four conducted in mental health settings and five in broader secondary care settings, found that staff who smoked were less likely than staff who were non-smokers to support smokefree policy (Bloor 2006 [England, MHS, SCSS+]; Daughton 1992 [USA, BHS, RCSS-]; Donchin 2004 [Israel, BHS, BAS+]; Garg 2009 [England, MHS, SCSS+]; Kannegaard 2005 [Denmark, BHS, RCSS++]; Parks 2009 [England, BHS, SCSS+]; Steiner 2009 [USA, MHS, SCSS+]; Vardavas 2009 [Greece, BHS, SCSS-]; Voci 2010 [Canada, MHS, RCSS++]). Five studies (three UK, two non-UK), two conducted in mental health settings and three in broader secondary care settings found that nurses were less likely to support smokefree policy than other healthcare workers (Garg 2009 [England, MHS, SCSS+]; Lewis 2011 [Wales, BHS, SCSS+]; Vardavas 2009 [Greece, BHS, SCSS-]; Voci 2010 [Canada, MHS, RCSS++]; Ratschen 2008 [England, BHS, MHS, MMS+]).
- 1.3 Inconclusive: exposure to the policy brings about a positive shift in levels of patient support. One UK study conducted in a mental health setting found that patient support for

- smokefree policy increased post-implementation (Cormac 2010 [England, MHS, BAS+]), while another study conducted in a broad secondary setting in the USA found that patient support had increased in the short-term (i.e. at 6 months post implementation) but then decreased in the longer-term (i.e. by 12 months support had fallen below pre-implementation levels) (Hudzinski 1990 [USA, BHS, BAS+]).
- 1.4 Barrier: differences in level of support by patient smoking status. One US study conducted in a broad secondary care setting found that patients who smoked were significantly less likely than patients who were non-smokers to support a smokefree policy (Rosen 1995 [USA, BHS, SCSS+]).
- Facilitator: greater support for smoking bans where designated smoking areas are provided. One Australian study found a strong preference amongst staff for a partial outdoor ban incorporating designated smoking areas on hospital grounds (Jones 2010 [Australia, BHS, SCSS+]) while two studies (one UK, one non-UK), one conducted with staff and the other with patients found a strong preference for a smokefree indoor policy incorporating designated indoor smoking areas to a total ban on smoking indoors (Vardavas 2009 [Greece, BHS, SCSS-]; Smith 2008 [England, MHS, SCSS+]). One UK study conducted in a broad secondary care setting found a marginal preference amongst staff for a total ban on hospital grounds to a partial outdoor ban (Lewis 2011 [Wales, BHS, SCSS+]). Of the three studies (two UK, one non-UK) supporting the provision of designated smoking areas, one was conducted in a mental health setting (Smith 2008 [England, MHS, SCSS+]) and two were conducted in broader secondary care settings (Jones 2010 [Australia, BHS, SCSS+]; Lewis 2011 [Wales, BHS, SCSS+]).
- **1.6 Barrier:** differences in level of support for a total ban on smoking by smoking status and occupational group. One UK study conducted in a mental health setting found staff who were smokers to be less likely to support a total ban on smoking than staff who were non-smokers, and healthcare and clinical staff to be less likely to support a total ban than managers (**Praveen 2009 [England, MHS, SCSS+]**).
- 2. What factors have an impact on acceptance of smokefree policies?
- 2.1 Barrier: negative association between perceptions of smoking as a right and readiness to support smokefree policy by staff and patients. Eight studies (six UK, two non-UK), seven of which were conducted in mental health settings and one in a broader secondary care setting, and six of which were conducted with staff and two with patients, found a negative association between readiness to support smokefree policy and perceptions of smoking as a right (Johnson 2010 [Canada, MHS, QS++]; Arack 2009 [England, BHS, SCSS-]; Kotz 1993 [USA, MHS, CS-]; McNeill 2007 [Scotland, MHS, QS+]; HUG 2007 [Scotland, MHS, QS-]; Mental Health Foundation 2009 [England, MHS, SCSS+]; Pritchard 2008 [England, MHS, QS++]; Ratschen 2010 [England, MHS, QS++]).

- 2.2 Barrier: differences in belief by smoking status that smokers' have a right to smoke. Two UK studies, both conducted in mental health settings, found that staff who smoke are more likely to believe in the 'right to smoke' and are less likely to support the right of non-smokers to be protected from second-hand smoke compared to non-smokers [Bloor 2006 [England, MHS, SCSS+]; Ratschen 2009b [UK, MHS, SCSS++]).
- 2.3 Barrier: negative association between staff perceptions of smoking as a right and providing cessation support. Two non-UK studies both conducted in mental health settings, found a negative association between perceptions of smoking as a right and staff readiness to provide cessation support to patients (Drach 2012 [USA, MHS, QS-]; Johnson 2010 [Canada, MHS, QS++]).
- 2.4 Facilitator: positive association between staff recognition of smoking as an addiction and readiness to provide cessation support. Four studies (three UK, one non-UK), three conducted in mental health settings and one in a broader secondary care setting, reported a belief that staff are more likely to support the provision of cessation treatments when smoking is framed as an addiction or is acknowledged as having an impact on patient physical health worthy of treatment (McNeill 2007 [Scotland, MHS, QS+]; Wareing 2012 [England, MHS, QS+]; Ratschen 2009a [England, MHS, QS++]; Schultz 2011 [Canada, BHS, QS++]].
- 2.5 Facilitator: timing implementation to take advantage of prevailing weather conditions.

  Two UK studies, both conducted in mental health settings, reported that giving consideration to seasonal weather conditions at the time of implementation may have an impact on smokers willingness to smoke outdoors (McNeill 2007 [Scotland, MHS, QS+]; HUG 2007 [Scotland, MHS, QS-]).
- 2.6 Inconclusive: introducing smokefree policy in one or more steps. Two UK studies, both conducted in mental health settings, considered the effectiveness of phasing the introduction of smokefree policy against implementing policy in one single step. There was no consensus on the more effective approach. (McNeill 2007 [Scotland, MHS, QS+]; Mental Health Foundation 2009 [England, MHS, SCSS+]).
- 2.7 Barrier: settings where smoking has not previously been contested. Three studies (one UK, two non-UK), all conducted in mental health settings, attribute difficulties in implementing and acceptance of smokefree policy to policies of this kind being new and smoking not having previously been contested (Seymour 2000 [England, BHS, CS-]; Karan 1993 [USA, MHS, CS-]; Jessup 2007 [USA, MHS, QS++]).
- 2.8 Facilitator: context where smokefree norms are already widely established. Five studies (two UK, three non-UK), two conducted in mental health settings and three in broader health care settings, suggest that acceptance of smokefree policy is greater where smokefree norms are already established in adjacent communities and where implementation forms part of a broader initiative (Fitzpatrick 2009 [Ireland, BHS, MMS+]; Ratschen 2008 [England, BHS, MHS, MMS+]; McNeill 2007 [Scotland, MHS, QS+]; Sheffer 2009 [USA, BHS, BAS+]; Drach 2012 [USA, MHS, QS-]).

- 2.9 Facilitator: strong leadership. Five studies (three UK, two non-UK), four conducted in mental health settings and one in a broader secondary care setting, made specific reference to the importance of strong leadership in supporting implementation of smokefree policy, and this was found to be particularly important to securing resources, preparing the service for change and persuading sceptics and detractors. (McNeill 2007 [Scotland, MHS, QS+]; Jessup 2007 [USA, MHS, QS++]; Karan 1993 [USA, MHS, CS-]; Wareing 2012 [England, MHS, QS+]; Seymour 2000 [England, BHS, CS-]].
- 2.10 Facilitator: clear planning process. Four studies (three UK, one non-UK), all conducted in mental health settings, highlight the importance of having a clear planning process and sufficient time for policy development, stakeholder consultation, consensus building and preparing the service for change. (McNeill 2007 [Scotland, MHS, QS+]; Jessup 2007 [USA, MHS, QS++]; Mental Health Foundation 2009 [England, MHS, SCSS+]; Pritchard 2008 [England, MHS, QS++]]. Three studies (two UK, one non-UK), two conducted in a mental health settings and one in a broader secondary care setting, suggest that having in place comprehensive mechanisms for consulting with staff and patients, and informing them of rule changes are also important (Mental Health Foundation 2009 [England, MHS, SCSS+]; Parle 2004 [Canada, MHS, CS-]; Ratschen 2008 [England, BHS, MHS, MMS+]).
- **2.11 Barrier: lack of staff consultation.** One UK study conducted in a broad secondary care setting illustrates how lack of staff consultation and a failure to listen to staff can hamper implementation [Seymour 2000 [England, BHS, CS-]].
- **2.12 Facilitator: culture of critical evaluation.** One Australian study conducted in a mental health setting highlights the value of developing a culture of critical evaluation, where staff can review and modify practice in accordance with lessons acquired from implementing policy (Campion 2008 [Australia, MHS, QS+]).
- 2.13 Barrier: poor management commitment. Two UK studies conducted in mental health settings illustrate how a lack of management commitment to actively addressing problems with implementation can act as an organisational barrier (McNeill 2007 [Scotland, MHS, QS+]; Wareing 2012 [England, MHS, QS+]].
- 2.14 Facilitator: easier to enforce in secure mental health facilities compared to open facilities.

  Two UK studies reported enforcement of smokefree rules to be easier in secure mental health facilities compared with open facilities, which was attributed to smaller numbers of patients and greater control over patient movement in secure settings [Mental Health Foundation 2009 [England, MHS, SCSS+]; Pritchard 2008 [England, MHS, QS++]]. However, despite being more straightforward to enforce in secure settings, three UK studies reported that policing in these settings required additional resources (McNeill 2007 [Scotland, MHS, QS++]; Ratschen 2009a [England, MHS, QS++]; Ratschen 2008 [England, BHS, MMS+]).
- 2.15 Barrier: willingness to accept responsibility for enforcement. Four studies (three UK, one non-UK), three conducted in mental health settings and one in a broader secondary care setting, found a reluctance amongst healthcare staff to assume responsibility for escorting patients and enforcing smokefree policy (McNeill 2007 [Scotland, MHS, QS+]; Kotz 1993

- [USA, MHS, CS-]; Shipley 2008 [England, BHS, SCSS+]; Mental Health Foundation 2009 [England, MHS, SCSS+]).
- 2.16 Barrier: perceived ability to enforce smokefree policy. Four studies (three UK, one non-UK), one conducted in a mental health setting and the three in broader secondary care settings, reported that staff felt they lacked confidence in their ability to enforce the policy and in particular to deal with patients who challenged their authority (Schultz 2011 [Canada, BHS, QS++]; Arack 2009 [England, BHS, SCSS-]; Ratschen 2008 [England, BHS, MHS, MMS+]; McNeill 2007 [Scotland, MHS, QS+]).
- 2.17 Barrier: inadequate guidance and training on dealing with violations. Six studies (four UK, two non-UK), five conducted in mental health settings and one in a broader secondary care setting, reported instances where staff expressed a need for better guidance and training on how to deal with violations and to de-escalate smoking-related situations (McNeill 2007 [Scotland, MHS, QS+]; Mental Health Foundation 2009 [England, MHS, SCSS+]; Parle 2004 [Canada, MHS, CS-]; Campion 2008 [Australia, MHS, QS+]; Ratschen 2009a [England, MHS, QS++]; Ratschen 2008 [England, BHS, MMS+]).
- 2.18 Barrier: lack of clarity and inconsistency in application of rules. Eight studies (five UK, three non-UK), seven conducted in mental health settings and one in a broader secondary care setting, found that lack of clarity on policy and inconsistencies in the way in which smokefree rules are applied can adversely affect compliance and the wider therapeutic environment (Mental Health Foundation 2009 [England, MHS, SCSS+]; Wareing 2012 [England, MHS, QS+]; Pritchard 2008 [England, MHS, QS++]; Ratschen 2008 [England, BHS, MHS, MMS+]; McNeill 2007 [Scotland, MHS, QS+]; Parle 2004 [Canada, MHS, CS-]; Campion 2008 [Australia, MHS, QS+]; Karan 1993 [USA, MHS, CS-]).
- 2.19 Facilitator: a belief that designated smoking areas are necessary to support compliance. Four studies (two UK, two non-UK), one conducted in a mental health setting and three in broader secondary care settings, suggest staff support for smokefree policy is predicated on a belief that designated areas are necessary to support compliance (Schultz 2011 [Canada, BHS, QS++]; Wheeler 2007 [USA, BHS, MMS-]; Ratschen 2008 [England, BHS, MHS, MMS+]; McNeill 2007 [Scotland, MHS, QS+]). Two UK studies, both conducted in mental health settings, reported unofficial smoking areas becoming established on hospital grounds in the absence of designated smoking areas [Ratschen 2009a [England, MHS, QS++]; Ratschen 2010 [England, MHS, QS++]).
- 2.20 Barrier: association between poorly designed smoking areas and poor compliance. Two UK studies, both conducted in mental health settings, suggest that poor compliance is associated with poorly equipped and positioned smoking areas (McNeill 2007 [Scotland, MHS, QS+]; Mental Health Foundation 2009 [England, MHS, SCSS+]].
- 2.21 Facilitator: association between well-designed smoking areas and good compliance. Two UK studies, one conducted in a mental health setting and another in a broader secondary care setting, reported a positive association between compliance and well equipped and positioned outdoor smoking areas Arack 2009 [England, BHS, SCSS-]; Mental Health Foundation 2009 [England, MHS, SCSS+]].
- **2.22** Barrier: insufficient staff resources to police smokefree policy on hospital grounds. Seven studies (six UK, one non-UK), six conducted in mental health settings and one in a broader

secondary care setting, reported a lack of staff resources to escort patients and patrol hospital grounds as a reason for poor compliance (McNeill 2007 [Scotland, MHS, QS+]; Karan 1993 [USA, MHS, CS-]; Mental Health Foundation 2009 [England, MHS, SCSS+]; Pritchard 2008 [England, MHS, QS++]; Ratschen 2009a [England, MHS, QS++]; Arack 2009 [England, BHS, SCSS-]; Wareing 2012 [England, MHS, QS+]].

- 2.23 Barrier: structural limitations adversely affect compliance and enforcement. Three UK studies, all conducted in mental health settings, identified poor access to outside areas and large, shared grounds as factors responsible for poor compliance and difficulties in policing (McNeill 2007 [Scotland, MHS, QS+]; Mental Health Foundation 2009 [England, MHS, SCSS+]; Wareing 2012 [England, MHS, QS+]].
- 2.24 Barrier: emergence of underground markets creates additional challenges for enforcement. Three studies (one UK, two non-UK), all conducted in mental health settings, report the emergence of an underground market for tobacco products following implementation, with visitors and relatives posing a particular problem in supplying contraband tobacco (Karan 1993 [USA, MHS, CS-]; Mental Health Foundation 2009 [England, MHS, SCSS+]; Parle 2004 [Canada, MHS, CS-]).
- **2.25** Facilitator: implementing search policies more straightforward in secure settings. One UK study conducted in a secure forensic mental health facility reported that reclassifying tobacco as a contraband item had facilitated routine searches of visitors, patients and staff members entering the premises (**Pritchard 2008 [England, MHS, QS++]**).
- 2.26 Facilitator: belief that take-up of cessation support can be influenced by the way in which advice is framed. Three studies (two UK, one non-UK), all conducted in metal health settings, suggest that patients are more likely to engage with cessation services when advice is delivered in a non-coercive manner and is motived by a desire to improve patient health, and not merely to support the smokefree policy (HUG 2007 [Scotland, MHS, QS-]; Mental Health Foundation 2009 [England, MHS, SCSS+]; Jessup 2007 [USA, MHS, QS++]).
- 2.27 Barrier: belief that take-up of cessation support is dependent upon patient readiness to quit. One UK study conducted in relation to mental health settings reported that smokefree facilities can act as a trigger to consider quitting but also found patient willingness to engage with cessation support is dependent upon their readiness to stop (HUG 2007 [Scotland, MHS, QS-]). Two UK studies, both conducted in mental health settings, found some patients were motivated to take up support for temporary abstinence and to reduce consumption rather than to quit [Ratschen 2010 [England, MHS, QS++]; Wareing 2012 [England, MHS, QS++]].
- 2.28 Barrier: poor continuity with cessation support in the community. Four studies (three UK, one non-UK), three conducted in mental health settings and one in a broader secondary care setting, found that poor communication and continuity of support with cessation services in the community made providing cessation support for inpatients as part of a smokefree policy harder to plan and implement [Mental Health Foundation 2009 [England, MHS, SCSS+]; Schultz 2011 [Canada, BHS, QS++]; McNeill 2007 [Scotland, MHS, QS+]; Wareing 2012 [England, MHS, QS+]].
- **2.29** Facilitator: provision of cessation support for staff. Two studies (one UK, one non-UK), both conducted in mental health settings, suggest that providing cessation support to staff as well

as patients is important to successful implementation of smokefree policy (McNeill 2007 [Scotland, MHS, QS+]; Jessup 2007 [USA, MHS, QS++]). Two other studies (one UK, one non-UK), both conducted in broader secondary care settings, found that take-up of such services by staff to be low (Tillgren 1998 [Sweden, BHS, QS-]; Ratschen 2008 [England, BHS, MHS, MMS+]).

- 2.30 Barrier: gaps in provision of cessation resources. Seven studies (six UK, one non-UK), five conducted in mental health settings and two in broader secondary care settings, reported gaps and inequities in the provision of important cessation resources and support as part of a smokefree policy relating to four mains areas; information materials, pharmacotherapies, trained staff and diversionary activities (McNeill 2007 [Scotland, MHS, QS+]; Mental Health Foundation 2009 [England, MHS, SCSS+]; Pritchard 2008 [England, MHS, QS++]; Ratschen 2010 [England, MHS, QS++]; Wareing 2012 [England, MHS, QS+]; Schultz 2011 [Canada, BHS, QS++]; Ratschen 2008 [England, BHS, MHS, MMS+]).
- 2.31 Barrier: belief that some mental health patients require special consideration and support. Eleven studies (seven UK, four non-UK) identified specific types of mental health patient as requiring special consideration and potential exemption status from smokefree policy: longstay psychiatric patients receiving continuing care who may regard the mental health facility as their home (McNeill 2007 [Scotland, MHS, QS+]; HUG 2007 [Scotland, MHS, QS-]; Mental Health Foundation 2009 [England, MHS, SCSS+]; Pritchard 2008 [England, MHS, QS++]; Ratschen 2010 [England, MHS, QS++]]; cognitively impaired and acutely ill psychiatric patients who have limited capacity to understand and to retain the information surrounding the policy and who can be disruptive and present an increase risk to staff (McNeill 2007 [Scotland, MHS, QS+]; Campion 2008 [Australia, MHS, QS+]; Mental Health Foundation 2009 [England, MHS, SCSS+]; Pritchard 2008 [England, MHS, QS++]; Ratschen 2008 [England, BHS, MHS, MMS+]; Karan 1993 [USA, MHS, CS-]); and patients being treated for other addictive disorders who may find stopping smoking whilst simultaneously giving up other substances interferes with their treatment and recovery (Jessup 2007 [USA, MHS, QS++]; Karan 1993 [USA, MHS, CS-]; Kotz 1993 [USA, MHS, CS-]; Hill 2007 [England, MHS, **SCSS++]**).
- 3. What are the adverse events and other consequences associated with smokefree policies?
- 3.1 Barrier: belief that smokefree policy would adversely affect psychiatric patients' mental health. Two studies (one UK, one non-UK) found that staff expected smokefree policy to have a negative impact on patient mental health (Praveen 2009 [England, MHS, SCSS+]; Wye 2010 [Australia, MHS, SCSS++]) while two other Canadian studies found that withdrawal of tobacco was believed to risk exacerbating the symptoms of mental illness (Johnson 2010 [Canada, MHS, QS++]; Parle 2004 [Canada, MHS, CS-]). Four studies (one UK, three non-UK) found that beliefs about these adverse effects had diminished following implementation of the policy or that the effects were not believed to be as significant as had been anticipated (Cormac 2010 [England, MHS, BAS+]; Haller 1996 [USA, MHS, BAS+]; Voci 2010 [Canada, MHS, RCSS++]; Steiner 1991 [USA, MHS, BAS+]).

- 3.2 Inconclusive: belief that smokefree policy would be beneficial to psychiatric patients' physical health. Two studies (one UK, one non-UK) found that mental health staff believed smokefree policy would benefit patients physical health (Praveen 2009 [England, MHS, SCSS+]; Wye 2010 [Australia, MHS, SCSS++]), while one UK study reported that psychiatric patients believed it would adversely affect patient physical health, a belief that remained unchanged after implementation (Cormac 2010 [England, MHS, BAS+]).
- 3.3 Barrier: belief that enforcement of smokefree policy would result in abuse and aggression. Seven studies (five UK, two non-UK), four conducted in mental health settings and three in broader secondary care settings, reported concerns that enforcing smokefree policy is a potential source of conflict, and could result in abuse and increased risk of assault (Arack 2009 [England, BHS, SCSS-]; Ratschen 2008 [England, BHS, MHS, MMS+]; McNeill 2007 [Scotland, MHS, QS+]; Campion 2008 [Australia, MHS, QS+]; HUG 2007 [Scotland, MHS, QS-]; Wye 2010 [Australia, MHS, SCSS++]; Shipley 2008 [England, BHS, SCSS+]). Two UK studies, one conducted in a mental health setting and the other in a broader secondary care setting, reported cases where staff specifically reported not enforcing the policy for fear of conflict (Ratschen 2009a [England, MHS, QS++]; Shipley 2008 [England, BHS, SCSS+]).
- 3.4 Barrier: cases of abuse and aggression can be a feature of implementation but often not at the frequency or severity anticipated. Five qualitative studies (two UK, three non-UK), four conducted in a mental health setting and one in a broader secondary care setting, reported that fear of abuse and aggression were not realised following the introduction of a smokefree policy (Wheeler 2007 [USA, BHS, MMS-]; Ratschen 2008 [England, BHS, MHS, MMS+]; McNeill 2007 [Scotland, MHS, QS+]; Cooke 1991 [Canada, MHS, CS-]; Parle 2004 [Canada, MHS, CS-]). Three UK studies conducted in mental health settings reported an increase in incidents related to the introduction of the smokefree policy (Mental Health Foundation 2009 [England, MHS, SCSS+]; Ratschen 2009a [England, MHS, QS++]; Pritchard 2008 [England, MHS, QS++]]. However, one of these studies indicated that these changes were restricted to lower level effects such as verbal abuse (Pritchard 2008 [England, MHS, QS++]). Similarly, of the two quantitative studies that assessed changes over time for this issue, both of which were conducted in mental health settings, one UK study reported significantly lower numbers of staff expressing concerns after implementation compared to before implementation of the policy (Cormac 2010 [England, MHS, BAS+]). The other quantitative study (non-UK) found that while there was agreement that verbal assaults and aggression had increased after implementation there was general disagreement that other more serious incidents such as physical assaults had increased (Voci 2010 [Canada, MHS, **RCSS++]**).
- 3.5 Barrier: belief that smokefree policies were damaging to the patient-carer relationship and the therapeutic environment. Eight studies (five UK, three non-UK), seven of which were conducted in mental health settings and one in a broader secondary care setting, reported a belief amongst healthcare staff that policing and enforcing smokefree policy was detrimental to establishing therapeutic relationships with patients (McNeill 2007 [Scotland, MHS, QS+]; Campion 2008 [Australia, MHS, QS+]; Karan 1993 [USA, MHS, CS-]; Kotz 1993 [USA, MHS, CS-]; Mental Health Foundation 2009 [England, MHS, SCSS+]; Pritchard 2008

[England, MHS, QS++]; Ratschen 2009a [England, MHS, QS++]; Ratschen 2008 [England, BHS, MHS, MMS+]). One UK study conducted in a mental health setting found that staff who smoked were more likely to believe that there were therapeutic benefits to staff smoking with patients than staff who were non-smokers (Praveen 2009 [England, MHS, SCSS+]). Three studies (two UK, one non-UK), all conducted in mental health settings, found that smokefree policies could be detrimental to establishing a positive therapeutic environment (Ratschen 2009a [England, MHS, QS++]; Wareing 2012 [England, MHS, QS+]; Kotz 1993 [USA, MHS, CS-]).

- 3.6 Facilitator: belief that smokefree policies can make positive contributions to the patient-carer relationships and therapeutic environment. One UK mental health study reported that escorting patients to outside areas to smoke can provide new opportunities to interact with patients [Pritchard 2008 [England, MHS, QS++]], while another UK study conducted in broader secondary care settings reported that new recreational spaces created from former smoking rooms can have a positive impact on patient behaviour and sense of well-being (Ratschen 2008 [England, BHS, MHS, MMS+]).
- 3.7 Inconclusive: belief that smokefree policy leads to longer staff breaks and tension between smoking and non-smoking staff. Three UK studies, one conducted in a mental health setting and two in broader secondary care settings, suggest that smokefree policy leads to staff who are smokers taking more break time (Arack 2009 [England, BHS, SCSS-]; Ratschen 2008 [England, BHS, MHS, MMS+]; Wareing 2012 [England, MHS, QS+]). Two of these studies also report that these changes can lead to tension between smoking and non-smoking staff (Arack 2009 [England, BHS, SCSS-]; Wareing 2012 [England, MHS, QS+]). Two non-UK studies, both conducted in broad secondary care settings, report that smokefree policy may lead to greater equity in break patterns (Schultz 2011 [Canada, BHS, QS++]; Sheffer 2009 [USA, BHS, BAS+]).
- 3.8 Barrier: belief that changing break patterns places extra demands on staff resources and disrupts healthcare delivery. Two studies (one UK, one non-UK), one conducted in a mental health setting and the other in a broader secondary care setting, report that the need to supervise patients smoking, places extra demands on staff time and resources and disrupts patient attendance for treatment and participation in therapeutic activity (Schultz 2011 [Canada, BHS, QS++]; Wareing 2012 [England, MHS, QS+]).
- 3.9 Barrier: lack of understanding about the interaction between stopping smoking and antipsychotic medication. Three UK studies, two conducted in mental health settings and one in broader secondary care settings, reported a lack of understanding by staff about the interaction between stopping smoking and dose requirements for antipsychotic medications (McNeill 2007 [Scotland, MHS, QS+]; Ratschen 2009a [England, MHS, QS++]; Ratschen 2008 [England, BHS, MHS, MMS+]).
- 3.10 Barrier: belief that smokefree policy has an adverse impact on the amount of medication required by patients. Two studies (one UK, one non-UK), both conducted in mental health settings, reported that implementation of smokefree policy would result in an increase in the amount of medication required by mental health patients (Cormac 2010 [England, MHS,

- BAS+]; Haller 1996 [USA, MHS, BAS+]), while another study (non-UK), also conducted in a mental health setting, reported general disagreement that smokefree policy would reduce medication use (Wye 2010 [Australia, MHS, SCSS++]). However, of the two studies (one UK, one non-UK) that conducted post-implementation follow-up surveys, both found that increases in medication use were believed to be significantly less than had been anticipated (Cormac 2010 [England, MHS, BAS+]; Haller 1996 [USA, MHS, BAS+]). One further study (non-UK) conducted in a mental health setting found a marginal level of agreement that use of medication had increased following implementation of smokefree policy (Voci 2010 [Canada, MHS, RCSS++]), while another qualitative study (non-UK) conducted in a mental health setting reported that use of medication had not increased post-implementation (Cooke 1991 [Canada, MHS, CS-]).
- 3.11 Barrier: belief that smokefree policy discourages patients from attending for outpatient appointments. Two studies (one UK, one non-UK) conducted in mental health settings reported concerns by mental health staff and patients that implementing smokefree policy would discourage patients who smoke from attending for outpatient appointments (Campion 2008 [Australia, MHS, QS+]; HUG 2007 [Scotland, MHS, QS-]). However, patient experiences reported by one of these studies (UK) indicates that any fall-off in attendance to be short-term (HUG 2007 [Scotland, MHS, QS-]).
- 3.12 Barrier: belief that smokefree policy results in patients refusing admission and discharging against medical advice. Eight studies (three UK, five non-UK), seven of which were conducted in mental health settings and one in a broader secondary care setting, reported staff and patient concerns that the implementation of smokefree policy would result in patients refusing admission and treatment, and discharging against medical advice (HUG 2007 [Scotland, MHS, QS-]; Parle 2004 [Canada, MHS, CS-]; McNeill 2007 [Scotland, MHS, QS+]; Karan 1993 [USA, MHS, CS-]; Kotz 1993 [USA, MHS, CS-]; Wheeler 2007 [USA, BHS, MMS-]; Haller 1996 [USA, MHS, BAS+]; Hill 2007 [England, MHS, SCSS++]). However, in three cases (all non-UK), all relating to mental health settings, examination of patient records failed to indicate any negative impact (Karan 1993 [USA, MHS, CS-]; Kotz 1993 [USA, MHS, CS-]; Parle 2004 [Canada, MHS, CS-]). In three of these cases (one UK, two non-UK), again all relating to mental health settings, staff observations post-implementation were consistent with prior concerns that smokefree policy would have a negative impact on patient retention (McNeill 2007 [Scotland, MHS, QS+]; Karan 1993 [USA, MHS, CS-]; Kotz 1993 [USA, MHS, CS-]), while in two other cases (both non-UK), one conducted in a mental health setting and the other a broader secondary care setting, concerns about negative impact on patient retention were significantly reduced or no longer existed (Haller 1996 [USA, MHS, BAS+]; Wheeler 2007 [USA, BHS, MMS-]). One other mental health study (non-UK) found a marginal level of disagreement with statements that elopements' and discharges against medical advice had increased as a result of the smokefree policy (Voci 2010 [Canada, MHS, RCSS++]).
- **3.13** Barrier: belief that clandestine smoking constitutes an enhanced fire hazard risk. Eight studies (five UK, three non-UK), seven conducted in mental health settings and one conducted in broader secondary care settings, found that clandestine smoking in

unsupervised, private spaces constituted an enhanced fire hazard risk (HUG 2007 [Scotland, MHS, QS-]; Karan 1993 [USA, MHS, CS-]; Kotz 1993 [USA, MHS, CS-]; Mental Health Foundation 2009 [England, MHS, SCSS+]; Parle 2004 [Canada, MHS, CS-]; Pritchard 2008 [England, MHS, QS++]; Ratschen 2008 [England, MHS, QS++]; Ratschen 2008 [England, BHS, MHS, MMS+]). Three of these studies (two UK, one non-UK), all related to mental health settings, substantiated these risks with reports of patient injuries, burns found on carpets and furniture, and patients extinguishing cigarettes in a dangerous manner in an attempt to evade detection (Kotz 1993 [USA, MHS, CS-]; Mental Health Foundation 2009 [England, MHS, SCSS+]; Pritchard 2008 [England, MHS, QS++]). None of the studies reported fires resulting from clandestine smoking.

- 3.14 Barrier: belief that smokefree policy creates additional challenges for patient safety and security. Eight studies (three UK, five non-UK), four conducted in mental health settings and four in broader secondary care settings, reported staff concerns for patient security and safety relating to patients leaving premises to smoke unsupervised (Fitzpatrick 2009 [Ireland, BHS, MMS+]; Schultz 2011 [Canada, BHS, QS++]; Wheeler 2007 [USA, BHS, MMS-]; Campion 2008 [Australia, MHS, QS+]; Pritchard 2008 [England, MHS, QS++]; McNeill 2007 [Scotland, MHS, QS+]; Wye 2010 [Australia, MHS, SCSS++]; Ratschen 2008 [England, BHS, MHS, MMS+]). Two of these studies (one UK, one non-UK), both conducted in broader secondary care settings, reported cases of patients expressing security and safety concerns [Schultz 2011 [Canada, BHS, QS++]; Ratschen 2010 [England, MHS, QS++]]. None of the studies provided evidence of any of these concerns being realised.
- 3.15 Inconclusive: belief that smokefree policy has a positive impact on the physical environment. Five studies (one UK, three non-UK), four conducted in mental health settings and one in broader secondary care settings, found that smokefree policy was believed to have a positive impact on the physical environment, for example, through the removal of smoke from rooms, cleaner facilities, fewer smokers on hospital grounds and improved work conditions (Mental Health Foundation 2009 [England, MHS, SCSS+]; Wye 2010 [Australia, MHS, SCSS++]; Steiner 1991 [USA, MHS, BAS+]; Voci 2010 [Canada, MHS, RCSS++]; Wheeler 2007 [USA, BHS, MMS-]). Four other studies (two UK, two non-UK), one conducted in mental health settings and three in broader secondary care settings, found that displacement of smoking to perimeter areas following implementation of smokefree policies had an adverse impact on the physical environment through increased congestion and littering around entrances, and people feeling intimidated entering and leaving buildings (Schultz 2011 [Canada, BHS, QS++]; Tillgren 1998 [Sweden, BHS, QS-]; Ratschen 2008 [England, BHS, MHS, MMS+]; McNeill 2007 [Scotland, MHS, QS+]).

# **Contents**

1. Intro	oduction	1
Back	ground and rationale	1
Revi	ew questions	3
2. Met	hodology	4
Sear	ch strategy	4
Title	and abstract screening	5
Full t	ext screening	6
Data	extraction	7
Qual	ity assessment	8
Synt	hesis methods	11
3. Find	ings	17
	How does support for smokefree policy differ by population group, service provider and	
	of policy?	
	1 Level of staff support for smokefree policy	
	2 Level of patient support for smokefree policy	
	3 Preferences for type of smokefree policy	
	Factors affecting acceptance of smokefree policy	
	1 Attitude to smoking as a 'rights' issue and readiness to support smokefree policy	
	2 Impact of organisational factors on acceptance of smokefree policy	
	3 Factors relating to policing and enforcement and acceptance of smokefree policy	
	4 Factors relating to the provision of cessation support and acceptance of smokefree police	-
2.	5 Mental health patient groups identified as requiring special consideration when devising smokefree policy	-
U3· /	What are the adverse events and other consequences associated with smokefree policie	
-	what are the adverse events and other consequences associated with smokenee pointe	
3.	1 Impact on patient mental health	57
3.2	2 Impact on patient physical health	59
3.	3 Stimulating patient abuse and aggression	60
3.4	4 Impact on the patient-carer relationship and therapeutic environment	62
3.	5 Issues emerging from changing break patterns to accommodate smoking	64
3.	6 Impact on medication requirements	65
3.	7 Impact on patient recruitment and retention	67
3.8	8 Increased fire hazard risk	69
3.9	9 Security and safety concerns	70
3	10 Impact on the physical environment	. 71

4. Discussion	73
Findings	73
Strengths	75
Limitations	75
Gaps	76
Additional References Cited	
Review 7 Included Studies	78
Review 7 Excluded Studies	84

#### 1. Introduction

The National Institute for Health and Clinical Excellence (NICE) has been requested by the Department of Health to develop two separate pieces of complementary guidance on:

- 'Smoking cessation in secondary care: acute and maternity services' (NICE, 2011a)
- 'Smoking cessation in secondary care: mental health services' (NICE, 2011b).

The guidance will address smokefree policies and smoking cessation and make recommendations on approaches to help secondary care commissioners, professionals and managers (including patients and service users and their family or carers, visitors and staff) in hospitals and other acute, maternity or mental healthcare settings (including emergency care, planned specialist medical care or surgery, and maternity care provided in hospitals, outpatient clinics, community outreach and rural units, as well as intensive services in psychiatric units and secure hospitals).

There are **five components** of work associated with the guidance development that the CPHE has commissioned:

- 1. Smoking cessation in acute and maternity services: one review of effectiveness and one review of barriers and facilitators (Reviews 2 & 3).
- 2. Smoking cessation in mental health services: one review of effectiveness and one review of barriers and facilitators (Reviews 4 & 5).
- 3. Smokefree strategies and interventions in secondary care settings: one review of effectiveness and one review of barriers and facilitators (Reviews 6 & 7).
- 4. An economic analysis (cost effectiveness review and economic model)
- 5. Review of effects of nicotine in secondary care (Review 1)

This systematic review is Review 7 for Component 3.

#### **Background and rationale**

Awareness of the dangers of second hand smoke (SHS) exposure has been accumulating since the 1970s and it is now well established that SHS causes death and disease (IARC, 2004). Indeed in 2002, the World Health Organization declared that SHS was a human carcinogen (WHO, 2005). For these reasons smokefree policies and legislation have now been introduced in a number of countries including the UK. The White Paper 'Choosing health: making healthier choices easier' (Department of Health 2004) set a requirement for the NHS to become smoke-free by the end of 2006.

In the UK, the implementation of national legislation varied slightly by country. The Health Act 2006¹ was passed on 16th July 2006 and required that all indoor and substantially enclosed outdoor workplaces and public places in England and Wales became smoke-free by 1st July 2007, specifically banning smoking tobacco. In March 2007, residential mental health settings were given a temporary one year exemption from the implementation date, thus were required to become smoke-free by 1st July 2008². In Northern Ireland, the Smoking (Northern Ireland) Order 2006³ was made on the 14th

¹ The Health Act 2006 (c.28). Online <a href="http://www.legislation.gov.uk/ukpga/2006/28/pdfs/ukpga-20060028-en.pdf">http://www.legislation.gov.uk/ukpga/2006/28/pdfs/ukpga-20060028-en.pdf</a>

² The Smoke-free (Exemptions and Vehicles) Regulations 2007. Statutory Instruments 2007 No. 765. Online: http://www.legislation.gov.uk/uksi/2007/765/pdfs/uksi 20070765 en.pdf

November 2006, and enacted as being against the law to smoke in enclosed and substantially enclosed workplaces and public places, and in certain vehicles from 30th April 2007. A temporary one year exemption for designated rooms in residential accommodation in mental health units (for patients 16 years and over) ceased to be in effect from 30th April 2008⁴. And in Scotland, the Smoking, Health and Social Care (Scotland) Act 2005⁵ was passed on 30th June 2005, and established that, from 26th March 2006, it was an offence to smoke in any wholly or substantially enclosed public space in Scotland. Under the Act, no-smoking premises in Scotland include hospitals, hospices, psychiatric hospitals, psychiatric units and health care premises, however exemptions were put in place on 26th February 2006 for designated rooms in adult care homes, adult hospices and designated rooms in psychiatric hospitals and psychiatric units⁶. (Information regarding the legislative context for other countries is provided in Appendix 1).

The application of smokefree legislation to mental health units in England was legally challenged by three patients in 2008 on the basis that the legislation was incompatible with the human rights of patients detained under Mental Health Act 1983. It was argued that preventing detained mental health patients from smoking, particularly those patients detained on a long-term basis and in mental health units where it is not feasible to permit patients to smoke outdoors, was a breach of Article 8 of the European Convention on Human Rights, the right to respect for private and family life, as the mental health facility could be considered to be their home. A High Court ruling established that smoking is not a basic human right, and did not uphold the patients' challenge. 8

Smokefree hospitals are a particularly important component of smokefree legislation because in addition to the links between SHS exposure and leading causes of death such as lung cancer and heart disease, evidence also exists of greater risk of preoperative and postoperative complications for smokers. These complications contribute to longer hospital stays and higher treatment costs (SCoTH, 2004). There is a significantly higher prevalence of smoking among people with mental health problems than among the general population (McNeill, 2001).

Most NHS secondary care settings have smokefree policies that apply to their grounds (as well as enclosed areas), although there have been problems with compliance and enforcement (Ratschen et al 2009c; Shipley and Allcock 2008). Achieving smokefree environments in hospital buildings is challenging, as a number of studies have shown (Lawn and Pols, 2005; Kunyk et al, 2007). This is particularly the case for mental health facilities and for this reason not all psychiatric hospitals in the UK (most notably in Scotland) are smokefree. Variability also exists regarding the extent to which hospital grounds are covered by smokefree policies and the extent to which the introduction of smokefree is linked to services to stop smoking for patients and staff (Ratschen et al 2009c).

http://www.bailii.org/ew/cases/EWHC/Admin/2008/1096.html; R (N) v Secretary of State for Health; R (E) v Nottinghamshire Healthcare NHS Trust [2009] EWCA Civ 795. Online: http://www.bailii.org/ew/cases/EWCA/Civ/2009/795.html

³ Smoking (Northern Ireland) Order 2006. Statutory Instruments 2006 No.2957 (NI 20). Online: <a href="http://www.dhsspsni.gov.uk/ifh-smoking-ni-order-2007.pdf">http://www.dhsspsni.gov.uk/ifh-smoking-ni-order-2007.pdf</a>

⁴ The Smoke-free (Exemptions, Vehicles, Penalties and Discounted Amounts) Regulations (Northern Ireland) 2007. Statutory Rules of Northern Ireland 2007 No. 138. Online:

http://www.dhsspsni.gov.uk/ifh-smoke-free- exemptions -vehicles -penalties-and-discounted-amounts -regulations-2008.doc

⁵ The Smoking, Health and Social Care (Scotland) Act 2005 (asp 13). Online: http://www.legislation.gov.uk/asp/2005/13/pdfs/asp 20050013 en.pdf

⁶ The Prohibition of Smoking in Certain Premises (Scotland) Regulations 2006. Scottish Statutory Instruments 2006 No.90. Online: http://www.legislation.gov.uk/ssi/2006/90/pdfs/ssi_20060090_en.pdf

Mental Health Act 1983 (c.20). Online: <a href="http://www.legislation.gov.uk/ukpga/1983/20/pdfs/ukpga">http://www.legislation.gov.uk/ukpga/1983/20/pdfs/ukpga</a> 19830020 en.pdf

⁸ R (G) v Nottinghamshire Healthcare NHS Trust [2008] EWHC 1096 (Admin). Online:

Secondary care is defined as "acute healthcare and can be either elective care or emergency care. Elective care means planned specialist medical care or surgery, usually following referral from a primary or community health professional such as a GP" (NHS 2011).

The aim of the study is to systematically review the barriers to and facilitators for implementing smokefree strategies and interventions in secondary care settings (acute, maternity and mental health settings) from the users' and the providers' perspectives.

Alongside a related systematic review of the effectiveness of smokefree strategies and interventions in secondary care settings (acute, maternity and mental health settings), its purpose is to support the development by NICE of two separate pieces of complementary public health guidance: a) smoking cessation in secondary care: acute and maternity services, and b) smoking cessation in secondary care: mental health services. The reviews will provide the best available evidence on smokefree strategies and interventions in these settings.

#### **Review questions**

**Question 1:** What are the barriers and facilitators affecting adoption of, support for, and compliance with smokefree policies in secondary care settings?

#### **Subsidiary questions:**

- How does support for smokefree policy differ by population group, service provider and type of policy?
- What factors have an impact on acceptance of smokefree policies?
- What are the adverse events and other consequences associated with smokefree policies?

The following sections of the review report on the methodology (Section 2); the review findings, structured around the review questions (Section 3); and the Discussion (Section 4). Lists of the included and excluded papers follow this. Finally, the eight appendices are in a separate document.

# 2. Methodology

The following methodological stages were conducted at the same time for Reviews 6 (Effectiveness) and 7 (Barriers and Facilitators): the search strategy, title and abstract screening, full text retrieval and full text screening stages. The process was then split for the subsequent stages of the two reviews, Review 7 being reported here.

#### **Search strategy**

Sensitive search strategies were developed by an information specialist in conjunction with the research team and peer-reviewed by information specialists at NICE, using a combination of controlled vocabulary and free-text terms. The search strategy was initially developed in MEDLINE and was then adapted to meet the syntax and character restrictions of each database. Searches were run in February 2012. All the literature searches were conducted from 1990 onwards. Sample search strategies can be found in Appendix 2.

The following databases were searched:

AMED (Allied and Complementary Medicine)

ASSIA (Applied Social Science Index and Abstracts)

**British Nursing Index** 

CDC Smoking & Health Resource Library database

CINAHL (Cumulative Index of Nursing and Allied Health Literature)

Cochrane Central Register of Controlled Trials (includes the Cochrane Tobacco Addiction

**Group Specialist Register)** 

Cochrane Database of Systematic Reviews (CDSR)

Conference Papers Index (years: 2008-2012)

Database of Abstracts of Reviews of Effectiveness (DARE; 'other reviews' in CDSR database)

Database of Promoting Health Effectiveness Reviews (EPPI Centre DoPHER)

**EMBASE** 

Health Evidence Canada

Health Technology Assessment (HTA) database in the CDSR database

HMIC

International Bibliography of Social Sciences

Medline, including Medline in Process

**PsycINFO** 

Social Policy and Practice

Social Science Citation Index and Conference Proceedings Citation Index

Sociological Abstracts

Trials Register of Promoting Health Interventions (EPPI Centre TROPHI)

UK Clinical Research Network Portfolio Database

The following websites were also searched for research papers relevant to the review questions (see also, Appendix 4):

Action on Smoking and Health (ASH) http://www.ash.org.uk

Association for the Treatment of Tobacco Use and Dependence (ATTUD) www.attud.org

Canadian Council for Tobacco Control* <a href="http://www.cctc.ca/cctc/EN/tcrc/articles/tcarticle.2010-12-24.4349020582">http://www.cctc.ca/cctc/EN/tcrc/articles/tcarticle.2010-12-24.4349020582</a>

CDC tobacco control and prevention* <a href="http://www.cdc.gov/tobacco/">http://www.cdc.gov/tobacco/</a>

Current controlled trials www.controlled-trials.com

Globalink* http://www.globalink.org/

International Tobacco Control Policy Evaluation Project <a href="http://www.itcproject.org">http://www.itcproject.org</a>

International Union against Cancer <a href="http://www.uicc.org">http://www.uicc.org</a>

Joseph Rowntree Foundation http://www.jrf.org.uk/publications

National Institute on drug abuse- the science of drug abuse and addiction

http://www.nida.nih.gov/nidahome.html

NHS Centre for Smoking Cessation and Training <a href="http://www.ncsct.co.uk/">http://www.ncsct.co.uk/</a>

NHS Evidence <a href="https://www.evidence.nhs.uk/">https://www.evidence.nhs.uk/</a>

NICE http://www.nice.org.uk/

Public health observatories <a href="http://www.apho.org.uk/resource/advanced.aspx">http://www.apho.org.uk/resource/advanced.aspx</a>

Scottish Government <a href="http://www.scotland.gov.uk/topics/research">http://www.scotland.gov.uk/topics/research</a>

Smoke free <a href="http://smokefree.nhs.uk">http://smokefree.nhs.uk</a>

Society for Research on Nicotine and Tobacco http://www.srnt.org

Tobacco Harm Reduction <a href="http://www.tobaccoharmreduction.org/index.htm">http://www.tobaccoharmreduction.org/index.htm</a>

Tobacco Information Scotland* <a href="http://www.tobaccoinscotland.com/page.cfm?pageid=71">http://www.tobaccoinscotland.com/page.cfm?pageid=71</a>

Treat tobacco.net <a href="http://www.treatobacco.net/en/index.php">http://www.treatobacco.net/en/index.php</a>

UK Centre for Tobacco Control Studies <a href="http://www.ukctcs.org/ukctcs/index.aspx">http://www.ukctcs.org/ukctcs/index.aspx</a>

Welsh Government http://wales.gov.uk/

WHO Tobacco Free Initiative (TIF) <a href="http://www.who.int/tobacco/en">http://www.who.int/tobacco/en</a>

World Conference on Tobacco or Health abstracts from 2006, 2009, 2012 conferences*

http://2006.confex.com/uicc/wctoh/techprogram;

http://www.indianjcancer.com/article.asp?issn=0019-

 $\underline{509X; year=2010; volume=47; issue=5; spage=109; epage=210; aulast=\#Smokefree\%20 implementation\%}$ 

20and%20enforcement; http://wctoh2012.org

(*Searched in addition to those listed in Reviews 6 and 7's protocols.)

Electronic files of papers identified from Reviews 1, 2, 3, 4 and 5 that have potential relevance—supplied by those project teams— were also screened for eligibility. The bibliographies of other reviews identified by the search strategy were searched for further studies. As noted above, the World Conference on Tobacco or Health abstracts from the 2006, 2009 and 2012 conferences were searched online.

Studies were managed during the review using the EPPI-Centre's online review software EPPI-Reviewer version 4.0 (ER4) (Thomas et al. 2010). An initial de-duplication procedure was run using EndNote software before uploading the records to ER4.

#### Title and abstract screening

All records from the searches were uploaded into a database and duplicate records were removed. Where no abstract was available, a web search was first undertaken to locate one; if no abstract could be found, records were screened on title alone and full-text documents were retrieved where there was any doubt.

To trial the inclusion criteria, a pilot round of screening was conducted on a random selection of 30 document titles and abstracts. Piloting was conducted by three reviewers. A reconciliation meeting was then held to discuss disagreements and suggest changes to the inclusion criteria. An additional

three rounds of piloting, with random samples of 25, 25, and 113 records, respectively were conducted to further refine the criteria and achieve consensus. By the fourth round of piloting, a high level of agreement was achieved.

Following the pilot screening, 2,200 records (20%) were double screened. The agreement rate for double-screening was 98.3%, which was considered by the project team and NICE to be sufficiently high. As such, the remaining documents were split between the three reviewers who independently screened their allocated records. Of the double-screened items, any disagreements were resolved by a third reviewer. Throughout the entire process, the reviewers discussed difficult and ambiguous records to ensure consistency.

The final inclusion criteria for Reviews 6 and 7 are presented below (also see Appendix 3 for detailed guidance and definitions used for each criterion). The criteria were applied in a hierarchical manner.

- 1. The document must be published during or after 1990
- 2. The document must be published in English
- 3. The document must report on a piece of empirical research
- 4. The title and/or abstract must refer to smokefree strategies or interventions (including smoking bans, smoking reduction policies, or programs to reduce environmental tobacco smoke)
- 5. The study (or a component of it) must be conducted in a secondary care setting or with secondary care staff.
- 6. If the study is conducted in a community or private residence setting, it must explicitly refer to smokefree policies and be clearly relevant to secondary care workers or services in the title and/or abstract
- 7. The study design must involve a comparison (e.g. controlled trials, before-and-after) and/or views or process evaluation (e.g. interviews, surveys).

If the study met the above criteria and evaluated the effectiveness of an intervention, it was marked as relevant to Review 6. If the study met the above criteria and included evidence on barriers or facilitators (including knowledge, attitudes and beliefs) to using or implementing smokefree policy it was marked as relevant to Review 7.

After the title and abstract screening stage, full text documents were retrieved for the remaining records.

#### Full text screening

The retrieved full-text documents were all re-screened for relevance and applicability for inclusion in Review 6 and/or 7 on the basis of the detail available in the full-text article.

The full-text screening process was piloted using ten studies and refined using a further ten studies by four reviewers. Following this, the rest of the studies were divided between different pairings of the same four reviewers and all double-coded in batches. Early inter-rater consistency levels were below the agreed cut-off point, thus double-coding between different pairs maintained a more rigorous process. The reviewers met regularly to discuss uncertain inclusions for both Reviews 6 and 7, and disagreements were resolved by group discussion.

The final inclusion criteria for Review 7 (Barriers and Facilitators) are presented below (also see Appendix 5 for detailed guidance and definitions used for each criterion). The criteria were applied in a hierarchical manner and were the same as points 1 to 6, above, then:

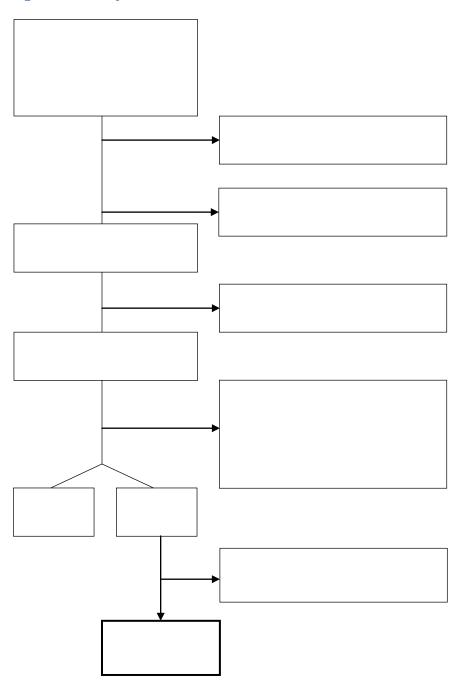
- 7. The study design must involve views or process evaluation (e.g. interviews, surveys).
- 8. The study must have been conducted in a high income country as defined by the World Bank (2011) (see Appendix 5 for the list of high income countries used for the purposes of this review).
- 9. The study must include views (including measures of knowledge, attitudes and beliefs) on any factors that act as barriers or facilitators for secondary care staff in adopting or supporting implementation of smokefree interventions and policies or views (including measures of knowledge, attitudes and beliefs) on any factors that act as barriers or facilitators for service users (including patients and those within their households, carers and service visitors) supporting and complying with smokefree interventions and policies.

The documents that passed the inclusion criteria on the basis of full-text screening were included in Review 7. See Figure 1 for the flow of literature through the review stages.

#### **Data extraction**

Data were extracted into an evidence table using the template provided in the methods manual (NICE 2009). Included studies were shared among three reviewers, with the data extracted from the original paper by one reviewer and checked for accuracy by a second. Evidence tables for the included qualitative studies are presented in Appendix 7, and evidence tables for the included quantitative studies are presented in Appendix 8.

Figure 1: Flow of literature chart



- 1. Teams conducting other reviews to inform guidance on smoking cessation in secondary care.
- 2. Including an initial de-duplication in EndNote before entering records into Eppi-Reviewer 4 (ER4).
- 3. Bibliographies' of the reviews were checked for additional relevant studies. Six new studies were identified for full text assessment (two of which were subsequently included in Review 7 (HUG, 2007; Parle, 2004)).

# **Quality assessment**

Included quantitative full-text studies were rated using critical appraisal checklists provided in the methods manual (NICE 2009). Each item on the checklist was coded using the ratings below (see Appendix 6).

- ++ for that aspect, the study has been designed/conducted in such a way as to minimise the risk of bias
- + the answer is not clear from the way the study is reported, or that the study may not have addressed all potential sources of bias for that aspect
- for those aspects of the study design in which significant sources of bias may persist.

**NR** not reported

**NA** not applicable

The full critical appraisal checklists and the score for each checklist item for each study are given in Appendix 6. An overall quality grading score was assigned using the following ratings for internal validity (whether the study's results were unbiased) and external validity (whether the study's findings were generalisable to the source population):

#### Quantitative: Quality grading for internal validity and external validity

- ++ All or most of the checklist criteria have been fulfilled, where they have not been fulfilled the conclusions are very unlikely to alter.
- + Some of the checklist criteria have been fulfilled, where they have not been fulfilled, or not adequately described, the conclusions are unlikely to alter.
- Few or no checklist criteria have been fulfilled and the conclusions are likely or very likely to alter.

Included qualitative full-text studies were quality assessed using the qualitative studies critical appraisal checklist in the methods manual (NICE 2009). Studies were given an overall rating (see Appendix 6) on the basis of how well the study was conducted using the criteria below. The overall score for each study is reported in the evidence table, and as part of each study's citation.

#### Qualitative: Overall grading of how well the study was conducted

- ++ all or most of the checklist criteria have been fulfilled, where they have not been fulfilled the conclusions are very unlikely to alter
- + some of the checklist criteria have been fulfilled, where they have not been fulfilled, or not adequately described, the conclusions are unlikely to alter
- few or no checklist criteria have been fulfilled and the conclusions are likely or very likely to alter.

The quality assessment process was piloted with a pair of studies by four reviewers followed by discussions about completion. Each study was rated by one reviewer. Through the process of synthesising the review findings the review team familiarised themselves with the details of all the included studies. Two members for the team then collaboratively considered, calibrated and finalised the scores, with disagreements resolved by a third reviewer.

As part of the quality assessment, a study typology was developed for classification purposes. Six study categories and codes were identified as follows:

- Qualitative study (QS): Studies which use one or more qualitative data collection methods.
- Case study (CS): Studies which describe policy implementation in one or more sites.
- **Single cross-sectional study (SCSS)**: Studies which take quantitative measures at a single time point either before or after implementation; may also incorporate analysis of openended survey questions.

- Repeat cross-sectional study (RCSS): Studies which take quantitative measures at multiple time points either all before or all after implementation of smokefree; may also incorporate analysis of open-ended survey questions.
- **Before and after study (BAS):** Studies which take quantitative measures at one or more points before implementation and at one or more points after implementation of smokefree; may also incorporate analysis of open-ended survey questions.
- **Mixed methods study (MMS):** Studies which combine qualitative and quantitative data collection methods.

# **Synthesis methods**

Fifty-three studies (with data extracted from 54 papers), published in English since 1990, were included in Review 7 to answer the review questions on the barriers and facilitators affecting the adoption of, support for and compliance with smokefree policies and interventions in secondary care settings. Full study details are provided in the Evidence Tables (Appendices 6 and 7). Summaries of the studies by date order and country relevance are provided in Table 1a for studies conducted in mental health settings and Table 1b for studies conducted in broader secondary healthcare settings. These table also summaries the smokefree context and patients groups covered by each study. Studies are ordered by type of smokefree policy.

Table 1a: Studies conducted in mental health settings by date order and country relevance

Date Range	tudies conducted in mental health setting  UK Setting	Non-UK Setting
1990-2000		Indoor and outdoor smokefree policy  Haller 1996 [USA, MHS, BAS+]/ Inpatients/indoor and outdoor smokefree policy
		<ul> <li>Indoor only smokefree policy</li> <li>Cooke 1991 [Canada, MHS, CS-]/         Inpatients/indoor smokefree policy</li> <li>Erwin 1991 [USA, MHS, BAS-]/         Inpatients/indoor smokefree policy</li> <li>Karan 1993 [USA, MHS, CS-]/ Inpatients/indoor smokefree policy (with requirement for inpatients to be abstinent from tobacco)</li> <li>Kotz 1993 [USA, MHS, CS-]/ Inpatients/indoor smokefree policy</li> <li>Patten 1995 [USA, MHS, BAS+]/         Inpatient/indoor smokefree policy (patients with off-unit privileges, at an appropriate level, were granted brief passes to leave the building unaccompanied to smoke)</li> <li>Steiner 1991 [USA, MHS, BAS+]/         Inpatients/indoor smokefree policy</li> </ul>
2001-2005		Indoor and outdoor smokefree policy  Parle 2004 [Canada, MHS, CS-]/Inpatients and outpatients /smokefree indoor and outdoor  Extent of smokefree policy unclear
		Matthews 2005 [USA, MHS, BAS-]/     Inpatients/extent of smokefree policy unclear
2006-2012	Indoor and outdoor smokefree policy  Cormac 2010 [England, MHS, BAS+]/ Inpatients/smokefree indoor and outdoor policy  Pritchard 2008 [England, MHS, QS++]/inpatients and outpatients/indoor and outdoor smokefree policy  Ratschen 2009a [England, MHS, QS++]/ Inpatients/indoor and outdoor smokefree policy  Ratschen 2009b [UK, MHS, SCSS++]/ Inpatients/indoor and outdoor smokefree	Indoor and outdoor smokefree policy  Drach 2012 [USA, MHS, QS-]/ Inpatients/indoor and outdoor smokefree policy  Jessup 2007 [USA, MHS, QS++]/Inpatients/ indoor and outdoor smokefree (clients were required to abstain from smoking entirely while enrolled in the residential program)  Johnson 2010 [Canada, MHS, QS++]/ Outpatients/indoor and outdoor smokefree policy  Steiner 2009 [USA, MHS, SCSS+]/inpatients and outpatients/indoor and outdoor

Ratschen 2010 [England, MHS, QS++]/ smokefree policy Inpatients/indoor and outdoor smokefree Wye 2010 [Australia, MHS, policy SCSS++]/Inpatients/indoor and outdoor smokefree policy Indoor only smokefree policy Garg 2009 [England, MHS, SCSS+]/ Indoor only smokefree policy Inpatients/indoor smokefree policy Campion 2008 [Australia, MHS, QS+]/ Hill 2007 [England, MHS, SCSS++]/ Inpatients/indoor smokefree policy Inpatients/indoor smokefree policy Etter 2008 [Switzerland, MHS, BAS+]/ (proposed) Inpatients/indoor smokefree policy Mental Health Foundation 2009 [England, Voci 2010 [Canada, MHS, RCSS++]/inpatients and outpatients/indoor smokefree policy MHS, SCSS+]/ Inpatient/indoor smokefree legislation (smoking prohibited within a 9 meter radius of Praveen 2009 [England, MHS, SCSS+]/ any building entrance) Inpatient/indoor smokefree legislation Smith 2008 [England, MHS, SCSS+]/ Inpatients/indoor smokefree policy Wareing 2012 [England, MHS, QS+]/inpatients and outpatients/indoor smokefree legislation Extent of smokefree policy unclear/not applicable Bloor 2006 [England, MHS, SCSS+]/not specified/ extent of smokefree policy unclear HUG 2007 [Scotland, MHS, QS-]/ Outpatients/not applicable McNeill 2007 [Scotland, MHS, QS+]/not specified/not applicable

# Table 1b: Studies conducted in broader secondary healthcare settings by date order and country relevance

Date Range	UK Setting	Non-UK Setting
1990-2000	Indoor only smokefree policy  Seymour 2000 [England, BHS, CS-]/inpatients and outpatients/indoor smokefree (some Trusts had policies that included outdoor smoking restrictions)	Indoor and outdoor smokefree policy  Hudzinski 1990 [USA, BHS, BAS+]/not specified/indoor and outdoor smokefree policy (exclusion: smoking permitted on the acute psychiatry inpatient unit by physician approval)  Indoor only smokefree policy
		<ul> <li>Baile 1991 [USA, BHS, SCSS+]/not specified/indoor smokefree</li> <li>Daughton 1992 [USA, BHS, RCSS-]/not specified/indoor smokefree</li> <li>Rosen 1995 [USA, BHS, SCSS+]/not specified/indoor smokefree policy</li> <li>Stillman 1995 [USA, BHS, SCSS+]/inpatients/indoor smokefree policy</li> <li>Tillgren 1998 [Sweden, BHS, QS-]/inpatients and outpatients/indoor smokefree policy</li> </ul>
2001-2005		Indoor only smokefree policy         Donchin 2004 [Israel, BHS, BAS+]/inpatients and outpatients/indoor smokefree policy         Kannegaard 2005 [Denmark, BHS, RCSS++]/not specified/indoor smokefree policy         Ullen 2002 [Sweden, BHS, RCSS+]/inpatients and outpatients/indoor smokefree policy
2006-2012	Indoor and outdoor smokefree policy  Lewis 2011 [Wales, BHS, SCSS+]/inpatients and	Indoor and outdoor smokefree policy  • Sheffer 2009 [USA, BHS, BAS+]/inpatients and

# outpatients/indoor and outdoor smokefree policy

 Parks 2009 [England, BHS, SCSS+]/inpatients and outpatients/indoor and outdoor smokefree policy

#### Indoor only smokefree policy

 Ratschen 2008 [England, BHS, MHS, MMS+]/inpatients/indoor smokefree (some Trusts also had outdoor smokefree policies, and some Trusts had exclusions)

#### Extent of smokefree policy unclear

- Arack 2009 [England, BHS, SCSS-]/inpatients and outpatients/extent of smokefree policy not reported
- Shipley 2008 [England, BHS, SCSS+]/inpatients and outpatients/extent of smokefree policy not reported

- outpatients/indoor and outdoor smokefree policy
- Wheeler 2007 [USA, BHS, MMS-]/not specified/indoor and outdoor smokefree (and smokefree vehicles)

#### Indoor only smokefree policy

- Fitzpatrick 2009 [Ireland, BHS, MMS+]/inpatients and outpatients/indoor smokefree (outdoor smokefree impending)
- Jones 2010 [Australia, BHS, SCSS+]/inpatients and outpatients/indoor smokefree
- Patterson 2008 [Canada, BHS, QS++]/inpatients and outpatients/indoor smokefree
- Schultz 2011 [Canada, BHS,
   QS++]/inpatients/indoor smokefree and
   smokefree doorways (exclusions: Wards
   providing palliative, hospice or psychiatric care
   or care for chemical-dependence)
- Vardavas 2009 [Greece, BHS, SCSS-]/inpatients and outpatients/indoor smokefree policy

## Sample characteristics

Forty-eight of the studies included in this review were published in academic or practitioner journals, four were published as reports and one is an unpublished report. Nineteen of the included studies used designs that provided qualitative evidence and 29 of the studies used a study design that provided quantitative evidence relevant for this review. Five studies produced both qualitative and quantitative data relevant to the review.

*Year of publication:* Thirteen of the 53 included studies were published in the 1990s, with only one of these (a Swedish study) conducted outside North America (one from 1990, four from 1991, one from 1992, two from 1993, three from 1995, one from 1996 and one from 1998). Forty included studies were published in the last 12 years, with most (n=28) published since 2008 and mostly conducted in European countries (see the country summary below): (one from 2000, one from 2002, two from 2004, two from 2005, one from 2006, five from 2007, seven from 2008, eleven from 2009, six from 2010, two from 2011 and two from 2012).

Country: The majority (n=20) of the 53 included studies were from the UK: 16 were conducted in England [Seymour 2000 [England, BHS, CS-], Bloor 2006 [England, MHS, SCSS+], Hill 2007 [England, MHS, SCSS++], Pritchard 2008 [England, MHS, QS++], Shipley 2008 [England, BHS, SCSS+], Smith 2008 [England, MHS, SCSS+], Ratschen 2008 [England, BHS, MHS, MMS+], Arack 2009 [England, BHS, SCSS-], Garg 2009 [England, MHS, SCSS+], Parks 2009 [England, BHS, SCSS+], Praveen 2009 [England, MHS, SCSS+], Mental Health Foundation 2009 [England, MHS, SCSS+], Ratschen 2009a [England, MHS, QS++], Cormac 2010 [England, MHS, BAS+], Ratschen 2010 [England, MHS, QS++], Wareing 2012 [England, MHS, QS+]], two in Scotland [HUG 2007 [Scotland, MHS, QS-], McNeill 2007 [Scotland, MHS, QS+]], one in Wales [Lewis 2011 [Wales, BHS, SCSS+]] and one was not specified [Ratschen 2009b [UK, MHS, SCSS++]]. A further six studies were from Europe, two from Sweden [Tillgren 1998 [Sweden, BHS, QS-], Ullen 2002 [Sweden, BHS, RCSS+]] one from Denmark [Kannegaard 2005 [Denmark, BHS, RCSS++]], one from Greece [Vardavas 2009 [Greece, BHS, SCSS-]], one from Ireland [Fitzpatrick 2009 [Ireland, BHS, MMS+]] and one from Switzerland [Etter 2008 [Switzerland, MHS,

BAS+]]. Seventeen of the included studies were conducted in the **USA** [Hudzinski 1990 [USA, BHS, BAS+], Baile 1991 [USA, BHS, SCSS+], Erwin 1991 [USA, MHS, BAS-], Steiner 1991 [USA, MHS, BAS+], Daughton 1992 [USA, BHS, RCSS-], Karan 1993 [USA, MHS, CS-], Kotz 1993 [USA, MHS, CS-], Patten 1995 [USA, MHS, BAS+], Stillman, 1995 +, Rosen 1995 [USA, BHS, SCSS+], Haller 1996 [USA, MHS, BAS+], Matthews 2005 [USA, MHS, B&A-], Jessup 2007 [USA, MHS, QS++], Wheeler 2007 [USA, BHS, MMS-], Sheffer 2009 [USA, BHS, BAS+], Steiner 2009 [USA, MHS, SCSS+], Drach 2012 [USA, MHS, QS-]]; six studies were conducted in **Canada** [Cooke 1991 [Canada, MHS, CS-], Parle 2004 [Canada, MHS, CS-], Patterson 2008 [Canada, BHS, QS++], Johnson 2010 [Canada, MHS, QS++], Voci 2010 [Canada, MHS, RCSS++], Schultz 2011 [Canada, BHS, QS++]]; three in **Australia** [Campion 2008 [Australia, MHS, QS+], Jones 2010 [Australia, BHS, SCSS+], Wye 2010 [Australia, MHS, SCSS++]]; and one in **Israel** [Donchin 2004 [Israel, BHS, BAS+]]. It was an inclusion criterion that studies were required to be conducted in a high-income country to ensure relevance to a UK secondary care settings.

Secondary healthcare setting: Thirty-one of the 53 included studies were conducted exclusively in mental health settings [Drach 2012 [USA, MHS, QS-], Wareing 2012 [England, MHS, QS+], Cormac 2010 [England, MHS, BAS+], Johnson 2010 [Canada, MHS, QS++], Ratschen 2010 [England, MHS, QS++], Voci 2010 [Canada, MHS, RCSS++], Wye 2010 [Australia, MHS, SCSS++], Garg 2009 [England, MHS, SCSS+], Mental Health Foundation 2009 [England, MHS, SCSS+], Praveen 2009 [England, MHS, SCSS+], Ratschen 2009a [England, MHS, QS++], Ratschen 2009b [UK, MHS, SCSS++], Steiner 2009 [USA, MHS, SCSS+], Campion 2008 [Australia, MHS, QS+], Etter 2008 [Switzerland, MHS, BAS+], Pritchard 2008 [England, MHS, QS++], Smith 2008 [England, MHS, SCSS+], Hill 2007 [England, MHS, SCSS++], HUG 2007 [Scotland, MHS, QS-], Jessup 2007 [USA, MHS, QS++], McNeill 2007 [Scotland, MHS, QS+], Bloor 2006 [England, MHS, SCSS+], Matthews 2005 [USA, MHS, BAS-], Parle 2004 [Canada, MHS, CS-], Haller 1996 [USA, MHS, BAS+], Patten 1995 [USA, MHS, BAS+], Karan 1993 [USA, MHS, CS-], Kotz 1993 [USA, MHS, CS-], Cooke 1991 [Canada, MHS, CS-], Erwin 1991 [USA, MHS, BAS-], Steiner 1991 [USA, MHS, BAS+]]. The majority of these were studies from the UK (n=14), ten were from the USA, four from Canada, two from Australia and one from Switzerland. Most of the included studies conducted in mental health settings were published in the last decade, since 2004 (n=24). Sixteen studies provided quantitative views data and 15 studies in this setting provided qualitative views data.

Twenty-one of the 53 included studies were conducted in secondary care settings that may have also included mental health services or wards but the authors were not specific about this. For the purpose of this review, these settings are referred to as broader secondary care settings, and include acute and maternity secondary care [Lewis 2011 [Wales, BHS, SCSS+], Schultz 2011 [Canada, BHS, QS++], Jones 2010 [Australia, BHS, SCSS+], Arack 2009 [England, BHS, SCSS-], Fitzpatrick 2009 [Ireland, BHS, MMS+], Parks 2009 [England, BHS, SCSS+], Sheffer 2009 [USA, BHS, BAS+], Vardavas 2009 [Greece, BHS, SCSS-], Patterson 2008 [Canada, BHS, QS++], Shipley 2008 [England, BHS, SCSS+], Wheeler 2007 [USA, BHS, MMS-], Kannegaard 2005 [Denmark, BHS, RCSS++], Donchin 2004 [Israel, BHS, BAS+], Ullen 2002 [Sweden, BHS, RCSS+], Seymore 2000 -, Tillgren 1998 [Sweden, BHS, QS-], Stillman, 1995 +, Rosen 1995 [USA, BHS, SCSS+], Daughton 1992 [USA, BHS, RCSS-], Baile 1991 [USA, BHS, SCSS+], Hudzinski 1990 [USA, BHS, BAS+]]. The majority of the included studies were from the UK (n=6) and the USA (n=6); the UK studies being published more recently (2000 and 2008-2011) and the USA published over two decades (1990-1995 and 2007-2009). Two studies were from Canada, two from Sweden and one each from Australia, Denmark, Greece, Ireland and Israel. Seventeen studies provided quantitative views data and 9 studies in this setting provided qualitative views data.

One of the studies included in the review collected and reported both quantitative and qualitative data for NHS Acute Trusts and NHS mental health settings separately in the UK [Ratschen 2008 [England, BHS, MHS, MMS+]].

None of the studies included in the review specifically referred to a maternity secondary care setting, however one study was set in a residential perinatal drug and alcohol treatment and recovery services centre [Jessup 2007 [USA, MHS, QS++]].

Study design: Of the 34 included studies which provided relevant quantitative results, all were observational studies. Twenty-three of the studies used a cross-sectional design to collect views data, 10 used a before-and-after design, and one study collected some before-and-after smokefree data and some cross-sectional data. Of the 24 included studies which provided relevant qualitative results, a range of study designs were used and nine used mixed qualitative methods to collect relevant views data. Fifteen studies conducted interviews with participants and seven used questionnaires; six were described as case studies; five studies used observation techniques; three studies used focus groups and one a 'discussion meeting'; and one study used document analysis.

#### **Quality**

Qualitative Studies: On the basis of the quality assessment of the 24 studies that used qualitative methods, ten studies were rated as providing low quality (-) qualitative evidence; seven studies were rated as providing high quality (++) qualitative evidence; and seven studies were rated as providing moderate quality (+) qualitative evidence. See Appendix 6 for the quality scores of individual studies.

Quantitative Studies: On the basis of the quality assessment of the 34 studies that used quantitative methods, 23 studies were rated as '+'for overall internal validity; six were rated as '-'for overall internal validity; and five studies were rated as '++'for overall internal validity. Twenty-two studies were rated as '+' for external validity, six studies were rated as '-' and six studies were rated as '++' for external validity. See Appendix 6 for the quality scores of individual studies.

# Narrative Synthesis

A narrative synthesis approach is used to address the review's research question 'What are the barriers and facilitators affecting adoption of, support for, and compliance with smokefree policies in secondary care settings?' This broad question is addressed by answering three subsidiary questions:

- 1. How does support for smokefree policy differ by population group, service provider and type of policy?
- 2. What factors have an impact on acceptance of smokefree policies?
- 3. What are the adverse events and other consequences associated with smokefree policies?

The findings of the review are structured around these three subsidiary questions. These were reorganised from those in the Protocol when the final data set was identified, with agreement from NICE. Under each question, short summaries describing the key features of the studies that answer that question are presented. Then, for each question, the identified evidence is presented under appropriate barrier/facilitator sub-themes. Themes and sub-themes were derived from factors relating to acceptance of smokefree policy, including factors affecting adoption of, support for, and compliance with smokefree policies. Initially, the reviewers drew on factors already identified in the

protocol, and some of those acknowledged in findings from a recent implementation guidance document (The Research Shop 2010) to develop a thematic framework which formed the basis for the evidence tables. The data grouped under these themes were then re-read by members of the team and through a process of discussion and synthesis the subsidiary questions were reorganised and the framework gradually refined to identify 18 main themes. In some cases this process involved re-reading the original article in order to better understand the context for some findings. Given the greater diversity of qualitative data, the framework was initially devised to represent these data and then subsequently reassessed and further modified to accommodate the quantitative data. Quantitative outcome measures of views and attitudes included in the review comprise of: attitudes towards current and proposed smokefree regulations; attitudes towards implementation process; beliefs about smoking as a right; challenges anticipated and experienced; and perceived benefits. Qualitative and quantitative evidence is presented separately for each sub-theme. Evidence statements for each sub-theme are given, drawn from both the qualitative and quantitative evidence together. Statements on the applicability of the evidence statements to the UK setting are given. Citations throughout the findings section are of the format: (Lead author, publication date, country, setting code, study type code, internal validity score [for quantitative evidence]/overall quality score [for qualitative evidence]).

# 3. Findings

# Q1: How does support for smokefree policy differ by population group, service provider and type of policy?

Views on support of smokefree policy are grouped under three themes: level of staff support for smokefree policy; level of patient support for smokefree policy; and preferences for type of smokefree policy. Brief summaries of the studies used to answer this research question are given in **Figure 2**.

# Figure 2: Question 1 study summaries

#### Qualitative and quantitative evidence

Arack 2009 [England, BHS, SCSS-] conducted a survey to explore the effect of a complete smoking ban at an NHS Trust, focusing on staff attitudes, staff compliance, and staff smoking behaviour. The survey took place 17 months after implementation of the ban. A total of 160 staff were recruited to take part in the survey through opportunity sampling. Outcome measures were support for smoking ban, and opinions about enforcement of the ban. Thematic analysis was used to identify the main themes emerging from responses to the survey's open-ended questions.

**Fitzpatrick 2009** [Ireland, BHS, MMS+] carried out a survey of staff and patient attitudes at an acute general hospital with an indoor ban in place, and plans to transition to a complete campus-wide ban. A total of 295 patients and 225 staff took part in the study. The relevant attitudinal result was support for the planned introduction of a campus-wide ban. In addition, short 5-15 minute attitudinal interviews were conducted with smoking patients (n=28) and staff (n=30).

Ratschen 2008 [England, BHS, MHS, MMS+] explored the impact and challenges of implementation of smokefree policy in NHS acute and mental health Trusts. Questionnaire based surveys were sent to all NHS acute and mental health Trusts, of which representatives from 186 Trusts completed questionnaires (72 mental health trusts and 114 Acute Trusts). At the time of the survey, the majority of Trusts had implemented smokefree policies. Relevant attitudinal results included: views about experience of staff support; views about the effect of smokefree on patient mental health (mental health settings only); beliefs about the effect of smokefree on patient medication needs (mental health settings only); views about the effect of smokefree policies on the staff-patient relationship; views about enforcement and compliance. Questionnaires were supplemented with semi-structured telephone interviews with 22 respondents and direct observation at a sample of 15 Trusts (22 different sites).

Sheffer 2009 [USA, BHS, BAS+] explored the attitudes and beliefs of hospital CEOs (Chief Executive Officers)/administrators in one US State towards smokefree legislation 6 months before (n=84) and 1 year after (n=68) legislation became effective. The surveys assessed support for the legislation, support for and resistance to smokefree anticipated/experienced from stakeholders (staff, patients, visitors etc.), and views about the challenges of implementing the legislation. The surveys included a number of open-ended questions.

Wheeler 2007 [USA, BHS, MMS-] evaluated the impact of a total smoking ban at a university hospital (site 1), and an employee smoking ban at a private children's hospital on the hospital campus (site 2). Staff were surveyed at site 1 three months before implementation of the ban (n=842) and 10 months after implementation (n=912). Staff were surveyed at site 2 two months after implementation of the staff smoking ban (n=183). The surveys assessed: support for policy; belief that the policy would make/made the site healthier and safer; belief that the policy would set/set a good example for patients. In addition, focus group discussions were conducted with supervisors (n=7) and security personnel (n=4), and key informant interviews were carried out with hospital administrators (n=8) at site 1 after implementation of the ban.

#### Quantitative evidence only

**Bloor 2006** [England, MHS, SCSS+] conducted a questionnaire survey to investigate the impact of a smokefree policy in a newly opened English mental health hospital on the smoking behaviour and attitudes of nursing staff. A total of 92 nurses completed the questionnaire. Relevant outcome measures were support for ban, beliefs about right to smoke, and attitudes towards enforcement of the policy.

**Cormac 2010** [England, MHS, BAS+] evaluated the impact of a total smoking ban in a high security long-stay psychiatric hospital. Postal surveys of staff were conducted at two time points: 1 pre-implementation (n=1038), and 1 post-implementation (n=670). Relevant outcome measures were support for the ban, beliefs about the effect of the ban on

patient aggression and patient management, beliefs about the effect of the ban on patient medication needs. Postal surveys of patients were conducted at two time points: 1 pre-implementation (n=175), and 1 post-implementation (n=115). Relevant outcome measures were support for ban, and beliefs about the effect of the ban on patient and physical and mental health.

**Daughton 1992** [USA, BHS, RCSS-] explored the effects of an indoor smoking ban in a hospital on hospital employees. The first survey was conducted 5 months before policy implementation (n=1070), and the follow up was carried out 17 months after implementation (n=88). Relevant attitudinal outcome measures were support for the ban, and views about the perceived difficulty complying with the ban.

**Donchin 2004** [Israel, BHS, BAS+] evaluated the implementation of an indoor smoking ban at a university hospital. Staff surveys were carried out 3 months before implementation (n=368), and 6-9 months post implementation (n=364). Simple random sampling was used to select participants. Relevant attitudinal outcome measures were attitudes towards extant hospital smoking regulations, and attitudes towards smoking in the workplace.

**Erwin 1991** [USA, MHS, BAS-] assessed the attitudes of nursing staff (n=29) of two inpatient psychiatric wards to the implementation of smokefree policy. Questionnaire surveys were carried out before implementation, 1 week after implementation, and 4 weeks after implementation. The relevant attitudinal result was staff support for smokefree policy.

Etter 2008 [Switzerland, MHS, BAS+] compared the attitudes of staff and patients towards a partial smoking ban and a complete smoking ban in two adult psychiatric units. Questionnaire surveys were carried out at 2 time points: before implementation of the indoor ban (n=106: n=49 patients, n=57 staff); after implementation of complete ban (n=134: n=77 patients; n=57 staff). Relevant outcome measures were attitudes towards extant smoking restrictions, and knowledge and understanding of hospital smokefree policy.

**Garg 2009** [England, MHS, SCSS+] explored staff attitudes towards an indoor smoking ban at a medium secure psychiatric unit. Staff (n=116) were interviewed 4 months after policy implementation. Relevant outcome measures were: support for the ban; beliefs about the success of implementation; and views about positive effects of the ban.

Haller 1996 [USA, MHS, BAS+] studied the effects of a complete smoking ban in a locked psychiatric unit. Staff and patients were surveyed 1 month before implementation (staff n=67; patients n=21). Staff were also surveyed 1 month after implementation (n=53), and patients were surveyed 2-4 months after implementation (n=93). The survey measured attitudes towards the ban, and its perceived impact on patients and the ward.

**Hudzinski 1990** [USA, BHS, BAS+] assessed staff and patient support for a smoking ban in a healthcare institution. Questionnaire surveys were mailed to all staff and to randomly selected patients at three time points: 6 months before implementation of the ban (n=607 patients, n=1946 staff); 6 months after implementation of the ban (n=397 patients; n=1608 staff); 12 months after implementation of the ban (n=600 patients; n=684 staff).

Jones 2010 [Australia, BHS, SCSS+] carried out questionnaire surveys to assess staff attitudes towards smoking on hospital grounds at a general hospital with an indoor ban in place, and compared this with staff attitudes at three other Australian hospitals that also had indoor bans. Specifically, a questionnaire survey was used to assess staff views on the acceptability of visible smoking areas on hospital grounds, support for a complete ban, and support for providing smoking areas.

**Kannegaard 2005** [Denmark, BHS, RCSS++] investigated staff attitudes towards smoking restrictions at a hospital. Surveys were conducted at two time points, both before implementation of a total smoking ban. A total of 729 staff took part in the first survey, and 729 staff also took part in the second survey. The surveys assessed satisfaction with hospital smoking restrictions, and attitudes towards the implementation of sanctions towards staff who do not comply with these restrictions.

**Lewis 2011** [Wales, BHS, SCSS+] assessed staff support for smokefree policy, and policy preferences in a health board with a total smoking ban in place. Five hundred staff were recruited to take part in the survey using opportunistic sampling.

Matthews 2005 [USA, MHS, B&A-] evaluated the implementation of a smoking ban on an acute psychiatric unit for men. Staff were surveyed before (n=14) and after implementation of the ban (n=13). The surveys covered beliefs about benefits of the ban, beliefs about the ethics of the ban, and views about the problems anticipated/experienced as a result of the ban.

**Parks 2009** [England, BHS, SCSS+] assessed staff attitudes at a hospital with a total smoking ban in place. A total of 704 staff took part in the survey. Specifically, the survey assessed support for the hospital's policy, awareness of the policy,

beliefs about enforcement, and beliefs about the beneficial effects of smokefree policy in terms of protecting people from second hand smoke.

Patten 1995 [USA, MHS, BAS+] evaluated the effects of the implementation of a total smoking ban at an adult locked inpatient psychiatric unit. Staff were surveyed 6 months before implementation (n=137) and 6 months after implementation (n=126). The surveys assessed staff support for the smokefree policy, and views about expected/observed success of implementation.

**Praveen 2009** [England, MHS, SCSS+] explored staff (n=308) attitudes towards an impending indoor smoking ban at three in-patient mental health units. Relevant attitudinal results were staff views about where staff and patients should be allowed to smoke, beliefs about whether staff should be allowed to smoke with patients, and beliefs about the effects of smokefree on patient mental and physical health.

**Rosen 1995** [USA, BHS, SCSS+] carried out a survey to explore patient (n=329) attitudes to smokefree policy at a teaching hospital with an indoor smoking ban in place. A survey assessed patient satisfaction with the policy, preferred smokefree policy, and knowledge and understanding of the policy.

**Smith 2008** [England, MHS, SCSS+] assessed patient (n=135) smoking policy preferences in thirteen mental health wards in an NHS Trust with an impending indoor smoking ban.

**Steiner 1991** [USA, MHS, BAS+] assessed staff and patient attitudes towards smokefree policy at a mental health day hospital. Surveys were carried out 1 week prior to a move to new smokefree premises (n=17 patients; n=15 staff), and two weeks after the move (n=15 patients; n=17 staff). The surveys assessed staff and patient support for the policy, and beliefs about the effect of the move to a smokefree facility on patient mental health.

**Steiner 2009** [USA, MHS, SCSS+] assessed staff (n=175) support for an impending complete smoking ban at a mental health facility.

**Stillman 1995** [USA, BHS, SCSS+] examined smoking inpatient's knowledge of, attitude towards, and compliance with an indoor smoking ban at a 1,000 bed urban teaching hospital in Maryland. Patients (n=504) were interviewed within 3 days of being admitted to the hospital.

**Ullen 2002** [Sweden, BHS, RCSS+] assessed staff satisfaction with smoking restrictions at a large university hospital with an indoor smoking ban in place. Forty-one heads of department and 517 hospital employees took part in the study.

**Vardavas 2009** [Greece, BHS, SCSS-] assessed staff (n=100) support for smokefree hospitals and staff smokefree policy preferences at a large university hospital with an indoor smoking ban.

**Voci 2010** [Canada, MHS, RCSS++] explored staff attitudes towards and experiences of implementation of an indoor and partial-outdoor smoking ban at a centre for mental health and addiction at two time points after policy implementation: 2-7 months after implementation (n=430); and 31-33 months after implementation (n=400). The surveys assessed: support for the policy; beliefs about the beneficial effects of smokefree policy on the hospital environment; views about the right to smoke/right to be protected from second hand smoke; beliefs about the effect of smokefree policy on patient mental and physical health; beliefs about the effect of smokefree policy on patient aggression and patient management; beliefs about the effects of the policy on patient medication needs; beliefs about the effect of the policy on safety; and beliefs about the effect of the policy on patient retention.

Wye 2010 [Australia, MHS, SCSS++] explored staff attitudes towards an impending total smoking ban at a psychiatric inpatient hospital. A total of 183 staff were surveyed 2 weeks before the ban was due to be implemented. As well as assessing staff support for the ban, the survey assessed beliefs about the potential effects of the ban on: patient physical health; patient mental health; patient management and patient aggression; patient medication needs; staff working conditions; patient quality of life; quality of care; staff workload; rapport between patients; and hospital safety. The study also explored clinician views about perceived barriers to implementation of the policy.

#### 1.1 Level of staff support for smokefree policy

#### **Qualitative findings**

No qualitative evidence was identified relating to this theme

# **Quantitative findings**

Twenty-five quantitative studies assessed levels of staff support for smokefree policy (Arack 2009 [England, BHS, SCSS-]; Bloor 2006 [England, MHS, SCSS+]; Cormac 2010 [England, MHS, BAS+]; Daughton 1992 [USA, BHS, RCSS-]; Donchin 2004 [Israel, BHS, BAS+]; Erwin 1991 [USA, MHS, BAS-]; Etter 2008 [Switzerland, MHS, BAS+]; Fitzpatrick 2009 [Ireland, BHS, MMS+]; Garg 2009 [England, MHS, SCSS+]; Haller 1996 [USA, MHS, BAS+]; Hudzinski 1990 [USA, BHS, BAS+]; Jones 2010 [Australia, BHS, SCSS+]; Kannegaard 2005 [Denmark, BHS, RCSS++]; Lewis 2011 [Wales, BHS, SCSS+]; Matthews 2005 [USA, MHS, BAS-]; Parks 2009 [England, BHS, SCSS+]; Patten 1995 [USA, MHS, BAS+]; Ratschen 2008 [England, BHS, MHS, MMS+]; Steiner 1991 [USA, MHS, BAS+]; Steiner 2009 [USA, MHS, SCSS+]; Ullen 2002 [Sweden, BHS, RCSS+]; Vardavas 2009 [Greece, BHS, SCSS-]; Voci 2010 [Canada, MHS, RCSS++]; Wheeler 2007 [USA, BHS, MMS-]; Wye 2010 [Australia, MHS, **SCSS++]).** These studies are summarised in the **Table 2**.

Table 2: Data summaries for studies measuring staff support for smokefree				
Study details Country Where Study design (when measured)	Sample Total sample Sample characteristics	Staff support for smokefree		
Arack (2009) England Isle of Wight NHS Acute Trust. Cross-sectional study (2007. After smokefree implementation)	Total sample: n=160 staff  48.4% never smokers, 27% ex-smokers, 19.5% smokers, 5% occasional smokers.  Occupational groups: 38% nursing, 30.9% admin/clerical, 17.8% allied health professions, 2.0% science and professional, 5.3% technical, 3.9% medical, 1.3% auxiliary.	78.3% of respondents supported the smoking ban on hospital grounds.		
Bloor (2006) England A modern, purpose-built psychiatric unit in Stoke on Trent. Cross-sectional study (After smokefree implementation)	Total sample: n=92  Nursing grade A–D 44.6% (n=41), Nursing grade E 25.0% (n=23), Nursing grade F 7.6% (n=7), Nursing grade G 7.6% (n=7), Nursing grade G 7.6% (n=7), Nursing grade H 1.1% (n=1), Nursing grade I n=0, Senior Manager n=0, Did not specify 14.1% (n=13); Smokers 34.78%, Former Smokers 34.78%, Never smokers 30.43%; <21 years n=0, 21-30 years 22.8% (n=21), 31-40 years 29.3% (n=27), 41-50 years 31.5% (n=29), >50 years 16.3% (n=15); Male 33.7% (n=31), Female 65.2% (n=60), Did not specify 1.1% (n=1); White 97.8% (n=90), Mixed race n=0, Asian/British n=0, Black/Black British 2.2% (n=2), Chinese/other n=0.	Overall, 57.7% nursing staff respondents (40.61% smokers, 62.6% former smokers and 71.4% never smokers) agreed with the statement "A restrictive smoking policy in hospitals is a good idea". Overall, 44.6% nursing staff respondents (15.61% smokers, 53.1% former smokers and 53.6% never smokers) agreed with the statement "I support the smoking policy of the Health Trust". Overall, 41.3% nursing staff respondents (59.1% smokers, 43.7% former smokers and 46.5% never smokers) agreed with the statement "Health Trusts have to fulfil an exemplary role in the field of worksite non-smoking policies". No further statistical information is available.		
Cormac (2010) England A high secure, long-stay psychiatric hospital for patients with complex mental health disorders who are a grave and immediate danger to the public or themselves (the majority have committed serious offences). Before-and-after study	Total sample: Staff n=1038 (pre-ban) n=670 (post-ban)  Pre-ban: 46% male, 23% smokers pre-ban, 61% nursing staff. Post-ban: 38% male, 22% smokers pre-ban, 54% nursing staff.	In favour of the ban: Pre-ban 528/1038 (50.9%). Post-ban 404/670 (60.3%). Changed in favour of smokefree. No further statistical information is available.		

(Feb 2007: before smokefree implementation. July 2007: after smokefree		
implementation)  Daughton (1992) USA, Nebraska A hospital (no further details given). Cross-sectional study (2 timepoints after smokefree	Total sample: Survey 1: n=1070; Survey 2: n=88 Survey 1: n=589 non-smokers, n=284 ex- smokers (self-report abstinent for >5 months prior to ban announcement), n=16 ban-year quitters (self-report abstinent for ≥3 months), n=181 smokers (n=55 light smokers <10	Support for the smoking ban: Five months after implementation of a total indoor ban on smoking, and one year after it was announced, 89% nonsmokers staff (n=523), 86% ex-smokers (those who quit before the ban was announced) (n=245), 81% of ban-year quitters (n=13) and 45% smokers (n=82)
implementation: 5 months post-implementation; 17 months post-implementation)	cigs/day, n=110 moderate smokers 10-29 cigs/day, n=22 heavy smokers ≥30 cigs/day). Occupations (of those who identified themselves) included: physicians, nurses, cafeteria workers, painters, mail room clerks, laboratory technicians, administrators, secretaries, researchers and environmental service workers.	supported the ban.  Significant sub-group differences: Five months after implementation of a total indoor ban on smoking, only 27% of heavy smokers staff (≥30 cigs/day) (n=6) compared with 64% of light smokers (<10 cigs/day) (n=34) favoured the policy (p<0.05). Five months after implementation of a total indoor ban on smoking, 74% staff smokers who wanted to stop smoking "a lot" (n=26) compared with only 15% smokers who did not wish to quit (n=8), supported the ban (p<0.001).
		Long-term support for the smoking ban: Seventeen months after implementation of a total indoor ban on smoking at the hospital, and 2 years after the policy was announced, 82% staff smokers who completed the both surveys (n=72) maintained their original support for the ban. 16% changed their (n=14) changed from position of non-support 5 months post-implementation to support for the policy one year later.
Donchin (2004) Israel A 959-bed university hospital in Jerusalem, employing over 3,700 salaried workers and accommodating 42,580 inpatients and 201,185 outpatient visits (2001). Before-and-after study (3 months before smokefree implementation. 6-9 months post-implementation).	Total sample: n=368 staff (pre-policy), n=364 (post-policy)  Doctors and dentists 17.1% (pre-) 13.5% (post-), nurses 27.4% 31.9%, administrators and clerks 14.9% 17.0%,technicians 28.0% 26.6%, unskilled workers 12.5% 11.0%; <35 years 23.1% (pre-) 22.5% (post-), 35– 44 years 26.9% 28.3%, 45– 54 years 29.3% 27.7%, 55+ years 20.7% 21.4%; Males 36.1% (pre-) 30.2% (post-); 0-12 years of education 23.2% (pre-) 25.4% (post-), 13-15 years of education 23.5% 18.5%, 16+ years of education 53.3% 56.1%. Smoking status: current smokers 19% (pre-) 19.5% (post-), past smokers 12.5% 19.5%.	Attitudes towards smoking in the workplace (% agreement with the statement "The hospital should be completely smokefree"): There were differing response rates from smokers and non-smokers in both the pre- (45.7% and 84.5%, respectively) and post-policy surveys (60.0% and 87.0%, respectively) (p<0.0001) with smokers being less likely to agree with the statement, "The hospital should be completely 'smokefree'". The increase in smokers who agreed with this statement from pre- to post-policy was not statistically significant.  In the pre-policy survey, controlling for personal smoking status, unskilled workers and clerks were most likely to agree with the statement, "The hospital should be completely 'smokefree'", while
Erwin (1991)	Total sample: n=29	doctors, nurses, and technicians were least likely to (no data reported).  Nursing staff support for a smokefree ward: Pre-
USA, Illinois A US Dept. of Veterans Affairs hospital in an urban centre in Illinois. Two 21-bed acute care psychiatric wards for veterans.  Before-and-after study (3 timepoints: pre- implementation [no date given]; 1 week post implementation; 4 weeks post-implementation)	66% (n=19) registered nurses, 17% (n=5) licensed practical nurses, 17% (n=5) nurses aides	implementation, 44% Ward A nursing staff and 61% Ward B nursing staff reported to prefer a smokefree ward. One week after smokefree implementation support for a smokefree ward was 60% Ward A and 60% Ward B, and 63% Ward A and 60% Ward B 4 weeks after smokefree implementation. (No p values calculated)
Etter (2008) Switzerland Two in-patient, adult units of	Total sample: 2003 (no ban: n=57 staff, 2006 (total ban): n=57 staff	Opinion of rules about smoking: Between 2003 (no ban) and 2006 (total ban), there was a significant increase in the percentage of staff reporting that

the Psychiatry Department of the Geneva University Hospitals: an admission and short-stay unit (16 beds) and a medium-stay unit (16 beds). <b>Before-and-after study</b> (Before implementation of smokefree – multiple timepoints: Oct 03 [pre ban], Apr 04 [2 months post-partial ban], Dec 05 [20 months post-partial ban/pre-total ban] After implementation – single	2003 (no ban): mean age 38.8 years; 64.9% Ever smoked 100+ cigarettes, Daily smokers 26.3%, Occasional (non-daily) smokers 7.0%, Former smokers 22.8%, Never smokers 43.9%. 2006 (total ban): mean age 40.7 years; 57.9% Ever smoked 100+ cigarettes, Daily smokers 26.3%, Occasional (non-daily) smokers 7.0%, Former smokers 22.8%, Never smokers 43.9%.	"Rules about smoking at the hospital are too strict" (7.0% to 59.6%, p<0.001), there was a decrease in the percentage of staff reporting that "Rules about smoking at the hospital are adequate" (71.9% to 36.8%, p value not reported).
timepoint: Mar-May 06 [3-5 months post-total ban])  Fitzpatrick (2009)	Total sample: Staff: n=225	Would you agree with the introduction of a total
Ireland Acute general hospital with between 350 and 520 in- patient beds. Cross-sectional study (2006. Before implementation of smokefree)	Total sample. Stall. II-223	campus-wide smoking ban indoor and outdoor? Yes: 52.4%, No: 38.2%, Don't know: 9.3% If it was introduced, would you support its implementation?  Yes: 74.7%, No: 14.2%, Don't know: 11.1%
Garg (2009) England A 90 bed regional medium secure psychiatric unit in West Yorkshire. Cross-sectional study (After implementation of smokefree)	Total sample: n=116  60% qualified nurses (n=70), 29% unqualified nursing staff (n=34), 10% doctors/psychiatrists (n=12)  39% men (n=45), mean age 37 (SD 9.62) years, 30% (self-reported) current smokers (n=35). Current smokers: psychiatrists 16.7%, qualified nurses 34.3%, unqualified nurses 26.5%. There were no statistical differences in smoking rates between the doctors and the nurses (p=0.34) or between qualified and unqualified nursing staff (p=0.5).	Support for the smoking ban: 75% psychiatrists (9/12) and 62.5% nursing staff (qualified and unqualified) (65/104) answered yes, they support the smoking ban. There was no significant difference between the views of psychiatrists and nursing staff (p=0.53).  Smokers were significantly less likely to support the ban than nonsmokers (p = 0.0001).
Haller (1996) USA, California A 16-bed locked inpatient unit in San Francisco, CA, with a 2 week mean length of stay. Before-and-after study (1 month pre-implementation. 1 month post-implementation)	Total sample: n=67 (pre-ban) n= 53(post-ban) Occupation: nurses 36 (pre-ban) 32 (post-ban), physicians 13 (pre-) 6 (post-), other staff 18 (pre-) 15 (post). Current smokers 5 (pre-) 4 (post-).	Pre-ban implementation, 57% staff (38/67) agreed that smoking should be entirely banned in a hospital setting, rising to 70% (37/53) agreement post-ban. Sub-group comparisons: After the ban implementation, patients were significantly more likely than staff to disagree that smoking should be entirely banned in a hospital setting (t=-3.45, df=144, p<0.001).
Hudzinski (1990) USA, Louisiana A health care institution (clinic and medical foundation) with inpatient units employing staff physicians and psychologists. Before-and-after study (3 timepoints: 6 months preimplementation; 6 months post-implementation; 12 months post-implementation)	Total sample: n=1946 (pre-ban), n=1608 (6m post-ban), n=684 (12m post-ban)  At 12 months follow-up: 18% physicians 82% other employee; 4% <35years, 29% 35-44 years, 27% ≥45 years; 29% male.	Support for the ban: Pre-policy, 77% of all hospital staff favoured the no-smoking policy, 75% favoured the policy 6 months after implementation, increasing to 84% of all hospital staff who favoured the policy 12 months after implementation (p<0.001).
Jones (2010) Australia Four South Australian/Northern Territory hospitals. Royal Adelaide Hospital (RAH): approximately 550 beds.	Total sample: Not reported.	Area should be provided (%): ASH 92.9%; FMC 92.4%; RAH 87.7%; TQEH 92.1%.  Support complete ban (%): ASH 5.5%; FMC 14.3%; RAH 19.9%; TQEH 15.0%.  Not acceptable to smoke visibly (%): ASH 45.3%;
Flinders Medical Centre (FMC):		FMC 67.6%; RAH 57.6%; TQEH 62.0%.

approximately 480 beds. The Queen Elizabeth Hospital (TQEH): approximately 320 beds. Alice Springs Hospital (ASH) Cross-sectional study (After implementation: FMC and ASH – 2004; RAH – 2005; TQEH – 2007)		
Kannegaard (2005) Denmark A Danish hospital. Cross-sectional study (2 timepoints before implementation of nonsmoking policy: June 1999; June 2001).	Total sample: 1999: n=729, 2001: n=729  Approximately 85% of the staff are women and almost 15% were men in both studies. In 1999, 33% of the staff answered that they were smokers, while in 2001 only slightly more than 26% were smoking daily or nondaily.	Satisfaction with prohibition on smoking in the hospital compared with smoking status of responder [( ) indicates the actual number; P < 0.0005 in 1999 and 2001.]  1999  Smoker, daily: satisfied 48.5% (N = 94); not satisfied 51.5% (N = 100); total 100.0% (N = 194); Smoker, non-daily: satisfied 87.8% (N = 36); not satisfied 12.2% (N = 5); total 100.0% (N = 41); Ex-smoker: satisfied 88.2% (N = 157); not satisfied 11.8% (N = 21); total 100.0% (N = 178); Never smoked: satisfied 95.2% (N = 277); not satisfied 4.8% (N = 14); total 100.0% (N = 291); Total: satisfied 80.1% (N = 564); not satisfied 19.9% (N = 140); total 100.0% (N = 704)  2001  Smoker, daily: satisfied 21.1% (N = 43); not satisfied 70.9% (N = 105); total 100.0% (N = 148); Smoker, non-daily; satisfied 90.3% (N = 28); not satisfied 9.7% (N = 3); total 100.0% (N = 31); Ex-smoker: satisfied 87.2% (N = 164); not satisfied 12.8% (N = 24); total 100.0% (N = 188); Never smoked; satisfied 96.6% (N = 311); not satisfied 3.4% (N = 11); total 100.0% (N = 322); Total: satisfied 79.2% (N = 546); not satisfied 20.8% (N = 143); total 100.0% (N = 689).
Lewis (2011) Wales All seven hospitals of Hywel Dda Health Board, providing health care to a population of around 372 000 people in Wales. Cross-sectional study (After smokefree implementation)	Total sample: n=500  The mean (SD) age of the responders was 36.4 (11.9) years (range 18–70); 72% were female.  Overall, 7% of responders said they were current smokers, 21% were ex-smokers and 71% reported never smoking (defined as fewer than 100 cigarettes in their lifetime).	Overall, 57% of HCPs wanted a complete ban on smoking in hospital grounds and 40% preferred a partial ban, with designated smoking areas on hospital grounds; 1% thought there should be no ban and 3% declined to answer.  There was only one statistically significant difference between HCP groups with regard to the attitude to bans on hospital premises. The very small numbers supporting no ban, five in total, were combined with those supporting a partial ban. This combined group was compared with those supporting a complete ban. Doctors had the highest support for a total ban (68.5%), followed by students (59.0%), AHPs (57.8%) and nurses (52.0%). The difference between doctors and nurses was statistically significant (OR 2.01, 95%CI 1.14–3.56, P = 0.01).
Matthews (2005) USA, North Carolina An 18-bed acute crisis stabilization unit where all male patients are first admitted, for up to 3 days, by which time patients are either discharged or referred to the male acute treatment unit. The unit is within Dorothea Dix State Psychiatric Hospital, which provides care to people in the south central region of	Total sample: Nursing staff n=14 (pre-ban) n=13 (post-ban)	Pre-implementation, 6 of the 14 nursing staff respondents believed banning smoking would be helpful, increasing to 13 of 13 respondents post-implementation who respondents believed the intervention had been helpful (p=0.002). [Direction of effect supports smokefree]

North Carolina. Approx. 3,000 patients (1,800 men, 1,200 women) are admitted to adult psychiatry service per year (approx. 95% involuntarily).  Before-and-after study (1 timepoint before and 1 after smokefree implementation: dates not given)  Parks (2009) England	Total sample: n=704	The hospital is right to have such a policy: non- smokers 85.3%; compliant smokers 36.8%; non-
Addenbrooke's Hospital: a large NHS quaternary referral centre with 1,170 beds and 6,981 staff (2007/8), located in Cambridge.  Cross-sectional study (March 20008. After smokefree implementation)	The demographic composition of the sample was largely representative of the hospital's working population for gender, age, job profile and ethnicity. There were however differences: those aged 25 years or under were overrepresented compared to those aged 26 to 45 years, men were over-represented and healthcare staff (professional and auxiliary) were under-represented.  Smoking profile: 14.3% (95% CI, 12.0 – 17.1%) were smokers, 21.7% (95% CI 18.8 – 24.9%) were ex-smokers and 63.9% (95% CI 60.3 – 67.3%) had never smoked.	compliant smokers 34.4%
Patten (1995) USA, Minnesota A 28-bed locked adult inpatient psychiatric unit in Saint Marys Hospital, Rochester, Minnesota. Before-and-after study (6 months pre- implementation; 6 months post-implementation)	Total sample: (survey sample) n=137 (pre-ban) n=126 (post-ban)  Smoking status: Current smokers 9.5% (pre-) 7% (post-), former smokers 36.5% (pre-) 26% (post-), never smokers 52.0% (pre-) 63% (post-), no response 2.0% (pre-) 4% (post-). Occupation: 90% (post-) work involved direct contact with patients in the psychiatric units.	Support for the policy: Pre-implementation, 49% of all staff were in favour of the smokefree policy, 44% did not support the policy and 7% were undecided or did not give a response.  Post-implementation, different outcomes were measured to indicate the level of staff support for the policy. 76% of all staff agreed that they 'Would recommend that other adult psychiatric units be smokefree', 13% of all staff responded they would not. 71% of all staff responded that they would not 'Recommend that the adult psychiatric units not remain smokefree', 21% of all staff responded they would. Sub-group differences by smoking status: 78% of current staff smokers (76% former staff smokers, 81% staff never smokers) agreed that they 'Would recommend that other adult psychiatric units be smokefree', no current staff smokers (21% former staff smokers, 13% staff never smokers) responded they would not. 44% of current staff smokers (82% former staff smokers, 75% staff never smokers) responded that they would not 'Recommend that the adult psychiatric units not remain smokefree', 44% of current staff smokers (18% former staff smokers, 20% staff never smokers) responded they would.
Ratschen (2008) England English NHS Trusts providing acute and/or mental health services in inpatient facilities. Cross-sectional study (After implementation)	Total sample surveyed: n=186 Trusts n=132 acute Trusts (69% Trusts comprising >1 site); n=54 mental health settings (n=48 mental health trusts, n=6 primary healthcare trusts with providing mental health in-patient facilities) (100% Trusts comprising >1 site)	Survey data: Post-implementation of smokefree, representatives from mental health settings in NHS Trusts in England (n=54) were surveyed: 52% respondents believed that the level of policy support by staff differed among staff groups, with nurses being most frequently identified as the least supportive group (32%)
Sheffer (2009) USA Arkansas medical facilities. The number of beds at the medical facilities ranged from 0 to 791, with a mean of 132, a	Total sample: n=113 hospital CEOs/administrators	Results reported as mean (standard deviation) Support for smoking ban. Measured on an 11 point- scale (0 = do not agree at all; 11 = total agreement): As an employer: Pre-ban 8.78 (2.38); Post-ban 9.22 (1.67); As a healthcare provider: Pre-ban 9.41 (1.77); Post-ban 9.80 (0.74); As a community member: Pre-

median of 77, and a mode of ban 9.10 (1.95); Post-ban 9.47 (1.26) 25. The majority of facilities Support anticipated/experienced from the following had no psychiatric or alcohol and drug beds (n=68; 64.76%), people. Measured on an 11 point scale (0=none at al; 11 = the most possible): Employees: pre-ban 6.86 with 27.62% (n=29) maintaining some psychiatric (1.84); post-ban 7.68 (1.50); Patients: pre-ban 5.96 (2.41); post-ban 6.81 (1.88); Visitors: pre-ban 5.66 and alcohol and drug beds, and 7.62% (n=8) maintaining (2.26); post-ban 6.13 (2.32); Board: pre-ban 9.42 only psychiatric and/or alcohol (1.14); post-ban 9.84 (0.62); Physicians: pre-ban and drug beds. The majority of 8.94 (1.50); post-ban 9.54 (0.71); Community: premedical facilities were private ban 7.35 (1.94); post-ban 7.83 (2.10) non-profit (56.36%), with 26.36% under corporate Resistance anticipated/experienced from the control, and 17.27% under following people. Measured on an 11 point scale (0=none at all; 11=the most possible): Employees: city, county, state, or federal government control. pre-ban 4.62 (2.42); post-ban 3.64 (2.35); Patients: pre-ban 4.61 (2.46); post-ban 4.13 (2.93); Visitors: Before-and-after study (Pre-implementation pre-ban 5.41 (2.40); post-ban 4.41 (2.45); Board: April/May 2005; postpre-ban 0.40 (0.83); post-ban 0.02 (0.14); implementation October Physicians: pre-ban 1.10 (1.37); post-ban 0.73 2006) (1.40); Community: pre-ban 2.74 (1.91); post-ban 2.00 (2.10) Steiner (1991) Total sample: Pre-ban: 17 patients (71% Pre-move (=pre-ban): All responding staff thought smokers; average habit 1.5 packs/day [range the smokefree policy was a 'good' or 'great' idea, 0.5-3]); 15 staff (20% smokers) The Connecticut Mental that it would assist smokers to decrease smoking Health Centre Day Hospital: a Post-ban: 15 patients; 17 staff and it would improve the physical environment. Post-move (=post-ban): 94% indicated that they felt short-term programme (30 days) for individuals who are the policy change had been 'good' or 'great', and making the transition from an 100% thought that the physical environment had inpatient facility to the improved due to the lack of smoke. community, or whom an 'alternative to hospitalisation' is indicated. Before-and-after study (1 week before and 2 weeks after a move to new smokefree premises) Steiner (2009) Total sample: n=175 Respondents differed by smoking status in their agreement about whether the entire mental health The Connecticut Mental Most survey respondents were women (N=124, center campus should become smoke free (p<.05). 71%) and Caucasian (N=117, 67%), and the In addition, the overall regression model was Health Center: a state owned and state-operated facility mean±SD age of respondents was 42.5±11.8 significant ( $\chi$ 2=14.9, df=6, p<.05). When the analysis with both inpatient and years. Most respondents had never smoked controlled for age, gender, ethnicity, and job outpatient services, run jointly (N=107, 61%); 14% (N=25) defined themselves category, smoking status continued to predict by the Connecticut as current smokers, and 25% (N=43) defined attitudes about a smokefree center. In general, Department of Mental Health themselves as former smokers. compared with former smokers and current smokers, a larger proportion of those who had and Addiction Services and Yale University. It serves never smoked agreed that the mental health center individuals from the greater should be smoke free. New Haven area who have severe and persistent mental illness, a substance use disorder, or both. **Cross-sectional study** (Pre-implementation: Jan 2007) Ullén (2002) Total sample: Heads of departments n=41; Heads of Department reported a third of their staff Sweden Employees n=517 [84% female]; Labour were satisfied with the smoking restrictions, and the Karolinska Hopsital, Sweden. A managers n=17 remaining two thirds were of a mixed large University Hospital positive/negative opinion. dedicated to specialist medical care and clinical research. Employee survey: 62% of employees had a positive 1,000 beds, 6,000 staff. attitude towards the smoking restrictions. 28% had mixed attitudes. 7% were negative towards the Cross-sectional study (3 separate cross-sectional restrictions. Approximately 30% said they had

changed their opinion to the ban in a positive

studies after implementation

of smokefree: Dec 1992; March 1993; March 1995)		direction.
Vardavas (2009) Greece A large regional university hospital which provides primary and secondary care to the population of Heraklion and tertiary care to the population of Crete and the nearby islands. Cross-sectional study (After implementation of smokefree)	Total sample: n=100 staff (n=55 medical research staff/doctors; n=45 nursing staff) 33.0% males; mean age 39.2 SD 7.4 years; 45.0% smokers, 55.0% ex- and non-smokers; mean 8.0 SD 9.0 years of smoking; 8.9% 1-9 cigarettes/day, 68.9% 10-20 cigarettes/day, 22.2% >20 cigarettes/day; mean 8 SD 11 cigarettes/day.	Approval or disapproval of smokefree hospitals: 66% (n=66) of total staff approved of smokefree hospitals, 70.9% (n=39) of all medical/research staff approved of smokefree hospitals, 60.0% (n=27) of all nursing staff approved of smokefree hospitals. 46.7% (n=21) of total staff smokers approved of smokefree hospitals, 52.6% (n=10) of all medical/research staff smokers approved of smokefree hospitals, 42.3% (n=11) of all nursing staff smokers approved of smokefree hospitals. 81.8% (n=45) of total staff non-smokers (non- and ex-smokers) approved of smokefree hospitals, 80.6% (n=29) of all medical/research staff non-smokers approved of smokefree hospitals, 84.2% (n=16) of all nursing staff non-smokers approved of smokefree hospitals.
Voci (2010) Canada Centre for Addiction and Mental Health: 557 beds; provides care to over 20,000 patients annually through approximately 28 inpatient units and over 100 outpatient clinics. CAMH is governed by Ontario's provincial health care system and is a fully affiliated teaching hospital of the University of Toronto. Cross-sectional study (2 cross sectional studies after smokefree implementation: 2- 7 months post implementation [Nov-April 2006]; 31-33 months post-implementation [April-June 2008])	Total sample: 2005-2006: n=430; 2008: n=400 2005-2006: mean age 45.7 (SD 11.1); 79.2% female  2008: mean age 44.9 (SD 11.2); 77.3% female. (Further demographic information provided.)	2005-2006 survey How strongly did you support the smokefree policy before it was implemented? n=430: 64.0% definitely support; 18.6% support; 9.3% neutral; 5.6% do not support; 2.6% definitely do not support How strongly do you support the smokefree policy currently? n=430: 72.6% definitely support; 16.5% support; 4.4% neutral; 2.3% do not support; 4.2% definitely do not support.  2008 survey How strongly do you support the smokefree policy currently? n=386: 78.2% definitely support; 11.9% support; 5.4% neutral; 2.1% do not support; 2.3% definitely do not support Staff who were current smokers were more likely to recall having not supported the policy before implementation and were more likely to be unsupportive at both time points post-implementation.
Wheeler (2007) USA, Arkansas Two sites: 1) Arkansas's university hospital and academic medical center and 2) a smaller, private children's hospital that uses the university's faculty and residents for its medical staff. Before-and-after study (Site 1: before implementation [April 2004]; after implementation [May 2005]). Cross-sectional study (Site 2: 2 months after employee only ban [4 months before implementation of total smoking ban])	Total sample: Questionnaire site 1 (staff): n=842 (pre-implementation), n=912 (post-implementation)  Occupation distribution changed significantly due to a change in nurse respondents from 19% (pre-) to 11% (post-) (p<0.0001) and education distribution changed significantly due to decreases in 'high school or less' and 'college graduate' and an increases in 'professional or post-college education' (p=0.015). Gender (p=0.8964), age and race distributions did not change significantly between measures.	Support for the policy: Between April 2004 (pre-implementation) and May 2005 (post-implementation), there was a significant increase in staff support for the ban (83.3% to 89.8%, p<0.001). Results in favour of smokefree. (The researchers were "concerned that underrepresentation of smokers, who may have chosen not to return the survey, might have influenced our results" (p.751) and reweighted the data (more weight to smokers to bring the prevalence in Apr 04 and May 05 up to 15% and reduced weights to non-smokers). On reanalysis of the 'support for the policy' variable, percentages changed proportionally in both years, but only by 2-3% without any effect on significance testing. The results were still in favour of smokefree.)
Wye (2010) Australia A large psychiatric inpatient hospital in the state of New South Wales. The facility had approximately 2000 patient discharges per annum, consisting of 80 beds in six units: a psychiatric emergency	Total sample: n=183: clinical staff 73; non- clinical staff 110 66% female; 44% under 35 years; 21% 36-45 years; 35% 45+ years; 21% current smokers; 26% former smokers; 52% never smokers	Do you support the statement that smoking should be totally banned throughout the Area's mental health services?: 7% strongly unsupportive; 14% unsupportive; 12% no view either way; 33% supportive; 34% strongly supportive.  Do you agree with the statement that smoking should be totally banned on the unit? (clinical staff only): 7% strongly disagree; 19% disagree; 19%

centre, an intensive care unit,	unsure; 22% agree; 32% strongly agree.
two general acute units, a dual	
diagnoses (concurrent mental	
health and substance use)	
unit, and an aged care unit.	
Cross-sectional study	
(Before smokefree	
implementation)	

Of the nine studies that assessed staff support for smokefree policy by staff smoking status, all found that non-smokers were more supportive of smokefree policy than smokers (Bloor 2006 [England, MHS, SCSS+]; Daughton 1992 [USA, BHS, RCSS-]; Donchin 2004 [Israel, BHS, BAS+]; Garg 2009 [England, MHS, SCSS+]; Kannegaard 2005 [Denmark, BHS, RCSS++]; Parks 2009 [England, BHS, SCSS+]; Steiner 2009 [USA, MHS, SCSS+]; Vardavas 2009 [Greece, BHS, SCSS-]; Voci 2010 [Canada, MHS, RCSS++]). Five of these studies reported that the between-group differences were significant to p<0.05 (Donchin 2004 [Israel, BHS, BAS+]; Garg 2009 [England, MHS, SCSS+]; Parks 2009 [England, BHS, SCSS+]; Steiner 2009 [USA, MHS, SCSS+]; Voci 2010 [Canada, MHS, RCSS++]), one reported that the finding was not significant (Vardavas 2009 [Greece, BHS, SCSS-]), and the others did not report levels of significance. These studies covered both mental health secondary care settings (Bloor 2006 [England, MHS, SCSS+]; Garg 2009 [England, MHS, SCSS+]; Steiner 2009 [USA, MHS, SCSS+]; Voci 2010 [Canada, MHS, RCSS++]) and broader secondary care settings (Daughton 1992 [USA, BHS, RCSS-]; Donchin 2004 [Israel, BHS, BAS+]; Parks 2009 [England, BHS, SCSS+]; Vardavas 2009 [Greece, BHS, SCSS-]). One study reported a sub-group difference by level of smoking. Daughton (1992 [USA, BHS, RCSS-]) reported that heavy smoking staff (≥30 cigs/day) were significantly less supportive of smokefree policy than light smoking staff (<10 cigs/day): only 27% of heavy smokers were supportive, compared to 64% of light smokers (p<0.05).

Of the seven studies that assessed staff support for smokefree policy before and after policy implementation, the majority reported that support increased after implementation compared to support before implementation (Cormac 2010 [England, MHS, BAS+]; Erwin 1991 [USA, MHS, BAS-]; Haller 1996 [USA, MHS, BAS+]; Matthews 2005 [USA, MHS, BAS-]; Sheffer 2009 [USA, BHS, BAS+]; Voci 2010 [Canada, MHS, RCSS++]; Wheeler 2007 [USA, BHS, MMS-]). Four of these studies reported that the findings were significant to p<0.05 (Matthews 2005 [USA, MHS, BAS-]; Sheffer 2009 [USA, BHS, BAS+]; Voci 2010 [Canada, MHS, RCSS++]; Wheeler 2007 [USA, BHS, MMS-]), while the others did not report significance levels. These studies covered both mental health and broader secondary care settings.

One study also reported that staff support for smokefree policy increased significantly with time after policy implementation. **Hudzinski et al (1990 [USA, BHS, BAS+])** reported that 75% of all staff at a US healthcare institution supported the policy 6 months after implementation, increasing to 84% of staff supporting the policy 12 months after implementation (p<0.05).

In contrast, one study showed a decline in support. **Steiner et al (1991 [USA, MHS, BAS+])** reported that before implementation of a smokefree buildings policy in US mental health facility, all staff (n=17) thought the policy was a 'good' or 'great' idea. This figure dropped marginally to 94% 3 weeks after implementation with one member of staff disagreeing.

Six studies assessed support for smokefree policy by staff occupation (Donchin 2004 [Israel, BHS, BAS+]; Garg 2009 [England, MHS, SCSS+]; Lewis 2011 [Wales, BHS, SCSS+]; Ratschen 2008 [England, BHS, MHS, MMS+]; Vardavas 2009 [Greece, BHS, SCSS-]; Voci 2010 [Canada, MHS, RCSS++]). These studies covered both mental health settings and other secondary care settings. Two studies reported that nurses were significantly less supportive of smokefree policy than other staff (Lewis 2011

[Wales, BHS, SCSS+]; Voci 2010 [Canada, MHS, RCSS++]). Lewis et al (2011 [Wales, BHS, SCSS+]) reported that 69% of doctors supported a total smoking ban at a Welsh NHS health board, while only 52% of nurses supported the ban (p=0.01). Voci et al (2010 [Canada, MHS, RCSS++]) reported that nurses in a Canadian psychiatric hospital were significantly less supportive of smokefree policy before implementation (recalled 2-7 months after policy implementation) (nurses versus other staff OR 2.99, p=0.27), and at 2-7 months post implemenation (OR 3.33, p=0.27). The difference was not significant at 31-33 months post-implementation. Two additional studies reported that nurses were less supportive of smokefree policy than other staff, but the findings were not significant (Garg 2009 [England, MHS, SCSS+]; Vardavas 2009 [Greece, BHS, SCSS-]). Garg et al (2009 [England, MHS, SCSS+]) reported that 75% of psychiatrists and 63% nursing staff at an English psychiatric hospital supported an indoor smoking ban (p=0.53). Vardavas et al (2009 [Greece, BHS, SCSS -]) reported that 71% of medical and research staff, and 60% of nursing staff at a Greek university hospital supported smokefree policy (p>0.05). Ratschen (2008 [England, BHS, MHS, MMS+]) reported that nurses were most frequently cited as the least supportive staff group by the representatives of the mental health settings responding to their survey of NHS acute and mental health Trusts. Donchin (2004 [Israel, BHS, BAS+]) reported that, controlling for smoking status, unskilled workers were more likely to support smokefree policy than doctors, nurses and technicians (exact figures not reported). Overall, these studies suggest that nurses are less supportive of smokefree policy than other staff.

**Key:** MHS = mental health setting; BHS = broader healthcare setting; QS = qualitative study; CS = case study; SCSS = single cross-sectional study; RCSS = repeat cross-sectional study; BAS = before and after study; MMS = mixed methods study.

#### Level of staff support for smokefree policy

#### **Evidence statements:**

- 1.1 Facilitator: exposure to the policy brings about a positive shift in levels of staff support. Eight studies (one UK, seven non-UK), five relating to mental health and three to broader secondary care settings found that staff support for smokefree policy increased post-implementation (Cormac 2010 [England, MHS, BAS+]; Erwin 1991 [USA, MHS, BAS-]; Haller 1996 [USA, MHS, BAS+]; Matthews 2005 [USA, MHS, BAS-]; Sheffer 2009 [USA, BHS, BAS+]; Voci 2010 [Canada, MHS, RCSS++]; Wheeler 2007 [USA, BHS, MMS-]; Hudzinski 1990 [USA, BHS, BAS+]). One study conducted in a US mental health setting found that staff support declined post-implementation (Steiner 1991 [USA, MHS, BAS+]).
- 1.2 Barrier: differences in level of support by smoking status and occupational group. Nine studies (three UK, six non-UK), four conducted in mental health settings and five in broader secondary care settings, found that staff who smoked were less likely than staff who were non-smokers to support smokefree policy (Bloor 2006 [England, MHS, SCSS+]; Daughton 1992 [USA, BHS, RCSS-]; Donchin 2004 [Israel, BHS, BAS+]; Garg 2009 [England, MHS, SCSS+]; Kannegaard 2005 [Denmark, BHS, RCSS++]; Parks 2009 [England, BHS, SCSS+]; Steiner 2009 [USA, MHS, SCSS+]; Vardavas 2009 [Greece, BHS, SCSS-]; Voci 2010 [Canada, MHS, RCSS++]). Five studies (three UK, two non-UK), two conducted in mental health settings and three in broader secondary care settings found that nurses were less likely to support smokefree policy than other healthcare workers (Garg 2009 [England, MHS, SCSS+]; Lewis 2011 [Wales, BHS, SCSS+]; Vardavas 2009 [Greece, BHS, SCSS-]; Voci 2010 [Canada, MHS, RCSS++]; Ratschen 2008 [England, BHS, MHS, MMS+]).

Six of the 19 studies reported were conducted in the UK (Cormac 2010 [England, MHS, BAS+];

Bloor 2006 [England, MHS, SCSS+]; Garg 2009 [England, MHS, SCSS+]; Parks 2009 [England, BHS, SCSS+]; Lewis 2011 [Wales, BHS, SCSS+]; Ratschen 2008 [England, BHS, MHS, MMS+]).

# 1.2 Level of patient support for smokefree policy

# **Qualitative findings**

No qualitative evidence was identified relating to this theme

# **Quantitative findings**

Six quantitative studies assessed patient support for smokefree (Cormac 2010 [England, MHS, BAS+]; Etter 2008 [Switzerland, MHS, BAS+]; Hudzinski 1990 [USA, BHS, BAS+]; Rosen 1995 [USA, BHS, SCSS+]; Stillman 1995 [USA, BHS, SCSS+]; Steiner 1991 [USA, MHS, BAS+]). These studies are summarised in Table 3.

Table 3: Data summaries for studies measuring patient support for smokefree			
Study details Country Where Study design (when measured)	Sample Total sample Sample characteristics	Patient support for smokefree	
Cormac (2010) England A high secure, long-stay psychiatric hospital for patients with complex mental health disorders who are a grave and immediate danger to the public or themselves (the majority have committed serious offences).  Before-and-after study (Feb 2007: before smokefree implementation. July 2007: after smokefree implementation)	Total sample: Patients n=175 (pre-ban) n=115 (post-ban)  Pre-ban (89% male, 70% smokers pre-ban); post-ban (85% male, 87% smokers pre-ban).	In favour of the ban: patients pre-ban 40/175 (22.9%) patients post-ban 29/115 (25.2%). Changed in favour of smokefree. No further statistical information is available.	
Etter (2008) Switzerland Two in-patient, adult units of the Psychiatry Department of the Geneva University Hospitals: an admission and short-stay unit (16 beds) and a medium-stay unit (16 beds).  Before-and-after study (Before implementation of smokefree – multiple timepoints: Oct 03 [pre ban], Apr 04 [2 months post-partial ban], Dec 05 [20 months post-partial ban/pre-total ban] After implementation – single timepoint: Mar-May 06 [3-5 months post-total ban])	Total sample: 2003 (no ban): n=49 patients. 2006 (total ban): n=77 patients  Patients 2003 (no ban) 91.8% Ever smoked 100+ cigarettes, Daily smokers 73.5%, Occasional (non-daily) smokers 6.1%, Former smokers 12.2%, Never smokers 8.2%, 2006 (total ban) 81.6% Ever smoked 100+ cigarettes, Daily smokers 65.8%, Occasional (non-daily) smokers 2.6%, Former smokers 15.8%, Never smokers 15.8%; Patients 2003 (no ban) mean age 39.9 years. 2006 (total ban) mean age 41.0 years; Patients 2003 (no ban) 59.2% men. 2006 (total ban) 60.0% men.	Opinion of rules about smoking: Between 2003 (no ban) and 2006 (total ban), there was a significant increase in the percentage of patients reporting that "Rules about smoking at the hospital are too strict" (12.2% to 49.4%, p<0.001), there was a decrease in the percentage of patients reporting that "Rules about smoking at the hospital are adequate" (73.5% to 46.8%, p value not given).	
Hudzinski (1990) USA, Louisiana A health care institution (clinic and medical foundation) with inpatient units employing staff physicians and psychologists. Before-and-after study (3 timepoints: 6 months pre-implementation; 6 months post-implementation; 12 months post-implementation)	Total sample: n=607 (pre-ban), n=397 (6m post-ban), n=600 (12m post-ban)	Support for the ban: Pre-policy, 82% of hospital patients surveyed favoured the no-smoking policy, 93% favoured the policy 6 months after implementation, an 80% favoured the policy 12 months after implementation (p<0.001).	
Rosen (1995) USA, Massachusetts A 379-bed tertiary teaching hospital	Total sample: n=329  Mean hospitalisations in past year 2.2	Satisfaction with the non-smoking policy: When surveyed 1 week after being discharged from hospital, 75% of	

Cross-sectional study (May-July 1992: 7-9 months post-implementation)	(SD=1.6); mean cigarettes per day 24 (SD=15), mean years smoked 27 (SD=14), mean smokers in house 0.8 (SD=0.9); mean age 58 (SD=16) years; female 48%; white 86%; college/higher education 37%; professional/manager 37%; employed 25%.	all patients were satisfied with the non-smoking policy at the hospital, 11% were dissatisfied and 14% were not sure. Sub-group differences: current smokers had the least satisfaction with the policy (55%) and the most dissatisfaction (34%), compared with former smokers (85% satisfied, 3% dissatisfied) and never smokers (72% satisfied, 8% dissatisfied) (Chisquare=56.4, df=12, p<0.0001).
Stillman (1995) USA, Maryland A 1000 bed urban teaching hospital Cross-sectional study (1990-1992: 0-2 years post-implementation)	Total sample: n=504 inpatients (who were recruited for smoking cessation counselling)  Mean age=50.2 years; 51% male; 28% African American, "most of the rest were white"; 63% high school graduates; 51% had a cardiac diagnosis; mean length of stay=8.3 days. All study participants were smokers.	Agreement with the policy: 76.8% patients surveyed at admission expressed agreement with the smokefree policy. There were no differences in agreement with the policy based on gender, age or race of the patient.  Sub-group differences: Patients who remained abstinent during hospitalisation (self report to not smoking even one cigarette) were significantly more likely to have stated agreement with the policy than patients who smoked during hospitalisation (self-report to either leaving the hospital to smoke or being non-compliant with the policy and smoking inside the hospital building) (82% versus 62.5%, p<0.001).
Steiner (1991) USA The Connecticut Mental Health Centre Day Hospital: a short-term programme (30 days) for individuals who are making the transition from an inpatient facility to the community, or whom an 'alternative to hospitalisation' is indicated. Before-and-after study (1 week before and 2 weeks after a move to new smokefree premises)	Total sample: Pre-ban: 17 patients; 15 staff; Post-ban: 15 patients; 17 staff Patients: 71% smokers; average habit 1.5 packs/day [range 0.5-3]); staff: 20% smokers	Pre-move: Patient opinion was evenly divided on whether the plan was a good or bad idea, and 53% thought it would assist smokers to decrease smoking. 71% of patients thought the physical environment would improve. Three patients expressed angry sentiments.  Post-move: 67% of responders (which included all the non-smokers) thought that the policy change had been 'good' or 'great'. 86% of respondents felt that there had been an improvement in the physical environment.

Cormac et al (2010 [England, MHS, BAS+]) assessed patient support for smokefree policy in a psychiatric hospital 1-2 months before and 4 months after policy implementation, and reported that patient support increased after implementation compared to support before implementation.

Hudzinski et al (1990 [USA, BHS, BAS+]) reported that patient support for smokefree policy was higher 6 months after implementation than it was 6 months before implementation, but lower 12 months after implementation than it had been pre-implementation.

Rosen et al (1995 [USA, BHS, SCSS +]) reported that smokers were significantly less satisfied with the indoor smokefree policy at a US teaching hospital than non-smokers. Current smokers had the least satisfaction with the policy (55%) and the most dissatisfaction (34%) compared with ormer smokers (85% satisfied, 3% dissatisfied) and never smokers (72% satisfied, 8% dissatisfied) (p<0.05). Smokers were also significantly more likely to prefer fewer or no restrictions on smoking than non-smokers. When surveyed 1 week after being discharged from hospital, 14% of all patients said that they would prefer tigher restrictions on smoking at the hospital. Current smokers were most likely to prefer

fewer or no restrictions compared with former smokers and never smokers (15%, 3% and 4% respectively, p<0.05).

#### Level of patient support for smokefree policy

#### **Evidence statements:**

- 1.3 Inconclusive: exposure to the policy brings about a positive shift in levels of patient support. One UK study conducted in a mental health setting found that patient support for smokefree policy increased post-implementation (Cormac 2010 [England, MHS, BAS+]), while another conducted in a broad secondary setting in the USA found that patient support had increased in the short-term (i.e. at 6 months post implementation) but then decreased in the longer-term (i.e. by 12 months support had fallen below pre-implementation levels) (Hudzinski 1990 [USA, BHS, BAS+]).
- 1.4 Barrier: differences in level of support by patient smoking status. One US study conducted in a broad secondary care setting found that patients who smoked were significantly less likely than patients who were non-smokers to support a smokefree policy (Rosen 1995 [USA, BHS, SCSS+]).

Only one of the three studies reported was conducted in the UK (**Cormac 2010 [England, MHS, BAS+]**).

#### 1.3 Preferences for type of smokefree policy

#### **Qualitative findings**

No qualitative evidence was identified relating to this theme.

# **Quantitative findings**

Four quantitative studies considered staff preferences for a range of smokefree polices i.e. indoor only ban, indoor ban plus designated indoor areas (partial indoor ban), indoor ban plus designated outdoor smoking areas (partial outdoor ban), or indoor ban plus smokefree grounds (total ban) (Jones 2010 [Australia, BHS, SCSS+]; Lewis 2011 [Wales, BHS, SCSS+]; Praveen 2009 [England, MHS, SCSS+]; Vardavas 2009 [Greece, BHS, SCSS-]).

In a survey to assess staff attitudes towards smoking on hospital grounds at a general hospital with an indoor ban already in place, **Jones et al (2010 [Australia, BHS, SCSS+])** reported that the minority of staff (<20%) responding to their surveys supported a total ban, and the majority (>87%) believed that smoking areas should be provided. **Lewis et al (2011 [Wales, BHS, SCSS+])** reported that 57% staff who responded to their survey at a hospital with a total ban in place preferred the total smoking ban, while 40% were in favour of a partial outdoor ban with designated smoking areas on hospital grounds. **Vardavas et al (2009 [Greece, BHS, SCSS -])** reported that the majority (>93%) of staff respondents to their survey (both smokers and non-smokers), at a hospital with an indoor smoking ban preferred a partial ban with designated smoking and non-smoking areas inside the hospital, to a total indoor ban.

**Praveen et al (2009 [England, MHS, SCSS+])** reported that non-smoking staff at three in-patient mental health units with impending indoor smoking bans, were more supportive of a total ban, including banning smoking in outdoor areas, than staff who smoked. The study also found that

managers were more supportive of a total ban (29% supportive) than doctors (20% supportive) or nurses (20% supportive). No statistical analysis was reported.

One quantitative study (**Smith 2008** [England, MHS, SCSS+]) considered patient preferences for smokefree indoor polices in mental health facilities with a partial indoor ban and impending full indoor ban. The authors reported that 71% of patients supported a smokefree policy with designated indoor smoking areas, while only 14% supported an indoor ban.

**Key:** MHS = mental health setting; BHS = broader healthcare setting; QS = qualitative study; CS = case study; SCSS = single cross-sectional study; RCSS = repeat cross-sectional study; BAS = before and after study; MMS = mixed methods study.

#### Preferences for type of smokefree policy

#### **Evidence statements:**

- Facilitator: greater support for smoking bans where designated smoking areas are provided. One Australian study found a strong preference amongst staff for a partial outdoor ban incorporating designated smoking areas on hospital grounds (Jones 2010 [Australia, BHS, SCSS+]) while two studies (one UK, one non-UK), one conducted with staff and the other with patients found a strong preference for a smokefree indoor policy incorporating designated indoor smoking areas to a total ban on smoking indoors (Vardavas 2009 [Greece, BHS, SCSS-]; Smith 2008 [England, MHS, SCSS+]). One UK study conducted in a broad secondary care setting found a marginal preference amongst staff for a total ban on hospital grounds to a partial outdoor ban (Lewis 2011 [Wales, BHS, SCSS+]). Of the studies (two UK, one non-UK) supporting the provision of designated smoking areas, one was conducted in a mental health setting (Smith 2008 [England, MHS, SCSS+]) and two were conducted in broader secondary care settings (Jones 2010 [Australia, BHS, SCSS+]; Lewis 2011 [Wales, BHS, SCSS+]).
- **1.6 Barrier:** differences in level of support for a total ban on smoking by smoking status and occupational group. One UK study conducted in a mental health setting found staff who were smokers to be less likely to support a total ban on smoking than staff who were nonsmokers, and healthcare and clinical staff to be less likely to support a total ban than managers (**Praveen 2009 [England, MHS, SCSS+]**).

Of the five studies reported the majority, three, were conducted in the UK (Smith 2008 [England, MHS, SCSS+]; Lewis 2011 [Wales, BHS, SCSS+]; Praveen 2009 [England, MHS, SCSS+]) and one other was judged to have similar applicability to the UK (Jones 2010 [Australia, BHS, SCSS+]).

# Q2: Factors affecting acceptance of smokefree policy

Views on factors affecting acceptance of smokefree policy were grouped under five themes: attitude to smoking as a 'rights' issue; organisational factors associated with the adoption of smokefree policy; policing and enforcement of smokefree policy; cessation support in relation to smokefree policy; and patient groups requiring special consideration when devising smokefree policy. Brief summaries of the studies used to answer this research question are given in **Figure 3**.

# Figure 3: Question 2 study summaries

#### Qualitative evidence only

**Campion 2008** [Australia, MHS, QS+] reported on the introduction, trial and termination of a smokefree policy in an acute mental health inpatient unit. Individual and group interviews were carried out with 6 key informants, and analysis of documentation related to implementation of the smokefree policy was carried out.

**Drach 2012** [USA, MHS, QS-] assessed tobacco-related policies and procedures at all state-funded, community-based residential mental health and substance abuse treatment facilities in Oregon before implementation of a state-wide smokefree policy. Telephone interviews were carried out with administrators from 163 facilities, 111 of which provided additional open-ended comments about tobacco-related policies.

**HUG 2007** [Scotland, MHS, QS-] reported on the findings of 13 branch discussion meetings of a network of people who use or have used mental health services in the Scottish Highlands: Highland Users Group (HUG). The meetings involved 85 people, and explored participants' views on the possibility of psychiatric hospitals becoming smokefree.

**Jessup 2007** [USA, MHS, QS++] explored the implementation of a smokefree policy requiring total abstinence from tobacco at a residential drug abuse treatment facility for pregnant and post-partum women. All staff were invited to take part in an interview. Those who took part in interviews (n=8) also took part in a focus group discussion.

**Johnson 2010** [Canada, MHS, QS++] carried out a discourse analysis of healthcare providers' engagement in tobacco control in community mental health settings. Ninety-one healthcare providers (42 professionals and 49 paraprofessionals) across 6 study locations including 2 mental health housing units participated in open-ended interviews in which they described their role in tobacco control.

**Karan 1993** [USA, MHS, CS-] report on the introduction and subsequent termination of a smokefree policy, requiring patient tobacco abstinence, at an inpatient substance abuse inpatient unit for patients with late stage addictions requiring intensive support.

**Kotz 1993** [USA, MHS, CS-] reported on the implementation of an indoor smoking ban at an independent/private 20 bed chemical dependency unit in a 1000 bed tertiary care hospital.

**McNeil 2007** (case studies, interviews, observation, Scotland +) explored the move towards mental health settings becoming smokefree in Scotland. The study consisted of interviews with professionals involved in managing, delivering or supporting mental health services in Scotland (n=11). In addition, observational visits were carried out to 4 UK NHS sites/hospitals, and the information gathered from these was presented as case studies.

Mental Health Foundation 2009 [England, MHS, SCSS+] explored the impact of smokefree legislation in English psychiatric units. A questionnaire survey was circulated around UK psychiatric units 5 months after the legislation came into force, and responses were received from 100 English NHS units and 9 independent sector units. Open-ended responses to the questionnaire were reported.

**Parle 2004** [Canada, MHS, CS-] report on the implementation of a total smoking ban, including grounds, at a 291 bed psychiatric hospital spread over 225 acres incorporating a large maximum secure unit.

**Pritchard 2008** [England, MHS, QS++] evaluated the impact of a smokefree policy covering buildings and grounds within a mental health Trust. Purposive sampling was used to recruit 19 participants from a range of settings involved in implementation to take part in short interviews, including patient advocates, nursing staff and consultants.

Ratschen 2009a [England, MHS, QS++] explored the implementation of a smokefree policy in 2 adult inpatient mental health wards in an acute mental health Trust. Interviews were carried out with a stratified purposive sample of 16 medical and non-medical staff.

**Ratschen 2010** [England, MHS, QS++] explored inpatients' experience of smokefree policy in 2 acute adult mental health wards, and one 10-bed intensive care unit. Interviews were carried out with 15 inpatient smokers.

**Seymour 2000** [England, BHS, CS-] present a series of case studies from 6 NHS Trusts, selected because each offered a different perspective and approach to tobacco control. Case study data were gathered through questionnaires, and supplementary interviews were conducted with Trust representatives.

**Schultz 2011** [Canada, BHS, QS++] carried out a mixed methods ethnographic study to explore the consequences of smokefree policy in two acute care teaching hospitals that had implemented smokefree property policies 3 years previously. A total of 82 inpatients, 9 key policy makers and 14 support staff were interviewed. Sixteen focus groups were held with healthcare providers and ward staff (n=81). In addition, researchers carried out 6 hour observations at each site.

**Tillgren 1998** [Sweden, BHS, QS-] evaluated the implementation of an indoor smoking ban in a large university hospital. Four years after implementation of the ban, interviews were carried out with non-healthcare staff at the hospital: gardeners (n=5), cleaners (n=5), and hosts/hostesses (n=5).

Wareing 2012 [England, MHS, QS+] explored the implementation of smokefree legislation in English mental health services. Observational visits to 28 units were carried out. These were drawn from a cross section of responses to a questionnaire on compliance that had been distributed to a broad range of mental health facilities across England. The selected units represented those who reported good practice, those who reported problems, and some who had not responded to the compliance questionnaire.

#### Qualitative and quantitative evidence

**Arack 2009** [England, BHS, SCSS-] conducted a survey to explore the effect of a complete smoking ban at an NHS Trust, focusing on staff attitudes, staff compliance, and staff smoking behaviour. The survey took place 17 months after implementation of the ban. A total of 160 staff were recruited to take part in the survey through opportunity sampling. Outcome measures were support for smoking ban, and opinions about enforcement of the ban. Thematic analysis was used to identify the main themes emerging from responses to the survey's open-ended questions.

**Fitzpatrick 2009** [Ireland, BHS, MMS+] carried out a survey of staff and patient attitudes at an acute general hospital with an indoor ban in place, and plans to transition to a complete campus-wide ban. A total of 295 patients and 225 staff took part in the study. The relevant attitudinal result was support for the planned introduction of a campus-wide ban. In addition, short 5-15 minute attitudinal interviews were conducted with smoking patients (n=28) and staff (n=30).

**Sheffer 2009** [USA, BHS, BAS+] explored the attitudes and beliefs of hospital CEOs (Chief Executive Officers)/administrators in one US State towards smokefree legislation 6 months before (n=84) and 1 year after (n=68) legislation became effective. The surveys assessed support for the legislation, support for and resistance to smokefree anticipated/experienced from stakeholders (staff, patients, visitors etc.), and views about the challenges of implementing the legislation. The surveys included a number of open-ended questions.

Ratschen 2008 [England, BHS, MHS, MMS+] explored the impact and challenges of implementation of smokefree policy in NHS acute and mental health Trusts. Questionnaire based surveys were sent to all NHS acute and mental health Trusts, of which representatives from 186 Trusts completed questionnaires (72 mental health trusts and 114 Acute Trusts). At the time of the survey, the majority of Trusts had implemented smokefree policies. Relevant attitudinal results included: views about experience of staff support; views about the effect of smokefree on patient mental health (mental health settings only); beliefs about the effect of smokefree on patient medication needs (mental health settings only); views about the effect of smokefree policies on the staff-patient relationship; views about enforcement and compliance. Questionnaires were supplemented with semi-structured telephone interviews with 22 respondents and direct observation at a sample of 15 Trusts (22 different sites).

Wheeler 2007 [USA, BHS, MMS-] evaluated the impact of a total smoking ban at a university hospital (site 1), and an employee smoking ban at a private children's hospital on the hospital campus (site 2). Staff were surveyed at site 1 three months before implementation of the ban (n=842) and 10 months after implementation (n=912). Staff were surveyed at site 2 two months after implementation of the staff smoking ban (n=183). The surveys assessed: support for policy; belief that the policy would make/made the site healthier and safer; belief that the policy would set/set a good example for patients. In addition, focus group discussions were conducted with supervisors (n=7) and security personnel (n=4), and key informant interviews were carried out with hospital administrators (n=8) at site 1 after implementation of the ban.

#### Quantitative evidence only

**Baile 1991** [USA, BHS, SCSS+] investigated the impact of a complete smoking ban on the employees of a cancer treatment facility four months after implementation of the ban. A total of 266 non-smoking employees were recruited through staff meetings to complete a questionnaire. The key outcome measure was attitudes towards employer's right to ban smoking.

**Bloor 2006** [England, MHS, SCSS+] conducted a questionnaire survey to investigate the impact of a smokefree policy in a newly opened English mental health hospital on the smoking behaviour and attitudes of nursing staff. A total of 92 nurses

completed the questionnaire. Relevant outcome measures were support for ban, beliefs about right to smoke, and attitudes towards enforcement of the policy.

**Haller 1996** [USA, MHS, BAS+] studied the effects of a complete smoking ban in a locked psychiatric unit. Staff and patients were surveyed 1 month before implementation (staff n=67; patients n=21). Staff were also surveyed 1 month after implementation (n=53), and patients were surveyed 2-4 months after implementation (n=93). The survey measured attitudes towards the ban, and its perceived impact on patients and the ward.

Hill 2007 [England, MHS, SCSS++] investigated the attitudes of patients (n=38) and staff (n=39) on an in-patient drug and alcohol dependence treatment unit towards a proposed indoor smoking ban. The relevant attitudinal results were beliefs about the willingness of patients to accept treatment in a smokefree facility, beliefs about the difficulty of treatment in a smokefree environment, and beliefs about the success of treatment in a smokefree environment.

Matthews 2005 [USA, MHS, B&A-] evaluated the implementation of a smoking ban on an acute psychiatric unit for men. Staff were surveyed before (n=14) and after implementation of the ban (n=13). The surveys covered beliefs about benefits of the ban, beliefs about the ethics of the ban, and views about the problems anticipated/experienced as a result of the ban.

Ratschen 2009b [UK, MHS, SCSS++] explored staff attitudes to smokefree policy in 25 inpatient mental health units of an NHS Mental Health Trust with a smokefree policy in place. A total of 459 staff completed a questionnaire survey designed to assess beliefs about the importance of addressing smoking in mental health settings, views about compliance and enforcement, and beliefs about smoking and mental health.

**Shipley 2008** [England, BHS, SCSS+] explored staff views about enforcement of smokefree policy at a general hospital with a smokefree policy in place. A total of 85 staff were recruited through convenience sampling. Staff were asked whether they would challenge patients, other staff members or visitors for smoking on the hospital sites, and the study explored the reasons given by staff who said they would not do so.

**Voci 2010** [Canada, MHS, RCSS++] explored staff attitudes towards and experiences of implementation of an indoor and partial-outdoor smoking ban at a centre for mental health and addiction at two time points after policy implementation: 2-7 months after implementation (n=430); and 31-33 months after implementation (n=400). The surveys assessed: support for the policy; beliefs about the beneficial effects of smokefree policy on the hospital environment; views about the right to smoke/right to be protected from second hand smoke; beliefs about the effect of smokefree policy on patient mental and physical health; beliefs about the effect of smokefree policy on patient aggresion and patient management; beliefs about the effects of the policy on patient medication needs; beliefs about the effect of the policy on patient retention.

#### 2.1 Attitude to Smoking as a 'Rights' Issue and Readiness to Support Smokefree policy

#### **Qualitative findings**

Some studies reported an association between people's perceived right to smoke and patient and staff willingness to engage with and support smokefree policy. There is a belief that tobacco policy needs to acknowledge the patient's moral right to smoke (Johnson 2010 [Canada, MHS, QS++]), for example through the provision of designated smoking areas (Arack 2009 [England, BHS, SCSS-]) and the provision of smoking breaks on request (Kotz 1993 [USA, MHS, CS-]). These beliefs are evident in both mental health and wider secondary care settings and amongst both patients and staff, but appear to be magnified in mental health settings, particularly in relation to long stay psychiatric patients undergoing rehabilitation and continuing care where wards can be regarded as 'home' (McNeill 2007 [Scotland, MHS, QS+]; HUG 2007 [Scotland, MHS, QS-]; Mental Health Foundation 2009 [England, MHS, SCSS+]; Pritchard 2008 [England, MHS, QS++]; Ratschen 2010 [England, MHS, QS++]), and acutely ill and psychologically distressed patients who can be sectioned or detained against their will (McNeill 2007 [Scotland, MHS, QS+]; HUG 2007 [Scotland, MHS, QS-]). Legal challenges and threats to the implementation of smokefree polices on human rights grounds have led some implementers to advise incorporating legal counsel as part of policy development and to ensure smokers are actively consulted as part of the development process (Parle 2004 [Canada, MHS, CS-]; Pritchard 2008 [England, MHS, QS++]).

Identification with smoking as a patient rights issue was also associated with poor staff engagement in delivering cessation support. For example, administrators in one substance addictions unit gave cessation support a low treatment priority citing residents' right to smoke as a reason (**Drach 2012** [**USA, MHS, QS-**]); while in another study paraprofessionals and professionals viewed their role in smoking cessation to be limited, stating that it was not their role to dictate what people should do with their lives (**Johnson 2010** [**Canada, MHS, QS++**]). It is suggested in studies from the UK, that low utilisation of smoking cessation services is reflective of a failure to acknowledge the effects of smoking on patients' physical health (**Wareing 2012** [**England, MHS, QS+**]) and to recognise smoking as an addiction or as serious an addiction as other dependency behaviours (**McNeill 2007** [**Scotland, MHS, QS+**]; **Wareing 2012** [**England, MHS, QS+**]) or, as another study noted, was not something that needed to be included as part of the patients care plan (**Ratschen 2009a** [**England, MHS, QS++**]). It has been suggested that healthcare staff are more likely to engage in providing cessation support when smoking is framed as an addiction requiring treatment rather than as a habit or moral issue where staff feel they do not have the right to intervene (**Schultz 2011** [**Canada, BHS, QS++**]).

#### **Quantitative findings**

Several quantitative studies looked at staff and patient attitudes to rights issues surrounding smokefree policy (Bloor 2006 [England, MHS, SCSS+]; Haller 1996 [USA, MHS, BAS+]; Matthews 2005 [USA, MHS, BAS-]; Ratschen 2009b [UK, MHS, SCSS++]; Voci 2010 [Canada, MHS, RCSS++]). All of these studies were conducted in mental health settings.

Studies show that smokers were more likely to believe in the 'right to smoke' than non-smokers, and that non-smokers may be more likely to support the right to be protected from second-hand smoke than smokers. Bloor et al's (2006 [England, MHS, SCSS+]) study reported a higher proportion of smoking staff than non-smoking staff in the mental health setting agreed that: staff should have the right to smoke if they wish (97% smokers, 69% former smokers, 82% never smokers); a non-smoking policy violates the personal freedom of smokers (94% smokers, 63% former smokers, 47% never smokers); and that smokers are victimised by the non-smoking policy (94% smokers, 59% former smokers, 43% never smokers). Ratschen et al (2009b [UK, MHS, SCSS++]) reported that smoking staff in mental health settings were significantly less likely than non-smoking staff to agree that protecting patients and staff from second-hand smoke through smokefree policy was an important aim (59.3% of smokers agreed, compared with 75.1% of non-smokers, p<0.05).

In **Voci et al's (2010 [Canada, MHS, RCSS++])** study conducted in a mental health and addictions facility, the average levels of agreement among staff with the statements 'non-smoking clients have the right to be cared for in a 100% smokefree facility' and 'staff have the right to work in a 100% smokefree facility' were higher than the average level of agreement with the statement 'inpatient clients have a right to smoke'.

Two studies compared attitudes to rights issues before and after implementation of smokefree policy (Haller 1996 [USA, MHS, BAS+]; Matthews 2005 [USA, MHS, BAS-]). Haller et al (1996 [USA, MHS, BAS+]) reported that mental health patients felt significantly less strongly that the ban was 'unfair and cruel' after implementation, compared with views before implementation (p<0.05). Matthews et al (2005 [USA, MHS, BAS-]) reported that a higher proportion of nursing staff in the mental health setting believed that banning smoking was ethical after implementation than the proportion that held this belief before implementation. However, this finding was not significant.

A further study (Baile 1991 [USA, BHS, SCSS+]) assessed non-smokers' attitude towards the rights of a cancer treatment centre in the USA to implement a smokefree policy (prompted by a perceived

need for organisational protection from possible litigation). The study reported that 93% of non-smoker employees agreed that employers have a right to ban smoking on the worksite.

**Key:** MHS = mental health setting; BHS = broader healthcare setting; QS = qualitative study; CS = case study; SCSS = single cross-sectional study; RCSS = repeat cross-sectional study; BAS = before and after study; MMS = mixed methods study.

#### Attitude to smoking as a 'rights' issue and readiness to support smokefree policy

#### **Evidence statements:**

- 2.1 Barrier: negative association between perceptions of smoking as a right and readiness to support smokefree policy by staff and patients. Eight studies (six UK, two non-UK), seven of which were conducted in mental health settings and one in a broader secondary care setting, and six of which were conducted with staff and two with patients, found a negative association between readiness to support smokefree policy and perceptions of smoking as a right (Johnson 2010 [Canada, MHS, QS++]; Arack 2009 [England, BHS, SCSS-]; Kotz 1993 [USA, MHS, CS-]; McNeill 2007 [Scotland, MHS, QS+]; HUG 2007 [Scotland, MHS, QS-]; Mental Health Foundation 2009 [England, MHS, SCSS+]; Pritchard 2008 [England, MHS, QS++]; Ratschen 2010 [England, MHS, QS++]).
- 2.2 Barrier: differences in belief by smoking status that smokers' have a right to smoke. Two UK studies, both conducted in mental health settings, found that staff who smoke are more likely to believe in the 'right to smoke' and are less likely to support the right of non-smokers to be protected from second-hand smoke compared to non-smokers [Bloor 2006 [England, MHS, SCSS+]; Ratschen 2009b [UK, MHS, SCSS++]).
- 2.3 Barrier: negative association between staff perceptions of smoking as a right and providing cessation support. Two non-UK studies, both conducted in mental health settings, found a negative association between perceptions of smoking as a right and staff readiness to provide cessation support to patients (Drach 2012 [USA, MHS, QS-]; Johnson 2010 [Canada, MHS, QS++]).
- 2.4 Facilitator: positive association between staff recognition of smoking as an addiction and readiness to provide cessation support. Four studies (three UK, one non-UK), three conducted in mental health settings and one in a broader secondary care setting, reported a belief that staff are more likely to support the provision of cessation treatments when smoking is framed as an addiction or is acknowledged as having an impact on patient physical health worthy of treatment (McNeill 2007 [Scotland, MHS, QS+]; Wareing 2012 [England, MHS, QS+]; Ratschen 2009a [England, MHS, QS++]; Schultz 2011 [Canada, BHS, QS++]].

Of the 14 studies reported, the majority, 10, were conducted in the UK (Arack 2009 [England, BHS, SCSS-]; McNeill 2007 [Scotland, MHS, QS+]; HUG 2007 [Scotland, MHS, QS-]; Mental Health Foundation 2009 [England, MHS, SCSS+]; Pritchard 2008 [England, MHS, QS++]; Ratschen 2010 [England, MHS, QS++]; Bloor 2006 [England, MHS, SCSS+]; Ratschen 2009b [UK, MHS, SCSS++]; Wareing 2012 [England, MHS, QS+]; Ratschen 2009a [England, MHS, QS++]).

# 2.2 Impact of organisational factors on acceptance of smokefree policy

Three organisational factors were associated with adoption of smokefree policy: timing and phasing of the introduction of smokefree policy; giving due consideration to the wider policy context; and leadership, planning and feedback issues.

#### 2.2.1 Impact of timing and phasing the introduction of smokefree on policy acceptance

#### **Qualitative findings**

Timing and phasing the introduction of smokefree policy were both seen to have a potential impact on successful implementation. Timing concerns related to seasonal factors and how prevailing weather conditions can affect people's preparedness to move to outdoor areas to smoke. Views expressed by mental health staff responsible for implementing smokefree policy in one Scottish study indicate that scheduling implementation to coincide with warmer months and longer daylight hours can assist in encouraging the transition to smokefree (McNeill 2007 [Scotland, MHS, QS+]). This is supported by patients' who consider smoking outdoors harder to accept in colder winter months in a second Scottish study (HUG 2007 [Scotland, MHS, QS-]).

Two UK studies also considered the pros and cons of phasing the introduction of smokefree policy against implementing policy in one step. There is no consensus on the best approach. However, an incremental approach appears to appeal to frontline staff as it facilitates a longer, more adaptive process, although it requires more time and resources (McNeill 2007 [Scotland, MHS, QS+]; Mental Health Foundation 2009 [England, MHS, SCSS+]). It has been suggested that the pace adopted might best be tailored to reflect the prevailing context and setting (McNeill 2007 [Scotland, MHS, QS+]).

#### **Quantitative findings**

No quantitative evidence was identified relating to this theme.

**Key:** MHS = mental health setting; BHS = broader healthcare setting; QS = qualitative study; CS = case study; SCSS = single cross-sectional study; RCSS = repeat cross-sectional study; BAS = before and after study; MMS = mixed methods study.

# Impact of timing and phasing the introduction of smokefree on policy acceptance

#### **Evidence statements:**

- 2.5 Facilitator: timing implementation to take advantage of prevailing weather conditions. Two UK studies, both conducted in mental health settings, reported that giving consideration to seasonal weather conditions at the time of implementation may have an impact on smokers willingness to smoke outdoors (McNeill 2007 [Scotland, MHS, QS+]; HUG 2007 [Scotland, MHS, QS-]).
- 2.6 Inconclusive: introducing smokefree policy in one or more steps. Two UK studies, both conducted in mental health settings, considered the effectiveness of phasing the introduction of smokefree policy against implementing policy in one single step. There was no consensus on the more effective approach. (McNeill 2007 [Scotland, MHS, QS+]; Mental Health Foundation 2009 [England, MHS, SCSS+]).

All three of the studies reported were conducted within the UK (McNeill 2007 [Scotland, MHS,

#### 2.2.2 Impact of the prevailing policy context on acceptance of smokefree policy

#### **Qualitative findings**

A number of studies have considered the wider policy context and how this might affect expectations and acceptance of smokefree policy in secondary care and mental health settings. Early UK studies conducted in the 1990s into smoking restrictions in secondary care settings indicated strong institutional barriers to adopting smokefree policies which were responsible for lead times having to be extended and the adoption of an incremental approach to policy development and the creation of smokefree spaces (Seymour 2000 [England, BHS, CS-]). However, more recent findings from the UK and Ireland suggest that the creation of smokefree public spaces in the wider community brought about by legislative change was seen to contribute to successful implementation of smokefree policy in secondary care by establishing new smoking norms and expectations (Fitzpatrick 2009 [Ireland, BHS, MMS+]; Ratschen 2008 [England, BHS, MHS, MMS+]). Similar findings have also been found in UK psychiatric services where effective implementation of smokefree polices in broader secondary care settings and in the wider community can help to change smoking norms and increase staff confidence that it can be achieved (Ratschen 2008 [England, BHS, MMS+]; McNeill 2007 [Scotland, MHS, QS+]).

These same patterns have also been observed in US studies. Here, implementers' views indicate that it can be difficult to implement smokefree policy where acceptability of smoking in the care setting has not previously been contested (Karan 1993 [USA, MHS, CS-]); and where policy is seen to be new and innovative (Jessup 2007 [USA, MHS, QS++]). However, where policy forms part of wider changes to the introduction of smokefree environments this has been found to take the pressure off hospitals (Sheffer 2009 [USA, BHS, BAS+]). Experience in the US also indicates implementation to be more successful where policies are initiated at a state-wide level rather than a facility level, as individual services are able to benefit from centralised leadership and to support and learn from other services (Drach 2012 [USA, MHS, QS-]).

#### **Quantitative findings**

No quantitative evidence was identified relating to this theme.

**Key:** MHS = mental health setting; BHS = broader healthcare setting; QS = qualitative study; CS = case study; SCSS = single cross-sectional study; RCSS = repeat cross-sectional study; BAS = before and after study; MMS = mixed methods study.

# Impact of the prevailing policy context on acceptance of smokefree policy

## **Evidence statements:**

- 2.7 Barrier: settings where smoking has not previously been contested. Three studies (one UK, two non-UK), all conducted in mental health settings, attribute difficulties in implementing and acceptance of smokefree policy to policies of this kind being new and smoking not having previously been contested (Seymour 2000 [England, BHS, CS-]; Karan 1993 [USA, MHS, CS-]; Jessup 2007 [USA, MHS, QS++]).
- **2.8 Facilitator: context where smokefree norms are already widely established.** Five studies (two UK, three non-UK), two conducted in mental health settings and three in broader health care settings, suggest that acceptance of smokefree policy is greater where smokefree

norms are already established in adjacent communities and where implementation forms part of a broader initiative (Fitzpatrick 2009 [Ireland, BHS, MMS+]; Ratschen 2008 [England, BHS, MMS+]; McNeill 2007 [Scotland, MHS, QS+]; Sheffer 2009 [USA, BHS, BAS+]; Drach 2012 [USA, MHS, QS-]).

Three of the eight studies reported were conducted in the UK (Seymour 2000 [England, BHS, CS-]; Ratschen 2008 [England, BHS, MHS, MMS+]; McNeill 2007 [Scotland, MHS, QS+]) and one was judge to have similar applicability to the UK (Fitzpatrick 2009 [Ireland, BHS, MMS+]).

#### 2.2.3 Impact of leadership, planning and feedback on acceptance of smokefree policy

#### **Qualitative findings**

Findings from studies in mental health settings indicate that strong and supportive leadership is important to facilitating policy implementation, by helping to secure resources, preparing the service for change and persuading sceptics and detractors (McNeill 2007 [Scotland, MHS, QS+]; Jessup 2007 [USA, MHS, QS++]; Karan 1993 [USA, MHS, CS-]). A recent survey of mental health services in England found that variation in compliance achieved by different psychiatric units could be attributed to the influence of individual unit managers (Wareing 2012 [England, MHS, QS+]). Similar findings are also reported in secondary care settings where senior management support is considered important to implementation, as is identifying advocates or 'champions' who are in a position to engage senior executives and to shape local tobacco policy (Seymour 2000 [England, BHS, CS-]).

Findings from studies in both secondary care and mental health settings indicate that planning and feedback processes can influence implementation. Studies in mental health settings highlight the importance of having a clear planning process which provides sufficient time for policy development, stakeholder consultation, consensus building and preparing the service for change through appropriate training, integration of treatment support and communication of new rules (McNeill 2007 [Scotland, MHS, QS+]; Jessup 2007 [USA, MHS, QS++]; Mental Health Foundation 2009 [England, MHS, SCSS+]; Pritchard 2008 [England, MHS, QS++]). Having comprehensive mechanisms in place for consulting with staff and patients, and informing them of rule changes are also considered important (Mental Health Foundation 2009 [England, MHS, SCSS+]; Parle 2004 [Canada, MHS, CS-]), an issue also highlighted in broader secondary care settings (Ratschen 2008 [England, BHS, MHS, MMS+]). Other cases in mental health settings provide illustrations of how lack of time spent on planning and inadequate consultation with stakeholders contributed to policy failure (Karan 1993 [USA, MHS, CS-]; Pritchard 2008 [England, MHS, QS++]; Ratschen 2009a [England, MHS, QS++]).

Similar findings have also been found in secondary care settings. Early efforts in the UK to implement smoking restrictions in hospitals were in some cases hampered by a lack of staff consultation and a failure to listen to staff (**Seymour 2000 [England, BHS, CS-]**). Following these experiences, measures were introduced to involve staff and to address staff concerns regarding security and how to deal with difficult situations (**Seymour 2000 [England, BHS, CS-]**).

In addition to planning process, having systems in place for monitoring implementation and responding to difficulties as these emerge, have also been found to support implementation. One study highlighted the value of developing a culture of critical evaluation, where staff can review and modify practice in accordance with lessons acquired from implementing policy (Campion 2008 [Australia, MHS, QS+]). Other cases highlight the role played by management in policy failures,

where lack of management commitment to actively addressing problems with implementation was identified as a significant barrier (McNeill 2007 [Scotland, MHS, QS+]; Wareing 2012 [England, MHS, QS+]).

#### **Quantitative findings**

No quantitative evidence was identified relating to this theme.

**Key:** MHS = mental health setting; BHS = broader healthcare setting; QS = qualitative study; CS = case study; SCSS = single cross-sectional study; RCSS = repeat cross-sectional study; BAS = before and after study; MMS = mixed methods study.

#### Impact of leadership, planning and feedback on acceptance of smokefree policy

#### **Evidence statements:**

- 2.9 Facilitator: strong leadership. Five studies (three UK, two non-UK), four conducted in mental health settings and one in a broader secondary care setting, made specific reference to the importance of strong leadership in supporting implementation of smokefree policy, and this was found to be particularly important to securing resources, preparing the service for change and persuading sceptics and detractors. (McNeill 2007 [Scotland, MHS, QS+]; Jessup 2007 [USA, MHS, QS++]; Karan 1993 [USA, MHS, CS-]; Wareing 2012 [England, MHS, QS+]; Seymour 2000 [England, BHS, CS-]].
- 2.10 Facilitator: clear planning process. Four studies (three UK, one non-UK) all conducted in mental health settings, highlight the importance of having a clear planning process and sufficient time for policy development, stakeholder consultation, consensus building and preparing the service for change. (McNeill 2007 [Scotland, MHS, QS+]; Jessup 2007 [USA, MHS, QS++]; Mental Health Foundation 2009 [England, MHS, SCSS+]; Pritchard 2008 [England, MHS, QS++]]. Three studies (two UK, one non-UK), two conducted in a mental health settings and one in a broader secondary care setting, suggest that having in place comprehensive mechanisms for consulting with staff and patients, and informing them of rule changes are also important (Mental Health Foundation 2009 [England, MHS, SCSS+]; Parle 2004 [Canada, MHS, CS-]; Ratschen 2008 [England, BHS, MHS, MMS+]).
- **2.11 Barrier: lack of staff consultation.** One UK study conducted in a broad secondary care setting illustrates how lack of staff consultation and a failure to listen to staff can hamper implementation [Seymour 2000 [England, BHS, CS-]].
- **2.12 Facilitator: culture of critical evaluation.** One Australian study conducted in a mental health setting highlights the value of developing a culture of critical evaluation, where staff can review and modify practice in accordance with lessons acquired from implementing policy (Campion 2008 [Australia, MHS, QS+]).
- 2.13 Barrier: poor management commitment. Two UK studies conducted in mental health settings illustrate how a lack of management commitment to actively addressing problems with implementation can act as an organisational barrier (McNeill 2007 [Scotland, MHS, QS+]; Wareing 2012 [England, MHS, QS+]].

Of the 10 studies reported the majority, six, were conducted in the UK (McNeill 2007 [Scotland, MHS, QS+]; Wareing 2012 [England, MHS, QS+]; Seymour 2000 [England, BHS, CS-]; Mental Health Foundation 2009 [England, MHS, SCSS+]; Pritchard 2008 [England, MHS, QS++]; Ratschen

**2008** [England, BHS, MHS, MMS+]) and one was judge to have similar applicability to the UK (Campion 2008 [Australia, MHS, QS+]).

#### 2.3 Factors relating to policing and enforcement and acceptance of smokefree policy

Enforcement of smokefree policy emerged as a significant theme in both mental health and secondary care settings. The following sub-themes were identified which illuminate the challenges of enforcing smokefree polices in these settings: type of mental health facility; staff commitment to policy enforcement; staff support and resource needs to enforce policy; clarity and consistency in application of smokefree rules; provisions for smokers to support compliance; and dealing with underground markets for tobacco products.

# 2.3.1 Type of mental health facility and ease of enforcement

#### **Qualitative findings**

In mental health settings the type of facility was reported to have an impact on ease of enforcement. Two studies found enforcement of no smoking rules to be easier in secure facilities than on open facilities and admission wards (Mental Health Foundation 2009 [England, MHS, SCSS+]; Pritchard 2008 [England, MHS, QS++]), although the escorting of forensic patients and patients who have been sectioned and under close observation to outdoor areas could require more resources (Ratschen 2008 [England, BHS, MHS, MMS+]; McNeill 2007 [Scotland, MHS, QS+]; Ratschen 2009a [England, MHS, QS++]). The rapid inpatient turnover and larger numbers of inpatients involved in open settings was described as making enforcement more difficult (Mental Health Foundation 2009 [England, MHS, SCSS+]), while the higher level of control over movement of patients, relatives and staff in secure facilities were reported to make enforcement easier (Pritchard 2008 [England, MHS, QS++]). A recent survey of mental services in England found difficulties implementing smokefree policy in medium secure and day care units and to a lesser degree in acute inpatient units (Wareing 2012 [England, MHS, QS+]).

# **Quantitative findings**

No quantitative evidence was identified relating to this theme.

**Key:** MHS = mental health setting; BHS = broader healthcare setting; QS = qualitative study; CS = case study; SCSS = single cross-sectional study; RCSS = repeat cross-sectional study; BAS = before and after study; MMS = mixed methods study.

#### Type of mental health facility and ease of enforcement

# **Evidence statement:**

2.14 Facilitator: easier to enforce in secure mental health facilities compared to open facilities. Two UK studies reported enforcement of smokefree rules to be easier in secure mental health facilities compared with open facilities, which was attributed to smaller numbers of patients and greater control over patient movement in secure settings [Mental Health Foundation 2009 [England, MHS, SCSS+]; Pritchard 2008 [England, MHS, QS++]]. However, despite being more straightforward to enforce in secure settings, three UK studies reported that policing in these settings required additional resources (McNeill 2007 [Scotland, MHS, QS++]; Ratschen 2009a [England, MHS, MMS+]).

All five of the studies reported were conducted within the UK (Mental Health Foundation 2009 [England, MHS, SCSS+]; Pritchard 2008 [England, MHS, QS++]; McNeill 2007 [Scotland, MHS, QS++]; Ratschen 2009a [England, MHS, QS++]; Ratschen 2008 [England, BHS, MMS+]).

# 2.3.2 Staff commitment to enforcing smokefree policy

#### **Qualitative findings**

Staff commitment to enforce smokefree policy is considered central to its success (Karan 1993 [USA, MHS, CS-]) However, healthcare and nursing staff can be reluctant to police smokefree policy, often not seeing it as part of their role (McNeill 2007 [Scotland, MHS, QS+]; Kotz 1993 [USA, MHS, CS-]). Similar patterns have also been reported in relation to escorting patients (McNeill 2007 [Scotland, MHS, QS+]) with some regarding it as inappropriate or wasteful of their time (Mental Health Foundation 2009 [England, MHS, SCSS+]).

## **Quantitative findings**

A study of staff views in an English general hospital with a smokefree policy that extended to hospital grounds (**Shipley 2008 [England, BHS, SCSS+]**) found that 25% of staff had challenged patients for violating the policy, 13% had challenged visitors, and only 8% had challenged another member of staff. Of staff who had not challenged anyone, the minority (21%) said they would do so in the future, and of those who said that they would not do so, the second most commonly cited reason behind fear of aggression was that they did not consider it their job to enforce smokefree policy.

**Key:** MHS = mental health setting; BHS = broader healthcare setting; QS = qualitative study; CS = case study; SCSS = single cross-sectional study; RCSS = repeat cross-sectional study; BAS = before and after study; MMS = mixed methods study.

# Staff commitment to enforcing smokefree policy

### **Evidence statement:**

2.15 Barrier: willingness to accept responsibility for enforcement. Four studies (three UK, one non-UK), three conducted in mental health settings and one in a broader secondary care setting, found a reluctance amongst healthcare staff to assume responsibility for escorting patients and enforcing smokefree policy (McNeill 2007 [Scotland, MHS, QS+]; Kotz 1993 [USA, MHS, CS-]; Shipley 2008 [England, BHS, SCSS+]; Mental Health Foundation 2009 [England, MHS, SCSS+]).

Three of the four studies reported were conducted in the UK (McNeill 2007 [Scotland, MHS, QS+]; Shipley 2008 [England, BHS, SCSS+]; Mental Health Foundation 2009 [England, MHS, SCSS+]).

#### 2.3.3 Staff support needs and enforcement of smokefree policy

# **Qualitative findings**

Concerns were expressed by staff about their ability to enforce smokefree policy with some staff feeling powerlessness to act resolutely when confronted by patients who fail to comply (Schultz 2011 [Canada, BHS, QS++]; Arack 2009 [England, BHS, SCSS-]). This was a particular issue for staff working in mental health settings who sometimes felt they lacked the necessary management support and skills to defuse difficult and potentially threatening situations (Ratschen 2008 [England,

BHS, MHS, MMS+]; McNeill 2007 [Scotland, MHS, QS+]). There was an expressed need from those working in these settings for greater care and preparation at the planning stage (McNeill 2007 [Scotland, MHS, QS+]), better guidance on how to deal with violations (Ratschen 2008 [England, BHS, MHS, MMS+]; McNeill 2007 [Scotland, MHS, QS+]; Mental Health Foundation 2009 [England, MHS, SCSS+]; Parle 2004 [Canada, MHS, CS-]), and additional training on how to recognise withdrawal symptoms and de-escalate smoking- related situations (McNeill 2007 [Scotland, MHS, QS+]; Campion 2008 [Australia, MHS, QS+]; Ratschen 2009a [England, MHS, QS++]). Distressed or psychotic patients who are unwell and not prepared or able to comply have been found to present significant challenges to enforcement and to require particular consideration (Mental Health Foundation 2009 [England, MHS, SCSS+]).

#### **Quantitative findings**

No quantitative evidence was identified relating to this theme

**Key:** MHS = mental health setting; BHS = broader healthcare setting; QS = qualitative study; CS = case study; SCSS = single cross-sectional study; RCSS = repeat cross-sectional study; BAS = before and after study; MMS = mixed methods study.

# Staff support needs and enforcement of smokefree policy

#### **Evidence statements:**

- 2.16 Barrier: perceived ability to enforce smokefree policy. Four studies (three UK, one non-UK), one conducted in a mental health setting and the three in broader secondary care settings, reported that staff felt they lacked confidence in their ability to enforce the policy and in particular to deal with patients who challenged their authority (Schultz 2011 [Canada, BHS, QS++]; Arack 2009 [England, BHS, SCSS-]; Ratschen 2008 [England, BHS, MHS, MMS+]; McNeill 2007 [Scotland, MHS, QS+]).
- 2.17 Barrier: inadequate guidance and training on dealing with violations. Six studies (four UK, two non-UK), five conducted in mental health settings and one in a broader secondary care setting, reported instances where staff expressed a need for better guidance and training on how to deal with violations and to de-escalate smoking-related situations (McNeill 2007 [Scotland, MHS, QS+]; Mental Health Foundation 2009 [England, MHS, SCSS+]; Parle 2004 [Canada, MHS, CS-]; Campion 2008 [Australia, MHS, QS+]; Ratschen 2009a [England, MHS, QS++]; Ratschen 2008 [England, BHS, MHS, MMS+]).

Of the eight studies reported the majority, five, were conducted in the UK (Arack 2009 [England, BHS, SCSS-]; Ratschen 2008 [England, BHS, MHS, MMS+]; McNeill 2007 [Scotland, MHS, QS+]; Mental Health Foundation 2009 [England, MHS, SCSS+]; Ratschen 2009a [England, MHS, QS++]) and one was conducted in a country judge to have similar applicability to the UK (Campion 2008 [Australia, MHS, QS+]).

# 2.3.4 Importance of consistency and clarity of smokefree rules to policy enforcement

#### **Qualitative findings**

Active involvement and consistent application of rules by staff are considered central to effective enforcement of smokefree policy (Ratschen 2008 [England, BHS, MHS, MMS+]; Wareing 2012 [England, MHS, QS+]). Lack of clarity on policy or inconsistency in how rules are applied have been linked with poor compliance (Mental Health Foundation 2009 [England, MHS, SCSS+]; Wareing

2012 [England, MHS, QS+]). Specific failings identified include lack of clarity on: exemptions (Pritchard 2008 [England, MHS, QS++]); who is responsible for policing the policy (McNeill 2007 [Scotland, MHS, QS+]); and how to respond to instances of non-compliance (Ratschen 2008 [England, BHS, MHS, MMS+]; McNeill 2007 [Scotland, MHS, QS+]; Mental Health Foundation 2009 [England, MHS, SCSS+]; Parle 2004 [Canada, MHS, CS-]). On the question of exemptions, there can be uncertainty as to whether to implement blanket bans on smoking or to allow exemptions (Ratschen 2008 [England, BHS, MHS, MMS+]). Giving staff the freedom to grant concessions on a case-by-case basis is considered an appropriate way of managing difficult situations. However, there can be a concern that discretionary powers may be used by staff as an excuse to allow smoking (Ratschen 2008 [England, BHS, MHS, MMS+]) and that this in turn can encourage non-compliance and cessation relapse (McNeill 2007 [Scotland, MHS, QS+]). A recent UK study identified no exceptions to practice as a key criterion for successful implementation of smokefree policy (Wareing 2012 [England, MHS, QS+]).

Inconsistent application of smoking policy can be seen to have a negative impact on the therapeutic environment, creating feelings of anger and frustration amongst patients, and ultimately leading to conflict and unrest (Campion 2008 [Australia, MHS, QS+]; Karan 1993 [USA, MHS, CS-]; Mental Health Foundation 2009 [England, MHS, SCSS+]) and in some cases undermining the efforts of patients engaged in stopping smoking (Karan 1993 [USA, MHS, CS-]). Inconsistencies in application between staff and patient have also been associated with unrest and patient's willingness to comply (Karan 1993 [USA, MHS, CS-]).

Inconsistencies have also been linked with structural factors. Where premises are shared or in close proximity to other health providers or psychiatric services, differing approaches to enforcement and application of exemptions can lead to frustration (McNeill 2007 [Scotland, MHS, QS+]; Pritchard 2008 [England, MHS, QS++]). In these situations it is suggested a standardised approach to policy decisions is required (Karan 1993 [USA, MHS, CS-]; Pritchard 2008 [England, MHS, QS++]). The failure in some cases to clearly define and communicate policy, for example posting signs indicating that 'this hospital is smokefree' without indicating if the requirement applies to buildings alone or together with grounds, can also cause confusion and contribute to poor compliance (Wareing 2012 [England, MHS, QS+]).

#### **Quantitative findings**

No quantitative evidence was identified relating to this theme.

**Key:** MHS = mental health setting; BHS = broader healthcare setting; QS = qualitative study; CS = case study; SCSS = single cross-sectional study; RCSS = repeat cross-sectional study; BAS = before and after study; MMS = mixed methods study.

#### Importance of consistency and clarity of smokefree rules to policy enforcement

#### **Evidence statement:**

2.18 Barrier: lack of clarity and inconsistency in application of rules. Eight studies (five UK, three non-UK), seven conducted in mental health settings and one in a broader secondary care setting, found that lack of clarity on policy and inconsistencies in the way in which smokefree rules are applied can adversely affect compliance and the wider therapeutic environment (Mental Health Foundation 2009 [[England, MHS, SCSS+]; Wareing 2012 [England, MHS, QS+]; Pritchard 2008 [England, MHS, QS++]; Ratschen 2008 [England, BHS, MMS+]; McNeill 2007 [Scotland, MHS, QS+]; Parle 2004 [Canada, MHS, CS-]; Campion 2008 [Australia, MHS, QS+]; Karan 1993 [USA, MHS, CS-]).

Of the eight studies reported the majority, five, were conducted in the UK (Mental Health Foundation 2009 [England, MHS, SCSS+]; Wareing 2012 [England, MHS, QS+]; Pritchard 2008 [England, MHS, QS++]; Ratschen 2008 [England, BHS, MHS, MMS+]; McNeill 2007 [Scotland, MHS, QS+]) and one was conducted in a country judge to have similar applicability to the UK (Campion 2008 [Australia, MHS, QS+]).

# 2.3.5 Importance of special provisons for smokers and compliance with smokefree policy

# **Qualitative findings**

There is a belief amongst staff in both mental health and wider secondary care settings that the provision of outdoor smoking areas (Schultz 2011 [Canada, BHS, QS++]; Wheeler 2007 [USA, BHS, MMS-]; Ratschen 2008 [England, BHS, MHS, MMS+]; McNeill 2007 [Scotland, MHS, QS+]), and where necessary secure smoking areas (McNeill 2007 [Scotland, MHS, QS+]), are required to combat patient aggression and facilitate successful enforcement indoors (Ratschen 2008 [England, BHS, MHS, MMS+]). These qualitative findings are also consistent with quantitative findings relating to the staff preferences for type of smokefree policy (see Section 1.3) and with other qualitative findings with reports of staff and patients calling for the right to smoke outdoors (Wareing 2012 [England, MHS, QS+]) and the provision of designated areas to facilitate smoking on hospital grounds (Ratschen 2008 [England, BHS, MHS, MMS+]; HUG 2007 [Scotland, MHS, QS-]; Ratschen 2010 [England, MHS, QS++]). Where outdoor areas are not provided, there can be a lack of understanding amongst patients as to the reason for not providing designated smoking areas (HUG 2007 [Scotland, MHS, QS-]), with some assuming designated outdoor areas are appropriate and would not interfere with the aim of protecting non-smokers against environmental tobacco smoke (Ratschen 2008 [England, BHS, MHS, MMS+]).

Failure to take account of smokers' needs has been associated with poor compliance. For example, resulting in unofficial smoking areas becoming established on hospital grounds (Ratschen 2009a [England, MHS, QS++]; Ratschen 2010 [England, MHS, QS++]) and calls for improved enforcement and detection measures in locations where secret smoking is known to take place (Seymour 2000 [England, BHS, CS-]). Similarly, the provision of outside smoking facilities that are not considered acceptable and safe, (i.e. offer inadequate protection from bad weather, are poorly lit and located in isolated positions, and do not provide panic buttons or incorporate surveillance cameras), has been associated with poor compliance and use (McNeill 2007 [Scotland, MHS, QS+]; Mental Health Foundation 2009 [England, MHS, SCSS+]), while well-equipped and well-positioned outdoor facilities have been associated with good compliance (Arack 2009 [England, BHS, SCSS-]; Mental Health Foundation 2009 [England, MHS, SCSS+]).

Poor compliance is also associated with not having sufficient staff resources to: escort patients to outside areas (McNeill 2007 [Scotland, MHS, QS+]; Karan 1993 [USA, MHS, CS-]; Mental Health Foundation 2009 [England, MHS, SCSS+]; Pritchard 2008 [England, MHS, QS++]), particularly secure patients (Ratschen 2009a [England, MHS, QS++]); provide surveillance in designated areas (McNeill 2007 [Scotland, MHS, QS+]; Mental Health Foundation 2009 [England, MHS, SCSS+]); patrol hospital grounds (Arack 2009 [England, BHS, SCSS-]; Wareing 2012 [England, MHS, QS+]); and deal with smoking-related incidents (Mental Health Foundation 2009 [England, MHS, SCSS+]). Conversely, adequate staffing levels to monitor compliance and escort patients to outdoor areas has been associated with successful implementation of smokefree policy (McNeill 2007 [Scotland, MHS, QS+]; Mental Health Foundation 2009 [England, MHS, SCSS+]).

Structural factors have also been reported to influence compliance, where poor access to external smoking areas brought about by service location, for example wards located on upper floors, can discourage the use of such facilities (McNeill 2007 [Scotland, MHS, QS+]; Mental Health Foundation 2009 [England, MHS, SCSS+]). Similarly, policing grounds can also prove difficult, especially where these are large and there are common areas and thoroughfares shared by members of the public (McNeill 2007 [Scotland, MHS, QS+]; Wareing 2012 [England, MHS, QS+]).

# **Quantitative findings**

No quantitative evidence was identified relating to this theme.

**Key:** MHS = mental health setting; BHS = broader healthcare setting; QS = qualitative study; CS = case study; SCSS = single cross-sectional study; RCSS = repeat cross-sectional study; BAS = before and after study; MMS = mixed methods study.

Importance of special provisions for smokers and compliance with smokefree policy

#### **Evidence statements:**

- 2.19 Facilitator: a belief that designated smoking areas are necessary to support compliance. Four studies (two UK, two non-UK), one conducted in a mental health setting and three in broader secondary care settings, suggest staff support for smokefree policy is predicated on a belief that designated areas are necessary to support compliance (Schultz 2011 [Canada, BHS, QS++]; Wheeler 2007 [USA, BHS, MMS-]; Ratschen 2008 [England, BHS, MHS, MMS+]; McNeill 2007 [Scotland, MHS, QS+]). Two UK studies, both conducted in mental health settings, reported unofficial smoking areas becoming established on hospital grounds in the absence of designated smoking areas [Ratschen 2009a [England, MHS, QS++]; Ratschen 2010 [England, MHS, QS++]).
- 2.20 Barrier: association between poorly designed smoking areas and poor compliance. Two UK studies, both conducted in mental health settings, suggest that poor compliance is associated with poorly equipped and positioned smoking areas (McNeill 2007 [Scotland, MHS, QS+]; Mental Health Foundation 2009 [England, MHS, SCSS+]].
- 2.21 Facilitator: association between well-designed smoking areas and good compliance. Two UK studies, one conducted in a mental health setting and another in a broader secondary care setting, reported a positive association between compliance and well equipped and positioned outdoor smoking areas Arack 2009 [England, BHS, SCSS-]; Mental Health Foundation 2009 [England, MHS, SCSS+]].
- 2.22 Barrier: insufficient staff resources to police smokefree policy on hospital grounds. Seven studies (six UK, one non-UK), six conducted in mental health settings and one in a broader secondary care setting, reported a lack of staff resources to escort patients and patrol hospital grounds as a reason for poor compliance (McNeill 2007 [Scotland, MHS, QS+]; Karan 1993 [USA, MHS, CS-]; Mental Health Foundation 2009 [England, MHS, SCSS+]; Pritchard 2008 [England, MHS, QS++]; Ratschen 2009a [England, MHS, QS++]; Arack 2009 [England, BHS, SCSS-]; Wareing 2012 [England, MHS, QS+]].
- 2.23 Barrier: structural limitations adversely affect compliance and enforcement. Three UK studies, all conducted in mental health settings, identified poor access to outside areas and large, shared grounds as factors responsible for poor compliance and difficulties in policing (McNeill 2007 [Scotland, MHS, QS+]; Mental Health Foundation 2009 [England, MHS,

SCSS+]; Wareing 2012 [England, MHS, QS+]].

Of the 11 studies reported the majority, eight, were conducted within the UK (Ratschen 2008 [England, BHS, MHS, MMS+]; McNeill 2007 [Scotland, MHS, QS+]; Mental Health Foundation 2009 [England, MHS, SCSS+]; Arack 2009 [England, BHS, SCSS-]; Pritchard 2008 [England, MHS, QS++]; Ratschen 2010 [England, MHS, QS++]; Wareing 2012 [England, MHS, QS++]).

# 2.3.6 Emergence of underground markets for tobacco and enforcement of smokefree policy

# **Qualitative findings**

In some mental health settings implementation of smokefree policies has been implicated in the development of underground markets for smuggled tobacco products which has created additional challenges for enforcement (Karan 1993 [USA, MHS, CS-]; Mental Health Foundation 2009 [England, MHS, SCSS+]; Parle 2004 [Canada, MHS, CS-]). Visitors and relatives can pose a particular problem in this setting by secretly supplying tobacco to inpatients (Mental Health Foundation 2009 [England, MHS, SCSS+]). Within secure forensic facilities, reclassifying tobacco as a contraband item has facilitated routine searches of visitors, patients and staff members entering the premises, contributing to the creation of a smokefree environment (Pritchard 2008 [England, MHS, QS++]). In other cases, markets for contraband tobacco have been reported in the grounds surrounding psychiatric services where patients have unsupervised access (Parle 2004 [Canada, MHS, CS-]) which creates challenges for patrolling grounds.

## **Quantitative findings**

No quantitative evidence was identified relating to this theme.

**Key:** MHS = mental health setting; BHS = broader healthcare setting; QS = qualitative study; CS = case study; SCSS = single cross-sectional study; RCSS = repeat cross-sectional study; BAS = before and after study; MMS = mixed methods study.

## Emergence of underground markets for tobacco and enforcement of smokefree policy

#### **Evidence statements:**

- 2.24 Barrier: emergence of underground markets creates additional challenges for enforcement. Three studies (one UK, two non-UK), all conducted in mental health settings, report the emergence of an underground market for tobacco products following implementation, with visitors and relatives posing a particular problem in supplying contraband tobacco (Karan 1993 [USA, MHS, CS-]; Mental Health Foundation 2009 [England, MHS, SCSS+]; Parle 2004 [Canada, MHS, CS-]).
- **2.25** Facilitator: implementing search policies more straightforward in secure settings. One UK study conducted in a secure forensic mental health facility reported that reclassifying tobacco as a contraband item had facilitated routine searches of visitors, patients and staff members entering the premises (**Pritchard 2008 [England, MHS, QS++]**).

Two of the four studies reported were conducted within the UK (Mental Health Foundation 2009 [England, MHS, SCSS+]; Pritchard 2008 [England, MHS, QS++]).

# 2.4 Factors relating to the provision of cessation support and acceptance of smokefree policy

Two themes emerged in relation to smokefree provisions for cessation support in secondary care and acceptance of smokefree policy; patient motivation and the conditions under which patients were prepared to engage with cessation support; and staff support and resource needs necessary to deliver cessation support to patients.

# 2.4.1 Patient motivation and willingness to engage in cessation support as part of a smokefree policy

## **Qualitative findings**

Patients identify smokefree hospitals as a possible trigger to stop smoking (HUG 2007 [Scotland, MHS, QS-]) and cessation support to be potentially useful provided if is offered in a compassionate, non-coercive manner, and as a means of improving patient health rather than as an isolated measure that can be seen merely as punitive (HUG 2007 [Scotland, MHS, QS-]). Similarly, successful smokefree implementation is associated with policy that is presented as part of a wider public health drive to improve the health of patients and staff (Mental Health Foundation 2009 [England, MHS, SCSS+]), including, where relevant, perinatal benefits (Jessup 2007 [USA, MHS, QS++]). These findings appear to show strong consistency with views expressed by healthcare staff, which indicates staff to be more likely to engage in providing cessation support when smoking is framed as an addiction (see Section 2.1).

Patients also caution that dealing with mental illness can be traumatic (Ratschen 2010 [England, MHS, QS++]) and that being admitted to hospital can be a point in their lives where they are dealing with a host of problems making stopping smoking and dealing with the symptoms of withdrawal difficult (HUG 2007 [Scotland, MHS, QS-]), views also supported by hospital staff who describe discussions about smoking cessation as "hassling clients" about "one more thing" (Drach 2012 [USA, MHS, QS-]; Johnson 2010 [Canada, MHS, QS++]; Ratschen 2009a [England, MHS, QS++]). Consequently patients state that they need help to give up when they are ready and prepared to do so (HUG 2007 [Scotland, MHS, QS-]). Some inpatients express a greater interest in cutting down their consumption than quitting (Ratschen 2010 [England, MHS, QS++]) underlining a need for support not merely to help quit attempts but also to minimise harm and encourage a reduction in use and temporary abstinence (Wareing 2012 [England, MHS, QS+]).

# **Quantitative findings**

No quantitative evidence was identified relating to this theme

**Key:** MHS = mental health setting; BHS = broader healthcare setting; QS = qualitative study; CS = case study; SCSS = single cross-sectional study; RCSS = repeat cross-sectional study; BAS = before and after study; MMS = mixed methods study.

Patient motivation and willingness to engage in cessation support as part of a smokefree policy#

## **Evidence statements:**

2.26 Facilitator: belief that take-up of cessation support can be influenced by the way in which advice is framed. Three studies (two UK, one non-UK), all conducted in metal health settings, suggest that patients are more likely to engage with cessation services when advice is delivered in a non-coercive manner and is motived by a desire to improve patient

health, and not merely to support the smokefree policy (HUG 2007 [Scotland, MHS, QS-]; Mental Health Foundation 2009 [England, MHS, SCSS+]; Jessup 2007 [USA, MHS, QS++]).

2.27 Barrier: belief that take-up of cessation support is dependent upon patient readiness to quit. One UK study conducted in relation to mental health settings reported that smokefree facilities can act as a trigger to consider quitting but also found patient willingness to engage with cessation support is dependent upon their readiness to stop (HUG 2007 [Scotland, MHS, QS-]). Two UK studies, both conducted in mental health settings, found some patients were motivated to take up support for temporary abstinence and to reduce consumption rather than to quit [Ratschen 2010 [England, MHS, QS++]; Wareing 2012 [England, MHS, QS+]].

Of the five studies reported the majority, four, were conducted within the UK (HUG 2007 [Scotland, MHS, QS-]; Mental Health Foundation 2009 [England, MHS, SCSS+]; Ratschen 2010 [England, MHS, QS++]; Wareing 2012 [England, MHS, QS++]).

# 2.4.2 Staff support and resource needs necessary to encourage patient engagement in cessation support as part of a smokefree policy

Four sub-themes relating to staff support and resources were identified: staff training needs, continuity of support with community cessation services; cessation support for staff who smoke; and perceived gaps in provision of cessation resources.

# **Qualitative findings**

## a. Staff training needs

Some healthcare staff saw smoking cessation as requiring a specialised set of skills which was beyond their domain and identified a lack of training and knowledge regarding tobacco use as a barrier to engaging patients (Johnson 2010 [Canada, MHS, QS++]). Some healthcare staff indicated a willingness to assess patients' readiness to quit but were not prepared to support implementation of smoking cessation goals (Johnson 2010 [Canada, MHS, QS++]) which appears to support reported gaps in the provision of brief intervention training (see Section 2.4.2d).

# b. Continuity with patient cessation support provided in the community

Delivering effective smoking cessation to inpatients was considered harder to plan and implement where patients were not being offered cessation support in the community or informed that they would not be allowed to smoke once admitted (Mental Health Foundation 2009 [England, MHS, SCSS+]). The absence of clear protocols and referral pathways to community-based cessation support for patients discharged from hospital were reported in both mental health and wider secondary care settings (Schultz 2011 [Canada, BHS, QS++]; McNeill 2007 [Scotland, MHS, QS+]). A recent survey of mental health services in England indicates limited contact between mental health units and NHS stop smoking services, with most only contacting units on request (Wareing 2012 [England, MHS, QS+]).

# c. Cessation support for staff who smoke

Availability of cessation support for staff who smoke was seen as an important element of the preparation for and potential success of a smokefree policy (McNeill 2007 [Scotland, MHS, QS+]) with a belief that staff should be afforded the same kind of support as patients (Jessup 2007 [USA, MHS, QS++]). Findings suggest that uptake of cessation support by staff was sometimes lower than

had been planned for, in some cases resulting in reductions in provision (Tillgren 1998 [Sweden, BHS, QS-]; Ratschen 2008 [England, BHS, MHS, MMS+]).

## d. Gaps in provision of cessation resources

Some studies and participant reports identify significant gaps or inequities in the supply of cessation resources for mental health patients; information materials, NRT and staff training (McNeill 2007 [Scotland, MHS, QS+]; Mental Health Foundation 2009 [England, MHS, SCSS+]; Pritchard 2008 [England, MHS, QS++]; Ratschen 2010 [England, MHS, QS++]; Wareing 2012 [England, MHS, QS+]). Similar gaps or shortages were also noted in wider secondary care settings (Schultz 2011 [Canada, BHS, QS++]; Ratschen 2008 [England, BHS, MHS, MMS+]). Details are limited but a number of specific gaps were identified from recent UK studies in mental health settings which included; measures to ensure availability of a range of pharmacotherapies including NRT and gum (McNeill 2007 [Scotland, MHS, QS+]; Mental Health Foundation 2009 [England, MHS, SCSS+]; Pritchard 2008 [England, MHS, QS++]; Ratschen 2010 [England, MHS, QS++]; Wareing 2012 [England, MHS, QS+]); and staff trained to deliver brief interventions (McNeill 2007 [Scotland, MHS, QS+]; Wareing 2012 [England, MHS, QS+]), to manage nicotine addiction and interactions with antipsychotic medications (McNeill 2007 [Scotland, MHS, QS+]; Ratschen 2009a [England, MHS, QS++]; Wareing 2012 [England, MHS, QS+]) and to provide specialist support (Wareing 2012 [England, MHS, QS+]). One study found staff had a poor understanding of the detrimental effects of smoking (Ratschen 2009a [England, MHS, QS++]), while another reported an inability amongst staff to assess nicotine dependency and to prescribe appropriate pharmacotherapy to adequately alleviate cravings and withdrawal (Wareing 2012 [England, MHS, QS+]).

In some cases gaps in provision of resources were attributed to low awareness rather than low availability (McNeill 2007 [Scotland, MHS, QS+]), again something also observed in broader secondary care settings (Arack 2009 [England, BHS, SCSS-]). In other cases, gaps relate to the way in which resources are delivered. For example, supplying nicotine patches on admission without guidance on their use, or any offer of behavioural support (Ratschen 2010 [England, MHS, QS++]).

Provision of a varied range of therapeutic, diversionary activities to compensate for smoking was also considered important to supporting cessation and temporary abstinence (Ratschen 2008 [England, BHS, MHS, MMS+]; McNeill 2007 [Scotland, MHS, QS+]; Campion 2008 [Australia, MHS, QS+]; Wareing 2012 [England, MHS, QS+]) and was also identified as a significant gap (McNeill 2007 [Scotland, MHS, QS+]). This is supported by patient accounts of their reasons for smoking as a means of relaxing and overcoming boredom (HUG 2007 [Scotland, MHS, QS-]) and as a way of socialising with other patients (HUG 2007 [Scotland, MHS, QS-]).

# **Quantitative findings**

No quantitative evidence was identified relating to any of these sub-themes.

**Key:** MHS = mental health setting; BHS = broader healthcare setting; QS = qualitative study; CS = case study; SCSS = single cross-sectional study; RCSS = repeat cross-sectional study; BAS = before and after study; MMS = mixed methods study.

<u>Staff support and resource needs necessary to encourage patient engagement in cessation support as part of a smokefree policy</u>

#### **Evidence statements:**

**2.28 Barrier: poor continuity with cessation support in the community.** Four studies (three UK, one non-UK), three conducted in mental health settings and one in a broader secondary

care setting, found that poor communication and continuity of support with cessation services in the community made providing cessation support for inpatients as part of a smokefree policy harder to plan and implement [Mental Health Foundation 2009 [England, MHS, SCSS+]; Schultz 2011 [Canada, BHS, QS++]; McNeill 2007 [Scotland, MHS, QS+]; Wareing 2012 [England, MHS, QS+]].

- 2.29 Facilitator: provision of cessation support for staff. Two studies (one UK, one non-UK), both conducted in mental health settings, suggest that providing cessation support to staff as well as patients is important to successful implementation of smokefree policy (McNeill 2007 [Scotland, MHS, QS+]; Jessup 2007 [USA, MHS, QS++]). Two other studies (one UK, one non-UK), both conducted in broader secondary care settings, found that take-up of such services by staff to be low (Tillgren 1998 [Sweden, BHS, QS-]; Ratschen 2008 [England, BHS, MHS, MMS+]).
- 2.30 Barrier: gaps in provision of cessation resources. Seven studies (six UK, one non-UK), five conducted in mental health settings and two in broader secondary care settings, reported gaps and inequities in the provision of important cessation resources and support as part of a smokefree policy relating to four mains areas; information materials, pharmacotherapies, trained staff and diversionary activities (McNeill 2007 [Scotland, MHS, QS+]; Mental Health Foundation 2009 [England, MHS, SCSS+]; Pritchard 2008 [England, MHS, QS++]; Ratschen 2010 [England, MHS, QS++]; Wareing 2012 [England, MHS, QS+]; Schultz 2011 [Canada, BHS, QS++]; Ratschen 2008 [England, BHS, MHS, MMS+]).

Of the eight studies reported the majority, six, were conducted within the UK (Mental Health Foundation 2009 [England, MHS, SCSS+]; McNeill 2007 [Scotland, MHS, QS+]; Ratschen 2008 [England, BHS, MHS, MMS+]; Pritchard 2008 [England, MHS, QS++]; Ratschen 2010 [England, MHS, QS++]; Wareing 2012 [England, MHS, QS+]).

# 2.5 Mental health patient groups identified as requiring special consideration when devising smokefree policy

Three mental health patient groups are identified as requiring special consideration and potential exemption status from smokefree policy: long-stay psychiatric patients receiving continuing care; cognitively impaired and acutely ill psychiatric patients; and patients being treated for other addictive disorders. Other groups requiring similar consideration include bereaved relatives and patients receiving palliative care (Ratschen 2008 [England, BHS, MHS, MMS+]).

## 2.5.1 Long-stay psychiatric patients

# **Qualitative findings**

The grounds for affording long-stay psychiatric patients special attention relates exclusively to smoking being seen as a human rights issue and the patient care setting assuming the status of 'home'. The identified evidence is described under Section2.1, 'Attitudes to smoking as a rights issue and willingness to engage in smokefree policy'.

# **Quantitative findings**

No quantitative evidence was identified relating to this theme.

# 2.5.2 Acutely ill and cognitively impaired psychiatric patients

# **Qualitative findings**

Staff working in mental health settings express concern that patients with acute mental illness who are often admitted in crisis under emergency conditions can be particularly disruptive and difficult to treat, and present an increased risk to staff if denied access to cigarettes in a smokefree setting (McNeill 2007 [Scotland, MHS, QS+]; Campion 2008 [Australia, MHS, QS+]; Mental Health Foundation 2009 [England, MHS, SCSS+]). Similar concerns are also raised in connection with cognitively impaired patients with limited capacity to understand and to retain the information surrounding a smokefree policy, such as patients with dementia (Pritchard 2008 [England, MHS, QS++]). Advocates argue that special consideration and provisions are required for patients who are non-comprehending (Ratschen 2008 [England, BHS, MHS, MMS+]), for example additional staff resources to escort and provide surveillance in outdoor areas (Karan 1993 [USA, MHS, CS-]), and that in some extreme situations exemptions are necessary as a measure to alleviate patient distress (Mental Health Foundation 2009 [England, MHS, SCSS+]).

Concerns are also expressed about the legality of removing the right to smoke from patients who have been sectioned or detained against their will. The related evidence is described under Section 2.1, 'Attitudes to smoking as a rights issue'.

## **Quantitative findings**

No quantitative evidence was identified relating to this theme.

#### 2.5.3 Patients with other addictive disorders

## **Qualitative findings**

Staff treating patients for addictive disorders expressed concern that trying to abstain from or stop smoking whilst simultaneously giving up other substances or forms of chemical dependence to comply with smokefree can have a negative impact on their recovery (Jessup 2007 [USA, MHS, QS++]; Karan 1993 [USA, MHS, CS-]), with, for example, staff efforts diverted from treatment to enforcement (Kotz 1993 [USA, MHS, CS-]). Findings suggest that such concerns can be promulgated by patient mentors or 'sponsors' who are themselves smokers (Jessup 2007 [USA, MHS, QS++]) and that patients in this group can have low motivation to quit (Karan 1993 [USA, MHS, CS-]) and may acquiesce to tobacco cessation support in order to gain access to a drug treatment programme (Karan 1993 [USA, MHS, CS-]).

Findings suggest that consideration also needs to be extended to the friends and relatives of patients with addictive disorders. **Kotz et al (1993, [USA, MHS, CS-])** found that family members can persist in supplying patients with tobacco and resist efforts to stop patients smoking because they are reluctant for their relative to be distracted from recovery from an addiction to another drug which has more immediate and severe adverse consequences.

# **Quantitative findings**

Hill et al (2007 [England, MHS, SCSS++]) in their investigation of patients and staff attitudes towards a proposed indoor smoking ban in an English inpatient drug and alcohol dependence treatment unit found that the majority of staff (97%) believed that patients would find treatment more difficult, and 87% of staff believed that treatment would be less successful. The study also found that the majority of patients (92%) believed that treatment for drug and/or alcohol dependence with a no-smoking policy would be more difficult, and 71% of patients felt that treatment would be less successful.

**Key:** MHS = mental health setting; BHS = broader healthcare setting; QS = qualitative study; CS = case study; SCSS = single cross-sectional study; RCSS = repeat cross-sectional study; BAS = before and after study; MMS = mixed methods study.

# Mental health patient groups identified as requiring special consideration when devising smokefree policy

#### **Evidence statement:**

2.31 Barrier: belief that some mental health patients require special consideration and support. Eleven studies (seven UK, four non-UK) identified specific types of mental health patient as requiring special consideration and potential exemption status from smokefree policy: long-stay psychiatric patients receiving continuing care who may regard the mental health facility as their home (McNeill 2007 [Scotland, MHS, QS+]; HUG 2007 [Scotland, MHS, QS-]; Mental Health Foundation 2009 [England, MHS, SCSS+]; Pritchard 2008 [England, MHS, QS++]; Ratschen 2010 [England, MHS, QS++]]; cognitively impaired and acutely ill psychiatric patients who have limited capacity to understand and to retain the information surrounding the policy and who can be disruptive and present an increase risk to staff (McNeill 2007 [Scotland, MHS, QS+]; Campion 2008 [Australia, MHS, QS+]; Mental Health Foundation 2009 [England, MHS, SCSS+]; Pritchard 2008 [England, MHS, QS++]; Ratschen 2008 [England, BHS, MHS, MMS+]; Karan 1993 [USA, MHS, CS-]); and patients being treated for other addictive disorders who may find stopping smoking whilst simultaneously giving up other substances interferes with their treatment and recovery (Jessup 2007 [USA, MHS, QS++]; Karan 1993 [USA, MHS, CS-]; Kotz 1993 [USA, MHS, CS-]; Hill 2007 [England, MHS, SCSS++]).

Of the 11 studies reported the majority, seven, were conducted within the UK (McNeill 2007 [Scotland, MHS, QS+]; HUG 2007 [Scotland, MHS, QS-]; Mental Health Foundation 2009 [England, MHS, SCSS+]; Pritchard 2008 [England, MHS, QS++]; Ratschen 2010 [England, MHS, QS++]; Ratschen 2008 [England, BHS, MHS, MMS+]; Hill 2007 [England, MHS, SCSS++]) and one was conducted in a country judge to have similar applicability to the UK (Campion 2008 [Australia, MHS, QS+]).

# Q3: What are the adverse events and other consequences associated with smokefree policies?

Views on adverse events and consequences were wide ranging and were grouped under ten themes: impact on patient mental health; impact on patient physical health; stimulating patient abuse and aggression; impact on the therapeutic environment and the patient-carer relationship; issues emerging from changing staff work break patterns; impact on medication requirements; impact on patient recruitment and retention; increased fire hazard risk; security and safety concerns; and impact on the physical environment. Brief summaries of the studies used to answer this research question are given in **Figure 4**.

# Figure 4: Question 3 study summaries

#### Qualitative evidence only

**Campion 2008** [Australia, MHS, QS+] reported on the introduction, trial and termination of a smokefree policy in an acute mental health inpatient unit. Individual and group interviews were carried out with 6 key informants, and analysis of documentation related to implementation of the smokefree policy was carried out.

**Cooke 1991** [Canada, MHS, CS-] reports a personal account of the implementation of an indoor smoking ban at a 20 bed psychiatric unit in a regional general hospital by the clinical nurse specialist manager of the unit.

**HUG 2007** [Scotland, MHS, QS-] reported on the findings of 13 branch discussion meetings of a network of people who use or have used mental health services in the Scottish Highlands: Highland Users Group (HUG). The meetings involved 85 people, and explored participants' views on the possibility of psychiatric hospitals becoming smokefree.

**Jessup 2007** [USA, MHS, QS++] explored the implementation of a smokefree policy requiring total abstinence from tobacco at a residential drug abuse treatment facility for pregnant and post-partum women. All staff were invited to take part in an interview. Those who took part in interviews (n=8) also took part in a focus group discussion.

**Johnson 2010** [Canada, MHS, QS++] carried out a discourse analysis of healthcare providers' engagement in tobacco control in community mental health settings. Ninety-one healthcare providers (42 professionals and 49 paraprofessionals) across 6 study locations including 2 mental health housing units participated in open-ended interviews in which they described their role in tobacco control.

**Karan 1993** [USA, MHS, CS-] report on the introduction and subsequent termination of a smokefree policy, requiring patient tobacco abstinence, at an inpatient substance abuse inpatient unit for patients with late stage addictions requiring intensive support.

**Kotz 1993** [USA, MHS, CS-] reported on the implementation of an indoor smoking ban at an independent/private 20 bed chemical dependency unit in a 1000 bed tertiary care hospital.

**McNeil 2007** (case studies, interviews, observation, Scotland +) explored the move towards mental health settings becoming smokefree in Scotland. The study consisted of interviews with professionals involved in managing, delivering or supporting mental health services in Scotland (n=11). In addition, observational visits were carried out to 4 UK NHS sites/hospitals, and the information gathered from these was presented as case studies.

Mental Health Foundation 2009 [England, MHS, SCSS+] explored the impact of smokefree legislation in English psychiatric units. A questionnaire survey was circulated around UK psychiatric units 5 months after the legislation came into force, and responses were received from 100 English NHS units and 9 independent sector units. Open-ended responses to the questionnaire were reported.

**Parle 2004** [Canada, MHS, CS-] report on the implementation of a total smoking ban, including grounds, at a 291 bed psychiatric hospital spread over 225 acres incorporating a large maximum secure unit.

**Patterson 2008** [Canada, BHS, QS++] carried out an ethnographic study of security staff (n=19) involved in enforcing an indoor smoking ban at a large hospital. The study consisted of participant observations, and 30 min-1 hour participant interviews.

**Pritchard 2008** [England, MHS, QS++] evaluated the impact of a smokefree policy covering buildings and grounds within a mental health Trust. Purposive sampling was used to recruit 19 participants from a range of settings involved in implementation to take part in short interviews, including patient advocates, nursing staff and consultants.

Ratschen 2009a [England, MHS, QS++] explored the implementation of a smokefree policy in 2 adult inpatient mental health wards in an acute mental health Trust. Interviews were carried out with a stratified purposive sample of 16 medical and non-medical staff.

**Schultz 2011** [Canada, BHS, QS++] carried out a mixed methods ethnographic study to explore the consequences of smokefree policy in two acute care teaching hospitals that had implemented smokefree property policies 3 years previously. A total of 82 inpatients, 9 key policy makers and 14 support staff were interviewed. Sixteen focus groups were held with healthcare providers and ward staff (n=81). In addition, researchers carried out 6 hour observations at each site.

**Tillgren 1998** [Sweden, BHS, QS-] evaluated the implementation of an indoor smoking ban in a large university hospital. Four years after implementation of the ban, interviews were carried out with non-healthcare staff at the hospital: gardeners (n=5), cleaners (n=5), and hosts/hostesses (n=5).

Wareing 2012 [England, MHS, QS+] explored the implementation of smokefree legislation in English mental health services. Observational visits to 28 units were carried out. These were drawn from a cross section of responses to a questionnaire on compliance that had been distributed to a broad range of mental health facilities across England. The selected units represented those who reported good practice, those who reported problems, and some who had not responded to the compliance questionnaire.

#### Qualitative and quantitative evidence

**Arack 2009** [England, BHS, SCSS-] conducted a survey to explore the effect of a complete smoking ban at an NHS Trust, focusing on staff attitudes, staff compliance, and staff smoking behaviour. The survey took place 17 months after implementation of the ban. A total of 160 staff were recruited to take part in the survey through opportunity sampling. Outcome measures were support for smoking ban, and opinions about enforcement of the ban. Thematic analysis was used to identify the main themes emerging from responses to the survey's open-ended questions.

**Fitzpatrick 2009** [Ireland, BHS, MMS+] carried out a survey of staff and patient attitudes at an acute general hospital with an indoor ban in place, and plans to transition to a complete campus-wide ban. A total of 295 patients and 225 staff took part in the study. The relevant attitudinal result was support for the planned introduction of a campus-wide ban. In addition, short 5-15 minute attitudinal interviews were conducted with smoking patients (n=28) and staff (n=30).

**Sheffer 2009** [USA, BHS, BAS+] explored the attitudes and beliefs of hospital CEOs (Chief Executive Officers)/administrators in one US State towards smokefree legislation 6 months before (n=84) and 1 year after (n=68) legislation became effective. The surveys assessed support for the legislation, support for and resistance to smokefree anticipated/experienced from stakeholders (staff, patients, visitors etc.), and views about the challenges of implementing the legislation. The surveys included a number of open-ended questions.

Ratschen 2008 [England, BHS, MHS, MMS+] explored the impact and challenges of implementation of smokefree policy in NHS acute and mental health Trusts. Questionnaire based surveys were sent to all NHS acute and mental health Trusts, of which representatives from 186 Trusts completed questionnaires (72 mental health trusts and 114 Acute Trusts). At the time of the survey, the majority of Trusts had implemented smokefree policies. Relevant attitudinal results included: views about experience of staff support; views about the effect of smokefree on patient mental health (mental health settings only); beliefs about the effect of smokefree on patient medication needs (mental health settings only); views about the effect of smokefree policies on the staff-patient relationship; views about enforcement and compliance. Questionnaires were supplemented with semi-structured telephone interviews with 22 respondents and direct observation at a sample of 15 Trusts (22 different sites).

Wheeler 2007 [USA, BHS, MMS-] evaluated the impact of a total smoking ban at a university hospital (site 1), and an employee smoking ban at a private children's hospital on the hospital campus (site 2). Staff were surveyed at site 1 three months before implementation of the ban (n=842) and 10 months after implementation (n=912). Staff were surveyed at site 2 two months after implementation of the staff smoking ban (n=183). The surveys assessed: support for policy; belief that the policy would make/made the site healthier and safer; belief that the policy would set/set a good example for patients. In addition, focus group discussions were conducted with supervisors (n=7) and security personnel (n=4), and key informant interviews were carried out with hospital administrators (n=8) at site 1 after implementation of the ban.

## Quantitative evidence only

**Cormac 2010** [England, MHS, BAS+] evaluated the impact of a total smoking ban in a high security long-stay psychiatric hospital. Postal surveys of staff were conducted at two time points: 1 pre-implementation (n=1038), and 1 post-implementation (n=670). Relevant outcome measures were support for the ban, beliefs about the effect of the ban on patient aggression and patient management, beliefs about the effect of the ban on patient medication needs. Postal surveys of patients were conducted at two time points: 1 pre-implementation (n=175), and 1 post-implementation (n=115). Relevant outcome measures were support for ban, and beliefs about the effect of the ban on patient and physical and mental health.

**Haller 1996** [USA, MHS, BAS+] studied the effects of a complete smoking ban in a locked psychiatric unit. Staff and patients were surveyed 1 month before implementation (staff n=67; patients n=21). Staff were also surveyed 1 month after

implementation (n=53), and patients were surveyed 2-4 months after implementation (n=93). The survey measured attitudes towards the ban, and its perceived impact on patients and the ward.

Hill 2007 [England, MHS, SCSS++] investigated the attitudes of patients (n=38) and staff (n=39) on an in-patient drug and alcohol dependence treatment unit towards a proposed indoor smoking ban. The relevant attitudinal results were beliefs about the willingness of patients to accept treatment in a smokefree facility, beliefs about the difficulty of treatment in a smokefree environment, and beliefs about the success of treatment in a smokefree environment.

**Praveen 2009** [England, MHS, SCSS+] explored staff (n=308) attitudes towards an impending indoor smoking ban at three in-patient mental health units. Relevant attitudinal results were staff views about where staff and patients should be allowed to smoke, beliefs about whether staff should be allowed to smoke with patients, and beliefs about the effects of smokefree on patient mental and physical health.

**Ratschen 2009b** [UK, MHS, SCSS++] explored staff attitudes to smokefree policy in 25 inpatient mental health units of an NHS Mental Health Trust with a smokefree policy in place. A total of 459 staff completed a questionnaire survey designed to assess beliefs about the importance of addressing smoking in mental health settings, views about compliance and enforcement, and beliefs about smoking and mental health.

**Shipley 2008** [England, BHS, SCSS+] explored staff views about enforcement of smokefree policy at a general hospital with a smokefree policy in place. A total of 85 staff were recruited through convenience sampling. Staff were asked whether they would challenge patients, other staff members or visitors for smoking on the hospital sites, and the study explored the reasons given by staff who said they would not do so.

**Steiner 1991** [USA, MHS, BAS+] assessed staff and patient attitudes towards smokefree policy at a mental health day hospital. Surveys were carried out 1 week prior to a move to new smokefree premises (n=17 patients; n=15 staff), and two weeks after the move (n=15 patients; n=17 staff). The surveys assessed staff and patient support for the policy, and beliefs about the effect of the move to a smokefree facility on patient mental health.

**Voci 2010** [Canada, MHS, RCSS++] explored staff attitudes towards and experiences of implementation of an indoor and partial-outdoor smoking ban at a centre for mental health and addiction at two time points after policy implementation: 2-7 months after implementation (n=430); and 31-33 months after implementation (n=400). The surveys assessed: support for the policy; beliefs about the beneficial effects of smokefree policy on the hospital environment; views about the right to smoke/right to be protected from second hand smoke; beliefs about the effect of smokefree policy on patient mental and physical health; beliefs about the effect of smokefree policy on patient aggression and patient management; beliefs about the effects of the policy on patient medication needs; beliefs about the effect of the policy on patient retention.

Wye 2010 [Australia, MHS, SCSS++] explored staff attitudes towards an impending total smoking ban at a psychiatric inpatient hospital. A total of 183 staff were surveyed 2 weeks before the ban was due to be implemented. As well as assessing staff support for the ban, the survey assessed beliefs about the potential effects of the ban on: patient physical health; patient mental health; patient management and patient aggression; patient medication needs; staff working conditions; patient quality of life; quality of care; staff workload; rapport between patients; and hospital safety. The study also explored clinician views about perceived barriers to implementation of the policy.

# 3.1 Impact on patient mental health

# **Qualitative findings**

Studies conducted in mental health settings suggest that smoking is sometimes seen by staff as having a calming effect, providing relief from and helping patients cope with the symptoms associated with mental illness (Johnson 2010[Canada, MHS, QS++]), while the withdrawal of tobacco is seen to risk exacerbating these symptoms (Johnson 2010 [Canada, MHS, QS++]; Parle 2004 [Canada, MHS, CS-]). A recent survey of mental health units in England found mental health staff to lack knowledge about the effect of smoking and appreciation of its interaction with mental health conditions (Wareing 2012 [England, MHS, QS+]).

## **Quantitative findings**

Several studies, all of which covered mental health settings, reported on patient and staff views about the effects of smokefree on patient mental health (Cormac 2010 [England, MHS, BAS+]; Haller 1996 [USA, MHS, BAS+]; Praveen 2009 [England, MHS, SCSS+]; Ratschen 2008 [England, BHS, MHS, MMS+]; Ratschen 2009b [UK, MHS, SCSS++]; Steiner 1991 [USA, MHS, BAS+]; Voci 2010 [Canada, MHS, RCSS++]; Wye 2010 [Australia, MHS, SCSS++]).

These studies suggest that smoking is widely viewed as a coping mechanism for mental health patients, and there is a widespread belief that the removal of smoking has an adverse effect on patient mental health. In their survey of staff before implementation of smokefree policy, **Praveen et al (2009 [England, MHS, SCSS+];)** found that 79% of respondents believed patients would become more agitated or deteriorate in their mental health if they are not allowed to smoke, and only 15% of staff believed that patient mental health would improve as a result of the ban.

Ratschen et al (2009b [UK, MHS, SCSS++])reported that 65% of staff (including medical and non-medical) who participated in their survey believed that smoking was an important coping mechanism for patients. In addition, Wye et al (2010 [Australia, MHS, SCSS++]) reported that 59% of psychiatric hospital staff disagreed with the statement that 'a total smoking ban will make patients happier', and only 29% agreed that a ban would improve patient mental health.

However, attitudinal findings indicate that the adverse effects of smokefree on patient mental health may not be as great as anticipated. Cormac et al (2010 [England, MHS, BAS+]) reported that before smokefree policy was implemented in a psychiatric hospital in England, 53% of patients believed that it would have an adverse effect on patient mental health, however post-implementation only 39% believed that this had been the case. Ratschen et al's (2008 [England, BHS, MHS, MMS+]) postal survey of English NHS acute trusts and mental health units revealed that only 17% of Trust representatives from the mental health settings believed that aggravation of mental health problems had posed problems in the implementation of smokefree policy. Haller et al (1996 [USA, MHS, BAS+]) reported that staff in a locked inpatient unit were significantly less concerned about patients being 'too fragile' to cope with smoking withdrawal after the ban than they were before implementation of the ban (p<0.05).

Voci et al's (2010 [Canada, MHS, RCSS++]) surveys of staff in a Canadian mental health and addictions facility revealed that the average level of agreement with the statement that 'patients are more anxious' as a result of the implementation of smokefree was between 'neutral' and 'somewhat agree' in the first two surveys post-implementation, and between 'somewhat disagree' and 'neutral' in the third survey after policy implementation (scale: strongly disagree/somewhat disagree/neutral/somewhat agree/strongly agree). However, this change was not significant (p>0.05).

**Steiner et al (1991 [USA, MHS, BAS+])** reported that only a third of staff (33%) at a psychiatric day hospital believed that the move to a smokefree facility had a negative emotional impact on patients, with the majority of staff (59%) surprised by the positive response of patients. Similarly, 75% of patients were surprised at how smooth the transition had been, although 69% of patients also believed the move had resulted in a negative emotional impact on some of their fellow patients (e.g. nervousness).

**Key:** MHS = mental health setting; BHS = broader healthcare setting; QS = qualitative study; CS = case study; SCSS = single cross-sectional study; RCSS = repeat cross-sectional study; BAS = before and after study; MMS = mixed methods study.

# **Impact on patient mental health**

#### **Evidence statement:**

3.1 Barrier: belief that smokefree policy would adversely affect psychiatric patients' mental health. Two studies (one UK, one non-UK) found that staff expected smokefree policy to have a negative impact on patient mental health (Praveen 2009 [England, MHS, SCSS+]; Wye 2010 [Australia, MHS, SCSS++]) while two other Canadian studies found that withdrawal of tobacco was believed to risk exacerbating the symptoms of mental illness (Johnson 2010 [Canada, MHS, QS++]; Parle 2004 [Canada, MHS, CS-]). Four studies (one UK, three non-UK) found that beliefs about these adverse effects had diminished following implementation of the policy or that the effects were not believed to be as significant as had been anticipated (Cormac 2010 [England, MHS, BAS+]; Haller 1996 [USA, MHS, BAS+]; Voci 2010 [Canada, MHS, RCSS++]; Steiner 1991 [USA, MHS, BAS+]).

Of the eight studies reported only two were conducted in the UK (**Praveen 2009 [England, MHS, SCSS+]**; **Cormac 2010 [England, MHS, BAS+]**) and one was judged to have similar applicability to the UK (**Wye 2010 [Australia, MHS, SCSS++]**).

# 3.2 Impact on patient physical health

## **Qualitative findings**

No qualitative evidence was identified relating to this theme

# **Quantitative findings**

Three studies, all from mental health settings, reported on beliefs about the effects of smokefree on patient physical health (Cormac 2010 [England, MHS, BAS+]; Praveen 2009 [England, MHS, SCSS+]; Wye 2010 [Australia, MHS, SCSS++]).

Praveen et al (2009 [England, MHS, SCSS+];) reported that 64% of staff believed that patient physical health would benefit as a result of implementation of a ban on smoking, and Wye et al (2010 [Australia, MHS, SCSS++]) reported that 65% of staff agreed that a total smoking ban would improve patient physical health. These studies suggest that staff acknowledge the physical health benefits of smokefree environments. However, Cormac et al (2010 [England, MHS, BAS+]) reported that a quarter of patients (27%) surveyed in an English psychiatric hospital believed that smokefree policy would adversely affect patient physical health. This remained unchanged after implementation of the policy (25%).

**Key:** MHS = mental health setting; BHS = broader healthcare setting; QS = qualitative study; CS = case study; SCSS = single cross-sectional study; RCSS = repeat cross-sectional study; BAS = before and after study; MMS = mixed methods study.

# Impact on patient physical health

#### **Evidence statement:**

3.2 Inconclusive: belief that smokefree policy would be beneficial to psychiatric patients' physical health. Two studies (one UK, one non-UK) found that mental health staff believed smokefree policy would benefit patients physical health (Praveen 2009 [England, MHS, SCSS+]; Wye 2010 [Australia, MHS, SCSS++]), while one UK study reported that psychiatric patients believed it would adversely affect patient physical health, a belief that remained unchanged after implementation (Cormac 2010 [England, MHS, BAS+]).

Of the three studies reported two were conducted in the UK (**Praveen 2009 [England, MHS, SCSS+]**; **Cormac 2010 [England, MHS, BAS+]**) and one was conducted in a country judged to be applicable to the UK (**Wye 2010 [Australia, MHS, SCSS++]**).

# 3.3 Stimulating patient abuse and aggression

## **Qualitative findings**

There was a fear amongst staff, particularly in the mental health settings, that enforcing smokefree policy could be a potential source of conflict, where informing clients that they cannot smoke could cause aggression and an increased risk of assault and injury (Arack 2009 [England, BHS, SCSS-]; Ratschen 2008 [England, BHS, MHS, MMS+]; McNeill 2007 [Scotland, MHS, QS+]; Campion 2008 [Australia, MHS, QS+]), and create tension and stress in the workplace (Campion 2008 [Australia, MHS, QS+]; Karan 1993 [USA, MHS, CS-]). These views were echoed by mental health patient groups (HUG 2007 [Scotland, MHS, QS-]).

Staff report opting not to enforce smokefree policy for fear of escalating potentially difficult situations (Ratschen 2009a [England, MHS, QS++]). Staff who had experience of similar bans in other settings helped to allay some of the fears by suggesting that such fears were not necessarily justified (McNeill 2007 [Scotland, MHS, QS+]). In some cases these fears had not be borne out following the introduction of a smokefree policy (Wheeler 2007 [USA, BHS, MMS-]; Ratschen 2008 [England, BHS, MHS, MMS+]; McNeill 2007 [Scotland, MHS, QS+]; Cooke 1991 [Canada, MHS, CS-]; Parle 2004 [Canada, MHS, CS-]). However, in others an increase in incidents related to the introduction of the smokefree policy were reported (Mental Health Foundation 2009 [England, MHS, SCSS+]; Ratschen 2009a [England, MHS, QS++]), although these could be restricted to lower level effects such as verbal abuse (Pritchard 2008 [England, MHS, QS++]). In some cases the effect was less clear or unproven (Campion 2008 [Australia, MHS, QS+]). The apparent absence of robust systems for monitoring such incidents could limit ability to assess for these effects (Campion 2008 [Australia, MHS, QS+]; Parle 2004 [Canada, MHS, CS-]; Pritchard 2008 [England, MHS, QS++]).

## **Quantitative findings**

Four studies reported on staff beliefs about the effects of smokefree policy on patient aggression and patient management issues, three in a mental health setting (Cormac 2010 [England, MHS, BAS+]; Voci 2010 [Canada, MHS, RCSS++]; Wye 2010 [Australia, MHS, SCSS++]) and one in a general

hospital (**Shipley 2008 [England, BHS, SCSS+]**). No studies were identified that reported on patient beliefs about the same issue.

The quantitative studies included in the review suggest that there is a belief that implementation of smokefree policies in mental health settings will result in patient aggression and difficulties in patient management. Wye et al (2010 [Australia, MHS, SCSS++]) reported that 60% of psychiatric hospital staff surveyed before implementation of a total smoking ban disagreed that the ban would decrease patient aggression, and 31% were uncertain. In addition, 89% of clinicians believed that fear of patient aggression was a barrier to successful implementation of a smoking ban.

One quantitative study in England compared beliefs about the effects of smokefree on patient aggression in the mental health setting before and after implementation (**Cormac 2010 [England, MHS, BAS+]**). Before implementation of the smokefree policy, 55% of staff believed that patients would be more aggressive, compared to only 15% of staff who believed that patients had been more aggressive after implementation of the ban.

Voci et al (2010 [Canada, MHS, RCSS++]) conducted a series of three staff surveys after the implementation of an indoor smoking ban in a Canadian mental health and addictions facility. The surveys revealed that the average level of agreement across all surveys with all of the following statements was between 'somewhat disagree' and 'neutral' (scale: strongly disagree/somewhat disagree/neutral/somewhat agree/strongly agree): there is an increased number of physical assaults/aggression; there is an increased number of seclusions; there is an increased number of physical restraints. The average level of agreement with the statement 'there is an increased number of verbal assaults/aggression' increased across the surveys, with agreement between 'somewhat disagree' and 'neutral', in the initial surveys rising to between 'neutral' and 'somewhat agree' in the later survey.

**Shipley et al (2008 [England, BHS, SCSS+])** found that, of staff who had not challenged patients, staff or visitors for smoking on the district general hospital site and who were not prepared to do so, the most commonly cited reason was fear of aggression.

**Key:** MHS = mental health setting; BHS = broader healthcare setting; QS = qualitative study; CS = case study; SCSS = single cross-sectional study; RCSS = repeat cross-sectional study; BAS = before and after study; MMS = mixed methods study.

#### Stimulating patient abuse and aggression

#### **Evidence statements:**

- 3.3 Barrier: belief that enforcement of smokefree policy would result in abuse and aggression. Seven studies (five UK, two non-UK), four conducted in mental health settings and three in broader secondary care settings, reported concerns that enforcing smokefree policy is a potential source of conflict, and could result in abuse and increased risk of assault (Arack 2009 [England, BHS, SCSS-]; Ratschen 2008 [England, BHS, MHS, MMS+]; McNeill 2007 [Scotland, MHS, QS+]; Campion 2008 [Australia, MHS, QS+]; HUG 2007 [Scotland, MHS, QS-]; Wye 2010 [Australia, MHS, SCSS++]; Shipley 2008 [England, BHS, SCSS+]). Two UK studies, one conducted in a mental health setting and the other in a broader secondary care setting, reported cases where staff specifically reported not enforcing the policy for fear of conflict (Ratschen 2009a [England, MHS, QS++]; Shipley 2008 [England, BHS, SCSS+]).
- 3.4 Barrier: cases of abuse and aggression can be a feature of implementation but often not at

the frequency or severity anticipated. Five qualitative studies (two UK, three non-UK), four conducted in a mental health setting and one in a broader secondary care setting, reported that fear of abuse and aggression were not realised following the introduction of a smokefree policy (Wheeler 2007 [USA, BHS, MMS-]; Ratschen 2008 [England, BHS, MHS, MMS+]; McNeill 2007 [Scotland, MHS, QS+]; Cooke 1991 [Canada, MHS, CS-]; Parle 2004 [Canada, MHS, CS-]). Three UK studies conducted in mental health settings reported an increase in incidents related to the introduction of the smokefree policy (Mental Health Foundation 2009 [England, MHS, SCSS+]; Ratschen 2009a [England, MHS, QS++]; Pritchard 2008 [England, MHS, QS++]]. However, one of these studies indicated that these changes were restricted to lower level effects such as verbal abuse (Pritchard 2008 [England, MHS, QS++]). Similarly, of the two quantitative studies that assessed changes over time for this issue, both of which were conducted in mental health settings, one UK study reported significantly lower numbers of staff expressing concerns after implementation compared to before implementation of the policy (Cormac 2010 [England, MHS, BAS+]). The other quantitative study (non-UK) found that while there was agreement that verbal assaults and aggression had increased after implementation there was general disagreement that other more serious incidents such as physical assaults had increased (Voci 2010 [Canada, MHS, **RCSS++]**).

Of the 15 studies reported the majority, nine, were conducted within the UK (Arack 2009 [England, BHS, SCSS-]; Ratschen 2008 [England, BHS, MHS, MMS+]; McNeill 2007 [Scotland, MHS, QS+]; HUG 2007 [Scotland, MHS, QS-]; Shipley 2008 [England, BHS, SCSS+]; Mental Health Foundation 2009 [England, MHS, SCSS+]; Ratschen 2009a [England, MHS, QS++]; Pritchard 2008 [England, MHS, QS++]; Cormac 2010 [England, MHS, BAS+]) and two studies were conducted in a country judged to be of similar applicability to the UK (Campion 2008 [Australia, MHS, QS+]; Wye 2010 [Australia, MHS, SCSS++]).

# 3.4 Impact on the patient-carer relationship and therapeutic environment

# **Qualitative findings**

In mental health settings smoking is traditionally seen as a shared activity, where smoking with clients can function as a therapeutic tool, acting as a conduit for relationship building and an opportunity for information sharing (McNeill 2007 [Scotland, MHS, QS+]; Johnson 2010 [Canada, MHS, QS++]). In some cases cigarettes have been used by staff to help patients relax and as a bargaining mechanism to help alleviate agitation and distress and to diffuse difficult situations (Patterson 2008 [Canada, BHS, QS++]; McNeill 2007 [Scotland, MHS, QS+]; Campion 2008 [Australia, MHS, QS+]; Johnson 2010 [Canada, MHS, QS++]), and in one case the threat of withdrawal of cigarettes is reported as being used as an incentive to good behaviour (Wareing 2012 [England, MHS, QS+]).

Viewed within this context the introduction of smokefree policies in mental health settings and requirement by healthcare staff to enforce the policy is seen to have a detrimental effect on the therapeutic environment, for example, creating agitation and an unhealthy fixation on outside smoking areas and break times (Ratschen 2009a [England, MHS, QS++]; Wareing 2012 [England, MHS, QS+]; Kotz 1993 [USA, MHS, CS-]) and causing patients to become less socially interactive as they retreat to private spaces such as bathrooms to smoke (Kotz 1993 [USA, MHS, CS-]). Similarly, introduction of smokefree polices and the onus placed on healthcare staff to police these polices have also been seen to conflict with attempts to build trusting therapeutic relationships (McNeill 2007 [Scotland, MHS, QS+]; Campion 2008 [Australia, MHS, QS+]; Karan 1993 [USA, MHS, CS-];

Kotz 1993 [USA, MHS, CS-]; Mental Health Foundation 2009 [England, MHS, SCSS+]; Pritchard 2008 [England, MHS, QS++]; Ratschen 2009a [England, MHS, QS++]). In some cases these concerns have discouraged healthcare staff from enforcing the rules in order to maintain a good therapeutic relationship (Mental Health Foundation 2009 [England, MHS, SCSS+]) and in one case were instrumental in the decision to discontinue a policy which proved unenforceable (Kotz 1993 [USA, MHS, CS-]).

There are fewer reported positive effects on the patient-carer relationships and therapeutic environment. However, one study reported that escorting patients to outside areas as part of the enforcement regime can provide new opportunities to interact with patients (**Pritchard 2008** [England, MHS, QS++]) while another reported that new recreational spaces created from former smoking rooms can have a positive impact on patient behaviour and sense of well-being (Ratschen 2008 [England, BHS, MHS, MMS+]).

# **Quantitative findings**

Two quantitative studies considered staff beliefs around smoking with patients and the staff-patient relationship. The findings from these appear to support those to emerge from the qualitative studies.

Ratschen et al (2008 [England, BHS, MHS, MMS+]) in their study of NHS acute and mental health Trusts found that 36% of staff from acute and mental health Trusts from across England believed that adverse effects of smokefree policy on clinician-patient relationships had posed difficulties in implementation.

In addition, **Praveen et al (2009 [England, MHS, SCSS+])** reported that staff who smoke were more likely to believe that that there are benefits to staff smoking with service users when compared with staff who were non-smokers (65% versus 30% respectively) and that staff should be allowed to smoke with service users when compared with staff who were non-smokers (42% versus 24%,, respectively). However, the authors did not report whether this finding was significant. These findings appear to suggest that staff who smoke are more likely to recognise benefits to the therapeutic relationship of smoking with patients.

**Key:** MHS = mental health setting; BHS = broader healthcare setting; QS = qualitative study; CS = case study; SCSS = single cross-sectional study; RCSS = repeat cross-sectional study; BAS = before and after study; MMS = mixed methods study.

## Impact on the patient-carer relationship and the therapeutic environment

#### **Evidence statements:**

3.5 Barrier: belief that smokefree policies were damaging to the patient-carer relationship and the therapeutic environment. Eight studies (five UK, three non-UK), seven of which were conducted in mental health settings and one in a broader secondary care setting, reported a belief amongst healthcare staff that policing and enforcing smokefree policy was detrimental to establishing therapeutic relationships with patients (McNeill 2007 [Scotland, MHS, QS+]; Campion 2008 [Australia, MHS, QS+]; Karan 1993 [USA, MHS, CS-]; Kotz 1993 [USA, MHS, CS-]; Mental Health Foundation 2009 [England, MHS, SCSS+]; Pritchard 2008 [England, MHS, QS++]; Ratschen 2008 [England, BHS, MHS, MMS+]). One UK study conducted in a mental health setting found that staff who smoked were more likely to believe that there were therapeutic benefits to staff smoking with patients than staff who were non-smokers (Praveen 2009 [England, MHS, SCSS+]). Three studies (two UK, one non-UK), all conducted in mental health settings, found that smokefree

policies could be detrimental to establishing a positive therapeutic environment (Ratschen 2009a [England, MHS, QS++]; Wareing 2012 [England, MHS, QS+]; Kotz 1993 [USA, MHS, CS-]).

3.6 Facilitator: belief that smokefree policies can make positive contributions to the patient-carer relationships and therapeutic environment. One UK mental health study reported that escorting patients to outside areas to smoke can provide new opportunities to interact with patients [Pritchard 2008 [England, MHS, QS++]], while another UK study conducted in broader secondary care settings reported that new recreational spaces created from former smoking rooms can have a positive impact on patient behaviour and sense of well-being (Ratschen 2008 [England, BHS, MHS, MMS+]).

Of the 10 studies reported the majority, seven, were conducted within the UK (McNeill 2007 [Scotland, MHS, QS+]; Mental Health Foundation 2009 [England, MHS, SCSS+]; Pritchard 2008 [England, MHS, QS++]; Ratschen 2008 [England, MHS, QS++]; Ratschen 2008 [England, BHS, MHS, MMS+]; Praveen 2009 [England, MHS, SCSS+]; Wareing 2012 [England, MHS, QS+]) and one study was conducted in a country judged to be of similar applicability to the UK (Campion 2008 [Australia, MHS, QS+]).

# 3.5 Issues emerging from changing break patterns to accommodate smoking

# **Qualitative findings**

Implementation of smokefree policy is reported to result in staff taking longer breaks in order to leave the grounds to smoke (Arack 2009 [England, BHS, SCSS-]) or taking extra breaks outside of official break times (Ratschen 2008 [England, BHS, MHS, MMS+]; Wareing 2012 [England, MHS, QS+]). Longer and more frequent smoking breaks can be a source of tension between smoking and non-smoking staff (Arack 2009 [England, BHS, SCSS-]; Wareing 2012 [England, MHS, QS+]). Other studies suggest non-smoking staff welcome plans for going completely smokefree because staff who smoke no longer require extra smoking breaks, resulting in greater equity in break patterns (Schultz 2011 [Canada, BHS, QS++]; Sheffer 2009 [USA, BHS, BAS+]).

Implementation of smokefree policies is reported to place extra demands on staff time and resources, to organise patient smoking breaks (Wareing 2012 [England, MHS, QS+]), to assist patients who require to leave the ward to smoke, particularly patients with mobility limitations and to find patients for treatment who leave wards unassisted (Schultz 2011 [Canada, BHS, QS++]). Polices are also reported to adversely affect healthcare delivery, with patients who leave wards to smoke unassisted sometimes not being available for treatment when required (Schultz 2011 [Canada, BHS, QS++]) and the introduction of regular smoking breaks disrupting therapeutic activities (Wareing 2012 [England, MHS, QS+]).

# **Quantitative findings**

No quantitative evidence was identified relating to this theme

**Key:** MHS = mental health setting; BHS = broader healthcare setting; QS = qualitative study; CS = case study; SCSS = single cross-sectional study; RCSS = repeat cross-sectional study; BAS = before and after study; MMS = mixed methods study.

Issues emerging from changing break patterns to accommodate smoking

#### **Evidence statements:**

- 3.7 Inconclusive: belief that smokefree policy leads to longer staff breaks and tension between smoking and non-smoking staff. Three UK studies, one conducted in a mental health setting and two in broader secondary care settings, suggest that smokefree policy leads to staff who are smokers taking more break time (Arack 2009 [England, BHS, SCSS-]; Ratschen 2008 [England, BHS, MHS, MMS+]; Wareing 2012 [England, MHS, QS+]). Two of these studies also report that these changes can lead to tension between smoking and non-smoking staff (Arack 2009 [England, BHS, SCSS-]; Wareing 2012 [England, MHS, QS+]). Two non-UK studies studies, both conducted in broad secondary care settings, report that smokefree policy may lead to greater equity in break patterns (Schultz 2011 [Canada, BHS, QS++]; Sheffer 2009 [USA, BHS, BAS+]).
- 3.8 Barrier: belief that changing break patterns places extra demands on staff resources and disrupts healthcare delivery. Two studies (one UK, one non-UK), one conducted in a mental health setting and the other in a broader secondary care setting, report that the need to supervise patients smoking, places extra demands on staff time and resources and disrupts patient attendance for treatment and participation in therapeutic activity (Schultz 2011 [Canada, BHS, QS++]; Wareing 2012 [England, MHS, QS+]).

Three of the five studies reported were conducted within the UK (Arack 2009 [England, BHS, SCSS-]; Ratschen 2008 [England, BHS, MMS+]; Wareing 2012 [England, MHS, QS+]).

# 3.6 Impact on medication requirements

# **Qualitative findings**

Two UK studies conducted in mental health settings identified a lack of understanding by nonmedical, healthcare staff about the interaction between stopping smoking and medication requirements, particularly dosage of antipsychotic medications which led to calls for better information for staff and improved monitoring and training (McNeill 2007 [Scotland, MHS, QS+]; Ratschen 2009a [England, MHS, QS++]). Reported inabilities of staff to distinguish between the symptoms of nicotine withdrawal and mental illness (Ratschen 2009a [England, MHS, QS++]) appears to add extra weight to such calls. One study conducted in a Canadian psychiatric unit reported that in practice the smokefree policy had not resulted in any increase in use of medication (Cooke 1991 [Canada, MHS, CS-]).

## **Quantitative findings**

A number of studies examined beliefs about the impact of smokefree policy and use of medication. Two studies identified a concern among staff that implementation of smokefree policy would result in an increase in the amount of medication required by patients in mental health settings (Cormac 2010 [England, MHS, BAS+]; Haller 1996 [USA, MHS, BAS+]) while one study conducted in an Australian psychiatric hospital before implementation of smokefree policy, reported that 56% of clinical staff disagreed that a smoking ban would reduce medication use Wye et al (2010 [Australia, MHS, SCSS++]).

Two of the studies suggest that these concerns may be exaggerated. **Cormac et al (2010 [England, MHS, BAS+])** reported that before implementation of smokefree, 46% of psychiatric hospital staff believed patients would need more medication as a result of the policy, compared with only 13% of staff surveyed after policy implementation who believed this had been the case (the authors did not report whether this finding was significant). **Haller et al (1996 [USA, MHS, BAS +])** reported that

compared with pre-implementation attitudes, psychiatric staff were significantly less concerned about patients requiring more medication after implementation of smokefree policy (p<0.05). The same study also found that patients felt significantly less strongly than they did before the ban that extra doses of psychiatric medications would be required, and that total medication doses would need to be increased (p<0.05).

In addition, **Voci et al's (2010 [Canada, MHS, RCSS++])** surveys of staff in a Canadian mental health and addictions facility conducted after implementation of a smokefree policy revealed that the average level of agreement with the statement that 'there is an increased use of PRN medications (excluding NRT)' was between 'neutral' and 'somewhat agree' (scale: strongly disagree/somewhat disagree/neutral/somewhat agree/strongly agree).

Finally, a recent survey of acute and mental health NHS trusts in England examined the impact of smokefree policy on use of antipsychotic medication **Ratschen et al (2008 [England, BHS, MHS, MMS +])**. It found that 34% of Trust representatives believed that problems related to assessing dosage of antipsychotic medication in the context of changed smoking behaviour posed difficulties for the implementation of smokefree polices.

**Key:** MHS = mental health setting; BHS = broader healthcare setting; QS = qualitative study; CS = case study; SCSS = single cross-sectional study; RCSS = repeat cross-sectional study; BAS = before and after study; MMS = mixed methods study.

## Impact on medication requirements

#### **Evidence statements:**

- 3.9 Barrier: lack of understanding about the interaction between stopping smoking and antipsychotic medication. Three UK studies, two conducted in mental health settings and one in broader secondary care settings, reported a lack of understanding by staff about the interaction between stopping smoking and dose requirements for antipsychotic medications (McNeill 2007 [Scotland, MHS, QS+]; Ratschen 2009a [England, MHS, QS++]; Ratschen 2008 [England, BHS, MHS, MMS+]).
- 3.10 Barrier: belief that smokefree policy has an adverse impact on the amount of medication required by patients. Two studies (one UK, one non-UK), both conducted in mental health settings, reported that implementation of smokefree policy would result in an increase in the amount of medication required by mental health patients (Cormac 2010 [England, MHS, BAS+]; Haller 1996 [USA, MHS, BAS+]), while another study (non-UK), also conducted in a mental health setting, reported general disagreement that smokefree policy would reduce medication use (Wye 2010 [Australia, MHS, SCSS++]). However, of the two studies (one UK, one non-UK) that conducted post-implementation follow-up surveys, both found that increases in medication use were believed to be significantly less than had been anticipated (Cormac 2010 [England, MHS, BAS+]; Haller 1996 [USA, MHS, BAS+]). One further study (non-UK) conducted in a mental health setting found a marginal level of agreement that use of medication had increased following implementation of smokefree policy (Voci 2010 [Canada, MHS, RCSS++]), while another qualitative study (non-UK) conducted in a mental health setting reported that use of medication had not increased post-implementation (Cooke 1991 [Canada, MHS, CS-]).

Four of the eight studies reported were conducted in the UK (McNeill 2007 [Scotland, MHS, QS+]; Ratschen 2009a [England, MHS, QS++]; Ratschen 2008 [England, BHS, MHS, MMS+]; Cormac 2010

[England, MHS, BAS+]) and one study was conducted in a country judged to be of similar applicability to the UK (Wye 2010 [Australia, MHS, SCSS++]).

# 3.7 Impact on patient recruitment and retention

# **Qualitative findings**

A number of studies have examined the impact of smokefree policy on patient recruitment and retention. Mental health staff expressed concern that implementation of smokefree policy can discourage clients who smoke from attending for outpatient appointments (Campion 2008 [Australia, MHS, QS+]), a view also echoed by some patients (HUG 2007 [Scotland, MHS, QS-]). However, experience indicates that any fall-off in attendance is relatively minor and short lived (HUG 2007 [Scotland, MHS, QS-]).

Staff and patients voice similar concerns for inpatient and residential mental health services, with smokefree policies resulting in patients refusing admission and discharging against medical advice (HUG 2007 [Scotland, MHS, QS-]; Parle 2004 [Canada, MHS, CS-]). Anecdotal observations by staff would in some cases appear to confirm such assertions (McNeill 2007 [Scotland, MHS, QS+]; Karan 1993 [USA, MHS, CS-]; Kotz 1993 [USA, MHS, CS-]) However, examination of patient records fails to support these effects (Karan 1993 [USA, MHS, CS-]; Kotz 1993 [USA, MHS, CS-]; Parle 2004 [Canada, MHS, CS-]), which in one case showed an increase in admissions post-implementation (Kotz 1993 [USA, MHS, CS-]). It is suggested that these contradictory data may be explained by strong observer bias and that harm associated with patient admission and retention effects are largely illusory (Kotz 1993 [USA, MHS, CS-]).

There are fewer reported instances of patient recruitment and retention concerns in broader secondary care settings. The evidence that does exist appears to follow a similar pattern to that in mental health services. In one US study conducted on two hospital campuses, prior to implementation of a smokefree policy administrative staff expressed concerns that it might deter patients from attending for treatment (Wheeler 2007 [USA, BHS, MMS-]). However, post implementation no negative consequences were reported, with unanimous agreement that the policy was 'a good thing'. The same study also recorded concerns that the smokefree policy could damage employee relations and increase staff turnover. However, again no negative consequences were reported (Wheeler 2007 [USA, BHS, MMS-]). A second US study, this time relating to the retention of staff employed on a residential drugs rehabilitation programme, reported that the programme lost no staff and no clients as a result of the smokefree policy change (Jessup 2007 [USA, MHS, QS++]).

## **Quantitative findings**

Three studies, all of which were conducted in mental health settings, reported on beliefs about the effects of smokefree on patient recruitment and retention (Haller 1996 [USA, MHS, BAS+]; Hill 2007 [England, MHS, SCSS++]; Voci 2010 [Canada, MHS, RCSS++]).

The studies suggest that mental health staff believe that implementation of smokefree policy can result in problems with patient recruitment and retention of patients in treatment. In the only UK study of the three, Hill et al (2007 [England, MHS, SCSS ++]), reported that in their survey conducted in specialist substance abuse treatment wards before implementation of indoor smokefree policy, 63% of staff believed that patients would be unlikely to accept treatment if there was a no smoking policy. In the same study, 73% of smoking patients said they would be unlikely to accept treatment if there was a no-smoking policy. However, another study suggests that the effect of smokefree policy

on patient recruitment may not be as serious as some staff and patients fear (Haller 1996 [USA, MHS, BAS+]). Haller et al (1996 [USA, MHS, BAS+]) reported that after implementation of smokefree policy, staff of an inpatient psychiatric unit were significantly less concerned about patients leaving the unit against medical advice and patient elopement than they were before implementation of the ban (p<0.05).

Voci et al's (2010 [Canada, MHS, RCSS++]) [Canada, MHS, RCSS++] series of staff surveys conducted in a Canadian mental health and addictions facility after the implementation of an indoor smoking ban revealed that the average level of agreement with the statements that 'there is an increased number of elopements' and 'there is an increase in discharges against medical advice' as a result of the implementation of smokefree were both between 'somewhat disagree' and 'neutral' (scale: strongly disagree/somewhat disagree/neutral/somewhat agree/strongly agree).

**Key:** MHS = mental health setting; BHS = broader healthcare setting; QS = qualitative study; CS = case study; SCSS = single cross-sectional study; RCSS = repeat cross-sectional study; BAS = before and after study; MMS = mixed methods study.

## Impact on patient recruitment and retention

## **Evidence statements:**

- **3.11** Barrier: belief that smokefree policy discourages patients from attending for outpatient appointments. Two studies (one UK, one non-UK) conducted in mental health settings reported concerns by mental health staff and patients that implementing smokefree policy would discourage patients who smoke from attending for outpatient appointments (Campion 2008 [Australia, MHS, QS+]; HUG 2007 [Scotland, MHS, QS-]). However, patient experiences reported by one of these studies (UK) indicates that any fall-off in attendance to be short-term (HUG 2007 [Scotland, MHS, QS-]).
- 3.12 Barrier: belief that smokefree policy results in patients refusing admission and discharging against medical advice. Eight studies (three UK, five non-UK), seven of which were conducted in mental health settings and one in a broader secondary care setting, reported staff and patient concerns that the implementation of smokefree policy would result in patients refusing admission and treatment, and discharging against medical advice (HUG 2007 [Scotland, MHS, QS-]; Parle 2004 [Canada, MHS, CS-]; McNeill 2007 [Scotland, MHS, QS+]; Karan 1993 [USA, MHS, CS-]; Kotz 1993 [USA, MHS, CS-]; Wheeler 2007 [USA, BHS, MMS-]; Haller 1996 [USA, MHS, BAS+]; Hill 2007 [England, MHS, SCSS++]). However, in three cases (all non-UK), all relating to mental health settings, examination of patient records failed to indicate any negative impact (Karan 1993 [USA, MHS, CS-]; Kotz 1993 [USA, MHS, CS-]; Parle 2004 [Canada, MHS, CS-]). In three of these cases (one UK, two non-UK), again all relating to mental health settings, staff observations post-implementation were consistent with prior concerns that smokefree policy would have a negative impact on patient retention (McNeill 2007 [Scotland, MHS, QS+]; Karan 1993 [USA, MHS, CS-]; Kotz 1993 [USA, MHS, CS-]), while in two other cases (both non-UK), one conducted in a mental health setting and the other a broader secondary care setting, concerns about negative impact on patient retention were significantly reduced or no longer existed (Haller 1996 [USA, MHS, BAS+]; Wheeler 2007 [USA, BHS, MMS-]). One other mental health study (non-UK) found a marginal level of disagreement with statements that elopements' and discharges against medical advice had increased as a result of the smokefree policy (Voci 2010 [Canada, MHS, RCSS++]).

Of the 10 studies reported only three were conducted in the UK (HUG 2007 [Scotland, MHS, QS-];

McNeill 2007 [Scotland, MHS, QS+]; Hill 2007 [England, MHS, SCSS++]) and one was conducted in a country judged to be of similar applicability to the UK (Campion 2008 [Australia, MHS, QS+]).

## 3.8 Increased fire hazard risk

# **Qualitative findings**

In mental health settings there was a widespread belief that clandestine smoking in unsupervised areas such a patient bedrooms and bathrooms constitutes an enhanced fire hazard risk (Ratschen 2008 [England, BHS, MHS, MMS+]; HUG 2007 [Scotland, MHS, QS-]; Karan 1993 [USA, MHS, CS-]; Kotz 1993 [USA, MHS, CS-]; Mental Health Foundation 2009 [England, MHS, SCSS+]; Parle 2004 [Canada, MHS, CS-]; Pritchard 2008 [England, MHS, QS++]; Ratschen 2009a [England, MHS, QS++]) with some patients reported to be adopting high risk practices such as smoking under bed sheets (Pritchard 2008 [England, MHS, QS++]). These concerns were substantiated by reports of: patient injuries, including one case involving serious burns; burns found on carpets and furniture; and patients extinguishing cigarettes in a dangerous manner in an attempt to evade detection (Kotz 1993 [USA, MHS, CS-]; Mental Health Foundation 2009 [England, MHS, SCSS+]). No serious fires resulting from clandestine smoking were identified in the studies. Concerns about fire risk have been addressed by banning the bringing of flame-producing products onto premises (Mental Health Foundation 2009 [England, MHS, SCSS+]) and through on-going staff training to support enforcement (Pritchard 2008 [England, MHS, QS++]). None of the studies conducted in broader secondary care settings identified fire-related hazards as an issue of concern following implementation of smokefree policy.

## **Quantitative findings**

No quantitative evidence was identified relating to this theme.

**Key:** MHS = mental health setting; BHS = broader healthcare setting; QS = qualitative study; CS = case study; SCSS = single cross-sectional study; RCSS = repeat cross-sectional study; BAS = before and after study; MMS = mixed methods study.

## **Increased fire hazard risk**

#### **Evidence statement:**

3.13 Barrier: belief that clandestine smoking constitutes an enhanced fire hazard risk. Eight studies (five UK, three non-UK), seven conducted in mental health settings and one conducted in broader secondary care settings, found that clandestine smoking in unsupervised, private spaces constituted an enhanced fire hazard risk (HUG 2007 [Scotland, MHS, QS-]; Karan 1993 [USA, MHS, CS-]; Kotz 1993 [USA, MHS, CS-]; Mental Health Foundation 2009 [England, MHS, SCSS+]; Parle 2004 [Canada, MHS, CS-]; Pritchard 2008 [England, MHS, QS++]; Ratschen 2009a [England, MHS, QS++]; Ratschen 2008 [England, BHS, MMS+]). Three of these studies (two UK, one non-UK), all related to mental health settings, substantiated these risks with reports of patient injuries, burns found on carpets and furniture, and patients extinguishing cigarettes in a dangerous manner in an attempt to evade detection (Kotz 1993 [USA, MHS, CS-]; Mental Health Foundation 2009 [England, MHS, SCSS+]; Pritchard 2008 [England, MHS, QS++]). None of the studies reported fires resulting from clandestine smoking.

Of the eight studies reported the majority, five, were conducted within the UK (HUG 2007 [Scotland, MHS, QS-]; Mental Health Foundation 2009 [England, MHS, SCSS+]; Pritchard 2008

[England, MHS, QS++]; Ratschen 2009a [England, MHS, QS++]; Ratschen 2008 [England, BHS, MHS, MMS+]).

# 3.9 Security and safety concerns

## **Qualitative findings**

Staff in both mental health and wider secondary care settings expressed concerns for patients leaving premises to smoke unsupervised, particularly at night and with patients who are frail and have limited mobility, leaving them vulnerable to attack, exposed to low temperatures and at risk of falls and injury (Fitzpatrick 2009 [Ireland, BHS, MMS+]; Schultz 2011 [Canada, BHS, QS++]; Wheeler 2007 [USA, BHS, MMS-]; Campion 2008 [Australia, MHS, QS+]; Pritchard 2008 [England, MHS, QS++]). Similar safety concerns were also raised by night shift staff who were required to smoke outside unprotected (Arack 2009 [England, BHS, SCSS-]).

Poor supervision of patient smoking could create additional safety and security concerns with emergency escape doors being found open (McNeill 2007 [Scotland, MHS, QS+]) and patients being at risk by being unavailable for treatment (Ratschen 2008 [England, BHS, MHS, MMS+]). In some cases such concerns were echoed by patients who felt unsafe and worried about getting suddenly sick while smoking off-site (Schultz 2011 [Canada, BHS, QS++]; Ratschen 2010 [England, MHS, QS++]), leading some patients to choose to smoke in entrance areas and with other patients or visitors (Schultz 2011 [Canada, BHS, QS++]) and to calls for the provision of designated smoking areas on hospital grounds (Ratschen 2008 [England, BHS, MHS, MMS+]; HUG 2007 [Scotland, MHS, QS-]; Ratschen 2010 [England, MHS, QS++]). One study also reported health and safety concerns brought about by changes in break patterns and staff availability (Ratschen 2008 [England, BHS, MHS, MMS+]).

One Canadian study (**Schultz 2011 [Canada, BHS, QS++]**) raised additional safety concerns about possible equipment failures with patients smoking outdoors, including malfunction of electronic pumps and freezing of intravenous lines due to low temperatures. The same study also raised safety concerns about the reuse of discarded cigarette butts acting as a vector for the spread of disease. Such effects were seen to project contradictory health messages, raised liability issues and led to calls for more effective tobacco dependence treatment.

# **Quantitative findings**

Findings from one study indicate safety concerns among staff surrounding the implementation of smokefree policy. Wye et al's (2010 [Australia, MHS, SCSS++]) survey of staff in an Australian psychiatric unit before implementation of a total smoking ban revealed that only 26% agreed that the ban would make the unit safer, while 37% disagreed, and 36% of participants were unsure.

A postal survey of English NHS acute and mental health Trusts revealed that of respondents who agreed that psychiatric settings encountered specific problems with regard to smokefree policy implementation, 70% agreed that safety issues were a concern (**Ratschen 2008 [England, BHS, MHS, MMS+]**).

**Key:** MHS = mental health setting; BHS = broader healthcare setting; QS = qualitative study; CS = case study; SCSS = single cross-sectional study; RCSS = repeat cross-sectional study; BAS = before and after study; MMS = mixed methods study.

# **Security and safety concerns**

## **Evidence statement:**

3.14 Barrier: belief that smokefree policy creates additional challenges for patient safety and security. Eight studies (three UK, five non-UK), four conducted in mental health settings and four in broader secondary care settings, reported staff concerns for patient security and safety relating to patients leaving premises to smoke unsupervised (Fitzpatrick 2009 [Ireland, BHS, MMS+]; Schultz 2011 [Canada, BHS, QS++]; Wheeler 2007 [USA, BHS, MMS-]; Campion 2008 [Australia, MHS, QS+]; Pritchard 2008 [England, MHS, QS++]; McNeill 2007 [Scotland, MHS, QS+]; Wye 2010 [Australia, MHS, SCSS++]; Ratschen 2008 [England, BHS, MHS, MMS+]). Two of these studies (one UK, one non-UK), both conducted in broader secondary care settings, reported cases of patients expressing security and safety concerns [Schultz 2011 [Canada, BHS, QS++]; Ratschen 2010 [England, MHS, QS++]]. None of the studies provided evidence of any of these concerns being realised.

Four of the nine studies reported were conducted within the UK (Pritchard 2008 [England, MHS, QS++]; McNeill 2007 [Scotland, MHS, QS+]; Ratschen 2008 [England, BHS, MHS, MMS+]; Ratschen 2010 [England, MHS, QS++]) and three were conducted in countries judged to be of similar applicability to the UK (Fitzpatrick 2009 [Ireland, BHS, MMS+]; Campion 2008 [Australia, MHS, QS+]; Wye 2010 [Australia, MHS, SCSS++]).

# 3.10 Impact on the physical environment

# **Qualitative findings**

Findings from a number of studies in both mental health and wider secondary care settings suggest that displacement of smoking to perimeter areas following implementation of smokefree policies can have an adverse impact on the physical environment and wider community relations. This is reflected in criticism of increased congestion and littering found around entrance and perimeter areas (Schultz 2011 [Canada, BHS, QS++]; Tillgren 1998 [Sweden, BHS, QS-]; Ratschen 2008 [England, BHS, MHS, MMS+]) which can be intimidating for people entering and leaving buildings (McNeill 2007 [Scotland, MHS, QS+]), can create discord with local neighbours and affect service image with the wider community (Tillgren 1998 [Sweden, BHS, QS-]; Ratschen 2008 [England, BHS, MHS, MMS+]; Johnson 2010 [Canada, MHS, QS++]) and can create supervision issues (Campion 2008 [Australia, MHS, QS+]) and increase ground keeping workloads (Schultz 2011 [Canada, BHS, QS++]). It is also suggested that failure to maintain an environment free of tobacco detritus can serve to legitimise smoking and non-compliance (Wareing 2012 [England, MHS, QS+]), and may contribute to patients smoking discarded cigarettes butts (Schultz 2011 [Canada, BHS, QS++]). However, hospital administrators and supervisors in one US study reported an improvement in the physical environment following the introduction of a full smokefree policy (covering buildings, vehicles and grounds) with a reduction in discarded cigarette butts and fewer patients and staff

smoking on hospital grounds (Wheeler 2007 [USA, BHS, MMS-]). These changes were described as having a positive impact on the hospital's image within the wider community (Wheeler 2007 [USA, BHS, MMS-]). While another qualitative study reported non-smoking staff expressing relief at no longer being required to enter smoke filled rooms (Mental Health Foundation 2009 [England, MHS, SCSS+]).

## **Quantitative findings**

Three quantitative studies reported on beliefs about the effects of smokefree policy on the physical environment (Wye 2010 [Australia, MHS, SCSS++]; Steiner 1991 [USA, MHS, BAS+]; Voci 2010 [Canada, MHS, RCSS++]). These studies suggest that stakeholders acknowledge the beneficial effects of smokefree policies on the physical environment.

Steiner et al (1991 [USA, MHS, BAS+]) reported that before implementation of smokefree policy at a psychiatric day hospital, all staff and 71% of patients who participated in their survey believed the physical environment would improve as a result of the policy. Indeed, after implementation, all staff and 86% of patients believed that this had been the case (the authors did not report whether the finding for patients was significant). Wye et al (2010 [Australia, MHS, SCSS++]) reported that 64% of staff agreed that a total smoking ban in their psychiatric unit would improve working conditions. Voci et al's (2010 [Canada, MHS, RCSS++]) post-implementation surveys of staff in a Canadian mental health and addictions facility found that the average level of agreement with the statement that 'smokefree facilities are cleaner' after the implementation of smokefree policy was between 'somewhat agree' and 'strongly agree' (scale: strongly disagree/somewhat disagree/neutral/somewhat agree/strongly agree).

**Key:** MHS = mental health setting; BHS = broader healthcare setting; QS = qualitative study; CS = case study; SCSS = single cross-sectional study; RCSS = repeat cross-sectional study; BAS = before and after study; MMS = mixed methods study.

# Impact on the physical environment

# **Evidence statement:**

3.15 Inconclusive: belief that smokefree policy has a positive impact on the physical environment. Five studies (one UK, three non-UK), four conducted in mental health settings and one in broader secondary care settings, found that smokefree policy was believed to have a positive impact on the physical environment, for example, through the removal of smoke from rooms, cleaner facilities, fewer smokers on hospital grounds and improved work conditions (Mental Health Foundation 2009 [England, MHS, SCSS+]; Wye 2010 [Australia, MHS, SCSS++]; Steiner 1991 [USA, MHS, BAS+]; Voci 2010 [Canada, MHS, RCSS++]; Wheeler 2007 [USA, BHS, MMS-]). Four other studies (two UK, two non-UK), one conducted in mental health settings and three in broader secondary care settings, found that displacement of smoking to perimeter areas following implementation of smokefree policies had an adverse impact on the physical environment through increased congestion and littering around entrances, and people feeling intimidated entering and leaving buildings (Schultz 2011 [Canada, BHS, QS++]; Tillgren 1998 [Sweden, BHS, QS-]; Ratschen 2008 [England, BHS, MHS, MMS+]; McNeill 2007 [Scotland, MHS, QS+]).

Three of the eight studies reported were conducted within the UK (Mental Health Foundation 2009 [England, MHS, SCSS+]; Ratschen 2008 [England, BHS, MHS, MMS+]; McNeill 2007 [Scotland, MHS, QS+]) and one was conducted in a country judge to be of similar applicability to the UK (Wye 2010 [Australia, MHS, SCSS++]).

# 4. Discussion

# **Findings**

The review presents 52 separate views-based evidence statements: 32 barriers, 15 facilitators and 5 inconclusive statements. From those statements judged to be conclusive a number of findings appear to have significant implications for practice regarding the implementation of smokefree policies in secondary care settings. These findings are summarised as follows:

- Exposure to smokefree policy leads to enhanced staff support for the policy in both mental health and broader healthcare settings. The evidence for enhanced support postimplementation amongst patients remains inconclusive.
- Some groups may be more resistant to accepting smokefree policies and appear to require
  additional support. These include nurses, and staff and patients who smoke, particularly
  staff who are heavy smokers. These findings relate to both mental health and broader
  healthcare settings.
- Support for smokefree policies in both settings is higher where policies incorporated
  provisions for smoking areas. These provisions are seen by staff in both settings to be
  necessary to supporting policy enforcement. Evidence in mental health settings suggests
  that the provision of smoking areas is particularly valued by smokers and frontline staff.
- The positioning of smoking areas and adequacy of equipment in terms of lighting, security
  and weather protection etc, were seen to be important to supporting and encouraging
  compliance, although in some cases poor access to outdoor areas from wards and service
  areas can impose significant structural barriers to what can be achieved.
- The widely held attitude found in both settings that smokers have a right to smoke acts as a significant obstacle to acceptance of smokefree policy, and emerged as a factor restricting the willingness of mental health staff to provide cessation support to patients. However, the evidence suggests policy initiatives that underline the addictive properties of smoking may help to overcome this barrier.
- A number of important organisational factors emerged, mainly in mental health settings, which were seen to act as facilitators for smokefree policy. These include: strong leadership; a responsive and committed management; having sufficient time in place to implement a robust consultation process; timing implementation to take advantage of favourable weather conditions; and having in place robust systems for monitoring implementation and responding to problems as they emerge.
- A willingness amongst frontline staff in both settings to assume responsibility for enforcing smokefree policy emerged as a significant barrier. This appears to be in part explained by a lack of clarity on the rules and the way in which they should be applied, and a lack of staff confidence about how to deal with patients who challenge their authority, leading to calls for better management support and greater guidance and training on how to deal with violations.
- Insufficient staff resources, particularly in mental health settings, were regarded as a barrier
  to enforcement. These resource limitations were seen to constrain staff ability to escort
  patients to outside areas and to patrol hospital grounds, the latter being particularly
  challenging where the service had large, shared grounds to which the wider public had
  access.
- A number of mental health services described the emergence of contraband markets for tobacco as a significant challenge to enforcement of smokefree policy, although secure facilities was reported as offering more favourable conditions for policing.

- The introduction of smokefree policy can act as a trigger for patients to considering quitting. However, uptake by those expressing a readiness to quit is considered more likely when cessation support is framed as an initiative designed to improve patient health and not simply to accommodate the smokefree ordinance. Findings suggest that provisions also need to be made for those inpatients seeking temporary abstinence whilst attending for treatment.
- A number of factors were identified from both settings which were believed could enhance both the uptake and value of cessation support as part of a smokefree policy: improved provision of information materials, pharmacotherapies, trained staff and diversionary activities; better continuity with stop smoking services provided in the community, including advanced warning of smokefree rules; and provision of comparable services for staff who wish to stop smoking.
- Three mental health patient groups emerge who it is believed require special consideration and potential discretionary exemption status from smokefree policies: long-stay psychiatric patients receiving continuing care who may regard the mental health facility as their home; cognitively impaired and acutely ill psychiatric patients who have limited capacity to understand and to retain the information surrounding the policy and who can present a significant risk to staff; and patients being treated for other addictive disorders who it is believed may find stopping smoking whilst simultaneously giving up other substances interferes with their recovery.

As well as identifying barriers and facilitators to implementing smokefree policy which have direct implications for practice in secondary care settings, the review also identified beliefs held by staff regarding negative consequences associated with implementation of smokefree policies. Beliefs where conclusive evidence was found are as follows:

- Belief that smokefree policy would adversely affect psychiatric patients' mental health.
   There is some evidence that these beliefs can diminish after exposure to the policy.
- Enforcement of smokefree policy in both settings would result in an increase in abuse and aggression. Evidence suggests that the frequency and levels of abuse actually experienced are lower than expected.
- Belief that smokefree policies were damaging to the patient-carer relationship and the
  therapeutic environment, a view expressed particularly by staff in mental health settings.
   Fewer studies (one in each setting) identified positive contributions to the patient-carer
  relationship and the therapeutic environment made by smokefree policies.
- Belief that changing break patterns brought about by smokefree policy places extra demands on staff time and resources and disrupts patient attendance for treatment and participation in therapeutic activity in both settings. These concerns appear to have been borne out by staff experience.
- Belief that implementing smokefree policy in mental health settings results in an increased requirement for patient medication. There was a belief that these increases were not as significant as had been anticipated. There was also evidence of a lack of understanding by staff about the interaction between stopping smoking and dose requirements for antipsychotic medications.
- Belief that smokefree policy discourages patients from attending for outpatient
  appointments, and results in inpatients refusing admission and discharging against medical
  advice. These concerns were mainly voiced by staff in mental health settings and the
  evidence suggests that negative outcomes were not always realised or did so at a diminished
  level.

 Belief that clandestine smoking brought about by smokefree policy constitutes an enhanced fire hazard risk, a belief largely expressed by staff in mental health settings. Although no fires were reported as a consequence of smokefree policies in any of the study sites, there does appear to be compelling evidence of enhanced risk.

# **Strengths**

The review provided a broad body of qualitative and quantitative views-based evidence about factors affecting the adoption of, support for and compliance with smokefree policies and interventions in secondary care settings. Fifty-three studies published in English since 1990, were identified, with data subsequently extracted from 54 papers. Nearly two-fifths of these studies (n=20) were conducted in the UK and all but one was published since 2006. This large body of data allowed the team to conduct a narrative synthesis of related evidence incorporating both staff and patient perspectives providing insight into factors that influence acceptance and adoption of smokefree policies, many of which are likely to have implications for the development of practice in this area. From a UK perspective recent developments in smokefree policy in wider communities would appear to act as key driver to acceptance of smokefree initiatives in mental health and wider secondary care settings.

The narrative synthesis was wide-reaching in its approach. It extended beyond studies which specifically described barriers and facilitators to implementing smokefree policies and interventions to include more general reports of practitioners', administrators' and service users' experiences of, belifs about and attitudes towards smokefree policy. This enabled the review to develop a broad thematic framework for identifying barriers and facilitators, critical to which was the synthesis of qualitative data which was used to expand upon and explain findings to emerge from the review of quantitative studies. Both types of data were then subsequently combined in the evidence statements where relevant. One advantage of the thematic analysis is that it helps to maintain transparency of the synthesis process, although the tendency to weight findings as a function of frequency risks underplaying any qualitative differences that exist.

Fifty-two separate evidence statements were constructed. These are presented in the report by related theme under the three subsidiary questions used to guide the review. The evidence statements are generally judged to have high applicability with the majority (36 out of 52) derived from data drawn predominantly from UK studies (i.e. where more than half of the studies reported have been conducted within the UK), and nearly a third (14 out of 52) are derived from data drawn entirely from UK studies. Only three of the evidence statements are based on data drawn exclusively from non-UK studies. Findings from other countries did not differ substantially from those reported in the UK, though in practice there may be differences in the organisation of health care delivery. Four of the non-UK studies were conducted in countries judge to have similar applicability to the UK, one in Ireland and three in Australia.

# Limitations

The review provided wide-ranging insights into implementation of smokefree policies in mental health settings, with 32 of the 52 studies conducted exclusively in this setting. However, the ability of the review to examine implementation in acute and maternity settings was more limited. Only one of the 52 studies made specific reference to maternity services, while a number of the mental health study findings relate to acute mental health services. The twenty 'non-mental health' studies

were conducted in other secondary care settings such as general hospitals, teaching hospitals and NHS trusts. Consequently, some of these broader studies may also include mental health services or wards. For the purposes of the review, these settings are referred to as broader secondary care settings, and are likely to include acute and maternity services. In addition, irrespective of setting, it is important to underline that while findings relate to staff and patients' experiences of smokefree policy, much of the evidence is derived from unsupported beliefs about effect.

In many cases the study did not explicitly state if the setting was relevant only to inpatients, to outpatients or to both. Consequently, information on patient populations of interest to the review is incomplete. Where this information was provided this has been summarised in **Tables 1a** and **1b**. For classification purposes it is assumed the studies conducted in general facilities, such as teaching hospitals, general hospitals and acute NHS trusts, are of relevance to both inpatient and outpatient populations.

There was also a lack of clarity about the type of smokefree policy under investigation and limited reporting of support strategies and interventions. For the purposes of the review, and as far as was possible, the studies have been categorised according to the types of spaces covered by the policy (i.e. outdoor smokefree and/or indoor smokefree, see **Tables 1a** and **1b**) There was insufficient data to confirm if these policies also included designated indoor or outdoor spaces for smoking in all cases. In addition information regarding the legislative context for the countries where studies were conducted is provided in **Appendix 1**.

Finally, there was also considerable variability in the level of information provided on methodological approach and research design, for example, some quantitative studies did not report statistical analysis and some qualitative case studies failed to provide information on sample and data collection methods, and in some cases findings were not demonstrated using illustrative data. The lack of reporting of methodological approach and original data made quality assessment difficult in some instances, particularly with case studies where reporting may have been selective. However, following recognised practice in synthesis, studies papers were not excluded on the basis of their appraised quality.

The overall quality of the included studies was judged to be moderate. Quality scores for the included qualitative studies were evenly distributed across the three score ranges, and both validity scores for the included quantitative studies were equally balanced with the majority of papers being judged in the mid-range, '+'.

# Gaps

Two areas were identified where there was an absence of useful data:

- The value and role played by sanctions in enforcement and encouraging compliance with of smokefree policies.
- The perspectives of specific population groups; visitors, friends and relatives of inpatients, and non-clinical/non-healthcare staff responsible for policing and maintaining grounds and health care facilities.

# **Additional References Cited**

HM Government (2006) Smoke-free regulations 2006 [online]. Available from <a href="https://www.legislation.gov.uk/">www.legislation.gov.uk/</a>

IARC Handbooks of Cancer Prevention(2009), Tobacco Control, Vol. 13: Evaluating the effectiveness of smoke-free policies. Lyon, France.

Kunyk D, Els C, Predy G, Haase M (2007). Development and introduction of a comprehensive tobacco control policy in a Canadian regional health authority. *Preventing Chronic Disease*, 4(2): A30. <a href="http://www.cdc.gov/pcd/issues/2007/apr/pdf/06-0095.pdf">http://www.cdc.gov/pcd/issues/2007/apr/pdf/06-0095.pdf</a>

Lawn S, Pols R (2005.) Smoking bans in psychiatric settings? A review of the research. *Australian and New Zealand Journal of Psychiatry*, 39(10): 866-885.

McNeill, A (2001). Smoking and Mental Health: A Review of the Literature. Action on Smoking and Health (ASH), UK.

NHS (2011). The NHS structure. Online:

http://www.nhs.uk/NHSEngland/thenhs/about/Pages/nhsstructure.aspx

NICE (2009). *Methods for the Development of NICE Public Health Guidance*. Second edition. London: National Institute for Health and Clinical Excellence, April.

Ratschen E, Britton J, McNeill A (2009c). Implementation of smokefree policies in mental health inpatient settings in England. *The British Journal of Psychiatry*, 194(6): 547-551.

The Research Shop; (2010) Implementation Guidance for Mental Health Services on Going Smoke-Free: Background Working Paper for Advisory Group. Edinburgh: NHS Health Scotland. <a href="http://www.healthscotland.com/uploads/documents/14200-smokefreeBackgroundPaperLiteratureReview.pdf">http://www.healthscotland.com/uploads/documents/14200-smokefreeBackgroundPaperLiteratureReview.pdf</a>

Scientific Committee on Tobacco and Health (SCoTH) (2004). Secondhand Smoke: Review of evidence since 1998. Update of evidence on health effects of secondhand smoke. London: Department of Health.

Shipley Mark, Allcock Robert (2008) Achieving a smoke-free hospital: reported enforcement of smoke-free regulations by NHS health care staff. *Journal Of Public Health (Oxford, England)*. 30: 2-7.

Thomas J, Brunton J, Graziosi S (2010). *EPPI-Reviewer 4: software for research synthesis*. EPPI-Centre Software. London: Social Science Research Unit, Institute of Education.

The World Bank (2011). World Bank list of economies (November 2011). Washington, DC, World Bank, November 2011. Online:

http://siteresources.worldbank.org/DATASTATISTICS/Resources/CLASS.XLS

World Health Organization (2005) *WHO Framework Convention on Tobacco Control*, <a href="http://www.who.int/fctc/text_download/en/index.html">http://www.who.int/fctc/text_download/en/index.html</a>

# **Review 7 Included Studies**

# Arack (2009)

Arack R, Blake H, Lee S, Coulson N (2009) An evaluation of the effects of the smoking ban at an acute NHS trust. *International Journal of Health Promotion & Education*. 47: 112-118.

# Baile (1991)

Baile W F; Gibertini M, Ulschak F, Snow-Antle S, Hann D (1991) Impact of a hospital smoking ban: changes in tobacco use and employee attitudes. *Addictive Behaviors*. 16: 419-426.

## **Bloor (2006)**

Bloor R N; Meeson L, Crome I B; (2006) The effects of a non-smoking policy on nursing staff smoking behaviour and attitudes in a psychiatric hospital. *Journal Of Psychiatric And Mental Health Nursing*. 13: 188-196.

## Cormac (2010)

Cormac Irene (2010) Impact of a total smoking ban in a high secure hospital. *The Psychiatrist Online*. 34(10): 413-417.

## **Campion (2008)**

Campion Jonathan, Lawn Sharon, Brownlie Andrew, Hunter Ernest, Gynther Bruce, Pols Rene (2008) Implementing smoke-free policies in mental health inpatient units: learning from unsuccessful experience. *Australasian Psychiatry: Bulletin Of Royal Australian And New Zealand College Of Psychiatrists*. 16: 92-97.

#### Cooke (1991)

Cooke A (1991) Maintaining a smoke-free psychiatric ward. *Dimensions In Health Service*. 68(5): 14-15.

## Daughton (1992)

Daughton DM, Andrews CE, Orona CP, Patil KD, Rennard SI (1992) Total indoor smoking ban and smoker behaviour. *Preventive Medicine*. 21: 670-676.

# **Donchin (2004)**

Donchin Milka, Baras Mario (2004) A "smoke-free" hospital in Israel--a possible mission. *Preventive Medicine*. 39: 589-595.

## Drach (2012)

Drach Linda L; Morris Daniel, Cushing Cathryn, Romoli Cinzia, Harris Richard L; (2012) Promoting smoke-free environments and tobacco cessation in residential treatment facilities for mental health and substance addictions, Oregon, 2010. *Preventing Chronic Disease*. 9: E23-E23.

# Erwin (1991)

Erwin S, Biordi D (1991) A smoke-free environment: psychiatric nurses respond. *Journal Of Psychosocial Nursing And Mental Health Services*. 29(5): 12-18.

# Etter (2008)

Etter M, Khan A N; Etter J (2008) Acceptability and impact of a partial smoking ban followed by a total smoking ban in a psychiatric hospital. *Preventive Medicine*. 46: 572-578.

# Fitzpatrick (2009)

Fitzpatrick Patricia, Gilroy Irene, Doherty Kirsten, Corradino Deborah, Daly Leslie, Clarke Anna, Kelleher Cecily C. A. F. Affiliation Department of Preventive Medi; Health Promotion, St Vincent's University Hospital Elm Park Dublin Ireland; (2009) Implementation of a campus-wide Irish hospital smoking ban in 2009: prevalence and attitudinal trends among staff and patients in lead up. *Health Promotion International*. 24(3): 211-222.

# Garg (2009)

Garg Shruti, Shenoy Suraj, Badee May, Varghese Joe, Quinn Patrick, Kent John (2009) Survey of staff attitudes to the smoking ban in a medium secure unit. *Journal Of Forensic And Legal Medicine*. 16: 378-380.

## Haller (1996)

Haller E, McNiel D E; Binder R L; (1996) Impact of a smoking ban on a locked psychiatric unit. *The Journal Of Clinical Psychiatry*. 57(8): 329-332.

## Hill (2007)

Hill Robert, Cooper Warren, Harris Jennifer, Frederick Marina, Ahmad Zeeshan, Keaney Francis, Gossop Michael (2007) 'Don't you think we're giving up enough already?' Attitudes of patients and staff on an in-patient addiction treatment service towards a proposed 'no smoking' policy. *Journal of Substance Use.* 12: 225-231.

## Hudzinski (1990)

Hudzinski L G; Frohlich E D; (1990) One-year longitudinal study of a no-smoking policy in a medical institution. *Chest*. 97: 1198-1202.

## **HUG (2007)**

HUG Highland Users Group; (2007) *The Smoking ban (How we have been affected by it)*.:. http://www.hug.uk.net/reports_pdf/THE%20SMOKING%20BAN%20Feb.pdf

# Jessup (2007)

Jessup Martha A; (2007) Organizational change in a perinatal treatment setting: integration of clinical practice and policies on tobacco and smoking cessation. *Journal Of Psychoactive Drugs*. 39: 461-472.

## Johnson (2010)

Johnson Joy L; Moffat Barbara M; Malchy Leslie A; (2010) In the shadow of a new smoke free policy: A discourse analysis of health care providers' engagement in tobacco control in community mental health. *International Journal Of Mental Health Systems*. 4: 23-23.

# Jones (2010)

Jones T E E; Williams J (2010) Smoking prevalence and perspectives on smoking on campus by employees in Australian teaching hospitals.. *Internal medicine journal*. 42(3): 311-6.

# Kannegaard (2005)

Kannegaard Pia Nimann; Kreiner Svend, Gregersen Per, Goldstein Henri (2005) Smoking habits and attitudes to smoking 2001 among hospital staff at a Danish hospital--comparison with a similar study 1999. *Preventive Medicine*. 41: 321-327.

# Karan (1993)

Karan L D; (1993) Initial encounters with tobacco cessation on the Inpatient Substance Abuse Unit of the Medical College of Virginia. *Journal Of Substance Abuse Treatment*. 10: 117-123.

#### Kotz (1993)

Kotz M M; (1993) A smoke-free chemical dependency unit. The Cleveland Clinic experience. *Journal Of Substance Abuse Treatment*. 10: 125-131.

# Lewis (2011)

Lewis K E; Shin D, Davies G (2011) Smoking habits and attitudes toward tobacco bans among United Kingdom hospital staff and students. *The International Journal Of Tuberculosis And Lung Disease: The Official Journal Of The International Union Against Tuberculosis And Lung Disease.* 15: 1122-1126.

# Matthews (2005)

Matthews Linda S; Diaz Beth, Bird Paula, Cook Alan, Stephenson Anne E; Kraus John E; Sheitman Brian B; (2005) Implementing a smoking ban in an acute psychiatric admissions unit. *Journal Of Psychosocial Nursing And Mental Health Services*. 43(11): 33-36.

# **McNeill (2007)**

McNeill A; Bauld L; Ferguson J (2007) Moving towards smoke-free in mental health services in Scotland. Edinburgh: NHS Health Scotland. Online:

http://www.healthscotland.com/uploads/documents/5914-RE036FinalReport0607.pdf

# **Mental Health Foundation (2009)**

Mental Health Foundation; (2009) Death of the smoking den: the initial impact of no smoking legislation in psychiatric units in England in 2008. . : .

# Parks (2009)

Parks Tom, Wilson Clare Vr; Turner Kenrick, Chin Joel We; (2009) Failure of hospital employees to comply with smoke-free policy is associated with nicotine dependence and motives for smoking: a descriptive cross-sectional study at a teaching hospital in the United Kingdom. *BMC Public Health*. 9: 238-238.

# Parle (2004)

Parle D, Fleming R, Gagné J, Greenall P, Robitaille M, Simpson M, Teskey J, Thoms A, Whittington S (2004) Going 100% smoke-free in a secure setting: one hospital's successful experience. *Healthcare Quarterly*. 7(2): 42-48.

## Patten (1995)

Patten C A; Bruce B K; Hurt R D; Offord K P; Richardson J W; Clemensen L R; Persons S M; (1995) Effect of a Smoke-free Policy on an Inpatient Psychiatric Unit. *Tobacco Control*. 4: .

## Patterson (2008)

Patterson Patrick, Hawe Penelope, Clarke Paul, Krause Christina, Dijk Marlies van; Penman Yvette, Shiell Alan (2008) The worldview of hospital security staff: implications for health promotion policy implementation. *Journal of contemporary ethnography, vol.* 38 (8): pp336-357.

# Praveen (2009)

Praveen Kudlur Thyarappa; Kudlur Swamy Nirvana Chandrappa; Hanabe Rudresh Paramishiyaiah; Egbewunmi Adeyemi Tiwalade; (2009) Staff Attitudes to Smoking and the Smoking Ban. *Psychiatric Bulletin*. 33(3): 84-88.

## Pritchard (2008)

Pritchard Catherine, McNeill Ann, Sturdy Steve (2008) Are smoke-free buildings and grounds in mental health units a realistic aspiration?. *Mental Health Review Journal*. 13: 27-32.

# Ratschen (2008)

Ratschen Elena, Britton John, McNeill Ann (2008) Smoke-free hospitals - the English experience: results from a survey, interviews, and site visits. *BMC Health Services Research*. 8: 41-41. Ratschen Elena, Britton John, McNeill Ann (2009c) Implementation of smoke-free policies in mental health in-patient settings in England. *The British Journal Of Psychiatry: The Journal Of Mental Science*. 194: 547-551.

# Ratschen (2009a)

Ratschen Elena, Britton John, Doody Gillian A; McNeill Ann (2009a) Smoke-free policy in acute mental health wards: avoiding the pitfalls. *General Hospital Psychiatry*. 31(2): 131-136.

## Ratschen (2009b)

Ratschen Elena, Britton John, Doody Gillian A; Leonardi-Bee Jo, McNeill Ann (2009b) Tobacco dependence, treatment and smoke-free policies: a survey of mental health professionals' knowledge and attitudes. *General Hospital Psychiatry*. 31(6): 576-582.

## Ratschen (2010)

Ratschen Elena, Britton John, Doody Gillian, McNeill Ann (2010) Smoking attitudes, behaviour and nicotine dependence among mental health acute inpatients: an exploratory study. *The International Journal Of Social Psychiatry*. 56(2): 107-118.

# Rosen (1995)

Rosen A K; McCarthy E P; Moskowitz M A; (1995) Effect of a hospital nonsmoking policy on patients' knowledge, attitudes, and smoking behavior. *American Journal Of Health Promotion: AJHP*. 9(5): 361-370.

#### **Schultz (2011)**

Schultz Annette S. H; Finegan Barry, Nykiforuk Candace I. J; Kvern Margaret A; (2011) A qualitative investigation of smoke-free policies on hospital property. *CMAJ: Canadian Medical Association Journal = Journal De L'association Medicale Canadienne*. 183: E1334-E1344.

# Seymour (2000)

Seymour Linda (2000) *Tobacco control policies within the NHS: case studies of effective practice*. London: Health Development Agency.

http://www.nice.org.uk/niceMedia/documents/tobac_controlpol.pdf

# Sheffer (2009)

Sheffer Christine, Stitzer Maxine, Wheeler J Gary; (2009) Smoke-free medical facility campus legislation: support, resistance, difficulties and cost. *International Journal Of Environmental Research And Public Health*. 6: 246-258.

#### **Shipley (2008)**

Shipley Mark, Allcock Robert (2008) Achieving a smoke-free hospital: reported enforcement of smoke-free regulations by NHS health care staff. *Journal Of Public Health (Oxford, England)*. 30: 2-7.

#### Smith (2008)

Smith Jennifer, O'Callaghan CharlotteAF Affiliation Assertive Outreach Team Arundel House; (2008) Exploration of In-Patient Attitudes towards Smoking within a Large Mental Health Trust. *Psychiatric Bulletin*. 32(5): 166-169.

#### **Steiner (1991)**

Steiner J L; (1991) Becoming a smoke-free day hospital. *International Journal Of Partial Hospitalization*. 7(2): 155-159.

#### **Steiner (2009)**

Steiner Jeanne L; Weinberger Andrea H; O'Malley Stephanie S; (2009) A survey of staff attitudes about smoking cessation. *Psychiatric Services*. 60(5): 707-708.

#### Stillman (1995)

Stillman F A; Warshow M; Aguinaga S; (1995) Patient compliance with a hospital no-smoking policy. *Tobacco Control*. 4: 145-149

#### Tillgren (1998)

Tillgren P, Jansson M, Höijer Y, Ullén H (1998) Maintaining a smoke-free policy: an observational and interview study at a university hospital in Sweden. *European Journal Of Cancer Prevention: The Official Journal Of The European Cancer Prevention Organisation (ECP)*. 7(5): 403-408.

#### Ullén (2002)

Ullén H, Höijer Y, Ainetdin T, Tillgren P (2002) Focusing management in implementing a smoking ban in a university hospital in Sweden. *European Journal Of Cancer Prevention: The Official Journal Of The European Cancer Prevention Organisation (ECP)*. 11(2): 165-170.

## Vardavas (2009)

Vardavas Constantine I; Bouloukaki Izolde, Linardakis Manolis K; Tzilepi Penelope, Tzanakis Nikos, Kafatos Anthony G; (2009) Smoke-free hospitals in Greece: Personnel perceptions, compliance and smoking habit. *Tobacco Induced Diseases*. 5: 8-8.

## Voci (2010)

Voci Sabrina, Bondy Susan, Zawertailo Laurie, Walker Louise, George Tony P; Selby Peter (2010) Impact of a smoke-free policy in a large psychiatric hospital on staff attitudes and patient behavior. *General Hospital Psychiatry*. 32(6): 623-630.

#### **Wareing (2012)**

Wareing H, Gray I (2012) Draft Abstract for NICE PDG May 2012: To investigate the application of smokefree legislation to mental health settings after two years of implementation. (Unpublished). : .

## Wheeler (2007)

Wheeler J G; Pulley L, Felix H C; Bursac Z, Siddiqui N J; Stewart M K; Mays G P; Gauss C H; World Health, Organization, International Union Against; Tuberculosis, Lung Disease (2007) Impact of a Smoke-free Hospital Campus Policy on Employee and Consumer Behavior. *Public Health Reports*. 122: 744-752.

## Wye (2010)

Wye Paula, Bowman Jenny, Wiggers John, Baker Amanda, Knight Jenny, Carr Vaughan, Terry Margarett, Clancy Richard (2010) Total smoking bans in psychiatric inpatient services: a survey of perceived benefits, barriers and support among staff. *BMC Public Health*. 10: 372-372.

## **Review 7 Excluded Studies**

#### Not primary research (*review - ref chased)

- 1. Adriaanse H, van Reek , J (1991) Tobacco prevention in hospitals needs prolonged and sustained effort. *British Journal Of Addiction*. 86: 703-704.
- 2. Alam Faouzi Dib; (2007) Smoking has no place in psychiatric hospitals. Psychiatric Bulletin. 31: .
- 3. Allaz A F; Ducel G, Waehri M, Leconte D, Rougemont A (1995) Benefits of Evaluating a Smoke-free Hospital Campaign. In: K Slama *Tobacco and Health: Proceedings of the Ninth World Conference on Tobacco and Health, Paris, France, October 10-14, 1994.* New York: Plenum Press, pages .
- 4. Anon (1998) Med center: pre-fab smoking shelters have reduced enforcement problems. *Hospital Security And Safety Management*. 18(12): 11-12.
- 5. Anon (2005) Cigarette patrols have little to do with patient care, say staff. Nursing Standard. 19: 7-7.
- 6. Anon (2006) Survey finds staff against banning smoking indoors. Mental Health Practice. 10: 4-4.
- 7. Anon (2009) Smoking ban not enforced in most psychiatric units. Community Care.: 6-6.
- 8. Bullard Robert (2008) No butts, not problem. Community Care.: 34-35.
- 9. Davis C (2006) Clean Break: To Mark No Smoking Day 2006, Carol Davis Reports on One Hospital Trust's Successful Move to Become Smoke Free. *Nursing Standard*. 20(26): 16-18.
- 10. Dickens G (2008) Be prepared for the ban. Br J Healthcare Assistants. 2(4): 185-188.
- 11. *El-Guebaly Nady, Cathcart Janice, Currie Shawn, Brown Diane, Gloster Susan (2002) Public health and therapeutic aspects of smoking bans in mental health and addiction settings. *Psychiatric Services (Washington, D.C.)*. 53: 1617-1622.
- 12. Farchaus Stein, Karen, Sharp Daryl L; (2009) A clinical translation of the research article titled, "the impact of opening a smoking room on psychiatric inpatient behavior following implementation of a hospital-wide smoking ban". *Journal Of The American Psychiatric Nurses Association*. 15: 401-403.
- 13. Foulds Jonathan, Williams Jill, Order-Connors Bernice, Edwards Nancy, Dwyer Martha, Kline Anna, Ziedonis Douglas M; (2006) Integrating tobacco dependence treatment and tobacco-free standards into addiction treatment: New Jersey's experience. *Alcohol Research & Health: The Journal Of The National Institute On Alcohol Abuse And Alcoholism.* 29: 236-240.
- 14. Hirayama T (1995) Smoke-free Medical Centers. In: Slama K *Tobacco and Health. Proceedings of the Ninth World Conference on Tobacco and Health, Paris, France, October 10-14, 1994.* New York: Plenum Press, pages 485-487.
- 15. *Hopkins D P; Briss P A; Ricard C J; Husten C G; (2001) Review of evidence regarding interventions to reduce tobacco use and exposure to environmental tobacco smoke. *Am J Prev Med*. 20: 16-66.
- 16. *Hopkins D P; Razi S, Leeks K D; Priya Kalra, G, Chattopadhyay S K; Soler R E; (2010) Smokefree policies to reduce tobacco use. A systematic review. *American Journal of Preventive Medicine*. 38: S275-89.
- 17. Hurt R D; Offord K P; (1995) Smoke-free Medical Center Policies: A Process in Evolution. In: Karen Slama *Tobacco and Health.*:, pages.
- 18. Kralikova E, Kozak J (1995) Promoting the No-smoking Policy Among the Health Professionals in a Transforming Health Care System. In: Slama K *Tobacco and Health. Proceedings of the Ninth World Conference on Tobacco and Health, Paris, France, October 10-14, 1994.* New York: Plenum Press, pages 769-770.
- 19. *Lawn Sharon, Pols Rene (2005) Smoking Bans in Psychiatric Inpatient Settings? A Review of the Research. *Australian and New Zealand Journal of Psychiatry*. 39: 866-885.
- 20. Lawrence David, Lawn Sharon, Kisely Stephen, Bates Ann, Mitrou Francis, Zubrick Stephen R; (2011) The potential impact of smoke-free facilities on smoking cessation in people with mental illness. *The Australian And New Zealand Journal Of Psychiatry*. 45: 1053-1060.
- 21. Martinez Cristina (2009) Barriers and challenges of implementing tobacco control policies in hospitals: applying the institutional analysis and development framework to the Catalan Network of Smoke-Free Hospitals. *Policy, Politics & Nursing Practice*. 10: 224-232.
- 22. Mayne K (1995) A smoker's own perspective of policy. Occupational Health. 47(3): .
- 23. McMillan Ian A; (2009) No smoke without fire. Mental Health Today (Brighton, England).: 10-12.
- 24. *Nicholson L (2010) Implementation guidance for mental health services on going smoke-free: report of literature review and stakeholder interviews; 2010...:
- 25. *Nicholson Linda (2011) Smoke-free mental health services in Scotland. Implementation guidance. Edinburgh: NHS Health Scotland. http://www.healthscotland.com/uploads/documents/15151-NHS%20Smoke%20free%20mental%20health.pdf
- 26. Odenigbo Emeka, Mohan Damian (2006) Smoking ban in psychiatric services. *Psychiatric Bulletin*. 30: .
- 27. Quinn T, Peterson B (1990) Smoking cessation intervention. Minnesota Medicine. 73(11): 8-8.
- 28. Radecki S E; Brunton S A; (1994) Going smoke-free in the 1990s: lessons learned at a teaching hospital. *American Journal Of Public Health*. 84(10): 1689-1691.
- 29. *Rigotti N A; Munafo M R; Stead L F; (2007) Interventions for smoking cessation in hospitalised patients. *Cochrane Database Of Systematic Reviews (Online)*.: CD001837.

- 30. Seymour L, Batten L (1994) "I can see clearly now': achieving a smoke-free NHS. *Health Education Journal*. 53(3): pp348.
- 31. *The Research Shop; (2010) Implementation Guidance for Mental Health Services on Going Smoke-Free:

  Background Working Paper for Advisory Group. Edinburgh: NHS Health Scotland.

  http://www.healthscotland.com/uploads/documents/14200-smokefreeBackgroundPaperLiteratureReview.pdf

#### Not examining smokefree (smokefree excludes partial indoor bans)

- 1. Anderson C, Sengupta S, Coleman J (1999) Implementing smoking policies within trusts: nurses' perceptions and views of effectiveness and implications. *Journal Of Nursing Management*. 7: 349-354.
- 2. Andrea M S; Walter V, Elena B, Alfea F, Piersante S (2001) A comparison of smoking habits, beliefs and attitudes among Tuscan student nurses in 1992 and 1999. European Journal Of Epidemiology. 17: 417-421.
- 3. Barnoya Joaquin, Mendoza-Montano Carlos, Navas-Acien Ana (2007) Secondhand smoke exposure in public places in Guatemala: comparison with other Latin American countries. *Cancer Epidemiology, Biomarkers & Prevention: A Publication Of The American Association For Cancer Research, Cosponsored By The American Society Of Preventive Oncology*. 16: 2730-2735.
- 4. Batlle E, Boixet M, Agudo A, Almirall J, Salvador T (1991) Tobacco prevention in hospitals: long-term follow-up of a smoking control programme. *British Journal Of Addiction*. 86: 709-717.
- 5. Bekic A J; Ristic S, Mandic V (2009) Cancer patients' attitudes on smoking, quitting and total ban at cancer hospitals. : . ://WOS:000270645900637
- 6. Bittoun R, McMahon M, Bryant D H; (1991) Smoking in hospitalised patients. Addictive Behaviors. 16: 79-81.
- Callaghan Russell C; Brewster Joan M; Johnson Joy, Taylor Lawren, Beach Glenn, Lentz Tim (2007) Do total smoking bans affect the recruitment and retention of adolescents in inpatient substance abuse treatment programs? A 5-year medical chart review, 2001-2005. Journal Of Substance Abuse Treatment. 33: 279-285.
- 8. Centers for Disease Control and Prevention; (1990) Evaluation of an employee smoking policy--Pueblo, Colorado, 1989-90. MMWR. Morbidity And Mortality Weekly Report. 39(38): 673-676.
- 9. Cormac I, Brown A, Creasey S, Ferriter M, Huckstep B (2010) A retrospective evaluation of the impact of total smoking cessation on psychiatric inpatients taking clozapine. *Acta Psychiatrica Scandinavica*. 121: 393-397.
- 10. Crockford David, Kerfoot Karin, Currie Shawn (2009) The impact of opening a smoking room on psychiatric inpatient behavior following implementation of a hospital-wide smoking ban. *Journal Of The American Psychiatric Nurses Association*. 15: 393-400.
- 11. David J (1992) A Survey of hospice staff smoking behaviour and their opinions on smoking at work. *European Journal of Cancer Care*. 1: 19-21.
- 12. Dickens G L; Stubbs J H; Haw C M; (2004) Smoking and mental health nurses: a survey of clinical staff in a psychiatric hospital. *Journal Of Psychiatric And Mental Health Nursing*. 11: 445-451.
- 13. Dickens G, Stubbs J, Popham R, Haw C (2005) Smoking in a forensic psychiatric service: a survey of inpatients' views. *Journal Of Psychiatric And Mental Health Nursing*. 12: 672-678.
- 14. D'Mello D A; Bandlamudi G R; Colenda C C; (2001) Nicotine replacement methods on a psychiatric unit. *The American Journal Of Drug And Alcohol Abuse*. 27: 525-529.
- 15. Dohi Shuji, Iida Mami, Iida Hiroki, Nagase Kiyoshi, Nagata Chisato (2007) Implementation of smoke-free policy in university hospital decreases carboxyhemoglobin level in inpatients undergoing surgery. *Anesthesiology*. 106: 406-407.
- 16. Downey K K; Pomerleau C S; Huth A C; Silk K R; (1998) The effect of a restricted smoking policy on motivation to quit smoking in psychiatric patients. *Journal Of Addictive Diseases*. 17: 1-7.
- 17. Dwyer Trudy, Bradshaw Julie, Happell Brenda (2009) Comparison of mental health nurses' attitudes towards smoking and smoking behaviour. *International Journal Of Mental Health Nursing*. 18: 424-433.
- 18. Etter Manuela, Etter Jean-François (2007) Acceptability and impact of a partial smoking ban in a psychiatric hospital. *Preventive Medicine*. 44: 64-69.
- 19. Feinson Judith, Chidekel Aaron (2006) Strengthening tobacco-related messages relayed in pediatric offices in Delaware: results of a pilot intervention. *Clinical Pediatrics*. 45: 79-82.
- 20. Feinson Judith, Raughley Erin, Chang Christine D; Chidekel Aaron (2003) A snapshot of tobacco-related messages relayed in pediatric offices in Delaware. *Delaware Medical Journal*. 75(10): 377-381.
- 21. Frescura Marina (2006) Reacting to a context specific reprimand: A study of an Italian speech community. *Journal of Pragmatics*. 38: 2144-2157.
- 22. Gritz E R; Carr C R; Rapkin D A; Chang C, Beumer J, Ward P H; (1991) A smoking cessation intervention for head and neck cancer patients: trial design, patient accrual, and characteristics. *Cancer Epidemiology, Biomarkers & Prevention: A Publication Of The American Association For Cancer Research, Cosponsored By The American Society Of Preventive Oncology.* 1: 67-73.
- 23. Heloma A, Reijula K, Tikkanen J, Nykyri E (1998) The attitudes of occupational health personnel to smoking at work. *American Journal Of Industrial Medicine*. 34: 73-78.
- 24. Hope A, Kelleher C C; O'Connor M (1998) Lifestyle practices and the health promoting environment of hospital nurses. *Journal Of Advanced Nursing*. 28: 438-447.

- 25. Hymowitz N, Schwab J, Haddock C, Pyle S, Moore G, Meshberg S (2005) The pediatric resident training on tobacco project: baseline findings from the Parent/Guardian Tobacco Survey. *Preventive Medicine*. 41: 334-41.
- 26. Ilida Hiroki, Ilida Mami, Dohi Shuji, Fukuoka Naokazu, Ilida Miki (2008) Preoperative smoking cessation and smoke-free policy in a university hospital in Japan. *Canadian Journal Of Anaesthesia = Journal Canadian D'anesthésie*. 55: 316-318.
- 27. Jessup Martha A; Song Yeonsu (2008) Tobacco-related practices and policies in residential perinatal drug treatment programs. *Journal Of Psychoactive Drugs*. Suppl 5: 357-364.
- 28. Joseph A M; Nichol K L; Willenbring M L; Korn J E; Lysaght L S; (1990) Beneficial effects of treatment of nicotine dependence during an inpatient substance abuse treatment program. *JAMA: The Journal Of The American Medical Association*. 263: 3043-3046.
- 29. Keizer Ineke, Descloux Virginie, Eytan Ariel (2009) Variations in smoking after admission to psychiatric inpatient units and impact of a partial smoking ban on smoking and on smoking-related perceptions. *The International Journal Of Social Psychiatry*. 55: 109-123.
- 30. Knapp J M; Rosheim C L; Meister E A; Kottke T E; (1993) Managing tobacco dependence in chemical dependency treatment facilities: A survey of current attitudes and policies. *Journal of Addictive Diseases*. 12(4): 89-104.
- 31. Kochersberger G, Clipp E C; (1996) Resident smoking in long-term care facilities--policies and ethics. *Public Health Reports (Washington, D.C.: 1974)*. 111: 66-70.
- 32. L'Heureux Juliana (2009) Second-hand smoke exposure: responses from home care and therapeutic group home nurses: a call to action. *Home Healthcare Nurse*. 27(2): 114-119.
- 33. Longo D R; Brownson R C; Johnson J C; Hewett J E; Kruse R L; Novotny T E; Logan R A; (1996) Hospital smoking bans and employee smoking behavior: Results of a national survey. *JAMA: The Journal Of The American Medical Association*. 275(16): 1252-1257.
- 34. Longo D R; Brownson R C; Kruse R L; (1995) Smoking bans in US hospitals. Results of a national survey. *JAMA: The Journal Of The American Medical Association*. 274(6): 488-491.
- 35. Longo D R; Feldman M M; Kruse R L; Brownson R C; Petroski G F; Hewett J E; (1998) Implementing smoking bans in American hospitals: results of a national survey. *Tobacco Control*. 7: 47-55.
- 36. Longo D R; Johnson J C; Kruse R L; Brownson R C; Hewett J E; (2001) A prospective investigation of the impact of smoking bans on tobacco cessation and relapse. *Tobacco Control*. 10: 267-272.
- 37. Ma Shao-Jun, Wang Jun-Fang, Mei Cui-Zhu, Xu Xue-Fang, Yang Gong-Huan (2007) Passive smoking in China: contributing factors and areas for future interventions. *Biomedical And Environmental Sciences: BES.* 20: 420-425.
- 38. Mansfield Jerry Alden; (2011) Reports and ratings of experiences of hospitalized smokers and non-smokers in a tobacco-free academic medical center. : ProQuest Information & Learning.
- 39. Martínez Cristina, Fu Marcela, Martínez-Sánchez Jose M; Ballbè Montse, Puig Montse, García Montse, Carabasa Esther, Saltó Esteve, Fernández Esteve (2009) Tobacco control policies in hospitals before and after the implementation of a national smoking ban in Catalonia, Spain. BMC Public Health. 9: 160-160.
- 40. McNally Lisa, Oyefeso Adenekan, Annan Jan, Perryman Katherine, Bloor Roger, Freeman Steve, Wain Barbara, Andrews Hilary, Grimmer Martin, Crisp Arthur, Oyebode Deji, Ghodse A Hamid; (2006) A survey of staff attitudes to smoking-related policy and intervention in psychiatric and general health care settings. *Journal Of Public Health (Oxford, England)*. 28: 192-196.
- 41. Merrill Ray M; Madanat Hala, Kelley Alan T; (2010) Smoking prevalence, attitudes, and perceived smoking prevention and control responsibilities and practices among nurses in Amman, Jordan. *International Journal Of Nursing Practice*. 16(6): 624-632.
- 42. Minihan P M; (1999) Smoking policies and practices in a state-supported residential system for people with mental retardation. *American Journal Of Mental Retardation: AJMR*. 104: 131-142.
- 43. Montner P, Bennett G, Brown C, Green S (1996) Smoking policy and cessation in an inner-city hospital. *Journal Of The National Medical Association*. 88: 43-47.
- 44. Nebot M, López M J; Gorini G, Neuberger M, Axelsson S, Pilali M, Fonseca C, Abdennbi K, Hackshaw A, Moshammer H, Laurent A M; Salles J, Georgouli M, Fondelli M C; Serrahima E, Centrich F, Hammond S K; (2005) Environmental tobacco smoke exposure in public places of European cities. *Tobacco Control*. 14: 60-63.
- 45. NSW Health (2006) The Clean Air for All project. Managing nicotine dependence in two mental health units in Sydney South West. Sydney: NSW Department of Health. http://www.health.nsw.gov.au/resources/publichealth/healthpromotion/grants/pdf/clean_air_for_all.pdf
- 46. Ohida T, Osaki Y, Kobayashi Y, Sekiyama M, Minowa M (1999) Smoking prevalence of female nurses in the national hospitals of Japan. *Tobacco Control*. 8: 192-195.
- 47. Olive K E; Ballard J A; (1996) Changes in employee smoking behavior after implementation of restrictive smoking policies. *Southern Medical Journal*. 89: 699-706.
- 48. Painter A F; Barnes H V; Markert R J; Gillen J C; (1992) Potential influences of residencies' health risk policies on their rankings by Ohio applicants. *Academic Medicine: Journal Of The Association Of American Medical Colleges*. 67(5): 340-341.
- 49. Palipudi Krishna Mohan; Sinha Dhirendra N; Choudhury Sohel, Mustafa Zaman, Andes Linda, Asma Samira (2011) Exposure to tobacco smoke among adults in Bangladesh. *Indian Journal Of Public Health*. 55(3): 210-219.

- 50. Patten C A; Martin J E; Hofstetter C R; Brown S A; Kim N, Williams C (1999) Smoking cessation following treatment in a smoke-free Navy Alcohol Rehabilitation program. *Journal Of Substance Abuse Treatment*. 16: 61-69
- 51. Polyzos A, Gennatas C, Veslemes M, Daskalopoulou E, Stamatiadis D, Katsilambros N (1995) The smoking-cessation promotion practices of physician smokers in Greece. *Journal Of Cancer Education: The Official Journal Of The American Association For Cancer Education*. 10: 78-81.
- 52. Prignot J J; Jamart J (2005) What can be learnt from tobacco butts? An observational study in a realistic hospital setting. *The International Journal Of Tuberculosis And Lung Disease: The Official Journal Of The International Union Against Tuberculosis And Lung Disease*. 9: 210-215.
- 53. Prochaska Judith J; Gill Patricia, Hall Sharon M; (2004) Treatment of tobacco use in an inpatient psychiatric setting. *Psychiatric Services (Washington, D.C.)*. 55: 1265-1270.
- 54. Ravara Sofia B; Calheiros Jose M; Aguiar Pedro, Barata Luis Taborda; (2011) Smoking behaviour predicts tobacco control attitudes in a high smoking prevalence hospital: a cross-sectional study in a Portuguese teaching hospital prior to the national smoking ban. *BMC Public Health*. 11: 720-720.
- 55. Rigotti N A; Arnsten J H; McKool K M; Wood-Reid K M; Singer D E; Pasternak R C; (1999) The use of nicotine-replacement therapy by hospitalized smokers. *American Journal Of Preventive Medicine*. 17(4): 255-259.
- 56. Rissel C, Salmon A, Hughes A M; (2000) Evaluation of a (pilot) stage-tailored brief smoking cessation intervention among hospital patients presenting to a hospital pre-admission clinic. *Australian Health Review: A Publication Of The Australian Hospital Association*. 23: 83-93.
- 57. Sarna Linda, Bialous Stella Aguinaga; Wewers Mary Ellen; Froelicher Erika Sivarajan; Danao Leda (2005) Nurses, smoking, and the workplace. *Research In Nursing & Health*. 28(1): 79-90.
- 58. Scharf Deborah, Fabian Tanya, Fichter-DeSando Cecilia, Douaihy Antoine (2011) Nicotine replacement prescribing trends in a large psychiatric hospital, before and after implementation of a hospital-wide smoking ban. Nicotine & Tobacco Research: Official Journal Of The Society For Research On Nicotine And Tobacco. 13: 466-473.
- 59. Sciamanna C N; Stillman F A; Hoch J S; Butler J H; Gass K G; Ford D E; (2000) Opportunities for improving inpatient smoking cessation programs: a community hospital experience. *Preventive Medicine*. 30: 496-503.
- 60. Shmueli Dikla, Fletcher Lindsay, Hall Stephen E; Hall Sharon M; Prochaska Judith J; (2008) Changes in psychiatric patients' thoughts about quitting smoking during a smoke-free hospitalization. *Nicotine & Tobacco Research: Official Journal Of The Society For Research On Nicotine And Tobacco*. 10: 875-881.
- 61. Smith C M; Pristach C A; Cartagena M (1999) Obligatory cessation of smoking by psychiatric inpatients. *Psychiatric Services (Washington, D.C.)*. 50: 91-94.
- 62. Sperber Ami D; Geftler A, Goren M, Cohen H (1995) Medical students' contribution to the development of a smoke-free hospital policy in a university medical centre: A relevant learning experience. *Medical Education*. 29(1): 43-47
- 63. Strobl J, Latter S (1998) Qualified nurse smokers' attitudes towards a hospital smoking ban and its influence on their smoking behaviour. *Journal Of Advanced Nursing*. 27(1): 179-188.
- 64. Stubbs Jean, Haw Camilla, Garner Liz (2004) Survey of staff attitudes to smoking in a large psychiatric hospital. *Psychiatric Bulletin*. 28(6): 204-207.
- 65. Tarbuck P (1996) Smoking with patients: policy vs therapy. *British Journal Of Nursing (Mark Allen Publishing)*. 13(5 (4)): 224-229.
- 66. Taylor N E; Rosenthal R N; Chabus B, Levine S, Hoffman A S; Reynolds J, Santos L, Willets I, Friedman P (1993) The feasibility of smoking bans on psychiatric units. *General Hospital Psychiatry*. 15: 36-40.
- 67. Thompson J R; Stauber C, Phillips B, Tucker T C; (1993) The 1990/91 Kentucky hospital smoking policy survey: a follow-up. *The Journal Of The Kentucky Medical Association*. 91: 48-52.
- 68. Trudeau D L; Isenhart C, Silversmith D (1995) Efficacy of smoking cessation strategies in a treatment program. Journal Of Addictive Diseases. 14(1): 109-116.
- 69. Tsushima W T; Shimizu A A; (1991) Effects of a no-smoking policy upon medical center employees. *The International Journal Of The Addictions*. 26(1): 23-28.
- 70. Vardavas Constantine I; Mpouloukaki Izolde, Linardakis Manolis, Ntzilepi Penelope, Tzanakis Nikos, Kafatos Anthony (2008) Second hand smoke exposure and excess heart disease and lung cancer mortality among hospital staff in Crete, Greece: a case study. *International Journal Of Environmental Research And Public Health*. 5: 125-129.
- 71. Willemsen M C; Görts C A; Van Soelen , P , Jonkers R, Hilberink S R; (2004) Exposure to environmental tobacco smoke (ETS) and determinants of support for complete smoking bans in psychiatric settings. *Tobacco Control*. 13: 180-185.
- 72. Wye Paula M; Bowman Jennifer A; Wiggers John H; Baker Amanda, Knight Jenny, Carr Vaughan J; Terry Margarett, Clancy Richard (2009) Smoking restrictions and treatment for smoking: policies and procedures in psychiatric inpatient units in Australia. *Psychiatric Services (Washington, D.C.)*. 60: 100-107.
- 73. Yaacob I, Abdullah Z A; (1993) Smoking habits and attitudes among doctors in a Malaysian hospital. *The Southeast Asian Journal Of Tropical Medicine And Public Health*. 24(1): 28-31.
- 74. Zołnierczuk-Kieliszek Dorota, Wachowska-Gil Karolina (2004) Attitudes of patients and staff towards tobacco smoking in hospital. *Annales Universitatis Mariae Curie-Skłodowska*. *Sectio D: Medicina*. 59(2): 19-25.

 Zullino Daniele Fabio; Besson Jacques, Favrat Bernard, Krenz Sonia, Zimmermann Gregoire, Schnyder Christiane, Borgeat François (2003) Acceptance of an intended smoking ban in an alcohol dependence clinic. European Psychiatry: The Journal Of The Association Of European Psychiatrists. 18: 255-257.

#### Not secondary health care

- 1. Ashley M J; Bull S B; Pederson L L; (1995) Support among smokers and nonsmokers for restrictions on smoking. *American Journal Of Preventive Medicine*. 11(5): 283-287.
- 2. Batten Liz (1990) Managing change: smoking policies in the NHS.:.
- 3. Blanco-Marquizo Adriana, Goja Beatriz, Peruga Armando, Jones Miranda R; Yuan Jie, Samet Jonathan M; Breysse Patrick N; Navas-Acien Ana (2010) Reduction of secondhand tobacco smoke in public places following national smoke-free legislation in Uruguay. *Tobacco Control*. 19: 231-234.
- 4. Bull S B; Pederson L L; Ashley M J; (1994) Restrictions on smoking: Growth in population support between 1983 and 1991 in Ontario, Canada. *Journal of Public Health Policy*. : .
- 5. CDC (1991) Public Attitudes Regarding Limits on Public Smoking and Regulation of Tobacco Sales and Advertising -- 10 U.S. Communities, 1989. *MMWR Weekly*. 40(21): 344-345,353.
- Clegg Smith Katherine; Siebel Catherine, Pham Luu, Cho Juhee, Singer Rachel Friedman; Chaloupka Frank Joseph; Griswold Michael, Wakefield MelanieAF Affiliation Johns Hopkins Bloomberg School of Publ; (2008) News on Tobacco and Public Attitudes toward Smokefree Air Policies in the United States. *Health Policy*. Apr;86(1): 42-52.
- 7. Dart Gavin S; van Beurden, Eric K, Zask Avigdor, Lord Chalta, Kia Annie M; Tokley Ros (2010) Reduction in staff smoking rates in North Coast Area Health Service, NSW, following the introduction of a smoke-free workplace policy. *New South Wales Public Health Bulletin*. 21: 263-266.
- 8. Gallus Silvano, Rosato Valentina, Zuccaro Piergiorgio, Pacifici Roberta, Colombo Paolo, Manzari Marco, La Vecchia , Carlo (2012) Attitudes towards the extension of smoking restrictions to selected outdoor areas in Italy. *Tobacco Control*. 21: 59-62.
- 9. Gilpin E A; Lee L, Pierce J P; (2004) Changes in population attitudes about where smoking should not be allowed: California versus the rest of the USA. *Tobacco Control*. 13: 38-44.
- 10. Kassab J, Davies C (1992) Smoking prevalence and attitudes of Gwynedd Health Authority staff towards passive smoking and the Authority's non-smoking policy. *English Health Trends*. 24(1): 8-13.
- 11. Ljubicic D, Schneider N K; Vrazic H (2008) Attitudes and knowledge of third year medical students in Croatia about tobacco control strategies: Results of the Global Health Professionals Pilot Survey in Croatia, 2005. *Public Health*. 122: 1339-1342.
- 12. Mullooly J P; Schuman K L; Stevens V J; Glasgow R E; Vogt T M; (1990) Smoking behavior and attitudes of employees of a large HMO before and after a work site ban on cigarette smoking. *Public Health Reports* (Washington, D.C.: 1974). 105: 623-628.
- 13. Nimpitakpong P, Dhippayom T, Chaiyakunapruk N, Aromdee J, Chotbunyong S, Charnnarong S (2010) Compliance of drugstores with a national smoke-free law: a pilot survey. *Public Health*. 124: 131-135.
- 14. Offord K P; Hurt R D; Berge K G; Frusti D K; Schmidt L (1992) Effects of the implementation of a smoke-free policy in a medical center. *Chest*. 102: 1531-1536.
- 15. Stave G M; Jackson G W; (1991) Effect of a total work-site smoking ban on employee smoking and attitudes. Journal Of Occupational Medicine.: Official Publication Of The Industrial Medical Association. 33(8): 884-890.

#### Not conducted in a high-income country (*China, **Thailand)

- 1. *Fraser Trish, Fishburn Burke (2009) *Tobacco-free Healthcare. A tobacco-free futures action guide*. Edinburgh: International Union Against Tuberculosis and Lung Disease.
- 2. **Vitavasiri Chanthana, Pausawasdi Somsri (2010) Implementation of 100% smoke-free hospital in Thailand. Journal Of The Medical Association Of Thailand = Chotmaihet Thangphaet. 93(7): 860-864.
- *Wang Jun-Fang, Ma Shao-Jun, Mei Cui-Zhu, Xu Xue-Fang, Wang Chun-Ping, Yang Gong-Huan (2008) Exploring barriers to implementation of smoking policies: a qualitative study on health professionals from three countylevel hospitals. *Biomedical And Environmental Sciences: BES*. 21(3): 257-263.

#### No barriers/facilitators

- 1. Anderson Kay Lynn; Larrabee June H; (2006) Tobacco ban within a psychiatric hospital. *Journal Of Nursing Care Quality*. 21: 24-29.
- Boomer Melanie Jean; Rissel Chris (2002) An evaluation of a smoke free environment policy in two Sydney hospitals. Australian Health Review: A Publication Of The Australian Hospital Association. 25: 179-184.
- 3. Cole Miranda L; Trigoboff Eileen, Demler Tammie Lee; Opler Lewis A; (2010) Impact of smoking cessation on psychiatric inpatients treated with clozapine or olanzapine. *Journal Of Psychiatric Practice*. 16: 75-81.
- 4. Crofton J, Michell L (1991) Anti-smoking policies and practice in Scottish Health Boards: progress 1985-89. Scottish Tobacco Group. *Health Bulletin*. 49(1): 27-33.

- 5. Donath Carolin, Metz Karin, Chmitorz Andrea, Gradl Sabine, Piontek Daniela, Flöter Stephanie, Kröger Christoph, Reschke Konrad (2009) Prediction of alcohol addicted patients' smoking status through hospital tobacco control policy: A multi-level-analysis. *Drugs: Education, Prevention & Policy*. 16: 53-70.
- 6. Emmons K M; Biener L (1993) The impact of organizational characteristics on smoking policy restrictions in midwestern hospitals. *American Journal Of Health Promotion: AJHP*. 8: 43-49.
- 7. Emmons K M; Cargill B R; Hecht J, Goldstein M, Milman R, Abrams D B; (1998) Characteristics of patients adhering to a hospital's no-smoking policy. *Preventive Medicine*. 27: 846-853.
- 8. Fernández Esteve, Fu Marcela, Martínez Cristina, Martínez-Sánchez Jose M; López María J; Martín-Pujol Anna, Centrich Francesc, Muñoz Glòria, Nebot Manel, Saltó Esteve (2008) Secondhand smoke in hospitals of Catalonia (Spain) before and after a comprehensive ban on smoking at the national level. *Preventive Medicine*. 47: 624-628.
- 9. Gadomski Anne M; Stayton Marti, Krupa Nicole, Jenkins Paul (2010) Implementing a smoke-free medical campus: impact on inpatient and employee outcomes. *Journal Of Hospital Medicine: An Official Publication Of The Society Of Hospital Medicine*. 5: 51-54.
- 10. Gajendra Sangeeta, Ossip Deborah J; Panzer Robert J; McIntosh Scott (2011) Implementing a Smoke-free Campus: a Medical Center initiative. *Journal Of Community Health*. 36: 684-692.
- 11. Garcia M, Mendez E, Martinez C, Peris M, Fernandez E (2006) Implementing and complying with the Smoke-free Hospitals Project in Catalonia, Spain. *European Journal of Cancer Prevention*. 15(5): 446-452.
- 12. Goldstein A O; Westbrook W R; Howell R E; Fischer P M; (1992) Hospital efforts in smoking control: remaining barriers and challenges. *The Journal Of Family Practice*. 34(6): 729-734.
- 13. Hahn E J; Warnick T A; Plemmons S (1999) Smoking cessation in drug treatment programs. *Journal Of Addictive Diseases*. 18: 89-101.
- 14. Harris Grant T; Parle Daniel, Gagné Joseph (2007) Effects of a tobacco ban on long-term psychiatric patients. *The Journal Of Behavioral Health Services & Research*. 34: 43-55.
- 15. Hempel A G; Kownacki R, Malin D H; Ozone S J; Cormack T S; Sandoval I I. I. B. G; Leinbach A E; (2002) Effect of a total smoking ban in a maximum security psychiatric hospital. *Behavioral Sciences and the Law.* 20: 507-522.
- 16. Hollen Vera, Ortiz Glorimar, Schacht Lucille, Mojarrad Maryam G; Lane G Michael, Jr; Parks Joseph J; (2010) Effects of adopting a smoke-free policy in state psychiatric hospitals. *Psychiatric Services (Washington, D.C.)*. 61: 899-904
- 17. Iversen O E; Hafstad A (1996) Non-smoking policies and practices in Norwegian delivery units in 1994. *Tobacco Control*. 5: 139-141.
- 18. Joseph A M; (1993) Nicotine treatment at the Drug Dependency Program of the Minneapolis VA Medical Center. A researcher's perspective. *Journal Of Substance Abuse Treatment*. 10: 147-152.
- 19. Joseph A M; Knapp J M; Nichol K L; Pirie P L; (1995) Determinants of compliance with a national smoke-free hospital standard. *JAMA: The Journal Of The American Medical Association*. 274(6): 491-494.
- 20. Joseph A M; Nichol K L; Anderson H (1993) Effect of treatment for nicotine dependence on alcohol and drug treatment outcomes. *Addictive Behaviors*. 18: 635-644.
- 21. Kales S N; (1993) Smoking restrictions at Boston-area hospitals, 1990-1992. A serial survey. *Chest.* 104: 1589-1591
- 22. Kaplan S L; Busner J, Rogers E, Wassermann E (1990) Patient, parent, and staff attitudes toward allowing adolescent psychiatric inpatients to smoke. *Journal Of The American Academy Of Child And Adolescent Psychiatry*. 29: 925-928.
- 23. Kempf J, Stanley A (1996) Impact of tobacco-free policy on recruitment and retention of adolescents in residential substance abuse treatment. *Journal Of Addictive Diseases*. 15(2): 1-11.
- 24. Knudsen Hannah K; Boyd Sara E; Studts Jamie L; (2010) Substance abuse treatment counselors and tobacco use: a comparison of comprehensive and indoor-only workplace smoking bans. *Nicotine & Tobacco Research: Official Journal Of The Society For Research On Nicotine And Tobacco*. 12: 1151-1155.
- 25. Kvern MA (2006) Smoke Free Grounds Implementation. The 13th World Conference on Tobacco OR Health, July 12-15, 2006, Washington, DC, USA, .
- 26. Lawn Sharon, Campion Jonathan (2010) Factors associated with success of smoke-free initiatives in Australian psychiatric inpatient units. *Psychiatric Services (Washington, D.C.)*. 61: 300-305.
- 27. Lin David, Stahl Douglas C; Iklé David, Grannis Frederic W; Jr (2006) Employee attitudes and smoking behavior at the City of Hope National Medical Center smoke-free campus. *Journal Of The National Comprehensive Cancer Network: JNCCN.* 4(6): 535-542.
- 28. Martinez C, Garcia M, Mendez E, Peris M, Fernandez E (2008) Barriers and challenges for tobacco control in a smoke-free hospital. *Cancer Nursing*. 31(2): 88-94.
- 29. Nagle A L; Schofield M J; Redman S (1996) Smoking on hospital grounds and the impact of outdoor smoke-free zones. *Tobacco Control*. 5: 199-204.
- 30. Neighbor W E; Jr, Stoop D H; Ellsworth A (1994) Smoking cessation counseling among hospitalized smokers. *American Journal Of Preventive Medicine*. 10(3): 140-144.
- 31. Prochaska Judith J; Fletcher Lindsay, Hall Stephen E; Hall Sharon M; (2006) Return to smoking following a smoke-free psychiatric hospitalization. *The American Journal On Addictions / American Academy Of Psychiatrists In Alcoholism And Addictions*. 15: 15-22.

- 32. Quinn J, Inman J D; Fadow P (2000) Results of the conversion to a tobacco-free environment in a state psychiatric hospital. *Administration And Policy In Mental Health*. 27: 451-453.
- 33. Rauter U K; de Nesnera , A , Grandfield S (1997) Up in smoke? Linking patient assaults to a psychiatric hospital's smoking ban. *Journal Of Psychosocial Nursing And Mental Health Services*. 35(6): 35-40.
- 34. Rees Albert Charles; Reehlmann David O; Stewart Diana, Jones Glenn (2008) Banning smoking on a substance abuse treatment unit: does it deter patients?. *The Journal Of The Louisiana State Medical Society: Official Organ Of The Louisiana State Medical Society.* 160(6): 343-347.
- 35. Richter Kimber P; Choi Won S; Alford Daniel P; (2005) Smoking policies in U.S. outpatient drug treatment facilities. *Nicotine & Tobacco Research: Official Journal Of The Society For Research On Nicotine And Tobacco*. 7: 475-480.
- 36. Rigotti N A; Arnsten J H; McKool K M; Wood-Reid K M; Pasternak R C; Singer D E; (2000) Smoking by patients in a smoke-free hospital: prevalence, predictors, and implications. *Preventive Medicine*. 31: 159-166.
- 37. Ripley-Moffitt Carol, Viera Anthony J; Goldstein Adam O; Steiner Julea B; Kramer Kathryn D; (2010) Influence of a tobacco-free hospital campus policy on smoking status of hospital employees. *American Journal Of Health Promotion*: AJHP. 25: e25-e28.
- 38. Rodell Jessica B; Colquitt Jason A; (2009) Looking ahead in times of uncertainty: the role of anticipatory justice in an organizational change context. *The Journal Of Applied Psychology*. 94: 989-1002.
- 39. Rustin T A; (1998) Incorporating nicotine dependence into addiction treatment. *Journal Of Addictive Diseases*. 17: 83-108.
- 40. Ryabik B M; Lippmann S B; Mount R (1994) Implementation of a smoking ban on a locked psychiatric unit. *General Hospital Psychiatry*. 16(3): 200-204.
- 41. Sabidó Meritxell, Sunyer Jordi, Masuet Cristina, Masip Joan (2006) Hospitalized smokers: compliance with a nonsmoking policy and its predictors. *Preventive Medicine*. 43: 113-116.
- 42. Schultz Annette S. H; Bottorff Joan L; Johnson Joy L; (2006) An ethnographic study of tobacco control in hospital settings. *Tobacco Control*. 15(4): 317-322.
- 43. Shetty Abhijeeth, Alex Rajesh, Bloye Darran (2010) The experience of a smoke-free policy in a medium secure hospital. *The Psychiatrist*. 34: . 287-289.
- 44. Sterling R C; Gottheil E, Weinstein S P; Kurtz J W; Menduke H (1994) The effect of a no-smoking policy on recruitment and retention in outpatient cocaine treatment. *Journal Of Addictive Diseases*. 13(4): 161-168.
- 45. Stillman F A; Becker D M; Swank R T; Hantula D, Moses H, Glantz S, Waranch H R; (1990) Ending smoking at the Johns Hopkins Medical Institutions. An evaluation of smoking prevalence and indoor air pollution. *JAMA: The Journal Of The American Medical Association*. 264(12): 1565-1569.
- 46. Stillman F A; Hantula D A; Swank R (1994) Creating a smoke-free hospital: attitudes and smoking behaviors of nurses and physicians. *American Journal Of Health Promotion: AJHP*. 9(2): 108-114.
- 47. Stillman F A; Warshow M, Aguinaga S (1995) Patient Compliance With a Hospital No-smoking Policy. *Tobacco Control.* 4: 145.
- 48. Sureda Xisca, Fu Marcela, López María José; Martínez-Sánchez Jose M; Carabasa Esther, Saltó Esteve, Martínez Cristina, Nebot Manel, Fernández Esteve (2010) Second-hand smoke in hospitals in Catalonia (2009): a cross-sectional study measuring PM2.5 and vapor-phase nicotine. *Environmental Research*. 110(8): 750-755.
- 49. Velasco J, Eells T D; Anderson R, Head M, Ryabik B, Mount R, Lippmann S (1996) A two-year follow-up on the effects of a smoking ban in an inpatient psychiatric service. *Psychiatric Services (Washington, D.C.)*. 47(8): 869-871.
- 50. Vorspan F, Bloch V, Guillem E, Dupuy G, Pirnay S, Jacob N, Lépine J P; (2009) Smoking ban in a psychiatry department: are nonsmoking employees less exposed to environmental tobacco smoke?. *European Psychiatry: The Journal Of The Association Of European Psychiatrists*. 24: 529-532.
- 51. Whitman Marilyn V; Harbison Phillip Adam; (2010) Examining general hospitals' smoke-free policies. *Health Education*. 110: 98-108.
- 52. Zanetti F, Gambi A, Bergamaschi A, Gentilini F, De Luca, G, Monti C, Stampi S (1998) Smoking habits, exposure to passive smoking and attitudes to a non-smoking policy among hospital staff. *Public Health*. 112(1): 57-62.

# Component 3 Smokefree Secondary Care Settings

Review 7

# **APPENDICES**

Draft 3 26th October 2012

**November 2021:** NICE guidelines PH45 (June 2013) and PH48 (November 2013) have been updated and replaced by NG209.

The recommendations labelled [2013] or [2013, amended 2021] in the updated guideline were based on these evidence reviews.

See <a href="https://www.nice.org.uk/guidance/NG209">www.nice.org.uk/guidance/NG209</a> for all the current recommendations and evidence reviews.

# **APPENDIX 1: Summary of Included Study Countries' Smokefree Status**

Country  States/Provinces	Public places with complete national indoor smokefree legislation for Health-Care Facilities at 31 st December 2008 ¹	Public places with complete subnational indoor smokefree legislation for Health-Care Facilities at 31 st December 2008 ¹	Additional Information (from Review 6 and Review 7's included papers)	
Australia	No			
Australian Capital Territory, New South Wales, Northern Territory, Queensland, South Australia, Tasmania, Victoria, Western Australia		Yes (all)	<ul> <li>New South Wales State: legislation introduced in 1988 which required a total prohibition of smoking by all staff, patients and visitors in all hospital buildings and vehicles (Nagle, 1996).</li> <li>Queensland State: As of 2005, there was no formal policy regarding smoking in any acute mental health unit in the State (Campion 2008).</li> <li>South Australia State: Smoking banned inside hospitals in the State 'for many years' but smoking has been allowed outdoors either in defined areas or alternatively, areas where smoking is banned are defined (Jones, 2010).</li> </ul>	
Canada	No			
Alberta, British Columbia, Manitoba, New Brunswick, Newfoundland and Labrador, Northwest Territories, Nova Scotia, Nunavut, Ontario, Prince Edward Island, Quebec, Saskatchewan, Yukon		Yes (all)	<ul> <li>Ontario Province: Tobacco Control Act 1994 banned smoking in all government buildings. Large psychiatric facilities sought and received special dispensation from the Provincial Ministry of Health and Long Term Care to allow patients and some staff to smoke in specially ventilated rooms (Parle, 2004). The Smoke-Free Ontario Act (enacted May 31st 2006) prohibits smoking in all enclosed workplaces and public places in Ontario. All long-term and residential care facilities, including psychiatric facilities, are exempted from this legislation and are permitted to provide controlled designated smoking rooms to allow residents, but not staff, to smoke (Voci, 2010).</li> <li>Calgary City: Calgary Health Region (CHR) went entirely smokefree on May 31st 2002, banning tobacco use indoors as well as on all CHR-owned property. It was the first health region in Canada to do so (Patterson, 2008).</li> </ul>	
Denmark	Yes			

1

¹ **Data Source:** World Health Organization (2009). *WHO Report on the Global Tobacco Epidemic, 2009: Implementing smoke-free environments*. Geneva: World Health Organization. <a href="http://whqlibdoc.who.int/publications/2009/9789241563918">http://whqlibdoc.who.int/publications/2009/9789241563918</a> eng full.pdf. [WHO defines "indoor smokefree" as "Smoking is not allowed at any time in any indoor area under any circumstances"]

TREVIEW 7.7 Appendices			
Greece	No		<ul> <li>Greece enacted legislation (Health Law 76017) in August 2002 prohibiting smoking in all health care centres such as public and private hospitals, health centres and pharmacies [Vardavas, 2009].</li> </ul>
Israel	Yes		<ul> <li>2001 anti-smoking law completely banned smoking in all hospitals in Israel (Donchin, 2004).</li> </ul>
Ireland	Yes		<ul> <li>Legislation banning smoking in indoor workplaces came into force in 2004 [Fitzpatric, 2009].</li> </ul>
Sweden	Yes		<ul> <li>A Tobacco Act was passed in the Swedish Parliament in July 1993 that banned smoking in all buildings providing health care [Tillgren, 1998].</li> </ul>
Switzerland	No		
Ticino		Yes	
UK	Yes		
England , Northern Ireland, Scotland , Wales		Yes (all)	<ul> <li>England and Wales:         <ul> <li>The National Service Framework for Coronary Heart Disease required that by April 2001, all NHS bodies, in collaboration with Local Authorities, must have implemented a smoking policy (Arack, 2009; Bloor, 2006).</li> <li>The 2004 Department of Health White Paper Choosing Health: Making Healthier Choices Easier made a commitment to a smokefree NHS by the end of 2006 (Arack, 2009; Parks, 2009; Praveen, 2009).</li> <li>The Health Act 2006 banned smoking in all enclosed or substantially enclosed public places and workplaces, including health care facilities from July 1st 2007 (Arack, 2009; Cormac, 2010; Garg, 2009; Parks, 2009; Praveen, 2009; Pritchard, 2008; Smith, 2008; Ratschen, 2008). Mental health facilities were granted a temporary exemption for one year during which time designated smoking rooms meeting specified requirements were permitted (Hill, 2007; Praveen, 2009; Pritchard, 2008; Smith, 2008). From July 1st 2008 smoking was banned in any enclosed or substantially enclosed part of mental health establishments (Hill, 2007; Mental Health Foundation, 2009; Pritchard, 2008; Smith, 2008).</li> </ul> </li> <li>Scotland</li> </ul>
			<ul> <li>Legislation banning smoking in enclosed public places came into force in 2006. Psychiatric facilities were one of the few settings exempt from the ban (HUG, 2007; McNeill, 2007)</li> </ul>
USA	No		<ul> <li>In December 1988, officials of the United States Department of Veterans Affairs (VA) announced the goal of establishing smoke-free VA acute care facilities by mid-1989. Psychiatric facilities were excluded from this proclamation (Erwin, 1991).</li> <li>In May 1988 the Surgeon General and the Medicare Administrator sent letters to 7,000 Medicare hospitals asking for action to establish smokefree environments in their facilities (Baile, 1991).</li> <li>A bill requiring all hospitals participating in Federal Health Programs to adopt no-smoking</li> </ul>

Review 7. Appendices		
		policies was introduced in Congress in the late 1980s, but the bill was defeated <b>(Baile, 1991)</b> .
		<ul> <li>The Joint Commission on the Accreditation of HealthCare Organizations (JCAHO) declared that all accredited hospitals in the USA must be smokefree as of January 1992 (Haller, 1996; Ryabik, 1995; Velasco, 1996).</li> </ul>
		<ul> <li>Effective December 31st 1993, the JCAHO introduced indoor restrictions on smoking as a quality indicator (Sheffer, 2009).</li> </ul>
		The JCAHO required all hospitals in the USA to be smokefree from January 1 st 1994
		(Stillman, 1995).
Alaska, Arizona,	Yes	
Arkansas, Colorado,		
Connecticut, Delaware,		
District of Columbia,		
Hawaii, Idaho, Illinois,		
Iowa, Maryland,		
Massachusetts,		
Minnesota, Montana,		
Nebraska, Nevada, New		
Hampshire, New Jersey,		
New Mexico, New York,		
North Dakota, Ohio,		
Oregon, Pennsylvania,		
Rhode Island, South		
Dakota, Tennessee, Utah,		
Washington, Wisconsin		
California, Florida,	No	
Georgia, Kansas,		
Louisiana, Maine,		
Michigan, Mississippi,		
Missouri, North Carolina,		
Oklahoma, Vermont,		
Virginia, West Virginia		
Alabama, Indiana,	Not reported by	
Kentucky, South Carolina,	WHO	
Texas, Wyoming		

# APPENDIX 2: Sample database search strategies for Smokefree strategies and interventions in secondary care settings (Reviews 6 &7)

## **MEDLINE (includes Medline in Process)**

Database host: EBSCO Host Search date: 7/2/2012 Number of records: 4269

#	Query			
	S25 NOT S28 Limiters - Date of Publication from: 19900101-20121231			
S28	S27 NOT S26			
S27	(MH "Animals")			
S26	(MH "Animals") AND (MH "HUMANS")			
S25	S23 or S24			
S24	((S18 OR S19) AND S17)			
S23	(S22 AND S16)			
S22	(S18 or S19 or S20 or S21)			
S21	TI ("acute care" OR "acute service#" OR "acute setting#" OR "acute trust#" OR "ambulance#" OR "health centre#" OR "care centre#" OR "health centre#" OR "care centre#" OR "inhospital" OR "national health service" OR "national health services" OR "secondary care" OR accident OR (acute N2 department#) OR "acute unit#" OR emergency OR "health authorities" OR "health board#" OR "clinical care" OR "clinical unit#" OR "care facilities" OR "care facility" OR "care unit#" OR "care trust" OR "elective care" OR "medical care" OR "health service#" OR "health system#" OR "health trust#" OR "health unit#" OR "health care unit#" OR "health authority" OR hospice# OR hospitalised OR hospitalized OR hospital OR hospitals OR maternity OR prenatal OR perinatal OR antenatal OR obstetric# OR inpatient# OR "prison healthcare" OR "prison health" OR "NHS Trust#" OR outpatient# OR patient# OR psychiatric OR PCTs OR "mental health*" OR (secure W3 unit#) OR surgery OR "residential care" OR "long term care" OR "specialist unit#" OR "specialist care" OR "speciality care" OR "staff residence" OR "staff residency" OR "staff residences" OR "staff accommodation" OR ward#)			
S20	hospitals OR maternity OR nospital OR nospitalised OR nospitalized OR nospital OR hospitals OR maternity OR prenatal OR perinatal OR antenatal OR obstetric# OR inpatient# OR "prison healthcare" OR "prison health" OR "NHS Trust#" OR outpatient# OR patient# OR psychiatric OR PCTs OR "mental health*" OR (secure W3 unit#) OR surgery OR "residential care" OR "long term care" OR "specialist unit#" OR "specialist care" OR "speciality care" OR "staff residence" OR "staff residency" OR "staff residences" OR "staff accommodation" OR ward#)			
S19	(MH "Administrative Personnel") OR (MH "Adolescent, Hospitalized") OR (MH "Cancer Care Facilities") OR (MH "Cardiac Care Facilities") OR (MH "Child, Hospitalized") OR (MH "Emergency Medical Services") OR (MH "Emergency Service, Hospital+") OR (MH "Home Care Services") OR (MH "Home Care Services, Hospital-Based") OR (MH "Hospices") OR (MH "Hospital Administration") OR (MH "Hospital Administrators") OR (MH "Hospital Communication Systems") OR (MH "Hospital Design and Construction") OR (MH "Hospital Units+") OR (MH "Hospitalization+") OR (MH "Hospitals, Chronic Disease") OR (MH "Hospitals, Community") OR (MH "Hospitals, Convalescent") OR (MH "Hospitals, County") OR (MH "Hospitals, District") OR (MH "Hospitals, Federal") OR (MH "Hospitals, General") OR (MH "Hospitals, Isolation") OR (MH "Hospitals, Maternity") OR (MH "Hospitals, Private") OR (MH "Hospitals, Proprietary") OR (MH "Hospitals, Psychiatric") OR (MH "Hospitals, Public") OR (MH "Hospitals, Religious") OR (MH "Hospitals, Rural") OR (MH "Hospitals, Satellite") OR (MH "Hospitals, Special") OR (MH "Hospitals, State") OR (MH "Hospitals, Teaching") OR (MH "Hospitals, University") OR (MH "Hospitals,			

	Urban") OR (MH "Hospitals, Voluntary") OR (MH "Hospitals+") OR (MH "Inpatients") OR (MH "Legislation, Hospital") OR (MH "Maintenance and Engineering, Hospital") OR (MH "Maternal Health Services+") OR (MH "Medical Staff, Hospital") OR (MH "Nurse-Patient Relations") OR (MH "Nursing Staff, Hospital") OR (MH "Obstetrics and Gynecology Department, Hospital") OR (MH "Outpatient Clinics, Hospital+") OR (MH "Outpatients") OR (MH "Patient Acceptance of Health Care") OR (MH "Patient Admission") OR (MH "Patient Advocacy") OR (MH "Patient Compliance") OR (MH "Patients") OR (MH "Personnel, Hospital") OR (MH "Physician-Patient Relations") OR (MH "Psychiatric Department, Hospital") OR (MH "Psychiatric Nursing") OR (MH "Surgicenters") OR (MH "Visitors to Patients")
S18	Environment+")
S17	
	S1 OR S2 OR S3 OR S4 OR S5 OR S6 OR S7 OR S8 OR S9 OR S10 OR S11 OR S15
515	((S13 OR S14) AND S12)
S14	TI (smoking OR tobacco OR cigarette# OR smokers OR smoke OR nonsmoking OR nonsmokers) OR AB (smoking OR tobacco OR cigarette# OR smokers OR smoke OR nonsmoking OR nonsmokers)
C4.	(MH "Smoking") OP (MH "Smoking Coscation") OP (MH "Tobasso Uso Disordor") OP (MH "Tobasso Uso
S13	Cessation")
S12	(MH "Social Control Policies") OR (MH "Social Control, Formal") OR (MH "Legislation as Topic") OR (MH "Legislation, Hospital") OR (MH "Organizational Policy") OR (MH "Public Policy") OR (MH "Health Policy")
S11	(MH "Tobacco Smoke Pollution/LJ") OR (MH "Tobacco Smoke Pollution/PC") OR (MH "Smoking/LJ") OR (MH "Smoking Cessation/LJ")
S10	(TI ((bans OR ban OR banning OR restrict* OR prohibit* OR sanction# OR eliminat* OR remov* OR restrict* OR eradicat* OR sanction* OR curbs OR curb OR curbing OR enforce# OR enforcing OR control* OR prevent*)) N3 (("second hand" N1 smok*) OR (secondhand N1 smok*) OR (passive N1 smok*) OR (environmental N2 smoke) OR "involuntary smoking" OR (pollution N2 tobacco) OR (pollution N2 cigarette#))) OR (AB ((bans OR ban OR banning OR restrict* OR prohibit* OR sanction# OR eliminat* OR remov* OR restrict* OR eradicat* OR sanction* OR curbs OR curb OR curbing OR enforce# OR enforcing OR control* OR prevent*)) N3 (("second hand" N1 smok*) OR (secondhand N1 smok*) OR (passive N1 smok*) OR (environmental N2 smoke) OR "involuntary smoking" OR (pollution N2 tobacco) OR (pollution N2 cigarette#)))
S9	AB ((workplace# OR place# OR zone# OR space# OR facility OR facilities OR area# OR location# OR premises OR propert* OR site# OR building# OR campus* OR ground# OR establishment# OR room# OR shelter# OR environment# OR enclos* OR hospital#) N1 ("non smoking" OR nonsmoking)) OR (AB (smoking OR "smoking break#" OR smoke OR smoker#) N1 (place# OR zone# OR space# OR facility OR facilities OR area# OR location# OR premises OR building# OR room# OR shelter# OR site# OR enclos*))
S8	TI ((workplace# OR place# OR zone# OR space# OR facility OR facilities OR area# OR location# OR premises OR propert* OR site# OR building# OR campus* OR ground# OR establishment# OR room# OR shelter# OR environment# OR enclos* OR hospital#) N1 ("non smoking" OR nonsmoking)) OR (TI (smoking OR "smoking break#" OR smoke OR smoker#) N1 (place# OR zone# OR space# OR facility OR facilities OR area# OR location# OR premises OR building# OR room# OR shelter# OR site# OR enclos*))
S7	(TI ("tobacco control#" OR "cigarette# control#" OR "smoking control#" OR ("control tobacco" OR "control cigarette#" OR "control smoking"))) OR (TI ("control* tobacco" OR "control* cigarette#" OR "control* smoking")) OR (TI ("smoking break#" OR smoke) N2 (control* OR prevent OR preventing OR prevents OR prevention)) OR (TI (tobacco OR cigarette# OR smoking) N2 (prevent OR preventing OR prevents OR prevention)) OR (AB ("tobacco control#" OR "cigarette# control#" OR "smoking control#" OR ("control tobacco" OR "control cigarette#" OR "control smoking"))) OR (AB ("control* tobacco" OR "control* smoking")) OR (AB ("smoking break#" OR smoke) N2 (control* OR prevent OR prevention OR prevention)) OR (AB (tobacco OR cigarette# OR smoking) N2
\$6 \$5	(prevent OR preventing OR prevents OR prevention))  TI ((smoking OR tobacco OR cigarette# OR smokers OR "smoking break#" OR smoke) N3 (bans OR ban OR banning OR restrict* OR prohibit* OR eliminat* OR remov* OR restrict* OR eradicat* OR sanction* OR curbs OR curb OR curbing OR enforce# OR enforcing)) OR AB ((smoking OR tobacco OR cigarette# OR smokers OR "smoking break#" OR smoke) N3 (bans OR ban OR banning OR restrict* OR prohibit* OR eliminat* OR remov* OR restrict* OR eradicat* OR sanction* OR curbs OR curb OR curbing OR enforce# OR enforcing))  TI ((act or acts or policy OR policies OR rule# OR "hospital guideline#" OR law# OR regulation# OR rules

	OR rule OR ordinance# OR legislat* OR code# OR compliance) N3 (smoking OR tobacco OR cigarette# OR smokers OR nonsmoking OR nonsmokers OR smoke)) OR AB ((act or acts or policy OR policies OR rule# OR law# OR regulation# OR rules OR rule OR "hospital guideline#" OR ordinance# OR legislat* OR code# OR compliance) N3 (smoking OR tobacco OR cigarette# OR smokers OR nonsmoking OR nonsmokers OR smoke))
S4	TI ("no smoking" OR antitobacco OR "anti tobacco" OR "antismoking" OR "anti smoking") OR AB ("no smoking" OR antitobacco OR "anti tobacco" OR "antismoking" OR "anti smoking")
S3	TI ("end smoking") OR TI ("ending smoking") OR AB (("end smoking") OR ("ending smoking"))
S2	TI ((tobacco W2 free) OR (cigarette W2 free)) OR AB ((tobacco W2 free) OR (cigarette W2 free))
S1	TI ("smoke free" OR "smoking free" OR smokefree) OR AB ("smoke free" OR "smoking free" OR smokefree)

## Trials Register of Promoting Health Interventions (TRoPHI)

Database host: EPPI-Centre

Database coverage dates: 2005-current

Search date: 14/2/2012

Number of records retrieved: 126

344 Focus of the report: tobacco 823

345 Type(s) of intervention: environmental modification OR legislation OR regulation 387

346 344 AND 345 49

347 Freetext (item record) smokefree 3

351 Freetext (item record) antitobacco 1

352 Freetext (item record) antismoking 16

353 Freetext (item record) "anti smoking" 17

354 Freetext (item record) "anti tobacco" 5

355 Freetext (item record) "smoke free" 23

356 Freetext (item record) "smoking free" 0

357 Freetext (item record) "smokefree" 3

358 Freetext (item record) "tobacco free" 2

359 Freetext (item record) "cigarette free" 0

361 Freetext (item record) "end smoking" 0

362 Freetext (item record) "ending smoking" 0

363 Freetext (item record) "non smoking" 16

364 351 OR 352 OR 353 OR 354 OR 355 OR 356 OR 357 OR 358 OR 359 OR 361 OR 362 OR 363 78

365 Freetext (item record) smoke 134

366 Freetext (item record) smoking 690

367 Freetext (item record) tobacco 270

368 Freetext (item record) "cigarette*" 226

369 Freetext (item record) "environment*" 378

370 365 OR 366 OR 367 OR 368 OR 369 1148

371 Freetext (item record) "ban*" 102

372 Freetext (item record) "prohibit*" 4

373 Freetext (item record) "hospital" 297

374 Freetext (item record) hospitals 46

375 371 OR 372 OR 373 OR 374 420

376 370 AND 375 81

378 364 AND 375 10

379 346 OR 376 OR 378 126

# APPENDIX 3: Inclusion decision questions applied at title and abstract screening stage, with guidance notes (Reviews 6 & 7)

Cr	iterion	Guidance notes	Decision	
1.	YEAR: Was the document published during or after 1990?	Include studies published during or after 1990.	If yes, proceed to 2.	
		Exclude studies before 1990.	If no, use EX1 – NOT YEAR	
2.	LANGUAGE: Was the document published in English?	Include English-language documents.	If yes, proceed to 3.	
		Exclude documents in languages other than English.	If no, use EX2 – NOT LANGUAGE	
3.	RESEARCH: Does the document	Include documents that are primary research, in that data have been collected	If yes, proceed to 4.	
	report on a piece of research?	during that study through interaction with or observation of study participants, or		
		secondary research, such as systematic reviews of the literature.	If no, use EX3 – NOT RESEARCH	
		Examples of non-research documents include opinion pieces, commentaries, or legislation.		
4.	SMOKEFREE: Does the title or abstract refer to smokefree	Include studies of specific activities or strategies designed to support the implementation of smokefree legislation or policies. If the legislation or policy is not	If yes, proceed to 5.	
	strategies or interventions?	explicitly stated, interventions where the removal of second-hand smoke or	If no, use EX4 – NOT	
		environmental tobacco smoke is an explicit aim will be included. Examples of interventions include, but are not restricted to:	SMOKEFREE	
		<ul> <li>restrictions to eliminate smoking on hospital and other secondary care properties and estates, both indoors and outdoors, including signage and enforcement</li> </ul>		
		<ul> <li>restrict ions on staff smoking breaks</li> </ul>		
		<ul> <li>revised job descriptions to include policy enforcement by staff</li> </ul>		
		creation of smokefree 'champions'		
		<ul> <li>campaign and information materials to alert staff and service users of</li> </ul>		
		proposed and impending policy changes		
		<ul> <li>interventions that help people temporarily abstain from smoking whilst</li> </ul>		

		onsite.  Activities/interventions that will not be covered  • Programmes or interventions exclusively aimed at preventing the uptake of tobacco use.  • Programmes or interventions exclusively aimed at supporting tobacco use	
5.	SECONDARY CARE: Was the study conducted in a secondary care setting or with secondary care staff?	Include studies where the smoking policy is conducted in a mental health, acute or maternity secondary care settings. Also include other settings where secondary care staff undertake their work where second-hand smoke may be present.  Secondary care is defined as a service provided by medical specialists who generally do not have first contact with patients—usually referred to by a GP—such as psychiatrist, dermatologist, etc.  Included secondary care settings are the buildings and grounds of hospitals (including accident and emergency departments), psychiatric units, mental health units, secure hospitals, maternity units, outpatient clinics and staff residencies.  The buildings and grounds of prison healthcare units and tertiary care services where secondary healthcare staff are employed, or secondary healthcare is provided, are settings that will be included.  Smokefree legislation in the UK covers enclosed vehicles for paid and voluntary work, thus ambulances and hospital vehicles are also included as settings.	If yes, proceed to 6.  If no, use EX5 – NOT SECONDARY CARE
		<ul> <li>Activities/interventions that will not be covered:</li> <li>Strategies and interventions for ensuring smokefree compliance in primary care settings (e.g., GP surgeries).</li> <li>Studies looking at policies that apply to public spaces more generally (e.g., national legislation banning smoking in all closed public places) - even if the public spaces might include secondary health care settings.</li> </ul>	
6.	COMMUNITY SETTINGS BUT NOT SMOKEFREE: Was the study conducted in a secondary care	Exclude community and private residences settings where it is not EXPLICIT from the study paper's title or abstract that they relate to i) smokefree policies/legislation and ii) the secondary care worker/the type of secondary care delivered.	If yes, proceed to 7.  If no, use EX6 -

	setting (same as Q5), OR in a community or private residence setting AND explicitly refers to smokefree policies and secondary care workers/services?	Include any other type of secondary care setting, or any community and private residences settings where it is that the study relates to i) smokefree policies/legislation and ii) the secondary care worker/the type of secondary care delivered.	COMMUNITY SETTINGS BUT NOT SMOKEFREE
7.	RESEARCH DESIGN: Is the study design a comparison (e.g., controlled trials, before-andafter) and/or views or process evaluation (e.g., interviews, surveys)?	The study must be a comparison design or include views/process data on barriers and facilitators.  Eligible comparison designs: reviews of reviews, systematic reviews and guidelines (including NICE guidelines), randomised controlled trials, controlled trials, controlled before and after studies, interrupted time series, and uncontrolled before and after studies.  Eligible views/process evaluations: This includes trials (controlled and noncontrolled), descriptive studies (including questionnaire surveys, and process evaluations), qualitative studies (including, but not restricted to, ethnographies, phenomenologies, and grounded theory studies), discussion papers or reports, and 'views studies' (which are written based on a multiple perspective approach with an emphasis on guidance for health professionals).  Any studies without these research designs (e.g., single case studies) should be excluded.	If yes, proceed to 8.  If no, use EX7 – NOT RESEARCH DESIGN
8.	EFFECTIVENESS: Does the study evaluate the effectiveness of an intervention?	Include if the study evaluates the effectiveness of an intervention.  The study must evaluate the effectiveness of an intervention (or interventions) either through a comparison with a control group or comparison across time, or through reviews of the evidence. Specifically: reviews of reviews, systematic reviews and guidelines (including NICE guidelines), randomised controlled trials, controlled trials, controlled before and after studies, interrupted time series, and uncontrolled before and after studies.	If yes, use IN1 - EFFECTIVENESS. Then proceed to 9. If no, proceed to 9.
9.	BARRIERS/FACILITATORS: Does the title or abstract include barriers or facilitators (including	Include if the title or abstract includes barriers or facilitators (including knowledge, attitudes and beliefs) of using or implementing an intervention.  The study must include qualitative and/or quantitative evidence of views and	If yes, use IN2 - BARRIERS/FACILITATORS.

knowledge, attitudes and beliefs) of using or implementing smoking cessation interventions/ services?	opinions – questionnaire surveys, process evaluations and qualitative studies; both primary studies and systematic reviews.	End of criteria.
Marker1	Marker for not high income country.  Mark any study that was not conducted in a high income country. High income countries are: Andorra, Aruba, Australia, Austria, Bahamas, The, Bahrain, Barbados, Belgium, Bermuda, Brunei Darussalam, Canada, Cayman Islands, Channel Islands, Croatia, Curaçao, Cyprus, Czech Republic, Denmark, Equatorial Guinea, Estonia, Faeroe Islands, Finland, France, French Polynesia, Germany, Gibraltar, Greece, Greenland, Guam, Hong Kong SAR, China, Hungary, Iceland, Ireland, Isle of Man, Israel, Italy, Japan, Korea, Rep., Kuwait, Liechtenstein, Luxembourg, Macao SAR, China, Malta, Monaco, Netherlands, New Caledonia, New Zealand, Northern Mariana Islands, Norway, Oman, Poland, Portugal, Puerto Rico, Qatar, San Marino, Saudi Arabia, Singapore, Sint Maarten (Dutch part), Slovak Republic, Slovenia, Spain, St. Martin (French part), Sweden, Switzerland, Trinidad and Tobago, Turks and Caicos Islands, United Arab Emirates, United Kingdom, United States, Virgin Islands (U.S.)	

# **APPENDIX 4: Websites search summary (Reviews 6 & 7)**

#	Websites searched	Results
1.	Smoke free http://smokefree.nhs.uk	0
2.	NHS Centre for Smoking Cessation and Training <a href="http://www.ncsct.co.uk/">http://www.ncsct.co.uk/</a>	0
3.	Action on Smoking and Health (ASH) http://www.ash.org.uk	0
4.	Treat tobacco.net <a href="http://www.treatobacco.net/en/index.php">http://www.treatobacco.net/en/index.php</a>	0
5.	Society for Research on Nicotine and Tobacco <a href="http://www.srnt.org">http://www.srnt.org</a>	0
6.	International Union against Cancer <a href="http://www.uicc.org">http://www.uicc.org</a>	0
7.	WHO Tobacco Free Initiative (TIF) <a href="http://www.who.int/tobacco/en">http://www.who.int/tobacco/en</a>	0
8.	International Tobacco Control Policy Evaluation Project	0
	http://www.itcproject.org	
9.	Tobacco Harm Reduction <a href="http://www.tobaccoharmreduction.org/index.htm">http://www.tobaccoharmreduction.org/index.htm</a>	0
10.	Current controlled trials <u>www.controlled-trials.com</u>	0
11.	Association for the treatment of tobacco use and dependence (ATTUD)	0
	www.attud.org	
12.	National Institute on drug abuse- the science of drug abuse and addiction	0
	http://www.nida.nih.gov/nidahome.html	
13.	NICE http://www.nice.org.uk/	0
14.	Public health observatories <a href="http://www.apho.org.uk/resource/advanced.aspx">http://www.apho.org.uk/resource/advanced.aspx</a>	0
15.	Scottish Government http://www.scotland.gov.uk/topics/research	0
16.	Welsh Government <a href="http://wales.gov.uk/">http://wales.gov.uk/</a>	0
17.	NHS Evidence <a href="https://www.evidence.nhs.uk/">https://www.evidence.nhs.uk/</a>	1
18.	Joseph Rowntree Foundation <a href="http://www.jrf.org.uk/publications">http://www.jrf.org.uk/publications</a>	0
19.	UK Centre for Tobacco Control Studies <a href="http://www.ukctcs.org/ukctcs/index.aspx">http://www.ukctcs.org/ukctcs/index.aspx</a>	0
20.	World Conference on Tobacco or Health abstracts from 2006, 2009, 2012	57
	conferences	
21.	Globalink http://www.globalink.org/	0
22.	CDC tobacco control and prevention <a href="http://www.cdc.gov/tobacco/">http://www.cdc.gov/tobacco/</a>	1
23.	Canadian Council for Tobacco Control	11
	http://www.cctc.ca/cctc/EN/tcrc/articles/tcarticle.2010-12-24.4349020582	
24.	Tobacco Information Scotland	0
	http://www.tobaccoinscotland.com/page.cfm?pageid=71	
Total	number of records found	70

# APPENDIX 5: Inclusion decision questions applied at full text screening stage, with guidance notes (Reviews 6 & 7)

## Notes:

- Shading: reviews 6 & 7; review 6 only; review 7 only
- Each study should have either **one** EX1-EX5 code or **two** review-specific codes

Cri	terion	Guidance notes	Decision
1.	YEAR: Was the document published during or after	Include studies published during or after 1990.	If yes, proceed to 2.
	1990?	Exclude studies before 1990.	If no, use EX1 on FT – NOT YEAR
2.	LANGUAGE: Was the document published in	Include English-language documents.	If yes, proceed to 3.
	English?	Exclude documents in languages other than English.	If no, use EX2 on FT – NOT LANGUAGE
3.	RESEARCH: Does the document report on a	Include documents that are primary research, in that data have been collected during that study through interaction with or observation of study participants.	If yes, proceed to 4.
	piece of primary research?	Exclude reviews but mark systematic reviews to be checked for relevant included studies for Reviews 6 and 7.	If no, use EX3 on FT – NOT PRIMARY RESEARCH & mark if a systematic review
		Examples of non-research documents include opinion pieces, commentaries, or legislation.	a
Mar	ker 1: Review	Review excluded but the included studies are to be checked for relevant studies for our reviews.	
4.	SMOKEFREE: Does the document examine	Include studies that examine smokefree legislation or policies or a smokefree intervention(s).	If yes, proceed to 5.
	smokefree legislation, smokefree policy(ies) or smokefree intervention(s)?	If the legislation or policy is not explicitly stated, examination of interventions where the removal of second-hand smoke or environmental tobacco smoke is an explicit aim will be included. Examples of interventions include, but are not restricted to:  • restrictions to eliminate smoking on hospital and other secondary care properties and estates, both indoors and outdoors, including signage and enforcement  • restrictions on staff smoking breaks  • revised job descriptions to include policy enforcement by staff  • creation of smokefree 'champions'  • campaign and information materials to alert staff and service users of proposed and impending policy changes	If no, use EX4 on FT – NOT EXAMINING SMOKEFREE

interventions that help people temporarily abstain from smoking whilst onsite.	
Exclude: activities/interventions that will not be covered	
Programmes or interventions exclusively aimed at preventing the uptake of tobacco use.	
Programmes or interventions exclusively aimed at supporting tobacco use cessation.	
Exclude studies that do not mention smokefree legislation or policies or a smokefree intervention(s). Also exclude studies conducted in smokefree contexts and settings but which do not examine smokefree implementation process and effect.	
5. SECONDARY CARE: Was the Include studies where the smoking policy is conducted in a mental health, acute or maternity secondary If yes, proceed to 6.	
study conducted in a care settings. Also include other settings where secondary care staff undertake their work where second-	
secondary care setting or hand smoke may be present.  If no, use EX5 on FT – N	IOT
with secondary care staff, users or visitors?  Secondary care is defined as a service provided by medical specialists who generally do not have first contact with patients—usually referred to by a GP—such as psychiatrist, dermatologist, etc.	
<ul> <li>Included secondary care settings are the buildings and grounds of hospitals (including accident</li> </ul>	
and emergency departments), psychiatric units, mental health units, secure hospitals, maternity	
units, outpatient clinics and staff residencies.	
The buildings and grounds of prison healthcare units and tertiary care services where secondary	
healthcare staff are employed, or secondary healthcare is provided, are settings that will be included.	
Smokefree legislation in the UK covers enclosed vehicles for paid and voluntary work, thus ambulances and hospital vehicles are also included as settings.	
Activities/interventions that will not be covered:	
<ul> <li>Strategies and interventions for ensuring smokefree compliance in primary care settings (e.g., GP surgeries).</li> </ul>	
Studies looking at policies that apply to public spaces more generally (e.g., national legislation	
banning smoking in all closed public places) - even if the public spaces might include secondary health care settings.	
6. EVALUATION OF Include evaluations of specific activities or strategies designed to support the compliance with or If yes proceed to 7	
EFFECTIVENESS: Does the implementation of smokefree legislation or policies. If the legislation or policy is not explicitly stated,	
study evaluate the interventions where the removal of second-hand smoke or environmental tobacco smoke is an explicit If no, use Rev 6:EX6 on	
effectiveness of aim will be included. Examples of interventions include, but are not restricted to:	TIVENESS.
strategy/ies or • restrictions to eliminate smoking on hospital and other secondary care properties and estates, Then proceed to 8.	
intervention/s to support both indoors and outdoors, including signage and enforcement	
compliance/implementatio • restrictions on staff smoking breaks	

7. RESEARCH DESIGN: Is the study design a comparison (e.g., controlled trials, before-and-after)?	<ul> <li>revised job descriptions to include policy enforcement by staff</li> <li>creation of smokefree 'champions'</li> <li>campaign and information materials to alert staff and service users of proposed and impending policy changes</li> <li>interventions that help people temporarily abstain from smoking whilst onsite.</li> <li>Activities/interventions that will not be covered</li> <li>Programmes or interventions exclusively aimed at preventing the uptake of tobacco use.</li> <li>Programmes or interventions exclusively aimed at supporting tobacco use cessation.</li> <li>Exclude studies that do not evaluate a strategy or intervention to support compliance or implementation with smokefree legislation or policy.</li> <li>The study must be a comparison design.</li> <li>Eligible comparison designs: guidelines (including NICE guidelines), randomised controlled trials, controlled trials, controlled before and after studies.</li> <li>Any studies without these research designs (e.g., single case studies) should be excluded at this stage. However retrospective comparison studies which include self-report behaviour and/or perceptions of compliance post-implementation could provide a valid measure of effectiveness and should be marked so they can be retrieved for Review 6 later if deemed necessary.</li> </ul>	If yes, use Rev 6:IN1 on FT – EFFECTIVENESS REVIEW. Then proceed to 8.  If no, use Rev 6:EX7 on FT – NOT RESEARCH DESIGN & mark if retrospective comparison study and proceed to 8.
Marker 2: Retrospective comparison	Retrospective comparison study which includes self-report behaviour and/or perceptions of compliance post-implementation provide a less robust yet valid measure of effectiveness.  These studies should be given a marker so they can be retrieved for Review 6 later if deemed necessary	
8. COUNTRY: Was the study conducted in a high income country(ies)?	Include any study that was conducted in a high income country(ies). High income countries are: Andorra, Aruba, Australia, Austria, Bahamas, The, Bahrain, Barbados, Belgium, Bermuda, Brunei Darussalam, Canada, Cayman Islands, Channel Islands, Croatia, Curaçao, Cyprus, Czech Republic, Denmark, Equatorial Guinea, Estonia, Faeroe Islands, Finland, France, French Polynesia, Germany, Gibraltar, Greece, Greenland, Guam, Hong Kong SAR, China, Hungary, Iceland, Ireland, Isle of Man, Israel, Italy, Japan, Korea, Rep., Kuwait, Liechtenstein, Luxembourg, Macao SAR, China, Malta, Monaco, Netherlands, New Caledonia, New Zealand, Northern Mariana Islands, Norway, Oman, Poland, Portugal, Puerto Rico, Qatar, San Marino, Saudi Arabia, Singapore, Sint Maarten (Dutch part), Slovak Republic, Slovenia, Spain, St. Martin (French part), Sweden, Switzerland, Trinidad and Tobago, Turks and Caicos Islands, United Arab Emirates, United Kingdom, United States, Virgin Islands (U.S.)	If yes, proceed to 9  If no, use Rev7:EX8 on FT – NOT HI COUNTRY

	If a study was conducted in a mixture of high and non-high income countries, include the study.  Exclude studies conducted in countries not in this list.	
9. BARRIERS/FACILITATORS:  Does the document include barriers or facilitators	Include if the document includes barriers or facilitators (including knowledge, attitudes and beliefs) to implementing or complying with smokefree policies/legislation or smokefree interventions.	If yes, use Rev 7:IN2 on FT – BARRIERS/FACILITATORS REVIEW.
(including knowledge, attitudes and beliefs) to implementing or complying with smokefree policies/legislation or smokefree interventions?	The study must include qualitative and/or quantitative evidence of views and opinions – questionnaire surveys, process evaluations and qualitative studies. This includes trials (controlled and non-controlled), descriptive studies (including questionnaire surveys, and process evaluations), qualitative studies (including, but not restricted to, ethnographies, phenomenologies, and grounded theory studies), discussion papers or reports, and 'views studies' (which are written based on a multiple perspective approach with an emphasis on guidance for health professionals)  Relevant data may come from papers from process or implementation issues encountered in trials.	If no, use Rev 7:EX9 on FT – NO BARRIERS/FACILITATORS End of criteria.
QUERY on FT	Query for team discussion	
Marker 3	Smoking cessation interventions in acute & maternity care	
Marker 4	Smoking cessation interventions in mental health care	
Marker 5	Cost-effectiveness	
Marker 6	Useful background information	

## **APPENDIX 6: Quality Assessment Details for Review 7 Included Studies**

## Theoretical approach

- 1. Is a qualitative approach appropriate? (a Appropriate, b Inappropriate, c Not sure)
- 2. Is the study clear in what it seeks to do? (a Clear, b Unclear, c Mixed)

#### Study design

3. How defensible/rigorous is the research design/methodology? (a Defensible, b Indefensible, c Not sure)

#### Data collection

4. How well was the data collection carried out? (a Appropriately, b Inappropriately, c Not sure/inadequately reported)

#### **Trustworthiness**

- 5. Is the role of the researcher clearly described? (a Clearly described, b Unclear, c Not described)
- 6. Is the context clearly described? (a Clear, b Unclear, c Not sure)
- 7. Were the methods reliable? (a Reliable, b Unreliable, c Not sure)

#### **Analysis**

- 8. Is the data analysis sufficiently rigorous? (a Rigorous, b Not rigorous, c Not sure/not reported)
- 9. Are the data 'rich'? (a Rich, b Poor, c Not sure/not reported)
- 10. Is the analysis reliable? (a Reliable, b Unreliable, c Not sure/not reported)

- 11. Are the findings convincing? (a Convincing, b Not convincing, c Not sure)
- 12. Are the findings relevant to the aims of the study? (a Relevant, b Irrelevant, c Partially relevant)
- 13. Conclusions (a Adequate, b Inadequate, c Not sure)

#### **Ethics**

14. How clear and coherent is the reporting of ethics? (a Appropriate, b Inappropriate, c Not sure/not reported)

#### **Overall assessment**

- 15. As far as can be ascertained from the paper, how well was the study conducted?
- ++ All or most of the checklist criteria have been fulfilled, where they have not been fulfilled the conclusions are very unlikely to alter.
- + Some of the checklist criteria have been fulfilled, where they have not been fulfilled, or not adequately described, the conclusions are unlikely to alter.
- Few or no checklist criteria have been fulfilled and the conclusions are likely or very likely to alter.

NR not reported

**NA** not applicable

Title	1	2	3	4	5	6	7	8	9	10	11	12	13	14	15
Arack (2009)	а	а	С	С	С	b	С	С	b	С	С	а	а	а	-
Campion (2008)	а	а	b	С	С	а	С	С	а	С	а	а	а	С	+
Cooke (1991)	С	b	b	С	С	С	С	С	b	С	С	а	а	С	-
															This paper is a case study, with no methodology reported, so it has achieved a low score on these criteria. Despite this, it still has some interesting barriers and facilitators information.
Drach (2012)	а	b	С	С	b	b	С	С	b	С	С	а	а	а	-
Fitzpatrick (2009)	а	а	С	С	С	b	С	С	а	С	а	а	а	а	+
															Methodology not described.
HUG (2007)	а	а	b	С	С	b	С	С	а	С	С	а	а	С	-
Jessup (2007)	а	а	а	а	С	а	а	а	а	a	а	а	а	а	++
Johnson (2010)	а	а	а	а	а	а	а	а	а	a	а	а	а	а	++
Karan (1993)	а	b	b	С	С	b	С	С	а	С	С	С	а	С	-
Kotz (1993)	С	b	С	С	С	b	С	С	С	С	С	С	а	С	-

Review 7: Appendices

neview 7. Appendices															This is a case study with no information on data collection, study methodology, so it scores low on these criteria, however it does have useful barriers and facilitators information.
McNeill (2007)	а	а	С	С	С	b	С	С	С	С	а	а	а	а	+
Mental Health Foundation (2009)	а	С	С	b	С	С	С	С	а	С	а	а	а	С	+ Although the methodology is flawed, the data is rich.
Parle (2004)	С	b	С	С	С	b	С	С	а	С	С	а	С	С	- This is a case study, so it has not scored very highly on these criteria, but it has useful barriers and facilitators data.
Patterson (2008)	а	b	а	а	а	а	а	а	а	а	а	а	а	a	++
Pritchard (2008)	а	а	а	а	а	а	а	а	а	а	а	а	а	а	++
Ratschen (2008)	а	а	С	С	С	b	а	С	а	С	а	а	а	а	+
Ratschen (2009a)	а	а	а	а	а	а	а	а	а	а	а	а	а	а	++
Ratschen (2010)	а	а	а	а	а	а	а	а	а	а	а	а	а	а	++
Schultz (2011)	а	а	а	а	b	b	а	а	а	а	а	а	а	а	++
Seymour (2000)	а	С	С	С	С	b	С	С	а	С	а	а	а	С	-
Sheffer (2009)	а	С	а	а	С	b	С	С	b	С	С	а	а	а	+
Tillgren (1998)	а	С	С	С	С	b	С	С	b	С	а	а	а	С	-
Wareing (2012)	а	а	С	С	а	b	С	С	b	С	С	а	а	С	+
Wheeler (2007)	а	С	С	С	С	b	С	С	b	С	а	а	а	а	-

- 1.1 Is the source population or source area well described?
- 1.2 Is the eligible population or area representative of the source population or area?
- 1.3 Do the selected participants or areas represent the eligible population or area?
- 2.1 Selection of exposure (and comparison) group. How was selection bias minimised?
- 2.2 Was the selection of explanatory variables based on a sound theoretical basis?
- 2.3 Was the contamination acceptably low?
- 2.4 How well were likely confounding factors identified and controlled?
- 2.5 Is the setting applicable to the UK?
- 3.1 Were the outcome measures and procedures reliable?
- 3.2 Were all outcome measurements complete?
- 3.3 Were all the important outcomes assessed?
- 3.4 Was there a similar follow-up time in exposure and comparison groups?
- 3.5 Was follow-up time meaningful?
- 4.1 Was the study sufficiently powered to detect an intervention effect (if one exists)?

- 4.2 Were multiple explanatory variables considered in the analyses?
- 4.3 Were the analytical methods appropriate?
- 4.4 Was the precision of association given or calculable? Is association meaningful?
- 5.1 Are the study results internally valid (i.e. unbiased)?
- 5.2 Are the findings generalisable to the source population (i.e. externally valid)?
- ++ for that aspect, the study has been designed/conducted in such a way as to minimise the risk of bias
- + the answer is not clear from the way the study is reported, or that the study may not have addressed all potential sources of bias for that aspect
- for those aspects of the study design in which significant sources of bias may persist

NR not reportedNA not applicable

Title	1.1	1.2	1.3	2.1	2.2	2.3	2.4	2.5	3.1	3.2	3.3	3.4	3.5	4.1	4.2	4.3	4.4	5.1	5.2
Arack (2009)	+	NA	NR	NA	NA	NA	NA	++	-	+	+	NA	NA	NR	NA	NR	NA	-	-
Baile (1991)	++	-	NR	NA	NA	NA	NA	-	+	+	NA	NA	NA	NA	NA	NR	NA	+	-
Bloor (2006)	++	++	+	NA	NA	NA	NR	++	+	+	+	NA	NA	NR	NA	-	-	+ Limited reporting of analysis and any confounders makes internal validity unclear; no control group.	+ Source population's demographics provided - excluding smoking behaviour.
Cormac (2010)	+	++	+	NA	NA	NA	NR	++	+	++	++	NA	++	NR	NA	++	+	+	+
Daughton (1992)	1	++	-	NA	NA	NA	NR	-	-	+	+	NA	+	NR	NA	++	++	- demographic data not collected; no control group	source population not described; potential selection/respondent bias
Donchin (2004)	++	+	++	NA	NA	NA	NR	+	+	NR	+	NA	+	NR	NA	++	++	+ no control group for temporal confounders	+
Erwin	++	++	+	NA	NA	NA	NR	-	-	NR	+	NA	+	NR	NA	NR	NR	-	+

(1991)	PPCII																	Data analysis unreported	
Etter (2008)	++	++	+	NA	NA	NA	NR	+		+	+	NA	+		NA	+	++		+
Litter (2008)			_	INA	INA	IVA	INIX	_		_	-	INA			INA	_		follow-up measures taken 3-5	Small sample size
																		months post-total ban, subject	Sman sample size
																		selection was consistent with no	
																		significant diffs btw group	
																		demogs	
Fitzpatrick (2009)	++	+	+	NA	NA	NA	NA	++	+	+	NA	NA	NA	NA	NA	NR	NA	+	+
Garg (2009)	++	+	+	NA	NA	NA	NR	++	-	++	+	NA	NA	NR	NA	-	+	+	+
																		Reliability and validation of	No demographics for non-
																		outcome measures limited; social	responders but self-report
																		desirability/interviewer bias may	smoking rates of respondents
																		be a factor; no control group.	(30%) slightly higher than UK general population.
Haller	+	++	++	+	NA	NA	NR	-	+	NR	+	NA	++	NR	NA	++	++	+	+
(1996)																		Risk self-selection bias,	
																		unvalidated outcome measures,	
																		no control group	
Hill (2007)	++	++	++	NA	NA	NA	NA	++	+	+	NA	NA	NA	NA	NA	+	NA	++	++
Hudzinski	+	++	-	NA	NA	NA	-	+	+	NR	+	NA	+	NR	NA	+	-	+	+
(1990)																		Same sample but may have	
																		become desensitised to	
(2010)				21.0		212				21.0	212			212	212	NID		questionnaire; no control group	
Jones (2010)	+	++	++	NA	NA	NA	NA	+	+	NA	NA	NA	NA	NA	NA	NR	NA	+	+
Kannegaard (2005)	++	++	++	NA	NA	NA	NA	+	++	NA	NA	NA	-	NR	NA	++	NA	++	++
Lewis (2011)	-	++	-	NA	NA	NA	NA	++	+	NA	NA	NA	NA	NA	NA	++	NA	+	+
Matthews	+	-	-	NA	NA	NA	NR	-	-	NR	+	NA	++	NR	NA	++	++	-	-
(2005)																		Paper lacks detail on	Patient source population
																		methods/analysis to answer this	possibly; no details to assess this for staff source population
Parks (2009)	++	++	++	NA	NA	NA	NA	++	++	-	NA	NA	NA	NA	NA	++	NA	+	++
Patten	+	++	-	NA	NA	NA	NR	+	+	NR	+	NA	++	NR	NA	++	++	+	+
(1995)																		risk self-selection bias,	patient chart data possibly, not
																		unvalidated outcome measures,	staff and patient survey results
																		no control group	
Praveen (2009)	-	NR	-	NA	NA	NA	NA	++	++	NA	NA	NA	NA	NA	NA	NR	NA	+	-
	++		_	NA	NA	NA	NR	++		+	+	NA	NA	NR	NA	NR		+	+
Ratschen	++	++	+	IVA	IVA	INA	INK	++		+	+	IVA	IVA	INK	IVA	INK	_	Т	T

(2008)																		Possible respondent reporting	reasonable interview and survey
																		bias	response rate however based on 1 employee's observations per hospital (survey); triangulated
5																			study design
Ratschen (2009b)	++	++	+	NA	NA	NA	NA	++	++	NA	NA	NA	NA	NA	NA	++	NA	++	++
Rosen (1995)	++	++	+	NA	NA	NA	NR	+	-	++	+	NA	NA	NR	NA	++	++	+ Potential self selection bias; no control group for temporal confounders	+
Sheffer (2009)	+	++	NR	NA	NA	NA	NA	-	++	++	NA	NA	++	NA	NA	++	NA	+	+
Shipley (2008)	++	+	++	NA	NA	NA	NR	++	+	++	++	NA	NA	NR	NA	+	+	+ No control group for temporal trends	+ 100% participation, full time acute nursing & medical staff only
Smith (2008)	+	++	++	NA	NA	NA	NA	++	+	NA	NA	NA	NA	NA	NA	++	NA	+	++
Steiner (1991)	+	+	+	NA	NA	NA	NA	-	NR	NA	NA	NA	++	NA	NA	NR	NA	+	+
Steiner (2009)	+	++	+	NA	NA	NA	NA	-	+	-	NA	NA	NA	NA	NA	++	NA	+	+
Stillman (1995)	++	++	+	NR	+	NA	+	+	+	-	+	NA	+	++	+	++	+	+ That the participants were recruited from a smoking cessation counselling programme	+
Ullén (2002)	+	+	+	NA	NA	NA	NA	+	+	NA	NA	NA	NA	NR	NA	NR	NA	+	+
Vardavas (2009)	++	+	+	NA	NA	NA	NR	-	-	++	+	NA	NA	NR	NA	+	-	- Self report smoking, other measures not validated, few p values reported, no control group	+ non full-time staff excluded
Voci (2010)	+	++	-	NA	NA	NA	NA	-	++	NA	NA	NA	NA	NA	NA	++	NA	++	-
Wheeler (2007)	+	++	+	NA	NA	NA	NR	+	+	NR	+	NA	+	NR	NA	++	-	- Limited reporting as many measures/parts to the study; self- selection bias; no control group	+
Wye (2010)	++	++	+	NA	NA	NA	NA	+	++	NA	NA	NA	NA	NA	NA	++	NA	++	++

# **APPENDIX 7: Evidence Tables for Review 7 Included Qualitative Studies**

Study details	Research parameters	Population and sample selection	Smokefree	Outcomes and methods of analysis	Results	Notes
Authors  Arack et al  Year  2009  Aim of study  To explore the effects of a complete smoking ban at an NHS trust, focusing on the attitudes, compliance and smoking behaviour of NHS staff on the smoke-free NHS policy.  Study design  Cross-sectional study  Quality score	What was/were the research questions: Not reported What theoretical approach does the study take: Not stated Setting Isle of Wight NHS Acute Trust. How were the data collected: What method(s): Questionnaires: openended questions When: Not stated By Whom: Not stated	Country England Secondary Care Setting Both What population were the sample recruited from: Staff 11,000 NHS Acute Trust staff Source population demographics Occupation Acute Trust staff How were they recruited: 'Opportunity sample'. Participants recruited through hospital wards and departments that demonstrated an interest in taking part. How many participants were recruited: Total sample n=160 89% female. 91% Caucasian, 4.5% Asian-Indian, 1.3% Asian- other, 1.3% black African, 0.6% other. 48.4% never smokers, 27% ex-smokers, 19.5% smokers, 5% occasional smokers.	Smokefree: Implementation stage: Smokefree in place January 2006 Fieldwork stage: After implementation — single time-point May 2007 Where: Not reported Coverage: Not reported Supporting strategies: Not reported	Brief description of method and process of analysis: Thematic analysis	Key themes/findings relevant to this review: Attitudes to smokefree Staff Beliefs - people's rights Smokers' right to smoke Beliefs - effects of smokefree on patients, staff & visitors "Smokefree results in changed patient aggression/management issues" Planning & resource issues Staff workload/resourcing Smoking cessation services Other factors Safety issues	Limitations identified by author(s): Possibility of participation bias. Limited sample size. No objective measures of health behaviour.  Recommendations for future research: Further research on the effects of the smoking ban: objective measures of health and focus groups to collect information on attitudes, compliance and health behaviour of NHS staff. Studies targeting different ethnic groups. Development of a standardised attitude scale on smoking behaviour to help support and evaluate workplace smokefree policies. Source of funding: Not reported

Authors  McNeill, Bauld & Ferguson Year 2007 Aim of study To summarise available evidence on tobacco use and tobacco-related harm in psychiatric services. To explore the views of stakeholders. To examine how different services across the UK had addressed the range of issues around smoking in	What was/were the research questions: Not reported What theoretical approach does the study take: Case study(ies) Setting Mental health services in Scotland. How were the data collected: What method(s): Interviews Observation When: Not stated By Whom: Not stated	Occupational groups: 38% nursing, 30.9% admin/clerical, 17.8% allied health professions, 2.0% science and professional, 5.3% technical, 3.9% medical, 1.3% auxiliary.  Were there specific inclusion/exclusion criteria: Inclusion criteria not reported Exclusion criteria not reported % participation agreement 45%  Country Scotland Secondary Care Setting Mental Health What population were the sample recruited from: Staff Professionals involved in managing, delivering or supporting mental health services in Scotland. Source population demographics Occupation Professionals involved in managing, delivering or supporting mental health services in Scotland. Source population demographics Occupation Professionals involved in managing, delivering or supporting mental health services in	Smokefree: Implementation stage: Recent UK mental health setting Fieldwork stage: Before implementation — single time-point December 2006-March 2007 After implementation — single time-point Only for case studies Where: Mental Health Coverage: Not applicable.	Brief description of method and process of analysis:  Detailed notes were taken during and following each interview. These notes formed the basis for thematic data analysis with the framework approach commonly used in applied policy research.	Key themes/findings relevant to this review: Attitudes to smokefree Staff Beliefs - people's rights Smokers' right to smoke Beliefs - effects of smokefree on patients, staff & visitors "Smokefree results in changed patient aggression/management issues" "Smokefree results in changed medication issues" "Smokefree affects patient recruitment & retention" "Smokefree affects staff"	Limitations identified by author(s): Findings based on expectations not experiences and limited to staff views - no client perspective provided  Evidence gaps and/or recommendations for future research: None reported Source of funding: Government
------------------------------------------------------------------------------------------------------------------------------------------------------------------------------------------------------------------------------------------------------------------------------------------------------	------------------------------------------------------------------------------------------------------------------------------------------------------------------------------------------------------------------------------------------------------------------------	------------------------------------------------------------------------------------------------------------------------------------------------------------------------------------------------------------------------------------------------------------------------------------------------------------------------------------------------------------------------------------------------------------------------------------------------------------------------------------------------------------------------------------------------------------------------------------------------------------------------------------------------------------------------------------------------------------------------------------------------------------------------------------------------------------------	--------------------------------------------------------------------------------------------------------------------------------------------------------------------------------------------------------------------------------------------------------------------	----------------------------------------------------------------------------------------------------------------------------------------------------------------------------------------------------------------------------------------------------	---------------------------------------------------------------------------------------------------------------------------------------------------------------------------------------------------------------------------------------------------------------------------------------------------------------------------------------------------------------------------------------------	--------------------------------------------------------------------------------------------------------------------------------------------------------------------------------------------------------------------------------------------------------

Aim of study The aim of the paper is to describe the introduction, trial and termination of a smoke-free policy  The aim of the paper is to describe the introduction, trial and termination of a smoke-free policy  The aim of the paper is to describe the sample recruited from:  Not stated  Setting  Mental Health  What population were the sample recruited from:  Key informants  Source population demographics  None reported  Fieldwork stage:  After implementation – single time-point  Where:  Mental Health  Where:  Mental Health  Where:  Mental Health  Where:  Mental Health  Coverage:  None reported  Source of fundir	Review 7: Append	iiccs		T	1		
Study design Case study Interview study Quality score  +  How many participants were recruited: Total sample Key informant interviews: I thenthis pressionals Case study interviews: I thenthe pressionals Case study interviews: I thenthe pressionals Case study interviews: I thenthe pressionals Case study interviews: I thenthe pressionals Case study interviews: I thenthe pressionals Case study interviews: I thenthe pressionals Case study interviews: I thenthe pressionals Case study interviews: I thenthe pressionals Case study interviews: I thenthe pressionals Case study interviews: I thenthe pressionals Case study interviews: I thenthe pressionals Case study interviews: I thenthe pressionals Case study interviews: I thenthe pressionals Case study interviews: I thenthe pressionals Case study interviews: I thenthe pressionals Case study interviews: I thenthe pressionals Case study interviews: I thenthe pressionals Case study interviews: I thenthe pressionals Case study interviews: I thenthe pressionals Case study interviews: I thenthe pressionals Case study interviews: I thenthe pressionals Case study interviews: I thenthe pressionals Case study interviews: I thenthe pressionals Case study interviews: I thenthe pressionals Case study interviews: I thenthe pressionals Case study interviews: I thenthe pressionals Case study interviews: I thenthe pressionals Case study interviews: I thenthe pressionals Case study interviews: I thenthe pressionals Case study interviews: I thenthe pressionals Case study interviews: I thenthe pressionals Case study interviews: I thenthe pressionals Case study interviews: I thenthe pressionals Case study interviews: I thenthe pressionals Case study interviews: I thenthe pressionals Case study interviews: I thenthe pressionals Case study interviews: I thenthe pressionals Case study interviews: I thenthe pressionals Case study interviews: I thenthe pressionals Case study interviews: I thenthe pressionals Case study interviews: I thenthe pressionals Case study interviews: I thenthe pressional			Scotland.				
Case study   Interview study   Capality score   Health Scottland and the Scottland and the Scottland and the Scottland and the Scottland and the Scottland and the Scottland and the Scottland and the Scottland and the Scottland and the Scottland and the Scottland and the Scottland and the Scottland and the Scottland services   Staff workload/resourcing   Staff training   Smoking cessation   Staff training   Staff training   Smoking cessation   Staff training   Smoking cessation   Staff training   Staff	services.		How were they recruited:			effects	
Interview study Quality score  Interview study Quality score  Who many participants were recruited: Total sample Rey informant interviews: Interviews with various stoff members. Were there specific inclusion criteria not reported Exclusion criteria not reported Exclusion criteria not reported What theoretical Authors Campion et al Year 2008 What theoretical Aim of study Aim of study Aim of study Aim of study Aim of study Aim of study Aim of study Aim of study Aim of study Aim of study Aim of study Aim of study Aim of study Aim of study Aim of study Aim of study Aim of study Aim of study Aim of study Aim of study Aim of study Aim of study Aim of study Aim of study Aim of study Aim of study Aim of study Aim of study Aim of study Aim of study Aim of study Aim of study Aim of study Aim of study Aim of study Aim of study Aim of study Aim of study Aim of study Aim of study Aim of study Aim of study Aim of study Aim of study Aim of study Aim of study Aim of study Aim of study Aim of study Aim of study Aim of study Aim of study Aim of study Aim of study Aim of study Aim of study Aim of study Aim of study Aim of study Aim of study Aim of study Aim of study Aim of study Aim of study Aim of study Aim of study Aim of study Aim of study Aim of study Aim of study Aim of study Aim of study Aim of study Aim of study Aim of study Aim of study Aim of study Aim of study Aim of study Aim of study Aim of study Aim of study Aim of study Aim of study Aim of study Aim of study Aim of study Aim of study Aim of study Aim of study Aim of study Aim of study Aim of study Aim of study Aim of study Aim of study Aim of study Aim of study Aim of study Aim of study Aim of study Aim of study Aim of study Aim of study Aim of study Aim of study Aim of study Aim of study Aim of study Aim of study Aim of study Aim of study Aim of study Aim of study Aim of study Aim of study Aim of study Aim of study Aim of study Aim of study Aim of study Aim of study Aim of study Aim of study Aim of study Aim of study Aim of study Aim of study Aim of study Aim of st	Study design					Planning & resource	
Quality score  #	Case study		1			issues	
Authors Campion et al Vear Compion et al Vear Not reported Executive.  What was/were the research questions: Not reported Exclusion criteria not reported Exclusion criteria not reported Exclusion criteria not reported Exclusion criteria not reported Exclusion criteria not reported Exclusion criteria not reported Exclusion criteria not reported Exclusion criteria not reported Exclusion criteria not reported Exclusion criteria not reported Exclusion criteria not reported Exclusion criteria not reported Exclusion criteria not reported Exclusion criteria not reported Exclusion criteria not reported Exclusion criteria not reported Exclusion criteria not reported Exclusion criteria not reported Exclusion criteria not reported Exclusion criteria not reported Exclusion criteria not reported Exclusion criteria not reported Exclusion criteria not reported Exclusion criteria not reported Exclusion criteria not reported Exclusion criteria not reported Exclusion criteria not reported Exclusion criteria not reported Exclusion criteria not reported Exclusion criteria not reported Exclusion criteria not reported Exclusion criteria not reported Exclusion criteria not reported Exclusion criteria not reported Exclusion criteria not reported Exclusion criteria not reported Exclusion criteria not reported Exclusion criteria not reported Exclusion criteria not reported Exclusion criteria not reported Exclusion criteria not reported Exclusion criteria not reported Exclusion criteria not reported Exclusion criteria not reported Exclusion criteria not reported Exclusion criteria not reported Exclusion criteria not reported Exclusion criteria not reported Exclusion criteria not reported Exclusion criteria not reported Exclusion criteria not reported Exclusion criteria not reported Exclusion criteria not reported Exclusion criteria not reported Exclusion criteria not reported Exclusion criteria not reported Exclusion criteria not reported Exclusion criteria not reported Exclusion criteria not reported Exclusion criteria not reported Excl	Interview study					Staff workload/resourcing	
How many participants were recruited: Total sample Key informant interviews: 11 health professionals Cose study interviews: Interviews with various staff members. Were there specific inclusion/exclusion criteria: Inclusion criteria not reported Exclusion	Quality score					Staff training	
Authors Campion et al Year Authors Campion et al Year Alim of study The aim of the paper is to describe introduction, trial and termination of a symole-give policy The aim of the paper is to describe introduction, trial and termination of a symole-give policy The aim of the paper is to describe the introduction, trial and termination of a symole-give policy The aim of a the paper is to describe the introduction, trial and termination of a symole-give policy The aim of a the paper is to describe the introduction, trial and termination of a symole-give policy The paper is to describe the introduction, trial and termination of a symole-give policy The paper is to describe the introduction, trial and termination of a symole-give policy The paper is to describe the introduction, trial and termination of a symole-give policy The paper is to describe the introduction, trial and termination of a symole-give policy The paper is to describe the introduction, trial and termination of a symole-give policy The paper is to describe the introduction, trial and termination of a symole-give policy The paper is to describe the introduction, trial and termination of a symole-give policy The paper is to describe the introduction, trial and termination of a symole-give policy The paper is to describe the introduction, trial and termination of a symole-give policy The paper is to describe the introduction, trial and termination of a symole-give policy The paper is to describe the introduction, trial and termination of a symole-give policy The paper is to describe the introduction, trial and termination of a symole-give policy The paper is to describe the paper is to describe the introduction, trial and termination of a symole-give policy The paper is to describe the paper is to describe the paper is to describe the paper is to describe the paper is to describe the paper is to describe the paper is to describe the paper is to describe the paper is to describe the paper is to describe the paper is to describe the paper is to describe	+		How many participants			=	
Authors Campion et al Year 2008 Aim of study The aim of the paper is to describe the introduction, trial and termination of a smoke-free policy  Time aim of the paper is to describe the introduction, trial and termination of a smoke-free policy  The aim of a smoke-free policy  The aim of the paper is to describe the introduction, trial and termination of a smoke-free policy  The aim of the paper is to describe the introduction, trial and termination of a smoke-free policy  The aim of the paper is to describe the introduction, trial and termination of a smoke-free policy  The aim of the paper is to describe the introduction, trial and termination of a smoke-free policy  The aim of the paper is to describe the introduction, trial and termination of a smoke-free policy  The aim of the paper is to describe the introduction, trial and termination of a smoke-free policy  The aim of the paper is to describe the introduction, trial and termination of a smoke-free policy  The aim of the paper is to describe the introduction, trial and termination of a smoke-free policy  The aim of the paper is to describe the introduction, trial and termination of a smoke-free policy  The aim of the paper is to describe the introduction, trial and termination of a smoke-free policy  The aim of the paper is to describe the introduction, trial and terminated.  Setting  Mental Health  What theoretical and terminated.  What population were the sample recruited from:  Key informants  Source population demographics  None reported  The aim of the paper and terminated.  What theoretical and terminated.  Fieldwork stage:  After implementation stage:  Smokefree policy trialled and terminated.  Not reported  The aim of the paper and terminated.  Source population demographics  None reported  The aim of the paper and terminated.  What theoretical and terminated.  Not reported  The aim of description of method and process of analysis:  Not reported  The aim of the paper and terminated.  Not reported  The aim of the paper and terminated.  None report			Total sample Key informant interviews: 11 health professionals Case study interviews: Interviews with various staff members. Were there specific inclusion/exclusion criteria: Inclusion criteria not reported Exclusion criteria not reported % participation			Planning/Timing-specific issues Other planning & resource issues Communication issues Availability of information Other factors Safety issues	
Campion et alresearch questions:AustraliaAustraliaImplementation stage: Smokefree policy trialled and terminated.method and process of analysis:smokefree on patients, staff & visitorsidentified by author(s):2008What theoretical approach does the study take:Mental Health What population were the sample recruited from:Mental Health What population were the sample recruited from:Fieldwork stage: After implementation – single time-pointNot reportedSmokefree on patients, staff & visitorsNone identified by author(s):Atter implementation – single time-pointAfter implementation – single time-pointEvidence gaps and/or recommendation for future resear None reportedSetting trial and termination of a smoke-free policyMental health unit with 8 high dependency beds (locked, involuntary)Mental health high dependency beds (locked, involuntary)Mental Health Mental HealthMental Health Where: Mental HealthMental Health Mental HealthNone reportedSmokefree policyNone reportedSource of fundir	Authors	What was /were the		Smokefree:	Brief description of	Reliefs - effects of	Limitations
Year  2008  Aim of study The aim of the paper is to describe the introduction, trial and termination of a smoke-free policy  Timination of a smoke-free policy  The aim of a smoke-free policy  The aim of a smoke-free policy  The aim of the paper is to describe the introduction, trial and termination of a smoke-free policy  The aim of the paper is to describe the introduction, trial and termination of a smoke-free policy  The aim of the paper is to describe the introduction, trial and termination of a smoke-free policy  The aim of the paper is to describe the introduction, trial and terminated.  Not reported  Secondary Care Setting  Mental Health  What population were the sample recruited from:  Key informants  Source population demographics  None reported  Smokefree policy trialled and terminated.  Fieldwork stage:  After implementation – single time-point  Where:  Where:  Mental Health  Where:  Mental Health  Where:  Mental Health  Timeldwork stage:  After implementation – single time-point  Where:  Mental Health  The aim of the paper is to describe the sample recruited from:  Source population demographics  None reported  None reported  Source of fundired.  None identified and terminated.  None identified and terminated.  None reported  Source of fundired.  None reported  Source of fundired.  The aim of the paper is to describe the sample recruited from:  Source of fundired.  None identified and terminated.  None reported  The aim of the paper is to describe the sample recruited from:  Source of fundired.  None reported  Source of fundired.  None reported  Source of fundired.  None reported  Source of fundired.  The aim of the paper is to describe the sample recruited and terminated.  None reported  Source of fundired.  Source of fundired.  None reported  Source of fundired.  None reported  Source of fundired.  The aim of the paper is to describe the sample recruited in the paper is to describe the sample recruited in the paper is to describe the sample recruited in the paper is to describe the sample recruite			•		<u> </u>		
What theoretical approach does the study take:  The aim of the paper is to describe the introduction, trial and termination of a smoke-free policy  Mental Health  Source population  demographics  None reported  Source of fundir	•				<u> </u>	<u> </u>	-
Aim of study The aim of the paper is to describe the introduction, trial and termination of a smoke-free policy  The aim of the paper is to describe the introduction of a smoke-free policy  Aim of study The aim of the paper is to describe the sample recruited from:  Key informants  What population were the sample recruited from:  Key informants  Mental Health  What population were the sample recruited from:  Key informants  Source population demographics  Mental Health  What population were the sample recruited from:  Key informants  Source population demographics  None reported  None reported  Source of fundir		•		and terminated.	Not reported	"Smokefree results in	None identified by
Aim of study  The aim of the paper is to describe the introduction, trial and termination of a smoke-free policy  Take:  Not stated  Not stated  Not stated  Not stated  Not stated  Setting  Mental health unit with 8 high dependency beds smoke-free policy  Setting  Mental health unit with 8 high dependency beds  Smoke-free policy  None reported  None reported  After implementation – single time-point  Where:  Mental Health  Coverage:  Smokefree building(s)  Smokefree building(s)  After implementation – single time-point  Where:  Mental Health  Coverage:  Smokefree building(s)				Fieldwork stage:			•
The aim of the paper is to describe the introduction, trial and termination of a smoke-free policy  Not stated  Not stated  Setting  Mental health unit with 8 high dependency beds smoke-free policy  Not stated  Setting  Mental health unit with 8 high dependency beds (locked, involuntary  Not stated  Setting  Mental health unit with 8 high dependency beds (locked, involuntary  None reported  Source population demographics  None reported  Source population demographics  None reported  Source of fundir	•	• •		After implementation –			Evidence gaps
the introduction, trial and termination of a smoke-free policy  Setting  Mental health unit with 8 high dependency beds smoke-free policy  Setting  Mental health unit with 8 high dependency beds (locked, involuntary  Mental Health  Source population demographics  Mental Health  Coverage:  Smokefree affects patient recruitment & retention"  None reported  Source of fundir	-	Not stated	•	<u> </u>		issues"	
trial and termination of a smoke-free policy  Mental health unit with 8 high dependency beds (locked, involuntary  Mental health unit with 8 demographics  Coverage:  Smokefree building(s)  Mental Health  Coverage:  Smokefree building(s)  Source population  demographics  Source of fundir			=	Where:			recommendations
termination of a smoke-free policy smoke-free policy smoke free building(s) smoke free building(s) smoke free building(s) smoke free building(s) smoke free building(s) smoke free building(s) smoke free building(s) smoke free building(s) smoke free building(s) smoke free building(s) smoke free building(s) smoke free building(s) smoke free building(s) smoke free building(s) smoke free building(s) smoke free building(s) smoke free building(s) smoke free building(s) smoke free building(s) smoke free building(s) smoke free building(s) smoke free building(s) smoke free building(s) smoke free building(s) smoke free building(s) smoke free building(s) smoke free building(s) smoke free building(s) smoke free building(s) smoke free building(s) smoke free building(s) smoke free building(s) smoke free building(s) smoke free building(s) smoke free building(s) smoke free building(s) smoke free building(s) smoke free building(s) smoke free building(s) smoke free building(s) smoke free building(s) smoke free building(s) smoke free building(s) smoke free building(s) smoke free building(s) smoke free building(s) smoke free building(s) smoke free building(s) smoke free building(s) smoke free building(s) smoke free building(s) smoke free building(s) smoke free building(s) smoke free building(s) smoke free building(s) smoke free building(s) smoke free building(s) smoke free building(s) smoke free building(s) smoke free building(s) smoke free building(s) smoke free building(s) smoke free building(s) smoke free building(s) smoke free building(s) smoke free building(s) smoke free building(s) smoke free building(s) smoke free building(s) smoke free building(s) smoke free building(s) smoke free building(s) smoke free building(s) smoke free building(s) smoke free building(s) smoke free building(s) smoke free building(s) smoke free building(s) s	-	_		Mental Health		•	for future research:
smoke-free policy (locked, involuntary None reported Smokefree building(s) Smokefree building(s)							None reported
iccide	=	•		_		_	Source of funding:
in an acate mental	in an acute mental	patients) and 26 low	•	J			Not reported
health unit of a dependency seas (open,	_		-			•	
regional hospital, voluntary and involuntary Not reported Written policy(ies) Staff training	regional hospital,	voluntary and involuntary	Not reported	written policy(les)		Staff training	

and to consider factors that may contribute to the success of such policies in other settings.  Study design Interview study Document/Content analysis Review of correspondence	patients). The mental health unit is part of a Queensland regional hospital.  How were the data collected: What method(s): Interviews Key informant interviews Other Review of correspondence related to the smoke free	How many participants were recruited: Not reported Were there specific inclusion/exclusion criteria: Inclusion criteria not applicable Exclusion criteria not applicable % participation	Implementation committee steering group Pharmacotherapies/NRT for staff Other support and information sessions for patients		Other planning & resource issues Other factors Safety issues	
relating to the trial.	trial	agreement not reported				
Quality score	When:					
+	Not stated					
	By Whom:					
	Not stated					
Authors  Cooke  Year  1991  Aim of study  Not reported  Study design  Case study  Quality score  -  Comments (write in)	What was/were the research questions: Not reported What theoretical approach does the study take: Case study(ies) Setting 20-bed acute inpatient psychiatric unit. How were the data collected: What method(s): Not stated When: Not stated By Whom: Not stated	Country Canada Secondary Care Setting Mental Health	Smokefree: Implementation stage: Smokefree in place Fieldwork stage: After implementation — single time-point Where: Mental Health Coverage: Smokefree building(s) Supporting strategies: Not reported	Brief description of method and process of analysis: Not reported	Key themes/findings relevant to this review: Attitudes to smokefree Staff Beliefs - effects of smokefree on patients, staff & visitors "Smokefree results in changed patient aggression/management issues" Other views on smokefree effects	Limitations identified by author(s): None identified by author(s) Limitations identified by review team: This paper is a case study, with no methodology reported, so it has achieved a low quality appraisal score. Evidence gaps and/or recommendations for future research: None reported

						Source of funding: Not reported
Drach, Morris, Cushing, Romoli and Harris What: Year 2012 Aim of study To assess current tobacco-related policies and procedures at all state-funded, mental health and drug addiction residential treatment facilities before policy implementation. Study design Cross-sectional study Not re Setting State-j health resided facilities method collect method Intervi	rch questions: eported theoretical bach does the study  tated  ng -funded, mental h and drug addiction ential treatment ries. were the data cted: What od(s): views n: tated hom:	Country USA Secondary Care Setting Mental Health What population were the sample recruited from: Treatment facility administrators Source population demographics Occupation Treatment facility administrators. How were they recruited: Two weeks before survey implementation, a memorandum was sent to treatment facility administrators, informing them of the upcoming survey and requesting their participation. How many participants were recruited: Total sample Administrators from 163 facilities. Were there specific inclusion/exclusion criteria: Inclusion criteria Administrators from community-based residential treatment facilities for mental health	Smokefree: Implementation stage: Smokefree impending Fieldwork stage: Before implementation — single time-point Where: Mental Health Coverage: Smokefree building(s) Smokefree grounds Supporting strategies: Not reported	Brief description of method and process of analysis:  Brief answers from the open-ended item grouped into broad themes using content analysis.	Beliefs - people's rights Smokers' right to smoke Planning & resource issues Smoking cessation services Other planning & resource issues	Limitations identified by author(s): 'Although assured confidentiality, facility administrators may have overstated the presence of smoke- free policies. Also, strong written policies are not always demonstrated in daily practice; these data should not be assumed to reflect enforcement, compliance, or non- administrative staff support.  Evidence gaps and/or recommendations for future research: None reported Source of funding: Government

Review 7: Appendices										
		and addiction in Oregon.								
		Exclusion criteria not								
		reported								
		% participation								
		agreement								
		98%								
Authors	What was/were the	Country	Smokefree:	Brief description of	Key themes/findings	Limitations				
Fitzpatrick et al	research questions:	Ireland	Implementation stage:	method and process of	relevant to this review:	identified by				
Year	Not reported	Secondary Care Setting	Smokefree in place Indoor ban implemented in 2004.	analysis: Not reported.	Attitudes to smokefree Patients Other factors Safety issues	author(s):  None identified by author(s)				
2009	What theoretical	Both								
Aim of study	approach does the study	What population were the sample recruited from: Patients Staff								
To assess patient	take:		Smokefree impending Campus wide ban to be			Limitations				
and staff attitudes	Not stated  Setting  Acute general hospital with between 350 and 520 in-patient beds.  How were the data					identified by				
to the 2004 indoor			implemented in 2009.			review team:				
smoking ban, and			Fieldwork stage:			Methodology not				
its implications for smoking management.		Source population demographics	After implementation – single time-point			described.				
						Evidence gaps and/or				
		Smoking status smoking patients and patients using smoking cessation services	2005			recommendations				
Study design	collected: What		Where:			for future research:				
Cross-sectional	method(s): Interviews Patient interviews		Not reported			None reported				
study			Coverage:			Source of funding:				
Interview study	average 5 min; Staff	How were they recruited:	Smokefree building(s)							
Quality score	interviews average 15	Half of patients recruited	Smokefree grounds			Government				
+	min.	outdoors in smoking	Due to be implemented in							
	When:	shelters, and the	2009.							
	Not stated	remainder recruited through ward smoking	Supporting strategies:							
	By Whom:	cessation services.	Not reported							
	Not stated	How many participants								
	Not stated	were recruited:								
		Total sample								
		30 patients, 28 staff								
		members.								
		Were there specific								
		inclusion/exclusion								
		criteria:								
		Inclusion criteria not								

Authors  HUG Highland Users Group Year 2007 Aim of study  To explore the feelings of the Highland Users Group about the [public smoking] ban, and to explore their views on the possibility of Psychiatric Hospitals becoming smoke free.  Study design Discussion meetings. Quality score	What was/were the research questions: Not reported What theoretical approach does the study take: Not stated Setting Highland Users Group, a network of people who use, or have used, mental health services in the Highlands How were the data collected: What method(s): Discussion meetings. When: August 2006 By Whom: Not stated	reported Exclusion criteria not reported % participation agreement not reported Country Scotland Secondary Care Setting Mental Health What population were the sample recruited from: Patients People who use, or have used, mental health services in the Highlands Source population demographics None reported How were they recruited: Not reported How many participants were recruited: Total sample n=85 Were there specific inclusion/exclusion criteria: Inclusion criteria not	Smokefree: Implementation stage: Psychiatric units exempt from smoking ban at the time of the study. Fieldwork stage: Before implementation — single time-point Where: Mental Health Coverage: Psychiatric units exempt from smoking ban. Supporting strategies: Not applicable	Brief description of method and process of analysis: Not reported.	Key themes/findings relevant to this review: Attitudes to smokefree Patients Beliefs - people's rights Smokers' right to smoke Beliefs - effects of smokefree on patients, staff & visitors "Smokefree affects patients' mental health" "Smokefree results in changed patient aggression/management issues" "Smokefree affects patient recruitment & retention" Planning & resource issues Smoking cessation services Planning/Timing-specific issues Other factors	Limitations identified by author(s): None identified by author(s)  Evidence gaps and/or recommendations for future research: None reported Source of funding: Voluntary/Charity
		Inclusion criteria not applicable Exclusion criteria not applicable % participation agreement not reported			Other factors Safety issues	
Authors Jessup	What was/were the research questions:	<b>Country</b> USA	Smokefree: Implementation stage:	Brief description of method and process of	Key themes/findings relevant to this review:	Limitations identified by

Year 2007 Aim of study Aims of the case study were to examine program characteristics affecting organizational change in tobacco policy and clinical practice and explore perinatalspecific motivators for change. Study design Interview study face-to-face semistructured interview **Quality score** ++

# Not reported What theoretical approach does the study take:

Case study(ies)

#### Setting

Women's Recovery Service is a residential perinatal drug and alcohol treatment and recovery services program with a 90 day residential treatment component, after care and transitional housing. It has capacity for 20 pregnant and/or parenting women and 12 children ages 0 to 11 years.

## How were the data collected: What method(s):

Depth interviews (one-toone) 1 hour

When:

Not stated

By Whom:

Not stated

# **Secondary Care Setting**

Mental Health

## What population were the sample recruited from:

Staff Executive Director and **Programme Staff** 

# Source population demographics

None reported

### How were they recruited:

Recruitment method All staff invite to participate

#### How many participants were recruited:

Total sample 8: Executive Director; Medical Director; Nurse; Therapist; Child Care Director; Case Manager x 2; Intake Specialist.

## Were there specific inclusion/exclusion criteria:

Inclusion criteria not applicable

Exclusion criteria not applicable

% participation agreement 73% (three overnight staff declined to take part due to time inconvenience).

Smokefree in place

#### Fieldwork stage:

After implementation single time-point

#### Where:

Mental Health

### Coverage:

Clients were required to abstain from cigarette smoking entirely while enrolled in the residential program, including during passes to outside appointments, events, and family or child visitation.

### **Supporting strategies:**

Posters/signage Cessation support Pharmacotherapies/NRT Removal from treatment (patient) This practice was eliminated after a few

# weeks. Other

Sanctions (reduction of privileges, loss of pass) for tobacco use accompanied by increase in therapeutic interventions (e.g. homework, reading). Educational materials. Client verbal agreement sianature on a nonsmoking statement of understanding. Pre-admission notification

#### analysis:

Interviews audio-recorded and transcribed then coded.

A total of 81 codes emerged, and transcripts were coded using them. Analysis was conducted using a theoretical analytic framework. The framework was composed of organizational domains, including organizational readiness and climate, staff attributes, and agency resources.

#### Attitudes to smokefree

Other group

## Beliefs - effects of smokefree on patients, staff & visitors

"Smokefree affects patient recruitment & retention"

Other views on smokefree effects

#### Planning & resource issues

Staff workload/resourcing Smoking cessation services

Other planning & resource issues

### author(s):

Results derived from examination of a single program and generalise only to that program. Sample selection limited to staff members employed at the program at the time the study was conducted. Recall bias and proinnovation bias may have altered or omitted significant facts of the story of organisational change as reported by the respondents.

#### Recommendations for future research:

Theoretical models of organizational change do not specifically conceptualize stiama or controversy attached to an innovation, therefore development of theoretical models that account for the status of an innovation as disputed would be especially relevant for understanding

**Review 7: Appendices** to clients and referral how organizations sources regarding the and individuals program's tobacco policy interact and treatment. with controversial Placement of the phrase technology or tools. "nicotine free" in the While educational outgoing message of the level has been program's answering described as machine and on the WRS positively program brochure, affecting website, and t-shirts. innovation, it would be useful to understand the effects of role diversity on organizational change. Research on the impact of elimination of environmental tobacco smoke and nicotine treatment on paediatric respiratory status of children in residential drug abuse treatment settings could have significant implications for improved health status and cost reduction. Source of funding: Government Brief description of **Authors** What was/were the Country Smokefree: Beliefs - people's rights Limitations identified by research questions: Implementation stage: method and process of Johnson, Moffat Smokers' right to smoke Canada analysis: author(s): and Malchy Smokefree in place Not reported Beliefs - effects of **Secondary Care Setting** Discourse analysis The authors smokefree on patients, Year What theoretical Fieldwork stage:

Review 7: Appen	dices				
2010	approach does the study	Mental Health	After implementation –	staff & visitors	recognise that any
Aim of study	take:	What population were	single time-point	"Smokefree affects	text will only ever
To examine the	Discourse Analysis	the sample recruited	January -April 2009	patients' mental health"	convey or produce a partial
perceptions of	Setting	from:	Where:	Planning & resource	perspective of
health care	Two community mental	Staff	Mental Health	issues	reality.
providers, both	health teams, two	Source population	Coverage:	Staff workload/resourcing	,
professionals and paraprofessionals,	community resource centres and two mental	demographics	Smokefree building(s)	Smoking cessation	Evidence gaps
in relation to their	health housing units.	Occupation	Smokefree grounds	services	and/or
roles in tobacco	How were the data	Community mental health	Supporting strategies:	Pharmacotherapies	recommendations
control in the	collected: What	care providers: Para- professionals and	Posters/signage	Communication issues	for future research:
community mental	method(s):	professionals such as	Staff training	Health professional's-	None reported
health system.	Depth interviews (one-to-	nurses, medics and	Other (write in)	Patient's relationship	Source of funding:
Quality score	one)	occupational therapists.	\$2,000 fines for patients	Other factors	Government
++	When:	How were they recruited:		Other	
	January-April 2009	Not reported			
	By Whom:	How many participants		 	
	Author/Researcher	were recruited:		 	
		Total sample			
		91: professionals [n = 42] and paraprofessionals [n		 	
		= 49].			
		Over half (63%) of the			
		total sample was female.			
		The average time spent		 	
		working in the mental		 	
		health system was 10.3		 	
		years and the average time in the current			
		workplace was 4.8 years.		 	
		Of the 91 participants, 52			
		were non smokers, 18			
		were former smokers, 6		 	
		were occasional smokers			
		and 15 identified as current smokers.		 	
		Were there specific		 	
		inclusion/exclusion		 	
		criteria:		 	
1				i ·	1

Review 7: Appe		Inclusion criteria not reported Exclusion criteria not reported % participation agreement not reported				
Authors  Karan  Year  1993  Aim of study  Not reported.  Study design  Case study  Quality score	What was/were the research questions: Not applicable What theoretical approach does the study take: Case study(ies) Setting Inpatient unit of the Division of Substance Abuse at the Medical College of Virginia. A tertiary care facility serving a primarily indigent population from across the state. The unit specialises in caring for complicated patients who cannot otherwise be served by community resources. These patients typically have late-stage addiction and/or compounding medical, psychiatric and obstetric issues. How were the data collected: What method(s): Not stated When: Not stated	Country USA Secondary Care Setting Mental Health	Smokefree: Implementation stage: Smokefree in place Fieldwork stage: After implementation — single time-point Where: Mental Health Coverage: Smokefree building(s) Other in-patients required to be abstinent from smoking. Supporting strategies: Patient appointment letters Cessation support Pharmacotherapies/NRT Staff training Other Information sessions and educational materials for staff	Brief description of method and process of analysis: Not reported.	Key themes/findings relevant to this review: Attitudes to smokefree Staff Other group(s) Beliefs - people's rights Smokers' right to smoke Beliefs - effects of smokefree on patients, staff & visitors "Smokefree results in changed patient aggression/management issues" "Smokefree affects patient recruitment & retention" Planning & resource issues Staff workload/resourcing Structural issues Other planning & resource issues Communication issues Health professional's- Patient's relationship Other factors Safety issues Other	Limitations identified by author(s): None identified by author(s)  Evidence gaps: Further knowledge about the use of pharmacologic agents including transdermal nicotine, and even possibly nicotine maintenance is needed for persons who are chemically dependent.  Source of funding: Not reported

	By Whom: Not stated					
Authors  Kotz Year 1993 Aim of study Case study Study design Case study Quality score	What was/were the research questions: Not applicable What theoretical approach does the study take: Case study(ies) Setting 20-bed chemical dependency unit in a 1,000 bed tertiary care setting. How were the data collected: What method(s): Not stated When: Not stated By Whom: Not stated	Country USA Secondary Care Setting Mental Health	Smokefree: Implementation stage: Smokefree in place Fieldwork stage: After implementation — multiple time-points Where: Mental Health Coverage: Smokefree building(s) Supporting strategies: Cessation support Staff training Removal from treatment (patient) Other Party to celebrate 'independence from nicotine'. Patient lounges equipped with board games etc to encourage patients to come back to the rooms. Educational materials for patients about nicotine addiction.	Brief description of method and process of analysis:  Not reported	Key themes/findings relevant to this review: Attitudes to smokefree Other group(s) Beliefs - people's rights Smokers' right to smoke Beliefs - effects of smokefree on patients, staff & visitors "Smokefree affects patient recruitment & retention" Other views on smokefree effects Planning & resource issues Smoking cessation services Other planning & resource issues Communication issues Health professional's- Patient's relationship Other factors Safety issues	Limitations identified by author(s): None identified by author(s) Limitations identified by review team:  This is a case study with no information on data collection, study methodology, so it has a low quality appraisal score. Evidence gaps and/or recommendations for future research: None reported Source of funding: Not reported
Authors  Mental Health Foundation Year 2009 Aim of study  To assess how	What was/were the research questions: 1. Do you believe the smoking ban in psychiatric units has been (a) wholly effective (b) partially effective (c) not effective at all 2. If (a) above, what have	Country England Secondary Care Setting Mental Health What population were the sample recruited from: Staff	Smokefree: Implementation stage: Smokefree in place July 2008 Fieldwork stage: After implementation – single time-point Autumn 2008	Brief description of method and process of analysis: Responses were analysed thematically, with conclusions and recommendations drawn from the findings.	Key themes/findings relevant to this review: Attitudes to smokefree Patients Beliefs - people's rights Smokers' right to smoke Beliefs - effects of smokefree on patients,	Limitations identified by author(s): No attempt was made to receive responses from all psychiatric units in England, or from a unit within every

effectively the prohibition on smoking had been implemented (in terms of no smoking in enclosed spaces as required by law), the factors that had led to greater or lesser success and what extra support might be required for full effective implementation

#### Study design

Cross-sectional study

Other

Over and above the returned questionnaires, the Foundation also received a small number of email responses commenting on the issue of smoking in psychiatric units.

# **Quality score**

+

been the main factors in achieving this?
3. If (b) or (c) above, what have been the main factors in the ban not being wholly effective?
4. What extra support do you think patients and staff need to ensure a wholly effective ban on smoking in psychiatric units?

What theoretical approach does the study take:

Not stated

Setting

Setting details psychiatric units

How were the data collected: What method(s):

Questionnaires: openended questions

When:

Questionnaires were circulated in the last week of October 2008 and responses invited by 27 November 2008.

Not applicable

By Whom:

Not applicable

Psychiatric unit staff

Source population demographics

None reported

How were they recruited:

Recruitment method A short questionnaire was given to members of the National Acute Steering Group, with an invitation to circulate it more widely to psychiatric units (the Steering Group is a subaroup of the National Acute Inpatient Mental Health Project Board, whose core aim is to provide a collective focus between national and local stakeholders on acute inpatient care in England). Through the offices of the National Association of Psychiatric Intensive Care Units (NAPICU) a copy was also circulated to the PICU membership.

How many participants were recruited:

Total sample
109 surveys from England
(100 NHS and 9 private
sector).
NHS responses came from
across 40 NHS Trusts.
[It is possible that a small
number of the 100
responses from NHS units
in England are from

Where:

Mental Health

**Coverage:** 

Smokefree building(s)

**Supporting strategies:** 

Not reported

staff & visitors

"Smokefree results in changed patient aggression/management issues"

Other views on smokefree effects

Planning & resource issues

Staff workload/resourcing Smoking cessation services

Structural issues

Other planning & resource issues

**Communication issues** 

Availability of information Staffs' familiarity/understanding of policy

Health professional's-Patient's relationship

Other communication issues

Other factors

Safety issues

trust (of 75 NHS mental health trusts in England, response were received from units within 40 of them). The questionnaire relied on its circulation by members of the National Acute Steering Group and NAPICU, and contained no obligation to respond. The findings therefore represent a snapshot as at the end of November 2008, some five months after the *smoking* prohibition had come into effect. Other than some of the auestionnaires being sent specifically to PICUs, information was not sought on the type, size or layout of unit that was responding. It is likely that the nature of different

units (for example,

the level of illness

of patients in

different units,

NHS mental health

**Review 7: Appendices** different staff in the same length of patient unit, ie responses came stay in a unit, level from fewer than 100 NHS of security, and units.] physical layout of the unit) will Were there specific impact on how inclusion/exclusion effective the ban criteria: has been, but no Inclusion criteria not analysis of this was applicable possible. Exclusion criteria not No record was kept applicable of which units % participation received a copy of the questionnaire agreement not reported It is not reported/known nor which member how many units the of staff. questionnaire was Respondents were distributed to. not asked to state their job title or responsibilities. Some did, however, suggesting that the majority of responses were completed by ward staff and ward managers with a few completed by consultant psychiatrists or hospital or Trust managers. Nor were respondents asked to state whether they were themselves smokers or not, which may have been influential in determining their replies. What was

**Review 7: Appendices** and what wasn't considered "effective" may have been interpreted differently by different respondents indeed, two respondents specifically queried what "effective" meant. A number of respondents indicated that their comments were given in a personal capacity rather than an organisational one. Limitations identified by review team: Although the methodology is flawed, the data is rich. Evidence gaps and/or recommendations for future research: None reported Source of funding: Voluntary/Charity What was/were the **Brief description of Key themes/findings Authors** Country Smokefree: Limitations method and process of relevant to this review: identified by research questions: Implementation stage: Parle et al Canada analysis: Attitudes to smokefree author(s): Not reported Smokefree in place **Secondary Care Setting** Year Not reported Ban in place from May Staff None identified by What theoretical 2004 Mental Health 2003 author(s) approach does the study Patients

Review 7: Append	take:		Fieldwork stage:		Other group(s)	Evidence gaps
To discuss the	Case study(ies)		After implementation –		Beliefs - people's rights	and/or
operational, health	Setting		single time-point		Smokers' right to smoke	recommendations
and safety, clinical	291 bed psychiatric		Where:		Beliefs - effects of	for future research:
and ethical issues surrounding the	hospital		Mental Health		smokefree on patients,	None reported
decision of a	How were the data		Coverage:		staff & visitors	Source of funding:
mental health	collected: What		Smokefree building(s)		"Smokefree affects	Not reported
centre to go	method(s):		Smokefree grounds		patients' mental health"	
smokefree.	Not stated		Supporting strategies:		"Smokefree results in	
Study design	When:		Posters/signage		changed patient	
Case study	Not stated		Cessation support		aggression/management issues"	
Quality score	By Whom:		Financial support package		"Smokefree results in	
-	Not stated		to assist staff with the		changed medication	
			purchase of cessation		issues"	
			aids.		"Smokefree affects	
			Pharmacotherapies/NRT		patient recruitment &	
			Other		retention"	
			Self-help materials.		Other views on smokefree	
			Contests to promote		effects	
			awareness and voluntary cessation.		Planning & resource	
			Extra recreational		issues	
			activities to assist in		Other planning &	
			avoiding boredom and		resource issues	
			inactivity in the three to		Communication issues	
			four weeks following		Availability of information	
			implementation of the		Other factors	
			ban. Low calorie snacks were		Safety issues	
			provided to assist with			
			cravings and to			
			discourage snacking on			
			high calorie foods.			
Authors	What was/were the	Country	Fieldwork stage:	Brief description of	Communication issues	Limitations
Patterson et al	research questions:	Canada	After implementation –	method and process of	Health professional's-	identified by
Year	Not reported	Secondary Care Setting	single time-point	analysis:	Patient's relationship	author(s):
2008	The interviews focused on the security staff	Both	March- July 2002	Thematic analysis.		'Although researcher selected

Paviou 7: Appondices

Review 7: Append	lices					
Aim of study To explore the occupational culture of hospital security staff tasked with implementing a restrictive smoking policy. Study design Interview study Participant observation Quality score ++	members' attitudes toward enforcing the new tobacco policy What theoretical approach does the study take: Ethnography Setting A 700-bed hospital with 7,500 staff. How were the data collected: What method(s): Depth interviews (one-to- one) 30 min-1 hour Observation When: Working hours/Work break By Whom: Author/Researcher	What population were the sample recruited from: Staff Hospital security staff Source population demographics Occupation Security staff How were they recruited: Opportunistic How many participants were recruited: Total sample Total: 19 Full time staff: 12 Part time staff: 3 Supervisors: 4 Were there specific inclusion/exclusion criteria: Inclusion criteria not applicable Exclusion criteria not applicable % participation agreement not reported	Where: Both Coverage: Smokefree building(s) Supporting strategies: Not reported			days and times when observations were conducted, he could not be sure that specific members of staff would be available to participate.'  Evidence gaps and/or recommendations for future research: None reported Source of funding: Government
Authors	What was/were the	Country	Smokefree:	Brief description of	Beliefs - people's rights	Limitations
Pritchard & McNeill	research questions:	England	Implementation stage:	method and process of analysis:	Smokers' right to smoke	identified by author(s):
Year	Not reported	Secondary Care Setting	Smokefree in place	Interviews were digitally	Beliefs - effects of	None identified by
2008	What theoretical approach does the study	Mental Health	Fieldwork stage:	recorded (except where	smokefree on patients, staff & visitors	author(s)
Aim of study	take:	What population were	After implementation – single time-point	participants did not agree	"Smokefree results in	, ,
To investigate the	Not stated	the sample recruited	March 2007	to this), and transcribed verbatim. Thematic	changed patient	Evidence gaps
implementation of	Setting	from:	Where:	analysis.	aggression/management	and/or
a smoke-free policy	A large mental health	Staff	Mental Health	unarysis.	issues"	recommendations
for buildings and grounds in a large	trust in England. The trust	Other(s) patient advocates	Coverage:		Planning & resource	for future research:

# Pavious 7: Appondices

Study design Interview study Quality score  H  Study design Interview study Quality score  H  Supporting strategies:  Written policy(ies)  Cessation support  Pharmacotherapies/NRT  Structural issues  Other planning & resource issues  Other factors  Staff training		Source population	Smokefree building(s)	issues	None reported	
three areas of local, forensic and corporate services. Local services incorporated community and acute-based services for adults, children and adolescents, people with learning disabilities and older people.  How were they recruited:  Written policy(ies)  Cessation support  Pharmacotherapies/NRT  Staff training  Smoking cessation  Services  Structural issues  Other planning & resource issues  Other (write in)  Information materials  Other factors  Safety issues  Other	· · ·		= -	Smokefree grounds	Staff workload/resourcing	Source of funding:
forensic and corporate services. Local services incorporated community and acute-based services for adults, children and adolescents, people with learning disabilities and older people.  How were they rectulted:  Prior to each interview an information sheet was sent to participants, outlining the role and purpose of the research and a consent form.  How many participants were recruited:  Written policy(ies)  Cessation support  Pharmacotherapies/NRT  Staff training  Other (write in)  Information materials  Other factors  Safety issues  Other			None reported	Supporting strategies:	Staff training	Government
collected: What method(s):  Interviews  When:  Working hours/Work break  By Whom:  Author/Researcher  Author/Researcher  Total sample 19.  Interviews included four patient advocates and 15 members of staff including nursing (n=10), consultants (n=2), and others (n=3). The respondents were from across the directorates categorised into corporate services (n=1), adult mental health (n=5), forensics (n=6), learning disabilities (n=2), children and adolescents (n=1), and older people (n=4). Eight were male and 11 female.  Were there specific inclusion/exclusion criteria:	lesign se th for se income and for additional lesign and sew study secore se income and for additional lesign and lesign and lesign and lesign and lesign and lesign and lesign and lesign and lesign and lesign and lesign and lesign and lesign and lesign and lesign and lesign and lesign and lesign and lesign and lesign and lesign and lesign and lesign and lesign and lesign and lesign and lesign and lesign and lesign and lesign and lesign and lesign and lesign and lesign and lesign and lesign and lesign and lesign and lesign and lesign and lesign and lesign and lesign and lesign and lesign and lesign and lesign and lesign and lesign and lesign and lesign and lesign and lesign and lesign and lesign and lesign and lesign and lesign and lesign and lesign and lesign and lesign and lesign and lesign and lesign and lesign and lesign and lesign and lesign and lesign and lesign and lesign and lesign and lesign and lesign and lesign and lesign and lesign and lesign and lesign and lesign and lesign and lesign and lesign and lesign and lesign and lesign and lesign and lesign and lesign and lesign and lesign and lesign and lesign and lesign and lesign and lesign and lesign and lesign and lesign and lesign and lesign and lesign and lesign and lesign and lesign and lesign and lesign and lesign and lesign and lesign and lesign and lesign and lesign and lesign and lesign and lesign and lesign and lesign and lesign and lesign and lesign and lesign and lesign and lesign and lesign and lesign and lesign and lesign and lesign and lesign and lesign and lesign and lesign and lesign and lesign and lesign and lesign and lesign and lesign and lesign and lesign and lesign and lesign and lesign and lesign and lesign and lesign and lesign and lesign and lesign and lesign and lesign and lesign and lesign and lesign and lesign and lesign and lesign and lesign and lesign and lesign and lesign and lesign and lesign and lesign and lesign and lesign and lesign and lesign and lesign and lesign and lesign and lesign and lesign and lesign and lesign	ctrum of low to high- ure premises across ee areas of local, ensic and corporate vices. Local services orporated community d acute-based services adults, children and olescents, people with rning disabilities and er people. w were the data lected: What thod(s): erviews nen: orking hours/Work eak Whom: thor/Researcher	demographics None reported How were they recruited: Prior to each interview an information sheet was sent to participants, outlining the role and purpose of the research and a consent form. How many participants were recruited: Total sample 19. Interviews included four patient advocates and 15 members of staff including nursing (n=10), consultants (n=2), and others (n=3). The respondents were from across the directorates categorised into corporate services (n=1), adult mental health (n=5), forensics (n=6), learning disabilities (n=2), children and adolescents (n=1), and older people (n=4). Eight were male and 11 female. Were there specific inclusion/exclusion	Smokefree grounds  Supporting strategies: Written policy(ies) Cessation support Pharmacotherapies/NRT Staff training Other (write in)	Staff workload/resourcing Staff training Smoking cessation services Structural issues Other planning & resource issues Other factors Safety issues	Source of funding:

		agreement not reported				
Authors	What was/were the	Country	Smokefree:	Brief description of	Key themes/findings	Limitations
Ratschen, Britton &	research questions:	England	Implementation stage:	method and process of	relevant to this review:	identified by
McNeill	Not reported	Secondary Care Setting	Smokefree in place	analysis:	Attitudes to smokefree	author(s):
Year	What theoretical	Both	98% respondents reported	Responses allocated to predefined/emerging	Staff	There may be a small degree of
2008	approach does the study	What population were	smokefree policies were implemented, pre-	categories in the interview	Beliefs - effects of	reporting bias to
Smoke-free	take:	the sample recruited	national legislation (1 Jul	guide.	smokefree on patients,	the study (study
hospitals – the	Not stated	from:	'07) [from the survey		staff & visitors "Smokefree results in	participants largely
English experience: results from a	Setting	Staff	results]		changed patient	responsible for
survey, interviews,	English NHS Trusts providing acute and/or	Trust Human Resources	Smokefree impending		aggression/management	implementation); 21% study
and site visits	mental health services in	Directors, Trust Chief	2% respondents reported		issues"	population did not
2009	inpatient facilities	Executives	date set for smokefree		Other views on smokefree	respond thus
[A further paper,	How were the data	Source population demographics	policies to be in place before 1 Jul '07 [from the		effects	limiting the
focussed on the	collected: What	Occupation	survey results]		Planning & resource	generalizability of
study's mental health	method(s):	Trust Human Resources	Fieldwork stage:		issues	results; self- selection bias may
data]Implementati	Depth interviews (one-to-	Directors, Trust Chief	After implementation –		Staff workload/resourcing	affect interview
on of smoke-free	one)	Executives	single time-point		Smoking cessation	data.
policies in mental	~30 min, semi-structured	How were they recruited:	For 98% respondents		services	
health in-patient	When:	83 survey respondents	Where:		Communication issues	Evidence gaps:
settings in England	Not stated	had indicated their	Both		Availability of information	A set of defined
Aim of study	By Whom:	availability for a telephone interview. A	Coverage:		Other communication	smoke-free
To determine the	Not stated	30% sample (25 Trusts)	Smokefree building(s)		issues	indicators would be
extent of smoke-		was taken, stratified	16% smokefree buildings		Other factors	useful to assess policy
free policy implementation in		according to trust type, of	(Acute Trusts); 29%		Safety issues	implementation in
English NHS acute		which 22 agreed to	smokefree buildings		Other	future, including
and mental health		participate and were interviewed after	(Mental Health settings) [from the survey results]			objective measures
Trusts, and to		obtaining informed	-			of exposure to
explore challenges		consent.	Ban exclusions (write in)  Mental Health Settings			tobacco smoke
and impacts related to policy		How many participants	(78%); Acute Trusts (50%)			Source of funding:
implementation		were recruited:	(for bereaved/distressed			Other
Study design		Total sample	relatives (45%), sheltered			
Cross-sectional		n=22 (n=15 acute Trust	outdoor areas (25%),			
study		staff n=7 mental health	smoking rooms (6%)); for			
Interview study		setting staff)	psychiatric patients in 15% Acute Trusts, 65% in			
ci view study		Were there specific	mental health settings			

Participant	inclusion/exclusion	[from the survey results]		
observation	criteria:	Other (write in)		
Quality score	Inclusion criteria	84% smokefree buildings		
+	Human Resources	and grounds, including		
	Directors of the Trusts	41% without exemptions		
	were identified as	(Acute Trusts); 64%		
	potential study	smokefree whole		
	participants. Where no	premises, including 13%		
	Human Resources Director	without exemptions		
	or alternative main	(Mental Health settings);		
	personnel contact could	7% smokefree parts of		
	be identified, Chief Executives were chosen	buildings (Mental Health settings) [from the survey		
	instead.	results]		
	Exclusion criteria not	Supporting strategies:		
	reported			
	% participation	Posters/signage		
	agreement	Staff meetings		
	88% (88% acute Trusts,	Almost 75% Trusts informed staff by		
	100% mental health	disseminating information		
	settings)	in meetings or special		
		events [from results		
		section]		
		Staff letters/payslip notes		
		Emails, newsletters or		
		Trust intranet		
		Cessation support		
		Onsite cessation support		
		for patients, 73% Trusts;		
		cessation classes offered		
		for staff, 95% Trusts [from		
		results section]		
		Pharmacotherapies/NRT		
		For patients from the		
		hospital pharmacy, 77%		
		Trusts; For staff, free or reduced NRT, 55% Trusts		
		[from results section]		
		Other		

Review 7. Append	1	T	Ι	T	T	T
			Admissions assessments, 45% Trusts;			
			implementation budget,			
			24% acute Trusts and 19%			
			mental health settings;			
			[from results section]			
Authors	What was/were the	Country	Smokefree:	Brief description of	Key themes/findings	Limitations
Ratschen et al	research questions:	England	Implementation stage:	method and process of	relevant to this review:	identified by
Year	Question(s)	Secondary Care Setting	Smokefree in place	analysis:	Attitudes to smokefree	author(s):
2009	A semi-structured	Mental Health	Implemented in March	Interview data were analysed in a framework	Staff	'Given that our results refer to two
Aim of study	interview guide was	What population were	2006	approach incorporating	Beliefs - effects of	wards of one
To explore the	drafted to explore the	the sample recruited	Fieldwork stage:	the above themes and	smokefree on patients,	mental health trust
practical	following themes:	from:	After implementation –	using Nvivo 7 software.	staff & visitors	in England, their
implications of,	1. Attitude towards the	Staff	single time-point	The interviewer	"Smokefree affects	generalizability
and the problems	smoke-free policy	20 nurses; 16 healthcare	Where:	familiarized herself with	patients' mental health"	may be limited;
arising from, the	2. Arrangements to	assistants; 4 consultants;	Mental Health	raw data by listening to	"Smokefree results in	however, the
implementation of	enforce the policy and	4 senior house officers; 2	Coverage:	interview tapes and	changed patient	themes identified
a comprehensive	support offered to	occupational therapists; 2	Smokefree building(s)	iterative reading of	aggression/management	were raised by
smoke-free policy	patients	occupational therapy	Smokefree grounds	transcripts to identify all subthemes and emerging	issues"	respondents sampled across all
in acute adult	3. Perceived impacts of	assistants; 2 ward		issues, and then indexed	"Smokefree results in	professional groups
inpatient mental	the smoke-free policy	managers.	Other  Exceptions to the policy	the data accordingly. All	changed medication issues"	and are likely to be
health wards.	4. Perceptions of patients' smoking	Source population	were permitted on a	transcripts were also		broadly
Study design	5. Options for more	demographics	documented case-by-case	independently read, and	Other views on smokefree	representative of
Cross-sectional	structured support for	Occupation	basis for patients, if	themes were identified by	effects	settings similar to
study	patients addressing	20 nurses; 16 healthcare	criteria defined to address	another researcher. The	Planning & resource	the study
Interview study	smoking.	assistants; 4 consultants; 4 senior house officers; 2	the local circumstances of	indexed data were	issues	environment.'
Quality score	What theoretical	occupational therapists; 2	the respective ward were	allocated to the themes of	Staff workload/resourcing	
++	approach does the study	occupational therapy	met.	the framework, and the	Staff training	Evidence gaps
	take:	assistants; 2 ward	Supporting strategies:	contents of each theme were distilled and	Smoking cessation	and/or
	The interview guide was	managers.	Not reported	summarized.	services	recommendations
	drafted on the basis of the	How were they recruited:			Pharmacotherapies	for future research:
	social—cognitive theory, which is a psychosocial	Recruitment method			Communication issues	Future research
	model of human	Participants were chosen			Patients'	recommendations  Previous studies
	behaviour.	by sampling within strata			familiarity/understanding	have shown that
	Setting	defined on purpose to			of policy	exposure to ETS in
		capture the full range of			Health professional's-	mental health
	Setting details (write in)	staff groups			Patient's relationship	settings decreased
	Two mixed-gender 21-bed					

Review 7: Append	dices		
	acute adult mental health	involved in patient care.	
	wards in a local mental health trust.	How many participants were recruited:	

# Other factors Safety issues

with the implementation of a smoke-free policy. It is ironic that, in this study, several believed that ETS had increased following implementation of the smoke-free policy, although no objective data were collected to validate this view. Previous evidence also indicates no lasting increase in violence and aggression after the implementation of smoke-free policies in inpatient settings; however, many respondents in our study reported frequent verbal abuse and aggression related to smoking 1 year after policy implementation. It seems plausible that some of the agitation cited resulted from a lack of support in coping with nicotine withdrawal. The difficulty of distinguishing between symptoms

**Review 7: Appendices** of nicotine withdrawal from illness-related symptoms has been described previously, and the perception in our study that withdrawal symptoms were sometimes treated as symptoms of mental illness calls for further exploration. Further research into these issues, especially qualitative research with inpatients, will be vital in understanding how smoke-free policies can be implemented optimally. Source of funding: Not reported What was/were the **Brief description of Key themes/findings Authors** Country Smokefree: Limitations research questions: method and process of relevant to this review: identified by Implementation stage: Ratschen et al England Attitudes to smokefree analysis: author(s): Smokefree in place Not reported Year **Secondary Care Setting** Structured data from the The study was March 2007 **Patients** What theoretical 2010 Mental Health interviews were collated conducted on three approach does the study Fieldwork stage: Beliefs - people's rights Aim of study What population were in Microsoft Excel data wards located at take: After implementation – Smokers' right to smoke the sample recruited files. Notes of the one site, and in a To explore Not stated single time-point from: exploratory interview part Beliefs - effects of small sample using patients' May-June 2008 Setting were transcribed into smokefree on patients, *qualitative* **Patients** experience, staff & visitors Two acute adult mental Where: verbatim text (wherever methods. The smoking behaviour Source population health wards housing 16 possible, depending on generalizability of "Smokefree affects and symptoms of Mental Health demographics results is therefore female and 16 male the patient's organization nicotine patients' mental health" Coverage: **Smoking status** inpatients respectively, of speech) and analysed in limited, and withdrawal in the Planning & resource

context of a comprehensive smokefree policy on mental health acute wards, and to identify options for the future to promote and support smoking cessation and/or reduction in these settings.

# Study design

Cross-sectional study
Interview study

Quality score

++

and one 10-bed intensive care unit, all of which were located at the same site.

# How were the data collected: What method(s):

Depth interviews (one-to-one)

#### When:

May-June 2008

#### By Whom:

Author/Researcher

smokers

# How were they recruited: Participants were chosen on the basis of a criterion sampling technique by approaching every inpatient who fulfilled the inclusion criteria. Recruitment was continued until it was felt that no novel issues related to the main subject of patients' experience with the smoke-free policy and patients' smoking behaviour on the trust premises were emerging i.e. the point of data saturation in view of the focus of the study had been reached. Ward staff were consulted on the

# How many participants were recruited:

eligibility of patients and

introduced the researcher

to potential participants.

Total sample
n=15
9 male, 6 female
Mean age 42.3 years
(range 27-61)
Mean time on ward (days)
151 days (range 2-990)
Mean years of smoking
30.2 (range 10-52)
Diagnosis: Schizophrenia,
schizotypal and delusional
disorders n=5; Mood and

Smokefree building(s)

Smokefree grounds Ban exclusions Formally, patients were not allowed to smoke anywhere on the premises; however, since the premises bordered a busy main road and were opposite a school, *smoking in front of the* entrance to the wards on trust grounds was condoned for nondetained smokers. Those detained on the two acute wards were escorted off the premises by staff to smoke. Patients on the intensive care unit were allowed to smoke in the open courtyard ad libitum.

# **Supporting strategies:**

Pharmacotherapies/NRT

a framework approach using NVivo 7 software. The transcripts were read repeatedly by the main researcher and another researcher, and data were allocated to predefined categories of the interview guide and newly emerging themes. The coded data were then ascribed to the higherorder categories 'health behaviour', 'individual factors (cognitive and affective)', and 'environmental factors' of social cognitive theory, and the analysis undertaken with a special focus on environmental and cognitive and affective individual factors facilitating or impeding health behavioural change.

#### issues

Pharmacotherapies

#### **Communication issues**

Patients' familiarity/understanding of policy

#### Other factors

Safety issues

particularly results referring to the measurement of structured data need to be regarded as preliminary, with no statistical tests carried out due to very small sample sizes.

Evidence gaps and/or recommendations for future research:

None reported

Source of funding:

Other

Authors Schultz et al.	What was/were the research questions: Patients: respondents' use	were recruited.  Country  Canada	Smokefree: Implementation stage: Smokefree in place	Brief description of method and process of analysis:	Key themes/findings relevant to this review: Attitudes to smokefree	Limitations identified by author(s):
		the study, and no exclusions due to the severity of the mental health condition were made on either ward. Three of the four patients deemed eligible under clinical and security considerations on the intensive care units (one female and two male)				
		% participation agreement 54% On the two acute adult mental health wards, five of the 11 female smokers and seven of the 13 male smokers who were approached agreed to participate in				
		Inclusion criteria Smoker. Capable of giving informed consent and participate in the study without this posing risks to the patient's condition or the researcher. Exclusion criteria not applicable				
		affective disorders n=7; Neurotic, stress-related and somatoform disorders n=1; Organic disorder n=1. Were there specific inclusion/exclusion criteria:				

**Year** 2011

#### Aim of study

To determine the consequences of policies mandating smoke-free hospital property in two Canadian acute-care hospitals by eliciting lived experiences of the people faced with enacting the policies.

#### Study design

Cross-sectional study

Focus group study Registered Nurses and Other Healthcare Providers

Interview study Patients, Policymakers, Support staff

### **Quality score**

++

of tobacco and treatment for tobacco dependence while in hospital, and their impressions of the policy. Healthcare professionals: their perceptions of the policy and the management of tobacco use among patients. Policy-makers & support staff: the development and implementation of the policy, and ongoing concerns.

# What theoretical approach does the study take:

Ethnography

#### Setting

2 Canadian tertiary acutecare hospitals in provinces with similar weather conditions

# How were the data collected: What method(s):

Focus groups Audio-recorded, 60-90mins

Depth interviews (one-toone) Audio-recorded, 10-30mins (patients) 30-

90mins (policymakers, support staff)
Observation

6hrs/site

When:

Dec 08 - May 09 (6m)

Alberta, Manitoba

### **Secondary Care Setting**

Not Mental Health (Acute and/or Maternity)

# What population were the sample recruited from:

**Patients** 

Staff

Healthcare professionals, policy-makers, hospital support staff (housekeepers, security guards, groundskeepers)

# Source population demographics

Health status
Patients: inpatients with
acute/chronic health
conditions

Smoking status
Smokers & non-smokers

Age Adult

# How were they recruited:

Recruitment method Patients & healthcare providers: convenience and stratified quota strategies (advertising posters and pamphlets) Policy-makers and hospital support staff: purposive and stratified quota strategies (invitation)

How many participants were recruited:

"At each site, three years before our study began, a policy for smoke-free property had been implemented under the direction of local health authorities and in response to city bylaws mandating smoke-free public places."

#### Fieldwork stage:

After implementation – single time-point

#### Where:

Not Mental Health

#### **Coverage:**

Smokefree building(s)

Smokefree doorways/entrances

Ban exclusions (write in)
"Wards providing
palliative, hospice or
psychiatric care or care
for chemical-dependence
were exempt from the
smoke-free policies. At
one hospital, patients of
the emergency
department were allowed
to smoke outside under
supervision."

Other (write in)
Parking lots
Spaces adjacent to air
uptake vents

# Supporting strategies:

Written policy(ies)
Copies of smokefree

Data from verbatim transcriptions, documents from study wards and field observation notes analysed using a nonlinear process to aenerate themes inductively. Themes were reviewed throughout the process with 85% agreement on blind coding of a sample of 1/3 using the final scheme. Data from the demographic questionnaires underwent descriptive statistical analysis.

Staff

Patients

Beliefs - people's rights Smokers' right to smoke

# Beliefs - effects of smokefree on patients, staff & visitors

"Smokefree results in changed patient aggression/management issues"

# Planning & resource issues

Staff workload/resourcing
Staff training
Smoking cessation
services

Pharmacotherapies
Other planning &
resource issues

#### Communication issues

Patients' familiarity/understanding of policy

Other communication issues

#### Other factors

Safety issues

Unable to assess how the smoke-free policies and their impact on patients have evolved over time.

# Evidence gaps and/or recommendations for future research:

Future research recommendations Studies in other settings are" warranted to capture the diverse array of wards, populations and settings beyond those represented in this study".

# Source of funding:

Government Voluntary/Charity

Review 7: Append	lices				
	By Whom:	Total sample	property policy available		
	Author/Researcher	Total n=186 (Patients	in ward binders		
	riation, nescarence	n=82, Registered Nurses	Posters/signage		
		n=54, Other Healthcare			
		Providers n=27, Policy-	Cessation support		
		makers n=9, Support staff	Pharmacotherapies/NRT		
		n=14)	Removal		
			ashtrays/shelters		
		Sample characteristics:	"lack of ashtrays"		
		Patients (60% male, 54.7	(p.1337)		
		years, 28% current	Other		
		smoker, 53% former	Repeated noncompliance		
		smoker, 20% non smoker);	was to be reported to the		
		Registered Nurses (19%	hospital administration (1		
		male, 39.2 years, 15%	site)		
		current smoker, 15% former smoker, 70% non	Community resources: 2		
		smoker); Other	wards displayed		
		Healthcare Providers (19%	information about local		
		male, 34.8 years, 19%	smoker's help line; 1 ward		
		current smoker, 22%	displayed poster for a local tobacco-cessation		
		former smoker, 56% non	program		
		smoker); Policy-makers	program		
		(22% male, 50.6 years,			
		11% current smoker, 56%			
		former smoker, 33% non			
		smoker); Support staff			
		(64% male, 50.0 years, 7%			
		current smoker, 36%			
		former smoker, 57% non			
		smoker)			
		Were there specific			
		inclusion/exclusion			
		criteria:			
		Inclusion criteria			
		Patients: ability to speak			
		and understand English			
		and provide informed			
		consent			
		Healthcare professionals:			
		all health professionals			

Review 7: Append	nces	working on the ward Policy-makers & hospital support staff: not reported Exclusion criteria not				
Authors Seymour Year 2000 Aim of study To provide real life examples of effective smokefree policies that could be shared and learnt from. Study design Case study Interview study Quality score	What was/were the research questions: 1. when was the policy written? 2. how regularly is the policy reviewed/updated? 3. date of last review/update 4. Please describe the steps you took for establishing the tobacco policy requirements for your organisation, including: 1) getting evidence 2) consultation 3) communication about change 4) Implementation	reported % participation agreement Policy-makers & hospital support staff: all who were invited agreed to be interviewed except 2 policy-makers due to unavailability Patients and healthcare providers: not reported  Country England Secondary Care Setting Both How were they recruited: A questionnaire was sent to every health authority and trust in England.	Smokefree: Implementation stage: Smokefree in place Fieldwork stage: After implementation — single time-point Where: Both Coverage: Smokefree building(s) Smokefree grounds Not all Trusts/Authorities had a ban that included grounds.	Brief description of method and process of analysis: Not reported	Key themes/findings relevant to this review: Attitudes to smokefree Staff Planning & resource issues Smoking cessation services Other planning & resource issues Communication issues Other communication issues Other factors Other	Limitations identified by author(s): None identified by author(s) Evidence gaps and/or recommendations for future research: None reported Source of funding: Government
-	5) monitoring performance 5. Please outline how you consulted and communicated with employees before and during implementation of					

Review 7: Append	lices			
	the policy			
	6. How are current			
	employees kept updated			
	and new employees			
	informed of the tobacco			
	policy?			
	7. How have you			
	addressed the needs of			
	staff who smoke?			
	8. Do you offer smoking			
	cessation services? If yes,			
	please describe below			
	9. Do you have any			
	provision for			
	patient/visitor smoking? If			
	yes, please describe			
	below.			
	10. Please describe below			
	how you monitor your			
	process for policy			
	monitoring (including who			
	is responsible for policy			
	monitoring)			
	11. How are policy			
	breaches handled?			
	12. What plans do you			
	have for			
	developing/extending			
	your policy in the future?			
	What theoretical			
	approach does the study			
	take:			
	Case study(ies)			
	Setting			
	Several English Health			
	Authorities/Trusts:			
	Tameside Acute Care			
	Blackburn, Hydburn and			
	Ribble Valley Health Care			
	NHS Trust (focus on staff			
	S Trust Docus on stuff			

Review 7: Append	dices					
	smoking ban) Hull and East Yorkshire NHS Trust (focus on a NRT initiative) West Suffolk Hospitals Trust Sandwell Healthcare NHS Trust (focus on smoking cessation services) Ashworth Hospital Authority How were the data collected: What method(s): Interviews Follow up interviews with representative from each short-listed Trust. Questionnaires: open- ended questions When: Not stated By Whom:					
	Not stated					
Authors  Sheffer, Stitzer & Wheeler Year 2009 Aim of study The aim of the study was to characterize the perceived concerns and sources of support and resistance reported by the Chief	What was/were the research questions: Not reported What theoretical approach does the study take: Not stated Setting Arkansas medical facilities. The number of beds at the medical facilities ranged from 0 to 791, with a mean of 132, a median of 77, and a	Country USA Secondary Care Setting Both What population were the sample recruited from: Chief Executive Officers (CEOs) and administrators of Arkansas medical facilities. Source population demographics Occupation	Smokefree: Implementation stage: Smokefree in place From October 2005 Fieldwork stage: Before implementation – single time-point April/May 2005 After implementation – single time-point October 2006 Where: Both	Brief description of method and process of analysis: Open-ended responses were categorized and summarized by similar words, meanings, and/or themes.	Key themes/findings relevant to this review: Attitudes to smokefree Staff Planning & resource issues Staff workload/resourcing Planning/Timing-specific issues	Limitations identified by author(s): Subjective views not objectively validated by observational or corroborative data. Possibility of participation bias. Results may not be generalisable to other settings.

Executive Officers (CEOs) and administrators of Arkansas medical facilities before and after smokefree legislation became effective. Study design Before-and-after study (with same sample after intervention) Interview study Quality score +	mode of 25. The majority of facilities had no psychiatric or alcohol and drug beds (n=68; 64.76%), with 27.62% (n=29) maintaining some psychiatric and alcohol and drug beds, and 7.62% (n=8) maintaining only psychiatric and/or alcohol and drug beds. The majority of medical facilities were private non-profit (56.36%), with 26.36% under corporate control, and 17.27% under city, county, state, or federal government control.  How were the data collected: What method(s): Interviews When: Not stated By Whom: Not stated	Chief Executive Officers (CEOs) and administrators of Arkansas medical facilities.  How were they recruited: Recruitment method A list of member medical facilities and CEO/administrators was obtained from the Arkansas Hospital Association. Three additional facilities were subsequently identified through contact with hospital CEOs. How many participants were recruited: Total sample 113 hospital CEOs/administrators. Were there specific inclusion/exclusion criteria: Inclusion criteria not applicable Exclusion criteria not applicable % participation agreement Pre-implementation survey: 87.61% Post-implementation survey: 69.02%	Coverage: Smokefree building(s) Smokefree grounds Supporting strategies: Other (write in) Smoke-Free Hospital Toolkit comprised of a booklet to guide implementation and a resource CD. Numerous written resources were provided on the CD including administrative and clinical guidelines, examples of policy statements, signage, training activities, and problem- solving.			and/or recommendations for future research: None reported Source of funding: Not reported
Authors Tillgren et al Year 1998	What was/were the research questions: Not reported What theoretical	Country Sweden Secondary Care Setting Not reported	Smokefree: Implementation stage: Smokefree in place 1 July 1993	Brief description of method and process of analysis:  Not reported.	Key themes/findings relevant to this review: Attitudes to smokefree Staff	Limitations identified by author(s): None identified by

Review 7: Append	approach does the study	What population were	Fieldwork stage:	Planning & resource	author(s)
To study how a	take:	the sample recruited	After implementation –	issues	- (-)
policy decision	Not stated	from:	single time-point	Smoking cessation	Evidence gaps
about	Setting	Staff	Where:	services	and/or
implementing a	A large University hospital	Professional groups who	Not reported	Other factors	recommendations
smokefree hospital	that focuses on	worked both inside the	Coverage:	Other	for future research:
was adhered to 4 years after its	healthcare, training and	hospital and outdoors in the hospital park. Not	Smokefree building(s)		None reported
introduction.	research. The hospital provides qualified	healthcare staff.	Supporting strategies:		Source of funding:
Study design	emergency and specialist	Gardeners, cleaners,	Posters/signage		Not reported
Interview study	care for Stockholm.	hostesses/hosts	Posters/signage		
Quality score	In1995, the total number	Source population			
-	of consultations was	demographics			
	54,000. The number of outpatients visits was	Occupation			
	550,000 and the staff	Gardeners, cleaners, hostesses/hosts			
	numbered 5,900 full time	How were they recruited:			
	employees.	-			
	How were the data	Not reported			
	collected: What	How many participants were recruited:			
	method(s):	Total sample			
	Interviews	n=15			
	When:	Gardeners n=5 All middle			
	Not stated	aged men who had been			
	By Whom:	in the same job for at			
	Not stated	least 5 years. Cleaners n=5 All middle			
		aged women who had			
		worked at the hospital for			
		a minimum of 2 years.			
		Hosts/hostesses n=5 4			
		women/1 man. 65-70			
		years. Had worked as volunteers for the Swedish			
		Red Cross for at least 10			
		years.			
		Were there specific			
		inclusion/exclusion			
		criteria:			

		Inclusion criteria  Gardeners, cleaners, hostesses/hosts  Exclusion criteria not reported				
		% participation agreement not reported				
Year Unpublished Aim of study To investigate the application of smokefree legislation to mental health settings after two years of implementation.  Study design Non-participant observation Quality score +  He Commodity Commodity Commodity Commodity Commodity Commodity Commodity Commodity Commodity Commodity Commodity Commodity Commodity Commodity Commodity Commodity Commodity Commodity Commodity Commodity Commodity Commodity Commodity Commodity Commodity Commodity Commodity Commodity Commodity Commodity Commodity Commodity Commodity Commodity Commodity Commodity Commodity Commodity Commodity Commodity Commodity Commodity Commodity Commodity Commodity Commodity Commodity Commodity Commodity Commodity Commodity Commodity Commodity Commodity Commodity Commodity Commodity Commodity Commodity Commodity Commodity Commodity Commodity Commodity Commodity Commodity Commodity Commodity Commodity Commodity Commodity Commodity Commodity Commodity Commodity Commodity Commodity Commodity Commodity Commodity Commodity Commodity Commodity Commodity Commodity Commodity Commodity Commodity Commodity Commodity Commodity Commodity Commodity Commodity Commodity Commodity Commodity Commodity Commodity Commodity Commodity Commodity Commodity Commodity Commodity Commodity Commodity Commodity Commodity Commodity Commodity Commodity Commodity Commodity Commodity Commodity Commodity Commodity Commodity Commodity Commodity Commodity Commodity Commodity Commodity Commodity Commodity Commodity Commodity Commodity Commodity Commodity Commodity Commodity Commodity Commodity Commodity Commodity Commodity Commodity Commodity Commodity Commodity Commodity Commodity Commodity Commodity Commodity Commodity Commodity Commodity Commodity Commodity Commodity Commodity Commodity Commodity Commodity Commodity Commodity Commodity Commodity Commodity Commodity Commodity Commodity Commodity Commodity Commodity Commodity Commodity Commodity Commodity Commodity Commodity Commodity Commodity Commodity Commodity Commodity Commodity Commodity Commodity Commodi	What was/were the esearch questions: The primary areas of observational envestigation were: If Compliance with the emokefree legislation and of What has happened to emoking? What theoretical especial especial esting a broad range of mental esealth facilities across england, both endependent and NHS. How were the data collected: What esting esting estimates the investigators started each visit with a recording theet covering selected estimates which had been dentified as the key issues to be observed/discussed. A scoring system was developed in order to be able to compare and	Country England Secondary Care Setting Mental Health What population were the sample recruited from: Not applicable How were they recruited: The selection of sites for visiting was determined against the following criteria: Type of facility – to represent the range Geographically by region NHS/Independent Critique of the questionnaires i.e. indication of o exceptional practice o likely non-compliance o non return. How many participants were recruited: Total sample 28 mental health units Were there specific inclusion/exclusion criteria: Inclusion criteria not	Smokefree: Implementation stage: Smokefree in place Implemented July 2008. Fieldwork stage: After implementation — single time-point Where: Mental Health Coverage: Smokefree building(s) Supporting strategies: Not reported	Brief description of method and process of analysis:  The investigators started each visit with a recording sheet covering selected areas which had been identified as the key issues to be observed/discussed. A scoring system was developed in order to be able to compare and contrast.  Scores were allocated independently by each investigator over ten areas, with a maximum of five points in each, which affected both the compliance with the legislation and management of smoking in each of the units. The maximum score that could be achieved was 50.	Planning & resource issues  Smoking cessation services Other planning & resource issues Other factors Other	Limitations identified by author(s): None identified by author(s)  Evidence gaps and/or recommendations for future research: None reported Source of funding: Government

Contrast   Scores were allocated independently by each investigator over ten oreas, with a maximum of five points in each, which offected both the compliance with the legislation and management of smaking in each of the units. The maximum score that could be achieved was 50. When:	Review 7. Append	11003			T	T	T
independentify by each investigator over ten oreas, with a maximum of five points in each, which affected both the compliance with the legistation and management of smoking in each of the units. The moximum score that could be achieved was 50.  When: Not stated  By Whom: Author/Risesarcher  Authors Wheeler et ol.  Year 2007 What theoretical Alm of study To measure the impact of the new Smoke free compus policies on employees and policies at the two policies on employees and policies at the two policies on employees and policies at the two policies on employees and policies at the two policies on employees and policies at the two institutions on the hospital campus.  Study design Focus group study interviews study keep interviews tudy keep interviews tudy key interview study key interview study key interview study (Quality score)  Not streed  Authors  What was/were the research does the study take:  Not reported  What population were the sample recruited from:  Staff  May the company of the policies on employees and policies at the two institutions on the hospital campus.  Study design Focus group study interview study key interview study interview study key interview study interview study key interview study interview study interview study key interview study key interview study interview			applicable				
investigator over ten areas, with a maximum of five points in each, which affected both the compliance with the legislation and monagement of smaking in each of the units. The maximum score that could be achieved was 50.  When:  Not stated By Whom: Author/Researcher  Author/Researcher  What was/were the research questions: Not reported  What heroritical approach does the study take: Not reported  What population were the impact of the new simple private in the two institutions on the hospital campus, balicies on employees and potients of the two institutions on the hospital campus, balicies on employees and potients of the two institutions on the hospital campus, balicies on employees and potients of the two institutions on the hospital campus, balicies on employees and potients of the two institutions on the hospital campus, balicies on employees and potients of the two institutions on the hospital campus, balicies on employees and potients of the two institutions on the hospital transposition control interviews study interviews study interviews study interviews tudy Key informant interviews tudy Key informant interviews and collected: What method(s): Quality score  Swood Reveal and 2 in a smaller, private the data collected: What method(s): Quality score  Swood Reveal and 2 in a smaller, private the data collected: What method(s): Quality score  Swood Reveal and 2 in a smaller, private the data collected: What method(s): Quality score  Swood Reveal And Swood Reveal and 2 in a small state of the swood Reveal and 2 in a small state of the swood Reveal and 2 in a small state of the swood Reveal and 2 in a small state of the swood Reveal and 2 in a small state of the swood Reveal and 2 in a small state of the swood Reveal and 2 in a small state of the swood Reveal and 2 in a small state of the swood Reveal and 2 in a small state of the swood Reveal and 2 in a small state of the swood Reveal and			Exclusion criteria not				
authors with a maximum of five points in each, which offected both the compliance with the legislation and management of smoking in each of the units. The maximum score that could be achieved was 50.  When:  Not stated By Whom: Author/Researcher  Authors What was/were the research questions: Vear Not reported Short does the study take: Not stated approach does the study take: Not stated Secondary Care Setting Not Mental Health (Acute and/or Materially) what theoretical approach does the study take: Not stated Setting To measure the impoct of the new Not stated Setting Solicies on employees and poilents at the two institutions on and spring 05 (12 months stater) (employees) policies on employees and poilents at the two institutions as make-free campus policies on and poilents to the two institutions as make-free campus policies on employees and applicants at the two institutions as of institutions to institutions to institutions to interview study Key informant interview study Key informant interview study Key informant interview study Key informant interview study Key informant interview study Key informant interview study Key informant interview study Key informant interview study Key informant interview study Key informant interview study Key informant interview study Key informant interview study Key informant interview study Key informant interview study Key informant interview study Key informant interview study Key informant interview study Key informant interview study Key informant interview study Key informant interview study Key informant interview study Key informant interview study Key informant interview study Key informant interview study Key informant interview study Key informant interview study Key informant interview study Key informant interview study Key informant interview study Key informant interview study Key informant interview study Key informant interview study Key informant interview study key interview study key interview study key interview study key interview study Key interview s			applicable				
Figure 2015 in each, which a diffected both the compliance with the legislation and management of 5 moking in each of the units. The maximum score that could be achieved was 50.							
affected both the complance with the legislation and management of smoking in each of the units. The maximum score that could be achieved was 50.  When: Not stated By Whom: Author/Researcher  Authors  What was/were the research questions: Year 2007 Alm of study To measure the impact of the new sub-policies on employees and potents at the two institutions so at coldenia remedical center and 20 smaller, private and 20 smaller, private and 20 smaller, private and 20 smaller, private and 20 smaller, private and 20 smaller, private and 20 smaller, private and 20 smaller, private and 20 smaller, private and 20 smaller, private and 20 smaller, private and 20 smaller, private and 20 smaller, private and 20 smaller, private and 20 smaller, private and 20 smaller, private and 20 smaller, private and 20 smaller, private and 20 smaller, private and 20 smaller, private and 20 smaller, private and 20 smaller, private and 20 smaller, private and 20 smaller, private and 20 smaller, private and 20 smaller, private and 20 smaller, private and 20 smaller, private and 20 smaller, private and 20 smaller, private and 20 smaller, private and 20 smaller, private and 20 smaller, private and 20 smaller, private and 20 smaller, private and 20 smaller, private and 20 smaller, private and 20 smaller, private and 20 smaller, private and 20 smaller, private and 20 smaller, private and 20 smaller, private and 20 smaller, private and 20 smaller, private and 20 smaller, private and 20 smaller, private and 20 smaller, private and 20 smaller, private and 20 smaller, private and 20 smaller, private and 20 smaller, private and 20 smaller, private and 20 smaller, private and 20 smaller, private and 20 smaller, private and 20 smaller, private and 20 smaller, private and 20 smaller, private and 20 smaller, private and 20 smaller, private and 20 smaller, private and 20 smaller, private and 20 smaller, private and 20 smaller, private and 20 smaller, private and 20 smaller, private and 20 smaller, private and 20 smaller, private and 20 smaller, private a		=					
compliance with the legislation and management of smoking in each of the units. The maximum score that could be achieved was 50.  When: Not stated By Whom: Author/Researcher Author/Researcher Wheeler et al.  What theoretical approach does the study take: Not stated Not reported What theoretical approach does the study take: Not stated Not stated Not what theoretical approach does the study take: Not stated Not stated Not stated Not stated Not stated Not stated Not stated Not stated Not stated Not stated Not stated Not stated Not stated Not stated Not stated Not stated Not stated Not stated Not stated Not stated Not stated Not stated Not stated Not stated Not stated Not stated Not stated Not stated Not stated Not stated Not stated Not stated Not stated Not stated Not stated Not stated Not stated Not stated Not stated Not stated Not stated Not stated Not stated Not stated Not stated Not stated Not stated Not stated Not stated Not stated Not stated Not stated Not stated Not stated Not stated Not stated Not stated Not stated Not stated Not stated Not stated Not stated Not stated Not stated Not stated Not stated Not stated Not stated Not stated Not stated Not stated Not stated Not stated Not stated Not stated Not stated Not stated Not stated Not stated Not stated Not stated Not stated Not stated Not stated Not stated Not stated Not stated Not stated Not stated Not stated Not stated Not stated Not stated Not stated Not stated Not stated Not stated Not reported Not stated Not stated Not stated Not stated Not stated Not stated Not reported Not stated Not stated Not stated Not reported Not stated Not reported Not stated Not reported Not stated Not stated Not reported Not reported Not stated Not reported							
Registation and management of smoking in each of the units. The maximum score that could be achieved was 50.   When:							
management of smoking in each of the units. The maximum score that could be achieved was 50.  When:  Not stated By Whom: Author/Researcher  Authors Wheeler et al. Year 2007 What theoretical aproach does the study take: Alm of study To measure the impact of the new smoke-free campus politics on employees and employees and employees and employees and employees and employees and employees and employees and employees and employees and employees and employees and employees and employees and employees and employees and employees and employees and employees and employees and employees and employees and employees and employees and employees and employees and employees and employees and employees and employees and employees and employees and employees and employees and employees and employees and employees and employees and employees and employees and employees and employees and employees and employees and employees and employees and employees and employees and employees and employees and employees and employees and employees and employees and employees and employees and employees and employees and employees and employees and employees and employees and employees and employees and employees and employees and employees and employees and employees and employees and employees and employees and employees and employees and employees and employees and employees and employees and employees and employees and employees and employees and employees and employees and employees and employees and employees and employees and employees and employees and employees and employees and employees and employees and employees and employees and employees and employees and employees and employees and employees and employees and employees and employees and employees and employees and employees and employees and employees and employees and employees and employees and employees and employees and employees and employees and employees and employees and employees and employees and employees and employees and employees and employees and employees and e							
in each of the units. The maximum score that could be achieved was 50.  When: Not stated By Whom: Author/Researcher  Wheeler et al.  Not reported  Not reported  Not reported  What theoretical approach does the study take: Not stated  Sumpolices on Employees and positions on the hospital campus.  To measure the impact of the new smoke-free campus potients at the two and eministrators on the hospital campus.  Study design Focus groups study  Not were the data collected: What method(s): Interviews  Quality score  In each of the units. The maximum score that could be achieved was 50. When: Not stated Secondary Care Setting Implementation stage: Smokefree in place Smokefree in place Smokefree in place Smokefree in place Smokefree in place Smokefree in place Smokefree in place Smokefree in place Smokefree in place Smokefree in place Smokefree in place Smokefree in place Smokefree in place Smokefree in place Smokefree in place Smokefree in place Smokefree in place Smokefree in place Smokefree in place Smokefree in place Smokefree in place Smokefree in place Smokefree in place Smokefree in place Smokefree in place Smokefree in place Smokefree in place Smokefree in place Smokefree in place Smokefree in place Smokefree in place Smokefree in place Smokefree in place Smokefree in place Smokefree on patients, staff & wisitors and port reported  Not stated Staff Staff Staff Source population Administrators, supervisors, socurity force is supervisors, security force is supervisors, security force is supervisors, security force is supervisors, security force and concerns of smokefree and process of analysis: Not reported  Staff Staff Staff Staff Smokefree results in changed patient aggression/management							
maximum score that could be achieved was 50. When: Not stated By Whom: Author/Researcher Authors What was/were the research questions: Vaar Not reported What theoretical 3007 Aum of study To measure the impoct of the new smoke-free campus policies on employees and employees and employees and employees and employees and employees and employees and employees and employees and employees and employees and employees and employees and employees and bospital campus. Study design Focus group study Interview study Authors  Wat the decided what making interview study Interview study Authors  What the decided what making interview study Interview study Authors  What the company care Setting Show Mental Health (Acute and/or Maternity) Author of the new smoke-free campus policies on employees and on employees and on employees and on employees and on employees and on employees and on employees and though its medical stoff Focus group study Interview study Author/Researche  Country  USA Secondary Care Setting Show Mental Health (Acute and/or Maternity) Author Alternity Author of the new smoke-free and policy institutions to the two and policy institutions to the two and policy institutions on the chospital campus. Study design Focus group study Interview study How were the data interviews  Quality score  Quality score  Author/sesearche What theoretical Manual Health (Acute and/or Maternity) Interview study How were the data collecti: What meletical what meletical with a meletical stoff Interview study How were the data collecti: What meletical with a meletical stoff Interview study How were the data collecti: What meletical with a meletical stoff institutions were identified by the evaluation workgroup as evaluation workgroup as evaluation workgroup as evaluation workgroup as evaluation workgroup as evaluation workgroup as evaluation workgroup as evaluation workgroup as evaluation workgroup as evaluation workgroup as evaluation workgroup as evaluation workgroup as evaluation workgroup as evaluation workgroup as evaluation wor							
When: Not stated By Whom: Author/Researcher  Authors Wheeler et al. Year 2007 Alm of study To measure the impact of the new somker-free campus policies on employees and potients at the two institutions on the hospital campus. Study design Study design Focus group study Uniterviews Quality score  When: Not stated Sy Whom: Author/Researcher  Country USA Secondary Care Setting Site 1: announced 29th Oct 03, implemented 4th Jul 04; Site 2: announced 29th Oct 03, implemented 4th Jul 04; Site 2: announced 29th Oct 03, implemented 6 months later (employees) Abyring 05 (Ji months Staff Source population academic medical center and 2) a smaller, private changel patient at the two institutions on the hospital campus. Study design Focus group study Usa Immitations tage: Smokefree: Implementation stage: Smokefree in place Site 1: announced 29th Oct 03, implemented 6 months later (employees) Abyring 05 (Ji months Staff Source population academic medical center and 2) a smaller, private changel patient at the two institutions on the loops institutions on the sopital campus. Study design Focus group study Interviews Quality score  What theoretical approach does the study take: Scondary Care Setting Smokefree in place Sinck free in place Site 1: announced 29th Oct 03, implemented 6 months later (employees, visitors, patients of the two institutions on the chapsital on demographics Occupation Administrators, Study design Fieldwork stage: Occupation Administrators, Study design Fieldwork stage: Occupation Administrators, Study design Spring 05 (implemented 6 months later (employees, visitors, patients)  Study design Spring 05 (implemented 6 months later (employees, visitors, patients)  Staff Source population Administrators, Study design Site 1: announced 29th Oct 03, implemented 6 months later (employees, visitors, patients)  Staff Source population Administrators, Staff Source population Administrators, Staff Source population Administrators, Staff							
Not stated By Whom: Author/Researcher  Wheeler et al. Year 2007 Aim of study Aim of study To measure the impact of the new smoke-free campus policies on employees and patients at the two interviews staff Study design Focus group study Interviews Quality score Quality score  Not stated By Whom: Author/Researcher  Country USA Smokefree: Implementation stage: Smokefree: Implementation stage: Smokefree: Implementation stage: Smokefree: Implementation stage: Smokefree in place Site 1: announced 29th Oct 03, implemented 4th Jul 04; Site 2: announced 29th Oct 03, implemented 4th Jul 04; Site 2: announced 29th Oct 03, implemented 6th Jul 04; Site 2: announced 5pring 04, implemented 6th Jul 04; Site 2: announced 5pring 05 (12 months later (imployees, visitors, patient) and Spring 05 (12 months later) (imployees, visitors, patient recruitment & regional hospitals were limited by the evaluation workgroup as evaluation workgroup as evaluation workgroup as evaluation workgroup as evaluation workgroup as evaluation, being time time point.  Site 1: announced 29th Oct 03, implemented 6th Jul 04; Site 2: announced 5pring 04, implemented 6th Jul 04; Site 2: announced 5pring 05 (12 months later (imployees, visitors, patient) and spring 05 (12 months later) (imployees, visitors, patient recruitment & regional hospital compuses, visitors, patient recruitment & regional hospitals were limited by the evaluation workgroup as evaluation workgroup as evaluation, shrees); Site terminations, hires); Site term		could be achieved was 50.					
Authors Wheeler et al. Year 2007 What theoretical approach does the study take: Not stated Setting Two sites: 1) Arkansas's university hospital and patients at the two institutions on the hospital campus. Study design Focus group study Key informant interviews Quality score Quality What was/were the research questions: USA Smokefree: Implementation stage: Smokefree in place Site 1: announced 29th Oct 03, implemented 4th Oct 03, implemented 5 spring 04, implemented 6 spring 05 (12 months) and Spring 05 (12 months) are single time-point single time-point site 1: Apr 04 monthly mean (hospital utilisation), Jan O4 monthly mean (hospital utilisation), Jan O4 (employee resignations, terminations, shires); Site  Pocus group study Key informant interviews  O4 monthly mean (hospital utilisation), Jan O4 (employee resignations, terminations, shires); Site  Smokefree in place Site 1: announced 29th Oct 03, implemented 4th Oct 03, implemented 6 somokerlee Staff Study restricted to two hospital and and process of analysis: Not reported  Staff Seliefs - effects of smokefree on patients, staff & visitors method and process of analysis: Not reported  What theoretical approach does the study take: Staff Study restricted to two hospitals author(s): Study restricted to two hospital of method and process of analysis: Not reported  What theoretical approach does the study take: Staff Study restricted to two hospitals author(s): Study restricted to two hospitals author(s): Study restricted to two hospitals author(s): Study restricted to two hospitals author(s): Study restricted to two hospitals author(s): Study restricted to two hospitals author(s): Study restricted to two hospitals author(s): Study restricted to two hospitals in change patient aggression/management issues." Smokefree results in change patient aggression/management issues." "Smokefree affects patient recruitment & retention" "Smokefree affects staff" Oct 03, implemented 4h Jul 04; Site 2: announced Spring 05 (12 months) and Spring 05 (12 months) and Spring 05 (12 mo		When:					
Authors Wheeler et al. Year 2007 Aim of study To measure the impact of the new smoke-free campus policies on employees and potients at the two institutions on the hospital campus. Study design Focus group study Interviews Quality score Quality score  What was/were the research questions: What was/were the research questions: USA Secondary Care Setting USA Secondary Care Setting USA Secondary Care Setting Smokefree: Implementation stage: Smokefree implace Site 1: announced 29th Oct 03, implemented 4th Jul 04; Site 2: announced 29th Oct 03, implemented 4th Jul 04; Site 2: announced 29th Oct 03, implemented 6 months later (employees) and Spring 05 (12 months later (employees) and Spring 05 (12 months later (employees) and Spring 05 (12 months later (employees) and Spring 05 (12 months later) (employees, visitors, patients)  "Smokefree results in changed patient aggression/management issues" "Smokefree affects patient recruitment & retention" "Smokefree affects staff" (form: Study design Focus group study Interview study Key informant interviews  Quality score  Authudas to this review: Attitudes to smokefree smalysis: Not reported  What heoretical analysis: Not reported  What population stage: Staff  Sund protects of smokefree on patients, staff & visitors  "Smokefree results in changed patient aggression/management issues" "Smokefree affects patient recruitment & retention" "Smokefree affects staff" (questionnaire), Jul 03-Jun (Armothy) Interview study Key informant interviews  Quality score  Quality score  Authout and process of analysis: Not reported  Staff  Sudy restricted to two hospital campusus Attitudes to smokefree staff  Study restricted to two hospital campusus staff & visitors  "Smokefree affects of months later (employees) and Spring O5 (12 months later) (employees, visitors, patients)  Beliefs - effects of smokefree on patients, staff & visitors  "Smokefree affects patient recruitment & retention" "Smokefree affects staff" (questionnaire), Jul 03-Jun (Armothy)  What mean (hospital will state (employee							
Authors Wheeler et al. Vear 2007 What theoretical approach does the study take: Not stated Secting Two sites: 1) Arkansas's policies on employees and potients at the two institutions on the hospital campus. Study design Teocus group study Interviews Quality score Quality score  What was/were the research questions: What was/were the research questions: USA Secondary Care Setting USA Secondary Care Setting Not Mental Health (Acute approach does the study take: Not stated Secondary Care Setting Not Mental Health (Acute and/or Maternity) USA Secondary Care Setting Not Mental Health (Acute and/or Maternity) Not stated Setting Not Stated Setting Not Stated Setting Not Stated Setting Not Stated Setting Not Stated Setting Not Stated Setting Not Stated Setting Not Stated Setting Not Stated Setting Not Stated Setting Not Mental Health (Acute and/or Maternity) What population were the sample recruited from: Staff (approach does the study take: Not stated Setting Not Stated Setting Not Mental Health (Acute and/or Maternity) What population were the sample recruited from: Staff (approach does the study take: Not stated Setting Not Mental Health (Acute and/or Maternity) What theoretical approach does the study take: Not stated Setting Not Mental Health (Acute and/or Maternity) What population were the sample recruited from: Staff (approach does the study take: Not stated Setting Not Mental Health (Acute and/or Maternity) What population were the sample recruited from: Staff (approach does the study take: Not reported  Staff (approach does the study tand/or Maternity) Staff (approach does the study tand/or Maternity) Staff (approach does the study and/or Maternity) Staff (approach does the study and/or Maternity) Staff (approach does the study and/or Maternity) Staff (approach does the study in pantition and ocademic medical center and 2) a smaller, private children's hospital that uses the university's faculty and residents for its medical staff (approach does the sample recruited from: Study design Focus group study Interv		•					
Wheeler et al.research questions:USAImplementation stage: Smokefree in place Smokefree in place Smokefree in place Smokefree in place Smokefree in place Smokefree in place StaffNot reportedStaff Study restricted to two hospital compuses and potients at the two institutions on the hospital compus.What theoretical approach does the study take:Not Mental Health (Acute and/or Maternity) What population were the sample recruited from:What population were the sample recruited from:What population were the sample recruited from:What population were the sample recruited from:What population were the sample recruited from:StaffStaffStaffStaffStaffStaffStaffStaffStaffStaffStaffStaffStaffStaffStaffStaffStaffStaffStaffStaffStaffStaffStaffStaffStaffStaffStaffStaffStaffStaffStaffStaffStaffStaffStaffStaffStaffStaffStaffStaffStaffStaffStaffStaffStaffStaffStaffStaffStaffStaffStaffStaffStaffStaffStaffStaffStaffStaffStaffStaffStaffStaffStaffStaffStaffStaffStaffStaffStaffStaffStaffStaffStaffStaffStaffStaffStaffStaffStaffStaffStaffStaffStaffStaffStaffSta		•					
Year Not reported Secondary Care Setting 2007 What theoretical approach does the study take:  Not stated Setting 7 what population were the impact of the new smoke-free campus policies on employees and potients at the two design 1 study easign 2 study easign 1 study easign 1 study easign 1 study easign 1 study easign 1 study easign 1 study easign 1 study easign 1 study easign 1 study easign 1 study easign 1 study easign 1 study easign 1 study easign 1 study easign 1 study easign 1 study easign 1 study easign 1 study easign 1 study easign 1 study easign 1 study easign 1 study easign 1 study easign 1 study easign 1 study easign 1 study easign 1 study easign 1 study easign 1 study easign 1 study easign 1 study easign 1 study easign 1 study easign 1 study easign 1 study easign 1 study easign 1 study easign 1 study easign 1 study easign 1 study easign 1 study easign 1 study easign 1 study easign 1 study easign 1 study easign 1 study easign 1 study easign 1 study easign 1 study easign 1 study easign 1 study easign 1 study easign 1 study easign 1 study easign 1 study easign 1 study easign 1 study easign 1 study easign 1 study easign 1 study easign 1 study easign 1 study easign 1 study easign 1 study easign 1 study easign 2 study easign 2 study easign 2 study easign 2 study easign 2 study easign 2 study easign 2 study easign 2 study easign 2 study easign 2 study easign 2 study easign 2 study easign 2 study easign 2 study easign 2 study easign 2 study easign 2 study easign 2 study easign 2 study easign 2 study easign 2 study easign 2 study easign 2 study easign 2 study easign 2 study easign 2 study easign 2 study easign 2 study easign 2 study easign 2 study easign 2 study easign 2 study easign 2 study easign 2 study easign 2 study easign 2 study easign 2 study easign 2 study easign 2 study easign 2 study easign 2 study easign 2 study easign 2 study easign 2 study easign 2 study easign 2 study easign 2 study easign 2 study easign 2 study easign 2 study easign 2 study easign 2 study easign 2 study easign 2 study easign 2	Authors	=	Country		<u>-</u>		
What theoretical approach does the study take: Not stated Setting Not Mental Health (Acute and/or Maternity) What population were the sample recruited from: Setting Two sites: 1) Arkansas's university hospital and academic medical center and 2) a smaller, private children's hospital campus. Study design Focus group study Interviews Study score Quality score  What theoretical approach does the study take: Not Mental Health (Acute and/or Maternity) Unit Mental Health (Acute and/or Maternity) Site 1: announced 29th Oct 03, implemented 4th Jul 04; Site 2: announced Spring 04, implemented 6 months later (employees) months later (employees) sand Spring 05 (12 months later) (employees, visitors, poticies on employees and academic medical center and 2) a smaller, private children's hospital that uses the university's faculty and residents for its medical staff How were the data collected: What method(s):  Quality score  What theoretical approach does the study tand/or Maternity) Unit Mental Health (Acute and/or Maternity) Unit Oct 03, implemented 4th Jul 04; Site 2: announced 29th Oct 03, implemented 4th Jul 04; Site 2: announced Spring 04, implemented 6 months later (employees) spring 05 (12 months later) (employees, visitors, potients) later) (employees, visitors, potients) later) (employees, visitors, potients) later) (employees, visitors, potients) later) (employees, visitors, potients) later) (employees, visitors, potients) later) (employees, visitors, potients) later) (employees, visitors, potients) later) (employees, visitors, potients) later) (employees, visitors, potients) later) (employees, visitors, potients) later) (employees, visitors, potients) later) (employees, visitors, potients) later) (employees, visitors, potients) later) (employees, visitors, potients) later) (employees, visitors, potients) later) (employees, visitors, potients) later) (employees, visitors, potients) later) (employees, visitors, potients) later) (employees, visitors, potients) later) (employees, visitors, potients) later) (employee	Wheeler et al.	research questions:	USA	Implementation stage:	-		_
2007 What theoretical approach does the study To measure the impact of the new smoke-free campus smoke-free campus policies on employees and patients at the two institutions on the hospital campus.  Study design Focus group study Interviews Guality score  Quality score  Quality score  What theoretical approach does the study take:  Not Mental Health (Acute and/or Maternity)  Not Mental Health (Acute and/or Maternit	Year	Not reported	Secondary Care Setting	•	_		` '
Aim of study To measure the impact of the new smoke-free campus policies on employees and patients at the two institutions on the hospital campus.  Study design Focus group study Interviews study Key informant interviews Quality score  Quality score  Aim of study take:  What population were the sample recruited from:  What population were the sample recruited spring 04 (implemented 6 months later (employees) spring 04, implemented 6 months later (employees)  Setting To measure the impact of the new smoke-free campus source impact of the sample recruited from:  Satif  Staff  Source population demographics  Fieldwork stage:  Occupation Administrators, single time-point single time-point star (questionnaire), Jul 03-Jun (hospital utilisation), Jan (Oct 03, implemented 4th Jul 04; Site 2: announced Spring 04, implemented 6 months later (employees) months later (employees) months later (employees) months later (employees) months later (employees) months later (employees) months later (employees) months later (employees) months later (employees) months later (employees) months later (employees) months later (employees) months later (employees) months later (employees) months later (employees) months later (employees) months later (employees) months later (employees) months later (employees) months later (employees) months later (employees) months later (employees) months later (employees) months later (employees) months later (employees) months later (employees) months later (employees) months later (employees) months later (employees) months later (employees) months later (employees) months later (employees) months later (employees) months later (employees) months later (employees) months later (employees) months later (employees) months later (employees) months later (employees) months later (employees) months later (employees) months later (employees) months later (employees) months later (employees) months later (employees) months later (employees) months later (employees, visitors, patients aggression/management		What theoretical	-		пот герогтеа		
take: Not stated Not stated Setting Two sites: 1) Arkansas's policies on employees and patients at the two institutions on the hospital campus.  Study design Focus group study Interview study Key informant interviews Quality score  Quality score  To measure the impact of the new smoke-free campus smoke-free campus smoke-free campus take:  Not stated  What population were the sample recruited the sample recruited from:  Staff (A syster 2: announced spring 04, implemented 6 months later (employees) and spring 05 (12 months later (employees, visitors, patients)  Staff (Source population dacademic medical center obspital and academic medical center institutions on the hospital campus.  Study design Focus group study Interview study Rey informant interviews  Quality score  Take:  Not stated  What population were the sample recruited from:  Staff (Source population and spring 05 (12 months later (employees, visitors, patients)  Staff (Source population dacademic medical center obspital staff)  Interview study Rey informant interviews  Quality score  To measure the the sample recruited from:  Staff (Source population and spring 05 (12 months later (employees, visitors, patients)  Staff (Source population and spring 05 (12 months later (employees, visitors, patients)  Staff (Source population and spring 05 (12 months later (employees, visitors, patients)  Staff (Source population and spring 05 (12 months later (employees, visitors, patients)  Staff (Source population and spring 05 (12 months later (employees, visitors, patients)  Staff (Source population and spring 05 (12 months later (employees, visitors, patients)  Staff (Source population and spring 05 (12 months later (employees, visitors, patients)  Staff (Source population and spring 05 (12 months later (employees, visitors, patients)  Staff (Source population and spring 05 (12 months later (employees, visitors, patients)  Staff (Source population and spring 05 (12 months later (employees, visitors, patients)  Scource population and spring 05 (12 months later (em		approach does the study	,	•			·
impact of the new smoke-free campus policies on employees and patients at the two institutions on the hospital campus.  Study design Focus groups study Interview study Key informant interviews  Quality score  Not stated  the sample recruited from:  the sample recruited from:  samployees and spring 05 (12 months and Spri	-	take:	• • • • • • • • • • • • • • • • • • • •	[ * * * * * * * * * * * * * * * * * * *		-	<u>'</u>
smoke-free campus policies on employees and patients at the two institutions on the hospital campus.  Study design Focus group study Interview study Key informant interviews Quality score  Setting Two sites: 1) Arkansas's university hospital and academic medical center and 2) a smaller, private children's hospital that uses the university's Administrators were identified by the evaluation workgroup as terminations, hires); Site  from:  and Spring OS (12 months) Interview, staff  Staff  Source population demographics Staff  Source population demographics Fieldwork stage:  Occupation Administrators, single time-point Site 1: Apr 04 (questionnaire), Jul 03-Jun (hospital utilisation), Jan (hospital utilisation), Jan (hospital utilisation), Jan (hospital utilisation), Jan (hospital utilisations, hires); Site  Two sites: 1) Arkansas's university in to enal Spring OS (12 months) (changed patient aggression/management issues"  "Smokefree results in changed patient aggression/management issues"  "Smokefree affects hesitancy of institutions to retention"  "Smokefree affects patient security free defects patient recruitment & institutions to retention"  "Smokefree affects patient recruitment & retention"  "Smokefree affects patient recruitment & retention"  "Smokefree affects patient recruitment & retention"  "Smokefree affects patient recruitment & retention"  "Smokefree affects patient recruitment & retention"  "Smokefree affects patient recruitment & retention"  "Smokefree affects patient recruitment & retention"  "Smokefree affects patient recruitment & retention"  "Smokefree affects patient recruitment & retention"  "Smokefree affects patient recruitment & retention"  "Smokefree affects patient recruitment & retention"  "Smokefree affects patient recruitment & retention"  "Smokefree affects patient recruitment & retention"  "Smokefree affects patient recruitment & retention"  "Smokefree affects staff"  Occupation  "Administrators were idention of the demographics  "Smokefree affects patient recruitment & retention"		Not stated				staff & visitors	
policies on employees and patients at the two institutions on the hospital campus.  Study design Focus group study Interviews tudy Key informant interviews Quality score  Two sites: 1) Arkansas's university hospital and academic medical center and 2) a smaller, private children's hospital that uses the university's faculty and residents for interviews  Quality score  Two sites: 1) Arkansas's university hospital and academic medical center and 2) a smaller, private children's hospital that demographics  Occupation Administrators, single time-point Site 1: Apr 04 (questionnaire), Jul 03-Jun (hospital utilisation), Jan (hospital utilisations, hires); Site  Other factors	•	Setting		, , , ,			
employees and patients at the two institutions on the hospital campus.  Study design Focus group study Interview study Key informant interviews Quality score  Employees and patients at the two institutions on the hospital and academic medical center and 2) a smaller, private children's hospital that uses the university's faculty and residents for its medical staff  How were the data collected: What method(s):  Focus groups  University hospital and academic medical center and 2) a smaller, private children's hospital that uses the university's faculty and residents for its medical staff  How were the data collected: What method(s):  Focus groups  University hospital and academic medical center and 2) a smaller, private children's hospital that uses the university's supervisors, security force staff  Fieldwork stage:  Occupation Administrators, single time-point Site 1: Apr 04 (questionnaire), Jul 03-Jun 04 monthly mean (hospital utilisation), Jan 04 (employee resignations, terminations, hires); Site  Occupation Administrators, supervisors, security force staff'' (questionnaire), Jul 03-Jun 04 monthly mean (hospital utilisation), Jan 04 (employee resignations, terminations, hires); Site  Other factors			Staff	l		= :	
patients at the two institutions on the hospital campus.  Study design Focus group study Interview study Key informant interviews  Quality score  Patients at the two institutions on the hospital cempus.  Administrators, supervisors, security force staff  Eight hospital campus.  Study design Fieldwork stage:  Before implementation – single time-point  Site 1: Apr 04  (questionnaire), Jul 03-Jun  O4 monthly mean (hospital utilisation), Jan  O4 (employee  resignations,  Tending academic medical center and 2) a smaller, private children's hospital that uses the university's patient recruitment & institutions to commit to smoke-single time-point  Site 1: Apr 04  (questionnaire), Jul 03-Jun  O4 monthly mean (hospital utilisation), Jan  O4 (employee  resignations,  Tending academic medical center and 2) a smaller, private children's hospital that uses the university's supervisors, security force staff:  Study design  Fieldwork stage:  "Smokefree affects patient recruitment & institutions to commit to smoke-single time-point  Site 1: Apr 04  (questionnaire), Jul 03-Jun  O4 monthly mean (hospital utilisation), Jan  O4 (employee  resignations,  resource issues  Other planning & resource issues  information about employment statistics.	•	university hospital and					regional hospitals
institutions on the hospital campus.  Study design  Focus group study Interviews  Cocupation  Administrators, supervisors, security force staff  Key informant interviews  Quality score  Administrators were identified by the evaluation workgroup as  Administrators were institutions to single time-point  Single time-point  Site 1: Apr 04  (questionnaire), Jul 03-Jun (hospital utilisation), Jan				· · · · · · · · · · · · · · · · · · ·			- · · · · · · · · · · · · · · · · · · ·
Study design Focus group study Interviews Wey informant interviews Quality score  Commit to smoke-faculty and residents for its medical staff  How were the data collected: What method(s):  Focus groups  Commit to smoke-free affects staff' (questionnaire), Jul 03-Jun (hospital utilisation), Jan (hospital utili	institutions on the			9			· ·
Study design Focus group study Interview study Key informant interviews Quality score  Focus groups  Gaculty and residents for staff  Focus group study Interview study Key informant interviews  Quality score  Focus groups  Site 1: Apr 04 (questionnaire), Jul 03-Jun 04 monthly mean (hospital utilisation), Jan 04 (employee resignations, terminations, hires); Site  Other factors  Focus groups  Focus groups  Site 1: Apr 04 (questionnaire), Jul 03-Jun 04 monthly mean (hospital utilisation), Jan 04 (employee resignations, terminations, hires); Site  Other factors	hospital campus.	T	•	· ·		·	
Focus group study Interview study Key informant interviews Quality score  Focus groups  Interview study Focus group study Interview study Key informant interviews  Quality score  Focus groups  Interview study Focus groups  How were they recruited: (questionnaire), Jul 03-Jun 04 monthly mean (hospital utilisation), Jan 04 (employee resignations, terminations, hires); Site  Interview study Focus groups  How were they recruited: (hospital utilisation), Jan 04 (employee resignations, terminations, hires); Site  Other factors  Interview study Focus groups  Interview study Focus group study Focus group study Focus group study Focus group study Focus group study Focus group study Focus group study Focus group study Focus group study Focus group study Focus group study Focus group study Focus group study Focus group study Focus group study Focus group study Focus group study Focus group study Focus group study Focus group study Focus group study Focus group study Focus group study Focus gr	Study design	,	′				
Interview study Key informant interviews Quality score  How were the data collected: What method(s):  Focus groups  How were they recruited: by the evaluation workgroup as  How were they recruited: 04 monthly mean (hospital utilisation), Jan 04 (employee resignations, terminations, hires); Site  Od monthly mean (hospital utilisation), Jan 04 (employee resignations, terminations, hires); Site  Od monthly mean (hospital utilisation), Jan 04 (employee resignations, terminations, hires); Site  Od monthly mean (hospital utilisation), Jan 04 (employee resignations, terminations, hires); Site  Other factors	-			I		"Smokefree affects staff"	•
Key informant interviews Quality score  How were the data collected: What method(s):  Focus groups  Fight hospital administrators were identified by the evaluation workgroup as  (hospital utilisation), Jan O4 (employee resignations, terminations, hires); Site  Other planning & resource issues  Other factors  Other factors		••		1		Planning & resource	_
interviews  Quality score  Collected: What administrators were identified by the evaluation workgroup as  Collected: What administrators were identified by the evaluation workgroup as  Other planning & employment statistics.  Collected: What administrators were identified by the evaluation workgroup as  Other planning & employment statistics.  Collected: What administrators were identified by the evaluation workgroup as	= -		=	I		issues	
Quality score    Focus groups   identified by the evaluation workgroup as   terminations, hires); Site   Other factors   statistics.			,	I		Other planning &	-
Focus groups   evaluation workgroup as   terminations, hires); Site   Other factors		• •		_		resource issues	
Interviews being knowledgeable 2: 2 months after	Quality Scott					Other factors	
	-	Interviews	being knowledgeable	2: 2 months after			

Review 7: Append	iices				
	Key informant interviews	about the effects of the	employee only ban (= 4	Safety issues	Evidence gaps:
	When:	policy on employees and	months pre-full	Other	"Reasons that
	Not stated	consumers and were	smokefree)		hospitals have not
	By Whom:	individually interviewed	(questionnaire), May 04-		volunteered to go
	•	after the UAMS smoking	Oct 04 monthly mean		smoke-free have
	Not stated	ban was implemented.	(hospital utilisation)		not been carefully
		Seven supervisors	After implementation –		studied"
		identified by the human	single time-point		Source of funding:
		resources office and four members of the security	Site 1: May 05		Government
		force identified by the	(questionnaire), Aug 04-		Voluntary/Charity
		Chief of Police	Jul 05 monthly mean		voluntary/ charity
		participated in two	(hospital utilisation), Jan 05 (employee		
		separate focus groups.	resignations,		
		How many participants	terminations, hires); Site		
		were recruited:	2: May 05-Oct 05 monthly		
		Total sample	mean (hospital utilisation)		
		n=19	Where:		
		Eight hospital	Not Mental Health		
		administrators were	Coverage:		
		identified by the	Smokefree building(s)		
		evaluation workgroup as	J. ,		
		being knowledgeable	Smokefree vehicles		
		about the effects of the policy on employees and	Smokefree grounds		
		consumers and were	Other (write in)		
		individually interviewed	All property owned or		
		after the UAMS smoking	leased.		
		ban was implemented.	Supporting strategies:		
		Seven supervisors	Written policy(ies)		
		identified by the human	Implementation		
		resources office and four	committee		
		members of the security	Posters/signage		
		force identified by the Chief of Police	Staff meetings		
		participated in two	Staff letters/payslip notes		
		separate focus groups.	Patient appointment		
		Were there specific	letters		
		1	Cessation support		
		criteria:	Pharmacotherapies/NRT		
		1	That macounciapies/ NICI		

**Review 7: Appendices** Inclusion criteria not Site 1: free to employees for 6m (Apr-Sep 04), on reported sale on campus to non-Exclusion criteria not employees. Site 2: free to reported employees (open-ended), % participation n sale on campus to nonagreement not reported employees. Other Staff appointed (site 1: wellness director, site 2: tobacco control specialist with cessation expertise); Site 1: portable pagers in emergency dept. for patrons/visitors who needed to leave campus to smoke; Scripts for staff to deal with patrons smoking; Staff violations dealt with by HR dept.; Written policy in new employees packs;

Neighbouring businesses notified; Announcements

in local media.

# **APPENDIX 8: Evidence Tables for Review 7 Included Quantitative Studies**

Study details	Population and setting	Method of allocation to intervention or control	Outcomes and methods of analysis	Results	Notes
Authors	Country	Method of allocation	Primary outcomes	Attitudes to smokefree: Staff	Limitations identified by
Arack et al	England	Not applicable	Attitudinal outcomes	78.3% of respondents supported the	author(s)
Year	Urban/rural setting	Smokefree	Support for smoking ban	smoking ban on hospital grounds. 63.3% of respondents felt that the	Possibility of participation bias.
2009	Not reported	implementation stage	on hospital grounds.	hospital had not strictly enforced the ban.	Limited sample size.
Aim of study To explore the	Secondary Care setting Both	Smokefree in place From January 2006.	Opinions about hospital smoking ban implementation.	Attrition  Not applicable	No objective measures of health behaviour.
effects of a complete smoking ban at an	NHS Acute trust	When assessed	Follow-up periods	Not applicable	
NHS trust, focusing on the attitudes, compliance and	Source population Staff Trust workforce = 11,000 people.	After implementation – single time-point May 2007.	Not applicable  Method of analysis		Future research recommendations Further research on the effects of the smoking
smoking behaviour of NHS staff on the smoke-free NHS	Source population demographics Occupation	Where Both NHS Acute Trust	Not reported		ban: objective measures of health and focus groups to collect information on
policy.	NHS Acute Trust staff	Smokefree coverage			attitudes, compliance and
Study design	Recruitment	Not reported			health behaviour of NHS
Cross-sectional study  Quality score -	'Opportunity sample'. Participants recruited through hospital wards and departments who demonstrated an interest in	Supporting strategies/interventions  Not reported			staff. Studies targeting different ethnic groups. Development of a
External validity score	taking part.	Sample size			standardised attitude
-	Population selection criteria Inclusion criteria not reported Exclusion criteria not reported	Total sample n=160 89% female.			scale on smoking behaviour to help support and evaluate workplace smokefree policies.
	% participation agreement 45% response rate.	91% Caucasian, 4.5% Asian-Indian, 1.3%			Source of funding Not reported
	Potential sources of bias (association)	Asian-other, 1.3% black African, 0.6% other.			
	Not reported	48.4% never smokers,			
	Setting	27% ex-smokers,			
	Isle of Wight NHS Acute Trust.	19.5% smokers, 5%			

Authors Baile et al Year 1991 Aim of study To investigate the impact of a complete smoking ban on the employees of a cancer treatment centre. Study design Cross-sectional study Quality score + External validity score	Country USA Urban/rural setting Not reported Secondary Care setting Not Mental Health (Acute and/or Maternity) Source population Staff ~500 Source population demographics Smoking status smokers and non-smokers approx. 24% smokers. Recruitment Questionnaires were distributed to employees during regularly scheduled departmental staff meetings.	occasional smokers. Occupational groups: 38% nursing, 30.9% admin/clerical, 17.8% allied health professions, 2.0% science and professional, 5.3% technical, 3.9% medical, 1.3% auxiliary. Baseline comparison Not applicable Study sufficiently powered? (association) Not reported Method of allocation Not applicable Smokefree implementation stage Smokefree in place. When assessed After implementation – single time-point Where Not Mental Health Smokefree coverage Smokefree building(s) Supporting strategies/interventio ns Cessation support Sample size Total sample 266 non-smokers. 79% female	Primary outcomes Attitudinal outcomes Beliefs about employer's right to ban smoking from work and non-work environments. Follow-up periods Not applicable Method of analysis Not reported	Beliefs - people's rights: Other rights issues Non-smokers overwhelmingly agreed that employers have a right to ban smoking on the worksite (93%) and that employers do not have a right to ban smoking off the worksite (89%). Attrition Not applicable	Limitations identified by author(s) None identified by author(s) Evidence gaps/future research recommendations None reported Source of funding Not reported
--------------------------------------------------------------------------------------------------------------------------------------------------------------------------------------------------------------------------	---------------------------------------------------------------------------------------------------------------------------------------------------------------------------------------------------------------------------------------------------------------------------------------------------------------------------------------------------------	----------------------------------------------------------------------------------------------------------------------------------------------------------------------------------------------------------------------------------------------------------------------------------------------------------------------------------------------------------------------------------------------------------------------------------------------------------------------------------------------------------------------------------------------------------------------------------------------------------------	-------------------------------------------------------------------------------------------------------------------------------------------------------------------------------------------	----------------------------------------------------------------------------------------------------------------------------------------------------------------------------------------------------------------------------------------------------------	-------------------------------------------------------------------------------------------------------------------------------------------------------------

Review 7: Appendic	LES				
	Population selection criteria	Average age 32.3			
	Inclusion criteria	years (SD = 8.6)			
	All non-smoker employees.	52% married			
	Exclusion criteria not applicable	23% graduate degrees			
	% participation not reported	22% high school			
	% participation not reported	degrees			
		Baseline comparison			
	Potential sources of bias	Not applicable			
	(association)	Study sufficiently			
	Not reported	powered?			
	Setting	(association)			
	Cancer treatment centre.	Not applicable			
Authors	Country	Method of allocation	Primary outcomes	Attitudes to smokefree: Staff	Limitations identified by
	Country		-	Overall, 57.7% nursing staff respondents	author(s)
Bloor, Meeson &	England	Investigator did not	Attitudinal outcomes	(40.61% smokers, 62.6% former smokers	The self-reported
Crome	Urban/rural setting	assign exposure	Level of	and 71.4% never smokers) agreed with	questionnaires open to
Year	Urban	Minimising of	agreement/disagreemen	the statement "A restrictive smoking	respondent bias. No
2006	a city (Stoke on Trent) in the	confounders not	t with: "A restrictive	policy in hospitals is a good idea". Overall,	smoking behaviour
Aim of study	Midlands, UK	reported	smoking policy in hospitals is a good idea";	44.6% nursing staff respondents (15.61%	demographics available
To audit the	Secondary Care setting	Smokefree	"I support the smoking	smokers, 53.1% former smokers and	for non-respondents to
effectiveness of a	Mental Health	implementation stage	policy of the Health	53.6% never smokers) agreed with the	compare how
non-smoking policy	Source population	Smokefree in place	Trust"; "Health Trusts	statement "I support the smoking policy of	representative the
in a mental health	• •	Unit implemented a	have to fulfil an	the Health Trust". Overall, 41.3% nursing	selected sample was.
hospital in Stoke on	Staff	total-site no smoking	exemplary role in the	staff respondents (59.1% smokers, 43.7%	Limitations identified by
Trent, a city in the	Source population	policy upon opening in	field of worksite non-	former smokers and 46.5% never smokers)	review team
UK Midlands; and to	demographics	2001.	smoking policies"; "Staff	agreed with the statement "Health Trusts	
investigate the	Occupation	When assessed	should have the right to	have to fulfil an exemplary role in the field	Limited reporting of
impact of the policy	Nursing grade A–D 30.3% (n=50),	After implementation	smoke if they wish"; "It	of worksite non-smoking policies". No	analysis and any
on nursing staff	Nursing grade E 31.5% (n=52),	– single time-point	is unfair to allow	further statistical information is available.	confounders makes
smoking behaviour	Nursing grade F 12.7% (n=21),	Where	patients, but not staff, to	Beliefs - people's rights: Smokers' right to	internal validity unclear;
and attitudes.	Nursing grade G 20.0% (n=33),		smoke on site"; "I feel	smoke	no control group. Source
Study design	Nursing grade H 3.0% (n=5),	Mental Health	the non-smoking policy	Overall, 82.53% nursing staff respondents	population's
Cross-sectional study	Nursing grade I 0.6% (n=1),	Smokefree coverage	is unfair to staff"; "I feel	(96.9% smokers, 68.7% former smokers	demographics provided -
Quality score	Senior Manager 1.8% (n=3)	Not reported	the non-smoking policy	and 82.1% never smokers) agreed with	excluding smoking
Quality Score	Age	Supporting	is unfair to patients"; "A	the statement "Staff should have the right	behaviour.
+	<21 years n=0, 21-30 years 12.7%	strategies/interventio	non-smoking policy	to smoke if they wish". Overall, 78.2%	Evidence gaps/future
External validity	(n=21), 31-40 years 38.2%	ns	violates the personal	nursing staff respondents (93.8% smokers,	research
score	(n=63), 41-50 years 35.8%	Written policy(ies)	freedom of smokers"; "I feel that smokers are	75.1% former smokers and 64.3% never	recommendations
+	(n=59), >50 years 13.3% (n=22)	With 8 objectives (see	victimised by the non-	smokers) agreed with the statement "It is	None reported
			victimised by the non-	unfair to allow patients, but not staff, to	

Se

Male 27.9% (n=46), Female 72.1% (n=119)

Ethnicity

White 97.6% (n=161), Mixed race n=0, Asian/British Asian 0.6% (n=1), Black/Black British 1.8% (n=3), Chinese/other n=0

#### Recruitment

Questionnaires were distributed by internal post, addressed to a specific member of the nursing staff. Names were supplied by the personnel department.

#### Population selection criteria

Inclusion criteria

All nursing staff

Exclusion criteria not reported % participation agreement 58%

# Potential sources of bias (association)

No smoking behaviour demographics for non-responders. Authors report ethnic profile matched that for the city and study setting; comparatively fewer nursing Grade F and above responded but age, gender, marital status, ethnicity and other grades representative.

#### **Setting**

A modern, purpose-built psychiatric unit in Stoke on Trent, UK Table 1)

#### Sample size

Total sample *n*=92

Sample characteristics: Nursing grade A–D 44.6% (n=41), Nursing grade E 25.0% (n=23), *Nursing grade F 7.6%* (n=7), Nursing grade G 7.6% (n=7), Nursing grade H 1.1% (n=1), Nursing grade I n=0, Senior Manager n=0, Did not specify 14.1% (n=13); Smokers 34.78%, Former Smokers 34.78%, Never smokers 30.43%; <21 years n=0, 21-30 years 22.8% (n=21), 31-40 years 29.3% (n=27), 41-50 years 31.5% (n=29), >50 years 16.3% (n=15): Male 33.7% (n=31), Female 65.2% (n=60), Did not specify 1.1% (n=1); White 97.8% (n=90), Mixed race n=0, Asian/British n=0, Black/Black British 2.2% (n=2), Chinese/other n=0.

# Baseline comparison

Not applicable

Study sufficiently powered? (association)

smoking policy"; "A workplace smoking restriction increases the stress levels of nurses who smoke"; "The nonsmoking policy protects non-smokers from passive smoking at work"; "A non-smoking policy encourages staff to quit smoking"; "A workplace non-smoking policy motivates smokers to quit smoking"; "The nonsmoking policy is easy to enforce".

### Follow-up periods

Not applicable

# Method of analysis

Attitude statements elicited responses on a 5-point scale, from 'strongly agree' to 'strongly disagree', which were allocated a score from 1 to 5, with 1 being positive in all cases.

smoke on site". Overall, 69.6% nursing staff respondents (84.4% smokers, 68.8% former smokers and 53.5% never smokers) agreed with the statement "I feel the nonsmoking policy is unfair to staff". Overall, 53.3% nursing staff respondents (50.0% smokers, 46.9% former smokers and 35.7% never smokers) agreed with the statement "I feel the non-smoking policy is unfair to patients". Overall, 68.5% nursing staff respondents (93.7% smokers, 62.5% former smokers and 46.5% never smokers) agreed with the statement "A nonsmoking policy violates the personal freedom of smokers". Overall, 66.3% nursing staff respondents (93.7% smokers, 59.4% former smokers and 42.9% never smokers) agreed with the statement "I feel that smokers are victimised by the non-smoking policy". No further statistical information is available.

# Beliefs - effects of smokefree: "Smokefree affects staff"

Overall, 66.3% nursing staff respondents (75.0% smokers, 71.9% former smokers and 50.0% never smokers) agreed with the statement "A workplace smoking restriction increases the stress levels of nurses who smoke". Overall, 56.5% nursing staff respondents (46.9% smokers, 65.7% former smokers and 64.3% never smokers) agreed with the statement "The non-smoking policy protects non-smokers from passive smoking at work". Overall, 32.5% nursing staff respondents (15.67% smokers, 37.5% former smokers and 50.0% never smokers) agreed with the statement "A non-smoking policy encourages staff to guit smoking". Overall, 28.2% nursing staff respondents (9.4% smokers, 28.1% former smokers and

#### Source of funding

Not reported

Review 7: Appendic	LC3		T		
		Not reported No info given on power or statistical analysis		50.0% never smokers) agreed with the statement "A workplace non-smoking policy motivates smokers to quit smoking". No further statistical information is available.	
				Planning & resource issues: Staff workload/resourcing Overall, 30.0% nursing staff respondents (21.8 smokers, 34.4% former smokers and 35.7% never smokers) agreed with the statement "The non-smoking policy is easy to enforce". No further statistical information is available. Attrition Not applicable	
Authors	Country	Method of allocation	Primary outcomes	Attitudes to smokefree: Staff	Limitations identified by
Year 2010 Aim of study To evaluate the impact of a total smoking ban in buildings and grounds in a high secure psychiatric hospital. Study design Before-and-after study (with different sample after intervention) No control group. Pre- and post-ban responses not linked but most sample the same (n=298 patients for study	England  Urban/rural setting  Not reported  Secondary Care setting  Mental Health  Source population  Patients  Staff  Source population demographics  Smoking status 72.8% patients resident in the hospital for the full evaluation period were smokers before the ban.  Recruitment  Recruitment method  Postal survey sent to all staff and all patients (resident at the time)  Population selection criteria	Not applicable Minimising of confounders not reported Smokefree implementation stage Smokefree in place When assessed Before implementation — single time-point Feb 07 After implementation — single time-point Jul 07 Where Mental Health Smokefree coverage Smokefree building(s) Smokefree grounds Supporting	Attitudinal outcomes In favour of the ban (staff & patients); mental health would be/had been adversely affected by the ban (patients); physical health would be/had been adversely affected by the ban (patients); patients would be/are more aggressive if they could/can not smoke (staff); more likely to/had self-harm(ed) if they could not smoke (staff); patients would need/had needed more medication because they could not smoke (staff). Follow-up periods Follow-up period(s) 8 months	In favour of the ban: staff pre-ban 528/1038 (50.9%) staff post-ban 404/670 (60.3%). Changed in favour of smokefree. No further statistical information is available.  Attitudes to smokefree: Patients In favour of the ban: patients pre-ban 40/175 (22.9%) patients post-ban 29/115 (25.2%). Changed in favour of smokefree. No further statistical information is available.  Beliefs - effects of smokefree: "Smokefree affects patients' mental health" Belief mental health adversely affected: patients pre-ban 93/175 (53.1%) patients post-ban 45/115 (39.1%). Changed in favour of smokefree. No further statistical information is available.  Beliefs - effects of smokefree: "Smokefree affects patients' physical health" Belief physical health adversely affected:	author(s) As the questionnaires were anonymous it was not possible to link the pre-ban responses to the post-ban responses for either patients or staff.  Future research recommendations A long-term evaluation of the health benefits of smoke-free environments to patients in long-stay NHS facilities. Source of funding Not reported

# es

Review 7: Appendic
duration)
Quality score
+
External validity
score
+

Inclusion criteria *All patients* resident in the hospital and all staff.

Exclusion criteria not applicable % participation agreement Patients 51% (pre-ban) 35% (post-ban); Staff 55.7% (pre-ban) 34% (post-ban)

# Potential sources of bias (association)

Selection bias possible for the staff/patient survey - most motivated to complete the survey.

#### Setting

A high secure, long-stay psychiatric hospital for patients with complex mental health disorders who are a arave and immediate danger to the public or themselves (the majority have committed serious offences).

# strategies/interventio ns

Cessation support Pharmacotherapies/ NRT Staff training

Other (write in) Information provision (without further detail) Surrender of smoking materials (in-patients) On the weekend of policy introduction, all wards were fully staffed and additional activities were provided as a distraction.

#### Sample size

Total sample Patients n=175 (preban) n=115 (post-ban);Staff n=1038 (pre-ban) n=670 (post-ban)

Sample characteristics: Patients pre-ban (89% male, 70% smokers pre-ban). Patients post-ban (85% male, 87% smokers pre-ban); Staff pre-ban (46% male, 23% smokers pre-ban, 61% nursing staff). Staff post-ban (38% male, 22% smokers pre-ban, 54% nursing staff). **Baseline** comparison

# Method of analysis

Method(s) of analysis (write in) Not reported

patients pre-ban 47/175 (26.9%) patients post-ban 29/115 (25.2%). Changed in favour of smokefree. No further statistical information is available.

# Beliefs - effects of smokefree: "Smokefree results in changed patient aggression/management issues"

Belief patients more aggressive: all staff pre-ban 573/1038 (55.2%) all staff postban 100/670 (14.9%); nursing staff preban 409/538 (76%) nursing staff post-ban 69/286 (24.1%). Changed in favour of smokefree. No further statistical information is available.

### Beliefs - effects of smokefree: "Smokefree results in changed medication issues"

Belief patients need more medication: all staff pre-ban 477/1038 (46%) all staff post-ban 85/670 (12.7%); nursing staff pre-ban 362/538 (67.3%) nursing staff post-ban 66/286 of nurses (23.1%). Changed in favour of smokefree. No further statistical information is available.

#### Beliefs - effects of smokefree: Other views on smokefree effects

Belief patients more likely to self-harm: all staff pre-ban 491/1038 (47.3%) all staff post-ban 55/670 of all staff (8.2%); nursing staff pre-ban 359/538 (66.7%) nursing staff post-ban 36/286 (12.6%). Changed in favour of smokefree. No further statistical information is available.

#### **Attrition**

Not applicable

Year  1992  Aim of study  To examine the early and long-term influence of a total indoor smoking ban on institutional smoking cessation rates, as well as on smoker behaviour and comfort in a hospital setting.  Study design  Cross-sectional study  Year  Nebraska  Surbaska  Surbaska  Survey 1: Support for the smoking ban confounders not reported  Secondary Care setting Not Mental Health (Acute and/or influence of a total indoor smoking ban on institutional smoking cessation rates, as well as on smoker behaviour and comfort in a hospital setting.  Study design  Cross-sectional study (2 time-points after implementation)  Nobraska  Survey 1: Support for the smoking ban confounders not reported  Smokefree implace No implementation stage Smokefree in place No implementation date reported  When assessed Method of analysis Fisher's exact test was used to analyse categorical data and Student's t test for continuous data. Comparison values are expressed as means ± standard error of the implementation of a total indoor on smoking, and one year after it was announced, 89% non-smokers staff (n=523), 86% ex-smokers (those who quantous announced, 189% non-smokers staff (n=523), 86% ex-smokers (those who quantous data. Survey 2: Long-term support for the smoking ban; Difficulty complying with the ban Survey 2: Long-term support for the smoking ban; Difficulty complying with the ban Survey 2: Long-term support for the smoking ban; Difficulty complying with the ban Survey 2: Long-term support for the smoking announced, 89% non-smokers staff (n=523), 86% ex-smokers (those who quantous data. Survey 2: Long-term support for the smoking ban; Difficulty complying with the ban Survey 2: Long-term support for the smoking ban; Difficulty complying with the ban Survey 2: Long-term support for the smoking ban; Difficulty complying with the ban Survey 2: Long-term support for the smoking ban; Difficulty complementation of survey 2: Long-term support for the smoking ban; Difficulty complementation of survey 2: Long-term support for the smok	Review 7. Appendi	LE3				
Daughton et al.   Year   Nebraska   Investigator did not assign exposure   Survey 1: Support for the smoking ban: Five mon after implementation of a total indoor on smoking, and one year after it was announced, (n=24)   Survey 1: Support for the smoking ban; Five mon after implementation of a total indoor on smoking, and one year after it was announced, (n=24)   Survey 1: Support for the smoking ban; Five mon after implementation on smoking ban; Five mon after implementation on smoking ban; Five mon after implementation of a total indoor on smoking, and one year after it was announced, (n=24)   Survey 2: Long-term support for the smoking ban; Five mon after implementation on smoking, and one year after it was announced, (n=24)   Survey 2: Long-term support for the smoking ban; Five mon after implementation on smoking, and one year after it was announced, (n=24)   Survey 2: Long-term support for the smoking ban; Five mon after implementation on smoking, and one year after it was announced, (n=24)   Survey 2: Long-term support for the smoking ban; Five mon after implementation on smoking, and one year after it was announced, (n=24)   Survey 2: Long-term support for the smoking ban; Five mon after implementation on smoking, and one year after it was announced, (n=24)   Survey 2: Long-term support for the smoking ban; Five mon after implementation on smoking, and one year after it was announced, 89% non-smokers staff (n=523), 86% ex-smokers (those who quantounced, 89% non-smokers staff (n=24)   Survey 2: Long-term support for the smoking ban; Five mon after implementation on smoking, and one year after it was announced, 89% non-smokers tage survey 2: Long-term support for the smoking ban; Five mon after implementation on smoking, and one year after it was announced, 89% non-smokers tage survey 2: Long-term support for the smoking ban; Five mon survey 1: Support for the smoking ban; Five months after implementation of a total indoor on smoking, only announced, 89% non-smokers tage survey 2: Supported the ban. Sign			Gender, smoking status and (for staff only) whether nurse or not were reported at both time-points as %, but no comparisons made by authors.  Study sufficiently powered? (association)			
Daughton et al.   Year   Nebraska   Investigator did not assign exposure   Survey 1: Support for the smoking ban: Five mon after implementation of a total indoor on smoking, and one year after it was announced, (n=24)   Source population at the general part of the smoking cessation rates, as well as on smoker behaviour and comfort in a hospital setting.   Study design   Cross-sectional study (2 time-points after implementation)   Survey 1: Hospital departments implementation)   Survey 1: Support for the smoking ban; Five mon assign exposure   Minimising of confounders not reported   Survey 2: Long-term support for the smoking ban; Five mon after implementation on smoking and one year after it was announced, (n=24)   Survey 2: Long-term support for the smoking ban; Five mon after implementation on smoking, and one year after it was announced, (n=24)   Survey 2: Long-term support for the smoking ban; Five mon after implementation on smoking, and one year after it was announced, (n=24)   Survey 2: Long-term support for the smoking ban; Pifficulty complying with the ban   Survey 2: Long-term support for the smoking ban; Difficulty complying with the ban   Survey 2: Long-term support for the smoking ban; Pifficulty complying with the ban   Survey 2: Long-term support for the smoking ban; Difficulty complying with the ban   Survey 2: Long-term support for the smoking ban; Pifficulty complying with the ban   Survey 2: Long-term support for the smoking ban; Pifficulty complying with the ban   Survey 2: Long-term support for the smoking ban; Pifficulty complying with the ban   Survey 2: Long-term support for the smoking ban; Pifficulty complying with the ban   Survey 2: Long-term support for the smoking ban; Pifficulty complying with the ban   Survey 1: Support for the smoking ban; Pifficulty complying with the ban   Survey 1: Support for the smoking ban; Pifficulty complying with the ban   Survey 1: Support for the smoking ban; Pifficulty complying with the ban   Survey 1: Support for the smoking ban; Pifficulty comp	Authors	Country	Method of allocation	Primary outcomes	Attitudes to smokefree: Staff	Limitations identified by
Solated employees who   Isolated employees who   Indicated they had not received a   department questionnaire were   department questionnaire were   nrovided with one Survey 2: the   Not Mental Health   Seventeen months after implementation   Long-term support for the smoking bar   Seventeen months after implementation   S	Daughton et al.  Year  1992  Aim of study  To examine the early and long-term influence of a total indoor smoking ban on institutional smoking cessation rates, as well as on smoker behaviour and comfort in a hospital setting.  Study design  Cross-sectional study (2 time-points after implementation)  Quality score  -  External validity	USA Nebraska Urban/rural setting Not reported Secondary Care setting Not Mental Health (Acute and/or Maternity) Source population Staff Hospital employees Source population demographics None reported Recruitment Survey 1: Hospital departments circulated a 1-page questionnaire generally accompanied by a letter of support from a department representative. Isolated employees who indicated they had not received a department questionnaire were provided with one. Survey 2: the first survey, although	Investigator did not assign exposure Minimising of confounders not reported  Smokefree implementation stage Smokefree in place No implementation date reported  When assessed After implementation — multiple time-points Post-ban Survey 1 (1 year after policy announced, 5 months after implementation); Post-ban Survey 2 (2 years after policy announced, 17 months after implementation) Where Not Mental Health Smokefree coverage	Attitudinal outcomes Survey 1: Support for the smoking ban; Difficulty complying with the ban Survey 2: Long-term support for the smoking ban Follow-up periods Follow-up period(s) 1 year Method of analysis Fisher's exact test was used to analyse categorical data and Student's t test for continuous data. Comparison values are expressed as means ± standard error of the	Support for the smoking ban: Five months after implementation of a total indoor ban on smoking, and one year after it was announced, 89% non-smokers staff (n=523), 86% ex-smokers (those who quit before the ban was announced) (n=245), 81% of ban-year quitters (n=13) and 45% smokers (n=82) supported the ban.  Significant sub-group differences: Five months after implementation of a total indoor ban on smoking, only 27% of heavy smokers staff (≥30 cigs/day) (n=6) compared with 64% of light smokers (<10 cigs/day) (n=34) favoured the policy (p<0.05). Five months after implementation of a total indoor ban on smoking, 74% staff smokers who wanted to stop smoking "a lot" (n=26) compared with only 15% smokers who did not wish to quit (n=8), supported the ban (p<0.001).  Long-term support for the smoking ban: Seventeen months after implementation of a total indoor ban on smoking at the hospital, and 2 years after the policy was	Limitations identified by author(s) Results may have been influenced by limitations of study design e.g. anonymous initial survey hindered long-term follow-up assessment; incomplete/ unreturned questionnaires may have introduced a selection bias; smoking level subgroups may have been over- or under-represented.  Limitations identified by review team Demographic data not collected; no control group. Source population not described; potential selection/respondent bias  Evidence gaps/future research recommendations None reported Source of funding

contact details if willing to be recontacted.

#### Population selection criteria

Inclusion criteria
Survey 1 – all employees (those working in departments and isolated employees); Survey 2 – smokers who participated in
Survey 1 who had provided contact details.

Exclusion criteria

Survey 1: Pipe and cigar smokers (n=7), individuals in process of quitting (<5 months abstinence). Survey 2: those no longer employed by hospital (n=11)

% participation agreement "approximately one-third" Survey 1; 47% Survey 2

## Potential sources of bias (association)

_

Self-selection response to survey; low participation ("approx. a third"); follow-up relies on first survey respondents providing contact details (preventing anonymity); no demographics for non-responders.

#### Setting

"In a hospital setting"

A "total indoor smoking ban"

## Supporting strategies/interventio

Implementation committee 32-member Smoke-Free Campus Task Force

Staff letters/payslip notes Employee bulletins and newsletters

Cessation support Hospital-promoted cessation programs, and offer to subsidise costs of locally available cessation programs.

Other (write in)
In-house media
campaign

#### Sample size

Total sample
Survey 1: n=1070
Sample characteristics:
n=589 non-smokers,
n=284 ex-smokers
(self-report abstinent
for >5 months prior to
ban announcement),
n=16 ban-year quitters
(self-report abstinent
for ≥3 months), n=181
smokers (n=55 light
smokers <10 cigs/day,
n=110 moderate

completed both surveys (n=72) maintained their original support for the ban. 16% changed their (n=14) changed from position of non-support 5 months post-implementation to support for the policy one year later.

## Planning & resource issues: Compliance/Enforcement issues

Difficulty complying with the ban: Five months after implementation of a total indoor ban on smoking, 30% staff smokers (n=52) indicated that they found it difficult to observe the hospital's smoke-free policy. Sub group differences: Five months after implementation of a total indoor ban on smoking, more heavy smokers staff (≥30 cigs/day) (55%) than moderate (10-29 cigs/day) (33%) or light smokers (<10 cigs/day) (13%) reported they found it difficult to comply with the ban (p=0.0008).

Seventeen months after implementation of a total indoor ban on smoking at the hospital, and 2 years after the policy was announced, 49% staff smokers reported that the smoking ban was easier to observe during the second policy year.

#### Attrition

Not applicable

Not reported

**Review 7: Appendices** smokers 10-29 cias/day, n=22 heavy smokers ≥30 cigs/day). Occupations (of those who identified themselves) included: physicians, nurses, cafeteria workers, painters, mail room clerks, laboratory technicians, administrators, secretaries, researchers and environmental service workers. *Survey 2: n=88* **Baseline** comparison Not applicable Study sufficiently powered? (association) Not reported **Authors** Country Method of allocation **Primary outcomes** Attitudes to smokefree: Staff Limitations identified by Attitude toward current hospital smoking author(s) Donchin & Baras Israel Investigator did not Attitudinal outcomes regulations: pre-policy implementation, Attitude toward current None identified assign exposure Urban/rural setting Year 54.2% of respondents agreed that there hospital smoking Minimising of Limitations identified by 2004 Urban should be more smoking restrictions regulations (Should be confounders not review team City Aim of study dropping to 24.3% agreeing there should more restrictions, There reported *No control group for* **Secondary Care setting** be more restrictions post-policy. 60.5% of is too much restriction, A process and temporal confounders. **Smokefree** all respondents agreed that the postoutcome evaluation Not Mental Health (Acute and/or Are appropriate, implementation stage policy regulations were appropriate (an Evidence gaps of implementation of Maternity) Unfamiliar with the Smokefree in place increase from 34.9% pre-policy). This Collecting specific data as a complete smoking regulations); Attitudes Source population Implemented 1 Nov '00 change in opinion, corresponding to a to whom the covert ban at a hospital in towards smoking in the Staff Israel.

#### Study design

Before-and-after study (with different sample after

Hospital's general employee population on payroll July 2000 (n=3670)

#### Source population demographics

#### When assessed

Before implementation – single time-point 3 months pre-policy

workplace (% agreement with the statement "The hospital should be completely 'smokefree'")

change in policy, was statistically significant (p<0.0001). Staff reporting that they were unaware of any smoking policy dropped from 7.6% to 2.8% postimplementation.

smokers might be (hospital staff, or patients and visitors to the hospital) and how common the practice really is would be helpful

intervention)

#### **Quality score**

+

## External validity score

+

Occupation
Doctors and dentists 18.0%,
nurses 30.3%, administrators and
clerks 16.9%, technicians 22.8%,
unskilled workers 12.0%

Age <35 years 24.5%, 35— 44 years 27.8%, 45— 54 years 29.4%, 55+ years 18.3%

Sex
Males 36.5%

#### Recruitment

Simple random sampling method was used: pre-policy survey based on a sample of 11% of 3,670 hospital workers; the postpolicy survey drew a 12% sample of 3,705 workers employed at that time to allow for the exclusion of workers who already participated in the first survey. Surveys conducted by hospital's occupational health unit and school of public health. *Interviewers sought out every* worker entering each sample survey, presenting them with the questionnaire that was completed immediately and returned directly to interviewers. Confidentiality was promised though the questionnaires were not anonymous.

#### Population selection criteria

Inclusion criteria All salaried employees on the payroll in July 2000 (pre-policy sample) and April 2001 (postpolicy sample) were eligible After implementation
– single time-point
6-9 months post-policy

#### Where

Not Mental Health

Smokefree coverage Smokefree building(s)

# Supporting strategies/interventions

Implementation committee

Cessation support Employees

Other (write in)
Smoking shelters
("booths") erected
outside the hospital
building; sale of
tobacco products
banned on site;
Information campaign
(2 months pre-policy)
and press conference
launch; Fines for
violations authorised

#### Sample size

Total sample n=368 staff (prepolicy), n=364 (postpolicy)

Sample characteristics (pre- and post-policy): Doctors and dentists 17.1% (pre-) 13.5% (post-), nurses 27.4% 31.9%, administrators and clerks 14.9%

#### Follow-up periods

Follow-up period(s) 9-12 months

#### Method of analysis

36 employees participated in both surveys. Their data were included in the prepolicy survey findings only. Univariate comparisons between pre- and post-policy responses between the two surveys or between 'smoker' and 'nonsmoker' responses within each survey were made using Fisher's Exact test for dichotomies and chisauare tests for categorical variables with more than two categories. Wherever a table contained a cell with an expected frequency <5, the P value reported is exact and not asymptotic. Logistic regression was the main tool used for multivariate analysis.

Attitude toward current hospital smoking regulations, sub-group differences: Non-smokers made up the bulk of the policy supporters in both the pre- and post-policy surveys (p<0.0001). Male non-smokers were more likely to support stricter regulations than female non-smokers: 41.2% vs. 22.7%, respectively (p<0.005).

Attitudes towards smoking in the workplace (% agreement with the statement "The hospital should be completely 'smoke-free'"): There were differing response rates from smokers and non-smokers in both the pre- (45.7% and 84.5%, respectively) and post-policy surveys (60.0% and 87.0%, respectively) (p<0.0001) with smokers being less likely to agree with the statement, "The hospital should be completely 'smoke-free'". The increase in smokers who agreed with this statement from pre- to post-policy was not statistically significant.

In the pre-policy survey, controlling for personal smoking status, unskilled workers and clerks were most likely to agree with the statement, "The hospital should be completely 'smoke-free'", while doctors, nurses, and technicians were least likely to (no data reported).

## Communication issues: Staffs' familiarity/understanding of policy

Staff reporting that they were unaware of any smoking policy dropped from 7.6% to 2.8% post-implementation.

#### Attrition

Not applicable

to tailor-make further interventions aimed at eliminating smoking in the hospital.

#### Source of funding

Not reported

Review 7: Appendi		1	T .	T	,
	Exclusion criteria not reported	17.0%,technicians			
	% participation agreement	28.0% 26.6%, unskilled			
	90.4% (pre-policy), 92.8% (post-	workers 12.5% 11.0%;			
	policy)	<35 years 23.1% (pre-)			
	Potential sources of bias	22.5% (post-), 35–44			
	(association)	years 26.9% 28.3%,			
		45– 54 years 29.3%			
	++	27.7%, 55+ years			
	Authors state pre- and post-	20.7% 21.4%; Males			
	samples are representative of eligible population; comparable	36.1% (pre-) 30.2%			
	demographics in Table 1 (no	(post-); 0-12 years of			
	statistical analysis).	education 23.2% (pre-)			
		25.4% (post-), 13-15			
	Setting	years of education			
	A 959-bed university hospital in	23.5% 18.5%, 16+			
	Jerusalem, employing over 3,700	years of education			
	salaried workers and	53.3% 56.1%. Smoking			
	accommodating 42,580	status: current smokers 19% (pre-)			
	inpatients and 201,185	** **			
	outpatient visits (2001).	19.5% (post-), past smokers 12.5% 19.5%.			
		Baseline comparison			
		Not applicable			
		Study sufficiently			
		powered?			
		(association)			
		Not reported			
Authors	Country	Method of allocation	Primary outcomes	Attitudes to smokefree: Staff	Limitations identified by
Erwin & Biordi	USA	Investigator did not	Attitudinal outcomes	Nursing staff support for a smokefree	author(s)
Year	Illinois	assign exposure	Nursing staff support for	ward: Pre-implementation, 44% Ward A	None identified by
1991	Urban/rural setting	Minimising of	a smokefree ward	nursing staff and 61% Ward B nursing staff reported to prefer a smoke-free	author(s)
Aim of study	Urban	confounders not	Follow-up periods	ward. One week after smokefree	Limitations identified by
This study presents	Secondary Care setting	reported	Follow-up period(s)	implementation support for a smokefree	review team  No description of analysis
the reactions of	Mental Health	Smokefree	<3 months (date of	ward was 60% Ward A and 60% Ward B,	or significance values.
nursing staff	Source population	implementation stage	baseline survey not	and 63% Ward A and 60% Ward B 4	Data analysis unreported.
members on two VA	· ·	Smokefree in place	stated)	weeks after smokefree implementation.	Data analysis ameported.
inpatient psychiatric	Staff Nursing staff	Implemented 1 Mar	Method of analysis	(No p values calculated)	Evidence gans
wards who		′90 (announced 2	Not reported	Attrition	Evidence gaps Few articles document the
experienced the	Source population	months earlier)			rew urticles document the
experienced the	1	·			1

#### . .. d: . .

Review 7: Append transition to smoke-	demographics	When assessed	Not appli	icable	effects of establishing
free status.			Ινοι αρριί	icubic	smokefree psychiatric
Study design	Occupation  Ward A: 12 registered nurses, 2	Before implementation –			units (1991)
_	licensed practical nurses, 2	single time-point			Source of funding
Before-and-after	nurses aides	No date			_
study (with same	Ward B: 7 registered nurses, 3				Not reported
sample after	licensed practical nurses, 3	After implementation			
ntervention)	nurses aides	- multiple time-points  1 week following			
Quality score	Recruitment	implementation and 4			
	Memos and reminders sent by	weeks following			
External validity	head nurses to nursing staff to	implementation			
score	collect questionnaire from a				
+	confidential site.	Where			
	Population selection criteria	Mental Health			
	_	Smokefree coverage			
	Inclusion criteria	Smokefree acute			
	All nursing staff members on the	psychiatric wards			
	two acute psychiatric wards	(presume from the			
	Exclusion criteria not reported	paper's introduction,			
	% participation agreement	the rest of hospital is			
	100% (Pre-ban ward A), 100%	smokefree)			
	(Pre-ban ward B), 63% (1 week	Supporting			
	post-ban ward A), 50% (1 week	strategies/interventio			
	post-ban ward B), 100% (4 weeks	ns			
	post-ban ward A), 77% (4 weeks	Cessation support			
	post-ban ward B)	Nursing interventions			
	Potential sources of bias	included "Encouraged			
	(association)	patients to participate			
	+	in smoking cessation			
	100% before; 50-63% 1wk after;	groups"			
	77-100% 4wk after; self-	Other			
	selection, small convenience	Interventions by			
	sample	nursing staff that			
	Setting	address patients with			
	A VA (US Dept. of Veterans	the urge to smoke on the psychiatric ward			
	Affairs) hospital in an urban	(e.g. encouraging			
	centre in Illinois. Two 21-bed	activities that foster			
	acute care psychiatric wards for	energy			
	veterans with diagnose including	replenishment/use;			
	schizophrenia, depression and				

Review 7. Append	post-traumatic stress disorder	promoting physical benefits of not smoking and preventing harm; individualising care (p.r.n. medications, time outs); involving significant others in care).			
		Sample size Total sample n=29 Sample characteristics: 66% (n=19) registered nurses, 17% (n=5) licensed practical nurses, 17% (n=5) nurses aides			
		Baseline comparison Not applicable Study sufficiently powered? (association) Not reported			
Authors  Etter, Khan & Etter  Year  2008  Aim of study  To compare the acceptability and efficacy of a partial smoking ban and total ban in an inpatient psychiatric hospital.  Study design  Before-and-after	Country Switzerland Urban/rural setting Not reported Secondary Care setting Mental Health Source population Patients Staff Specific Ward(s)/Department(s) Source population demographics Health status	Method of allocation Not applicable Smokefree implementation stage Smokefree in place Implemented in Jan 06 When assessed Before implementation — multiple time-points Oct 03 (pre ban), Apr 04 (2 months post- partial ban), Dec 05 (20 months post-	Primary outcomes Attitudinal outcomes Knowledge of smokefree policy; Opinion of rules about smoking (staff and patients) Follow-up periods Follow-up period(s) 29-31 months Method of analysis Chi-square tests and odds ratios to compare proportions, and independent-sample t	Attitudes to smokefree: Staff Opinion of rules about smoking: Between 2003 (no ban) and 2006 (total ban), there was a significant increase in the percentage of staff reporting that "Rules about smoking at the hospital are too strict" (7.0% to 59.6%, p<0.001), there was a decrease in the percentage of staff reporting that "Rules about smoking at the hospital are adequate" (71.9% to 36.8%, p value not given).  Attitudes to smokefree: Patients Opinion of rules about smoking: Between 2003 (no ban) and 2006 (total ban), there was a significant increase in the	Limitations identified by author(s) Self-reports are subject to social desirability bias. Independent sample t-tests are too conservative and may underestimate the statistical significance (as many of the same staff took part in several surveys). The 2006 survey was conducted 3 months after implementation and may not reflect long-term acceptability and impact.

study (with different sample after intervention) (The staff sample consisted of largely the same people who answered successive surveys, although results not linked)

#### **Quality score**

+

## External validity score

+

Patients had mainly psychotic disorders, depression and personality disorders.

Age Adults

#### Recruitment

A physician, nurse or psychologist distributed self-report questionnaires to patients and staff after explaining the study and obtaining written informed consent. Patients answered the survey as soon as their condition allowed (about 1 week after admission for most). The distributing staffcompleted the questionnaires with patients who were unable to answer by themselves.

#### Population selection criteria

Inclusion criteria

All patients and staff present at the time of data collection Exclusion criteria not reported % participation agreement Patients: 86.0% (2003 no ban), 67.5% (2006 total ban); Staff: 100% (2003 no ban), 91.9% (2006 total ban)

## Potential sources of bias (association)

+ staff 92-100% participation ('03, '06), patients 86-68%. No data on non-responders. Small sample size.

#### Setting

Two in-patient, adult units of the Psychiatry Department of the

partial ban/pre-total ban)

tests to compare means.

After implementation
– single time-point
Mar-May 06 (3-5
months post-total ban)

#### Where

Mental Health

#### Smokefree coverage

Smokefree building(s)
Patients (except those
in locked rooms) and
staff were allowed to
leave the unit to
smoke outside

# Supporting strategies/interventions

Posters/signage
Cessation support
Pharmacotherapies/N
RT
NRT free for patients,
not for staff.
Closure of smoking

rooms

Staff training

#### Sample size

Total sample
2003 (no ban) n=106
(n=49 patients, n=57
staff), 2006 (total ban)
n=134 (n=77 patients,
n=57 staff)
Sample characteristics:
Patients 2003 (no ban)
91.8% Ever smoked
100+ cigarettes, Daily

percentage of patients reporting that "Rules about smoking at the hospital are too strict" (12.2% to 49.4%, p<0.001), there was a decrease in the percentage of patients reporting that "Rules about smoking at the hospital are adequate"

## Communication issues: Staffs' familiarity/understanding of policy

(73.5% to 46.8%, p value not given).

Knowledge of policy: In 2006 (total ban), 93% staff correctly answered that "smoking was prohibited everywhere in the clinic".

Communication issues: Patients' familiarity/understanding of policy Knowledge of policy: In 2006 (total ban), 90% patients correctly answered that "smoking was prohibited everywhere in the clinic".

#### **Attrition**

Not applicable

The sample size was relatively small, which increases the risk of type II error. Without a control group, naturally occurring time trends could not be distinguished.

### Limitations identified by review team

Follow-up measures taken 3-5 months post-total ban, subject selection was consistent with no significant differences between group demographics. Small sample size.

#### **Evidence** gaps

"The acceptability and impact of total smoking bans in psychiatry hospitals is incompletely documented, in particular in Europe."

#### Source of funding

Other

Review 7: Appendices				
Gene	eva University Hospitals: an	smokers 73.5%,		
admi	nission and short-stay unit (16	Occasional (non-daily)		
beds	s, mean duration of stays=17	smokers 6.1%, Former		
days	s, median=7 days) and a	smokers 12.2%, Never		
medi	dium-stay unit (16 beds, mean	smokers 8.2%, 2006		
dura	ation of stays=37 days,	(total ban) 81.6% Ever		
medi	dian=15 days). Patients had	smoked 100+		
main	inly psychotic disorders,	cigarettes, Daily		
depr	ression and personality	smokers 65.8%,		
disor	orders.	Occasional (non-daily)		
		smokers 2.6%, Former		
		smokers 15.8%, Never		
		smokers 15.8%; Staff		
		2003 (no ban) 64.9%		
		Ever smoked 100+		
		cigarettes, Daily		
		smokers 26.3%,		
		Occasional (non-daily)		
		smokers 7.0%, Former		
		smokers 22.8%, Never		
		smokers 43.9%, 2006		
		(total ban) 57.9% Ever		
		smoked 100+		
		cigarettes, Daily		
		smokers 26.3%,		
		Occasional (non-daily)		
		smokers 7.0%, Former		
		smokers 22.8%, Never		
		smokers 43.9%.		
		Patients 2003 (no ban)		
		mean age 39.9 years,		
		2006 (total ban) mean		
		age 41.0 years; Staff		
		2003 (no ban) mean		
		age 38.8 years, 2006		
		(total ban) mean age		
		40.7 years. Patients		
		2003 (no ban) 59.2%		
		men, 2006 (total ban)		
		60.0% men; Staff 2003		
		(no ban) 35.1% men,		

Review 7: Appendi	ces				
Review 7: Appendi	ces	2006 (total ban) 37.5% men.  Baseline comparison  Not applicable  Study sufficiently powered? (association)  - Authors note that the sample size was relatively small, which			
Authors	Country	increases the risk of type II error.	Primary outcomes	Attitudes to smokefree: Staff	Limitations identified by
Authors  Fitzpatrick et al  Year  2009  Aim of study  To collect data on staff and patient attitudes to a planned campus- wide smoking ban t an acute general hospital.  Study design  Cross-sectional study  Quality score +  External validity score +	Ireland Urban/rural setting Not reported Secondary Care setting Both Source population Patients In-patients (520 hospital beds) Staff 2928 staff on payroll Source population demographics None reported Recruitment Recruitment method Not reported Population selection criteria Inclusion criteria not reported Exclusion criteria not reported % participation agreement In-patients 81%	Method of allocation Not applicable Smokefree implementation stage Smokefree in place Indoor ban implemented in 2004 Smokefree impending Campus wide ban to be implemented in 2009 When assessed Before implementation — single time-point 2006: Before implementation of campus-wide ban (after implementation of indoor ban) Staff: December 2006 Patients: July 2006 Where Not reported	Attitudinal outcomes Attitudes towards campus total smoking ban. Follow-up periods Not applicable Method of analysis Not reported	Attitudes to smokefree: Staff Would you agree with the introduction of a total campus-wide smoking ban indoor and outdoor? Yes: 52.4% No: 38.2% Don't know: 9.3%  If it was introduced, would you support its implementation? Yes: 74.7% No: 14.2% Don't know: 11.1%  Results breakdown by age, gender and occupation. Attitudes to smokefree: Patients Do you think the hospital should go completely smokefree, including the grounds? Yes: 51.9% No: 40.9% Don't know: 7.3%  Results breakdown by gender, age and GMS entitlement.	Limitations identified by author(s) None identified by author(s) Evidence gaps/future research recommendations None reported Source of funding Government

Review 7: Appendic					
	Potential sources of bias	Smokefree coverage		Attrition	
	(association)	Smokefree building(s)		Not applicable	
	+ Setting Acute general hospital with	Smokefree grounds Due to be implemented in 2009			
	between 350 and 520 in-patient beds.	Supporting strategies/interventions			
		Not reported			
		Sample size			
		Total sample Patients: 295 Staff: 225			
		Baseline comparison			
		Not applicable			
		Study sufficiently powered? (association)			
		Not applicable			
Authors	Country	Method of allocation	Primary outcomes	Attitudes to smokefree: Staff	Limitations identified by
Garg et al.	England	Investigator did not	Attitudinal outcomes	Support for the smoking ban: 75%	author(s)
Year	Urban/rural setting	assign exposure	Support for the smoking	psychiatrists (9/12) and 62.5% nursing staff (qualified and unqualified) (65/104)	None identified by
2009	Not reported	Smokefree	ban; Whether staff feel the ban has been	answered yes, they support the smoking	author(s)
Aim of study	Secondary Care setting	implementation stage	successfully	ban. There was no significant difference	Limitations identified by review team
To explore staff	Mental Health	Smokefree in place Implemented 1 Jul '07	implemented; Whether	between the views of psychiatrists and	Reliability and validation
attitudes to a smoking ban in a	Source population	When assessed	the ban had any positive effects (encouraged	nursing staff (p=0.53). Smokers were significantly less likely to	of outcome measures
psychiatric unit and	Staff Source population	After implementation – single time-point	patients or staff to think	support the ban than non-smokers (p = 0.0001).	limited; social desirability/interviewer
to ascertain if they had experienced any	demographics		about giving up smoking, smoking, smoking	Beliefs - effects of smokefree:	bias may be a factor; no
difficulties in	None reported	Where	were being used for	"Smokefree affects staff"	control group.
imposing the ban	Recruitment	Mental Health	other clinical activities,	Whether the ban had any positive effects:	No demographics for non-
four months after its	Staff on duty available between	Smokefree coverage	working atmosphere	65% (n=76) of staff reported positive	responders but self-report smoking rates of
introduction.	09:00 and 17:00hrs during a 3	Smokefree building(s)	was cleaner, most patients were sleeping	effects due to the smoking ban. 91.7% psychiatrists (11/12) and 62.5% nursing	respondents (30%) slightly
Study design	week period in Nov '07 were approached. Those who agreed	Supporting strategies/interventio	at night)	staff (qualified and unqualified) (65/104)	higher than UK general
Cross-sectional study	to participate were interviewed	ns	Follow-up periods	answered 'yes' to 'Has the smoking ban	population.

# **Quality score External validity** score

using a semi-structured questionnaire.

#### Population selection criteria

Inclusion criteria All members of nursing and medical staff on duty during the study period

Exclusion criteria not reported % participation agreement 65%

#### Potential sources of bias (association)

65% participation; daytime staff only; no demographics for nonresponders

#### Setting

A 90 bed regional medium secure psychiatric unit in West Yorkshire.

Closure of smoking rooms

Other (write in) Smoking shelters and courtyard areas for smoking pre- and postban

#### Sample size

Total sample n=116 (60% qualified nurses (n=70), 29% unqualified nursing staff (n=34), 10% doctors/psychiatrists (n=12))

Sample characteristics: 39% men (n=45), mean age 37 (SD 9.62) years, *30% (self-reported)* current smokers (n=35). Current *smokers:* psychiatrists 16.7%, qualified nurses 34.3%, unqualified nurses 26.5%. There were no statistical differences of smoking rates [sic] between the doctors and the nurses (p=0.34) or between qualified and unqualified nursing staff (p=0.5).

#### **Baseline** comparison

Not applicable

Study sufficiently powered? (association)

Not applicable

#### Method of analysis

SPSS v.11 software used, but tests not reported. p values given for occupation, smoking status proportions and comparisons for nurses' vs. doctors' views.

had any positive effects?' There was no significant difference between the views of psychiatrists and nursing staff (p=0.06). Of those who reported positive effects, 21% (n=16) felt that it had encouraged staff to think about giving up smoking.

#### Beliefs - effects of smokefree: Other views on smokefree effects

Whether the ban had any positive effects: 65% (n=76) of staff reported positive effects due to the smoking ban. 91.7% psychiatrists (11/12) and 62.5% nursing staff (qualified and unqualified) (65/104) answered 'yes' to 'Has the smoking ban had any positive effects?' There was no significant difference between the views of psychiatrists and nursing staff (p=0.06). Of those who reported positive effects, 51% (n=39) felt that it had encouraged patients to think about giving up smoking.

#### Planning & resource issues: Structural issues

Whether the ban had any positive effects: 65% (n=76) of staff reported positive effects due to the smoking ban. 91.7% psychiatrists (11/12) and 62.5% nursing staff (qualified and unqualified) (65/104) answered 'yes' to 'Has the smoking ban had any positive effects?' There was no significant difference between the views of psychiatrists and nursing staff (p=0.06). Of those who reported positive effects, 18% (n=14) said that smoking rooms were being used for other clinical activities, 23% felt that the working atmosphere was cleaner and 60% (n=46) felt that most patients were sleeping at night as designated smoking areas were closed at niaht ("It was striking to note that closing the designated smoking area at night helped many patients sleep. Anecdotal

#### **Future research** recommendations

A repeat of the survey when complete smokefree is in place (including outdoors).

#### Source of funding

Government

Review 7: Appendic	ccs				
		Not reported		evidence suggested that prior to the ban many patients were sleeping during the day and staying up at night smoking" p.379).	
				Other factors: Success of implementation Success of implementation: Of all staff, 41% (n=48) felt that the ban was successfully implemented. 66.7% psychiatrists (8/12) and 69% nursing staff (qualified and unqualified) (60/104) answered 'no' to 'Do you feel the ban has been successfully implemented?' There was no significant difference between the views of psychiatrists and nursing staff (p=0.76).  Attrition	
				Not applicable	
Authors	Country	Method of allocation	Primary outcomes	Attitudes to smokefree: Staff	Limitations identified by
Haller, McNiel &	USA	Investigator did not	Attitudinal outcomes	Pre-ban implementation, 57% staff	author(s)
Binder	California	assign exposure	Agreement/disagreemen	(38/67) agreed that smoking should be	The study was completed
Year	Urban/rural setting	Minimising of	t with statements (Likert	entirely banned in a hospital setting, rising to 70% (37/53) agreement post-ban.	in an area with a reputation for "health
1996	Not reported	confounders not	scale) to measure	Sub-group comparisons: After the ban	consciousness" (San
Aim of study	Secondary Care setting	reported	attitudes towards the desirability of the	implementation, patients were	Francisco), and only half
To study the effects	Mental Health	Smokefree	smoking ban and its	significantly more likely than staff to	the patients were current
of a complete	Source population	implementation stage	perceived impact on	disagree that smoking should be entirely	smokers. Smoking rates
smoking ban on a	Patients	Smokefree in place Yes (implementation	aspects of patients'	banned in a hospital setting (t=-3.45, df=144, p<0.001).	may differ across the country.
locked psychiatric	Staff	date not reported,	mental status and the	Attitudes to smokefree: Patients	·
unit.	Source population	early 1990s)	ward milieu: smoking should be entirely	Pre-ban implementation, 33% patients	Limitations identified by review team
Study design	demographics	When assessed	banned in a hospital	(7/21) agreed that smoking should be	Risk of self-selection bias,
Before-and-after study (with different sample after intervention)	Health status PATIENTS Diagnosis: Schizophrenia 19% (pre-ban) 32% (post-ban), Mood disorder 48%	Before implementation – single time-point 1 month pre-ban	setting; ban is unfair and cruel for involuntarily hospitalised patients; non-smoking patients	entirely banned in a hospital setting, changing little post-ban to 35% (33/93) agreement. Sub-group comparisons: After the ban	unvalidated outcome measures, no control group.
Likely that most of the staff sample were the same pre- and post-ban	(pre-ban) 28% (post-ban), Other (pre-ban) 33% (post-ban) 40% Speciality care	(staff, patients)  After implementation – single time-point	appreciate the ban; patients would be too fragile to cope with	implementation, patients were significantly more likely than staff to disagree that smoking should be entirely	Evidence gaps/future research recommendations
Quality score	PATIENTS 83% of the patients	1 month post-ban	smoking withdrawal; patients would become	banned in a hospital setting (t=-3.45, df=144, p<0.001).	Evidence gaps

External validity score

+

discharged over the 5 months of the study were civilly committed

**Smoking status** 

PATIENTS Current smoker: Yes 41% (pre-ban) 53% (post-ban), No 59% (pre-ban) 47% (post-ban)

Age

PATIENTS Mean age 44 years (pre-ban) 42 years (post-ban)

Sex

PATIENTS Male 41% (pre-ban) 57% (post-ban)

Ethnicity

PATIENTS White 63% (pre-ban) 71% (post-ban), Non-white 37% (pre-ban) 29% (post-ban)

None reported Rev 7: for Staff

Recruitment Patients asked at time of discharge to complete an anonymous survey about the perceived impact of a nosmoking policy; staff recruitment method not reported.

#### Population selection criteria

Inclusion criteria (write in)
All patients discharged 1 month
before and 2-4 months after ban
implementation; staff from all
disciplines.

Exclusion criteria not reported

% participation agreement Patients 78% (pre-ban) 85% (post-ban), staff 81% (pre-ban) 64% (post-ban)

## Potential sources of bias (association)

++

(staff), 2-4 months post-ban (patients)

#### Where

Mental Health

Locked inpatient unit

#### Smokefree coverage

Smokefree building(s)
Smokefree grounds

# Supporting strategies/interventions

Pharmacotherapies/N RT Prescriptions for patients

Other (write in)
Staff education to
recognize and treat
nicotine withdrawal
symptoms/cigarette
cravings; written
information for
patients (use of
nicotine gum and how
to manage cravings)

## Sample size Total sample

Rev 6: n=27 (pre-ban), n=26 (1 month postban), n=30 (2 months post-ban), n=36 (3 months post-ban), n=43 (4 months postban) (n=135 total postban) Sample characteristics = Source population characteristics. No statistically significant restless; patients would need more medication; patients would leave the unit against medical advice; patients would try to elope; patients would want to be transferred to an unlocked unit; nicotine replacement would successfully control withdrawal symptoms. (Survey designed by authors.)

#### Follow-up periods

Follow-up period(s) 3-5 months

#### Method of analysis

Method(s) of analysis (write in)
Pre-post comparisons and comparisons between ratings by patients and staff were analysed with t-test (two-tailed).

### Beliefs - people's rights: Smokers' right to smoke

Compared with their attitudes pre-ban implementation, post-ban patients felt significantly less strongly that the ban was unfair and cruel (t=2.26, df=111, p<0.03).

Sub-group comparisons post-ban: After the ban implementation, patients were significantly more likely than staff to agree that the ban was unfair and cruel for involuntarily hospitalised patients (t=2.39, df=144, p<0.02).

## Beliefs - people's rights: Non-smokers' right to smokefree

Sub-group comparisons post-ban: After the ban implementation, patients were significantly more likely than staff to disagree that non-smoking patients would appreciate the ban (t=-3.27, df=140, p<0.001).

# Beliefs - effects of smokefree: "Smokefree affects patients' mental health"

Compared with their attitudes pre-ban implementation, post-ban staff were significantly less concerned about patients being too fragile to cope with smoking withdrawal (t=2.50, df=117, p<0.02).

# Beliefs - effects of smokefree: "Smokefree results in changed patient aggression/management issues"

Compared with their attitudes pre-ban implementation, post-ban staff were significantly less concerned about patients becoming restless (t=2.49, df=117, p<0.02).

Beliefs - effects of smokefree: "Smokefree results in changed medication issues" Studies of smoking bans in psychiatric facilities which do not permit smoking in specified areas or smoking passes

#### **Source of funding**

Not reported

Review 7: Appendices

Not applicable	(post-ban), staff 81% 64% (post-ban) partichart data for 100%   Setting  A 16-bed locked inpa San Francisco, CA, wi mean length of stay.	clipation; patients between the pre-ban sample and the total post-ban sample.  STAFF n=67 (pre-ban) n=53(post-ban) Sample characteristics - Occupation: nurses 36 (pre-ban) 32 (post-ban), physicians 13 (pre-) 6 (post-), other staff 18 (pre-) 15 (post). Current smokers 5 (pre-) 4 (post-). PATIENTS n=21 (pre-ban) n=93 (post-ban) Sample characteristics not reported  Baseline comparison Not applicable Study sufficiently powered? (association) Not reported		· ·	
Authors Country Method of allocation Primary outcomes Beliefs - effects of smokefree: Limitations identified by	Authors Country	Method of allocation	Primary outcomes  Attitudinal outcomes	Beliefs - effects of smokefree: "Smokefree affects patient recruitment	Limitations identified by author(s)

Hill et al

Year

2007

#### Aim of study

To investigate the attitudes of patients and staff on an inpatient drug and alcohol dependence treatment service towards the proposed policy to ban smoking within substance use inpatient treatment facilities.

#### Study design

Cross-sectional study

#### **Quality score**

++

## External validity score

++

al England

_....

#### **Urban/rural setting**

Not reported

#### **Secondary Care setting**

Mental Health

#### Source population

Patients

Staff

## Source population demographics

Speciality care

Patients: individuals in treatment for drug dependence, alcohol dependence, or both disorders.

#### Recruitment

Patients currently in treatment were asked to complete the questionnaires and questionnaires were returned to the research team on a weekly basis. Telephone interviews were conducted with patients awaiting admission.

Staff questionnaires were distributed by post to all multidisciplinary staff on the addiction in-patient wards.

#### Population selection criteria

Inclusion criteria
Patients currently in treatment,
patients awaiting admission.
All staff.

Exclusion criteria not applicable % participation not reported

## Potential sources of bias (association)

++

Not applicable

## Smokefree implementation stage

Smokefree impending *July 2008* 

#### When assessed

Before implementation – single time-point October/November 2005

#### Where

Mental Health

#### Smokefree coverage

Smokefree building(s)

# Supporting strategies/interventions

Not reported

#### Sample size

Total sample n=77 38 patients (10 awaiting admission); 39 staff More than half of the patients (52%, n=20) were receiving treatment on the inpatient alcohol treatment unit. 24% (n=9) on the in-patient drug treatment unit, and 24% (n=9) on the in-patient acute assessment unit. The mean age of the patient sample was 38

Willingness to accept treatment with a no smoking policy; difficulty of treatment for drug and/or alcohol dependence with a no smoking policy; success of treatment with a no-smoking policy.

#### Follow-up periods

Not applicable

#### Method of analysis

Staff and patient responses to structured questions were entered into SPSS database for analysis.

#### & retention"

Two-thirds (63%) of staff believed that patients would be unlikely to accept treatment if there was a no smoking policy.

Patients: Almost three-quarters (73%) of the smokers

felt that they would be unlikely to accept treatment if there was a no smoking policy.

## Beliefs - effects of smokefree: Other views on smokefree effects

Nearly all staff (97%) believed that patients would find treatment 'more difficult' and that treatment would be 'less successful'

Patients: Nearly all those asked (92%) believed that treatment for drug and/or alcohol dependence with a no smoking policy would be 'more difficult' and almost three-quarters (71%) felt that treatment would be 'less successful'.

#### Attrition

(87%).

Not applicable

The study was a small-scale project that was undertaken to gain some advance information about the possible effects of a no smoking policy on substance misuse inpatients.

Although the study sample was drawn from both staff and patients in alcoholand drug-dependence treatment services, and *included some patients* awaiting admission, the sample sizes were rather small, and a larger-scale survey would be needed to increase the strength of our findings. Also, the findings represent expressed views about future events and responses. The question of how the introduction of a no-smoking policy may affect treatment seeking and treatment responses in practice will need to be measured.

## Future research recommendations

The question of how the introduction of a no-smoking policy may affect treatment seeking and treatment responses in practice will need to be measured.

#### Source of funding

Review 7: Appendices			
Setting	years (SD=8.6; range		Not reported
Three specialist substance use	18–55 years); 52%		
treatment wards that were	(n=20) were male.		
providing treatment for drug	The majority of the		
dependence, alcohol	patient sample (92%,		
dependence, or both disorders.	n=35) were current		
	smokers; 5% (n=2)		
	were former smokers		
	and one person had		
	never smoked. Those		
	patients who were		
	smokers reported		
	smoking an average of		
	22.1 cigarettes per day		
	(SD=10.57; range 0–40		
	per day) and had		
	smoked for an average		
	of 23 years (SD=9.62;		
	range 0–47 years).		
	Staff: 44% (n=17) were		
	working on the in-		
	patient alcohol		
	treatment unit, 28%		
	(n=11) on the in-		
	patient drug treatment		
	unit, and 28% (n=11)		
	on the in-patient acute		
	assessment unit. The		
	response rates for		
	these three wards		
	were 68, 38, and 52%		
	respectively. Staff had		
	a mean age of 38.6		
	years (SD=10.3; range		
	25–73 years); just		
	under half (44%) were		
	male. A range of		
	occupational groups		
	responded to the		
	questionnaire: this		
	included nursing staff		

(64%); medical staff (10%); administrative staff (10%); occupational therapy staff (8%); and psychology (8%). Staff had been working in the addictions field for an average of 4.4 years (SD54.25; range 0–15 years). Just under a third of staff (31%) were current smokers: one-third (33%) were former smokers and *just over one-third* (36%) had never smoked.

**Baseline comparison** 

Not applicable

Study sufficiently powered? (association)

Not applicable

**Primary outcomes** 

Attitudinal outcomes Support for the ban (staff and patients) using Likert-scales

Follow-up periods

survey statistical

Follow-up period(s) 12 months and 18 months

Method of analysis Responses (nominal and ordinal data) were coded and the "data were analysed using

Attitudes to smokefree: Staff

Support for the ban: Pre-policy, 77% of all hospital staff favoured the no-smoking policy, 75% favoured the policy 6 months after implementation, increasing to 84% of all hospital staff who favoured the policy 12 months after implementation.

Attitudes to smokefree: Patients Support for the ban: Pre-policy, 82% of hospital patients surveyed favoured the no-smoking policy, 93% favoured the policy 6 months after implementation, and 80% favoured the policy 12 months after implementation.

**Attrition** 

Limitations identified by author(s)

Uncontrolled factors may have influenced the results; repetitive questionnaires may have sensitized employees and patients in their responses; smoking cessation programs may have influenced employees' attitudes rather than the policy itself or the national trend in stopping smoking.

Limitations identified by

#### Authors

Hudzinski & Frohlich

Year

1990

#### Aim of study

To research how tobacco smoke affects employees and patients of a healthcare institution, the acceptance of a nosmoking policy before and after its implementation, and

#### Country

USA Louisiana

Urban/rural setting

Not reported

**Secondary Care setting** 

Both

Source population

**Patients** 

Staff

Employees and staff physicians

Source population demographics

#### reported **Smokefree**

Method of allocation

Investigator did not

assign exposure

confounders not

Minimising of

implementation stage

Smokefree in place Implemented 1986

#### When assessed

Before implementation single time-point

the consequences of	ŗ
the policy on the	
smoker (particularly	
confined to	
responses of	
employees).	

#### Study design

Before-and-after study (with same sample after intervention)

#### **Quality score**

+

## External validity score

+

#### Recruitment

Questionnaire (including statement of purpose and completion instructions) mailed to all employees and to +2000 randomly selected patients. The same individuals were recontacted and invited to respond to a similar questionnaire 6 and 12 months later.

#### Population selection criteria

Inclusion criteria
All employees (including medical
and scientific staff)
Inclusion criteria not reported

For patients

Exclusion criteria not reported

% participation agreement Employees: 46% (pre-ban), 38% (6m post-ban), 16% (12m postban)

% participation not reported For patients

## Potential sources of bias (association)

-

low staff response rate (same sample): 46% (pre-ban), 38% (6m post-ban), 16% (12m post-ban); no patient response rate reported; excl criteria NR for patients; no data for nonresponders

#### **Setting**

A health care institution (clinic and medical foundation) with inpatient units employing staff 6 months pre-ban
After implementation

- multiple time-points 6 months post-ban and 12 months post-ban

#### Where

Not Mental Health

#### **Smokefree coverage**

Smokefree building(s)
Ban exclusions (write

in)

Permitted on the acute psychiatry inpatient unit by physician approval

Other (write in)
A "comprehensive campus-wide smokefree environment"

# Supporting strategies/interventions

Implementation committee Smoke-Free Task Force (included clinicians, psychologists, and administrative personnel from public affairs and employee relations departments)

#### Sample size

Total sample Employees: n=1946 (pre-ban), n=1608 (6m post-ban), n=684 (12m post-ban) Not applicable

methods (Rosenberg

1986)". All physician

data were collapsed into

the employee response

category.

#### review team

Same sample but may have become desensitised to questionnaire; no control group.

Evidence gaps/future research recommendations

None reported

Source of funding

Not reported

Review 7. Appendi	physicians and psychologists.	Sample characteristics: At 12 months follow- up: 18% physicians 82% other employee; 4% <35years, 29% 35- 44 years, 27% ≥45 years; 29% male.  Patients: n=607 (pre- ban), n=397 (6m post- ban), n=600 (12m post-ban)  Baseline comparison Not applicable Study sufficiently powered? (association)			
Authors	Country	Not reported  Method of allocation	Primary outcomes	Attitudes to smokefree: Staff	Limitations identified by
Jones & Williams  Year  2010  Aim of study  The aims of this study were (i) to determine smoking prevalence by employees of The Queen Elizabeth Hospital and to compare this with employees of other hospitals and (ii) to ascertain employees' perspectives regarding smoking on hospital grounds.  Study design	Australia Urban/rural setting Urban Royal Adelaide Hospital (RAH) Flinders Medical Centre (FMC) The Queen Elizabeth Hospital (TQEH) Rural Alice Springs Hospital (ASH) Secondary Care setting Both Source population Staff TQEH: Approx. 2200 staff ASH: 725 staff RAH: 3640 staff FMC: 2920 staff Source population	Not applicable  Smokefree implementation stage  Smokefree in place When assessed  After implementation - single time-point FMC and ASH - 2004 RAH - 2005 TQEH - 2007 Where  Not reported Smokefree coverage Smokefree building(s) Supporting strategies/interventio ns Cessation support	Attitudinal outcomes Questionnaires asked about: 1) Perceptions on the acceptability of smoking in areas visible to the public 2) Support for complete ban on smoking on campus 3) Support for providing areas where smoking is allowed Follow-up periods Not applicable Method of analysis Not reported	Area should be provided (%): ASH 92.9%; FMC 92.4%; RAH 87.7%; TQEH 92.1%. Support complete ban (%): ASH 5.5%; FMC 14.3%; RAH 19.9%; TQEH 15.0%. Not acceptable to smoke visibly (%): ASH 45.3%; FMC 67.6%; RAH 57.6%; TQEH 62.0%.  Attrition  Not applicable	author(s) One limitation of our study was the self-reported nature of the surveys. Given the awareness of the harmful effects of tobacco smoking reported by employees in these surveys, it is likely that more smokers than non-smokers would not complete the questionnaire. The surveys were conducted in a similar fashion (namely the same questions asked, the same financial incentives offered, etc.) at each hospital, but it is likely that local differences (e.g. pay slips not being

Review 7: Appendi		1	T		T
Cross-sectional study	demographics	TQEH			delivered to employees of
Quality score	None reported	Pharmacotherapies/N			ASH) may have differently affected response rates.
+	Recruitment	RT			1 **
<b>External validity</b>	Employee names were obtained	TQEH			Evidence gaps/future research
score	from the respective pay	Sample size			recommendations
+	office or human resource	Total sample			
	departments of each hospital and a single-page questionnaire	Not reported.			None reported
	was forwarded either	Baseline comparison			Source of funding
	directly to each employee	Not applicable			Other
	through internal mail or	Study sufficiently			
	attached to pay slips.	powered?			
	Population selection criteria	(association)			
	Inclusion criteria  All staff	Not applicable			
	Exclusion criteria not applicable				
	% participation agreement TQEH: 54-59% RAH: 43% FMC: 50% ASH: 39%				
	Potential sources of bias (association)				
	++				
	Setting				
	Four South Australian/Northern Territory hospitals. Royal Adelaide Hospital (RAH): approximately 550 beds. Flinders Medical Centre (FMC): approximately 480 beds. The Queen Elizabeth Hospital (TQEH): approximately 320 beds. Alice Springs Hospital (ASH)				
Authors	Country	Method of allocation	Primary outcomes	Attitudes to smokefree: Staff	Limitations identified by
Kannegaard et al	Denmark	Not applicable	Attitudinal outcomes	Satisfaction with prohibition on smoking	author(s)
Year	Urban/rural setting	Smokefree	<ul> <li>Satisfaction with</li> </ul>	in the hospital compared with smoking	'When our study was

2005

#### Aim of study

The purposes of this study are the following: (1) to illustrate smoking habits and attitudes to smoking among a hospital staff and (2) to illustrate possible changes in these subjects over a 2-year period before an announced status for the hospital as a non-smoking hospital

#### Study design

Cross-sectional study (2 time-points before implementation)

#### **Quality score**

++

## External validity score

++

Not reported

#### **Secondary Care setting**

Not reported

#### **Source population**

Staff

## Source population demographics

None reported

#### Recruitment

In both of the surveys, an anonymous questionnaire was sent to every member of the staff with an addressed envelope thereby facilitating the return of the questionnaire.

Questionnaires were sent by internal post.

#### Population selection criteria

Inclusion criteria (write in)
Full and part-time hospital staff.
Exclusion criteria not reported
% participation agreement
1999: 76%

## 2001: 75.2% Potential sources of bias

(association)

++

#### Setting

A Danish hospital.

#### implementation stage

Smokefree impending *Jan 2002* 

#### When assessed

Before implementation – multiple time-points *June 1999 June 2001* 

#### Where

Not reported

#### Smokefree coverage

Smokefree building(s)

# Supporting strategies/interventions

Not reported

#### Sample size

Total sample 1999: n=729 2001: n=729 Approximately 85% of the staff are women and almost 15% were men in both studies. In 1999, 33% of the staff answered that they were smokers, while in 2001 only slightly more than 26% were smoking daily or nondaily.

#### **Baseline comparison**

Not applicable

# Study sufficiently powered? (association)

smoking prohibition in the hospital

• Attitudes towards implementing sanctions towards staff who broke smoking prohibitions (after only)

#### Follow-up periods

Follow-up period(s) 2 years.

#### Method of analysis

Statistical significance was evaluated using both chi square-tests and partial gamma coefficients for ordinal data.

status of responder 1999

Smoker, daily: satisfied 48.5% (N = 94); not satisfied 51.5% (N = 100); total 100.0% (N = 194)

Smoker, non-daily: satisfied 87.8% (N = 36); not satisfied 12.2% (N = 5); total 100.0% (N = 41)

Ex-smoker: satisfied 88.2% (N = 157); not satisfied 11.8% (N = 21); total 100.0% (N = 178)

Never smoked: satisfied 95.2% (N = 277); not satisfied 4.8% (N = 14); total 100.0% (N = 291)

Total: satisfied 80.1% (N = 564); not satisfied 19.9% (N = 140); total 100.0% (N = 704)

#### 2001

Smoker, daily: satisfied 21.1% (N = 43); not satisfied 70.9% (N = 105); total 100.0% (N = 148) Smoker, non-daily; satisfied 90.3% (N = 28); not satisfied 9.7% (N = 3); total 100.0% (N = 31) Ex-smoker: satisfied 87.2% (N = 164); not satisfied 12.8% (N = 24); total 100.0% (N = 188)

Never smoked; satisfied 96.6% (N = 311); not satisfied 3.4% (N = 11); total 100.0% (N = 322)

Total: satisfied 79.2% (N = 546); not satisfied 20.8% (N = 143); total 100.0% (N = 689)

() indicates the actual number. *P* < 0.0005 in 1999 and 2001.

#### Other factors: Other

Attitudes towards sanctions on staff who brake smoking prohibition.
2001 study only. Of 91.6% of respondents who answered this question, 33.5% think

conducted in 2001, only half a year remained before the hospital became a nosmoking hospital. After the first study in 1999, many initiatives were made to focus on the importance of smoking cessation, such as posters, information, competition and free smoking cessation courses for the staff. Not everyone was satisfied with the decision to turn the hospital into a nosmoking workplace. Our study could not show that the staff's attitude towards smoking has been changed due to the special preventive effort at the hospital over this 2-year period. The aim for the preventive work has been to change the staff's knowledge on smoking and thereby their smoking habits. Results show that the habits have changed, whereas the data are not able to show any effect on the staff's attitude.'

# Evidence gaps/future research recommendations

None reported

Review 7: Appendi	ces	T			
evev / Appendix		Not reported		that sanctions should be implemented towards staff who broke the prohibition of smoking at the hospital.  Taking gender into consideration, the numbers show a higher level of acceptance of sanctions among men than women. A significant (P < 0.008) higher number of women have a negative attitude towards sanctions. 68.6% of the female staff say No to sanctions whereas	Source of funding  Not reported
				only 54.5% of the male staff say No.  Attrition  Not applicable	
Authors	Country	Method of allocation	Primary outcomes	Attitudes to smokefree: Staff	Limitations identified by
Lewis, Shin & Davies Year	Wales Urban/rural setting	Not reported Smokefree	Attitudinal outcomes Support for hospital ban.	Overall, 57% of HCPs wanted a complete ban on smoking in hospital grounds and 40% preferred a partial ban, with	author(s)  We had very few responses from psychiatri
2011	Not reported	implementation stage	Follow-up periods	designated smoking areas on hospital	health workers; this
Aim of study To estimate the current smoking habits of health care professionals (HCPs) in a country with active tobacco control measures, and to record their attitudes to national and hospital tobacco bans.  Study design Cross-sectional study A simple questionnaire that took less than 5 minutes to complete.  Quality score	Secondary Care setting Both  Source population  Staff All healthcare professionals and medical nursing students in the health board.  Source population demographics Occupation All healthcare professionals and medical nursing students in the health board.  Recruitment Recruitment Recruitment method Opportunistic sampling: Healthcare professionals approached during breaks or staff change-overs and invited to	Smokefree in place When assessed After implementation – single time-point Where Both Secondary care of all specialities. Smokefree coverage Smokefree building(s) Smokefree grounds Supporting strategies/interventio ns Cessation support Sample size Total sample n=500	Not applicable  Method of analysis  We used the Statistical Package for Social Sciences, Version 17.0 and Stata v11.1. Following tests for normality, continuous data were described with means and standard deviations (SDs), or medians and interquartile ranges (IQRs), and categorical data were compared with the x2 test. Odds ratios (ORs) were calculated using the cci function, the 95% confidence intervals (CI)	grounds; 1% thought there should be no ban and 3% declined to answer.  There was only one statistically significant difference between HCP groups with regard to the attitude to bans on hospital premises. The very small numbers supporting no ban, five in total, were combined with those supporting a partial ban. This combined group was compared with those supporting a complete ban. Doctors had the highest support for a total ban (68.5%), followed by students (59.0%), AHPs (57.8%) and nurses (52.0%). The difference between doctors and nurses was statistically significant (OR 2.01, 95% CI 1.14–3.56, P = 0.01).  Attrition  Not applicable	reflects their geographica separation from the main hospitals where the student researcher worked, rather than response bias. Our selection of participants was not a random sample, but was opportunistic. Thus it could be biased to those who, for example, like to take longer breaks and—perhaps representing a bias towards smokers—staff who take longer in handovers or are more likely to attend post-graduate meetings.
+ External validity	take part.	The mean (SD) age of the responders was	are exact and P values are Fisher's exact two-		Evidence gaps/future research

Review 7: Appendi		T	T		
score	Population selection criteria	36.4 (11.9) years	sided.		recommendations
+	Inclusion criteria	(range 18–70); 72%			None reported
	All healthcare professionals and	were female. Overall,			Source of funding
	medical nursing students in the	7% of responders said			Not reported
	health board.	they were current smokers, 21% were ex-			
	Exclusion criteria not reported	smokers and 71%			
	% participation agreement 500/607 = 83%	reported never			
	Potential sources of bias	smoking (defined as			
	(association)	fewer than 100 cigarettes			
	(association)	in their lifetime).			
	Opportunistic sampling. This may	Baseline comparison			
	have resulted in a biased sample.	Not applicable			
	Setting	Study sufficiently			
	All seven hospitals of Hywel Dda	powered?			
	Health Board, providing health care to a population of around	(association)			
	372 000 people in Wales.	Not applicable			
Authors	Country	Method of allocation	Primary outcomes	Attitudes to smokefree: Staff	Limitations identified by
Matthews et al.	USA	Investigator did not	Attitudinal outcomes	Pre-implementation, 6 of the 14 nursing	author(s)
Year	North Carolina	assign exposure	Staff: the ban's benefits,	staff respondents believed banning	Staff perceptions of
2005	Urban/rural setting	Minimising of	ethics, and problems	smoking would be helpful, increasing to 13 of 13 respondents post-	increased contraband, not supported by the data,
Aim of study	Not reported	confounders not	they expected and	implementation who respondents believed	may suggest problems
To evaluate	Secondary Care setting	reported	encountered	the intervention had been helpful	with data collection.
implementation of a	Mental Health	Smokefree	Follow-up periods	(p=0.002). [Direction of effect supports	Limitations identified by
smoking ban on an	Source population	implementation stage	Not reported	smokefree]	review team
acute crisis	Staff	Smokefree in place		Beliefs - people's rights: Other rights	Paper lacks detail on
stabilization	Nursing staff	Implemented 21 Oct '02	Method of analysis Categorical data by Chi	issues	methods/analysis
(psychiatric) unit for	Specific Ward(s)/Department(s)		Square except in cases of	Pre-implementation, 5 of the 11 nursing	Future research
men.	Male acute crisis stabilization	When assessed	a low frequency in one	staff respondents believed banning smoking was ethical (3 non-responders),	recommendations
Study design	unit	Before	of the cells, when	increasing to 10 of 12 respondents post-	To determine whether
Before-and-after	Source population	implementation – single time-point	Fischer's exact (two-	implementation who believed it was	there are any post-
study (with different	demographics	Date of pre-ban staff	tailed) test was	ethical (1 non-responder) (p=0.089).	discharge benefits or
sample after intervention)	None reported	survey not reported	substituted. Continuous	[Direction of effect supports smokefree]	possible risks from abrupt
Quality score	Recruitment	After implementation	data were assessed using a Student's t test.	Other factors: Success of implementation	smoking cessation in acute psychiatric patients.
Quality Score	Not reported.	– single time-point	using a stauciff of test.	Pre-implementation, 8 of the 14 nursing	
-				staff respondents were concerned about	Source of funding

**Review 7: Appendices** 

External validity	Population selection criteria	Date of post-ban staff	problems they anticipated related to the	Not reported
score	Inclusion criteria not reported	survey not reported	intervention, decreasing to none of the 13	
-	Exclusion criteria not reported	Where	respondents being concerned post- implementation (p=0.002). [Direction of	
	% participation agreement	Mental Health	effect supports smokefree]	
	Staff 58% (pre-ban) 54% (post-	Smokefree coverage	Attrition	
	ban)	Not reported	Not applicable	
	Potential sources of bias (association)	Described as "smoking ban"	Not applicable	
	-	Supporting		
	NA for patient data (no	strategies/interventio		
	recruitment, data taken from	ns		
	records); No inclusion/exclusion for staff, low participation rate:	Cessation support		
	58% (pre-ban) 54% (post-ban)	Patients - education		
	Setting	about nicotine addiction and		
	An 18-bed acute crisis	withdrawal		
	stabilization unit where all male	Pharmacotherapies/N		
	patients are first admitted, for up	RT		
	to 3 days, by which time patients	Patients - given		
	are either discharged or referred	nicotine gum (up to 12		
	to the male acute treatment unit.	mg per day was		
	The unit is within Dorothea Dix	typically prescribed) or		
	State Psychiatric Hospital, which	patches (offered in 7		
	provides care to people in the south central region of North	mg, 14 mg, or 21 mg strengths (depending		
	Carolina. Approx. 3,000 patients	on the number of		
	(1,800 men, 1,200 women) are	cigarettes the patients		
	admitted to adult psychiatry	had reported smoking		
	service per year (approx. 95%	prior to admission)) to		
	involuntarily).	ease withdrawal		
		symptoms.		
		Sample size		
		Total sample		
		Nursing staff n=14		
		(pre-ban) n=13 (post-		
		ban)		
		Baseline comparison		
		Not applicable		

Authors Parks et al Urban/rural setting Not reported Alm of study Year Urban/rural setting Not reported Somokefree Implementation stage Smokefree in place Jamour y 2006 Source population Secondary Care setting Source population Source population Source population Staff Cross-sectional study Quality score +- Urban y with the hospital's compitate with the spatial's moker per policy. Not reported Staff Source population Source population Staff Source population Staff Source population Staff Source population Staff Source population Staff Source population Staff Source population Staff Source population Staff Source population Staff Source population Staff Source population Staff Source population Staff Source population Staff Source population Staff Source population Staff Source population Staff Source population Staff Source population Staff Source population Staff Source population Staff Source population Staff Source population Staff Source population Staff Source population Staff Source population Staff Source population Staff Source population Staff Source population Staff Source population Staff Source population Staff Source population Staff Source population Staff Source population Staff Source population Staff Source population Staff Source population Staff Source population Staff Source population Staff Source population Staff Source population Staff Source population Staff Source population Staff Source population Staff Source population Staff Source population Staff Source population Staff Source population Staff Source population Staff Source population Staff Source population Staff Source population Staff Source population Staff Source population Staff Source population Source population Source population Staff Source population Source population Staff Source population Staff Source population Source population Staff Source population Staff Source population Staff Source population Staff Source population Staff Source population Staff Source population Staff Source population Staff Source population	Review 7: Appendi	ces			T	
Parks et al  Year  Urban/rural setting  Not applicable  Smokefree  Smokefree in place Jonuary 2006  Socondary Care setting  Both Source population resistance to smoking restrictions and specifically compliance with demographic completed study through the hospital's the study through the hospital's the study through the hospital's and a prize draw was offered as sorre  External validity  **Attitudes towards smokes free policy.**  Source population demographic could be completed either online, with the hospital introduced smoking absence online, with the hospital introduced smoking original, secure, online survey application) or as a paper copy, available to those members of staff who had no access to computers in order to maximise returns.  Population selection criteria Inclusion cr			powered? (association)			
Virbary furtal setting   Smoke-free policy.		-		-	The hospital is right to have such a policy:	_
Aim of study To investigate the problem of resistance to smoking restrictions and specifically compliance with smoke-fpee policy.  Study design Cross-sectional study Quality score ++  **Hear Sore Sore expulation single problem of study through the hospital intentive. The questionnaire could be completed either online, via the hospital intentive. The questionnaire could be completed either online, via the hospital intentive. The policy in ordinal sources of stoff who had no access to computers in order to maximise returns.  **Population selection criteria All stoff eligible potential sources of bias (association)  **Source application of such completed state to problem of resistance to maximise restructions and specifically compliance with smoking policy and reintroduced smoking shelters.  **Source population statist do completed state smoking policy and reintroduced smoking shelters.  **Source population demographics**  None reported  **Communications Department and a prize draw was offered as an incentive. The questionnaire compliant smokers of staff who had no access to computers in order to maximise returns.  **Population selection criteria Inclusion criteria All staff eligible potential sources of bias (association)  **All hospital staff n=6981  **Source population demographics**  None reported  **Communications Suesa from the embigros of staff who had no access to computers in order to maximise returns.  **Population selection criteria Inclusion criteria Inclusion criteria All staff eligible potential sources of bias (association)  **All staff eligible potential sources of bias (association)  **All staff eligible potential sources of bias (association)  **Source population demographic sonking policy and reintroduced smoking shelters from respondents smokers 35.9%, non-compliant smokers 37.5% compliant smokers 37.5% co			Smokefree implementation stage	smoke-free policy.	_ =	size of our sample, which
independent variables.	Aim of study To investigate the problem of resistance to smoking restrictions and specifically compliance with smoke-free policy. Study design Cross-sectional study Quality score + External validity score	Secondary Care setting Both  Source population Staff All hospital staff n=6981 Source population demographics None reported Recruitment Staff were made aware of the study through the hospital's Communications Department and a prize draw was offered as an incentive. The questionnaire could be completed either online, via the hospital intranet using Apollo (an original, secure, online survey application) or as a paper copy, available to those members of staff who had no access to computers in order to maximise returns. Population selection criteria Inclusion criteria All staff eligible Potential sources of bias	Smokefree in place January 2006 Six months after data collection (March 2008), the hospital formally relaxed its smoking policy and reintroduced smoking shelters. When assessed After implementation – single time-point March 2008 Where Not reported Smokefree coverage Smokefree building(s) Smokefree grounds Supporting strategies/interventio ns Not reported Sample size Total sample n=704 The demographic composition of our	Not applicable  Method of analysis  The demographic information gathered from respondents was analysed and described for gender, age, job and ethnicity. Comparison between compliant and non- compliant smokers was made based on calculated scores for the Fagerström test, Horn- Waingrow scale and level of agreement with questions about attitudes. For ordinal data, a linear-by-linear association test was used to assess whether there was a significant difference between the two groups of smokers. For the Horn-Waingrow scale, the Mann- Whitney test was used to determine any significant differences in two non-parametric	views on smokefree effects The policy protects people against passive smoke: non-smokers 61.6%; compliant smokers 35.8%; non-compliant smokers 48.4%  Planning & resource issues: Smoking cessation services Smokers don't get enough help from the hospital if they want to quit: non-smokers 16.1%; compliant smokers 43.5%; non-compliant smokers 37.5%  Communication issues: Staffs' familiarity/understanding of policy I am aware of this policy: non-smokers 100%; compliant smokers 100%; non-compliant smokers 100%  Other factors: Other The policy is adequately enforced: non-smokers 20.7%; compliant smokers 18.8%; non-compliant smokers 46.9%  Attrition	only one tenth of the eligible population. Larger responses would have been difficult to achieve in this setting, as effective communication within a sizeable teaching hospital can be difficult.  Despite anonymity and dissociation from their employer, recall bias will inevitably have affected the way the staff answered questions about compliance and smoking behaviour for fear of repercussions. We are further limited by our failure to include incomplete questionnaires in the analysis but, given there were only 35 smokers amongst the incomplete questionnaires and no method for handling missing data

	Setting	hospital's working	For questions relating to		be
	Addenbrooke's Hospital: a large	population	attitudes, the Fisher's		minimal.'
	NHS quaternary referral	for gender, age, job	Exact test was used to		
	centre with 1,170 beds and 6,981	profile and ethnicity.	test for any association		Future research
	staff (2007/8), located	There	between smoking status,		recommendations
	in Cambridge, UK.	were however	compliance and		'We advocate further
		differences: those aged	agreement to the		observational studies to
		25 years or under	questions. The 95%		examine the impact of
		were over-represented	confidence intervals (CI)		proactive interventions
		compared to those	for proportions were		that specifically address
		aged 26 to 45	estimated by		nicotine dependence and
		years, men were over-	approximation to the		psychological addiction
		represented and	binomial distribution		amongst non-compliant
		healthcare staff	and the use of exact		smokers.'
		(professional and	methods. A p value of		Source of funding
		auxiliary) were under-	less than 0.05 was		Voluntary/Charity
		represented.	considered to be		- Comment of Comments
		In terms of reported	significant.		
		smoking profile, 14.3%			
		(95% CI, 12.0 – 17.1%) were smokers, 21.7%			
		(95% CI 18.8 – 24.9%)			
		were ex-smokers and			
		63.9% (95% CI 60.3 –			
		67.3%) had never			
		smoked.			
		Baseline comparison			
		Not applicable			
		Study sufficiently			
		powered?			
		(association)			
		Not applicable			
Authors	Country	Method of allocation	Primary outcomes	Attitudes to smokefree: Staff	Limitations identified by
Patten et al.	USA	Investigator did not	Attitudinal outcomes	Support for the policy: Pre-	author(s)
Year	Minnesota	assign exposure	Staff support for the	implementation, 49% of all staff were in	Low response rate at
	Urban/rural setting	Minimising of	policy; comparison of	favour of the smokefree policy, 44% did	follow-up limits the extent
1995		confounders not	what expected with	not support the policy and 7% were	to which findings can be
Aim of study	Not reported	reported	what observed following	undecided or did not give a response.	generalised. No
To evaluate the	Secondary Care setting	Smokefree	implementation.	a de la companya de l	biochemical validation of
effects of the		Jillokellee		Post-implementation, different outcomes	psychiatric patients'

smokefree policy on the behavioural functioning of patients and on staff attitudes. Also to examine long term smoking status of patients who were admitted to hospital after implementation of the smokefree policy

#### Study design

Before-and-after study (with different sample after intervention)

Cross-sectional study

#### **Quality score**

+

## External validity score

+

Mental Health

#### Source population

Staff

## Source population demographics

None reported.

#### Recruitment

Staff survey distributed to staff in the units (no further details).

Not applicable

#### Population selection criteria

Inclusion criteria Staff survey – all staff in the 3 adult psychiatric units at Saint Marys Hospital (1 locked, 2 open units)

Exclusion criteria not reported % participation agreement Staff survey 67% (pre-ban) 56% (post-ban)

## Potential sources of bias (association)

-

NA for patient data (no recruitment, data taken from records); unlikely for the staff and follow-up patient surveys self-selecting and no detail of non-responders. Although reports responses from a range of staff occupations across the wards.

#### **Setting**

A 28-bed locked adult inpatient psychiatric unit in Saint Marys Hospital, Rochester, Minnesota.

#### implementation stage

Smokefree in place Implemented 1 Jan '91

#### When assessed

Before implementation – single time-point Staff survey 6 months pre-implementation After implementation – single time-point Patient survey 16-18 months post-discharge; Staff survey

#### Where

Mental Health Locked inpatient psychiatric unit

6 months post-

implementation

#### Smokefree coverage

Smokefree building(s)
Smokefree grounds

Ban exclusions
Patients with off-unit
privileges, at an
appropriate level, were
granted brief passes to
leave the building
unaccompanied to
smoke ("very few
patients")

# Supporting strategies/interventions

Implementation committee
Cessation support

#### Follow-up periods

Not applicable patient survey

#### Method of analysis

Not reported Survey data presented as proportions only (no p values) were measured to indicate the level of staff support for the policy. 76% of all staff agreed that they 'Would recommend that other adult psychiatric units be smokefree', 13% of all staff responded they would not. 71% of all staff responded that they would not 'Recommend that the adult psychiatric units not remain smokefree', 21% of all staff responded they would. Sub-group differences by smoking status: 78% of current staff smokers (76% former staff smokers, 81% staff never smokers) agreed that they 'Would recommend that other adult psychiatric units be smokefree', no current staff smokers (21% former staff smokers, 13% staff never smokers) responded they would not. 44% of current staff smokers (82% former staff smokers, 75% staff never smokers) responded that they would not 'Recommend that the adult psychiatric units not remain smokefree', 44% of current staff smokers (18% former staff smokers, 20% staff never smokers) responded they would.

#### Other factors: Success of implementation

What expected with what observed following implementation: Asked to compare what they had expected to what they had observed about smokefree implementation in the adult psychiatric (locked and unlocked) units, 62% all staff post-implementation responded it was much or somewhat easier, 22% responded it was neither more difficult nor easier, 6% responded it was somewhat more difficult than expected, and 10% did not respond.

61% of all staff post-implementation, reported that the smokefree policy was 'working well' in the adult psychiatric

smoking status.

## Limitations identified by review team

Risk of self-selection bias, unvalidated outcome measures, no control group

#### **Evidence gaps**

Little known about the long term smoking status of psychiatric patients after hospital admission in a smokefree unit

## Future research recommendations

Research to determine which smoking cessation procedures are most effective and acceptable to psychiatric patients.

#### Source of funding

Not reported

**Review 7: Appendices** Patients' weekly (locked and unlocked) units, 19% indicated that it was 'working alright', 12% support group led by indicated it was 'not working well', and Nicotine Dependence 9% were undecided or did not respond. Center Pharmacotherapies/N **Attrition** RT Not applicable Nicotine gum (patients) Other Staff education sessions on the treatment of nicotine dependence; written information for patients Sample size Total sample STAFF (survey sample) n=137 (pre-ban) n=126 (post-ban) Sample characteristics - Smoking status: Current smokers 9.5% (pre-) 7% (post-), former smokers 36.5% (pre-) 26% (post-), never smokers 52.0% (pre-) 63% (post-), no response 2.0% (pre-) 4% (post-). Occupation: Responses from staff psychiatrists and psychologists, resident physicians, nurses, nurse clinicians, psychiatric social workers, activity

> therapists and unit assistants from all 3 units (pre-). 90% (post-

Review 7: Appendi	CC3		T	<u> </u>	,
		) work involved direct contact with patients in the psychiatric units.  Baseline comparison  Not applicable			
		Study sufficiently powered? (association) Not reported			
Authors	Country	Method of allocation	Primary outcomes	Attitudes to smokefree: Staff	Limitations identified by
Praveen et al Year 2009 Aim of study To explore attitudes of in-patient mental health staff to smoking and a smoking ban. Study design Cross-sectional study Quality score + External validity score -	England Urban/rural setting Not reported Secondary Care setting Mental Health Source population Staff Source population demographics None reported Recruitment Questionnaires distributed to staff in the mental health units where the researchers worked. Population selection criteria Inclusion criteria not reported Exclusion criteria not reported % participation agreement 68.4% Potential sources of bias (association) - Did not use random sampling	Not applicable  Smokefree implementation stage  Smokefree impending Due to be implemented in July 2008.  When assessed Before implementation — single time-point December 2006- February 2007.  Where Mental Health Smokefree coverage Smokefree building(s) Supporting strategies/interventio ns Not reported Sample size Total sample n=308	Attitudinal outcomes  • 'Should service users be allowed to smoke on the ward?'  • 'Where should staff and service users be allowed to smoke? (designated indoor areas, outdoors, total ban)  • 'Should staff be allowed to smoke with service users?'  • 'Are there any benefits in allowing staff to smoke with service users?'  • 'Should cigarettes be given to service users to achieve therapeutic goals?'  • 'Do service users become more agitated or deteriorate in their mental health if they are not allowed to smoke?'  • 'Which aspect of	Where should staff and service users be allowed to smoke?  Designated indoor areas (smoke room): 148 (48.1%) all staff: 49 (15.9%*) smokers; 97 (31.5%*) non-smokers; 9 (52.9%) managers; 59 (50.9%) registered nurses; 22 (53.7%) doctors; 53 (44.2%) others.  Outdoors: 132 (42.9%) all staff: 37 (12.0%*) smokers; 95 (30.8%*) non-smokers; 7 (41.2%) managers; 53 (45.7%) registered nurses; 17 (41.5%) doctors; 46 (38.3%) others.  Total ban: 70 (22.7%) all staff; 2 (0.6%*) smokers; 68 (22.1%*) non-smokers; 5 (29.4%) managers; 23 (19.8%) registered nurses; 8 (19.5%) doctors; 33 (27.5%) others.  No response: 2 (0.6%) all staff; 1 (0.3%*) smokers; 1 (0.3%*) non-smokers; 0 managers; 1 (0.9%) registered nurses; 0 doctors; 1 (0.8%) others.  *proportion of all respondents  Beliefs - people's rights: Smokers' right to smoke  Should service users be allowed to smoke	author(s) Random sampling was not used, which might have led to sampling bias. There might have been a self-report bias among respondents and it could be argued that staff with strong views on the smoking ban, or those affected by it, were more likely to respond. Also, some would argue that using a questionnaire with tick-box options might limit the range of responses.  Evidence gaps/future research recommendations None reported Source of funding Not reported
	Setting In-patient mental health units	55.5% female; 37.3% male; 7.1% no response	service users health will benefit from the smoking ban?' (mental	on the ward?	

Review 7: Appendic	ces	
	(acute adult wards, rehabilitation wards, elderly wards and low secure units) in 3 locations.	Occupation: 5.5.% managers; 37.7% registered nurses; 13.3% doctors; 38.9 other; 4.5% no response Age groups (years): 16- 25 10.1%; 26-35 32.8%; 36-45 25.9%; 46-55 19.2%; 56-65 8.8%; No response 3.2%. 23.1% smokers; 76.3% non-smokers; 0.6% no response. Baseline comparison Not applicable Study sufficiently powered? (association) Not applicable
		İ

health, physical health, both, neither)

 'How will the efficiency of staff who smoke be affected by the smoking ban policy?' (improved, reduced)

Follow-up periods

Method of analysis

Not reported

Not applicable

Yes: 143 (46.4%) all staff; 53 (17.2%*) smokers; 88 (28.6%*)non-smokers No: 157 (50.9%) all staff; 15 (4.9%*) smokers; 142 (46.1%*) non-smokers No response: 8 (2.6%) all staff; 3 (0.9%*) smokers; 5 (1.6%*) non-smokers *proportion of all respondents

#### Beliefs - effects of smokefree: "Smokefree affects patients' mental health"

Do service users become more agitated or deteriorate in their mental health if they are not allowed to smoke?

Yes: 243 (78.9%) all staff; 66 (21.4%*) smokers; 175 (56.8%*) non-smokers No: 41 (13.3%) all staff; 1 (0.3%*)

smokers; 40 (12.9%*) non-smokers No response: 24 (7.8%) all staff; 4 (1.3%*)

smokers; 20 (6.5%*) non-smokers.

Which aspect of service users' health will benefit from

smoking ban?

Mental health: 45 (14.6%) all staff; 2 (0.6%*) smokers; 43 (13.9%*) non-

smokers

Physical health: 196 (63.6%) all staff; 21 (6.8%*) smokers; 173 (56.2%*) nonsmokers

Both: 95 (30.8%) all staff; 40 (12.9%*) smokers; 45 (14.6%*) non-smokers *Neither: 13 (4.2%) all staff; 10 (3.3%*)* smokers; 3 (0.9%*) non-smokers No response: 14 (4.5%) all staff; 9 (2.9%*) smokers; 5 (1.6%*) non-smokers *proportion of all respondents

Beliefs - effects of smokefree: "Smokefree affects patients' physical

health" Which aspect of service users' health will **Review 7: Appendices** benefit from smoking ban? Mental health: 45 (14.6%) all staff; 2 (0.6%*) smokers; 43 (13.9%*) nonsmokers Physical health: 196 (63.6%) all staff; 21 (6.8%*) smokers; 173 (56.2%*) nonsmokers Both: 95 (30.8%) all staff; 40 (12.9%*) smokers; 45 (14.6%*) non-smokers Neither: 13 (4.2%) all staff; 10 (3.3%*) smokers; 3 (0.9%*) non-smokers No response: 14 (4.5%) all staff; 9 (2.9%*) smokers; 5 (1.6%*) non-smokers *proportion of all respondents Planning & resource issues: Other planning & resource issues How will the efficiency of staff who smoke affected by the smoking ban policy? Improved: 107 (34.7%) all staff; 3 (0.9%*) smokers; 104 (33.8%*) non-smoking Reduced: 105 (34.1%) all staff; 27 (8.8%*) smokers; 78 (25.3%*) non-smokers No response: 96 (31.2%) all staff; 41 (13.3%*) smokers; 53 (17.2%*) nonsmokers *proportion of all respondents. Measured but not reported Communication issues: Staffs' familiarity/understanding of policy Almost all staff (95.4%) were aware of the proposed smoking ban. **Communication issues: Health** professional's-Patient's relationship Should staff be allowed to smoke with service users? Yes: 89 (28.9%) all staff; 30 (9.7%*) smokers; 57 (18.5%*) non-smokers

**Review 7: Appendices** No: 215 (69.8%) all staff; 40 (12.9%*) smokers; 175 (56.8%*) non-smokers No response: 4 (1.3%) all staff; 1 (0.3%*) smokers; 3 (0.9%*) non-smokers. Are there any benefits in allowing staff to smoke with service users? Yes: 119 (38.6%) all staff; 46 (14.9%*) smokers; 71 (23.1%*) non-smokers No: 167 (54.2%) all staff; 24 (7.8%*) smokers; 143 (46.4%*) non-smokers No response: 22 (7.1%); all staff; 1 (0.3%*) smokers; 21 (6.8%*) non-smokers *proportion of all respondents. Other factors: Other Should cigarettes be given to service users to achieve therapeutic goals? Yes: 51 (16.6%) all staff; 16 (5.2%*) smokers; 33 (10.7%*) non-smokers No: 249 (80.8%) all staff; 52 (16.9%*); smokers; 197 (63.9%*) non-smokers No response: 8 (2.6%) all staff; 3 (0.9%*) smokers; 5 (1.6%*) non-smokers *proportion of all respondents Attrition Not applicable Limitations identified by **Authors** Country Method of allocation **Secondary outcomes** Attitudes to smokefree: Staff author(s) Ratschen, Britton & England Investigator did not Attitudinal outcomes Survey data: Post-implementation of There may be a small McNeill assign exposure Survey + Semi-structure smokefree, representatives from mental Urban/rural setting degree of reporting bias to interviews - views health settings in NHS Trusts in England Minimising of Year Not reported the study (formal data (n=54) were surveyed: 52% respondents referring to selected confounders not 2008 **Secondary Care setting** requests, study aspects of policy believed that the level of policy support by reported Smoke-free hospitals participants largely Both development; and most staff differed among staff groups, with - the English Smokefree responsible for

visits

experience: results from a survey, interviews, and site

#### Source population

Staff

Survey & Interviews: Trust Human Resources Directors or

## implementation stage

Smokefree in place 98% respondents reported smokefree frequently named success factors and challenges related to policy implementation nurses being most frequently identified as the least supportive group (32%).

55% respondents (n=12) participating in semi-structured telephone interviews on

*implementation); 21%* study population did not respond and site visits limited to a small

2009
[A further paper, focussed on the study's mental health data]Implementation of smoke-free policies in mental health in-patient settings in England

#### Aim of study

To determine the extent of smoke-free policy implementation in English NHS acute and mental health Trusts, and to explore challenges and impacts related to policy implementation

#### Study design

Cross-sectional study
Interview study
Participant

observation
Site visits to
triangulate data
where possible

#### **Quality score**

+

## External validity score

+

Trust Chief Executives to complete survey on behalf of the trust

## Source population demographics

None reported

#### Recruitment

Recruitment method
Survey: A list of all English NHS
Trusts providing acute and/or
mental health services in
inpatient facilities was
purchased. Questionnaire issued
all 245 Trusts by post (also
accessible for online completion)
in Feb '07. Two reminder letters
were sent to non-respondents
after 3 and 6 weeks. Formal EIR
data request made after 10
weeks.

Semi-structured telephone interviews: a 30% sample of survey respondents who indicated availability for an interview were re-contacted. Rev 6 only: Site visits: Trust sites chosen due to their easy accessibility to the investigator

#### Population selection criteria

Inclusion criteria
Survey & Interviews: HR Directors
or Chief Executives of English
NHS Trusts providing acute
and/or mental health services in
inpatient facilities.
Rev 6 only: Site visits: easily
accessible by investigator

Primary healthcare trusts that

did not provide mental health in-

Exclusion criteria

policies were implemented, prenational legislation (1 Jul '07) [from the survey results]

Smokefree impending 2% respondents reported date set for smokefree policies to be in place before 1 Jul '07 [from the survey results]

#### When assessed

After implementation – single time-point For 98% respondents

#### Where

Both

#### Smokefree coverage

Smokefree building(s) 16% smokefree buildings (Acute Trusts); 29% smokefree buildings (Mental Health settings) [from the survey results] Ban exclusions Mental Health Settings (78%); Acute Trusts (50%) (for bereaved/distressed relatives (45%), sheltered outdoor areas (25%), smoking rooms (6%)); for psychiatric patients in 15% Acute Trusts, 65%

in mental health

#### Follow-up periods

Not applicable

#### Method of analysis

Survey: responses coded and entered into SPSS (v.14.0) to generate outcome measures; free text comments summarised according to recurring themes. Interviews: responses allocated to predefined/emerging categories.

the experience of smokefree implementation in NHS Trusts in England, believed that a changed attitude towards smoking in public places after July 2007 would facilitate enforcement in the future.

# Beliefs - effects of smokefree: "Smokefree affects patients' mental health"

Survey data: Post-implementation of smokefree, representatives from mental health settings in NHS Trusts in England (n=54) were surveyed: 17% respondents believed that the aggravation of mental health problems posed implementation difficulties.

# Beliefs - effects of smokefree: "Smokefree results in changed patient aggression/management issues"

68% respondents (n=15) participating in semi-structured telephone interviews on the experience of smokefree implementation in NHS Trusts in England, stated concerns regarding aggression and abuse, when challenging patients and visitors who smoked onsite, to explain the reluctance of staff to engage actively in enforcement.

# Beliefs - effects of smokefree: "Smokefree results in changed medication issues"

Survey data: Post-implementation of smokefree, representatives from mental health settings in NHS Trusts in England (n=54) were surveyed: 34% respondents believed that problems related to the dosage of antipsychotic medication in the context of changed smoking behaviour posed implementation difficulties.

Planning & resource issues: Staff workload/resourcing

subsample, thus limiting the generalzsability of results; self-selection bias may affect interview data; mental health settings site visits would have benefited from permission to access non-public areas for detailed observation.

## Limitations identified by review team

Possible respondent reporting bias. Reasonable interview and survey response rate however based on 1 employee's observations per hospital (survey); triangulated study design

#### **Evidence** gaps

A set of defined smokefree indicators would be useful to assess policy implementation in future, including objective measures of exposure to tobacco smoke

#### Source of funding

Other

patient facilities

% participation agreement Survey: 77% (76% acute Trusts, 79% mental health settings (87% mental health trusts, 46% primary healthcare trusts with mental health in-patient facilities)) Interviews: 88% (88% acute Trusts, 100% mental health settings)

## Potential sources of bias (association)

+

76% acute Trusts, 79% mental health settings; site visits to convenience subsample

#### Setting

English NHS Trusts providing acute and/or mental health services in inpatient facilities

settings [from the survey results]

Other 84% smokefree buildings and grounds, including 41% without exemptions (Acute Trusts); 64%

smokefree whole premises, including 13% without exemptions (Mental Health settings); 7%

smokefree parts of buildings (Mental Health settings) [from the survey results]

# Supporting strategies/interventions

Posters/signage

Staff meetings
Almost 75% Trusts
informed staff by
disseminating
information in
meetings or special
events [from results
section]

Staff letters/payslip notes

Emails, newsletters or Trust intranet

Cessation support Onsite cessation support for patients, 73% Trusts; cessation classes offered for staff, 95% Trusts [from 68% respondents (n=15) participating in semi-structured telephone interviews on the experience of smokefree implementation in NHS Trusts in England, named the 'active involvement of all staff members' as central to policy enforcement.

### Planning & resource issues: Smoking cessation services

All Trusts with respondents participating in semi-structured telephone interviews on the experience of smokefree implementation in NHS Trusts in England (n=22), reported close collaboration with the NHS Stop Smoking Services.

41% respondents (n=9) participating in semi-structured telephone interviews on the experience of smokefree implementation in NHS Trusts in England, believed that enhanced support with regard to smoking cessation might add to patients' motivation to stop smoking.

## Planning & resource issues: Structural issues

55% respondents (n=12) participating in semi-structured telephone interviews on the experience of smokefree implementation in NHS Trusts in England, described litter from cigarette ends on Trust premises as a problem.

## Planning & resource issues: Compliance/Enforcement issues

64% respondents (n=14) participating in semi-structured telephone interviews on the experience of smokefree implementation in NHS Trusts in England, found staff, patients and visitors "congregating" in front of Trust premises to smoke, and related adverse effects on

results section]

Pharmacotherapies/N

RT

For patients from the hospital pharmacy, 77% Trusts; For staff, free or reduced NRT, 55% Trusts [from results section]

Other
Admissions
assessments, 45%
Trusts; implementation
budget, 24% acute
Trusts and 19% mental
health settings; [from
results section]

#### Sample size

Total sample
Survey: n=186 Trusts
Sample characteristics:
n=132 acute Trusts
(69% Trusts comprising
>1 site); n=54 mental
health settings (n=48
mental health trusts,
n=6 primary
healthcare trusts with
providing mental
health in-patient
facilities) (100% Trusts
comprising >1 site)

Telephone interviews: n=22 Sample characteristic: n=15 acute Trust staff n=7 mental health setting staff Baseline comparison Trust image and environment, challenging.

### Communication issues: Availability of information

77% respondents (n=17) participating in semi-structured telephone interviews on the experience of smokefree implementation in NHS Trusts in England, regarded 'extensive communication and promotion of the smokefree policy and its constant reinforcement' as crucial for policy success.

## Communication issues: Health professional's-Patient's relationship

Survey data: Post-implementation of smokefree, representatives from mental health settings in NHS Trusts in England (n=54) were surveyed: 36% respondents believed that adverse effects of the smoke-free policy on the clinician—patient relationship posed implementation difficulties.

## Communication issues: Other communication issues

68% respondents (n=15) participating in semi-structured telephone interviews on the experience of smokefree implementation in NHS Trusts in England, mentioned difficulties in sustaining policy enforcement in certain areas, such as entrances and A&E departments.

#### Other factors: Safety issues

Post-implementation of smokefree, representatives from mental health settings in NHS Trusts in England (n=54) were surveyed: 91% respondents agreed that 'psychiatric settings encountered specific problems with regard to smokefree policy implementation': specifically, respondents believed that 'the high

score

neview /./tppenan					
		Not applicable Study sufficiently powered? (association) Not reported		prevalence of smoking among service users' (81%) and concomitant 'safety issues' (70%) were of concern.  Other factors: Success of implementation 32% respondents reported that the policy's implementation had had a beneficial impact on the Trust's image.  Other factors: Other 23% respondents (n=5) participating in semi-structured telephone interviews on the experience of smokefree implementation in NHS Trusts in England, regarded the 'rigorous banning of smoking from premises without exemptions' as crucial for policy success.  Attrition  Not applicable	
Authors	Country	Method of allocation	Primary outcomes	Attitudes to smokefree: Staff	Limitations identified by author(s)
Ratschen et al	UK	Not applicable	Attitudinal outcomes	When asked to indicate how important respondents believed it was to address	Due to the reasonable
Year	UK nation not specified.	Smokefree	Beliefs and attitudes related to the smoke-	smoking during mental health treatment	overall response rate of
2009	Urban/rural setting	implementation stage	free policy in wards.	(on an ascending numerical scale from 1	the study (68%) and the
Aim of study	Not reported	Smokefree in place	Follow-up periods	to 10), the median value ascribed to this	inclusion of all clinical
To investigate staff	Secondary Care setting	March 2007	Not applicable	was 5, with no significant differences	professions and all
knowledge and	Mental Health	When assessed	Method of analysis	detected between subgroups.	psychiatric specialties of a large Trust, the results are
attitudes relating to smoking prevalence,	Source population	After implementation  – single time-point	Questionnaires were	Beliefs - people's rights: Non-smokers'	likely to be applicable to
dependence,	Staff All clinical staff involved in	Where	coded, entered and	right to smokefree	other mental health
treatment and the	patient treatment and care.	Mental Health	analysed in SPSS	Smokers were less likely to agree that	inpatient settings.
relationship between	n=675; 587 non-medical staff	Smokefree coverage	version 15 for Windows.  Descriptive statistics	protecting patients and staff from the	However, although the Trust in question is one of
smoking and mental illness.	and 88 medical staff.	Smokefree building(s)	were used to obtain	harmful effects of second-hand smoke through the smoke-free policy was an	the largest in the country,
Study design	Source population	Smokefree grounds	means, standard	important aim (59.3% vs. 75.1%, OR=0.48;	the generalizability of
Cross-sectional study	demographics	Supporting	deviations (S.D.), medians and	P=.001).	results to other inpatient settings might
Quality score	Occupation Registered nurses, healthcare	strategies/interventio	proportions. Univariate	Beliefs - effects of smokefree:	be limited due to specific
++	assistants, occupational and	ns	analyses of categorical	"Smokefree affects patients' mental health"	circumstances pertaining
External validity	other therapists, psychiatrists	Staff training	and continuous data	Around two thirds of respondents (64.6%)	to the Trust studied.
	(junior doctors and consultants)	Sample size	were performed using		Furthermore, the response

were performed using

chi-squared tests and t

expressed agreement that smoking

Sample size

(junior doctors and consultants)

Furthermore, the response

rate from medical staff

++

and psychologists.

#### Recruitment

The names of all clinical staff involved in patient treatment and care were obtained from ward managers, and personalized letters inviting participation were issued to all. Questionnaire completion was encouraged by advertising the survey in the internal Trust magazine and intranet and by offering a £5 gift voucher to all respondents. Two follow-up letters were sent to all non-respondents.

#### Population selection criteria

Inclusion criteria

All clinical staff involved in
patient treatment or care.

Exclusion criteria not reported % participation agreement 68% overall: 70.9% non-medical staff; 44.3% medical staff.

## Potential sources of bias (association)

+

#### Setting

25 inpatient mental health units of a UK National Health Service mental health Trust: 12 adult mental health wards, 8 older people's mental health wards, 1 child and adolescent mental health ward, 3 low-secure forensic wards and 1 inpatient drug and alcohol services ward.

Total sample n=459: non-medical staff n=416; medical staff n=39. 64.5% of respondents were female; the mean age was 41.4 vears (S.D. 10.9), and the median reported work experience was 11 years. Only six respondents (1.3%) were temporary agency staff, with all others being employed by the local Trust.

Professional Groups Nonmedical staff: Healthcare assistants n=139; Nurses n=218;Occupational therapists n=17; Other n=42

Medical staff: Consultants n=21; Junior doctors n=18; Not identified n= 4

#### **Baseline comparison**

Not applicable

# Study sufficiently powered? (association)

Not applicable

tests or, in the case of non normal distribution of data, Mann–Whitney U tests, respectively, to detect differences (taken to be significant at  $P \le .05$ ) in outcomes between subgroups.

constituted an important coping mechanism for patients, although significantly fewer medical staff than nonmedical staff (46.2% vs. 66.3%, OR=0.44; P=.012) did so.

## Planning & resource issues: Staff workload/resourcing

Approximately half of the respondents (49.7%) agreed that they could make the time to deal with patients' nicotine dependence within their working routine, with smokers being significantly less likely to do so than non-smokers (35.3% vs. 54.6%, OR=0.45; Pb.001).

## Planning & resource issues: Compliance/Enforcement issues

Less than half of the respondents (42.6%) agreed with the statement that it was their responsibility as a mental health professional to address patients' smoking, with significantly fewer smokers than non-smokers (P=.026;

adjusted OR=0.6; 95% CI=0.39–0.94) and significantly fewer staff who had not attended training compared with those who had (P=.01; adjusted OR=0.6; 95% CI=0.41–0.89) agreeing.

#### Other factors: Other

The median value ascribed to participants' perceived confidence in being able to support inpatient smokers effectively in smoking abstinence was 7 (ascending scale 1-10), again with no significant differences detected between subgroups.

#### Attrition

Not applicable

was lower (44.3%) than average, which may result in responses from this professional subgroup being influenced by selfselection bias to a greater extent than results from nonmedical staff. No specific details on the contents of the staff training referred to in the questionnaire were collected, the reason that this factor has been considered secondary in our analysis and the reason that the results relating to it need to be regarded with caution.

#### **Evidence gaps**

No specific details on the contents of the staff training referred to in the questionnaire were collected, the reason that this factor has been considered secondary in our analysis and the reason that the results relating to it need to be regarded with caution. Further investigation in this area would be useful before conclusions on its impact can be derived.

#### Source of funding

Government Other

#### Authors

Rosen, McCarthy & Moskowitz

Year

1996

#### Aim of study

To evaluate a hospital non-smoking policy instituted in a tertiary teaching hospital from the patients' perspective.

#### Study design

Cross-sectional study

#### **Quality score**

+

## External validity score

+

#### ors Country

USA

Massachusetts

**Urban/rural setting** 

Not reported

#### **Secondary Care setting**

Not Mental Health (Acute and/or Maternity)

#### Source population

Patients

Discharged patients from all service units of the hospital who had stayed at least overnight in the 3-month period

## Source population demographics

None reported

#### Recruitment

Letter and survey sent to all patients 1 week after being discharged. Confidentiality assured but not anonymity; survey information merged with medical chart data. Follow-up reminder calls made 2 weeks later.

#### Population selection criteria

Inclusion criteria

Discharged patients from all service units of the hospital who had stayed at least overnight in the 3-month period (Jul-May '92) Exclusion criteria Serious illness, death, language barriers, unknown/incorrect home address and illiteracy.

% participation agreement

#### Method of allocation

Investigator did not assign exposure Minimising of confounders not

## Smokefree implementation stage

Smokefree in place Implemented Oct '91

#### When assessed

reported

After implementation
– single time-point
May-Jul '92 (7-9
months postimplementation)

#### Where

Not Mental Health

#### Smokefree coverage

Smokefree building(s)
Ban exclusions (write in)
Patients who were allowed to smoke for medical reason with the authorisation of a

physician's prescription in a designated area outside the hospital.

# Supporting strategies/interventions

Implementation committee

Posters/signage Throughout hospital

#### **Primary outcomes**

Attitudinal outcomes
Satisfaction with the
non-smoking policy;
Preferred extent of nonsmoking policy; Source
of information about
policy when hospitalised;
Beliefs about the
hospital's non-smoking
policy (multiple choice
answers)

#### Follow-up periods

Not applicable

#### Method of analysis

Chi-Square test, Fisher's exact test, Student's ttest and analysis of variance used to explore relationships among outcome measure and explanatory variables. Multiple logistic regression techniques used to assess in the individual and joint effects of individual variables. Odds ratios and 95% CI were calculated to determine significance. (Using SAS software, version 5.18)

#### **Attitudes to smokefree: Patients**

Satisfaction with the non-smoking policy: When surveyed 1 week after being discharged from hospital, 75% of all patients were satisfied with the non-smoking policy at the hospital, 11% were dissatisfied and 14% were not sure. Subgroup differences: current smokers had the least satisfaction with the policy (55%) and the most dissatisfaction (34%), compared with former smokers (85% satisfied, 3% dissatisfied) and never smokers (72% satisfied, 8% dissatisfied) (Chi-square=56.4, df=12, p<0.0001).

Preferred policy: When surveyed 1 week after being discharged from hospital, 14% of all patients would prefer tighter restrictions. Sub-group differences: current smokers (15%) were most likely to prefer fewer or no restrictions compared with former smokers (3%) and never smokers (4%) (p<0.0001).

## Communication issues: Availability of information

Source of information: When surveyed 1 week after being discharged from hospital, most of the patients reported first learning about the non-smoking policy through signs at the hospital (60%), 15% patients reported that their admitting physician or nurse informed them of the policy on admission.

## Communication issues: Patients' familiarity/understanding of policy

Beliefs about the hospital's non-smoking policy: Patients' knowledge or belief of the policy was assessed by asking respondents to identify rules about smoking in 9 locations in the hospital (patient rooms, cafeteria, patient lounges, restrooms,

## Limitations identified by author(s)

Data to verify smoking status was not collected at admission, so all data was self-reported. There was no control hospital to compare outcomes and uncontrolled factors may have influenced results. *The response rate* achieved allows the possibility of respondent bias. A group of nonresponders "may have been too ill 1 week after discharge to follow through in returning the *survey"* [p.363].

## Limitations identified by review team

Potential self selection bias; no control group for temporal confounders

# Evidence gaps/future research recommendations

Future research recommendations
Studies that examine a multidimensional approach to smoking cessation intervention will help support and clarify the factors affecting patients' smoking behaviour.

#### **Source of funding**

Review 7: Appendic	58.5%  Potential sources of bias (association)  +  55.8% response allows possibility of respondent bias. Those who did not respond were less likely to have a smoking-related diagnosis. A group of nonresponders "may have been too ill 1 week after discharge to follow through in returning the survey". Explicit incl/excl criteria.  Setting  A 379-bed tertiary teaching hospital	and at all entrances Cessation support Classes on-site for employees Other (write in) Articles in hospital newsletter; admitting staff encouraged to inform patients on admission about policy. Sample size Total sample N=329 Sample characteristics: mean hospitalisations in past year 2.2 (SD=1.6); mean cigarettes per day 24 (SD=15), mean years smoked 27 (SD=14), mean smokers in house 0.8 (SD=0.9); mean age 58 (SD=16) years; female 48%; white 86%; college/higher education 37%; professional/manager 37%; employed 25%. Baseline comparison Not applicable Study sufficiently powered? (association)		hallways or lobbies, nursing stations, examining rooms, and patient-care units). When surveyed 1 week after being discharged from hospital, current smokers (n=63) had significantly higher knowledge of the policy than never smokers (n=102) for all areas except private patient rooms, cafeteria and nursing stations (p<0.05). 58% of all patients answered 7 out of 9 locations correctly.  When surveyed 1 week after being discharged from hospital, only 8% of all patients correctly answered that 'smoking is always permitted with a physician's prescription' to the question, "To the best of your knowledge, what is the current policy at the University Hospital regarding patient smoking with a physician's prescription?" Smoking status was not related to knowledge (no p value given).  Attrition  Not applicable	Other
Authors	Country	(association) Not reported Method of allocation	Primary outcomes	Attitudes to smokefree: Other group(s)	Limitations identified by
Sheffer, Stitzer &	USA	Not applicable	Attitudinal outcomes Support for smokefree	Results reported as mean (standard deviation)	author(s) Subjective views not

Wheeler Year

2009

#### Aim of study

To characterize the perceived concerns and sources of support and resistance reported by the Chief Executive Officers (CEOs) and administrators of Arkansas medical facilities before and after smokefree legislation became effective.

#### Study design

Before-and-after study (with same sample after intervention)

#### **Quality score**

+

## External validity score

+

#### **Urban/rural setting**

Not reported

#### **Secondary Care setting**

Both

#### Source population

Chief Executive Officers (CEOs) and administrators of Arkansas medical facilities.

## Source population demographics

None reported

#### Recruitment

A list of member medical facilities and CEO/administrators was obtained from the Arkansas Hospital Association. Three additional facilities were subsequently identified through contact with hospital CEOs.

#### Population selection criteria

Inclusion criteria not applicable Exclusion criteria not applicable % participation agreement Pre-implementation survey: 87.61% Post-implementation survey: 69.02%

## Potential sources of bias (association)

Not reported

#### Setting

Arkansas medical facilities. The number of beds at the medical facilities ranged from 0 to 791, with a mean of 132, a median of 77, and a mode of 25. The majority of facilities had no

## Smokefree implementation stage

Smokefree in place *October 2005* 

#### When assessed

Before implementation – single time-point April/may 2005

After implementation – single time-point *October 2006* 

#### Where

Both

#### Smokefree coverage

Smokefree building(s)
Smokefree grounds

# Supporting strategies/interventions

Other Smoke-Free Hospital Toolkit comprised of a booklet to quide implementation and a resource CD. Numerous written resources were provided on the CD including administrative and clinical guidelines, examples of policy statements, signage, training activities, and problem-solving.

#### Sample size

Total sample

legislation.
Support for smokefree
leaislation

anticipated/experienced from: employees;

patients; visitors; board; physicians; community? Resistance to smokefree legislation anticipated/experienced

from employees; patients; visitors; board; physicians; community? Greatest challenges pre

implementation:
enforcement/communic

Effect on employee performance and retention.

#### Follow-up periods

Not applicable

and post

ation.

#### Method of analysis

Method(s) of analysis Descriptive analyses were conducted on all variables. Progress, agreement, support, and resistance items were analyzed with a paired samples t-tests (alpha < 0.05). Support for smoking ban. Measured on an 11 point-scale (0 = do not agree at all; 11 = total agreement).

As an employer: Pre-ban 8.78 (2.38); Post-ban 9.22 (1.67)

As a healthcare provider: Pre-ban 9.41 (1.77); Post-ban 9.80 (0.74)

As a community member: Pre-ban 9.10 (1.95); Post-ban 9.47 (1.26)

Support anticipated/experienced from the following people. Measured on an 11 point scale (0=none at al; 11 = the most possible).

Employees: pre-ban 6.86 (1.84); post-ban 7.68 (1.50)

Patients: pre-ban 5.96 (2.41); post-ban 6.81 (1.88)

Visitors: pre-ban 5.66 (2.26); post-ban 6.13 (2.32)

Board: pre-ban 9.42 (1.14); post-ban 9.84 (0.62)

Physicians: pre-ban 8.94 (1.50); post-ban 9.54 (0.71)

Community: pre-ban 7.35 (1.94); post-ban 7.83 (2.10)

Resistance anticipated/experienced from the following people. Measured on an 11 point scale (0=none at all; 11=the most possible).

Employees: pre-ban 4.62 (2.42); post-ban 3.64 (2.35)

Patients: pre-ban 4.61 (2.46); post-ban 4.13 (2.93)

Visitors: pre-ban 5.41 (2.40); post-ban 4.41 (2.45)

Board: pre-ban 0.40 (0.83); post-ban 0.02 (0.14)

Physicians: pre-ban 1.10 (1.37); post-ban 0.73 (1.40)

objectively validated by observational or corroborative data. Possibility of participation bias.

Results may not be generalizable to other settings.

# Evidence gaps/future research recommendations

None reported

#### Source of funding

Not reported

psychiatric or alcohol and drug beds (n=68; 64.76%), with 27.62% (n=29) maintaining some psychiatric and alcohol and drug beds, and 7.62% (n=8) maintaining only psychiatric and/or alcohol and drug beds. The majority of medical facilities were private non-profit (56.36%), with 26.36% under corporate control, and 17.27% under city, county, state, or federal aovernment control.

Pre-implementation: 84 hospital CEOs/administrators Post-implementation: 68 hospital CEOs/administrators.

**Baseline** comparison

Study sufficiently powered? (association) Not applicable

Not reported

Community: pre-ban 2.74 (1.91); post-ban 2.00 (2.10)

#### Planning & resource issues: Other planning & resource issues

Greatest challenges. *Pre-implementation n=76. Enforcement* 55%; communication and/or education

Post-implementation n=71. Enforcement 51%; communication and/or education 35%.

#### **Attrition**

Not applicable

#### **Authors**

Shipley & Allcock

Year 2008

#### Aim of study

To assess the behaviour of healthcare workers at a busy district general hospital NHS site in North East England in relation to implementation of smoke-free regulations; and to investigate the factors that alter the likelihood of members of staff

#### seen smoking. Study design

Cross-sectional study

challenging people

**Quality score** 

#### Country

**England** 

#### Urban/rural setting

Not reported

#### **Secondary Care setting**

Not Mental Health (Acute and/or Maternity)

#### Source population

Staff

#### Source population demographics

None reported

#### Recruitment

Author visited acute medical wards at the Hospital during a 3day period in March 2007. A questionnaire given to staff working during this time on a convenience basis (direct opportunistic approach). Staff given the questionnaire to complete and place in an envelope or to dispose of it.

#### Method of allocation

Investigator did not assign exposure

Minimising of confounders not reported

#### **Smokefree** implementation stage

Smokefree in place Implemented 1 Oct '06

#### When assessed

After implementation single time-point 7 months postimplementation (Mar (07)

#### Where

Not Mental Health

#### Smokefree coverage

"Smoking was banned on Gateshead NHS trust sites" (sites=buildings and grounds?)

#### **Primary outcomes**

Attitudinal outcomes Staff asked whether they would challenge a patient, visitor or member of staff smoking on the hospital site in future (only those who had not previously challenged smokers on the site): reasons why they would not challenge staff, patients or visitors to stop smoking.

#### Follow-up periods

Not applicable

#### Method of analysis

Chi-square test was used to analyse differences between reported behaviours of the subgroups when compared to the average of the study

#### Beliefs - people's rights: Smokers' right to smoke

Staff asked whether they would challenge a patient, visitor or member of staff smoking on the hospital site in future (only those who had not previously challenged smokers on the site): n=18 (21%) study participants who had not previously challenged smokers on the site reported they would challenge all three groups of smokers (patients, visitors and staff) in the future. The remaining respondents were asked to report why they did not challenge smokers. Thirteen different reasons why staff would not challenge smokers on site were reported, one related to attitude to smokers' rights: respect for autonomy (n=5). [Reasons why they would not challenge

smokers on site: n=27 fear of aggression; n=12 it was someone else's job; n=11 no reason offered; n=5 smokers should know rules; n=5 won't work; n=5 respect for autonomy; n=4 not bothered; n=4 unknown patient mental state; n=2 unsure of trust policy; n=2 too busy; n=1

#### Limitations identified by author(s)

Study limited to staff working in one site. The region has above national average smoking rates and high admissions for smoking related illness. Subgroup size limited analysis of differences between subsets of data [by smoking status].

#### Limitations identified by review team

No control group for temporal trends.100% participation, full time acute nursing & medical staff only.

#### **Evidence gaps**

The difficulties in the enactment of smoke-free regulations on NHS sites

#### Source of funding

Review 7: Appen		Supporting	nonulation A D value of	"cmaking an cita should be allowed": 2-1	Othor
+ External validity score +	Population selection criteria Inclusion criteria Full-time medical and nursing staff working in acute medicine at the Queen Elizabeth Hospital, Gateshead Exclusion criteria Part time, agency and voluntary staff, medical and nursing students and non-nursing staff from professions allied to medicine were excluded % participation agreement 100% ("No staff declined to participate") Potential sources of bias (association) ++ 100% participation - direct opportunistic approach used to minimise response bias; age and gender distribution approximated to workforce data supplied by hospital; all medical and nursing grades were included in sample Setting A busy district general hospital NHS site in North East England	Supporting strategies/interventions Revised job description Described as "all staff have a duty to support a NHS trust's smoke-free status to ensure this environment exists" Sample size Total sample N=85 hospital staff Sample characteristics: n=55 (65%) females; n=49 (58%) medical staff, n=36 (42%) nursing staff; n=12 (14%) smokers, n=12 (14%) ex smokers, n=61 (72%) never smokers; n=41 (48%) aged 25-34 years (sample range 18-65 years) Baseline comparison Not applicable Study sufficiently powered? (association) Not reported	population. A P-value of <0.05 was accepted to identify key trends in the data.	"smoking on site should be allowed"; n=1 fire risk; n=1 legality of smoking ban; n=1 may affect working relationships.]  Beliefs - effects of smokefree: Other views on smokefree effects  Staff asked whether they would challenge a patient, visitor or member of staff smoking on the hospital site in future (only those who had not previously challenged smokers on the site): n=18 (21%) study participants who had not previously challenged smokers on the site reported they would challenge all three groups of smokers (patients, visitors and staff) in the future. The remaining respondents were asked to report why they did not challenge smokers. Thirteen different reasons why staff would not challenge smokers on site were reported, two related to beliefs on the effects of smokefree on patients, staff & visitors: fear of aggression (n=27); unknown patient mental state (n=4). [Reasons why they would not challenge smokers on site: n=27 fear of aggression; n=12 it was someone else's job; n=11 no reason offered; n=5 smokers should know rules; n=5 won't work; n=5 respect for autonomy; n=4 not bothered; n=4 unknown patient mental state; n=2 unsure of trust policy; n=2 too busy; n=1 "smoking on site should be allowed"; n=1 fire risk; n=1 legality of smoking ban; n=1 may affect working relationships.]  Planning & resource issues: Staff workload/resourcing Staff asked whether they would challenge a patient, visitor or member of staff smoking on the hospital site in future (only those who had not previously challenged smokers on the site): n=18	Other

**Review 7: Appendices** (21%) study participants who had not previously challenged smokers on the site reported they would challenge all three groups of smokers (patients, visitors and staff) in the future. The remaining respondents were asked to report why they did not challenge smokers. Thirteen different reasons why staff would not challenge smokers on site were reported, three related to views on staff resources: it was someone else's job (n=12); too busy (n=2) and may affect working relationships (n=1). [Reasons why they would not challenge smokers on site: n=27 fear of aggression; n=12 it was someone else's job; n=11 no reason offered; n=5 smokers should know rules; n=5 won't work; n=5 respect for autonomy; n=4 not bothered; n=4 unknown patient mental state; n=2 unsure of trust policy; n=2 too busy; n=1 "smoking on site should be allowed"; n=1 fire risk; n=1 legality of smoking ban; n=1 may affect working relationships.] Planning & resource issues: **Compliance/Enforcement issues** Staff asked whether they would challenge a patient, visitor or member of staff smoking on the hospital site in future (only those who had not previously challenged smokers on the site): n=18 (21%) study participants who had not previously challenged smokers on the site reported they would challenge all three groups of smokers (patients, visitors and staff) in the future. The remaining respondents were asked to report why they did not challenge smokers. Thirteen different reasons why staff would not challenge smokers on site were reported, five related to attitudes to smokefree:

**Review 7: Appendices** smokers should know rules (n=5); won't work (n=5); not bothered (n=4); "smoking on site should be allowed" (n=1); and legality of smoking ban (n=1). [Reasons why they would not challenge smokers on site: n=27 fear of aggression; n=12 it was someone else's job; n=11 no reason offered; n=5 smokers should know rules; n=5 won't work; n=5 respect for autonomy; n=4 not bothered; n=4 unknown patient mental state; n=2 unsure of trust policy; n=2 too busy; n=1 "smoking on site should be allowed"; n=1 fire risk; n=1 legality of smoking ban; n=1 may affect working relationships.] Communication issues: Staffs' familiarity/understanding of policy Staff asked whether they would challenge a patient, visitor or member of staff smoking on the hospital site in future (only those who had not previously challenged smokers on the site): n=18 (21%) study participants who had not previously challenged smokers on the site reported they would challenge all three groups of smokers (patients, visitors and staff) in the future. The remaining respondents were asked to report why they did not challenge smokers. Thirteen different reasons why staff would not challenge smokers on site were reported, one related to staff understanding the policy: unsure of trust policy (n=2). [Reasons why they would not challenge smokers on site: n=27 fear of aggression; n=12 it was someone else's job; n=11 no reason offered; n=5 smokers should know rules; n=5 won't work; n=5 respect for autonomy; n=4 not bothered; n=4 unknown patient mental state; n=2 unsure of trust policy; n=2 too busy; n=1

**Review 7: Appendices** "smoking on site should be allowed"; n=1 fire risk; n=1 legality of smoking ban; n=1 may affect working relationships.] Other factors: Safety issues Staff asked whether they would challenge a patient, visitor or member of staff smoking on the hospital site in future (only those who had not previously challenged smokers on the site): n=18 (21%) study participants who had not previously challenged smokers on the site reported they would challenge all three groups of smokers (patients, visitors and staff) in the future. The remaining respondents were asked to report why they did not challenge smokers. Thirteen different reasons why staff would not challenge smokers on site were reported, one related to safety: fire risk (n=1). [Reasons why they would not challenge smokers on site: n=27 fear of aggression; n=12 it was someone else's job; n=11 no reason offered; n=5 smokers should know rules; n=5 won't work; n=5 respect for autonomy; n=4 not bothered; n=4 unknown patient mental state; n=2 unsure of trust policy; n=2 too busy; n=1 "smoking on site should be allowed"; n=1 fire risk; n=1 legality of smoking ban; n=1 may affect working relationships.] Attrition Not applicable Limitations identified by **Authors** Country Method of allocation **Primary outcomes** Attitudes to smokefree: Patients Preferred smoking policy Preferred smoking policy within the Trust: author(s) Smith and England Not applicable within the Trust. Only 3.0% chose complete ban inside and There were some O'Callaghan **Urban/rural setting Smokefree** Follow-up periods on premises as their preferred smoking limitations to this study, Year implementation stage Not reported policy, 14.1% supported complete ban namely volunteer bias, Not applicable 2008 Smokefree impending **Secondary Care setting** inside only, 71.1% supported a general recall bias and slight Method of analysis Due to be Aim of study non-smoking policy with designated environmental differences Mental Health The results were implemented July 2008 smoking areas, 7.4% a general smoking between wards. The To explore the analysed using SPSS

smoking habits of inpatients on psychiatric wards, their beliefs about the effects of smoking on health, and their attitudes towards hospital and government smoking policies.

#### Study design

Cross-sectional study

#### **Quality score**

+

## External validity score

++

#### Source population

Patients *n*=243

## Source population demographics

Health status in-patients on mental health units

#### Recruitment

Recruitment method *Not reported.* 

#### Population selection criteria

Inclusion criteria

All patients

Exclusion criteria
Patients were excluded from
participation if their condition
was too unstable.

% participation agreement 55.6% overall: 52.6% men; 47.4% women

## Potential sources of bias (association)

++

#### Setting

Ten general adult and three functional old age wards in Mersey Care NHS Trust: a Trust providing mental health services for Liverpool, Sefton and Kirkby.

#### When assessed

Before implementation single time-point April/May 2006. Smokefree not implemented at time of study. At the time we surveyed its wards, the Trust had a general non-smoking policy. This entailed one or two smoking rooms on each ward with all other enclosed areas being non-smoking.

#### Where

Mental Health

Smokefree coverage Smokefree building(s)

# Supporting strategies/interventions

Not reported

#### Sample size

Total sample n=135
The mean age of interviewees was 49.7 years (s.d.=16.7, range 18-86), with 76.3% aged less than 65 years. A total of 68.1% of the participants were in informal care and 15.6% had been in hospital for at least 6 months.

policy with non-smoking areas and 4.4% would like no restrictions on smoking.

#### Attrition

version 14.0 for

Windows. Differences

between smokers and

year-olds and over 65-

detained and informal

Pearson chi-squared and

Fisher's Exact tests, both

was a higher number of

smokers among younger

patients (w2=14.28,

pertaining to age were

standardised according

habits. Ex-smokers were

to current smoking

reclassified as non-

number of analyses.

smokers to reduce the

P50.001), results

two-tailed. Since there

vear-olds, and those

were tested with the

non-smokers, under 65-

Not applicable

number of hypothesis tests would have increased the likelihood of chance findings.
Conversely, the small numbers in some groups may have meant insufficient power to detect additional significant differences.
Lastly, ex-smokers were re-classified as non-smokers although these two groups may have had different views.

## Future research recommendations

It would be interesting to know if these results are mirrored elsewhere in the country and whether patients' views are changing following the implementation of tighter smoking policies within NHS trusts. It would also be worth evaluating the level of compliance with such policies.

#### **Source of funding**

Government

Review 7. Appendi		The overall percentage of current smokers was 54.1%, with 54.8%			
		smoking prior to admission.			
		Baseline comparison			
		Not applicable			
		Study sufficiently powered? (association)			
		Not applicable			
Authors	Country	Method of allocation	Primary outcomes	Attitudes to smokefree: Staff	Limitations identified by
Steiner	USA	Not applicable	Attitudinal outcomes	Pre-move: All responding staff thought the smokefree policy was a 'good' or	author(s)
Year	Urban/rural setting	Smokefree	Whether the smokefree	'great' idea, that it would assist smokers	None identified by
1991	Not reported	implementation stage	policy was a good or bad idea.	to decrease smoking and it would improve	author(s)
Aim of study To describe the process of transforming a psychiatric day hospital into a non-	Secondary Care setting Mental Health Source population Patients Pre-move: 20 patients	Smokefree in place Instituted at the time of the move to a new freestanding facility (June 1990). When assessed	Follow-up periods Follow-up period(s) 3 weeks. Method of analysis Not reported	the physical environment.  Post-move: 94% indicated that they felt the policy change had been 'good' or 'great', and 100% thought that the physical environment had improved due to the lack of smoke.	Evidence gaps/future research recommendations None reported Source of funding
smoking environment by means of a survey of staff and patients in anticipation of, and after the change in policy.  Study design  Before-and-after study (with same sample after intervention)  Staff sample the same before and	Post-move: not reported Staff 17 staff members. Source population demographics None reported Recruitment Both questionnaires distributed to staff and patients at community meetings. Population selection criteria Inclusion criteria All staff and all patients.	Before implementation — single time-point One week before move to smokefree premises. After implementation — single time-point Two weeks after move to new smokefree premises. Where Mental Health Smokefree coverage		Attitudes to smokefree: Patients Pre-move: Patient opinion was evenly divided on whether the plan was a good or bad idea, and 53% thought it would assist smokers to decrease smoking. 71% of patients thought the physical environment would improve. Three patients expressed angry sentiments. Post-move: 67% of responders (which included all the non-smokers) thought that the policy change had been 'good' or 'great'. 86% of respondents felt that there had been an improvement in the physical environment.	Not reported
after. Before-and-after study (with different	Exclusion criteria not applicable % participation agreement <i>Pre-move survey: patients 90%;</i>	Smokefree building(s)  Supporting  strategies/interventio		Beliefs - effects of smokefree: "Smokefree affects patients' mental health"	

Review 7: Appendi	ces				
sample after intervention) Some overlap for patient survey before and after (47% of responders postmove survey also responded to first survey). Quality score + External validity score +	staff 88% Post-move survey: patients 83%; staff 100%.  Potential sources of bias (association) + Setting The Connecticut Mental Health Centre (CMHC) Day Hospital is a short-term programme (30 days) for individuals who are making the transition from an inpatient facility to the community, or whom an 'alternative to hospitalisation' is indicated.	ns Patients informed of the decision to go smokefree at a community meeting one week beforehand, and were given the opportunity to express their thoughts and feelings about the change. Sample size Total sample Pre-ban: 17 patients (71% smokers; average habit 1.5 packs/day [range 0.5-3]); 15 staff (20% smokers) Post-ban: 15 patients; 17 staff Baseline comparison Not applicable Study sufficiently powered? (association) Not applicable		Post-move: 33% of staff thought that there had been a negative emotional impact on any of the group ('patients felt angry and left out'). 59% of staff were surprised by the positive response of patients and in particular, the 'lack of complaints'.  Post-move: 69% of patients thought that there had been a negative emotional impact on some of their fellow patients (e.g. nervousness).  Attrition  Not applicable	
Authors	Country	Method of allocation	Primary outcomes	Attitudes to smokefree: Staff Respondents differed by smoking status in	Limitations identified by author(s)
Steiner, Weinberger & O'Malley Year 2009 Aim of study A staff survey was conducted to assess attitudes about smoking cessation programs in order to aid policy	USA Urban/rural setting Not reported Secondary Care setting Mental Health Source population Staff n=680 Source population demographics	Not applicable  Smokefree implementation stage  Smokefree impending April 2008  When assessed  Before implementation — single time-point January 2007  Where	Attitudinal outcomes Attitudes toward the statement that entire facility and grounds should be smoke free. Follow-up periods Not applicable Method of analysis Chi square and one-way analysis of variance tests were used to compare	their agreement about whether the entire mental health center campus should become smoke free (p<.05). In addition, the overall regression model was significant ( $\chi$ 2=14.9, df=6, p<.05). When the analysis controlled for age, gender, ethnicity, and job category, smoking status continued to predict attitudes about a smoke-free center. In general, compared with former smokers and current smokers, a larger proportion of	None identified by author(s)  Evidence gaps/future research recommendations  None reported  Source of funding  Government

development.	None reported	Mental Health	demographic	those who had never smoked agreed that	
Study design	Recruitment	Smokefree coverage	characteristics of	the mental health center should be smoke	
Cross-sectional study Quality score + External validity score +	The anonymous survey was mailed to a random selection of one third (N=227) of the 680 staff members.  Population selection criteria Inclusion criteria not reported Exclusion criteria not reported % participation agreement 87% response rate Potential sources of bias (association) +  Setting The Connecticut Mental Health Center is a state owned and state-operated facility with both inpatient and outpatient services, run jointly by the Connecticut Department of Mental Health and Addiction Services and Yale University. It serves individuals from the greater New Haven area who have severe and persistent mental illness, a substance use disorder, or both.	Smokefree building(s) Smokefree grounds Supporting strategies/interventio ns Not reported Sample size Total sample n=175 Most survey respondents were women (N=124, 71%) and Caucasian (N=117, 67%), and the mean±SD age of respondents was 42.5±11.8 years. Most respondents had never smoked (N=107, 61%); 14% (N=25) defined themselves as current smokers, and 25% (N=43) defined themselves as former smokers. Baseline comparison Not applicable Study sufficiently powered? (association) Not applicable	respondents in three smoking status groups. Ordinal regression analyses were conducted to examine whether smoking status was a significant predictor of responses to any of the four attitude statements. Age, race, sex, and job category were entered in all regression analyses as covariates.	free. Attrition Not applicable	
<b>Authors</b> Stillman et al	Country USA	Method of allocation Not applicable	Primary outcomes Attitudinal outcomes	Attitudes to smokefree: Patients Agreement with the policy: 76.8% patients	Limitations identified by author(s)
Year	Urban/rural setting	Smokefree	Attitude toward the	expressed agreement with the smokefree	Identified by author(s)
1995	Urban	implementation stage	smoke-free policy	policy. There were no differences in	Substance disorders were
Aim of study	Secondary Care setting	Smokefree in place	Follow-up periods	agreement with the policy based on	excluded and those with

To examine compliance with a hospital wide no smoking policy and tobacco abstinence rates in a selected group of smoking hospital inpatients.

Study design Cross sectional study

**Quality score** 

**External validity** score

Not Mental Health (Acute and/or Maternity)

Source population **Patients** 

Source population demographics

Age Mean age=50.2 years Sex

57% male Ethnicity

40% African American

Recruitment

Recruitment method Daily computerised search performed of patient admission records and daily patient census. All patients who had identified themselves as smokers at the time of admission were listed, but only patients on the medical and surgical services were eligible to be interviewed. The interview team reviewed charts of patients to determine if they were eligible. Patients were not visited if they were too sick. asleep, or out of their room for procedure.

Population selection criteria

Inclusion criteria All inpatients assessed in hospital and recruited for smoking cessation counselling. Patients on the medical and surgical services. All regular smokers (within 1 month of admission), ≤75 years old, fluency in English. Exclusion criteria Those diagnosed with a terminal illness; current illicit drug use or

Implemented 1990 When assessed

After implementation single time-points At admission (patients admitted 1990-1992)

Where

Not Mental Health Smokefree coverage Smokefree building(s)

Supporting strategies/interventio

ns

Written policy(ies) Cessation support Bedside smoking cessation during patients' forced abstinence Temporary abstinence support Other Information about hospital's no smoking

policy given to all inpatients at time of admission. Policy also published in the patient handbook. Notes that "no other procedures were instituted to promote compliance" [p.145]

Sample size Total sample n=504 inpatients (who were recruited for smoking cessation counselling) Sample characteristics:

mean age=50.2 years;

Not applicable Method of analysis

Method(s) of analysis **Demographics** compared using Students t test for continuous variables, a Chi-square test for categorical and linear trends. Logistic regression analysis was performed to determine predictors of smoking during hospital admission. Odds ratios with 95% CIs were calculated.

gender, age or race of the patient.

Sub-group differences: Patients who remained abstinent during hospitalisation (self report to not smoking even one cigarette) were significantly more likely to have stated agreement with the policy than patients who smoked during hospitalisation (self-report to either leaving the hospital to smoke or being non-compliant with the policy and smoking inside the hospital building) (82% versus 62.5%, p<0.001).

Attrition

Not applicable

cardiac problems where over-sampled. CO monitoring may not have been sensitive enough to discriminate abstainers from non abstainers in an inpatient setting - prehospital smoking may have affected this especially for those interviewed within 24 hours of admission. Those that carried on smoking minimal amounts may have gone undetected.

#### Limitations identified by review team

That the participants were recruited from a smoking cessation counselling programme

#### Future research recommendations

*Indicates more effort is* needed to help patients remain abstinent during hospital admission. *Understanding the factors* that influence patient compliance, identifying characteristics of an inpatient who is less likely to be compliant with non smoking policies.

Source of funding Not reported

Review 7: Appendi	LE3				
	alcohol abuse. % participation not reported Potential sources of bias (association) + The participants were selected from a smoking cessation programme. Setting 1000 bed urban teaching hospital in Baltimore, Maryland, USA	51% male; 28% African American, "most of the rest were white"; 63% high school graduates; 51% had a cardiac diagnosis; mean length of stay=8.3 days. Baseline comparison No differences btw groups Study sufficiently powered? (association) ++			
Authors	Country	Method of allocation	Primary outcomes	Attitudes to smokefree: Staff	Limitations identified by
Authors  Ullen et al  Year  2002  Aim of study  To explore the impact of the introduction of a smoking ban at the Karolinska Hospital.  Study design  Cross-sectional study 3 separate cross-sectional studies.  Quality score  +  External validity score  +	Country Sweden Urban/rural setting Urban Stockholm Secondary Care setting Not reported Source population Staff Source population demographics Occupation Heads of clinics, all employees, labour managers. Recruitment Heads of clinical departments: questionnaire survey sent to all heads of department. Employees: a random sample of approx. 10% of employees. Individuals sent a questionnaire to their home address. Labour managers: convenience sample.	Method of allocation Not applicable Smokefree implementation stage Smokefree in place From 1st September 1992. When assessed After implementation – multiple time-points December 1992 (Participants: Heads of clinical Departments) March 1993 (Participants: hospital employees) March 1995 (Participants: Labour Managers) Where Not reported Smokefree coverage Smokefree building(s) Supporting	Attitudinal outcomes Heads of clinical department: their staff's dis/satisfaction with restrictions Employees: attitude to smoking restrictions Labour managers: opinion of the smokefree workplace Follow-up periods Not applicable Method of analysis Not reported	Attitudes to smokefree: Staff  Heads of Department reported a third of their staff were satisfied with the smoking restrictions, and the remaining two thirds were of a mixed positive/negative opinion. Employee survey: 62% of employees had a positive attitude towards the smoking restrictions. 28% had mixed attitudes. 7% were negative towards the restrictions. Approximately 30% said they had changed their opinion to the ban in a positive direction.  Communication issues: Availability of information  Heads of department: 98% reported that information prior to the introduction of the ban had been adequate and sufficient. Employee survey: 78% of employees 'considered information sufficient and well adjusted'.  Communication issues: Staffs' familiarity/understanding of policy Labour managers survey: All were familiar with existing smoking restrictions.  Attrition	Limitations identified by author(s)  The questionnaires were not subject to pre-testing in the retrospective target groups, which might have influenced the validity of the results.  Two parts of the study, heads of clinical departments and labour managers, were small in size.  Evidence gaps/future research recommendations  None reported  Source of funding  Government

Review 7: Append			T		
	Population selection criteria	strategies/interventio		Not applicable	
	Inclusion criteria not reported	ns			
	Exclusion criteria not reported	Implementation			
	% participation agreement	committee			
	Heads of clinics: 100%	Posters/signage			
	Employees: 85%	Moved			
	Labour managers: 82%	ashtrays/shelters			
	Potential sources of bias	Ashtrays moves outdoors.			
	(association)				
	+	Other (write in) Employees informed			
	Setting	about ban through			
	Karolinska Hopsital, Sweden. A	staff newspaper.			
	large University Hospital	Patient and visitor			
	dedicated to specialist medical	information leaflets in			
	care and clinical research. 1,000	Swedish, Finnish,			
	beds, 6,000 staff.	Spanish, Arabic and			
		English.			
		'Quit and win' contest for staff.			
		Sample size			
		Total sample			
		Heads of departments			
		n=41			
		Employees n=517 [84%			
		female]			
		Labour managers n=17			
		Baseline comparison			
		Not applicable			
		Study sufficiently			
		powered?			
		(association)			
		Not reported			
Authors	Country	Method of allocation	Primary outcomes	Attitudes to smokefree: Staff	Limitations identified by
Vardavas et al.	Greece	Investigator did not	Attitudinal outcomes	Approval or disapproval of smoke-free	author(s)
Year	Urban/rural setting	assign exposure	Approval or disapproval	hospitals: 66% (n=66) of total staff approved of smokefree hospitals, 70.9%	None identified by
2009	Not reported	Minimising of	of smoke-free hospitals;	(n=39) of all medical/research staff	author(s)
		confounders not	Change from a complete	in 35) of an incarcal/rescuren staff	Limitations identified by

#### Aim of study

An investigation in a typical large regional hospital in Greece of hospital personnel's perceptions and compliance towards hospital smoking regulations and their current smoking habits.

#### Study design

Cross-sectional study

#### **Quality score**

-

## External validity score

+

#### **Secondary Care setting**

Not Mental Health (Acute and/or Maternity)

#### **Source population**

Staff

Medical research staff/doctors and nursing staff

## Source population demographics

**Smoking status** 

Cites previous research in Greece that "the smoking prevalence among hospital staff is estimated at approximately 50%" (p.2)

None reported

#### Recruitment

Using the 2006 hospital personnel database, 10% of the permanently employed staff (weighted according to the doctor/nurse ratio) were randomly selected for interview. Participants were repeatedly contacted for interviews.

#### Population selection criteria

Inclusion criteria
Permanently employed medical
doctors and nurses at the
hospital

Exclusion criteria not reported % participation agreement 96%

## Potential sources of bias (association)

96% participation (minimal response bias)

reported

## Smokefree implementation stage

Smokefree in place Aug 02. Although it is noted that, "just as with the majority of relative legislations in Greece it is bluntly ignored by many" (p.1)

#### When assessed

After implementation – single time-point *No date* 

#### Where

Not Mental Health

### Smokefree coverage

Smokefree building(s)

## Supporting strategies/interventio

Not reported

#### Sample size

Total sample n=100 staff (n=55 medical research staff/doctors; n=45 nursing staff)

Sample characteristics: 33.0% males; mean age 39.2 SD 7.4 years; 45.0% smokers, 55.0% ex- and non-smokers; mean 8.0 SD 9.0 years of smoking; 8.9% 1-9 cigarettes/day, 68.9% 10-20 cigarettes/day,

to partial smoking ban

#### Follow-up periods

Not applicable

#### Method of analysis

All p-values from twosided tests with a significance level of <5%. Continuous variables presented as mean and SD, qualitative variables depicted as frequencies. Student's t-test and a chi-square test used to calculate the distribution of the study group with regard to parameters of occupation, gender, attitudes and level of smoking. Analysis by SPSS 15.0.

approved of smokefree hospitals, 60.0% (n=27) of all nursing staff approved of smokefree hospitals. 46.7% (n=21) of total staff smokers approved of smokefree hospitals, 52.6% (n=10) of all medical/research staff smokers approved of smokefree hospitals, 42.3% (n=11) of all nursing staff smokers approved of smokefree hospitals. 81.8% (n=45) of total staff non-smokers (non- and ex-smokers) approved of smokefree hospitals, 80.6% (n=29) of all medical/research staff non-smokers approved of smokefree hospitals, 84.2% (n=16) of all nursing staff non-smokers approved of smokefree hospitals.

Change from a complete to partial smoking ban: 93.3% of total staff smokers and 96.4% of total staff non-smokers (non- and ex-smokers) responded that they would prefer if the complete smoking ban should change into a partial (with designated smoking and non-smoking areas inside the hospital). No further statistical information is available.

#### Attrition

Not applicable

#### review team

Self report smoking, other measures not validated, few p values reported, no control group. Non fulltime staff excluded

## Future research recommendations

"Further research into the factors that modify both personnel smoking habits and the health professionals' beliefs on tobacco related issues is warranted."

#### Source of funding

Voluntary/Charity

post-implementation. All staff

radius of any entrance.

Supporting

	Setting A large regional university hospital which provides primary and secondary care to the population of Heraklion and tertiary care to the population of Crete and the nearby islands.	22.2% >20 cigarettes/day; mean 8 SD 11 cigarettes/day. Baseline comparison Not applicable Study sufficiently powered? (association) Not reported			
Authors	Country	Method of allocation	Primary outcomes	Attitudes to smokefree: Staff	Limitations identified by
Voci et al	Canada	Not applicable	Attitudinal outcomes	2005-2006 survey How strongly did you support the smoke-free policy before it	author(s) Several limitations of this
Year	Urban/rural setting	Smokefree	The survey assessed attitudes toward and	was implemented? n=430: 64.0%	study are acknowledged.
2010	Not reported	implementation stage	experiences with	definitely support; 18.6% support; 9.3%	Statistically significant
Aim of study	Secondary Care setting	Smokefree in place	implementation of the	neutral; 5.6% do not support; 2.6%	changes in staff attitudes
To examine changes	Mental Health	September 2005 When assessed	CAMH smoke-free	definitely do not support. How strongly	were not large and
over time in degree	Source population		policy.	do you support the smoke-free policy currently? n=430: 72.6% definitely	therefore may not be of clinical or practical
of staff support for the implementation	Staff	After implementation  – multiple time-points	Follow-up periods	support; 16.5% support; 4.4% neutral;	significance. Additionally,
of a smoke-free	Approximately 2532 staff worked	2-7 months after policy	Not applicable	2.3% do not support; 4.2% definitely do	changes in staff attitudes
policy in Canada's	at CAMH at the time	implementation	Method of analysis	not support	over time may have been
largest public mental	of the first survey, and 2770 staff worked at CAMH at the	(November 2005-April	Chi-square tests were		influenced by broader
health and addiction	time of the second.	2006)	computed to compare	2008 survey How strongly do you support the smoke-free policy currently? n=386:	environmental changes. These include enactment
teaching hospital	Source population	31-33 months after	proportions and independent t-tests	78.2% definitely support; 11.9% support;	of an Ontario-wide
and to assess the impact of the policy	demographics	policy implementation (April- June 2008)	were carried out to	5.4% neutral; 2.1% do not support; 2.3%	smoking ban in all
on patient	None reported	Where	compare means	definitely do not support	enclosed workplaces and
behaviour.	Recruitment	Mental Health	from the 2005–2006 and		public places (Smoke-Free
Study design	Staff were sent the first survey	Smokefree coverage	2008 surveys. A paired t- test was performed to	In adopting a smoke-free policy, CAMH is	Ontario Act, May 2006), which may have
Cross-sectional study	via e-mail or inter-office mail, to	_	compare retrospectively	following best practices for public health and health prevention (Rating scale:	contributed to a general
Two cross sectional	be completed in pen-and-paper	Smokefree building(s)	recalled level of	1=strongly disagree; 2=somewhat	shift in awareness of the
studies.	format. The survey was redesigned as an online survey	Smokefree doorways/entrances	support for the policy	disagree; 3=neutral; 4=somewhat agree;	health hazards of second-
Quality score	and an e-mail containing a link to	The policy prohibits	before it was	5=strongly agree.) 2005-2006 survey:	hand smoke and greater
++	the survey was sent to all staff	smoking within all	implemented with	mean 4.31 (SD 1.17), median 5.00 2008	acceptance of bans on
External validity	to increase response rate.	CAMH buildings and	current level of support (both reported in 2005–	survey: mean 4.53 (SD 0.94), median 5.00	indoor smoking. A broader shift in attitudes toward
score	Recruitment for the second	within a 9-meter	2006). While	Smoke-free facilities are cleaner 2005-	smoking bans may also
_	survey was initiated over 2 years	radius of any entrance.	1	and the free judinities are creative 2005	Silioning balls lifey also

preliminary data

screening revealed that

account for the decreased

frequency of staff who

2006 survey: mean 4.04 (SD 1.36), median

5.00 2008 survey: mean 4.56 (SD 0.88),

were invited to complete the survey, available in both online and paper-and-pen formats. Invitations to complete the survey were distributed via email and through newsletters and advertisements on the CAMH internal website, by way of the CAMH Public Affairs Department.

#### Population selection criteria

Inclusion criteria (write in)
Inclusion criteria for both surveys
were being a current
CAMH staff member and being
18 years of age or older. The
first survey (2005–2006) also
required that respondents had
been a staff member at CAMH
since the announcement of
the policy (August 11, 2005).

Exclusion criteria not applicable % participation agreement 2005/2006 survey: 19.0% 2008 survey: 18.1%

## Potential sources of bias (association)

-

#### Setting

Centre for Addiction and Mental Health (CAMH): 557 beds; provides care to over 20,000 patients annually through approximately 28 inpatient units and over 100 outpatient clinics. CAMH is governed by Ontario's provincial health care system and is a fully affiliated teaching hospital of the University of

## strategies/interventio

Pharmacotherapies/N RT

Staff training

#### Sample size

Total sample 2005-2006: n=430; Mean age 45.7 (SD 11.1); 79.2% female 2008: n=400; mean age 44.9 (SD 11.2); 77.3% female Further demographic information provided.

#### **Baseline comparison**

Not applicable

# Study sufficiently powered? (association)

Not applicable

Likert scale ratings were not normally distributed, evidence has shown that t-tests conducted with even modestly large samples (n=80) are robust to deviation from normality, and they were thus deemed appropriate for the current study. We report both medians and means for Likert scale outcome measures.

median 5.00

Moving the smoking off-site or outside is dirtier, uglier 2005-2006 survey: mean 2.64 (SD 1.44), median 3.00 2008 survey: mean 2.35 (SD 1.23), median 2.00

Staff who were current smokers were more likely to recall having not supported the policy before implementation and were more likely to be unsupportive at both time points post-implementation.

## Beliefs - people's rights: Smokers' right to smoke

Inpatient clients have a right to smoke (Rating scale: 1=strongly disagree; 2=somewhat disagree; 3=neutral; 4=somewhat agree; 5=strongly agree) 2005-2006 survey: mean 2.84 (SD 1.43), median 3.00 2008 survey: mean 2.99 (SD 1.39), median 3.00

## Beliefs - people's rights: Non-smokers' right to smokefree

Non-smoking clients have a right to be cared for in a 100% smoke-free facility (Rating scale: 1=strongly disagree; 2=somewhat disagree; 3=neutral; 4=somewhat agree; 5=strongly agree.) 2005-2006 survey: mean 4.71 (SD 0.77), median 5.00 2008 survey: mean 4.77 (SD 0.68) median 5.00

## Beliefs - people's rights: Other rights issues

Staff have the right to work in a 100% smoke-free facility (Rating scale: 1=strongly disagree; 2=somewhat disagree; 3=neutral; 4=somewhat agree; 5=strongly agree.) 2005-2006 survey: mean 4.76 (SD 0.69), median 5.00 2008

allow visitors to smoke in their homes. With the exception of emergency code data, data to assess attitudes and behaviour prior to policy implementation were collected retrospectively and therefore susceptible to recall error. In addition, staff reports of patient behaviour changes are subjective; however, they do reflect staff experience and attitudes and therefore speak to staff support for the policy. Despite being objective, code data may not have been sensitive enough to reveal certain changes in patient behaviour. For example, although code red data revealed no increased incidence in actual fires (as might occur with secretive smoking), it may not have captured the extent to which indoor smoking actually occurred. *Furthermore, objective* indicators or evidence of change in several other types of patient behaviour was not examined, such as *number of prescriptions* for NRT, use of PRN medication and number of elopements or discharges against medical advice.

**Review 7: Appendices** Toronto. survey: mean 4.79 (SD 0.62), median 5.00 Another limitation of the current study is that we Beliefs - effects of smokefree: did not seek the views of "Smokefree affects patients' mental other parties impacted by health" the policy, most notably Patients are more anxious (Rating scale: patients and individuals of 1=strongly disagree; 2=somewhat importance to them (e.g., disagree; 3=neutral; 4=somewhat agree; partners, relatives, 5=strongly agree.) 2005/2006 'relative to caregivers, friends), whose what I thought would be the case before views may have deviated the smoke-free policy': mean 3.13 (SD from those reported here 1.13), median 3.00 2005/2006: mean 3.05 for staff. Finally, survey (SD 1.20), median 3.00 2008: mean 2.99 response rates were less (SD 1.11), median 3.00 than 50%, a finding Beliefs - effects of smokefree: common among surveys "Smokefree affects patients' physical of health professionals. As health" such, survey findings may Patients are experiencing more not be formally withdrawal symptoms (Rating scale: representative of the 1=strongly disagree; 2=somewhat attitudes and beliefs of all disagree; 3=neutral; 4=somewhat agree; staff at CAMH. However, a 5=strongly agree.) 2005/2006 'relative to considerable strength of what I thought would be the case before the current study is that the smoke-free policy': mean 3.15 (SD we recruited a large 1.12), median 3.00 2005/2006 current sample of staff across a attitudes: mean 3.01 (SD 1.13), median wide variety of professions 3.00 2008: mean 3.33 (SD 1.09), median and patient care settings. 3.00 Furthermore, prior studies Beliefs - effects of smokefree: of this type and formal "Smokefree results in changed patient evaluations of smoke-free aggression/management issues" policies in similar large There is an increased number of physical psychiatric hospital assault/aggression (Rating scale: settings are rare. This lack 1=strongly disagree; 2=somewhat of empirical data serves to disagree; 3=neutral; 4=somewhat agree; perpetuate a perception 5=strongly agree.) 2005/2006 'relative to that such policy changes what I thought would be the case before would be unacceptable to the smoke-free policy': mean 2.91 (SD staff and clients, or 1.03), median 3.00 2005/2006 current: ultimately unsuccessful. mean 2.58 (SD 1.12), median 3.00 2008: What this study mean 2.69 (SD 0.98), median 3.00 demonstrates is that even

**Review 7: Appendices** large and complex mental There is an increased number of verbal assault/aggression 2005/2006 'relative to health facilities can what I thought would be the case before establish and persist with the smoke-free policy': mean 3.13 (SD a complete indoor ban on 1.05), median 3.00 2005/2006 current: smoking. mean 2.87 (SD 1.18), median 3.00 2008: Evidence gaps/future data not collected research recommendations There is an increased number of physical None reported restraints 2005/2006 'relative to what I Source of funding thought would be the case before the smoke-free policy': mean 2.83 (SD 1.01), Government median 3.00 2005/2006 current: mean 2.56 (SD 1.09), median 3.00 2008: mean 2.58 (SD 0.93), median 3.00 There is an increased number of seclusions 2005/2006 'relative to what I thought would be the case before the smoke-free policy': mean 2.84 (SD 0.95), median 3.00 2005/2006: mean 2.57 (SD 1.02), median 3.00 2008: mean 2.59 (SD 0.92), median 3.00 There is an increased number of elopements 2005/2006 'relative to what I thought would be the case before the smoke-free policy': mean 2.90 (SD 1.04), median 3.00 2005/2006: mean 2.65 (SD 1.07), median 3.00 2008: mean 2.76 (SD 0.97), median 3.00 Beliefs - effects of smokefree: "Smokefree results in changed medication issues" There is an increase in NRT as a result of smokefree policy (Rating scale: 1=strongly disagree; 2=somewhat disagree; 3=neutral; 4=somewhat agree; 5=strongly agree.) 2005/2006 'relative to what I thought would be the case before the

**Review 7: Appendices** smoke-free policy': mean 3.56 (SD 0.98), median 3.00 2005/2006 current attitude: mean 3.67 (SD 1.00), median 4.00 2008: mean 3.61 (SD 0.94), median 4.00 There is an increased use of PRN medications (excluding NRT) 2005/2006 'relative to what I thought would be the case before the smoke-free policy': mean 3.23 (SD 1.00), median 3.00 2005/2006: mean 3.05 (SD 0.99), median 3.00 2008: mean 3.10 (SD 0.86), median 3.00 Beliefs - effects of smokefree: Other views on smokefree effects Clients participate more in recreational activities when in a 100% smoke-free facility (Rating scale: 1=strongly disagree; 2=somewhat disagree; 3=neutral; *4=somewhat agree; 5=strongly agree.)* 2005-2006 survey: mean 3.18 (SD 1.10), median 3.00 2008 survey: mean 3.53 (SD 1.03), median 3.00 There is an increase in discharges against medical advice (Rating scale: 1=strongly disagree; 2=somewhat disagree; *3=neutral; 4=somewhat agree; 5=strongly* agree.) Planning & resource issues: Staff workload/resourcing Staff spend less time monitoring smokers when a facility is 100% smoke-free (1=strongly disagree; 2=somewhat disagree; 3=neutral; 4=somewhat agree; 5=strongly agree.) 2005-2006 survey: mean 2.82 (SD 1.31), median 3.00 2008 survey: mean 3.66 (SD 1.28), median 4.00 Staff will take fewer smoke breaks in a smoke-free facility

**Review 7: Appendices** 2005-2006 survey: mean 3.11 (SD 1.37), median 3.00 2008 survey: mean 3.46 (SD 1.35), median 3.50 Other factors: Safety issues There is an increase in calls to security (Rating scale: 1=strongly disagree; 2=somewhat disagree; 3=neutral; *4=somewhat agree; 5=strongly agree.)* 2005/2006 'relative to what I thought would be the case before the smoke-free policy': mean 2.94 (SD 1.05), median 3.00 2005/2006 current: mean 2.61 (SD 1.16), median 3.00 2008: mean 2.74 (SD 0.99), median 3.00 Other factors: Other There is an increase in incidences of secretive smoking (Rating scale: 1=strongly disagree; 2=somewhat disagree; 3=neutral; 4=somewhat agree; 5=strongly agree.) 2005/2006 'relative to what I thought would be the case before the smoke-free policy': mean 3.59 (SD 1.20), median 3.00 2005/2006 current: mean 3.66 (SD 1.22), median 4.00 2008: mean 3.50 (SD 1.07), median 3.00 There is an increase in discharges against medical advice 2005/2006 'relative to what I thought would be the case before the smoke-free policy': mean 2.80 (SD 1.04), median 3.00 2005/2006 current: mean 2.61 (SD 1.01), median 3.00 2008: mean 2.74 (SD 0.90), median 3.00 There is an increased loss of patient privileges 2005/2006 'relative to what I thought would be the case before the smoke-free policy': mean 2.88 (SD 1.07), median 3.00 2005/2006 current: mean 2.78 (SD 1.10), median 3.00 2008: mean

Review 7: Appendi	T		Γ	2.04 (50.4.04)	
				2.81 (SD 1.04), median 3.00	
				Attrition	
				Not applicable	
Authors	Country	Method of allocation	Primary outcomes	Attitudes to smokefree: Staff	Limitations identified by
Wheeler et al.	USA	Investigator did not	Attitudinal outcomes	Site 1:	author(s)
Year	Arkansas	assign exposure	Site 1 (staff only):	Support for the policy: Between April 2004	Study restricted to two
2007	Urban/rural setting	Minimising of	support for the policy;	(pre-implementation) and May 2005 (post-implementation), there was a	hospital campuses and not all outcomes were
Aim of study	Not reported	confounders not	the policy will make/makes the site	significant increase in staff support for the	measured on both
To measure the	Secondary Care setting	reported	healthier and safer; the	ban (83.3% to 89.8%, p<0.001). Results in	campuses. Efforts to enrol
impact of the new	Not Mental Health (Acute and/or	Smokefree implementation stage	policy will set/sets a	favour of smokefree.	other regional hospitals
smoke-free campus	Maternity)		good example for	Before the ban, 87.8% employees felt the	were limited by the
policies on	Source population	Smokefree in place Site 1: announced 29th	patients	policy would make hospital healthier and safer (87.8%), and following the ban, this	hesitancy of institutions to commit to smoke-free and
employees and patients at the two	Patients	Oct 03, implemented	Follow-up periods	attitude became significantly more	concerns about sharing
institutions on the	Staff	4th Jul 04; Site 2:	Follow-up period(s)	prevalent (92.3%; p=0.0001).	proprietary information
hospital campus.	Source population	announced Spring 04,	13 months (questionnaire, site 1	Before the ban, (87.2%) employees	about employment
Study design	demographics	implemented 6 months later (employees) and	only).	believed the policy would set a good example for patients (87.2%), and this	statistics.
Before-and-after	Smoking status	Spring 05 (12 months	Method of analysis	belief significantly intensified afterward	Limitations identified by review team
study (with different	Staff: convenience data collected for 2706/8484 (31.9%) current	later) (employees,	Descriptive statistical	(91.6%; p=0.001).	Limited reporting as many
sample after intervention)	employees (site 1) by the	visitors, patients)	methods of analyses		measures/parts to the
Cross-sectional study	occupational health office	When assessed	included proportions and their standard errors.	Site 2: Support for the policy was high (87.8%).	study; self-selection bias;
Site 2 questionnaire	showed a 16.4% rate of smoking	Before	Rao-Scott Chi-square	Employees felt the policy would make	no control group
(staff)	on 1st Jul 04 (3 days pre-	implementation –	tests for independence	hospital healthier and safer (89.4%).	
Quality score	implementation).	single time-point Site 1: Apr 04	(a design-adjusted	Employees believed the policy would set a	Evidence gaps
-	Recruitment Questionnaire site 1 (staff): staff	(questionnaire).Site 2:	version of the Pearson	good example for patients (85.1%).	"Reasons that hospitals have not volunteered to
External validity	roster from HR Dept. used to	2 months after	Chi-square test) were applied to compare the	Attrition	go smoke-free have not
score	randomly sample 1,400 from	employee only ban (= 4	equality in proportions	Not applicable	been carefully studied"
+	~9,000 employees without	months pre-full	before and after policy		Source of funding
	replacement	smokefree) (questionnaire).	implementation. Fisher's		Government
	Population selection criteria	After implementation	exact test was applied in		Voluntary/Charity
	Inclusion criteria	- single time-point	instances where Chi- square cell expectancy		,, ,
	Questionnaire site 1 (staff): university and hospital and	Site 1: May 05	assumptions were not		
	faculty staff	(questionnaire).	met.		
	Exclusion criteria not reported	Where			
	Questionnaire site 1 (staff)	Not Mental Health			

% participation agreement 60.1% (pre-implementation), 65.1% (post-implementation) for Questionnaire site 1

## Potential sources of bias (association)

+

Staff survey used HR roster to randomly sample 1,400 from ~9,000 employees without replacement, weighted by gender and age groups for representative estimates of employee population. 60.1% (pre-), 65.1% (post-) participation. No demographics for non-responders.

#### Setting

Two sites: 1) Arkansas's university hospital and academic medical center and 2) a smaller, private children's hospital that uses the university's faculty and residents for its medical staff.

# Smokefree coverage Smokefree building(s) Smokefree vehicles Smokefree grounds Other All property owned or leased. Supporting strategies/interventio ns

Written policy(ies)
Implementation
committee
Posters/signage

Staff meetings
Staff letters/payslip
notes

Patient appointment letters

Cessation support
Pharmacotherapies/N
RT

Site 1: free to employees for 6m (Apr-Sep 04), on sale on campus to nonemployees. Site 2: free to employees (openended), n sale on campus to nonemployees.

Other
Staff appointed (site 1:
wellness director, site
2: tobacco control
specialist with
cessation expertise);
Site 1: portable pagers

Review 7: Appendices	
	in emergency dept. for
	patrons/visitors who
	needed to leave
	campus to smoke;
	Scripts for staff to deal
	with patrons smoking;
	Staff violations dealt
	with by HR dept.;
	Written policy in new
	employees packs;
	Neighbouring
	businesses notified;
	Announcements in
	local media.
	Sample size
	Total sample
	Questionnaire site 1
	(staff): n=842 (pre-
	implementation),
	n=912 (post-
	implementation)
	Sample characteristics:
	occupation distribution
	changed significantly
	due to a change in
	nurse respondents
	from 19% (pre-) to 11%
	(post-) (p<0.0001) and
	education distribution
	changed significantly
	due to decreases in
	'high school or less'
	and 'college graduate'
	and an increases in
	'professional or post-
	college education'
	(p=0.015). Gender
	(p=0.8964), age and
	race distributions did
	not change

Review 7. Appendi	ces				
		significantly between measures.			
		Questionnaire site 2 (staff): n=183			
		Baseline comparison			
		Not applicable			
		Study sufficiently powered? (association)			
		Not reported			
Authors	Country	Method of allocation	Primary outcomes	Attitudes to smokefree: Staff	Limitations identified by
Wye et al	Australia	Not applicable	Attitudinal outcomes	Do you support the statement that	author(s)
Year	Urban/rural setting	Smokefree	Perceived benefits of a	smoking should be totally banned throughout the Area's mental health	The findings of the preser study need to be
2010	Not reported	implementation stage	total smoking ban Clinician perceived	services?: 7% strongly unsupportive; 14%	considered
Aim of study	Secondary Care setting	Smokefree impending	barriers to	unsupportive; 12% no view either way;	in the context of a numbe
This study aimed to	Mental Health	Due to be implemented 2 weeks	implementation of a	33% supportive; 34% strongly supportive	of its methodological
examine the views of	Source population	immediately following	total smoking ban	Do you agree with the statement that	characteristics. First, although
psychiatric inpatient	Staff	the survey period.	Support for a total	smoking should be totally banned on the	comparable to previous
hospital staff regarding the	n=300	When assessed	smoking ban	unit? (clinical staff only): 7% strongly	studies
perceived benefits of	Source population	Before	Follow-up periods	disagree; 19% disagree; 19% unsure; 22%	the response rates,
and barriers to	demographics	implementation –	Not applicable	agree; 32% strongly agree	particularly for clinical
implementation of a	Occupation	single time-point	Method of analysis All analyses were	Total smoking ban makes the place	staff, suggest that the results may not be
successful total smoking ban in	60% (approximately 180 staff) occupied clinical positions that is,	Where	undertaken using SPSS	look/smell better: 81% agree; 11	representative of all staf
mental health	performed a role that involved	Mental Health	Version 15. Descriptive	uncertain; 8% agree	The extent to which the
services. Secondly, to	patient care. The remainder	Smokefree coverage	statistics were used to	Beliefs - effects of smokefree:	observed results reflect
examine the level of	occupied non-clinical positions	Smokefree building(s)	report respondent	"Smokefree affects patients' mental	either an under or
support among	(for example, administrative and	Smokefree grounds	demographics, perceived benefits of, and barriers	health"	overestimate of the view of all staff is not known.
clinical and non- clinical staff for a	support staff).	Supporting	to a total smoking ban,	Total smoking ban will improve patient mental health: 29% agree; 37% uncertain;	Second, as the study was
total smoking ban.	Recruitment	strategies/interventio	and support for a total	34% disagree	conducted in a single
Thirdly, to examine	Recruitment method  All staff were invited by	ns	smoking ban.		health service, the finding
the association	management email and staff	Implementation committee	Response categories for	Total smoking ban will make patients	may not be generalizable
between the benefits	newsletter to complete a pen and		staff perceived benefits and barriers were	happier: 5% agree; 35% uncertain; 59%	to mental health services either elsewhere in the
and barriers perceived by	paper questionnaire during the	Posters/signage	reduced to three: 'agree,	disagree	state or more broadly.
clinicians and their	two week survey period.	Cessation support	uncertain, disagree'.	Beliefs - effects of smokefree: "Smokefree affects patients' physical	Limitations identified by
	Although completion of the	Removal	Response categories for	Sinokenee anects patients physical	

support for a total smoking ban in their unit.

#### Study design

Cross-sectional study Separate surveys for clinical and nonclinical staff

#### **Quality score**

++

## External validity score

++

questionnaire was voluntary, staff were encouraged to complete the questionnaire by management, and several prompts through emails and newsletters were provided.

#### Population selection criteria

Inclusion criteria (write in)
All staff, clinical and non-clinical.
Exclusion criteria not reported
% participation agreement
61%: clinical staff 41%; nonclinical staff 92%.

## Potential sources of bias (association)

Н

#### **Setting**

A large psychiatric inpatient hospital in the state of New South Wales. The facility had approximately 2000 patient discharges per annum, consisting of 80 beds in six units: a psychiatric emergency centre, an intensive care unit, two general acute units, a dual diagnoses (concurrent mental health and substance use) unit, and an aged care unit.

ashtrays/shelters

Staff training
Other (write in)
Allocation of resources
to the implementation
of the policy;
communication to
staff and the
community regarding
the introduction of the
policy; creation of a
mental health
implementation
project officer position
for twelve months;

#### Sample size

Total sample
n=183: clinical staff 73;
non-clinical staff 110
66% female
44% under 35 years;
21% 36-45 years; 35%
45+ years
21% current smokers;
26% former smokers;
52% never smokers

#### **Baseline comparison**

Not applicable

# Study sufficiently powered? (association)

Not applicable

ban in mental health services generally were reduced to two: 'stronalv unsupportive/unsupporti ve/ no view either way'; and 'supportive/strongly supportive'. Response categories relating to clinician support for a ban in their unit were reduced to two: 'strongly disagree/disagree/unsur e'; and 'agree/strongly agree'. Possible differences between clinical and non-clinical staff in their perceptions of the benefits of a total smoking ban, and in their support for such a ban in mental health services generally were assessed by chi square analyses. Chi square analysis was initially undertaken to determine the univariate associations between staff demographic characteristics and clinical staff perceptions of the benefits and barriers of a total smoking ban, and their support for such a ban. Multiple statistical testing was accounted

for by setting the

clinician and non-

clinician support for a

#### health"

Total smoking ban will improve patient physical health: 65% agree; 23% uncertain; 12% disagree

# Beliefs - effects of smokefree: "Smokefree results in changed patient aggression/management issues"

Total smoking ban will decrease client aggression: 8% agree; 31% uncertain; 60% disagree

Clinician perceived barriers to a successful total smoking ban: Fear of patient aggression: 89% agree; 4% uncertain; 7% disagree

# Beliefs - effects of smokefree: "Smokefree results in changed medication issues"

Total smoking ban will reduce medication use (clinical staff only): 17% agree; 28% uncertain; 56% disagree

## Beliefs - effects of smokefree: "Smokefree affects staff"

Total smoking ban helps staff stop smoking: 66% agree; 23% uncertain; 11% disagree

## Beliefs - effects of smokefree: Other views on smokefree effects

Total smoking ban will improve working conditions: 64% agree; 20% uncertain; 15% disagree

Total smoking ban will improve patient quality of life: 40% agree; 38% uncertain; 21% disagree

Total smoking ban will help patients stop

#### review team

# Evidence gaps/future research recommendations

Future research recommendations Although this was a study of staff views, further research is required to ascertain patient views towards total smoking bans.

#### Source of funding

Government

**Review 7: Appendices** significance level to p < smoking: 38% agree; 29% uncertain; 33% 0.01. Perceived benefits disagree and barriers that had the strongest Total smoking ban will increase the relationship with quality of care: 31% agree; 48% uncertain; support for a total 21% disagree smoking ban were Total smoking ban will increase rapport entered into a backward between patients (clinical staff only): 11% stepwise logistic regression model. The agree; 37% uncertain; 51% disagree number of variables initially entered into the Planning & resource issues: Staff model was limited by workload/resourcing the size of the sample. Total smoking ban will create less work: The final model 12% agree; 37% uncertain; 51% disagree contained all variables with p < 0.05. Clinician perceived barriers to a successful total smoking ban: staff are too busy with patient mental health: 61% agree; 15% uncertain; 24% disagree Clinician perceived barriers to a successful total smoking ban: Lack of staff time: 57% agree; 21% uncertain; 22% disagree Clinician perceived barriers to a successful total smoking ban: Lack of resources: 35% agree; 42% uncertain; 23% disagree Planning & resource issues: Staff training Clinician perceived barriers to a successful total smoking ban: patients will continue to smoke: Lack of staff knowledge: 52% agree; 16% uncertain; 32% disagree Clinician perceived barriers to a successful total smoking ban: Lack of staff skills: 43% agree; 14% uncertain; 43% disagree Clinician perceived barriers to a successful total smoking ban: Insufficient staff

Review 7: Appendices	
	training provided: 40% agree; 29% uncertain; 31% disagree
	Planning & resource issues: Planning/Timing-specific issues Clinician perceived barriers to a successful total smoking ban: processes aren't developed: 44% agree; 37% uncertain; 19% disagree
	Clinician perceived barriers to a successful total smoking ban: support systems aren't in place: 44% agree; 36% uncertain; 19% disagree
	Planning & resource issues: Structural issues  Clinician perceived barriers to a successful total smoking ban: Lack of sustainability:  32% agree; 32% uncertain; 36% disagree
	Clinician perceived barriers to a successful total smoking ban: Lack of management support: 29% agree; 25% uncertain; 46% disagree
	Planning & resource issues: Compliance/Enforcement issues Clinician perceived barriers to a successful total smoking ban: patients will continue to smoke: Lack of staff cohesion/consistency: 59% agree; 24% uncertain; 17% disagree
	Clinician perceived barriers to a successful total smoking ban: patients will continue to smoke: Lack of staff confidence: 53% agree; 21% uncertain; 26% disagree
	Clinician perceived barriers to a successful total smoking ban: Staff resistance to change: 58% agree; 22% uncertain; 20%

Review 7: Appendices	
	disagree
	Clinician perceived barriers to a successful total smoking ban: Lack of staff interest: 36% agree; 26% uncertain; 38% disagree
	Clinician perceived barriers to a successful total smoking ban: Lack of staff commitment: 26% agree; 38% uncertain; 36% disagree
	Communication issues: Availability of information Clinician perceived barriers to a successful total smoking ban: lack of information about policy/procedures: 49% agree; 21% uncertain; 30% disagree
	Other factors: Safety issues Total smoking ban will make the unit safer: 26% agree; 36% uncertain; 37% disagree
	Other factors: Other Clinician perceived barriers to a successful total smoking ban: patients will continue to smoke: 72% agree; 14% uncertain; 14% disagree
	Clinician perceived barriers to a successful total smoking ban: staff will continue to smoke: 51% agree; 24% uncertain; 25% disagree
	Attrition
	Not applicable