National Institute for Health and Care Excellence

Guideline version (Draft for Consultation)

Gout: Diagnosis and Management

[I] Evidence reviews for diet and lifestyle modifications for managing gout

NICE guideline <number>

Evidence reviews underpinning recommendations 1.4.1 and 1.4.2 and research recommendations in the NICE guideline December 2021

Draft for Consultation

Developed by the National Guideline Centre, hosted by the Royal College of Physicians



Disclaimer

The recommendations in this guideline represent the view of NICE, arrived at after careful consideration of the evidence available. When exercising their judgement, professionals are expected to take this guideline fully into account, alongside the individual needs, preferences and values of their patients or service users. The recommendations in this guideline are not mandatory and the guideline does not override the responsibility of healthcare professionals to make decisions appropriate to the circumstances of the individual patient, in consultation with the patient and/or their carer or guardian.

Local commissioners and/or providers have a responsibility to enable the guideline to be applied when individual health professionals and their patients or service users wish to use it. They should do so in the context of local and national priorities for funding and developing services, and in light of their duties to have due regard to the need to eliminate unlawful discrimination, to advance equality of opportunity and to reduce health inequalities. Nothing in this guideline should be interpreted in a way that would be inconsistent with compliance with those duties.

NICE guidelines cover health and care in England. Decisions on how they apply in other UK countries are made by ministers in the <u>Welsh Government</u>, <u>Scottish Government</u>, and <u>Northern Ireland Executive</u>. All NICE guidance is subject to regular review and may be updated or withdrawn.

Copyright

© NICE 2021. All rights reserved. Subject to Notice of rights.

ISBN:

Contents

1 The clinical a	nd cost effectiveness of diet and lifestyle modifications for gout	6
	question: What is the clinical and cost effectiveness of diet and lifestyle	
	cations for gout?	
	ntroduction	
	Summary of the protocol	
	Methods and process	
	Effectiveness evidence	
	Summary of studies included in the effectiveness evidence	
	Summary of the effectiveness evidence	
	Economic evidence	
	Economic model	
	Jnit costs	
1.1.10	Evidence statements	22
	The committee's discussion and interpretation of the evidence	
	Recommendations supported by this evidence review	
1.1.13	References	26
Appendix A	- Review protocols	29
Appendix B	G	
	rch literature search strategy	
B.2 Health Eco	nomics literature search strategy	43
Appendix C	- Effectiveness evidence study selection	48
Appendix D	- Effectiveness evidence	49
Appendix E	- Forest plots	80
E.1 Enriched sl	kim milk powder (SMP) (GMP/G600) versus control (SMP/lactose)	80
E.2 Dietitian dir	rected groceries versus self-directed groceries	82
E.3 Cherry extr	act versus individualised diet modification	83
E.4 Cherry juice	e concentrate versus pomegranate juice concentrate	87
E.5 Comprehen	sive dietary advice versus basic dietary advice	88
E.6 Vitamin C v	ersus allopurinol (in people not taking allopurinol at baseline)	89
	and vitamin C versus increased dose of allopurinol (in people purinol at baseline)	89
•	extract versus placebo (in people taking and not taking allopurinol at ne)	90
Appendix F	- GRADE	92
Appendix G	- Economic evidence study selection	99
Appendix H	- Economic evidence tables	. 101
Annendix I	- Health economic model	102

DRAFT FOR CONSULTATION

Appendix J	- Excluded studies	. 103
Clinica	al studies	. 103
Health	Fconomic studies	. 104

1 The clinical and cost effectiveness of diet2 and lifestyle modifications for gout

3 1.1 Review question: What is the clinical and cost

4 effectiveness of diet and lifestyle modifications for gout?

5 1.1.1 Introduction

- 6 Gout has been associated with diet and lifestyle for centuries. How diet and lifestyle may
- 7 influence gout is of interest to people living with gout, and people often self-initiate dietary 8 change to help manage their gout. Current practice regarding diet and lifestyle modification
- 9 for people living with gout varies widely. There is no standardised approach for diet and lifestyle
- 10 modification advice in gout. Currently if people with gout are given advice regarding diet and
- 11 lifestyle modification it may include advice to avoid excessive consumption of alcohol, high
- 11 mestyle modification it may include advice to avoid excessive consumption of alcohol, high
- 12 purine foods and sugar-sweetened soft drinks and also to support weight loss if overweight or 13 obese. Advice may also be given to encourage a well-balanced diet with low fat dairy products,
- 14 cherries, and adequate fluid intake. However, people with gout report that the advice received
- 15 from health care professionals is often limited and information about diet can be conflicting and
- 16 confusing.
- 17 Practice regarding the diet and lifestyle modification in gout varies greatly and there is also
- 18 uncertainty regarding effectiveness of diet and lifestyle modification in the management of
- 19 gout. This review was carried out to assess the clinical and cost effectiveness of diet and
- 20 lifestyle modifications for gout.


21 1.1.2 Summary of the protocol

22 For full details see the review protocol in Appendix A.

23 Table 1: PICO characteristics of review question

Population	Inclusion: Adults (18 years and older) with gout
	Strata: None
	Exclusion: People with calcium pyrophosphate crystal deposition, including pseudogout
Intervention(s)	Example of diet modifications and lifestyle modifications:
	 Lifestyle modifications (weight loss, smoking cessation, exercise) Dietary modification: Elimination or reduced intake of; fructose-sweetened drinks, ethanol (particularly beer and spirits), purine-rich foods (particularly meat and seafood) reduced energy intake (e.g. weight reduction interventions) e.g. energy/calorie deficit, very low-calorie diet (VLCD)/very low energy diet (VLED), meal replacements, low carbohydrate diet, intermittent fasting. Increased intake of; coffee, dairy or vitamin C omega-3, Polyunsaturated Fatty Acids, rich fish, cherries, tomatoes, water. Change in dietary patterns e.g. DASH, Mediterranean diets, dietary pattern based on gout management guidelines
	 Dietary supplementation e.g. enriched skimmed milk powder, cherry extract/concentrate, Omega-3 Polyunsaturated Fatty Acids, vitamin C

Combination of diet and lifestyle modifications Comparison(s) Urate-lowering medications (uricases, uricosuric agents, xanthine oxidase inhibitors); or Other non-pharmacological interventions including lifestyle interventions or alternative diet (e.g. individualised diet based on gout management guidelines) used in treating gout. Combination of interventions (e.g. diet and pharmacological) Placebo (e.g. with some dietary supplement studies) Usual care/information leaflet Interventions compared to each other **Outcomes** All outcomes are considered equally important for decision making and therefore have all been rated as critical: health-related quality of life (e.g. as described by SF-36, Gout Assessment Questionnaire (GAQ) and the Gout Impact Scale (GIS) or other validated gout-specific HRQoL measures (we would prioritise the health-related quality of life measures listed, but if they are not reported we would look at other validated gout-specific HRQoL measures). pain (measured on a visual analogue scale (VAS) or numerical rating scale such as the five-point Likert scale, or reported as pain relief of 50% or greater) joint swelling/joint inflammation joint tenderness frequency of flares patient global assessment of treatment success (response to treatment) (e.g. Likert scales, visual analogue scales (VAS), numerical ratings scales (NRS)) adverse events and complications of gout: radiographic joint damage renal stones tophi (total adverse events will be reported if the specific adverse events are not reported) serum urate levels admissions (hospital and A&E/urgent care) **GP** visits Timepoints: short-term (less than three months), medium-term (three to 12 months) and long-term (more than 12 months) duration Study design **RCT** Systematic reviews of RCTs If insufficient RCT evidence is available (no or little evidence for lifestyle modifications and dietary modifications interventions/comparisons), a search for non-randomised studies (prospective and retrospective cohort studies will be considered if they adjust for key confounders: Age



1 1.1.3 Methods and process

- 2 This evidence review was developed using the methods and process described in
- 3 <u>Developing NICE guidelines: the manual</u>. Methods specific to this review question are
- 4 described in the review protocol in Appendix A and the methods document.
- 5 Declarations of interest were recorded according to <u>NICE's conflicts of interest policy</u>.

1 1.1.4 Effectiveness evidence

2 1.1.4.1 Included studies

- 3 Seven randomised controlled trials included in this review^{10, 14, 17, 32-34, 36}
- 4 One Cochrane review (Andres 2014)² and its analysis of two RCTs (Dalbeth 2012¹⁰ and
- 5 Stamp 2013³⁶) was included in this review. Five RCTs (Holland 2015, ¹⁴ Juraschek 2021, ¹⁷
- 6 Schlesinger 2012,³¹ Singh 2019,³³ and Stamp 2020³⁵ were added to this. One study¹⁰
- 7 evaluated skimmed milk powder (SMP) enriched with glycomacropeptide (GMP) and milk fat
- 8 extract (G600) versus control (SMP/lactose powder). One cross-over study¹⁷ included DASH
- 9 (the dietary approaches to stop hypertension) dietitian-directed groceries compared to self-
- 10 directed groceries. Another study¹⁴ looked at comprehensive dietary advice in addition to the
- 11 advice on other interventions which the control group received. Cherry extract was evaluated
- 12 in three studies. 31, 33, 35 These were analysed separately as they had different comparators
- 13 (placebo, individualised diet modification and pomegranate juice). One study³⁶ evaluated
- 14 vitamin C in comparison to allopurinol (in allopurinol naïve patients), and vitamin C compared
- 15 to an increased dose of allopurinol, in patients who were already using allopurinol at
- 16 baseline.

17 1.1.4.2 Excluded studies

- 18 RCTs were the preferred study design, however cohort studies were also included in the
- 19 search. All cohort studies found looked at the risk of gout from diet, rather than the effect of
- 20 dietary modifications on the person who has gout and were therefore excluded.
- 21 See the excluded studies list in Appendix J.

1 1.1.5 Summary of studies included in the effectiveness evidence

2 Table 2: Summary of studies included in the evidence review

Study	Intervention and comparison	Population	Outcomes	Comments
albeth 201210	Intervention (n=40) Skim milk powder (SMP) enriched with glycomacropeptide (GMP) and milk fat extract (G600) (1.5 g GMP protein (10% total protein) and 0.525 g G600 (3.5% of total protein weight)) Intervention (n=80) Lactose powder/ Skim milk powder Lactose intervention was a cream-coloured powder administered daily as a 250 ml vanilla flavoured shake mixed in water by the patient using a wand blender. The lactose content of the lactose powder control was chosen to parallel the amount found in the SMP study products. Skim milk powder (SMP). The amount of SMP used in the SMP formulations was adjusted to give a total protein content of 15 g	n=120 All patients were aged ≥18 years old, had a diagnosis of gout (according to the American College of Rheumatology diagnostic classification) and were experiencing frequent gout flares at the time of study enrolment (at least two flares in the preceding 4 months). Age – mean years (SD): Lactose group: 56(17), SMP group: 56(12), SMP/GMP/G600 group: 56(13) Gender (M:F) – 108:12 Ethnicity: Caucasian: Lactose group -70%, SMP group - 70% SMP/GMP/G600 group - 55% Other ethnicities not reported	HAQ-II – physical function at 3 months Pain during gout flares at 3 months Total adverse events (number of patients with at least 1 adverse event) at 3 months Serum uric acid, change score at 3 months	This study was included in the Cochrane review Andres 2014:

Study	Intervention and comparison	Population	Outcomes	Comments
Holland 201514	Intervention (n=15) Comprehensive dietary advice. In addition to the advice given to control group, the intervention group received dietary advice in line with British Society for Rheumatology guidelines for the management of gout. The advice recommended the reduction of red meat intake, avoidance of offal, shellfish and yeast extract; and the inclusion of low fat dairy products, vegetables and cherries and the potential benefit of coffee and vitamin C. Comparison (n=14) The control group received advice regarding the importance of compliance with drug therapy, the benefit of weight loss and exercise (achieve ideal body weight) and the benefit of reduced alcohol intake. they were also advised on target urate concentration	n=29 Males and females aged >18 years with history of gout as per American College of Rheumatology criteria, who were on stable dose of urate lowering therapy at target (serum urate <0.36 mmol/L), were included in the study Age – mean years (range): Intervention group 64(44-80), Control group 61(38-77) Gender (M:F) – 27:2 Ethnicity: Not reported Australia	Flares at 6 months Serum urate level at 6 months	
Juraschek 202117	Intervention 1 (n=22) Period 1: Dietitian directed groceries based on the DASH diet for four weeks. Period 2: self-directed grocery shopping (continue their typical dietary habits) for another four weeks	n=43 Eligible participants were community-dwelling adults, aged 18 years, with a self-reported diagnosis of gout and a SU concentration ≥7 mg/dL. Patients were not taking urate lowering therapy	Serum urate level at 1	This was a crossover study with no washout period. Only the data from period 1 was used. Adverse events were reported as an odds ratio and could not be used in this review.

Study	Intervention and comparison	Population	Outcomes	Comments
	Comparison 2 (n=21) Period 1: Self-directed grocery shopping for four weeks (as above) Period 2: then patients crossed over to dietitian directed (DASH) groceries for four weeks (as above)	Age – mean years (SD): 59(12.1) Gender (M:F) -35:8 Ethnicity (%): Black – 49% Other ethnicities - not reported USA		
Schlesinger 201232	Intervention (n=9) Cherry juice concentrate tablespoon twice daily for four months Comparison (n=5) Pomegranate concentrate juice tablespoon twice daily for four months	n=14 Eighteen patients with MSU crystal- proven gout were entered into this study Age – mean years (SE): 56.43 (4.1) Gender (M:F) – not reported Ethnicity: Caucasian - 11 (78.57%), Asian - 1 (7.14%), Hispanic - 1 (7.14%), African American 1 (7.14%), USA	Flares (number of flares and number of people with at least 1 gout flare) at 4 months Serum urate level at 4 months	

Study	Intervention and comparison	Population	Outcomes	Comments
Singh 2019 33 (Singh 2020)34	Intervention (n=41) Cherry extract 3,600 mg daily (3 capsules of 1200 mg each daily, each equivalent to 32 oz of cherry juice or a pound of cherries. Patients were sent the 3-month supply of cherry capsules, to each study participant at 3, 6, and 9 months, supplemented with study coordinator calls to encourage cherry extract adherence. Comparison (n=43) Diet modification. Patients were sent individualized diet recommendation (based on baseline FFQ data) to each study participant at 3, 6, and 9 months, supplemented with dietitian calls to discuss specific recommendations.	n=84 US adults aged 18 years or older with a valid US mailing address and e-mail address and patient self-reported physician diagnosis of gout. Age – mean years (SD): Cherry extract group: 58.2(15.5), Diet modification group: 53.6(11.9) Gender (M:F) – 61:23 Ethnicity: Cherry extract group - White 30(73%), Black or African American - 9(22%), Asian/other/mixed - 2 (5%). Diet modification group. White 27(63%), Black or African American 12(28%), Asian/other/mixed 4 (9%). USA	Frequency of gout flares (proportion with any gout flare) HAQ-DI at 9 months Any adverse event (not including gastrointestinal adverse events) at 9 months Specific gastrointestinal adverse events at 9 months Average pain score at 9 months Serum urate level at 9 months Number achieving sUA <6mg/dL at 9 months Number achieving sUA <5mg/dL at 9 months	
Stamp 201336	Patients not taking allopurinol at baseline: Intervention (n=10) Supplemental vitamin C 500 mg per day	n=40 Patients with gout, whose diagnosis was defined according to the American College of Rheumatology preliminary	Serum urate level, change score at 2 months	This study was included in the Cochrane review Andres 20142 Randomisation of patients was stratified according to allopurinol use at baseline

Study	Intervention and comparison	Population	Outcomes	Comments
	Comparison (n=10) Allopurinol up to 100mg per day. Allopurinol was started at 50mg or 100mg. Patients already taking allopurinol at baseline: Intervention (n=10) Supplemental vitamin C at a dosage of 500 mg/day Comparison (n=10) Allopurinol increased dose. Allopurinol was increased by 50 mg or 100mg increments, at the discretion of the physician, depending on each patient's renal function and comorbidities. The dose of allopurinol was further increased at 4 weeks if the patient had not achieved the target SU level of <0.36 mmols/liter (6 mg/dl)	criteria (10), and with an SU level >0.36 mmols/L (6 mg/dl) were recruited comprising 20 who were already receiving allopurinol and 20 who had not received any urate lowering therapy. Age – mean years (range): Vitamin C group 61.2 (39-86) Allopurinol group 55 (27-78) Gender (M:F) – 36:4 Ethnicity: New Zealand - European 25(62.5%) Other – 15 (37.5%) New Zealand		
Stamp, 202035	Intervention (n=40) 7.5/ 15/ 22.5/ 30 ml of tart cherry juice concentrate twice daily in 250ml water for 28 days. Participants were provided with Cherry Concentrate 946ml bottles, which contain juice from about 3000 Montmorency cherries (1 ml about 3 cherries) and about	n=50 Patients with gout, whose diagnosis was defined according to the American College of Rheumatology preliminary criteria and with an SU level >0.36 mmols/L (6 mg/dl) were recruited	Serum urate level at 28 days Number of gout flares Number of patients with adverse events Number of hospital admissions	The 4 intervention groups (different doses of cherry juice concentrate) were combined for the analyses. 50% of patients in each of the 5 randomised groups were taking allopurinol.

Study	Intervention and comparison	Population	Outcomes	Comments
Study	Intervention and comparison 15g sugar per 30 mls). Duration 28 days. Comparison (n=10. Placebo (2 drops of cherry juice concentrate in water).	comprising 25 who were already receiving allopurinol and 20 who had not received any urate lowering therapy. Age Mean (SD): Placebo group: 56.9 (12.9) 7.5ml group: 63.3 (13.0), 15ml group: 61.0 (9), 22.5ml group: 56.2 (11.4), 30ml group: 60.4 (11.6). Gender (M:F) — Placebo group: 9M/1F 7.5ml group: 9M/1F, 15ml group: 9M/2F, 30ml group: 10M/0F. Ethnicity: Placebo group: NZ European 4, Maori/ Pacific 6 7.5ml group: NZ European 9, Maori/ Pacific 1 15ml group: NZ European 7, Maori/ Pacific 3 22.5ml group: NZ European	Outcomes	Comments
		New Zealand		

1 See Appendix D for full evidence tables.

1 1.1.6 Summary of the effectiveness evidence

2 Table 3: Clinical evidence summary: enriched skimmed milk powder (SMP) GMP/G600) versus control (SMP/lactose) - Cochrane review data

			, ,	Anticipated a	bsolute effects
Outcomes	No of Participants (studies) Follow up	Quality of the evidence (GRADE)	Relative effect (95% CI)	Risk with Control (SMP/lactos e)	Risk difference with SMP (GMP/G600) versus SMP/lactose (95% CI)
HAQ-II, Physical function	104 (1 study) 3 months	HIGH	-	mean 0.11	MD 0.03 lower (0.14 lower to 0.08 higher)
Pain during gout flares – change score (0-10 Likert Scale)	104 (1 RCT) 3 months	MODERATE ^a	-	mean 0.94	MD 1.03 lower (1.89 lower to 0.17 lower)
Number of gout flares per month, after 3 months	120 (1 RCT) 3 months	MODERATE ^a	-	mean 0.6997	MD 0.21 lower (0.76 lower to 0.34 higher)
Total adverse events (number of patients with at least 1 adverse event)	120 (1 RCT) 3 months	LOW ^a	-	350 per 1,000	18 fewer per 1,000 (136 fewer to 172 more)
Serum uric acid reduction	120 (1 RCT) 3 months	MODERATE ^a	-	mean 0.0101 mmo/L	MD 0.01 lower (0.04 lower to 0.01 higher)

^a Downgraded by 1 increment if the confidence interval crossed one MID or by 2 increments if the confidence interval crossed both MIDs. Established MIDs for HAQ-II – 0.22; GRADE default MIDs used for all other outcomes. For dichotomous outcomes MIDs were taken to be RRs of 0.8 and 1.25. For continuous outcomes 0.5 x baseline SD for continuous outcomes. The MID for pain during gout flares was calculated as 0.825;

2

3

5

9

10

11

1 Table 4: Clinical evidence summary: dietitian directed groceries versus self-directed groceries

				Anticipated a	bsolute effects
Outcomes	No of Participants (studies) Follow up	Quality of the evidence (GRADE)	Relative effect (95% CI)	Risk with Control (self- directed groceries)	Risk difference with dietician-directed DASH groceries (95% CI)
Serum urate level, change from baseline	43 (1 RCT) 1 month	LOWa,b	-	mean was 0 mg/dL	MD 0.55 lower (1.2 lower to 0.1 higher) No clinical difference

a Downgraded by 1 increment if the majority of the evidence was at high risk of bias, and downgraded by 2 increments if the majority of the evidence was at very high risk of bias

b Downgraded by 1 increment if the confidence interval crossed one MID or by 2 increments if the confidence interval crossed both MIDs. Established MIDs for HAQ-DI – 0.22; GRADE default MIDs used for all other outcomes. For dichotomous outcomes MIDs were taken to be RRs of 0.8 and 1.25. For continuous outcomes 0.5 x baseline SD for continuous outcomes. The MID calculated for serum urate level was 0.38.

1 Table 5: Clinical evidence summary: cherry extract versus individualised diet modification

				Anticipated al	osolute effects
Outcomes	No of Participants (studies) Follow up	Quality of the evidence (GRADE)	Relative effect (95% CI)	Risk with Control (individualis ed diet)	Risk difference with cherry extract versus individualised diet modification (95% CI)
HAQ-DI (scale 0-3) at 9 months	84 (1 RCT)	VERY LOWa,b	-	mean 0.23	MD 0.05 higher (0.15 lower to 0.25 higher)
Average pain score (0-10) in the last 24 hours	58 (1 RCT)	VERY LOWa,b	-	mean 0.85	MD 0.01 lower (0.83 lower to 0.81 higher)
Proportion with any gout flare at 9 months	84 (1 RCT)	VERY LOWa,b	RR 0.86 (0.61 to 1.22)	651 per 1,000	91 fewer per 1,000 (254 fewer to 143 more)
Any adverse event at 9 months	58 (1 RCT)	VERY LOWa,b	Peto OR 6.13 (0.12 to 315.32)	0 per 1,000	30 more per 1,000 (60 fewer to 120 fewer)
Specific gastrointestinal adverse events at 9 months	58 (1 RCT)	VERY LOWa,b	RR 1.04 (0.45 to 2.42)	269 per 1,000	11 more per 1,000 (148 fewer to 382 more)
Serum urate level at 9 months	84 (1 RCT)	MODERATEa	-	mean 7mg/dL	MD 0.16 higher (0.61 lower to 0.93 higher)
Number of patients achieving sUA <6mg/dL at 9 months	65 (1 RCT)	VERY LOWa,b	RR 0.80 (0.33 to 1.94)	258 per 1,000	52 fewer per 1,000 (173 fewer to 243 more)
Number of patients achieving sUA <5mg/dL at 9 months	65 (1 RCT)	VERY LOWa,b	RR 0.36 (0.08 to 1.75)	161 per 1,000	103 fewer per 1,000 (148 fewer to 121 more)

a Downgraded by 1 increment if the majority of the evidence was at high risk of bias, and downgraded by 2 increments if the majority of the evidence was at very high risk of bias

b Downgraded by 1 increment if the confidence interval crossed one MID or by 2 increments if the confidence interval crossed both MIDs. Established MIDs

				Anticipated absolute effects	
	No of Participants		Relative	Risk with Control	
Outcomes	(studies) Follow up	Quality of the evidence (GRADE)	effect (95% CI)	(individualis ed diet)	Risk difference with cherry extract versus individualised diet modification (95% CI)

for HAQ-DI-0.22; GRADE default MIDs used for all other outcomes. For dichotomous outcomes MIDs were taken to be RRs of 0.8 and 1.25. For continuous outcomes 0.5 x baseline SD for continuous outcomes. The calculated MID for pain was 1.5; and for serum urate level was 0.99.

2 Table 6: Clinical evidence summary: cherry extract versus placebo (in a mixed population taking and not taking allopurinol at 3 baseline)

	No of			Anticipated a	bsolute effects
Outcomes	Participants (studies) Follow up	Quality of the evidence (GRADE)	Relative effect (95% CI)	Risk with Control (placebo)	Risk difference with cherry extract versus placebo (95% CI)
Serum urate follow up: 28 days	50 (1 RCT)	LOWa	-	The mean serum urate was 0.47	MD 0.04 lower (0.12 lower to 0.04 higher)
Number of gout flares follow up: 28 days	50 (1 RCT)	VERY LOWa,b	-	The mean number of gout flares was 0.4	MD 0.1 higher (0.25 lower to 0.45 higher)
Adverse events follow up: 28 days	50 (1 RCT)	VERY LOWa,b	RR 0.75 (0.41 to 1.38)	600 per 1,000	150 fewer per 1,000 (354 fewer to 228 more)
Hospital admissions assessed with: serious adverse events follow up: 28 days	50 (1 RCT)	VERY LOWa,b	Peto OR 3.58 (0.11 to 118.71)	0 per 1,000	50 fewer (90 fewer to 190 more)

a Downgraded by 1 increment if the majority of the evidence was at high risk of bias, and downgraded by 2 increments if the majority of the evidence was at very high risk of bias

b Downgraded by 1 increment if the confidence interval crossed one MID or by 2 increments if the confidence interval crossed both MIDs. GRADE defaults MIDs used; for dichotomous outcomes MIDs were taken to be RRs of 0.8 and 1.25. For continuous outcomes 0.5 x baseline SD for continuous outcomes. The calculated MID for serum urate level was 0.4; and for gout flares was 0.25.

1 Table 7: Clinical evidence summary: cherry juice concentrate versus pomegranate juice concentrate

				Anticipated absolute effects	
Outcomes	No of Participants (studies) Follow up	Quality of the evidence (GRADE)	Relative effect (95% CI)	Risk with Control (pomegrana te juice)	Risk difference with cherry juice concentrate versus pomegranate juice (95% CI)
Flares (number of people with at least 1 flare) at 4 months	14 (1 RCT)	VERY LOW a,b	RR 0.56 (0.24 to 1.30)	800 per 1,000	352 fewer per 1,000 (608 fewer to 240 more)
Serum urate level (mg/dL) at 4 months	14 (1 RCT)	LOW a,b	-	mean 6.14 mg/dL	MD 2.03 higher (0.98 lower to 5.04 higher)

a Downgraded by 1 increment if the majority of the evidence was at high risk of bias, and downgraded by 2 increments if the majority of the evidence was at very high risk of bias

2

				Anticipated al	osolute effects
Table 8: Clinical evidence summary: comprehensive dietary advice versus basic dietary adviceOutcomes	No of Participants (studies) Follow up	Quality of the evidence (GRADE)	Relative effect (95% CI)	Risk with Control (basic dietary advice)	Risk difference with comprehensive versus basic dietary advice (95% CI)
Flares at 6 months	29 (1 RCT)	VERY LOW a,b	RR 0.54 (0.05 to 5.28)	133 per 1,000	61 fewer per 1,000 (127 fewer to 571 more)
Serum urate level at 6 months	29 (1 RCT)	LOW a,b	-	mean 0.27 mmol/L	MD 0.03 higher (0.02 lower to 0.08 higher)

a Downgraded by 1 increment if the majority of the evidence was at high risk of bias, and downgraded by 2 increments if the majority of the evidence was at very high risk of bias

b Downgraded by 1 increment if the confidence interval crossed one MID or by 2 increments if the confidence interval crossed both MIDs. GRADE default MIDs used; for dichotomous outcomes MIDs were taken to be RRs of 0.8 and 1.25. For continuous outcomes 0.5 x baseline SD for continuous outcomes. The calculated MID for serum urate level is 0.96.

b Downgraded by 1 increment if the confidence interval crossed one MID or by 2 increments if the confidence interval crossed both MIDs. GRADE default MIDs used; for dichotomous outcomes MIDs were taken to be RRs of 0.8 and 1.25. For continuous outcomes 0.5 x baseline SD for continuous outcomes. The MID for serum urate level was calculated at 0.35.

1

2 Table 9: Clinical evidence summary: vitamin C versus allopurinol (in people not taking allopurinol at baseline) – Cochrane review data

uutu					
	No of			Anticipated a	bsolute effects
Outcomes	Participants (studies) Follow up	Quality of the evidence (GRADE)	Relative effect (95% CI)	Risk with Control (allopurinol)	Risk difference with vitamin C versus allopurinol (95% CI)
Serum urate level (change score) at 2 months	20 (1 RCT)	LOWa	-	mean -0.15 mmol/L	MD 0.15 higher (0.08 higher to 0.22 higher)

a Downgraded by 1 increment if the majority of the evidence was at high risk of bias, and downgraded by 2 increments if the majority of the evidence was at very high risk of bias. GRADE default MIDS were used; for dichotomous outcomes MIDs were taken to be RRs of 0.8 and 1.25. For continuous outcomes 0.5 x baseline SD for continuous outcomes. The calculated MID for serum urate level was 0.44.

4

5 Table 10: Clinical evidence summary: allopurinol and vitamin C versus increased dose of allopurinol (in people taking allopurinol at baseline) – Cochrane review data

	No of			Anticipated al	osolute effects
Outcomes	Participants (studies) Follow up	Quality of the evidence (GRADE)	Relative effect (95% CI)	Risk with Control (allopurinol)	Risk difference with vitamin C versus allopurinol (95% CI)
Serum urate level at 2 months	20 (1 RCT)	VERY LOW a,b	-	mean -0.09 mmol/L	MD 0.06 higher (0.01 lower to 0.13 higher)

a Downgraded by 1 increment if the majority of the evidence was at high risk of bias, and downgraded by 2 increments if the majority of the evidence was at very high risk of bias

b Downgraded by 1 increment if the confidence interval crossed one MID or by 2 increments if the confidence interval crossed both MIDs. GRADE default MIDs used; for dichotomous outcomes MIDs were taken to be RRs of 0.8 and 1.25. For continuous outcomes 0.5 x baseline SD for continuous outcomes. The calculated MID for serum urate level was 0.44.

1 See Appendix F for full GRADE

2 1.1.7 Economic evidence

3 1.1.7.1 Included studies

4 No health economic studies were included.

5 1.1.7.2 Excluded studies

- 6 One economic study relating to this review question was identified but excluded due to
- 7 limited applicability⁵. This study is listed in Appendix J, with reasons for exclusion given.
- 8 See also the health economic study selection flow chart in Appendix G.

9 1.1.8 Economic model

10 This area was not prioritised for new cost-effectiveness analysis.

11 **1.1.9 Unit costs**

12 Relevant unit costs are provided below to aid consideration of cost effectiveness.

13 Table 11: Staff costs

Resource	Unit costs
Primary care Practice Nurse (Band 5), cost per hour ^(a)	£42
General Practitioner, cost per consultation (9.22 minutes) ^(a)	£37
Dietitian Band 5 / Band 6, cost per hour ^(a)	£39 / £51

¹⁴ Source: PSSRU, 20203

16 1.1.10 Evidence statements

17 Economic

18 • No relevant economic evaluations were identified.

19 1.1.11 The committee's discussion and interpretation of the evidence

20 1.1.11.1. The outcomes that matter most

- 21 The committee considered the following outcomes as important for decision-making: health-
- 22 related quality of life, pain, joint swelling/joint inflammation, joint tenderness, frequency of
- 23 flares, patient global assessment of treatment success, adverse events (total), adverse
- 24 events and complications of gout (radiographic joint damage, renal stones, tophi), serum
- 25 urate levels, admission (hospital and A&E/urgent care) and GP visits.
- 26 The committee decided to combine joint swelling and joint inflammation as they agreed that
- 27 these outcomes are synonymous for people with gout. The committee also agreed to
- 28 categorise timepoints reported in the included studies by short-term (up to three months),
- 29 medium-term (three to twelve months) and long-term (more than twelve months).

^{15 (}a) Including qualification costs but excluding individual and productivity costs.

1 1.1.11.2 The quality of the evidence

- 2 Seven randomised control trials were included in the evidence review and one Cochrane
- 3 review² reported on two of the trials. The studies looked at different dietary interventions or
- 4 the comparisons varied so they were unable to be meta-analysed. All studies included were
- 5 diet modifications, none focused on lifestyle modifications.
- 6 One study, included in the Cochrane review, evaluated enriched skim milk powder (SMP)
- 7 (GMP/G600) compared to SMP/lactose for physical function (HAQ-II), pain, number of gout
- 8 flares per month and total number of adverse events at medium-term (three months). The
- 9 quality of evidence ranged from low to high due to imprecision, the study was very small
- 10 (n=50).
- 11 One study evaluated cherry extract versus individualised diet modification. The outcome data
- 12 was reported for a number of outcomes: disability (HAQ-DI), average pain score, proportion
- 13 of patients with any gout flare, any adverse event, specific gastrointestinal adverse events,
- 14 serum urate level and number of patients achieving sUA <6mg/dL and sUA <5mg/dL. All
- 15 outcomes were reported at short to medium-term (28 days to 9 months). The quality of
- 16 evidence was very low for all outcomes, due to risk of bias (lack of blinding) and imprecision,
- 17 except for serum urate level which was moderate (due to the objective nature of the
- 18 outcome), Evidence from one study investigated cherry juice compared to placebo in a
- 19 mixed allopurinol population, measured in the short term (28 days). The outcomes (serum
- 20 urate level, number of gout flares, adverse events and hospital admissions) were graded
- 21 from low to very low, due to risk of bias (possible selection bias and lack of blinding). This
- 22 study also had four cherry groups which were combined (n=40) and so the placebo arm only
- 23 had 10 participants. Another study investigated a cherry juice concentrate versus
- 24 pomegranate juice concentrate. The outcome data was reported for flares (number of people
- 25 with at least 1 gout flare) and serum urate level, both outcomes reported at medium-term
- 26 (four months). The quality of evidence ranged from low to very low due to risk of bias (no
- 27 blinding and unclear comparability of care) and imprecision. The committee were not aware
- 28 of pomegranate juice as a recognised dietary change for gout, so may be considered indirect
- 29 for this review but it did meet the protocol as a dietary modification and so was not
- 30 downgraded. Furthermore, this was a pilot study and only included 14 participants, with only
- 31 5 in the pomegranate arm. All the studies were small and most had risk of bias, therefore the
- 32 committee had a lack of confidence in any benefits shown for cherry juice.
- 33 One study, included in the Cochrane review, evaluated vitamin C versus allopurinol, in
- 34 people taking or not taking allopurinol at baseline. The analysis was presented separately.
- 35 The non-allopurinol at baseline group received allopurinol versus vitamin C. Only one
- 36 outcome, serum urate level, was assessed and the quality of this outcome was low due to
- 37 risk of bias. The other arm evaluated allopurinol and vitamin C versus an increased dose of
- 38 allopurinol (in people taking allopurinol at baseline) and was graded very low due to risk of
- 39 bias (possible selection bias, lack of blinding and unclear comparability of care) and
- 40 imprecision.
- 41 Another study evaluated dietitian-directed groceries compared to self-directed groceries. The
- 42 outcome data was reported for only one outcome, serum uric acid change (from baseline) at
- 43 short-term (up to three months). The quality of evidence was low due to risk of bias (lack of
- 44 blinding) and imprecision. The study was a cross-over study but as there was no washout
- 45 period the second period of the crossover study was not included due to possible carry-over
- 46 effect.
- 47 One study evaluated comprehensive dietary advice versus basic dietary advice. The
- 48 outcome data was reported for frequency of flares and serum urate level, both outcomes
- 49 were reported at medium-term (6 months). The quality ranged from low to very low due to
- 50 risk of bias (incomplete outcome data) and imprecision.

- 1 The committee agreed that overall, the evidence was limited, as there was only one study
- 2 per comparison and the quality of outcomes was mostly low to very low due to risk of bias
- 3 and imprecision. The studies were very small, with uncertainty in the effect sizes and most
- 4 were conducted in the short term, therefore the committee could not be confident in the
- 5 evidence to use as a basis for recommendations. The committee acknowledged the difficulty
- 6 in conducting studies on dietary modification, such as monitoring participants' compliance
- 7 with the diet and dietary intake during studies and obtaining accurate results over a long
- 8 enough time period. The committee discussed whether to make a research recommendation
- 9 but concluded this was not a priority area and agreed individual dietary factors (except
- 10 alcohol) are unlikely to have any significant impact on reducing flares or lowering serum
- 11 urate levels.

12 **1.1.11.3 Benefits and harms**

- 13 The evidence showed no clinical difference for physical function (HAQ-II), pain, number of
- 14 gout flares per month, total number of adverse events and serum urate reduction when
- 15 comparing enriched skimmed milk powder (SMP) (GMP/G600) to SMP/lactose at medium-
- 16 term (at three months).
- 17 There was a clinical benefit for cherry extract when compared to individualised diet
- 18 modification for a proportion of patients with any gout flare outcome at medium-term (9
- 19 months), however there was uncertainty around the effect size. For the number of patients
- 20 achieving a target serum urate level <6mg/dL and <5mg/dL, the evidence showed clinical
- 21 benefit for individualised diet at medium-term (9 months). There was no clinical difference for
- 22 disability (HAQ-DI), average pain score, adverse events (any), gastrointestinal adverse
- 23 events and serum urate level at medium-term (9 months). Evidence from one study showed
- 24 no clinical benefits of cherry extract compared to placebo at 28 days for serum urate level or
- 25 gout flares. There was a clinical benefit of reduction in adverse events and hospital
- 26 admissions, but there was uncertainty around the effect sizes. Quality of the outcomes were
- 27 graded low to very low. A clinical benefit was found for cherry juice concentrate when
- 28 compared to pomegranate juice for frequency of flares (number of people with at least 1
- 29 flare) at medium-term (4 months), but there was uncertainty around the effect size. There
- 30 was no clinical difference in serum urate level at medium-term (4 months). As the committee
- 31 were not aware of pomegranate juice as a dietary modification for gout, they were uncertain
- 32 whether this could be considered an active comparator.
- 33 The evidence showed no clinical difference for vitamin C versus allopurinol (in people not
- 34 taking allopurinol at baseline) nor allopurinol and vitamin C versus increased dose of
- 35 allopurinol (in people taking allopurinol at baseline) for serum urate level (change score) at
- 36 short-term (up to three months).
- 37 There was no clinical difference for serum urate level change score when comparing
- 38 dietitian-directed groceries compared to self-directed groceries at short-term (up to three
- 39 months).
- 40 The evidence did show clinical benefit for comprehensive dietary advice when compared to
- 41 basic dietary advice for frequency of flares outcome at medium-term (three to twelve
- 42 months), but there was uncertainty around the effect size. There was no clinical difference for
- 43 serum urate level outcome at medium-term (three to twelve months).
- 44 The committee agreed there was not strong enough evidence to support any specific diet.
- 45 There were clinical benefits of cherry juice extract compared to individualised diet
- 46 modification for a proportion of people with any gout flares but there was also clinical benefit
- 47 for the diet modification arm for serum urate levels <5mg/dL and <6mg/dL at 9 months.
- 48 Cherry extract compared to placebo showed fewer adverse events and hospital admissions
- 49 but no difference for flares or serum urate levels. Cherry juice consumption also resulted in
- 50 fewer flares than with pomegranate juice, and comprehensive dietary advice was found to
- 51 have a clinical benefit for flares at 6 months compared to basic dietary advice. However, the

- 1 studies were small, single studies of low to very low quality with short follow-up, therefore the
- 2 committee concluded the evidence was not robust enough to support any specific diet, and
- 3 also acknowledged the dietary interventions considered in the studies would be hard to
- 4 translate into practice. They also discussed that a significant proportion of people with gout
- 5 have other comorbidities and may already have received advice on dietary requirements for
- 6 other conditions and were therefore conscious of possibly providing conflicting advice. The
- 7 committee recognised many people with gout are aware of a connection between the
- 8 condition and diet, and advice about diet is frequently asked for by patients. The consensus
- 9 of the committee was that lifestyle modification, such as maintaining a healthy weight and
- 10 encouraging a healthy diet would have a greater impact on improving a person's gout along
- 11 with taking urate lowering therapy prescribed. The committee therefore agreed to
- 12 recommend following a healthy balanced diet. There was consensus that weight and alcohol
- 13 consumption should be mentioned within the recommendation as there is epidemiological
- 14 evidence that increased weight and high alcohol consumption is associated with gout. 8, 9, 12

15 1.1.11.4 Cost effectiveness and resource use

- 16 No economic evidence was identified for this review question. Unit costs were presented to
- 17 aid to committee consideration of cost effectiveness.
- 18 The committee discussed the evidence presented noting there was limited clinical evidence
- 19 which was generally of low quality and poor study design. Therefore, the committee
- 20 concluded they could not make a specific recommendation with regards to diet and lifestyle
- 21 modifications for people with gout. The committee did however note that all people with gout
- 22 should be advised to lead a healthy lifestyle because excess body weight, obesity, or
- 23 excessive alcohol consumption may exacerbate gout flares and symptoms of gout. The
- 24 committee made reference to NICE's guidance on preventing excess weight gain (2015) and
- 25 obesity: identification, assessment and management (2014).
- 26 The committee noted that in current practice discussions regarding diet and lifestyle with
- 27 health care professionals (such as a GP) already occur because these conversations are
- 28 typical initiated by patients due to their awareness of a historical link between diet and gout.
- 29 Overall, the recommendations made are in line with current practice and therefore not
- 30 expected to result in a substantial resource impact.

31 1.1.11.5 Other factors the committee took into account

- 32 The committee acknowledged the BSR guideline recommendations on diet advising reducing
- 33 weight in patients who are overweight, promoting a diet low in fat and sugars and high in
- 34 fibre, and avoiding excessive alcohol intake. The committee agreed existing NICE guidance
- 35 on preventing excess weight gain provided generic recommendations and reflected similar
- 36 advice clinicians would give to people with gout. The committee also agreed cross reference
- 37 should be made to the Obesity: identification, assessment and management guideline.

38 1.1.12 Recommendations supported by this evidence review

39 This evidence review supports recommendations 1.4.1 to 1.4.2.

1 1.1.13 References

- al-Jarallah KF, Shehab DK, Buchanan WW. Rheumatic complications of alcohol
 abuse. Seminars in Arthritis and Rheumatism. 1992; 22(3):162-171
- 4 2. Andrés M, Sivera F, Falzon L, Buchbinder R, Carmona L. Dietary supplements for chronic gout. Cochrane Database of Systematic Reviews 2014, Issue 10. Art. No.:
- 6 CD010156. DOI: 10.1002/14651858.CD010156.pub2.
- 7 3. Beecham J, Curtis L. Unit costs of health and social care 2020. Canterbury. Personal Social Services Research Unit University of Kent, 2020. Available from:
- 9 https://www.pssru.ac.uk/project-pages/unit-costs/
- Bray GA. Energy and fructose from beverages sweetened with sugar or high-fructose corn syrup pose a health risk for some people. Advances in Nutrition. 2013; 4(2):220-225
- Chan E, House ME, Petrie KJ, Horne A, Taylor WJ, Dalbeth N. Complementary and
 alternative medicine use in patients with gout: A longitudinal observational study.
 Journal of Clinical Rheumatology. 2014; 20(1):16-20
- 16 6. Chen PE, Liu CY, Chien WH, Chien CW, Tung TH. Effectiveness of cherries in
 17 reducing uric acid and gout: A systematic review. Evidence-Based Complementary &
 18 Alternative Medicine: eCAM. 2019:9896757
- 7. Choi HK. Dietary risk factors for rheumatic diseases. Current Opinion in
 Rheumatology. 2005; 17(2):141-146
- 21 8. Choi HK, Atkinson K, Karlson EW, Curhan G. Obesity, weight change, hypertension, diuretic use, and risk of gout in men: the health professionals follow-up study.
- 23 Archives of Internal Medicine. 2005; 165(7):742-748
- 24 9. Choi HK, Atkinson K, Karlson EW, Willett W, Curhan G. Alcohol intake and risk of incident gout in men: a prospective study. Lancet. 2004; 363(9417):1277-1281
- Dalbeth N, Ames R, Gamble GD, Horne A, Wong S, Kuhn-Sherlock B et al. Effects of skim milk powder enriched with glycomacropeptide and G600 milk fat extract on frequency of gout flares: a proof-of-concept randomised controlled trial. Annals of the
- 29 Rheumatic Diseases. 2012; 71(6):929-934
- 30 11. Downey C. Should the DASH diet be recommended for gout patients? Journal of Clinical Outcomes Management. 2017; 24(1):9-11
- Evans PL, Prior JA, Belcher J, Mallen CD, Hay CA, Roddy E. Obesity, hypertension
 and diuretic use as risk factors for incident gout: a systematic review and meta analysis of cohort studies. Arthritis Research & Therapy. 2018; 20(1):136
- Fanning N, Merriman TR, Dalbeth N, Stamp LK. An association of smoking with serum urate and gout: A health paradox. Seminars in Arthritis and Rheumatism. 2018; 47(6):825-842
- Holland R, McGill NW. Comprehensive dietary education in treated gout patients
 does not further improve serum urate. Internal Medicine Journal. 2015; 45(2):189-194
- 40 15. Jee Y, Jeon C, Sull JW, Go E, Cho SK. Association between smoking and gout: a meta-analysis. Clinical Rheumatology. 2018; 37(7):1895-1902
- 42 16. Juraschek SP, McAdams-Demarco M, Gelber AC, Sacks FM, Appel LJ, White KJ et al. Effects of lowering glycemic index of dietary carbohydrate on plasma uric acid

- 1 levels: The omnicarb randomized clinical trial. Arthritis & Rheumatology. 2016;
- 2 68(5):1281-1289
- 3 17. Juraschek SP, Miller ER, Wu B, White K, Charleston J, Gelber AC et al. A
- 4 randomized pilot study of dash patterned groceries on serum urate in individuals with
- 5 Gout. Nutrients. 2021; 13(2):538
- 6 18. Kelley GA, Kelley KS, Hootman JM, Jones DL. Effects of community-deliverable
- 7 exercise on pain and physical function in adults with arthritis and other rheumatic
- 8 diseases: a meta-analysis. Arthritis Care and Research. 2011; 63(1):79-93
- 9 19. Lee YH. Assessing the causal association between smoking behavior and risk of gout
- using a Mendelian randomization study. Clinical Rheumatology. 2018; 37(11):3099-
- 11 3105
- 12 20. Li S, Micheletti R. Role of diet in rheumatic disease. Rheumatic Diseases Clinics of
- 13 North America. 2011; 37(1):119-133
- 14 21. Lin S, Zhang G, Liao Y, Gong D. The inhibitory kinetics and mechanism of dietary
- vitamins D3 and B2 on xanthine oxidase. Food & function. 2016; 7(6):2849-2861
- 16 22. Milovanova SY, Milovanov YS, Taranova MV, Dobrosmyslov IA. Effects of keto/amino
- 17 acids and a low-protein diet on the nutritional status of patients with Stages 3B-4
- 18 chronic kidney disease. Terapevticheskii Arkhiv. 2017; 89(6):30-33
- 19 23. Moi J, Sriranganathan M, Edwards C, Buchbinder R. Lifestyle interventions for acute
- 20 gout. Cochrane Database of Systematic Reviews 2013, Issue 11. Art. No.:
- 21 CD010519. DOI: 10.1002/14651858.CD010519.pub2.
- 22 24. Moi JH, Sriranganathan MK, Falzon L, Edwards CJ, van der Heijde DM, Buchbinder
- 23 R. Lifestyle interventions for the treatment of gout: a summary of 2 Cochrane
- 24 systematic reviews. Journal of Rheumatology Supplement. 2014; 92:26-32
- 25 25. National Institute for Health and Care Excellence. Developing NICE guidelines: the
- 26 manual [updated October 2020]. London. National Institute for Health and Care
- 27 Excellence, 2014. Available from:
- 28 http://www.nice.org.uk/article/PMG20/chapter/1%20Introduction%20and%20overview
- 29 26. Neogi T, Chen C, Niu J, Chaisson C, Hunter DJ, Zhang Y. Alcohol quantity and type
- on risk of recurrent gout attacks: An internet-based case-crossover study. American
- 31 Journal of Medicine. 2014; 127(4):311-318
- 32 27. Nielsen SM, Bartels EM, Henriksen M, Waehrens EE, Gudbergsen H, Bliddal H et al.
- 33 Weight loss for overweight and obese individuals with gout: a systematic review of
- longitudinal studies. Annals of the Rheumatic Diseases. 2017; 76(11):1870-1882
- 35 28. Park KY, Kim HJ, Ahn HS, Kim SH, Park EJ, Yim SY et al. Effects of coffee
- 36 consumption on serum uric acid: systematic review and meta-analysis. Seminars in
- 37 Arthritis and Rheumatism. 2016; 45(5):580-586
- 38 29. Porcelli B, Vannoni D, Leoncini R, Pizzichini M, Pagani R, Marinello E. Free
- 39 oxypurines in plasma and urine of gout patients before and after a purine-free diet.
- 40 Advances in Experimental Medicine and Biology. 1994; 370:47-52
- 41 30. Rho YH, Zhu Y, Choi HK. The epidemiology of uric acid and fructose. Seminars in
- 42 Nephrology. 2011; 31(5):410-419
- 43 31. Schlesinger N, Alten RE, Bardin T, Schumacher HR, Bloch M, Gimona A et al.
- 44 Canakinumab for acute gouty arthritis in patients with limited treatment options:

- results from two randomised, multicentre, active-controlled, double-blind trials and their initial extensions. Annals of the Rheumatic Diseases. 2012; 71(11):1839-1848
- 3 32. Schlesinger N, Rabinowitz R, Schlesinger M. Pilot studies of cherry juice concentrate
 for gout flare prophylaxis. J Arthritis. 2012; 1(1):1-5
- Singh JA, Green C, Morgan S, Willig AL, Darnell B, Saag KG et al. A randomized internet-based pilot feasibility and planning study of cherry extract and diet modification in gout. Journal of Clinical Rheumatology. 2020; 22:147-156
- 8 34. Singh JA, Willig AL, Darnell B, Green C, Morgan S, Weiss R et al. Patient-Centered
 9 Outcomes and Key Study Procedure Finalization in the Pilot Feasibility Gout
- Randomized Trial: Comparative Feasibility Study in GOUt, CHerry Extract Versus Diet Modification (Mini-GOUCH). JCR: Journal of Clinical Rheumatology. 2020;
- 12 26(5):181-191
- Stamp LK, Chapman P, Frampton C, Duffull SB, Drake J, Zhang Y et al. Lack of
 effect of tart cherry concentrate dose on serum urate in people with gout.
 Rheumatology. 2020; 59(9):2374-2380
- Stamp LK, O'Donnell JL, Frampton C, Drake JM, Zhang M, Chapman PT. Clinically insignificant effect of supplemental vitamin C on serum urate in patients with gout: a pilot randomized controlled trial. Arthritis and Rheumatism. 2013; 65(6):1636-1642
- Vedder D, Walrabenstein W, Heslinga M, de Vries R, Nurmohamed M, van
 Schaardenburg D et al. Dietary interventions for Gout and effect on cardiovascular risk factors: A systematic review. Nutrients. 2019; 11(12):04
- Wang DD, Sievenpiper JL, de Souza RJ, Chiavaroli L, Ha V, Cozma AI et al. The
 effects of fructose intake on serum uric acid vary among controlled dietary trials.
 Journal of Nutrition. 2012; 142(5):916-923
- Wang M, Jiang X, Wu W, Zhang D. A meta-analysis of alcohol consumption and the risk of gout. Clinical Rheumatology. 2013; 32(11):1641-1648
- Yang J, Li G, Xiong D, Chon TY, Bauer BA. The impact of natural product dietary supplements on patients with gout: A systematic review and meta-analysis of randomized controlled trials. Evidence-Based Complementary & Alternative Medicine: eCAM. 2020:7976130
- 31 41. Ying ZH, Ding ZH. Clinical rsearch on the rheumatism 2nd decoction in preventing primary gout recurrent. Zhejiang journal of Integrated Traditional Chinese and Western Medicine. 2005; 15(6):336-337
- Zeng YC, Huang SF, Mu GP, Wang TF. Effects of adjusted proportional
 macronutrient intake on serum uric acid, blood lipids, renal function, and outcome of
 patients with gout and overweight. Chinese journal of clinical nutrition. 2012;
 20(4):210-214
- Zhang M, Zhang Y, Terkeltaub R, Chen C, Neogi T. Effect of dietary and
 supplemental omega-3 polyunsaturated fatty acids on risk of recurrent gout flares.
 Arthritis and Rheumatology. 2019; 71(9):1580-1586
- 41 44. Zhang Y, Chen C, Choi H, Chaisson C, Hunter D, Niu J et al. Purine-rich foods intake
 42 and recurrent gout attacks. Annals of the Rheumatic Diseases. 2012; 71(9):1448 43 1453
- Zhang Y, Woods R, Chaisson CE, Neogi T, Niu J, McAlindon TE et al. Alcohol
 consumption as a trigger of recurrent gout attacks. American Journal of Medicine.
 2006; 119(9):800.e813-800.e818

1 Appendices

2 Appendix A – Review protocols

3 Review protocol for the clinical and cost-effectiveness of diet and lifestyle

4 modifications for gout

ID	Field	Content
0.	PROSPERO registration number	CRD42021246152
1.	Review title	The clinical and cost effectiveness of diet and lifestyle modifications for gout
2.	Review question	What is the clinical and cost effectiveness of diet and lifestyle modifications for gout?
3.	Objective	To determine which diet and lifestyle modifications are the most clinically and cost-effective for gout
4.	Searches	The following databases (from inception) will be searched:
		Cochrane Central Register of Controlled Trials (CENTRAL)
		Cochrane Database of Systematic Reviews (CDSR)
		• Embase
		• MEDLINE
		Medline search strategy to be quality assured using the PRESS evidence-based checklist (see methods chapter for full details)
		Searches will be restricted by:
		English language studies
		Human studies
		The searches may be re-run 6 weeks before the final committee meeting and further studies retrieved for inclusion if relevant.
		The full search strategies will be published in the final review.
5.	Condition or domain being studied	Gout (including people with gout and chronic kidney disease)

6.	Population	Inclusion: Adults (18 years and older) with gout
		Strata: None
		Exclusion: People with calcium pyrophosphate crystal deposition, including pseudogout.
7.	Intervention/Exposure/Test	Example of diet modifications and lifestyle modifications: • Lifestyle modifications (weight loss, smoking cessation, exercise • Dietary modification: - Elimination or reduced intake of; fructose-sweetened drinks, ethanol (particularly beer and spirits), purinerich foods (particularly meat and seafood) - reduced energy intake (i.e. weight reduction interventions) e.g. energy/calorie deficit, very low calorie diet (VLCD)/very low energy diet (VLED), meal replacements, low carbohydrate diet, intermittent fasting Increased intake of; coffee, dairy or vitamin C omega-3, Polyunsaturated Fatty Acids, rich fish, cherries, tomatoes, water Change in dietary patterns e.g. DASH, Mediterranean diets, dietary pattern based on gout management guidelines • Dietary supplementation e.g. enriched skimmed milk powder, cherry extract/concentrate, Omega-3 Polyunsaturated Fatty Acids, vitamin C • Combination of diet and lifestyle modifications
8.	Comparator/Reference standard/Confounding factors	 Urate-lowering medications (uricases, uricosuric agents, xanthine oxidase inhibitors); or Other non-pharmacological interventions including lifestyle interventions or alternative diet (e.g individualised diet based on gout management guidelines) used in treating gout. Combination of interventions (e.g. diet and pharmacological) Placebo (e.g. with some dietary supplement studies) Usual care/information leaflet Interventions compared to each other

9.	Types of study to be included	RCT Systematic reviews of RCTs If insufficient RCT evidence is available (no or little evidence for lifestyle modifications and dietary modifications), search for nonrandomised studies (prospective and retrospective cohort studies will be considered if they adjust for key confounders: • Age • Gender Published NMAs will be considered for inclusion.
10.	Other exclusion criteria	Non-English language studies. Conference abstracts will be excluded as it is expected there will be sufficient full text published studies available
11.	Context	There are a variety of diet and lifestyle modifications which are available to people with gout, this review looks at what the benefits are from such modifications.
12.	Primary outcomes (critical outcomes)	All outcomes are considered equally important for decision making and therefore have all been rated as critical: • health-related quality of life (e.g. as described by SF-36, Gout Assessment Questionnaire (GAQ) and the Gout Impact Scale (GIS) or other validated gout-specific HRQoL measures (we would prioritise the health-related quality of life measures listed, but if they are not reported we would look at other validated gout-specific HRQoL measures). • pain (measured on a visual analogue scale (VAS) or numerical rating scale such as the five-point Likert scale, or reported as pain relief of 50% or greater) • joint swelling/joint inflammation • joint tenderness • frequency of flares • patient global assessment of treatment success (response to treatment) (e.g. Likert scales, visual analogue scales (VAS), numerical ratings scales (NRS)) • adverse events and complications of gout:

	o radiographic joint damage
	o renal stones
	o tophi
	(total adverse events will be reported if the specific adverse events are not reported)
	serum urate levels
	 admissions (hospital and A&E/urgent care)
	GP visits
	Timepoints: short-term (less than three months), medium-term (three to 12 months) and long-term (more than 12 months) duration
14. Data extraction (selection)	EndNote will be used for reference management, sifting, citations and bibliographies. All references identified by the searches and from other sources will be screened for inclusion. 10% of the abstracts will be reviewed by two reviewers, with any disagreements resolved by discussion or, if necessary, a third independent reviewer. The full text of potentially eligible studies will be retrieved and will be assessed in line with the criteria outlined above.
	A standardised form will be used to extract data from studies (see <u>Developing NICE guidelines:</u> the manual section 6.4).
	Evibase will be used for data extraction.
	10% of all evidence reviews are quality assured by a senior research fellow. This includes checking:
	papers were included /excluded appropriately
	a sample of the data extractions
	correct methods are used to synthesise data
	a sample of the risk of bias assessments
	Disagreements between the review authors over the risk of bias in particular studies will be resolved by discussion, with involvement of a third review author where necessary.
	Study investigators may be contacted for missing data where time and resources allow.
15. Risk of bias (quality	Risk of bias will be assessed using the appropriate checklist as described in Developing NICE guidelines: the manual
	For Intervention reviews
	Systematic reviews: Risk of Bias in Systematic Reviews (ROBIS)

		Randomised Controlled Trial: Cochrane RoB (2.0)
		Non randomised study, including cohort studies: Cochrane ROBINS-I
16.	Strategy for data synthesis	Pairwise meta-analyses will be performed using Cochrane Review Manager (RevMan5). Fixed-effects (Mantel-Haenszel) techniques will be used to calculate risk ratios for the binary outcomes where possible. Continuous outcomes will be analysed using an inverse variance method for pooling weighted mean differences.
		Heterogeneity between the studies in effect measures will be assessed using the I² statistic and visually inspected. An I² value greater than 50% will be considered indicative of substantial heterogeneity. Sensitivity analyses will be conducted based on pre-specified subgroups using stratified meta-analysis to explore the heterogeneity in effect estimates. If this does not explain the heterogeneity, the results will be presented pooled using random-effects.
		If sufficient data is available and it is methodologically appropriate, network meta-analysis (NMA) will conducted.
		NMA will be prioritised for the following outcomes, based on the importance of the outcomes for decision-making and the committee's knowledge about the availability of evidence: Serum urate levels Frequency of flares
		GRADEpro will be used to assess the quality of evidence for each outcome, taking into account individual study quality and the meta-analysis results. The 4 main quality elements (risk of bias, indirectness, inconsistency and imprecision) will be appraised for each outcome. Publication bias is tested for when there are more than 5 studies for an outcome.
		The risk of bias across all available evidence was evaluated for each outcome using an adaptation of the 'Grading of Recommendations Assessment, Development and Evaluation (GRADE) toolbox' developed by the international GRADE working group http://www.gradeworkinggroup.org/

	I	1			
		Where meta-analysis is not possible, data will be presented and quality assessed individually per outcome.			
		WinBUGS will be used for network meta- analysis, if possible given the data identified.			
17.	Analysis of sub-groups	Subgroups that will be investigated if heterogeneity is present: • Setting (primary and secondary) • BMI (BMI 18.5 to 24.9 (healthy weight); BMI 25 or over (overweight); or BMI 30 or over (obese).CKD stage (People with CKD (stage 3), people with CKD (stages 4-5), people without CKD or people with CKD stages 1-2, mixed population (people with CKD and people without CKD)			
					• •
18.	Type and method of review	×	Intervention		
			Diagnostic		
			Prognostic		
			Qualitative		
			Epidemiologic		
			Service Delivery		
			Other (please specify)		
19.	Language	English			
20.	Country	England			
21.	Anticipated or actual start date	14 th January 2020			
22.	Anticipated completion date	13 th June 2022			
23.	Stage of review at time of this submission	Review stage		Started	Completed
		Preliminary searches		✓	V
		Piloting of the stude selection process Formal screening of search results against eligibility criteria		✓	V
				V	▼

		Data auto		
		Data extraction		
		Risk of bias (quality) assessment		
		Data analysis		
24.	Named contact	5a. Named contact National Guideline Centre		
		5b Named contact e-mail		
		managementofgout@nice.org.uk		
		5e Organisational aff	iliation of th	e review
		National Institute for Excellence (NICE) at Centre		
25.	Review team members	From the National G	uideline Cer	ntre:
		Gill Ritchie [Guideline	e lead]	
		Julie Neilson [Senior	systematic	reviewer]
		Audrius Stonkus [Sys	stematic rev	viewer]
		Alexandra Bonnon [H	Health econ	omist]
		Amber Hernaman [Project manager]		
		Joseph Runicles [Information specialist]		
26.	Funding sources/sponsor	This systematic revie the National Guidelin funding from NICE.		
27.	Conflicts of interest	All guideline committee members and anyone who has direct input into NICE guidelines (including the evidence review team and expert witnesses) must declare any potential conflicts of interest in line with NICE's code of practice for declaring and dealing with conflicts of interest. Any relevant interests, or changes to interests, will also be declared publicly at the start of each guideline committee meeting. Before each meeting, any potential conflicts of interest will be considered by the guideline committee Chair and a senior member of the development team. Any decisions to exclude a person from all or part of a meeting will be documented. Any changes to a member's declaration of interests will be recorded in the minutes of the meeting. Declarations of interests will be published with the final guideline.		
28.	Collaborators	Development of this overseen by an advisuse the review to information evidence-based reconsection 3 of Develop	sory commit orm the deve ommendatio	tee who will elopment of ns in line with

		manual. Members of the guideline committee are available on the NICE website: [NICE guideline webpage].		
29.	Other registration details	[Give the name of any organisation where the systematic review title or protocol is registered (such as with The Campbell Collaboration, or The Joanna Briggs Institute) together with any unique identification number assigned. If extracted data will be stored and made available through a repository such as the Systematic Review Data Repository (SRDR), details and a link should be included here. If none, leave blank.]		
30.	Reference/URL for published protocol	[Give the citation and link for the published protocol, if there is one.]		
31.	Dissemination plans	NICE may use a range of different methods to raise awareness of the guideline. These include standard approaches such as:		
		notifying registered stakeholders of publication		
		publicising the guideline through NICE's newsletter and alerts		
		issuing a press release or briefing as appropriate, posting news articles on the NICE website, using social media channels, and publicising the guideline within NICE.		
32.	Keywords	[Give words or phrases that best describe the review.]		
33.	Details of existing review of same topic by same authors	[Give details of earlier versions of the systematic review if an update of an existing review is being registered, including full bibliographic reference if possible. NOTE: most NICE reviews will not constitute an update in PROSPERO language. To be an update it needs to be the same review question/search/methodology. If anything has changed it is a new review]		
34.	Current review status	×	Ongoing	
			Completed but not published	
			Completed and published	
			Completed, published and being updated	
			Discontinued	
35	Additional information	N/A		
36.	Details of final publication	www.nice.org.uk		

1

2

1 Health economic review protocol

	mic review protocol
Review question	All questions – health economic evidence
Objectives	To identify health economic studies relevant to any of the review questions.
Search criteria	 Populations, interventions and comparators must be as specified in the clinical review protocol above.
	 Studies must be of a relevant health economic study design (cost-utility analysis, cost-effectiveness analysis, cost-benefit analysis, cost-consequences analysis, comparative cost analysis).
	 Studies must not be a letter, editorial or commentary, or a review of health economic evaluations. (Recent reviews will be ordered although not reviewed. The bibliographies will be checked for relevant studies, which will then be ordered.) Unpublished reports will not be considered unless submitted as part of a call for evidence.
	Studies must be in English.
Search strategy	A health economic study search will be undertaken using population-specific terms and a health economic study filter – see appendix B below.
Review strategy	Studies not meeting any of the search criteria above will be excluded. Studies published before 2005, abstract-only studies and studies from non-OECD countries or the USA will also be excluded.
	Each remaining study will be assessed for applicability and methodological limitations using the NICE economic evaluation checklist which can be found in appendix H of Developing NICE guidelines: the manual (2014). ²⁵
	Inclusion and exclusion criteria
	 If a study is rated as both 'Directly applicable' and with 'Minor limitations' then it will be included in the guideline. A health economic evidence table will be completed and it will be included in the health economic evidence profile.
	 If a study is rated as either 'Not applicable' or with 'Very serious limitations' then it will usually be excluded from the guideline. If it is excluded then a health economic evidence table will not be completed and it will not be included in the health economic evidence profile.
	 If a study is rated as 'Partially applicable', with 'Potentially serious limitations' or both then there is discretion over whether it should be included.
	Where there is discretion
	The health economist will make a decision based on the relative applicability and quality of the available evidence for that question, in discussion with the guideline committee if required. The ultimate aim is to include health economic studies that are helpful for decision-making in the context of the guideline and the current NHS setting. If several studies are considered of sufficiently high applicability and methodological quality that they could all be included, then the health economist, in discussion with the committee if required, may decide to include only the most applicable studies and to selectively exclude the remaining studies. All studies excluded on the basis of applicability or methodological limitations will be listed with explanation in the excluded health economic studies appendix below.
	The health economist will be guided by the following hierarchies. Setting:
	 UK NHS (most applicable). OECD countries with predominantly public health insurance systems (for example, France, Germany, Sweden).

- OECD countries with predominantly private health insurance systems (for example, Switzerland).
- Studies set in non-OECD countries or in the USA will be excluded before being assessed for applicability and methodological limitations.

Health economic study type:

- Cost–utility analysis (most applicable).
- Other type of full economic evaluation (cost–benefit analysis, cost-effectiveness analysis, cost–consequences analysis).
- Comparative cost analysis.
- Non-comparative cost analyses including cost-of-illness studies will be excluded before being assessed for applicability and methodological limitations.

Year of analysis:

- The more recent the study, the more applicable it will be.
- Studies published in 2005 or later but that depend on unit costs and resource data entirely or predominantly from before 2005 will be rated as 'Not applicable'.
- Studies published before 2005 will be excluded before being assessed for applicability and methodological limitations.

Quality and relevance of effectiveness data used in the health economic analysis:

• The more closely the clinical effectiveness data used in the health economic analysis match with the outcomes of the studies included in the clinical review the more useful the analysis will be for decision-making in the guideline.

1

2

3

Appendix B – Literature search strategies

- What is the clinical and cost effectiveness of diet and lifestyle modifications for gout?
- 4 The literature searches for this review are detailed below and complied with the methodology
- 5 outlined in Developing NICE guidelines: the manual.²⁵
- 6 For more information, please see the Methodology review published as part of the
- 7 accompanying documents for this guideline.

B.18 Clinical search literature search strategy

- 9 Searches were constructed using a PICO framework where population (P) terms were
- 10 combined with Intervention (I) and in some cases Comparison (C) terms. Outcomes (O) are
- 11 rarely used in search strategies for interventions as these concepts may not be well
- 12 described in title, abstract or indexes and therefore difficult to retrieve. Search filters were
- 13 applied to the search where appropriate.

14 Table 12: Database date parameters and filters used

Database	Dates searched	Search filter used
Medline (OVID)	1946 – 06 July 2021	Randomised controlled trials Systematic review studies Observational studies Exclusions (animal studies, letters, comments)
Embase (OVID)	1974 – 06 July 2021	Randomised controlled trials Systematic review studies Observational studies Exclusions (animal studies, letters, comments)
The Cochrane Library (Wiley)	Cochrane Reviews to 2021 Issue 7 of 12 CENTRAL to 2021 Issue 7 of 12	None

15 Medline (Ovid) search terms

1. exp Gout/ 2. gout*.ti,ab. 3. toph*.ti,ab. 4. podagra.ti,ab. 5. pseudogout.ti,ab. 6. or/1-5 7. letter/ 8. editorial/ 9. news/ 10. exp historical article/	licalilic (
3. toph*.ti,ab. 4. podagra.ti,ab. 5. pseudogout.ti,ab. 6. or/1-5 7. letter/ 8. editorial/ 9. news/	1.	exp Gout/	
 podagra.ti,ab. pseudogout.ti,ab. or/1-5 letter/ editorial/ news/ 	2.	gout*.ti,ab.	
5. pseudogout.ti,ab. 6. or/1-5 7. letter/ 8. editorial/ 9. news/	3.	toph*.ti,ab.	
6. or/1-5 7. letter/ 8. editorial/ 9. news/	4.	podagra.ti,ab.	
7. letter/ 8. editorial/ 9. news/	5.	pseudogout.ti,ab.	
8. editorial/ 9. news/	6.	or/1-5	
9. news/	7.	letter/	
	8.	editorial/	
10. exp historical article/	9.	news/	
	10.	exp historical article/	

11.	Anecdotes as Topic/
12.	comment/
13.	case report/
14.	(letter or comment*).ti.
15.	or/7-14
16.	randomized controlled trial/ or random*.ti,ab.
17.	15 not 16
18.	animals/ not humans/
19.	exp Animals, Laboratory/
20.	exp Animal Experimentation/
21.	exp Models, Animal/
22.	exp Rodentia/
23.	(rat or rats or mouse or mice).ti.
24.	or/17-23
25.	6 not 24
26.	Limit 25 to English language
27.	randomized controlled trial.pt.
28.	controlled clinical trial.pt.
29.	randomi#ed.ti,ab.
30.	placebo.ab.
31.	randomly.ti,ab.
32.	Clinical Trials as topic.sh.
33.	trial.ti.
34.	or/27-33
35.	Meta-Analysis/
36.	exp Meta-Analysis as Topic/
37.	(meta analy* or metanaly* or metaanaly* or meta regression).ti,ab.
38.	((systematic* or evidence*) adj3 (review* or overview*)).ti,ab.
39.	(reference list* or bibliograph* or hand search* or manual search* or relevant journals).ab.
40.	(search strategy or search criteria or systematic search or study selection or data extraction).ab.
41.	(search* adj4 literature).ab.
42.	(medline or pubmed or cochrane or embase or psychlit or psyclit or psychinfo or psycinfo or cinahl or science citation index or bids or cancerlit).ab.
43.	cochrane.jw.
44.	((multiple treatment* or indirect or mixed) adj2 comparison*).ti,ab.
45.	or/35-44
46.	Epidemiologic studies/
47.	Observational study/
48.	exp Cohort studies/
49.	(cohort adj (study or studies or analys* or data)).ti,ab.
50.	((follow up or observational or uncontrolled or non randomi#ed or epidemiologic*) adj (study or studies or data)).ti,ab.

51.	((longitudinal or retrospective or prospective or cross sectional) and (study or studies or review or analys* or cohort* or data)).ti,ab.
52.	Controlled Before-After Studies/
53.	Historically Controlled Study/
54.	Interrupted Time Series Analysis/
55.	(before adj2 after adj2 (study or studies or data)).ti,ab.
56.	exp case control studies/
57.	case control*.ti,ab.
58.	Cross-sectional studies/
59.	(cross sectional and (study or studies or review or analys* or cohort* or data)).ti,ab.
60.	or/46-59
61.	26 and (34 or 45 or 60)

1 Embase (Ovid) search terms

1.	exp Gout/
2.	gout*.ti,ab.
3.	toph*.ti,ab.
4.	podagra.ti,ab.
5.	pseudogout.ti,ab.
6.	or/1-5
7.	letter.pt. or letter/
8.	note.pt.
9.	editorial.pt.
10.	case report/ or case study/
11.	(letter or comment*).ti.
12.	or/7-11
13.	randomized controlled trial/ or random*.ti,ab.
14.	12 not 13
15.	animal/ not human/
16.	nonhuman/
17.	exp Animal Experiment/
18.	exp Experimental Animal/
19.	animal model/
20.	exp Rodent/
21.	(rat or rats or mouse or mice).ti.
22.	or/14-21
23.	6 not 22
24.	Limit 23 to English language
25.	random*.ti,ab.
26.	factorial*.ti,ab.
27.	(crossover* or cross over*).ti,ab.
28.	((doubl* or singl*) adj blind*).ti,ab.
29.	(assign* or allocat* or volunteer* or placebo*).ti,ab.
30.	crossover procedure/
31.	single blind procedure/

32.	randomized controlled trial/
33.	double blind procedure/
34.	or/25-33
35.	systematic review/
36.	meta-analysis/
37.	(meta analy* or metanaly* or metaanaly* or meta regression).ti,ab.
38.	((systematic* or evidence*) adj3 (review* or overview*)).ti,ab.
39.	(reference list* or bibliograph* or hand search* or manual search* or relevant journals).ab.
40.	(search strategy or search criteria or systematic search or study selection or data extraction).ab.
41.	(search* adj4 literature).ab.
42.	(medline or pubmed or cochrane or embase or psychlit or psyclit or psychinfo or psycinfo or cinahl or science citation index or bids or cancerlit).ab.
43.	cochrane.jw.
44.	((multiple treatment* or indirect or mixed) adj2 comparison*).ti,ab.
45.	or/35-44
46.	Clinical study/
47.	Observational study/
48.	family study/
49.	longitudinal study/
50.	retrospective study/
51.	prospective study/
52.	cohort analysis/
53.	follow-up/
54.	cohort*.ti,ab.
55.	53 and 54
56.	(cohort adj (study or studies or analys* or data)).ti,ab.
57.	((follow up or observational or uncontrolled or non randomi#ed or epidemiologic*) adj (study or studies or data)).ti,ab.
58.	((longitudinal or retrospective or prospective or cross sectional) and (study or studies or review or analys* or cohort* or data)).ti,ab.
59.	(before adj2 after adj2 (study or studies or data)).ti,ab.
60.	exp case control study/
61.	case control*.ti,ab.
62.	cross-sectional study/
63.	(cross sectional and (study or studies or review or analys* or cohort* or data)).ti,ab.
64.	or/46-52,55-63
65.	24 and (34 or 45 or 64)

1 Cochrane Library (Wiley) search terms

#1.	MeSH descriptor: [Gout] explode all trees
#2.	gout*:ti,ab
#3.	toph*:ti,ab
#4.	podagra:ti,ab
#5.	pseudogout:ti,ab

πο. ()

B.21 Health Economics literature search strategy

- 2 Health economic evidence was identified by conducting a broad search relating to a Gout
- 3 population in NHS Economic Evaluation Database (NHS EED this ceased to be updated
- 4 after March 2015) and the Health Technology Assessment database (HTA this ceased to
- 5 be updated after March 2018). NHS EED and HTA databases are hosted by the Centre for
- 6 Research and Dissemination (CRD). Additional searches were run on Medline and Embase
- 7 for health economics studies and quality of life studies.

8 Table 13: Database date parameters and filters used

Database	Dates searched	Search filter used
Medline	Health Economics 1 January 2014 – 14 June 2021 Quality of Life 1946 – 14 June 2021	Health economics studies Quality of life studies Exclusions (animal studies, letters, comments)
Embase	Health Economics 1 January 2014 – 14 June 2021 Quality of Life 1974 – 14 June 2021	Health economics studies Quality of life studies Exclusions (animal studies, letters, comments)
Centre for Research and Dissemination (CRD)	HTA - Inception – 31 March 2018 NHSEED - Inception to March 2015	None

9 Medline (Ovid) search terms

reunne	edille (Ovid) search terms	
1.	exp Gout/	
2.	gout*.ti,ab.	
3.	toph*.ti,ab.	
4.	Uric Acid/	
5.	uric acids*.ti,ab.	
6.	(urate adj (crystal* or sodium or mono sodium)).ti,ab.	
7.	hyperuricemia/	
8.	(hyperuric* or hyper uric*).ti,ab.	
9.	podagra.ti,ab.	
10.	or/1-9	
11.	letter/	
12.	editorial/	
13.	news/	

14.	exp historical article/
15.	Anecdotes as Topic/
16.	comment/
17.	case report/
18.	(letter or comment*).ti.
19.	or/11-18
20.	randomized controlled trial/ or random*.ti,ab.
21.	19 not 20
22.	animals/ not humans/
23.	exp Animals, Laboratory/
24.	exp Animal Experimentation/
25.	exp Models, Animal/
26.	exp Rodentia/
27.	(rat or rats or mouse or mice).ti.
28.	or/21-27
29.	10 not 28
30.	limit 29 to English language
31.	Economics/
32.	Value of life/
33.	exp "Costs and Cost Analysis"/
34.	exp Economics, Hospital/
35.	exp Economics, Medical/
36.	Economics, Nursing/
37.	Economics, Pharmaceutical/
38.	exp "Fees and Charges"/
39.	exp Budgets/
40.	budget*.ti,ab.
41.	cost*.ti.
42.	(economic* or pharmaco?economic*).ti.
43.	(price* or pricing*).ti,ab.
44.	(cost* adj2 (effective* or utilit* or benefit* or minimi* or unit* or estimat* or variable*)).ab.
45.	(financ* or fee or fees).ti,ab.
46.	(value adj2 (money or monetary)).ti,ab.
47.	or/31-46
48.	quality-adjusted life years/
49.	sickness impact profile/
50.	(quality adj2 (wellbeing or well being)).ti,ab.
51.	sickness impact profile.ti,ab.
52.	disability adjusted life.ti,ab.
53.	(qal* or qtime* or qwb* or daly*).ti,ab.
54.	(euroqol* or eq5d* or eq 5*).ti,ab.

55.	(qol* or hql* or hqol* or h qol* or hrqol* or hr qol*).ti,ab.
56.	(health utility* or utility score* or disutilit* or utility value*).ti,ab.
57.	(hui or hui1 or hui2 or hui3).ti,ab.
58.	(health* year* equivalent* or hye or hyes).ti,ab.
59.	discrete choice*.ti,ab.
60.	rosser.ti,ab.
61.	(willingness to pay or time tradeoff or time trade off or tto or standard gamble*).ti,ab.
62.	(sf36* or sf 36* or short form 36* or shortform 36* or shortform36*).ti,ab.
63.	(sf20 or sf 20 or short form 20 or shortform 20 or shortform20).ti,ab.
64.	(sf12* or sf 12* or short form 12* or shortform 12* or shortform12*).ti,ab.
65.	(sf8* or sf 8* or short form 8* or shortform 8* or shortform8*).ti,ab.
66.	(sf6* or sf 6* or short form 6* or shortform 6* or shortform6*).ti,ab.
67.	or/48-66
68.	30 and (47 or 67)

1 Embase (Ovid) search terms

<u>-iiibase (C</u>	ovid) search terms
1.	exp gout/
2.	gout*.ti,ab.
3.	toph*.ti,ab.
4.	exp uric acid/
5.	uric acid*.ti,ab.
6.	(urate adj (crystal* or sodium or mono sodium)).ti,ab.
7.	exp hyperuricemia/
8.	(hyperuric* or hyper uric*).ti,ab.
9.	podagra.ti,ab.
10.	or/1-9
11.	letter.pt. or letter/
12.	note.pt.
13.	editorial.pt.
14.	Case report/ or Case study/
15.	(letter or comment*).ti.
16.	or/11-15
17.	randomized controlled trial/ or random*.ti,ab.
18.	16 not 17
19.	animal/ not human/
20.	Nonhuman/
21.	exp Animal Experiment/
22.	exp Experimental animal/
23.	Animal model/
24.	exp Rodent/
25.	(rat or rats or mouse or mice).ti.
26.	or/18-25
27.	10 not 26

28.	limit 27 to English language	
29.	health economics/	
30.	exp economic evaluation/	
31.	exp health care cost/	
32.	exp fee/	
33.	budget/	
34.	funding/	
35.	budget*.ti,ab.	
36.	cost*.ti.	
37.	(economic* or pharmaco?economic*).ti.	
38.	(price* or pricing*).ti,ab.	
39.	(cost* adj2 (effective* or utilit* or benefit* or minimi* or unit* or estimat* or variable*)).ab.	
40.	(financ* or fee or fees).ti,ab.	
41.	(value adj2 (money or monetary)).ti,ab.	
42.	or/29-41	
43.	quality adjusted life year/	
44.	"quality of life index"/	
45.	short form 12/ or short form 20/ or short form 36/ or short form 8/	
46.	sickness impact profile/	
47.	(quality adj2 (wellbeing or well being)).ti,ab.	
48.	sickness impact profile.ti,ab.	
49.	disability adjusted life.ti,ab.	
50.	(qal* or qtime* or qwb* or daly*).ti,ab.	
51.	(euroqol* or eq5d* or eq 5*).ti,ab.	
52.	(qol* or hql* or hqol* or h qol* or hrqol* or hr qol*).ti,ab.	
53.	(health utility* or utility score* or disutilit* or utility value*).ti,ab.	
54.	(hui or hui1 or hui2 or hui3).ti,ab.	
55.	(health* year* equivalent* or hye or hyes).ti,ab.	
56.	discrete choice*.ti,ab.	
57.	rosser.ti,ab.	
58.	(willingness to pay or time tradeoff or time trade off or tto or standard gamble*).ti,ab.	
59.	(sf36* or sf 36* or short form 36* or shortform 36* or shortform36*).ti,ab.	
60.	(sf20 or sf 20 or short form 20 or shortform 20 or shortform20).ti,ab.	
61.	(sf12* or sf 12* or short form 12* or shortform 12* or shortform12*).ti,ab.	
62.	(sf8* or sf 8* or short form 8* or shortform 8* or shortform8*).ti,ab.	
63.	(sf6* or sf 6* or short form 6* or shortform 6* or shortform6*).ti,ab.	
64.	or/43-63	
65.	28 and (42 or 64)	

1 NHS EED and HTA (CRD) search terms

#1.	MeSH DESCRIPTOR Gout EXPLODE ALL TREES
#2.	(gout*)
#3.	(toph*)
#4.	MeSH DESCRIPTOR Uric Acid EXPLODE ALL TREES

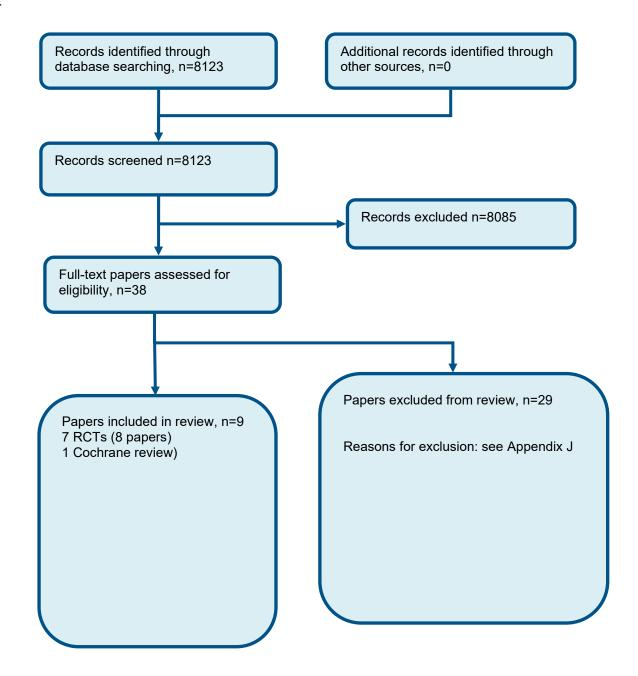
#5.	(uric acid*)
#6.	((urate near (crystal* or sodium or mono sodium)))
#7.	MeSH DESCRIPTOR Hyperuricemia EXPLODE ALL TREES
#8.	((hyperuric* or hyper uric*))
#9.	(podagra)
#10.	#1 OR #2 OR #3 OR #4 OR #5 OR #6 OR #7 OR #8 OR #9

1 Appendix C – Effectiveness evidence study selection

2 Figure 1: Flow chart of clinical study selection for the review of diet and lifestyle modifications

3 for gout

4



5

6

7

1 Appendix D – Effectiveness evidence

Study	Dietary supplements for chronic gout (Cochrane review) trial: Andrés 2014 ²
Study type	Systematic Review
Number of studies (number of participants)	2 (n=160)
Countries and setting	Conducted in New Zealand; Setting: Rheumatology clinic/ Unclear
Line of therapy	Unclear
Duration of study	Intervention + follow up: average 10 weeks (3months and 8 weeks)
Method of assessment of guideline condition	Adequate method of assessment/diagnosis: American College of Rheumatology diagnostic classification/ preliminary criteria
Stratum	Overall
Subgroup analysis within study	Not applicable: subgroup analysis was reported for whether or not patients were allopurinol naive.
Inclusion criteria	Cochrane review protocol: Types of studies: RCTs, quasi-RCTs (clinical controlled trials, CCTS) that compare dietary supplements with no supplements, placebo, another supplement or pharmacological agents for chronic gout were considered for inclusion. Only trials that were publishes as full articles or available as a full trial report were included. Types of participants: adults ages 18 years or older with a diagnosis of chronic gout. Interventions: trials were included evaluating any dietary supplement including, but not limited to, amino acids, antioxidants, PUFAs, prebiotics, vitamins, alone or in combination. All doses and administration routes were examined. Comparators could have been: placebo, no treatment, a different dietary supplement, pharmacological therapy, non-pharmacological therapy or combination therapy.

Exclusion criteria	Trials in acute gout where the aims of treatment were different, namely to reduce acute inflammation, studies that incorporated a mix of people with gout and other musculoskeletal diseases unless the results of the people with gout could be separated out for analysis.
Recruitment/selection of patients	Dalbeth: Patients were recruited from rheumatology clinics and by public advertisement. Stamp: not reported
Age, gender and ethnicity	Age - Other: Dalbeth mean (SD): 57 (16), Stamp: mean (range): 61.2 (39-86). Gender (M:F): Dalbeth: (M:F): 108/12; Stamp: (M:F): 36/4. Ethnicity: Dalbeth: Caucasian: Lactose group 70%, SMP 70%, SMP/GMP/G600 55% Overall: 58% Caucasian Stamp: New Zealand European 15 (37.5%), Other 25(62.5%)
Further population details	1. BMI: Systematic review: mixed (Dalbeth:BMI: Not stated / Unclear, Stamp: BMI: BMI 30 or over (obese)). 2. CKD stage: Mixed population (people with CKD and people without CKD) (Dalbeth: CKD stage: Not stated / Unclear; Stamp: CKD stage: People with CKD (stages 1-2)).
Indirectness of population	No indirectness
Interventions	(n=80) Intervention 1: Dietary modifications - Dietary supplementation e.g. enriched skimmed milk powder, cherry extract/concentrate, Omega-3 Polyunsaturated Fatty Acids, vitamin C. SMP/ lactose. Duration 3 months. Concurrent medication/care: none reported. Indirectness: No indirectness Further details: 1. Setting: Systematic review: mixed Comments: SMP and lactose group combined for analysis.
	(n=40) Intervention 2: Dietary modifications - Dietary supplementation e.g. enriched skimmed milk powder, cherry extract/concentrate, Omega-3 Polyunsaturated Fatty Acids, vitamin C. SMP enriched with GMP and G600 (GMP protein 1.5g (10% total protein) and G600 0.525g (3.5% of total protein weight). Duration 3 months. Concurrent medication/care: none reported. Indirectness: No indirectness Further details: 1. Setting: Systematic review: mixed
	(n=10) Intervention 3: Dietary modifications - Dietary supplementation e.g. enriched skimmed milk powder, cherry extract/concentrate, Omega-3 Polyunsaturated Fatty Acids, vitamin C. vitamin C 500mg daily. Duration 8 weeks. Concurrent medication/care: None reported. Indirectness: No indirectness Further details: 1. Setting: Systematic review: mixed Comments: People not taking allopurinol at baseline

(n=10) Intervention 4: Dietary modifications - Dietary supplementation e.g. enriched skimmed milk powder, cherry extract/concentrate, Omega-3 Polyunsaturated Fatty Acids, vitamin C. Allopurinol 50-100mg daily (dose adjustment at 4 weeks based on sUA level). Duration 8 weeks. Concurrent medication/care: None reported. Indirectness: No indirectness Further details: 1. Setting: Systematic review: mixed

Comments: People not taking allopurinol at entry

(n=10) Intervention 5: Dietary modifications - Dietary supplementation e.g. enriched skimmed milk powder, cherry extract/concentrate, Omega-3 Polyunsaturated Fatty Acids, vitamin C. Vitamin C 500mg daily(added to stable dose of allopurinol). Duration 8 weeks. Concurrent medication/care: Stable dose of allopurinol. Indirectness: No indirectness Further details: 1. Setting: Systematic review: mixed

Comments: People taking allopurinol at baseline

(n=10) Intervention 6: Dietary modifications - Dietary supplementation e.g. enriched skimmed milk powder, cherry extract/concentrate, Omega-3 Polyunsaturated Fatty Acids, vitamin C. Allopurinol 50-100mg daily (increased the allopurinol dose, no specified dose scheme). Duration 8 weeks. Concurrent medication/care: None reported. Indirectness:

Further details: 1. Setting: Systematic review: mixed Comments: People taking allopurinol at baseline

Funding

Other (Dalbeth 2012 was funded by LactoPharma (a joint venture between Fonterra Ld, Fonterra R&D Ltd and Auckland UniServices Ltd) and the New Zealand government Foundation for Research science and Technology. Barbara Kuhn-Sherlock, Alastair MAcGibbonand Kate Palamo are employees of Fonterra Co-operative group Ltd. AlastairMacGibbon, Nicola Dalbeth and KAte Palamo are named inventors on a patent application related to milk products and gout, although it says that 'data analysis was completed by a biostatistician independent of the study sponsors'.

Stamp was independent research carried out with no relation to vitamin C or allopurinol producers.

RESULTS (NUMBERS ANALYSED) AND RISK OF BIAS FOR COMPARISON: SMP/ GMP/ G600 versus SMP/ LACTOSE (CONTROL)

Protocol outcome 1: Quality of life medium-term (3 to 12 months)

- Actual outcome: HAQ-II Physical function at 3 months; Group 1: mean 0.08 (SD 0.23); n=35, Group 2: mean 0.11 (SD 0.319); n=69; Health assessment questionnaire (HAQ-II) 0-3 Top=High is poor outcome

Risk of bias: All domain - Low, Selection - Low, Blinding - Low, Incomplete outcome data - Low, Outcome reporting - Low, Measurement - Low, Crossover - Low, Subgroups - Low, Other 1 - Low; Indirectness of outcome: No indirectness; Blinding details: Dalbeth study was blinded, Stamp was open-label.; Group 1 Number missing: 5, Reason: unclear; Group 2 Number missing: 11, Reason: unclear

Protocol outcome 2: Pain short-term medium-term (3 to 12 months)

- Actual outcome: Pain during gout flares at 3 months; Group 1: mean -1.97 (SD 2.28); n=40, Group 2: mean -0.94 (SD 2.25); n=-80; Likert scale 0-10 Top=High is poor outcome

Risk of bias: All domain - Low, Selection - Low, Blinding - Low, Incomplete outcome data - Low, Outcome reporting - Low, Measurement - Low, Crossover - Low, Subgroups - Low, Other 1 - Low; Indirectness of outcome: No indirectness; Blinding details: Dalbeth study was blinded, Stamp was open-label.; Group 1 Number missing: 0; Group 2 Number missing: 0

Protocol outcome 3: Frequency of flares medium-term (3 to 12 months)

- Actual outcome: Number of gout flares per month at After 3 months; Group 1: mean 0.4928 (SD 1.52); n=40, Group 2: mean 0.7 (SD 1.28); n=80
Risk of bias: All domain - Low, Selection - Low, Blinding - Low, Incomplete outcome data - Low, Outcome reporting - Low, Measurement - Low, Crossover - Low, Subgroups - Low, Other 1 - Low; Indirectness of outcome: No indirectness; Blinding details: Dalbeth study was blinded, Stamp was open-label.; Group 1 Number missing: 0; Group 2
Number missing: 0

Protocol outcome 4: Proportion of participants who reach serum urate target level medium-term (3 to 12 months)

- Actual outcome: Serum urate reduction at 3 months; Group 1: mean 0.0248 (SD 0.0668); n=33, Group 2: mean -0.01 (SD 0.0686); n=69
Risk of bias: All domain - Low, Selection - Low, Blinding - Low, Incomplete outcome data - Low, Outcome reporting - Low, Measurement - Low, Crossover - Low, Subgroups - Low, Other 1 - Low; Indirectness of outcome: No indirectness; Blinding details: Dalbeth study was blinded, Stamp was open-label.; Group 1 Number missing: 7; Group 2
Number missing: 11

Protocol outcome 5: Total adverse events (3 to 12 months)

- Actual outcome: Withdrawal due to adverse events at 3 months; Group 1: 7/40, Group 2: 11/80

Risk of bias: All domain - Low, Selection - Low, Blinding - Low, Incomplete outcome data - Low, Outcome reporting - Low, Measurement - Low, Crossover - Low, Subgroups - Low, Other 1 - Low; Indirectness of outcome: No indirectness; Blinding details: Dalbeth study was blinded, Stamp was open-label.; Group 1 Number missing: 0; Group 2 Number missing: 0

RESULTS (NUMBERS ANALYSED) AND RISK OF BIAS FOR COMPARISON: VITAMIN C 500MG DAILY (PEOPLE NOT ALREADY TAKING ALLOPURINOL) versus ALLOPURINOL 50-100MG DAILY (PEOPLE NOT ALREADY TAKING ALLOPURINOL)

Protocol outcome 1: Proportion of participants who reach serum urate target level medium-term (3 to 12 months)

- Actual outcome: Serum urate reduction at 8 weeks; Group 1: mean -0.004 (SD 0.0791); n=10, Group 2: mean -0.15 (SD 0.0791); n=10

Risk of bias: All domain - Low, Selection - Low, Blinding - Low, Incomplete outcome data - Low, Outcome reporting - Low, Measurement - Low, Crossover - Low, Subgroups - Low, Other 1 - Low; Indirectness of outcome: No indirectness; Baseline details: Not reported in risk of bias; Blinding details: Dalbeth study was blinded, Stamp was open-

label.; Group 1 Number missing: 0; Group 2 Number missing: 0

RESULTS (NUMBERS ANALYSED) AND RISK OF BIAS FOR COMPARISON: VITAMIN C 500MG DAILY (PEOPLE ALREADY TAKING ALLOPURINOL) versus ALLOPURINOL 50-100MG DAILY (PEOPLE ALREADY TAKING ALLOPURINOL)

Protocol outcome 1: Proportion of participants who reach serum urate target level short-term (less than 3 months)

- Actual outcome: Serum urate reduction at 8 weeks; Group 1: mean -0.03 (SD 0.0759); n=10, Group 2: mean -0.09 (SD 0.0791); n=10

Risk of bias: All domain - Low, Selection - Low, Blinding - Low, Incomplete outcome data - Low, Outcome reporting - Low, Measurement - Low, Crossover - Low, Subgroups - Low, Other 1 - Low; Indirectness of outcome: No indirectness; Blinding details: Dalbeth study was blinded, Stamp was open-label.; Group 1 Number missing: 0; Group 2 Number missing: 0

ROBIS quality assessment of systematic reviews

Study eligibility criteria: low concerns

Identification and selection of studies: low concerns

Data collection and study appraisal: low concerns

Synthesis and findings: low concerns

Risk of bias in the review: low concerns

Protocol outcomes not reported by the study

Quality of life short-term (less than three months) at Define; Quality of life Long-term (more than 12 months) at Define; Pain short-term (less than 3 months) at Define; Pain short-term Long-term (more than 12 months) at Define; Joint swelling/inflammation short-term (less than 3 months) at Define; Joint swelling/inflammation medium-term (3 to 12 months) at Define; Joint swelling/inflammation long-term (more than 12 months) at Define; Joint tenderness short-term (less than 3 months) at Define; Joint tenderness medium-term (3 to 12 months) at Define; Frequency of flares short-term (less than 3 months) at Define; Frequency of flares short-term (less than 3 months) at Define; Frequency of flares long-term (more than 12 months) at Define; Patient global assessment of treatment success medium-term (3 to 12 months) at Define; Patient global assessment of treatment success long-term (more than 12 months) at Define; Proportion of participants who reach serum urate target level long-term (more than 12 months) at Define; Radiographic joint damage (less than 3 months) at Define; Radiographic joint damage (3 to 12 months) at Define; Radiographic joint damage (more than 12 months) at Define; Renal stones (less than 3 months) at Define; Renal stones (less than 3 months) at Define; Tophi short-term (less than 3 months) at Define; Total adverse events (less than 3 months) at Define; Tophi

medium-term (3 to 12 months) at Define; Tophi long-term (more than 12 months) at Define; Admissions (hospital and A&E/urgent care) short-term (less than 3 months) at Define; Admissions (hospital and A&E/urgent care) medium-term (3 to 12 months) at Define; Admissions (hospital and A&E/urgent care) long-term (more than 12 months) at Define; GP visits short-term (less than 3 months) at Define; GP visits medium-term (3 to 12 months) at Define; GP visits long-term (more than 12 months) at Define; Total adverse events (more than 12 months) at Define

1

2

Study	Dalbeth 2012 ¹⁰
Study type	RCT (Patient randomised; Parallel)
Number of studies (number of participants)	1 (n=120)
Countries and setting	Conducted in New Zealand; Setting: Patients were recruited from rheumatology clinics and by public advertisement in Auckland, New Zealand from July 2009 to June 2010 (final study visit October 2010).
Line of therapy	Adjunctive to current care
Duration of study	Intervention + follow up: 3 months
Method of assessment of guideline condition	Adequate method of assessment/diagnosis: diagnosis of gout according to the American College of Rheumatology diagnostic classification
Stratum	Overall
Subgroup analysis within study	Not applicable
Inclusion criteria	All patients were aged ≥18 years old, had a diagnosis of gout (according to the American College of Rheumatology diagnostic classification) and were experiencing frequent gout flares at the time of study enrolment (at least two flares in the preceding 4 months).

Exclusion criteria	Lactose intolerance and severe renal impairment (estimated glomerular filtration rate (eGFR) <30 ml/min). One hundred and thirty-one patients were screened.
Age, gender and ethnicity	Age - Mean (SD): Lactose group: 56 (17), SMP: 56 (12), SMP/GMP/G600: 56 (13). Gender (M:F): 108/12. Ethnicity: Caucasian: Lactose group 70%, SMP 70%, SMP/GMP/G600 55%
Further population details	1. BMI: Not stated / Unclear 2. CKD stage: Not stated / Unclear
Indirectness of population	No indirectness
Interventions	(n=40) Intervention 1: Dietary modifications - Dietary supplementation e.g. enriched skimmed milk powder, cherry extract/concentrate, Omega-3 Polyunsaturated Fatty Acids, vitamin C. Lactose powder. Each intervention was a cream-coloured powder administered daily as a 250 ml vanilla flavoured shake mixed in water by the patient using a wand blender. The lactose content of the lactose powder control was chosen to parallel the amount found in the SMP study products. Duration 3 months. Concurrent medication/care: Qualifying participants entered a 1-month run-in phase during which all completed a gout flare diary. Those returning a completed diary proceeded to randomisation. Medication use at baseline, n(%): allopurinol 21 (53%), colchicine 12 (30%), prednisolone 4 (10%), NSAID 11 (28%), diuretic 2 (5%). Indirectness: No indirectness. Further details: 1. Setting: Not applicable (tertiary medical centre).
	(n=40) Intervention 2: Dietary modifications - Dietary supplementation e.g. enriched skimmed milk powder, cherry extract/concentrate, Omega-3 Polyunsaturated Fatty Acids, vitamin C. Skim milk powder (SMP). The amount of SMP used in the SMP formulations was adjusted to give a total protein content of 15 g. Duration 3 months. Concurrent medication/care: Qualifying participants entered a 1-month run-in phase during which all completed a gout flare diary. Those returning a completed diary proceeded to randomisation. Medication use at baseline: allopurinol 22(55%), colchicine 7 (18%), prednisolone 8 (20%), NSAID 10(25%), diuretic 1 (2.5%). Indirectness: No indirectness. Further details: 1. Setting: Not applicable (Tertiary medical centre).
	(n=40) Intervention 3: Dietary modifications - Dietary supplementation e.g. enriched skimmed milk powder, cherry extract/concentrate, Omega-3 Polyunsaturated Fatty Acids, vitamin C. Skim milk powder (SMP) enriched with glycomacropeptide (GMP) and milk fat extract (G600) (1.5 g GMP protein (10% total protein) and 0.525 g G600 (3.5% of total protein weight)). Duration 3 months. Concurrent medication/care: Qualifying participants entered a 1-month run-in phase during which all completed a gout flare diary. Those returning a completed diary proceeded to randomisation.

	Medication use at baseline: allopurinol 22 (55%), colchicine 13 (33%), prednisolone 4 (10%), NSAID 11 (28%), diuretic 8 (20%). Indirectness: No indirectness. Further details: 1. Setting: Not applicable (Tertiary medical centre).
Funding	Study funded by industry (Funding was provided by LactoPharma (a joint venture between Fonterram Ltd, Fonterra R&D Ltd and Auckland UniServices Ltd) and the New Zealand Government Foundation for Research Science and Technology.)

RESULTS (NUMBERS ANALYSED) AND RISK OF BIAS FOR COMPARISON: DIETARY SUPPLEMENTATION E.G. ENRICHED SKIMMED MILK POWDER, CHERRY EXTRACT/CONCENTRATE, OMEGA-3 POLYUNSATURATED FATTY ACIDS, VITAMIN C versus DIETARY SUPPLEMENTATION E.G. ENRICHED SKIMMED MILK POWDER, CHERRY EXTRACT/CONCENTRATE, OMEGA-3 POLYUNSATURATED FATTY ACIDS, VITAMIN C

Protocol outcome 1: Total adverse events (3 to 12 months)

- Actual outcome: total adverse events at 3 months; Group 1: 19/40, Group 2: 20/40

Risk of bias: All domain - Low, Selection - Low, Blinding - Low, Incomplete outcome data - Low, Outcome reporting - Low, Measurement - Low, Crossover - Low; Indirectness of outcome: No indirectness; Group 1 Number missing: 0; Group 2 Number missing: 0

RESULTS (NUMBERS ANALYSED) AND RISK OF BIAS FOR COMPARISON: DIETARY SUPPLEMENTATION E.G. ENRICHED SKIMMED MILK POWDER, CHERRY EXTRACT/CONCENTRATE, OMEGA-3 POLYUNSATURATED FATTY ACIDS, VITAMIN C versus DIETARY SUPPLEMENTATION E.G. ENRICHED SKIMMED MILK POWDER, CHERRY EXTRACT/CONCENTRATE, OMEGA-3 POLYUNSATURATED FATTY ACIDS, VITAMIN C

Protocol outcome 1: Total adverse events (3 to 12 months) - Actual outcome: total adverse events at 3 months; Group 1: 19/40, Group 2: 19/40

Risk of bias: All domain - Low, Selection - Low, Blinding - Low, Incomplete outcome data - Low, Outcome reporting - Low, Measurement - Low, Crossover - Low; Indirectness of outcome: No indirectness; Group 1 Number missing: 0; Group 2 Number missing: 0

RESULTS (NUMBERS ANALYSED) AND RISK OF BIAS FOR COMPARISON: DIETARY SUPPLEMENTATION E.G. ENRICHED SKIMMED MILK POWDER, CHERRY EXTRACT/CONCENTRATE, OMEGA-3 POLYUNSATURATED FATTY ACIDS, VITAMIN C versus DIETARY SUPPLEMENTATION E.G. ENRICHED SKIMMED MILK POWDER, CHERRY EXTRACT/CONCENTRATE, OMEGA-3 POLYUNSATURATED FATTY ACIDS, VITAMIN C

Protocol outcome 1: Total adverse events (3 to 12 months)

- Actual outcome: total adverse events at 3 months; Group 1: 20/40, Group 2: 19/40

Risk of bias: All domain - Low, Selection - Low, Blinding - Low, Incomplete outcome data - Low, Outcome reporting - Low, Measurement - Low, Crossover - Low; Indirectness of outcome: No indirectness; Group 1 Number missing: 0; Group 2 Number missing: 0

Protocol outcomes not reported by the study

Quality of life in short-term (less than three months); Quality of life in medium-term (3 to 12 months); Quality of life in longterm (more than 12 months); Pain in short-term (less than 3 months); Pain in short-term medium-term (3 to 12 months); Pain in short-term and long-term (more than 12 months); Joint swelling/inflammation in short-term (less than 3 months); Joint swelling/inflammation in medium-term (3 to 12 months); Joint swelling/inflammation in long-term (more than 12 months); Joint tenderness in short-term (less than 3 months); Joint tenderness in medium-term (3 to 12 months); Joint tenderness in long-term (more than 12 months); Frequency of flares in short-term (less than 3 months); Frequency of flares in medium-term (3 to 12 months; Frequency of flares in long-term (more than 12 months); Patient global assessment of treatment success shortterm (less than three months); Patient global assessment of treatment success medium-term (3 to 12 months); Patient global assessment of treatment success long-term (more than 12 months); Proportion of participants who reach serum urate target level short-term (less than 3 months); Proportion of participants who reach serum urate target level in medium-term (3 to 12 months); Proportion of participants who reach serum urate target level in long-term (more than 12 months); Radiographic joint damage (less than 3 months); Radiographic joint damage (3 to 12 months); Radiographic joint damage (more than 12 months); Renal stones (less than 3 months); Renal stones (3 to 12 months); Renal stones (more than 12 months); Tophi in short-term (less than 3 months); Total adverse events (less than 3 months); Tophi in medium-term (3 to 12 months); Tophi in long-term (more than 12 months); Admissions (hospital and A&E/urgent care) in short-term (less than 3 months); Admissions (hospital and A&E/urgent care) in medium-term (3 to 12 months); Admissions (hospital and A&E/urgent care) in long-term (more than 12 months); GP visits in short-term (less than 3 months); GP visits in medium-term (3 to 12 months); GP visits in long-term (more than 12 months); Total adverse events (more than 12 months)

Study	Holland 2015 ¹⁴
Study type	RCT (Patient randomised; Parallel)
Number of studies (number of participants)	1 (n=30)
Countries and setting	Conducted in Australia; Setting: Patients were recruited from the outpatient departments of the Royal prince Alfred and Concord Repatriation General Hospitals
Line of therapy	Not applicable
Duration of study	Intervention + follow up: 6 months
Method of assessment of guideline condition	Adequate method of assessment/diagnosis: American college of rheumatology criteria
Stratum	Overall
Subgroup analysis within study	Not applicable
Inclusion criteria	Males and females aged >18 years with history of gout as per American College of Rheumatology criteria, who were on stable dose of urate lowering therapy at target (serum urate <0.36 mmol/L), were included in the study
Exclusion criteria	Patients were excluded from the study if they were unable to communicate in English (both verbal and written, to standardise information)
Age, gender and ethnicity	Age - Median (range): Intervention group 64 (44-80), Control group 61 (38-77). Gender (M:F): 27/2. Ethnicity: not reported
Further population details	1. BMI: BMI 25 or over (overweight) (intervention 29 (23 - 35), 30 (24 - 37)). 2. CKD stage: Mixed population (people with CKD and people without CKD) (CKD: intervention group 5 (33%), control group 5(33%)).
Indirectness of population	No indirectness

Interventions

(n=14) Intervention 1: Dietary modifications - Change in dietary patterns e.g. DASH, Mediterranean diets, dietary pattern based on gout management guidelines. Comprehensive dietary advice. In addition to the advice given to control group, the intervention group received dietary advice in line with British Society for Rheumatology guidelines for the management of gout. the advice recommended: (1) reducing red meat intake, and avoiding offal, shellfish and yeast extract; and (2) including low fat dairy products, vegetables and cherries and the potential benefit of coffee and vitamin C. Duration 6 months. Concurrent medication/care: Allopurinol dose, mean (range) (mg) - 415 (200-900)mg. Indirectness: No indirectness Further details: 1. Setting: Hospital/secondary (secondary).

(n=15) Intervention 2: Dietary modifications - Change in dietary patterns e.g. DASH, Mediterranean diets, dietary pattern based on gout management guidelines. The control group received advice regarding the importance of compliance with drug therapy, the benefit of weight loss and exercise (achieve ideal body weight) and the benefit of reduced alcohol intake. They were also advised on target urate concentration. Duration 6 months. Concurrent medication/care: Allopurinol dose at baseline, mean (range) (mg) - 525 (100-900). Indirectness: No indirectness. Further details: 1. Setting: Hospital/secondary (secondary).

Funding

Funding not stated

RESULTS (NUMBERS ANALYSED) AND RISK OF BIAS FOR COMPARISON: CHANGE IN DIETARY PATTERNS E.G. DASH, MEDITERRANEAN DIETS, DIETARY PATTERN BASED ON GOUT MANAGEMENT GUIDELINES VERSUS CHANGE IN DIETARY PATTERNS E.G. DASH, MEDITERRANEAN DIETS, DIETARY PATTERN BASED ON GOUT MANAGEMENT GUIDELINES

Protocol outcome 1: Frequency of flares in medium-term (3 to 12 months)

- Actual outcome: Flares at 6 months; Group 1: 2/14, Group 2: 1/15

Risk of bias: All domain - High, Selection - Low, Blinding - Low, Incomplete outcome data - High, Outcome reporting - Low, Measurement - Low, Crossover - Low, Comments - study reports that one patient was excluded during the study due to development of tumour lysis and two dropped out. unclear how many missing in each group. study also states that 30 patients were randomised however baseline details are only reported for 29 patients; Indirectness of outcome: No indirectness; Group 1 Number missing: unclear; Group 2 Number missing: unclear

Protocol outcome 2: Proportion of participants who reach serum urate target level in medium-term (3 to 12 months)

- Actual outcome: Serum urate level (change score) at 6 months; Group 1: mean 0.3 mmol/L (SD 0.08); n=14, Group 2: mean 0.27 mmol/L (SD 0.07); n=15
Risk of bias: All domain - High, Selection - Low, Blinding - Low, Incomplete outcome data - High, Outcome reporting - Low, Measurement - Low, Crossover - Low, Comments - study reports that one patient was excluded during the study due to development of tumour lysis and two dropped out. unclear how many missing in each group. study also states that 30 patients were randomised however baseline details are only reported for 29 patients; Indirectness of outcome: No indirectness; Group 1 Number missing: unclear; Group 2 Number missing: unclear

Protocol outcomes no	t reported by the
study	

Quality of life in short-term (less than three months); Quality of life in medium-term (3 to 12 months); Quality of life in long-term (more than 12 months); Pain in short-term (less than 3 months); Pain in short-term medium-term (3 to 12 months); Pain in shortterm and long-term (more than 12 months); Joint swelling/inflammation in short-term (less than 3 months; Joint swelling/inflammation in medium-term (3 to 12 months); Joint swelling/inflammation in long-term (more than 12 months); Joint tenderness in short-term (less than 3 months); Joint tenderness in medium-term (3 to 12 months); Joint tenderness in long-term (more than 12 months); Frequency of flares in short-term (less than 3 months); Frequency of flares in long-term (more than 12 months); Patient global assessment of treatment success in short-term (less than three months); Patient global assessment of treatment success in medium-term (3 to 12 months); Patient global assessment of treatment success in long-term (more than 12 months); Proportion of participants who reach serum urate target level in short-term (less than 3 months); Proportion of participants who reach serum urate target level in long-term (more than 12 months); Radiographic joint damage (less than 3 months); Radiographic joint damage (3 to 12 months); Radiographic joint damage (more than 12 months); Renal stones (less than 3 months); Renal stones (3 to 12 months); Renal stones (more than 12 months); Tophi in short-term (less than 3 months); Total adverse events (less than 3 months); Tophi in medium-term (3 to 12 months); Tophi in long-term (more than 12 months); Admissions (hospital and A&E/urgent care) in short-term (less than 3 months); Admissions (hospital and A&E/urgent care) in medium-term (3 to 12 months); Admissions (hospital and A&E/urgent care) in long-term (more than 12 months); GP visits in short-term (less than 3 months); GP visits in medium-term (3 to 12 months); Total adverse events (3 to 12 months); GP visits in long-term (more than 12 months); Total adverse events (more than 12 months)

Study	Juraschek 2021 ¹⁷
Study type	RCT (Patient randomised; Crossover)

Number of studies (number of participants)	RCT (Patient randomised; Crossover)
Countries and setting	1 (n=43)
Line of therapy	Conducted in USA; Setting: primary care
Duration of study	Not applicable
Method of assessment of guideline condition	Intervention + follow up: 4 weeks
Stratum	Adequate method of assessment/diagnosis
Subgroup analysis within study	Overall
Inclusion criteria	Eligible participants were community-dwelling adults, aged ≥18 years, with a self-reported diagnosis of gout and a SU concentration ≥7 mg/dL. Gout was based on self-report in response to the question "Has a physician told you that you have gout?"
Exclusion criteria	Exclusion criteria included: active use of or plans for urate lowering therapy, excessive alcohol use, stage 4 or 5 chronic kidney disease, unstable medication use (steroid, lipid-lowering, or antihypertensive agents), active prescriptions of warfarin or insulin, major gastrointestinal conditions affecting food absorption, or inability to store food at home
Recruitment/selection of patients	Participants were recruited by identifying patients with a diagnosis of gout in the Johns Hopkins Medicine medical record, newspaper advertisements, Facebook advertisements, and mass mailings to adults living in the communities surrounding the research centre. After completion of two in-person visits at the Johns Hopkins ProHealth Clinical Research Unit (Woodlawn, Maryland, US.
Age, gender and ethnicity	Age - Mean (SD): 59/12.1. Gender (M/F): 35/8. Ethnicity: Not reported
Further population details	1. BMI: BMI 30 or over (obese) (33.5 (6.8)). 2. CKD stage: Mixed population (people with CKD and people without CKD) (eGFR, mL/min 1.73 mm2 = 78.7(16.1)).
Indirectness of population	No indirectness

Interventions

(n=22) Intervention 1: Dietary modifications - Change in dietary patterns e.g. DASH, Mediterranean diets, dietary pattern based on gout management guidelines.

Dietitian directed DASH groceries - During the DDG intervention, participants participated in a one-on-one session with a dietitian at the initiation of the intervention, followed by weekly phone calls thereafter. The educational content of these sessions was restricted to instructions to eat the study foods and avoid non-study foods During the DDG assignment, participants were allotted a stipend of \$105/week for the purchase of food (i.e., \$15/day). We primarily used Amazon Fresh (Seattle, Washington, USA) to order and deliver foods to the ProHealth research centre for weekly pick-up by the participant. DASH diet 5–7 servings/day of grains, 4 servings/day of fruit, 4 servings/day of vegetables, 1–2 servings/day of lean meat (poultry/fish), 2 servings/day of low fat dairy, and <0.5 servings/day of high fibre foods (nuts, seeds, legumes). During the DDG period, participants were also asked to restrict alcohol, sugar-sweetened beverages (no soda, no juice), sweets, red meat, organ meats, and shellfish. Food orders were selected to be low in fat, saturated fat, and cholesterol, consistent with the original DASH diet. We also focused on groceries consistent with consuming less than 2300 mg of sodium a day. Duration 4 weeks. Concurrent medication/care: Diuretic use 27 %, losartan use 18%, Colchicine use 14%, NSAID's 14%. Indirectness: No indirectness. Further details: 1. Setting: Primary/community

(n=21) Intervention 2: Dietary modifications - Change in dietary patterns e.g. DASH, Mediterranean diets, dietary pattern based on gout management guidelines. Self-directed groceries. Duration 4 weeks. Concurrent medication/care: Diuretic use 29 %, losartan use 24%, Colchicine use 19%, NSAID's 14%. Indirectness: No indirectness. Further details: 1. Setting: Primary/community

(n=22) Intervention 3: Dietary modifications - Change in dietary patterns e.g. DASH, Mediterranean diets, dietary pattern based on gout management guidelines. Dietitian directed DASH groceries/Self-directed groceries - During the DDG intervention, participants participated in a one-on-one session with a dietitian at the initiation of the intervention, followed by weekly phone calls thereafter. The educational content of these sessions was restricted to instructions to eat the study foods and avoid non-study foods During the DDG assignment, participants were allotted a stipend of \$105/week for the purchase of food (i.e., \$15/day). We primarily used Amazon Fresh (Seattle, Washington, USA) to order and deliver foods to the ProHealth research centre for weekly pick-up by the participant. DASH diet 5–7 servings/day of grains, 4 servings/day of fruit, 4 servings/day of vegetables, 1–2 servings/day of lean meat (poultry/fish), 2 servings/day of low fat dairy, and <0.5 servings/day of high-fibre foods (nuts, seeds, legumes). During the DDG period, participants were also asked to restrict alcohol, sugar-sweetened beverages (no soda, no juice), sweets, red meat, organ meats, and shellfish. Food orders were selected to be low in fat, saturated fat, and cholesterol, consistent with the original DASH diet. We also focused on groceries consistent with consuming less than 2300 mg of sodium a day. After 4 weeks patients crossed over to self-directed groceries. Duration 8 weeks. Concurrent medication/care: Period 1 - Diuretic use 27 %, losartan use 18%, Colchicine use 14%, NSAID's 14%. period 2 not stated. Indirectness: No indirectness Further details: 1. Setting: Primary/community

(n=21) Intervention 4: Dietary modifications - Change in dietary patterns e.g. DASH, Mediterranean diets, dietary pattern based

on gout management guidelines. Self-directed groceries/Dietitian directed DASH groceries - after 4 weeks on self-directed groceries patients crossed over dietitian-directed groceries. During the DDG intervention, participants participated in a one-on-one session with a dietitian at the initiation of the intervention, followed by weekly phone calls thereafter. The educational content of these sessions was restricted to instructions to eat the study foods and avoid non-study foods During the DDG assignment, participants were allotted a stipend of \$105/week for the purchase of food (i.e., \$15/day). We primarily used Amazon Fresh (Seattle, Washington, USA) to order and deliver foods to the ProHealth research centre for weekly pick-up by the participant. DASH diet 5–7 servings/day of grains, 4 servings/day of fruit, 4 servings/day of vegetables, 1–2 servings/day of lean meat (poultry/fish), 2 servings/day of low fat dairy, and <0.5 servings/day of high fibre foods (nuts, seeds, legumes). During the DDG period, participants were also asked to restrict alcohol, sugar-sweetened beverages (no soda, no juice), sweets, red meat, organ meats, and shellfish. Food orders were selected to be low in fat, saturated fat, and cholesterol, consistent with the original DASH diet. We also focused on groceries consistent with consuming less than 2300 mg of sodium a day. Duration 8 weeks. Concurrent medication/care: Period 1: Diuretic use 29 %, losartan use 24%, Colchicine use 19%, NSAID's 14% Period 2 not reported. Indirectness: No indirectness

Further details: 1. Setting: Primary/community

Interventions 3 and 4 were not included as it was a cross-over study with no wash-out period, therefore there could be carry over from the previous interventions.

Funding

Academic or government funding (S.P.J. is supported by a NIH/NHLBI K23HL135273. DIGO was supported by a grant from the Rheumatology Research Foundation. K. A. Carson's work on the project was funded by the Johns Hopkins Institute for Clinical and Translational Research, under grant number UL1 TR003098 from the National Centre for Advancing Translational Sciences, a component of the National Institutes of Health (NIH) and the NIH Roadmap for Medical Research. HKC is supported by NIH grant P50AR060772

RESULTS (NUMBERS ANALYSED) AND RISK OF BIAS FOR COMPARISON: CHANGE IN DIETARY PATTERNS E.G. DASH, MEDITERRANEAN DIETS, DIETARY PATTERN BASED ON GOUT MANAGEMENT GUIDELINES versus CHANGE IN DIETARY PATTERNS E.G. DASH, MEDITERRANEAN DIETS, DIETARY PATTERN BASED ON GOUT MANAGEMENT GUIDELINES

Protocol outcome 1: Proportion of participants who reach serum urate target level short-term (less than 3 months)

- Actual outcome: Serum urate level, change from baseline at 4 weeks; Group 1: mean -0.55 mg/dL (SD 1.16); n=22, Group 2: mean 0 mg/dL (SD 1.03); n=21

Risk of bias: All domain - High, Selection - Low, Blinding - High, Incomplete outcome data - Low, Outcome reporting - Low, Measurement - Low, Crossover - Low; Indirectness of outcome: No indirectness; Group 1 Number missing: 0; Group 2 Number missing: 0

RESULTS (NUMBERS ANALYSED) AND RISK OF BIAS FOR COMPARISON: CHANGE IN DIETARY PATTERNS E.G. DASH, MEDITERRANEAN DIETS, DIETARY PATTERN BASED ON GOUT MANAGEMENT GUIDELINES versus CHANGE IN DIETARY PATTERNS E.G. DASH, MEDITERRANEAN DIETS, DIETARY PATTERN BASED ON GOUT MANAGEMENT GUIDELINES

Protocol outcome 1: Proportion of participants who reach serum urate target level short-term (less than 3 months)

- Actual outcome: Serum urate level, change from baseline at 8 weeks; Group 1: mean -0.48 mg/dL (SD 1.18); n=22, Group 2: mean -0.05 mg/dL (SD 1.01); n=21

Risk of bias: All domain - Very high, Selection - Low, Blinding - High, Incomplete outcome data - Low, Outcome reporting - Low, Measurement - Low, Crossover - High; Indirectness of outcome: No indirectness; Group 1 Number missing: 0; Group 2 Number missing: 0

Protocol outcomes not reported by the study

Quality of life in short-term (less than three months); Quality of life medium-term (3 to 12 months); Quality of life in long-term (more than 12 months); Pain in short-term (less than 3 months); Pain in short-term and medium-term (3 to 12 months); Pain in short-term and long-term (more than 12 months); Joint swelling/inflammation in short-term (less than 3 months); Joint swelling/inflammation medium-term (3 to 12 months); Joint swelling/inflammation in long-term (more than 12 months); Joint tenderness short-term (less than 3 months); Joint tenderness in medium-term (3 to 12 months); Joint tenderness in long-term (more than 12 months); Frequency of flares in short-term (less than 3 months); Frequency of flares in medium-term (3 to 12 months); Frequency of flares in long-term (more than 12 months); Patient global assessment of treatment success in short-term (less than three months); Patient global assessment of treatment success in medium-term (3 to 12 months); Patient global assessment of treatment success in long-term (more than 12 months); Proportion of participants who reach serum urate target level in medium-term (3 to 12 months); Proportion of participants who reach serum urate target level in long-term (more than 12 months); Radiographic joint damage (less than 3 months); Radiographic joint damage (3 to 12 months); Radiographic joint damage (more than 12 months); Renal stones (less than 3 months); Renal stones (3 to 12 months); Renal stones (more than 12 months); Tophi short-term (less than 3 months); Total adverse events (less than 3 months); Tophi in medium-term (3 to 12 months); Tophi in long-term (more than 12 months); Admissions (hospital and A&E/urgent care) in short-term (less than 3 months); Admissions (hospital and A&E/urgent care) medium-term (3 to 12 months); Admissions (hospital and A&E/urgent care) in long-term (more than 12 months); GP visits in short-term (less than 3 months); GP visits in medium-term (3 to 12 months); Total adverse events (3 to 12 months); GP visits in long-term (more than 12 months); Total adverse events (more than 12 months)

Study (subsidiary papers)	Schlesinger 2012 ³²
Study type	RCT (Patient randomised; Parallel)
Number of studies (number of participants)	1 (n=18)
Countries and setting	Conducted in USA; Setting: Unclear/not stated
Line of therapy	Not applicable
Duration of study	Intervention + follow up: 4 months
Method of assessment of guideline condition	Adequate method of assessment/diagnosis: MSU crystal- proven gout
Stratum	Overall
Subgroup analysis within study	Not applicable
Inclusion criteria	Eighteen patients with MSU crystal- proven gout were entered into this study.
Exclusion criteria	Not stated
Age, gender and ethnicity	Age - Median (range): 56.43 (28-75). Gender (M:F): not reported. Ethnicity: Caucasian 11, Asian 1, Hispanic 1, African American 1
Further population details	1. BMI: BMI 30 or over (obese) (mean (SE) - 30.02(0.84). 2. CKD stage: Not stated / Unclear
Indirectness of population	No indirectness
Interventions	(n=9) Intervention 1: Dietary modifications - Dietary supplementation e.g. enriched skimmed milk powder, cherry extract/concentrate, Omega-3 Polyunsaturated Fatty Acids, vitamin C. Cherry juice - patients received a tablespoon of cherry juice concentrate twice daily. Duration 4 months. Concurrent medication/care: 3 of 9 patients (33%) were taking allopurinol

(100-500 mg daily). Five patients (55%) in group A taking NSAIDs chronically (Celcoxib n=3; indomethacin n=2) discontinued NSAIDs within 60 days of starting cherry juice. Indirectness: No indirectness Further details: 1. Setting: Not stated / Unclear

(n=5) Intervention 2: Dietary modifications - Dietary supplementation e.g. enriched skimmed milk powder, cherry extract/concentrate, Omega-3 Polyunsaturated Fatty Acids, vitamin C. Pomegranate juice - patients received a tablespoon of pomegranate juice concentrate twice daily. Duration 4 months. Concurrent medication/care: 2 of 5 patients were taking allopurinol (100-500 mg daily). Indirectness: No indirectness Further details: 1. Setting: Not stated / Unclear

Funding

Equipment / drugs provided by industry (The prospective RCT was supported by a grant from Brownwood Acres Foods.)

RESULTS (NUMBERS ANALYSED) AND RISK OF BIAS FOR COMPARISON: DIETARY SUPPLEMENTATION E.G. ENRICHED SKIMMED MILK POWDER, CHERRY EXTRACT/CONCENTRATE, OMEGA-3 POLYUNSATURATED FATTY ACIDS, VITAMIN C VERSUS DIETARY SUPPLEMENTATION E.G. ENRICHED SKIMMED MILK POWDER, CHERRY EXTRACT/CONCENTRATE, OMEGA-3 POLYUNSATURATED FATTY ACIDS, VITAMIN C

Protocol outcome 1: Frequency of flares medium-term (3 to 12 months)

- Actual outcome: Flares - number of flares at 4 months; Group 1: 7/9, Group 2: 6/5

Risk of bias: All domain - Low, Selection - Low, Blinding - High, Incomplete outcome data - Low, Outcome reporting - Low, Measurement - Low, Crossover - Low; Indirectness of outcome: No indirectness; Group 1 Number missing: 0; Group 2 Number missing: 0

- Actual outcome: Flares - number of people with at least 1 gout flare at 4 months; Group 1: 4/9, Group 2: 4/5

Risk of bias: All domain - High, Selection - Low, Blinding - High, Incomplete outcome data - Low, Outcome reporting - Low, Measurement - Low, Crossover - Low; Indirectness of outcome: No indirectness; Group 1 Number missing: 0; Group 2 Number missing: 0

Protocol outcome 2: Proportion of participants who reach serum urate target level medium-term (3 to 12 months)

- Actual outcome: serum urate level (mg/dL) at 4 months; Group 1: mean 8.17 mg/dL (SD 3.3); n=9, Group 2: mean 6.14 mg/dL (SD 2.39); n=5

Risk of bias: All domain - High, Selection - Low, Blinding - High, Incomplete outcome data - Low, Outcome reporting - Low, Measurement - Low, Crossover - Low; Indirectness of outcome: No indirectness; Group 1 Number missing: 0; Group 2 Number missing: 0

Protocol outcomes not reported by the study Quality of life in short-term (less than three months); Quality of life in medium-term (3 to 12 months); Quality of life in longterm (more than 12 months); Pain in short-term (less than 3 months); Pain in short-term and medium-term (3 to 12 months); Pain in short-term and long-term (more than 12 months); Joint swelling/inflammation in short-term (less than 3 months); Joint swelling/inflammation in medium-term (3 to 12 months); Joint swelling/inflammation in long-term (more than 12 months); Joint tenderness in short-term (less than 3 months); Joint tenderness in medium-term (3 to 12 months); Joint tenderness in

long-term (more than 12 months); Frequency of flares in short-term (less than 3 months); Frequency of flares in long-term (more than 12 months); Patient global assessment of treatment success in short-term (less than three months); Patient global assessment of treatment success in medium-term (3 to 12 months); Patient global assessment of treatment success in long-term (more than 12 months; Proportion of participants who reach serum urate target level in short-term (less than 3 months); Proportion of participants who reach serum urate target level in long-term (more than 12 months); Radiographic joint damage (less than 3 months); Radiographic joint damage (3 to 12 months); Radiographic joint damage (more than 12 months); Renal stones (less than 3 months); Renal stones (more than 12 months); Tophi in short-term (less than 3 months); Total adverse events (less than 3 months); Tophi in medium-term (3 to 12 months); Admissions (hospital and A&E/urgent care) in medium-term (3 to 12 months); Admissions (hospital and A&E/urgent care) in long-term (more than 12 months); GP visits in short-term (less than 3 months); Total adverse events (3 to 12 months); Total adverse events (3 to 12 months); Total adverse events (3 to 12 months); Total adverse events (6 to 12 months); Total adverse events (7 total adverse events); Total adverse events (8 to 12 months); Total adverse events (9 to 12 months); Total adverse events (12 months); Total adverse events (13 to 13 months); Total adverse events (14 to 15 months); Total adverse events (15 to 15 months)

Study (subsidiary papers)	Singh 2019 ³³ (Singh 2020 ³⁴)
Study type	RCT (Patient randomised; Parallel)
Number of studies (number of participants)	1 (n=84)
Countries and setting	Conducted in USA
Line of therapy	Not applicable
Duration of study	Intervention + follow up: 9 months
Method of assessment of guideline condition	Unclear method of assessment/diagnosis: patient self-reported physician diagnosis of gout
Stratum	Overall
Subgroup analysis within study	Not applicable
Inclusion criteria	(1) US adults aged 18 years or older; (2) a valid US mailing address and e-mail address; (3) patient self-reported physician diagnosis of gout.
Exclusion criteria	Self-reported presence of other types of inflammatory arthritis including rheumatoid arthritis or spondyloarthritis and the current use of cherry extract, juice, or concentrate.
Age, gender and ethnicity	Age - Mean (SD): Cherry extract group: 58.2 (15.5), Diet modification group: 53.6 (11.9). Gender (M:F): 61/23. Ethnicity: Cherry extract group: White 30 (73%), Black or African American 9 (22%), Asian/other/mixed 2 (5%); Diet modification group. White 27 (63%), Black or African American 12 (28%), Asian/other/mixed 4 (9%);
Further population details	1. BMI: Not stated / Unclear 2. CKD stage : Not stated / Unclear

Indirectness of population	No indirectness
Interventions	(n=41) Intervention 1: Dietary modifications - Dietary supplementation e.g. enriched skimmed milk powder, cherry extract/concentrate, Omega-3 Polyunsaturated Fatty Acids, vitamin C. Cherry extract 3,600 mg daily (3 capsules of 1200 mg each daily, each equivalent to 32 oz of cherry juice or a pound of cherries. Patients were sent the 3-month supply of cherry capsules, to each study participant at 3, 6, and 9 months, supplemented with study coordinator calls to encourage cherry extract adherence. Receipt was confirmed via e-mail or phone conversation. Duration 9 months. Concurrent medication/care: Taking allopurinol, febuxostat or probenecid at baseline 13 (33%). Indirectness: No indirectness. Further details: 1. Setting: Not stated / Unclear
	(n=43) Intervention 2: Dietary modifications - Change in dietary patterns e.g. DASH, Mediterranean diets, dietary pattern based on gout management guidelines. Diet modification. Patients were sent individualized diet recommendation (based on baseline FFQ data) to each study participant at 3, 6, and 9 months, supplemented with dietitian calls to discuss specific recommendations. Receipt was confirmed via e-mail or phone conversation. Duration 9 months. Concurrent medication/care: Taking allopurinol, febuxostat or probenecid at baseline 17(42%). Indirectness: No indirectness. Further details: 1. Setting: Not stated / Unclear
Funding	Academic or government funding (This study was funded by an intramural grant from the University of Alabama at Birmingham Centre for Outcomes and Effectiveness Research and Education/Minority Health Research Centre (principal investigator, J.A.S.) and an intramural grant from the University of Alabama at Birmingham Centre for Clinical and Translational Studies (principal investigator, J.A.S.). The funding body did not play any role in the design, collection, analysis, and interpretation of data; in the writing of the manuscript; and in the decision to submit the manuscript for publication)

RESULTS (NUMBERS ANALYSED) AND RISK OF BIAS FOR COMPARISON: DIETARY SUPPLEMENTATION E.G. ENRICHED SKIMMED MILK POWDER, CHERRY EXTRACT/CONCENTRATE, OMEGA-3 POLYUNSATURATED FATTY ACIDS, VITAMIN C versus CHANGE IN DIETARY PATTERNS E.G. DASH, MEDITERRANEAN DIETS, DIETARY PATTERN BASED ON GOUT MANAGEMENT GUIDELINES

Protocol outcome 1: Pain short-term in medium-term (3 to 12 months)

- Actual outcome: Pain - average pain score over 24 hours at 9 months; Group 1: mean 0.84 (SD 1.44); n=32, Group 2: mean 0.85 (SD 1.69); n=26 Risk of bias: All domain - Very high, Selection - Low, Blinding - Very high, Incomplete outcome data - High, Outcome reporting - Low, Measurement - Low, Crossover - Low; Indirectness of outcome: No indirectness; Group 1 Number missing: 9; Group 2 Number missing: 7

Protocol outcome 2: Frequency of flares medium-term (3 to 12 months)

- Actual outcome: Flares (proportion with any gout flare patient reported) at 9 months; Group 1: 23/41, Group 2: 28/43 Risk of bias: All domain - Very high, Selection - Low, Blinding - Very high, Incomplete outcome data - Low, Outcome reporting - Low, Measurement - Low, Crossover - Low; Indirectness of outcome: No indirectness; Group 1 Number missing: 0; Group 2 Number missing: 0

Protocol outcome 3: Patient global assessment of treatment success medium-term (3 to 12 months)

- Actual outcome: HAQ-DI. (Health assessment questionnaire-disability index) at 9 months; Group 1: mean 0.28 (SD 0.54); n=41, Group 2: mean 0.23 (SD 0.4); n=42; Comments: 0-1 mild to moderate disability; 1-2 moderate to severe disability; 2-3 severe to very severe disability.

Risk of bias: All domain - Very high, Selection - Low, Blinding - Very high, Incomplete outcome data - Low, Outcome reporting - Low, Measurement - Low, Crossover - Low; Indirectness of outcome: No indirectness; Group 1 Number missing: 0; Group 2 Number missing: 0

Protocol outcome 4: Proportion of participants who reach serum urate target level medium-term (3 to 12 months)

- Actual outcome: Serum urate level at 9 months; Group 1: mean 7.16 mg/dL (SD 1.71); n=41, Group 2: mean 7 mg/dL (SD 1.91); n=43

Risk of bias: All domain - High, Selection - Low, Blinding - High, Incomplete outcome data - Low, Outcome reporting - Low, Measurement - Low, Crossover - Low; Indirectness of outcome: No indirectness; Group 1 Number missing: 0; Group 2 Number missing: 0

- Actual outcome: Number of patients achieving sUA <6mg/dL at 9 months; Group 1: 7/34, Group 2: 8/31

Risk of bias: All domain - Very high, Selection - Low, Blinding - High, Incomplete outcome data - High, Outcome reporting - Low, Measurement - Low, Crossover - Low; Indirectness of outcome: No indirectness; Group 1 Number missing: 7; Group 2 Number missing: 12

- Actual outcome: Number of patients achieving sUA <5mg/dL at 9 months; Group 1: 2/34, Group 2: 5/31

Risk of bias: All domain - Very high, Selection - Low, Blinding - High, Incomplete outcome data - High, Outcome reporting - Low, Measurement - Low, Crossover - Low; Indirectness of outcome: No indirectness; Group 1 Number missing: 7; Group 2 Number missing: 12

Protocol outcome 5: Total adverse events (3 to 12 months)

- Actual outcome: AE - Any adverse events at 9 months; Group 1: 1/32, Group 2: 0/26; Comments: reported as a percentage

Cherry group 3.1 % N=32; Diet group 0.0% N=26. Risk of bias: All domain - Very high, Selection - Low, Blinding - High, Incomplete outcome data - High, Outcome reporting - Low, Measurement - Low, Crossover - Low;

Indirectness of outcome: No indirectness; Group 1 Number missing: 9; Group 2 Number missing: 7 - Actual outcome: AE - specific gastrointestinal adverse events at 9 months; Group 1: 9/32, Group 2: 7/26; Comments: reported as a percentage Cherry group 28.1 % N=32; Diet group 26.9% N=26

Risk of bias: All domain - Very high, Selection - Low, Blinding - High, Incomplete outcome data - High, Outcome reporting - Low, Measurement - Low, Crossover - Low; Indirectness of outcome: No indirectness; Group 1 Number missing: 9; Group 2 Number missing: 7

Protocol outcomes not reported by the study Quality of life in short-term (less than three months); Quality of life in medium-term (3 to 12 months); Quality of life in longterm (more than 12 months); Pain in short-term (less than 3 months); Pain short-term Long-term (more than 12 months); Joint swelling/inflammation in short-term (less than 3 months); Joint swelling/inflammation in medium-term (3 to 12 months); Joint swelling/inflammation in long-term (more than 12 months); Joint tenderness in short-term (less than 3 months); Joint

tenderness in medium-term (3 to 12 months); Joint tenderness in long-term (more than 12 months); Frequency of flares in short-term (less than 3 months); Frequency of flares in long-term (more than 12 months); Patient global assessment of treatment success in short-term (less than three months); Patient global assessment of treatment success in long-term (more than 12 months); Proportion of participants who reach serum urate target level in short-term (less than 3 months); Proportion of participants who reach serum urate target level in long-term (more than 12 months); Radiographic joint damage (less than 3 months); Radiographic joint damage (more than 12 months); Renal stones (less than 3 months); Renal stones (3 to 12 months); Renal stones (more than 12 months); Tophi in short-term (less than 3 months); Total adverse events (less than 3 months); Tophi in medium-term (3 to 12 months); Tophi in long-term (more than 12 months); Admissions (hospital and A&E/urgent care) in short-term (less than 3 months); Admissions (hospital and A&E/urgent care) in long-term (more than 12 months); GP visits in short-term (less than 3 months); GP visits in medium-term (3 to 12 months); GP visits in long-term (more than 12 months); Total adverse events (more than 12 months)

Study	Stamp 2013 ³⁶
Study type	RCT (Patient randomised; Parallel)
Number of studies (number of participants)	1 (n=20)
Countries and setting	Conducted in New Zealand; Setting: Unclear
Line of therapy	Not applicable
Duration of study	Intervention + follow up: 8 weeks
Method of assessment of guideline condition	Adequate method of assessment/diagnosis: American College of Rheumatology preliminary criteria
Stratum	Overall
Subgroup analysis within study	Not applicable
Inclusion criteria	Patients with gout, whose diagnosis was defined according to the American College of Rheumatology preliminary criteria and with an SU level >0.36 mmoles/liter (6 mg/dl) were recruited.
Exclusion criteria	Patients taking over-the-counter vitamin supplements were excluded
Age, gender and ethnicity	Age - Mean (range): Vit C group - 61.2(39-86), no vitamin C - 55(27 - 78). Gender (M:F): 36/4. Ethnicity: New Zealand European 15 (37.5%), Other 25(62.5%)
Further population details	1. BMI: BMI 30 or over (obese) (vitamin C (30.4(0.96), no vitamin C 32(1.5)). 2. CKD stage: People with CKD (stages 1-2)
Extra comments	None
Indirectness of population	No indirectness

Interventions

(n=10) Intervention 1: Dietary modifications - Increased intake of; coffee, dairy or vitamin C (dietary and supplementary) omega-3, Polyunsaturated Fatty Acids, rich fish, cherries, tomatoes, water. Vitamin C 500 mg per day (in patients not taking allopurinol at baseline). Duration 2 months. Concurrent medication/care: Patients not taking allopurinol at baseline. Indirectness: No indirectness. Further details: 1. Setting: Not stated / Unclear

(n=10) Intervention 2: Urate-lowering medications - xanthine oxidase inhibitors. Allopurinol up to 100mg per day. Allopurinol was started at 50mg or 100mg (in patients not taking allopurinol at baseline). Duration 2 months. Concurrent medication/care: Patients not taking allopurinol at baseline. Indirectness: No indirectness. Further details: 1. Setting: Not stated / Unclear

(n=10) Intervention 3: Dietary modifications - Increased intake of; coffee, dairy or vitamin C (dietary and supplementary)omega-3, Polyunsaturated Fatty Acids, rich fish, cherries, tomatoes, water. Vitamin C at a dosage of 500 mg/day (in patients already taking allopurinol at baseline). Duration 2 months. Concurrent medication/care: Patients already taking allopurinol at baseline. Indirectness: No indirectness. Further details: 1. Setting: Not stated / Unclear

(n=10) Intervention 4: Urate-lowering medications - xanthine oxidase inhibitors. Allopurinol increased dose. Allopurinol was increased by 50 mg or 100mg increments, at the discretion of the physician, depending on each patient's renal function and comorbidities. The dose of allopurinol was further increased at 4 weeks if the patient had not achieved the target SU level of <0.36 mmoles/litre (6mg/dl). Duration 2 months. Concurrent medication/care: Patients already taking allopurinol at baseline. Indirectness: No indirectness. Further details: 1. Setting: Not stated / Unclear

Funding

Academic or government funding (Supported by the Health Research Council of New Zealand)

RESULTS (NUMBERS ANALYSED) AND RISK OF BIAS FOR COMPARISON: INCREASED INTAKE OF; COFFEE, DAIRY OR VITAMIN C (DIETARY AND SUPPLEMENTARY) OMEGA-3, POLYUNSATURATED FATTY ACIDS, RICH FISH, CHERRIES, TOMATOES, WATER versus XANTHINE OXIDASE INHIBITORS

Protocol outcome 1: Proportion of participants who reach serum urate target level short-term (less than 3 months)

- Actual outcome: Serum urate level (in people not taking allopurinol at baseline) at 2 months; Group 1: mean -0.07 (SD 1.26); n=10, Group 2: mean -2.5 (SD 1.26); n=10 Risk of bias: All domain - Very high, Selection - High, Blinding - High, Incomplete outcome data - Low, Outcome reporting - Low, Measurement - Low, Crossover - Low; Indirectness of outcome: No indirectness; Group 1 Number missing: 0; Group 2 Number missing: 0

RESULTS (NUMBERS ANALYSED) AND RISK OF BIAS FOR COMPARISON: INCREASED INTAKE OF; COFFEE, DAIRY OR VITAMIN C (DIETARY AND SUPPLEMENTARY) OMEGA-3, POLYUNSATURATED FATTY ACIDS, RICH FISH, CHERRIES, TOMATOES, WATER. versus XANTHINE OXIDASE INHIBITORS

Protocol outcome 1: Proportion of participants who reach serum urate target level short-term (less than 3 months)

- Actual outcome: Serum urate level (in people already taking allopurinol at baseline) at 2 months; Group 1: mean -0.5 (SD 1.26); n=10, Group 2: mean -1.5 (SD 1.26); n=10 Risk of bias: All domain - Very high, Selection - High, Blinding - High, Incomplete outcome data - Low, Outcome reporting - Low, Measurement - Low, Crossover - Low; Indirectness of outcome: No indirectness; Group 1 Number missing: 0; Group 2 Number missing: 0

Protocol outcomes not reported by the study Quality of life in short-term (less than three months); Quality of life in medium-term (3 to 12 months); Quality of life in longterm (more than 12 months); Pain in short-term (less than 3 months); Pain in medium-term (3 to 12 months); Pain in long-term (more than 12 months); Joint swelling/inflammation in short-term (less than 3 months); Joint swelling/inflammation mediumterm (3 to 12 months); Joint swelling/inflammation in long-term (more than 12 months); Joint tenderness in short-term (less than 3 months); Joint tenderness in medium-term (3 to 12 months); Joint tenderness in long-term (more than 12 months); Frequency of flares in short-term (less than 3 months); Frequency of flares in medium-term (3 to 12 months); Frequency of flares in long-term (more than 12 months); Patient global assessment of treatment success in short-term (less than three months); Patient global assessment of treatment success in medium-term (3 to 12 months); Patient global assessment of treatment success in long-term (more than 12 months); Proportion of participants who reach serum urate target level in medium-term (3 to 12 months); Proportion of participants who reach serum urate target level in long-term (more than 12 months); Radiographic joint damage (less than 3 months); Radiographic joint damage (3 to 12 months); Radiographic joint damage (more than 12 months); Renal stones (less than 3 months); Renal stones (3 to 12 months); Renal stones (more than 12 months); Tophi in short-term (less than 3 months); Total adverse events (less than 3 months); Tophi in medium-term (3 to 12 months); Tophi in long-term (more than 12 months); Admissions (hospital and A&E/urgent care) in short-term (less than 3 months); Admissions (hospital and A&E/urgent care) in medium-term (3 to 12 months); Admissions (hospital and A&E/urgent care) in long-term (more than 12 months); GP visits in short-term (less than 3 months); GP visits in medium-term (3 to 12 months); Total adverse events (3 to 12 months); GP visits in long-term (more than 12 months); Total adverse events (more than 12 months)

Study	Stamp 2020 ³⁵
Study type	RCT (Patient randomised; Parallel)
Number of studies (number of participants)	(n=50)
Countries and setting	Conducted in New Zealand; Setting: Not reported.

Line of therapy	Adjunctive to current care
Duration of study	Intervention + follow up: 28 days
Method of assessment of guideline condition	Adequate method of assessment/diagnosis
Stratum	Overall
Subgroup analysis within study	Not applicable
Inclusion criteria	People with gout as defined by the ARA preliminary classification criteria for gout with a SU of >0.36 mmol/l (6 mg/dl) were recruited.
Exclusion criteria	People with type 1 diabetes and those receiving diuretics were excluded.
Recruitment/selection of patients	Recruitment was selective to ensure half the participants were receiving allopurinol and half were on no ULT.
Age, gender and ethnicity	Age - Mean (SD): Placebo group: 56.9(12.9) 7.5ml group: 63.3 (13.0), 15ml group: 61.0 (9), 22.5ml group: 56.2 (11.4), 30ml group: 60.4 (11.6). Gender (M:F): Placebo group: 9M/1F 7.5ml group: 9M/1F, 15ml group: 9M/1F, 22.5ml group: 8M/2F, 30ml group: 10M/0F. Ethnicity: Placebo group: NZ European 4, Maori/ Pacific 6; 7.5ml group: NZ European 9, Maori/ Pacific 1 15ml group: NZ European 7, Maori/ Pacific 3; 22.5ml group: NZ European 7, Maori/ Pacific 3; 30ml group: NZ European 8, Maori/ Pacific 2
Further population details	1. BMI: Systematic review: mixed (Placebo group: 30.5(9.2) 7.5ml group: 31.2(10.0), 15ml group: 28.8(3.7), 22.5ml group: 28.9 (3.2), 30ml group: 29.5(4.5)). 2. CKD stage: Mixed population (people with CKD and people without CKD) (Placebo group: 2, 7.5ml group: 0, 15ml group: 0, 22.5ml group: 0, 30ml group: 1).
Indirectness of population	No indirectness
Interventions	(n=10) Intervention 1: Dietary modifications - Dietary supplementation e.g. enriched skimmed milk powder, cherry extract/concentrate, Omega-3 Polyunsaturated Fatty Acids, vitamin C. 7.5 ml of tart cherry juice concentrate twice daily in 250ml water for 28 days. Participants were provided with cherry concentrate 946ml bottles, which contain juice from about 3000 Montmorency cherries (1 ml about 3 cherries) and about 15g sugar per 30 mls). Duration 28 days. Concurrent medication/care: 5 patients were taking allopurinol. Indirectness: No indirectness. Further details: 1. Setting: Not stated /

Unclear

(n=10) Intervention 2: Dietary modifications - Dietary supplementation e.g. enriched skimmed milk powder, cherry extract/concentrate, Omega-3 Polyunsaturated Fatty Acids, vitamin C. 15 ml of tart cherry juice concentrate twice daily in 250ml water for 28 days. Participants were provided with Cherry Concentrate 946ml bottles, which contain juice from about 3000 Montmorency cherries (1 ml about 3 cherries) and about 15g sugar per 30 mls). Duration 28 days. Concurrent medication/care: 5 patients were taking allopurinol. Indirectness: No indirectness. Further details: 1. Setting: Not stated / Unclear

(n=10) Intervention 3: Dietary modifications - Dietary supplementation e.g. enriched skimmed milk powder, cherry extract/concentrate, Omega-3 Polyunsaturated Fatty Acids, vitamin C. 22.5 ml of tart cherry juice concentrate twice daily in 250ml water for 28 days. Participants were provided with cherry concentrate 946ml bottles, which contain juice from about 3000 Montmorency cherries (1 ml about 3 cherries) and about 15g sugar per 30 mls). Duration 28 days. Concurrent medication/care: 5 patients were taking allopurinol. Indirectness: No indirectness. Further details: 1. Setting: Not stated / Unclear

(n=10) Intervention 4: Dietary modifications - Dietary supplementation e.g. enriched skimmed milk powder, cherry extract/concentrate, Omega-3 Polyunsaturated Fatty Acids, vitamin C. 30 ml of tart cherry juice concentrate twice daily in 250ml water for 28 days. Participants were provided with cherry concentrate 946ml bottles, which contain juice from about 3000 Montmorency cherries (1 ml about 3 cherries) and about 15g sugar per 30 mls). Duration 28 days. Concurrent medication/care: 5 patients were taking allopurinol. Indirectness: No indirectness. Further details: 1. Setting: Not stated / Unclear

(n=10) Intervention 5: Placebo - e.g. with some dietary supplement studies. 2 drops of tart cherry juice concentrate twice daily in 250ml water for 28 days. Participants were provided with cherry concentrate 946ml bottles, which contain juice from about 3000 Montmorency cherries (1 ml about 3 cherries) and about 15g sugar per 30 mls). Duration 28 days. Concurrent medication/care: 5 patients were taking allopurinol. Indirectness: No indirectness. Further details: 1. Setting: Not stated/Unclear

Academic or government funding (Heath Research Council of New Zealand).

RESULTS (NUMBERS ANALYSED) AND RISK OF BIAS FOR COMPARISON: 7.5ML CHERRY EXTRACT/CONCENTRATE versus PLACEBO

Protocol outcome 1: Frequency of flares in short-term (less than 3 months)

Funding

- Actual outcome: Gout flares at Day 28; Group 1: mean 0.6 (SD 0.5); n=10, Group 2: mean 0.4 (SD 0.5); n=10
Risk of bias: All domain - Very high, Selection - High, Blinding - High, Incomplete outcome data - Low, Outcome reporting - Low, Measurement - Low, Crossover - Low, Subgroups - Low, Other 1 - Low; Indirectness of outcome: No indirectness; Group 1 Number missing: 0; Group 2 Number missing: 0

Protocol outcome 2: Proportion of participants who reach serum urate target level in short-term (less than 3 months)

- Actual outcome: Serum urate (mmol/l) at Day 28; Group 1: mean 0.4 (SD 0.08); n=10, Group 2: mean 0.47 (SD 0.12); n=10

Risk of bias: All domain - High, Selection - High, Blinding - Low, Incomplete outcome data - Low, Outcome reporting - Low, Measurement - Low, Crossover - Low, Subgroups - Low, Other 1 - Low; Indirectness of outcome: No indirectness; Group 1 Number missing: 0; Group 2 Number missing: 0

Protocol outcome 3: Total adverse events (less than 3 months)

- Actual outcome: Adverse events. at within the 28 day study period; Group 1: 3/10, Group 2: 6/10

Risk of bias: All domain - Very high, Selection - High, Blinding - High, Incomplete outcome data - Low, Outcome reporting - Low, Measurement - Low, Crossover - Low, Subgroups - Low, Other 1 - Low; Indirectness of outcome: No indirectness; Group 1 Number missing: 0; Group 2 Number missing: 0

Protocol outcome 4: Admissions (hospital and A&E/urgent care) in short-term (less than 3 months)

- Actual outcome: Serious adverse events (Hospital admission with a condition deemed unrelated to study medication.) at within the 28 day study period; Group 1: 2/10, Group 2: 0/10; Comments: 1 patient was admitted to hospital after requiring surgery for a strangulated hernia on day 7. 1 patient was admitted to hospital with an exacerbation of heart failure on day 21. Possible double counting with the adverse events outcome.

Risk of bias: All domain - Very high, Selection - High, Blinding - Low, Incomplete outcome data - Low, Outcome reporting - Low, Measurement - Low, Crossover - Low, Subgroups - Low, Other 1 - Low; Indirectness of outcome: No indirectness; Group 1 Number missing: 0; Group 2 Number missing: 0

RESULTS (NUMBERS ANALYSED) AND RISK OF BIAS FOR COMPARISON: 15ML CHERRY EXTRACT/CONCENTRATE versus PLACEBO

Protocol outcome 1: Frequency of flares in short-term (less than 3 months)

- Actual outcome: Gout flares at Day 28; Group 1: mean 0.4 (SD 0.5); n=10, Group 2: mean 0.4 (SD 0.5); n=10

Risk of bias: All domain - Very high, Selection - High, Blinding - High, Incomplete outcome data - Low, Outcome reporting - Low, Measurement - Low, Crossover - Low, Subgroups - Low, Other 1 - Low; Indirectness of outcome: No indirectness; Group 1 Number missing: 0; Group 2 Number missing: 0

Protocol outcome 2: Proportion of participants who reach serum urate target level in short-term (less than 3 months)

- Actual outcome: Serum urate (mmol/l) at Day 28; Group 1: mean 0.44 (SD 0.1); n=10, Group 2: mean 0.47 (SD 0.12); n=10
Risk of bias: All domain - Very high, Selection - High, Blinding - High, Incomplete outcome data - Low, Outcome reporting - Low, Measurement - Low, Crossover - Low,

Subgroups - Low, Other 1 - Low; Indirectness of outcome: No indirectness; Group 1 Number missing: 0; Group 2 Number missing: 0

Protocol outcome 3: Total adverse events (less than 3 months)

- Actual outcome: Adverse events. at within the 28 day study period; Group 1: 11/10, Group 2: 6/10; Comments: There were 24 adverse events in 24 patients during the study. The number in the cherry group appears to be incorrect.

Risk of bias: All domain - Very high, Selection - High, Blinding - High, Incomplete outcome data - Low, Outcome reporting - Low, Measurement - Low, Crossover - Low, Subgroups - Low, Other 1 - Low; Indirectness of outcome: No indirectness; Group 1 Number missing: 0; Group 2 Number missing: 0

RESULTS (NUMBERS ANALYSED) AND RISK OF BIAS FOR COMPARISON: 22.5ML CHERRY EXTRACT/CONCENTRATE versus PLACEBO

Protocol outcome 1: Frequency of flares short-term (less than 3 months)

- Actual outcome: Gout flares at Day 28; Group 1: mean 0.6 (SD 0.5); n=10, Group 2: mean 0.4 (SD 0.5); n=10

Risk of bias: All domain - Very high, Selection - High, Blinding - High, Incomplete outcome data - Low, Outcome reporting - Low, Measurement - Low, Crossover - Low, Subgroups - Low, Other 1 - Low; Indirectness of outcome: No indirectness; Group 1 Number missing: 0; Group 2 Number missing:

Protocol outcome 2: Proportion of participants who reach serum urate target level short-term (less than 3 months)

- Actual outcome: Serum urate (mmol/l) at Day 28; Group 1: mean 0.44 (SD 0.12); n=10, Group 2: mean 0.47 (SD 0.12); n=10

Risk of bias: All domain - Very high, Selection - High, Blinding - High, Incomplete outcome data - Low, Outcome reporting - Low, Measurement - Low, Crossover - Low, Subgroups - Low, Other 1 - Low; Indirectness of outcome: No indirectness; Group 1 Number missing: 0; Group 2 Number missing: 0

Protocol outcome 3: Total adverse events (less than 3 months)

- Actual outcome: Adverse events. at within the 28 day study period; Group 1: 2/10, Group 2: 2/10

Risk of bias: All domain - Very high, Selection - High, Blinding - High, Incomplete outcome data - Low, Outcome reporting - Low, Measurement - Low, Crossover - Low, Subgroups - Low, Other 1 - Low; Indirectness of outcome: No indirectness; Group 1 Number missing: 0; Group 2 Number missing: 0

RESULTS (NUMBERS ANALYSED) AND RISK OF BIAS FOR COMPARISON: 30ML CHERRY EXTRACT/CONCENTRATE versus PLACEBO

Protocol outcome 1: Frequency of flares in short-term (less than 3 months)

- Actual outcome: Gout flares at Day 28; Group 1: mean 0.4 (SD 0.5); n=10, Group 2: mean 0.4 (SD 0.5); n=10

Risk of bias: All domain - Very high, Selection - High, Blinding - High, Incomplete outcome data - Low, Outcome reporting - Low, Measurement - Low, Crossover - Low, Subgroups - Low, Other 1 - Low; Indirectness of outcome: No indirectness; Group 1 Number missing: 0; Group 2 Number missing: 0

Protocol outcome 2: Proportion of participants who reach serum urate target level in short-term (less than 3 months)

- Actual outcome: Serum urate (mmol/l) at Day 28; Group 1: mean 0.42 (SD 0.08); n=10, Group 2: mean 0.47 (SD 0.12); n=10

Risk of bias: All domain - Very high, Selection - High, Blinding - High, Incomplete outcome data - Low, Outcome reporting - Low, Measurement - Low, Crossover - Low, Subgroups - Low, Other 1 - Low; Indirectness of outcome: No indirectness; Group 1 Number missing: Group 2 Number missing:

Protocol outcome 3: Total adverse events (less than 3 months)

- Actual outcome: Adverse events. at within the 28 day study period; Group 1: 2/10, Group 2: 2/10

Risk of bias: All domain - Very high, Selection - High, Blinding - High, Incomplete outcome data - Low, Outcome reporting - Low, Measurement - Low, Crossover - Low,

Subgroups - Low, Other 1 - Low; Indirectness of outcome: No indirectness; Group 1 Number missing: 0; Group 2 Number missing: 0

Protocol outcomes not reported by the study

Quality of life in short-term (less than three months); Quality of life in medium-term (3 to 12 months); Quality of life in longterm (more than 12 months); Pain in short-term (less than 3 months); Pain in medium-term (3 to 12 months); Pain in longterm (more than 12 months); Joint swelling/inflammation in short-term (less than 3 months); Joint swelling/inflammation in medium-term (3 to 12 months); Joint swelling/inflammation in long-term (more than 12 months); Joint tenderness in shortterm (less than 3 months); Joint tenderness in medium-term (3 to 12 months); Joint tenderness in long-term (more than 12 months); Frequency of flares in medium-term (3 to 12 months); Frequency of flares in long-term (more than 12 months); Patient global assessment of treatment success in short-term (less than three months); Patient global assessment of treatment success in medium-term (3 to 12 months); Patient global assessment of treatment success in long-term (more than 12 months); Proportion of participants who reach serum urate target level in medium-term (3 to 12 months); Proportion of participants who reach serum urate target level in long-term (more than 12 months); Radiographic joint damage (less than 3 months); Radiographic joint damage (3 to 12 months); Radiographic joint damage (more than 12 months); Renal stones (less than 3 months); Renal stones (3 to 12 months); Renal stones (more than 12 months); Tophi short-term (less than 3 months); Tophi in medium-term (3 to 12 months); Tophi in long-term (more than 12 months); Admissions (hospital and A&E/urgent care) in medium-term (3 to 12 months); Admissions (hospital and A&E/urgent care) long-term (more than 12 months); GP visits short-term (less than 3 months); GP visits in medium-term (3 to 12 months); Total adverse events (3 to 12 months); GP visits long-term (more than 12 months); Total adverse events (more than 12 months)

1 Appendix E – Forest plots

E.12 Enriched skim milk powder (SMP) (GMP/G600) versus control (SMP/lactose)

3 Figure 2: HAQ-II -physical function (0-3), at 3 months, better indicated by lower score

	GMP/G6	00 skim	milk	C	Control		Mean Difference	Mean Difference
Study or Subgroup	Mean	SD	Total	Mean	SD	Total	IV, Random, 95% CI	IV, Random, 95% CI
Dalbeth 2012 (1)	0.08	0.23	35	0.11	0.319	69	-0.03 [-0.14, 0.08]	+
								-2 -1 0 1 2
								Favours SMP/G600/GMP Favours control

Footnotes

4

6

(1) Measured using the health assessment questionnaire (HAQ-II)

5 Figure 3: Pain during gout flares (0-10 Likert scale), at 3 months, better indicated by lower score

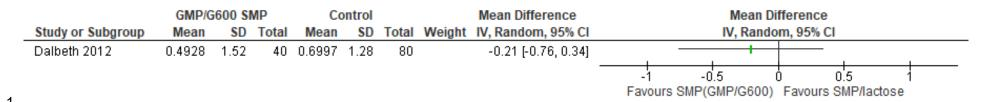
	GMP/	G600 S	MP	C	Control Mean Difference								
Study or Subgroup	Mean	SD	Total	Mean	SD	Total	IV, Random, 95% CI	IV, Random, 95% CI					
Dalbeth 2012 (1)	-1.97	2.28	40	-0.94	2.25	80	-1.03 [-1.89, -0.17]						
							•	-4 -2 0 2		2	4		
								Favours	GMP/G	600 SMP	Favours	control	

Footnotes

(1) Pain measured using a 0-10 Likert scale

7 Figure 4: Number of gout flares per month, after 3 months, better indicated by lower score

5 6



2 Figure 5: Total adverse events (number of patients with at least 1 adverse event), at 3 months, better indicated by lower score

	SMP/GMP	/G600	SMP/lac	tose		Risk Ratio	Risk Ratio			
Study or Subgroup	Events	Total	Events	Total	Weight	M-H, Fixed, 95% CI	M-H, Fixed, 95% CI			
Dalbeth 2012	14	40	28	80	100.0%	1.00 [0.60, 1.68]				
Total (95% CI)		40		80	100.0%	1.00 [0.60, 1.68]				
Total events	14		28							
Heterogeneity: Not ap Test for overall effect:		= 1.00)					0.1 0.2 0.5 1 2 5 10 Favours SMP/GMP/G600 Favours SMP/lactose			

4 Figure 6: Serum uric acid reduction (mmol/L), at 3 months, better indicated by lower score

	GMP/G66	00 skim milk		Co	ntrol		Mean Difference	Mean Difference				
Study or Subgroup	Mean [mmol/L]	SD [mmol/L]	Total	Mean [mmol/L]	SD [mmol/L]	Total	IV, Random, 95% CI	IV, Rando	om, 95% CI			
Dalbeth 2012	-0.0248	0.0668	33	-0.0101	0.0686	69	-0.01 [-0.04, 0.01]					
								-0.05 -0.025 Favours SMP/G600/GMP	0 0.025 0.05			

E.2¹ Dietitian directed groceries versus self-directed groceries

2 Figure 7: Serum urate level (change score) at 4 weeks, better indicated by lower score

		DDG			SDG			Mean Difference		Me	an Differen	ce	
Study or Subgroup	Mean	SD	Total	Mean	SD	Total	Weight	IV, Fixed, 95% CI		IV,	Fixed, 95%	CI	
Juraschek 2021	-0.55	1.16	22	0	1.03	21	100.0%	-0.55 [-1.20, 0.10]					
Total (95% CI)			22			21	100.0%	-0.55 [-1.20, 0.10]			•		
Heterogeneity: Not ap Test for overall effect:	•		0.10)						-10	-5 Favours (0 DDG Favou	5 Irs SDG	10

5

6

7

8

9

E.3¹ Cherry extract versus individualised diet modification

2 Figure 8: HAQ-DI (scale 0-3) at 9 months, better indicated by lower score

	Cherr	erry extract diet modification						Mean Difference	Mean Difference
Study or Subgroup	Mean	SD	Total	Mean	SD	Total	Weight	IV, Fixed, 95% CI	IV, Fixed, 95% CI
Singh 2019A	0.28	0.54	41	0.23	0.4	43	100.0%	0.05 [-0.15, 0.25]	
Total (95% CI)			41			43	100.0%	0.05 [-0.15, 0.25]	
Heterogeneity: Not ap Test for overall effect:			.63)						-1 -0.5 0 0.5 1 Favours cherry extract Favours diet

4 Figure 9: Average pain score (scale 0-10) at 9 months, better indicated by lower score

	Cheri	y extr	act	Diet m	odifica	tion		Mean Difference	Mean Difference
Study or Subgroup	Mean	SD	Total	Mean	SD	Total	Weight	IV, Fixed, 95% CI	IV, Fixed, 95% CI
Singh 2019B	0.84	1.44	32	0.85	1.69	26	100.0%	-0.01 [-0.83, 0.81]	-
Total (95% CI)			32			26	100.0%	-0.01 [-0.83, 0.81]	*
Heterogeneity: Not ap Test for overall effect:	•		.98)						-10 -5 0 5 10 Favours cherry extract Favours diet

4

5

6

7

1 Figure 10: Number of patients with at least 1 gout flare at 9 months, better indicated by lower score

	Cherry ex	tract	Diet modif	ication		Risk Ratio	Risk Ratio
Study or Subgroup	Events	Total	Events	Total	Weight	M-H, Fixed, 95% CI	M-H, Fixed, 95% CI
Singh 2019A	23	41	28	43	100.0%	0.86 [0.61, 1.22]	
Total (95% CI)		41		43	100.0%	0.86 [0.61, 1.22]	•
Total events	23		28				
Heterogeneity: Not ap	pplicable						
Test for overall effect	Z= 0.84 (P	= 0.40)					0.1 0.2 0.5 1 2 5 10 Favours cherry extract Favours diet

3 Figure 11: Any adverse event (not including gastrointestinal adverse events) at 9 months, better indicated by lower score

Cherry extract Diet modification Peto Odds Ratio Peto Odds Ratio **Events Study or Subgroup Events** Total Weight Peto, Fixed, 95% CI Peto, Fixed, 95% CI Total Singh 2019A 32 26 100.0% 6.13 [0.12, 315.32] 0 Total (95% CI) 32 26 100.0% 6.13 [0.12, 315.32] Total events 0 Heterogeneity: Not applicable 0.1 0.2 0.5 10 5 Test for overall effect: Z = 0.90 (P = 0.37) Favours cherry extract Favours diet

2 Figure 12: Specific gastrointestinal adverse events at 9 months, better indicated by lower score

	Cherry ex	tract	Diet modifi	ication		Risk Ratio	Risk Ratio
Study or Subgroup	Events	Total	Events	Total	Weight	M-H, Fixed, 95% CI	M-H, Fixed, 95% CI
Singh 2019A	9	32	7	26	100.0%	1.04 [0.45, 2.42]	
Total (95% CI)		32		26	100.0%	1.04 [0.45, 2.42]	
Total events	9		7				
Heterogeneity: Not ap Test for overall effect		= 0.92)					0.01 0.1 10 100 Favours cherry extract Favours diet modification

4 Figure 13: Serum urate level at 9 months, better indicated by lower score

	Cheri	y extr	act	diet m	odifica	tion		Mean Difference	Mean Difference
Study or Subgroup	Mean	SD	Total	Mean	SD	Total	Weight	IV, Fixed, 95% CI	IV, Fixed, 95% CI
Singh 2019A	7.16	1.71	41	7	1.91	43	100.0%	0.16 [-0.61, 0.93]	-
Total (95% CI)			41			43	100.0%	0.16 [-0.61, 0.93]	• • • • • • • • • • • • • • • • • • •
Heterogeneity: Not ap Test for overall effect:	•		.69)						-10 -5 0 5 10 Favours cherry extract Favours diet

2 Figure 14: Number of patients achieving sUA <6mg/dL at 9 months, better indicated by lower score

	Cherry ex	ktract	Diet modif	ication		Risk Ratio		Risk Ratio	
Study or Subgroup	Events	Total	Events	Total	Weight	M-H, Fixed, 95% CI		M-H, Fixed, 95% CI	
Singh 2019B	7	34	8	31	100.0%	0.80 [0.33, 1.94]		-	
Total (95% CI)		34		31	100.0%	0.80 [0.33, 1.94]		-	
Total events	7		8						
Heterogeneity: Not ap	pplicable						0.04	04 4 40 44	
Test for overall effect	: Z= 0.50 (P	= 0.62)					0.01	0.1 1 10 10 Favours diet Favours cherry extract	

3

4 Figure 15: Number of patients achieving sUA <5mg/dL at 9 months, better indicated by lower score

	Cherry ex	tract	Diet modifi	cation		Risk Ratio			Risk Ratio		
Study or Subgroup	Events	Total	Events	Total	Weight	M-H, Fixed, 95% CI		M-H	l, Fixed, 95%	CI	
Singh 2019B	2	34	5	31	100.0%	0.36 [0.08, 1.75]					
Total (95% CI)		34		31	100.0%	0.36 [0.08, 1.75]					
Total events	2		5								
Heterogeneity: Not ap Test for overall effect:	•	= 0.21)					0.01	0.1 Favours	diet Favour	10 rs cherry	100 extract

4

6

E.41 Cherry juice concentrate versus pomegranate juice concentrate

2 Figure 16: Number of people with at least 1 gout flare at 4 months, better indicated by lower score

	Cherry j	uice	Pomegranat	e juice		Risk Ratio	Risk Ratio
Study or Subgroup	Events	Total	Events	Total	Weight	M-H, Fixed, 95% CI	M-H, Fixed, 95% CI
Schlesinger 2012	4	9	4	5	100.0%	0.56 [0.24, 1.30]	-
Total (95% CI)		9		5	100.0%	0.56 [0.24, 1.30]	
Total events	4		4				
Heterogeneity: Not ap Test for overall effect	•	P = 0.18	3)				0.01 0.1 10 100 Favours cherry juice Favours pomegranate juice

5 Figure 17: Serum urate level at 4 months, better indicated by lower score

	Cher	ry jui	ce	Pomeg	ranate j	uice		Mean Difference		Mea	an Difference)	
Study or Subgroup	Mean	SD	Total	Mean	SD	Total	Weight	IV, Fixed, 95% CI		IV,	Fixed, 95% CI		
Schlesinger 2012	8.17	3.3	9	6.14	2.39	5	100.0%	2.03 [-0.98, 5.04]					
Total (95% CI)			9			5	100.0%	2.03 [-0.98, 5.04]					
Heterogeneity: Not ap Test for overall effect	•		0.19)						-10	-5 Favours cherry j	0 uice Favours	5 s pomegranate	10 juice

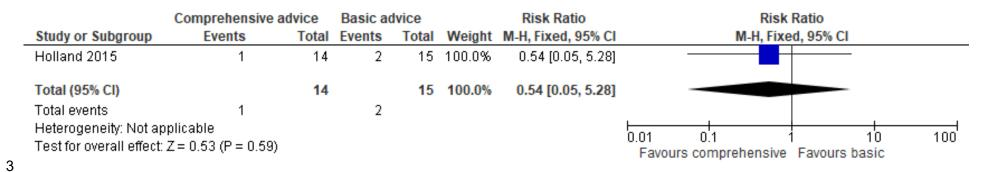
5

6

8

E.51 Comprehensive dietary advice versus basic dietary advice

2 Figure 18: Total number of flares at 6 months

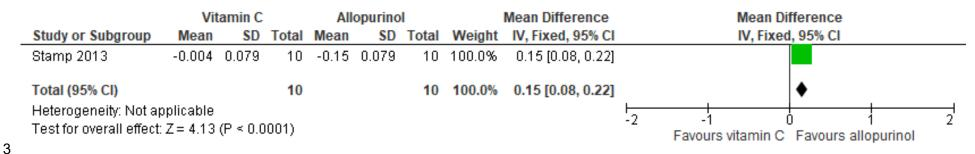


7 Figure 19: Serum urate level at 6 months, (mmol/L) better indicated by lower score

	Compreh	ensive ac	lvice	Basi	c advi	ce		Mean Difference		Mean I	Differe	ence	
Study or Subgroup	Mean	SD	Total	Mean	SD	Total	Weight	IV, Fixed, 95% CI		IV, Fixe	ed, 95	% CI	
Holland 2015	0.3	0.08	14	0.27	0.07	15	100.0%	0.03 [-0.02, 0.08]					
Total (95% CI)			14			15	100.0%	0.03 [-0.02, 0.08]			•		
Heterogeneity: Not ap Test for overall effect:	•	= 0.28)							-1 Favo	-0.5 ours comprehensive	0 e Fav	0.5 ours basic	1

E.61 Vitamin C versus allopurinol (in people not taking allopurinol at baseline)

2 Figure 20: Serum urate level, change score (mmol/L) at 8 weeks, better indicated by lower score



E.77 Allopurinol and vitamin C versus increased dose of allopurinol (in people taking allopurinol at 8 baseline)

9 Figure 21: Serum urate level, change score at 8 weeks, better indicated by lower score

	Allopurin	nol +Vitan	nin C	Increas	ed allopu	ırinol		Mean Difference	Mean Difference
Study or Subgroup	Mean	SD	Total	Mean	SD	Total	Weight	IV, Fixed, 95% CI	I IV, Fixed, 95% CI
Stamp 2013	-0.03	0.076	10	-0.09	0.079	10	100.0%	0.06 [-0.01, 0.13]	1
Total (95% CI)			10			10	100.0%	0.06 [-0.01, 0.13]	ı
Heterogeneity: Not ap Test for overall effect:		= 0.08)							-2 -1 0 1 2 Favours allopurinol+vit C Favours inc. allopurinol

4

5

6

1 E. 9 Cherry extract versus placebo (in people taking and not taking allopurinol at baseline)

2 Figure 23: Serum urate level at 28 days, better indicated by lower score

	Cher	ry extra	act	Pla	acebo			Mean Difference			Mean D	ifference			
Study or Subgroup	Mean	SD	Total	Mean	SD	Total	Weight	IV, Fixed, 95% CI			IV, Fixe	d, 95% CI			
Stamp 2020	0.43	0.098	40	0.47	0.12	10	100.0%	-0.04 [-0.12, 0.04]							
Total (95% CI)			40			10	100.0%	-0.04 [-0.12, 0.04]				•			
Heterogeneity: Not ap Test for overall effect:	•		33)						-2	Favours	1 cherry extract	0 Favours pl	1 aceb	0	2

- 4 Results for the 4 cherry extract groups were combined for analysis
- 5 Figure 24: Number of gout flares at 28 days, better indicated by lower score

	Cher	ry extr	act	Pla	cebo)		Mean Difference		Mean Difference	
Study or Subgroup	Mean	SD	Total	Mean	SD	Total	Weight	IV, Fixed, 95% CI		IV, Fixed, 95% CI	
Stamp 2020	0.5	0.51	40	0.4	0.5	10	100.0%	0.10 [-0.25, 0.45]		_	
Total (95% CI)			40			10	100.0%	0.10 [-0.25, 0.45]		*	
Heterogeneity: Not ap Test for overall effect:	-		.57)						-2	-1 0 1 Favours cherry extract Favours placebo	2

- 7 Results for the 4 cherry extract groups were combined for analysis
- 8 Figure 25: Number of people with adverse events, at 28 days

	Cherry ex	tract	Place	bo		Risk Ratio			Risk	Ratio			
Study or Subgroup	Events	Total	Events	Total	Weight	M-H, Fixed, 95% CI			M-H, Fixe	d, 95% CI			
Stamp 2020	18	40	6	10	100.0%	0.75 [0.41, 1.38]							
Total (95% CI)		40		10	100.0%	0.75 [0.41, 1.38]				_			
Total events	18		6										
Heterogeneity: Not a Test for overall effect		= 0.36)					0.1	0.2 Fa	0.5 vours placebo	1 2 Favours	5 cherry extr	act	10

2 Results for the 4 cherry extract groups were combined for analysis

3 Figure 26: Number of hospital admissions (serious adverse events), at 28 days

	Cherry ex	tract	Place	bo		Peto Odds Ratio	Peto Odds Ratio
Study or Subgroup	Events	Total	Events	Total	Weight	Peto, Fixed, 95% CI	Peto, Fixed, 95% CI
Stamp 2020	2	40	0	10	100.0%	3.58 [0.11, 118.71]	
Total (95% CI)		40		10	100.0%	3.58 [0.11, 118.71]	
Total events	2		0				
Heterogeneity: Not ap Test for overall effect:		= 0.47)					0.01 0.1 1 10 100 Favours cherry extract Favours placebo

5 Results for the 4 cherry extract groups were combined for analysis

1 Appendix F - GRADE

2 Table 14: Clinical evidence profile: enriched skim milk powder (SMP) (GMP/G600) versus control (SMP/lactose)

			Certainty a	assessment			№ of p	atients	Effe	ct		
№ of studies	Study design	Risk of bias	Inconsistency	Indirectness	Imprecision	Other considerations	Skim milk powder (SMP) (GMP/G600)	control (SMP/lactose)	Relative (95% CI)	Absolute (95% CI)	Certainty	Importance
AQ-II, Phys	sical function											
1	randomised trials	not serious	not serious	not serious	not serious	none	35	69	-	MD 0.03 lower (0.14 lower to 0.08 higher)	НІGH	CRITICAL
in during	gout flares (0-10 L	ikert Scale)	l	l						1		
1	randomised trials	not serious	not serious	not serious	serious ^a	none	40	80	-	MD 1.03 lower (1.89 lower to 0.17 lower)	⊕⊕⊕⊖ MODERATE	CRITICAL
umber of g	out flares per mor	nth, after 3 months	GMP/G600 SMP vers	sus co (follow up: m	ean 3 months)							
1	randomised trials	not serious	not serious	not serious	serious ^a	none	40	80	-	MD 0.21 lower (0.76 lower to 0.34 higher)	⊕⊕⊕○ MODERATE	CRITICAL
otal advers	e events (number	of patients with at	east 1 adverse ever	nt) at 3-12 months			<u>l</u>					
1	randomised trials	not serious	not serious	not serious	very serious a	none	14/40 (35.0%)	28/80 (35.0%)	RR 0.95 (0.61 to 1.49)	18 fewer per 1,000 (from 136 fewer	ФФОО	CRITICAL
										to 172 more)		
rum uric a	acid reduction									to 172 more)		

a. Downgraded by 1 increment if the confidence interval crossed one MID or by 2 increments if the confidence interval crossed both MIDs. Established MIDs for HAQ-II – 0.22; GRADE default MIDs used for all other outcomes. For dichotomous outcomes MIDs were taken to be RRs of 0.8 and 1.25. For continuous outcomes 0.5 x baseline SD for continuous outcomes. The calculated MID for pain during gout flares was 0.825.

1 Table 15: Clinical evidence profile: dietitian directed groceries versus self-directed groceries

			Certainty a	ssessment			№ of p	atients	Effec	t		
№ of studies	Study design	Risk of bias	Inconsistency	Indirectness	Imprecision	Other considerations	Dietitian-directed Dash groceries	self-directed groceries	Relative (95% CI)	Absolute (95% CI)	Certainty	Importance
Serum urate	level, change fror	m baseline at 1 mon	th									
1	randomised trials	serious ^a	not serious	not serious	serious ^b	none	22	21	-	MD 0.55 lower (1.2 lower to 0.1 higher)	ФФОО LOW	CRITICAL

² a. Downgraded by 1 increment if the majority of the evidence was at high risk of bias, and downgraded by 2 increments if the majority of the evidence was at very high risk of bias

7 Table 16: Clinical evidence profile: cherry extract versus individualised diet modification

			Certainty a	ssessment			№ of p	atients	Effect	t	Certainty	L
№ of studies	Study design	Risk of bias	Inconsistency	Indirectness	Imprecision	Other considerations	Check this Cherry extract	individualised diet modification	Relative (95% CI)	Absolute (95% CI)	Сепаіпту	Importance
HAQ-DI (scal	IAQ-DI (scale 0-3) at 9 months											
1	randomised trials	very serious ^a	not serious	not serious	serious ^b	none	41	43	-	MD 0.05 higher (0.15 lower to 0.25 higher)	⊕⊖⊖⊖ VERY LOW	CRITICAL
Average pain	Average pain score (0-10) in the last 24 hours at 9 months											
1	randomised trials	very serious ^a	not serious	not serious	very serious ^b	none	32	26	-	MD 0.01 lower (0.83 lower to 0.81 higher)	⊕⊖⊖⊖ VERY LOW	CRITICAL

Proportion with any gout flare

b. Downgraded by 1 increment if the confidence interval crossed one MID or by 2 increments if the confidence interval crossed both MIDs. GRADE default MIDs used; for continuous outcomes 0.5 x baseline SD for continuous outcomes. The calculated MID for .serum urate level was 0.38.

			Certainty a	ssessment			Nº of p	atients	Effec	ŧ	•	
№ of studies	Study design	Risk of bias	Inconsistency	Indirectness	Imprecision	Other considerations	Check this Cherry extract	individualised diet modification	Relative (95% CI)	Absolute (95% CI)	Certainty	Importance
1	randomised trials	very serious ^a	not serious	not serious	serious ^b	none	23/41 (56.1%)	28/43 (65.1%)	RR 0.86 (0.61 to 1.22)	91 fewer per 1,000 (from 254 fewer to 143 more)	⊕⊖⊖ VERY LOW	CRITICAL
Any adverse	event								•			
1	randomised trials	very serious a	not serious	not serious	very serious b	none	1/32 (3.1%)	0/26 (0.0%)	Peto OR 6.13 (0.12 to 315.32)	30 more per 1,000 (from 60 fewer to 120 more)	⊕⊖⊖⊖ VERY LOW	CRITICAL
Specific gas	rointestinal adve	rse events										
1	randomised trials	very serious ^a	not serious	not serious	very serious ^b	none	9/32 (28.1%)	7/26 (26.9%)	RR 1.04 (0.45 to 2.42)	11 more per 1,000 (from 148 fewer to 382 more)	⊕⊖⊖⊖ VERY LOW	CRITICAL
Serum urate	level				!				!			
1	randomised trials	serious ^a	not serious	not serious	not serious	none	41	43	-	MD 0.16 higher (0.61 lower to 0.93 higher)	⊕⊕⊕⊖ MODERATE	CRITICAL
Number of pa	atients achieving	sUA <6mg/dL at 9 m	nonths									
1	randomised trials	very serious ^a	not serious	not serious	very serious ^b	none	7/34 (20.6%)	8/31 (25.8%)	RR 0.80 (0.33 to 1.94)	52 fewer per 1,000 (from 173 fewer to 243 more)	⊕⊖⊖⊖ VERY LOW	CRITICAL
Number of pa	Number of patients achieving sUA <5mg/dL at 9 months											
1	randomised trials	very serious ^a	not serious	not serious	very serious ^b	none	2/34 (5.9%)	5/31 (16.1%)	RR 0.36 (0.08 to 1.75)	103 fewer per 1,000 (from 148 fewer to 121 more)	⊕⊖⊖⊖ VERY LOW	CRITICAL

11

1 a. Downgraded by 1 increment if the majority of the evidence was at very high risk of bias, and downgraded by 2 increments if the majority of the evidence was at very high risk of bias

b. Downgraded by 1 increment if the confidence interval crossed one MID or by 2 increments if the confidence interval crossed both MIDs. Established MIDs for HAQ-DI – 0.22; GRADE default MIDs used for all other outcomes. For dichotomous outcomes MIDs were taken to be RRs of 0.8 and 1.25. For continuous outcomes 0.5 x baseline SD for continuous outcomes. The calculated MID for pain was 1.5; and for serum urate level was 0.99.

6 Table 17: Clinical evidence profile: cherry juice concentrate versus pomegranate juice concentrate

	Certainty assessment							atients	Effec	t	Contribute	
№ of studies	Study design	Risk of bias	Inconsistency	Indirectness	Imprecision	Other considerations	Cherry juice concentrate	pomegranate juice	Relative (95% CI)	Absolute (95% CI)	Certainty	Importance
Flares (numb	ares (number of people with at least 1 flare) per 4 months											
1	randomised trials	serious a	not serious	not serious	very serious b	none	4/9 (44.4%)	4/5 (80.0%)	RR 0.56 (0.24 to 1.30)	352 fewer per 1,000 (from 608 fewer to 240 more)	⊕⊖⊖ VERY LOW	CRITICAL
Serum urate	ierum urate level (mg/dL) at 4 months											
1	randomised trials	serious a	not serious	not serious	serious ^b	none	9	5	-	MD 2.03 higher (0.98 lower to 5.04 higher)	⊕⊕⊖⊖ Low	CRITICAL

⁸ a. Downgraded by 1 increment if the majority of the evidence was at high risk of bias, and downgraded by 2 increments if the majority of the evidence was at very high risk of bias

b. Downgraded by 1 increment if the confidence interval crossed one MID or by 2 increments if the confidence interval crossed both MIDs. GRADE default MIDs used; .for dichotomous outcomes MIDs were taken to be RRs of 0.8 and 1.25. For continuous outcomes 0.5 x baseline SD for continuous outcomes. The calculated MID for serum urate level was 0.96.

1 Table 18: Clinical evidence profile: comprehensive dietary advice versus basic dietary advice

	Certainty assessment							atients	Effect		0.111	
№ of studies	Study design	Risk of bias	Inconsistency	Indirectness	Imprecision	Other considerations	Comprehensive dietary advice	basic dietary advice	Relative (95% CI)	Absolute (95% CI)	Certainty	Importance
Flares at 6 m	lares at 6 months											
1	randomised trials	serious ^a	not serious	not serious	very serious ^b	none	1/14 (7.1%)	2/15 (13.3%)	RR 0.54 (0.05 to 5.28)	61 fewer per 1,000 (from 127 fewer to 571 more)	⊕⊖⊖ VERY LOW	CRITICAL
Serum urate	Serum urate level at 6 months											
1	randomised trials	serious a	not serious	not serious	serious ^b	none	14	15	-	MD 0.03 higher (0.02 lower to 0.08 higher)	ФФСС	CRITICAL

² a. Downgraded by 1 increment if the majority of the evidence was at high risk of bias, and downgraded by 2 increments if the majority of the evidence was at very high risk of bias

b. Downgraded by 1 increment if the confidence interval crossed one MID or by 2 increments if the confidence interval crossed both MIDs. Established MIDs for SF-36 physical/mental- 3.75; GAQ - 6.5; GIS: gout concern overall – 7.2, GIS: unmet gout treatment need – 6.9, GIS: gout well-being during attack – 5.2 and GIS: gout concern during attack – 7.6; SF-6D – 0.041; MOS 20 – 20% change in scores; AIMS – 20% change in scores; HAQ-DI – 0.22; GRADE default MIDs used for all other outcomes. For dichotomous outcomes MIDs were taken to be RRs of 0.8 and 1.25. For continuous outcomes 0.5 x baseline SD for continuous outcomes. Where there was only one study 0.5 (SMD) was used for continuous outcomes.

8 Table 19: Clinical evidence profile: vitamin C versus allopurinol (in people not taking allopurinol at baseline)

Certainty assessment							Nº of p	oatients	Effect			
№ of studies	Study design	Risk of bias	Inconsistency	Indirectness	Imprecision	Other considerations	Vitamin C supplement	allopurinol (people not taking allopurinol at baseline)	Relative (95% CI)	Absolute (95% CI)	Certainty	Importance

Serum urate level (change score) at 2 months

8

	Certainty assessment							patients Effect				
№ o	Study design	Risk of bias	Inconsistency	Indirectness	Imprecision	Other considerations	Vitamin C supplement	allopurinol (people not taking allopurinol at baseline)	Relative (95% CI)	Absolute (95% CI)	Certainty	Importance
1	randomised trials	very serious ^a	not serious	not serious	not serious	none	10	10	-	MD 0.15 higher (0.08 higher to 0.22 higher)	⊕⊕⊖⊖ _{Low}	CRITICAL

¹ a. Downgraded by 1 increment if the majority of the evidence was at high risk of bias, and downgraded by 2 increments if the majority of the evidence was at very high risk of bias. For dichotomous outcomes MIDs were taken to be RRs of 0.8 and 1.25. For continuous outcomes 0.5 x baseline SD for continuous outcomes. Where there was only one study 0.5 (SMD) was used for continuous outcomes.

4 Table 20: Clinical evidence profile: allopurinol and vitamin C versus increased dose of allopurinol (in people taking allopurinol at baseline)

	Certainty assessment							atients	tients Effect			
№ of studies	Study design	Risk of bias	Inconsistency	Indirectness	Imprecision	Other considerations	Allopurinol + vitamin C supplement	increased dose allopurinol (people taking allopurinol at baseline)	Relative (95% CI)	Absolute (95% CI)	Certainty	Importance
Serum urate	level at 2 months											
1	randomised trials	very serious ^a	not serious	not serious	serious ^b	none	10	10	-	MD 0.06 higher (0.01 lower to 0.13 higher)	⊕⊖⊖⊖ VERY LOW	CRITICAL

a. Downgraded by 1 increment if the majority of the evidence was at high risk of bias, and downgraded by 2 increments if the majority of the evidence was at very high risk of bias

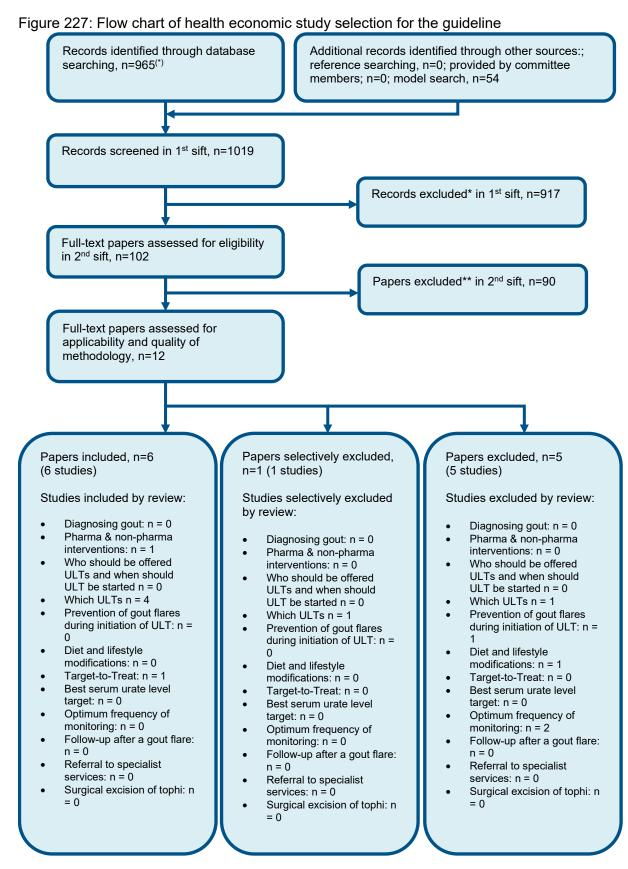
9 Table 21Clinical evidence profile: cherry extract versus placebo (in people taking and not taking allopurinol at baseline)

⁷ b. Downgraded by 1 increment if the confidence interval crossed one MID or by 2 increments if the confidence interval crossed both MIDs. GRADE default MIDs used: for continuous outcomes the MID was calculated as 0.4 for serum urate level.

			Certainty a	ssessment			№ of p	atients	Effec	t		
№ of studies	Study design	Risk of bias	Inconsistency	Indirectness	Imprecision	Other considerations	cherry extract	placebo	Relative (95% CI)	Absolute (95% CI)	Certainty	Importance
Serum urate	Serum urate (follow up: 28 days)											
1	randomised trials	very serious a	not serious	not serious	not serious	none	40	10	-	MD 0.04 lower (0.12 lower to 0.04 higher)	ФФОО	CRITICAL
Number of g	Number of gout flares (follow up: 28 days)											
1	randomised trials	very serious ^a	not serious	not serious	serious ^b	none	40	10	-	MD 0.1 higher (0.25 lower to 0.45 higher)	⊕⊖⊖⊖ _{VERY LOW}	CRITICAL
Adverse eve	ents (follow up: 28	days)										
1	randomised trials	very serious a	not serious	not serious	very serious ^b	none	18/40 (45.0%)	6/10 (60.0%)	RR 0.75 (0.41 to 1.38)	150 fewer per 1,000 (from 354 fewer to 228 more)	⊕⊖⊖ VERY LOW	CRITICAL
Hospital adn	Hospital admissions (follow up: 28 days; assessed with: serious adverse events)											
1	randomised trials	very serious ^a	not serious	not serious	very serious ^b	none	2/40 (5.0%)	0/10 (0.0%)	Peto OR 3.58 (0.11 to 118.71)	50 fewer (90 fewer to 190 more)	⊕⊖⊖⊖ VERY LOW	CRITICAL

a. Downgraded by 1 increment if the evidence was at high risk of bias and by 2 increments if the evidence was at very high risk of bias.
b. Downgraded by 1 increment if the confidence interval crossed 1 MID and by 2 increments if the confidence interval crossed 2 MIDsGRADE default MIDs were used; for dichotomous outcomes MIDs were taken to be RRs of 0.8 and 1.25. For continuous outcomes 0.5 x baseline SD for continuous outcomes... For continuous outcomes the MID was calculated as 0.4 for serum urate and 0.25 for number of gout flares.

1 Appendix G – Economic evidence study selection



^{*} excludes conference abstracts (n=280)

^{**}Non-relevant population, intervention, comparison, design or setting; non-English language

Appendix H – Economic evidence tables

2

3 None.

1 Appendix I - Health economic model

2 No original economic modelling was undertaken for this review question.

:

1 Appendix J - Excluded studies

2 Clinical studies

3 Table 22: Studies excluded from the clinical review

Table 22: Studies excluded from the clinica	ii review
Study	Exclusion reason
Al-Jarallah 1992 ¹	Incorrect study design - literature
	review/overview
Bray 2013 ⁴	Systematic review - references checked
Chen 2019 ⁶	Systematic review - references checked
Choi 2005 ⁷	Incorrect study design - literature
	review/overview
Downey 2017 ¹¹	Incorrect population - patients with
42	hypertension (DASH trial)
Fanning 2018 ¹³	Systematic review - references checked
Jee 2018 ¹⁵	Systematic review - references checked
Juraschek 2016 ¹⁶	Incorrect population - overweight or obese
	adults without cardiovascular disease, gout
W. H. 004419	status was not ascertained at baseline
Kelley 2011 ¹⁸	Systematic review references checked
Lee 2018 ¹⁹	Incorrect study design - cohort study,
	mendelian randomisation study between
	smoking behaviour and gout using single-
	nucleotide polymorphisms of smoking behaviour were selected as instrumental
	variables
Li 2011 ²⁰	Incorrect study design - literature
	review/overview
Lin 2016 ²¹	Incorrect comparison/analysis - study assessed
	inhibitory kinetics and mechanism of dietary
	mechanism of vitamins D3 and B2 on Xantine
	oxidase
Milovanova 2017 ²²	Not in English
Moi 2013 ²³	Protocol for Cochrane review
Moi 2014 ²⁴	Systematic review-references checked
Neogi 2014 ²⁶	Incorrect study design - case-crossover study
Nielsen 2017 ²⁷	Systematic review references checked
Park 2016 ²⁸	Systematic review references checked
Porcelli 1994 ²⁹	Incorrect study design - case-control study
Rho 2011 ³⁰	Incorrect study design - literature
	review/overview
Vedder 2019 ³⁷	Systematic review - references checked
Wang 2012 ³⁸	Systematic review - references checked
Wang 2013 ³⁹	Systematic review - references checked
Yang 2020 ⁴⁰	Systematic review
Ying 2005 ⁴¹	Not in English
Zeng 2012 ⁴²	Not in English
Zhang 2006 ⁴⁵	Incorrect study design - case-crossover study
=	· · · · · · · · · · · · · · · · · · ·

Zhang 2012 ⁴⁴	Incorrect study design - case-crossover study
Zhang 2019 ⁴³	Incorrect study design - case-crossover study

2 Health Economic studies

- 3 Published health economic studies that met the inclusion criteria (relevant population,
- 4 comparators, economic study design, published 2005 or later and not from non-OECD
- 5 country or USA) but that were excluded following appraisal of applicability and
- 6 methodological quality are listed below. See the health economic protocol for more details.

7 Table 23: Studies excluded from the health economic review

abio 201 otaaioo oxolaada Iloin tilo iloattii ooolioiliio loviow								
Reference	Reason for exclusion							
Chan 2014 ⁵	Excluded as rated not applicable. Differences in costs (from a New Zealand health care perspective) and outcomes were presented for Complementary and Alternative Medicines (CAM) users and non-CAM users however a detailed breakdown of costs was not provided. The study did not explicitly state what costs were borne by patients and what costs were paid by the health payer. No references for costs were provided.							