# National Institute for Health and Care Excellence

Final

# Preterm labour and birth

[B] Evidence review for effectiveness of repeat courses of maternal corticosteroids for fetal lung maturation

NICE guideline NG25 (update)

Evidence review underpinning recommendations 1.9.4 to 1.9.5 and the related research recommendation in the NICE guideline June 2022

Final



### **Disclaimer**

The recommendations in this guideline represent the view of NICE, arrived at after careful consideration of the evidence available. When exercising their judgement, professionals are expected to take this guideline fully into account, alongside the individual needs, preferences and values of their patients or service users. The recommendations in this guideline are not mandatory and the guideline does not override the responsibility of healthcare professionals to make decisions appropriate to the circumstances of the individual patient, in consultation with the patient and/or their carer or guardian.

Local commissioners and/or providers have a responsibility to enable the guideline to be applied when individual health professionals and their patients or service users wish to use it. They should do so in the context of local and national priorities for funding and developing services, and in light of their duties to have due regard to the need to eliminate unlawful discrimination, to advance equality of opportunity and to reduce health inequalities. Nothing in this guideline should be interpreted in a way that would be inconsistent with compliance with those duties.

NICE guidelines cover health and care in England. Decisions on how they apply in other UK countries are made by ministers in the <u>Welsh Government</u>, <u>Scottish Government</u>, and <u>Northern Ireland Executive</u>. All NICE guidance is subject to regular review and may be updated or withdrawn.

### Copyright

© NICE 2022. All rights reserved. Subject to Notice of rights.

ISBN: 978-1-4731-1529-3

# **Contents**

		f repeat courses of maternal corticosteroids for fetal lung	6
		stion	
	Introdu	uction	6
;	Summ	ary of the protocol	6
I	Metho	ds and process	7
	Effecti	veness evidence	8
;	Summ	ary of included studies	8
;	Summ	ary of the evidence	10
1	Econo	mic evidence	12
1	Econo	mic model	12
1	Unit co	osts	12
•	The co	ommittee's discussion and interpretation of the evidence	12
1	Recom	nmendations supported by this evidence review	14
Refere	ences.		15
Appendic	es		16
Appendix	Α	Review protocols	16
	Reviev	v protocol for review question: What is the effectiveness of repeat courses of maternal corticosteroids for fetal lung maturation in improving preterm neonatal outcomes?	16
Appendix	В	Literature search strategies	24
I	Literat	ure search strategies for review question: What is the effectiveness of repeat courses of maternal corticosteroids for fetal lung maturation in improving preterm neonatal outcomes?	24
	Reviev	v question search strategies	
		ases: Medline; and Medline In-Process	
	Databa	ases: Embase; and Embase Classic	25
!	Databa	ases: Cochrane Central Register of Controlled Trials; and Cochrane Database of Systematic Reviews	26
[	Databa	ases: International Health Technology Assessment	27
1	Health	economics search strategies	27
1	Databa	ases: Medline; and Medline In-Process	27
	Databa	ases: Embase; and Embase Classic	28
	Databa	ase: Cochrane Central Register of Controlled Trials	29
I	Databa	ases: International Health Technology Assessment	30
Appendix	C	Effectiveness evidence study selection	31
:	Study	selection for: What is the effectiveness of repeat courses of maternal corticosteroids for fetal lung maturation in improving preterm neonatal outcomes?	31
Annandiv	D	Evidence tables	32

	Evider	nce tables for review question: What is the effectiveness of repeat courses of maternal corticosteroids for fetal lung maturation in improving preterm neonatal outcomes?	32	
Appendi	хE	Forest plots	73	
	Forest	t plots for review question: What is the effectiveness of repeat courses of maternal corticosteroids for fetal lung maturation in improving preterm neonatal outcomes?	73	
Appendi	x F	GRADE tables	82	
	GRAD	DE tables for review question: What is the effectiveness of repeat courses of maternal corticosteroids for fetal lung maturation in improving preterm neonatal outcomes?	82	
Appendi	x G	Economic evidence study selection	. 108	
	Study	selection for: What is the effectiveness of repeat courses of maternal corticosteroids for fetal lung maturation in improving preterm neonatal outcomes?	. 108	
Appendi	хН	Economic evidence tables	. 109	
	Econo	mic evidence tables for review question: What is the effectiveness of repeat courses of maternal corticosteroids for fetal lung maturation in improving preterm neonatal outcomes?	. 109	
Appendi	x I	Economic model		
	Econo	omic model for review question: What is the effectiveness of repeat courses of maternal corticosteroids for fetal lung maturation in improving preterm neonatal outcomes?	. 110	
Appendi	x J	Excluded studies	. 111	
	Exclud	ded studies for review question: What is the effectiveness of repeat courses of maternal corticosteroids for fetal lung maturation in improving preterm neonatal outcomes?	. 111	
Appendi	x K	Research recommendations – full details		
	Resea	arch recommendations for review question: What is the effectiveness of repeat courses of maternal corticosteroids for fetal lung maturation in improving preterm neonatal outcomes?	. 116	
K.1.1	Resea	arch recommendation	. 116	
K.1.2	Why this is important1			
K.1.3	Rationale for research recommendation1			
K 1 1	Modif	ied PICO table	116	

# Effectiveness of repeat courses of maternal corticosteroids for fetal lung maturation

# **Review question**

What is the effectiveness of repeat courses of maternal corticosteroids for fetal lung maturation in improving preterm neonatal outcomes?

### Introduction

Babies born preterm have immature lungs which can lead to respiratory difficulties and they may require oxygen therapy or ventilation. This can lead to chronic lung disease, also known as bronchopulmonary dysplasia, which can affect the baby until they are a year old; some babies may go on to develop problems with lung health into childhood and later life.

There is good evidence for the effectiveness of maternal corticosteroids aiding lung maturation to prevent acute complications. These should be administered prior to a premature birth. Predicting when women are likely to go into preterm labour is difficult: women may present with signs indicating that preterm birth may be imminent and so be given maternal corticosteroids. However, in some cases, the preterm birth does not occur, but women may present again days or even weeks later, again at risk of preterm birth. In this situation it is not known if a repeat course of maternal corticosteroids should be given, as there remain several concerns about the adverse effects of repeat courses of corticosteroids, particularly relating to birthweight, growth and neurodevelopmental delay.

The aim of this review is to determine the effectiveness of repeat courses of maternal corticosteroids, and to determine if the benefits of repeat courses outweigh the risks.

# Summary of the protocol

See Table 1 for a summary of the Population, Intervention, Comparison and Outcome (PICO) characteristics of this review.

# Table 1: Summary of the protocol (PICO table)

Table 1. Outili	nary of the protocol (1 100 table)					
	<ul> <li>Pregnant women who are considered to be at risk of preterm labour and birth because they have a history of:</li> </ul>					
	o spontaneous preterm birth					
	o second stage caesarean birth at full cervical dilatation					
	o preterm pre-labour rupture of membranes					
	o mid-trimester loss					
	<ul> <li>cervical trauma (including surgery – for example, previous cone biopsy [cold knife or laser], large loop excision of the transformation zone [LLETZ – any number] and radical diathermy).</li> </ul>					
	<ul> <li>Pregnant women who are considered to be at risk of preterm labour and birth because they have a short cervix that has been identified on ultrasound scan and/or bulging membranes in the current pregnancy</li> </ul>					
	Pregnant women with preterm pre-labour rupture of membranes.					
	Pregnant women clinically suspected to be in preterm labour					
	Women diagnosed to be in spontaneous preterm labour					
	Women having a planned preterm birth.					
	<ul> <li>Women who received a single course of corticosteroids prior to being randomised to receive either a repeat course or placebo/ no further treatment</li> </ul>					
Population	Women with multi-fetal pregnancies					
Intervention	<ul> <li>Repeat courses of corticosteroids (for example, betamethasone, dexamethasone) administered to the women intravenously, intramuscularly or orally</li> </ul>					
Comparison	Placebo					
	No further treatment (that is, single dose of corticosteroid)					
Outcome	Critical					
	Perinatal mortality					
	<ul> <li>Neurodevelopmental delay at 2 years (reported as dichotomous outcomes, not continuous outcomes such as mean change in score)</li> </ul>					
	<ul> <li>Severe (score of &gt;2 SD below normal on validated assessment scales, or on Bayley assessment scale of MDI or PDI &lt;70 or complete inability to assign score due to CP or severe cognitive delay)</li> </ul>					
	<ul> <li>Moderate (score of 1-2 SD below normal on validated assessment scales, or on Bayley assessment scale of MDI or PDI 70-84)</li> </ul>					
	Neonatal admission					
	Important					
	Intraventricular haemorrhage					
	Chronic lung disease (for example, BPD, oxygen dependency at 36 weeks)					
	Birthweight					

BPD: bronchopulmonary dysplasia; CP: cerebral palsy; LLETZ: large loop excision of the transformation zone; MDI: mental developmental index; PDI: psychomotor developmental index; SD: standard deviation.

For further details see the review protocol in appendix A.

# **Methods and process**

This evidence review was developed using the methods and process described in <u>Developing NICE guidelines: the manual</u>. Methods specific to this review question are described in the review protocol in appendix A and the methods document (supplementary document 1).

Declarations of interest were recorded according to NICE's conflicts of interest policy.

Outcomes from the individual included studies were meta-analysed to give overall effect estimates and stratified effect estimates, the latter of which were reported in a hierarchy as

per the protocol. Sub-group effect estimates reported in the individual patient data (IPD) which corresponded to stratifications itemised in the protocol were included in a separate GRADE table, but could not be analysed in a hierarchy due to insufficient information (sample size and standard deviation). In cases where the stratified outcomes meta-analysed from the individual studies reported on the same sub-group as the IPD sub-group analyses (for example, perinatal mortality, ≤7 days between repeat courses), effect estimates were reported from the IPD sub-group analyses to avoid over-reporting.

Statistical significance was used to determine benefits and harms for the sub-group effect estimates reported in the IPD; this was because 90% confidence intervals could not be calculated from the available information to determine minimally important differences as per the protocol.

### Effectiveness evidence

#### Included studies

One IPD meta-analysis (Crowther 2019) including 11 randomised controlled trials (RCTs) was included (Aghajafari 2002, Crowther 2006, Garite 2009, Guinn 2001, Mazumder 2008, McEvoy 2002, McEvoy 2010, Murphy 2008, Peltoniemi 2007, TEAMS, and Wapner 2006). Two additional RCTs were included (Atarod 2014 and Ernawati 2016).

The included studies are summarised in Table 2.

All studies compared at least one repeat course of corticosteroids to a single course of corticosteroids. All studies included participants who had already received a single course of corticosteroids prior to randomisation.

With the exception of one study which included participants who were diagnosed with preterm preeclampsia (Ernawati 2016), all studies included women who were at risk of preterm labour and birth or who had a history of preterm labour and birth. The interval between repeat courses varied: 9 studies had an interval of ≤7 days (Aghajafari 2002, Crowther 2006, Ernawati 2016, Guinn 2001, Mazumder 2008, McEvoy 2002, TEAMS, Peltoniemi 2007 and Wapner 2006) and 4 studies had an interval of 8 to ≤14 days between repeat courses (Atarod 2014, Garite 2009, McEvoy 2010 and Murphy 2008). Three studies administered one repeat course only (Garite 2009, McEvoy 2010 and Peltoniemi 2007), 1 study administered a maximum of 2 repeat courses (Atarod 2014) and 8 studies administered repeat courses until 33 to 34 weeks gestational age or until birth, whichever came first (Aghajafari 2002, Crowther 2006, Guinn 2001, Mazumder 2008, McEvoy 2002, Murphy 2008, TEAMS, and Wapner 2006). These 12 studies all administered betamethasone by intramuscular (IM) injection and the total dose per course varied from ≤12 mg (Crowther 2006, Peltoniemi 2007) to 24 mg (Aghajafari 2002, Atarod 2014, Garite 2009, Guinn 2001, Mazumder 2008, McEvoy 2002, McEvoy 2010, Murphy 2008, TEAMS and Wapner 2006). One study administered an intravenous (IV) course of 25 mg methylprednisolone for 7 days, lowering to 12.5 mg until birth, following an initial course of dexamethasone (Ernawati 2016).

See the literature search strategy in appendix B and study selection flow chart in appendix C.

### **Excluded studies**

Studies not included in this review are listed, and reasons for their exclusion are provided in appendix J.

### Summary of included studies

Summaries of the studies that were included in this review are presented in Table 2.

Table 2: Summary of included studies

Table 2: Summary of included studies					
Study	Population	Intervention	Comparison	Outcomes	
Atarod 2014  Randomised controlled trial  Iran	N = 1348 women, GA 28-35 weeks at risk of preterm birth, history of preterm birth, placenta previa, chronic detachment and cerclage history, who had received a single course of betamethasone (2 x 12 mg, every 24 hours) 10 days previously	2 x 12 mg betamethasone IM (24 hours apart), repeated every 10 days (maximum of 3 total courses)	2 x placebo IM, every 24 hours, repeated every 10 days for up to 2 (maximum of 3 total courses)	<ul> <li>Perinatal mortality</li> <li>Birthweight</li> </ul>	
Individual participant data meta-analysis  United States, Canada, Australia, New Zealand, Finland, India, United Kingdom	K = 11 (Aghajafari 2002, Crowther 2006, Garite 2009, Guinn 2001, Mazumder 2008, McEvoy 2002, McEvoy 2010, Murphy 2008, Peltoniemi 2007, TEAMS, Wapner 2006)  N = 4857 women at risk of preterm birth who had received a single course of corticosteroids ≥ 7 days previously; 5915 babies	Repeat courses of betamethasone IM (12- 24 mg, every 7- 14 days)	Placebo or no intervention	<ul> <li>Perinatal mortality</li> <li>Neurodevelop mental delay at 2 years</li> <li>Neonatal admission</li> <li>Intraventricular haemorrhage</li> <li>Chronic lung disease</li> <li>Birthweight</li> <li>Growth at 2 years (weight, head circumference)</li> </ul>	
Ernawati 2016  Randomised controlled trial  Indonesia	N = 48 women, GA 30-34 weeks, with preterm preeclampsia who had received a single course of dexamethasone IM (4 x 6mg every 12 hours) for fetal lung maturation 48 hours previously	25 mg of methylprednisolo ne IV for 7 days, followed by 12.5 mg IV daily until birth	25 mg of matching placebo IV for 7 days followed by placebo IV daily until birth	<ul> <li>Perinatal mortality</li> <li>Intraventricular haemorrhage</li> <li>Birthweight</li> </ul>	

GA: gestational age; IM: intramuscular; IV: intravenous; mg: milligrams

See the full evidence tables in appendix D and the forest plots in appendix E.

## Summary of the evidence

All studies randomised participants after they had received an initial single repeat course of corticosteroids to receive repeat courses or no further treatment (or placebo). Estimates calculated from meta-analysis of individual studies stratify by total dose per repeat course, which refers to the total amount of corticosteroids given for each individual repeat course. Effect estimates taken from the IPD meta-analysis are stratified by total overall dose, which refers to the overall total amount of betamethasone the individual received over all repeat courses.

In terms of perinatal mortality, 11 RCTs provided very low to moderate quality evidence that there was no important difference for women who received an initial single course followed by repeat courses of corticosteroids compared to women who received an initial single course of corticosteroids only and either placebo or no further intervention. The effect did not differ when the evidence was stratified in a hierarchy by the pre-specified variables: interval between repeat courses, number of repeat courses, type of corticosteroid, total dose per course. Subgroup effect estimates from the IPD meta-analysis provided moderate quality evidence of an important benefit on perinatal mortality (reported as death at any time) for women who received an overall total dose between 24 mg to 48 mg betamethasone from repeat courses compared to women who received an initial single course. There was low to moderate quality evidence of no important difference in perinatal mortality for any of the other sub-groups included in the IPD meta-analysis: gestational age (at time of first dose), interval between repeat courses, reason the women was at risk of preterm labour and birth (PTLB) or other overall total doses of corticosteroids.

Two RCTs provided very low to low quality evidence of no important difference in terms of severe neurodevelopmental delay for babies of women who received repeat courses of corticosteroids compared to babies of women who received a single course of corticosteroids. Both studies administered ≥1 course of betamethasone IM at ≤7 day intervals between courses. In terms of moderate neurodevelopmental delay, there was low to moderate quality evidence of a possible important benefit of repeat courses of corticosteroids compared to a single course, however, when the data was stratified by total dose of betamethasone per course, effect estimates from the individual studies provided no evidence of important difference for babies of women who received ≤12 mg per repeat course and evidence of no important difference for babies of women who received >12 mg to 24 mg per repeat course compared to women who received a single course only.

Two RCTs provided high quality evidence of no important difference in terms of neonatal admission for babies of women who received repeat courses of betamethasone compared to babies of women who received a single course of betamethasone. Both studies administered more than 1 course of betamethasone IM and the effect did not differ when the evidence was stratified by interval between repeat courses (≤7 days and 8 to ≤14 days) and total dose per course (≤12 mg per course and >12 mg to 24 mg per course).

In terms of intraventricular haemorrhage (IVH), the outcome was reported as all grades of IVH and grades III-IV IVH only. Overall, for all grades of IVH, there was moderate quality evidence from 6 RCTs of no important difference for babies of women who received repeat courses of corticosteroids compared to babies of women who received a single course of corticosteroids. There was very low to low quality evidence of no important difference for this comparison when the evidence was stratified by the pre-specified variables and no evidence of important difference for women who received 1 course of IM betamethasone, 8 to ≤14 days between courses with a total dose per course of >12 mg to 24 mg. In terms of IVH grades III-IV, there was low quality evidence from 7 RCTs of no important difference for the overall estimate for babies of women who received repeat courses of betamethasone compared to babies of women who received a single course of betamethasone and when the evidence was stratified to include only women who received ≥1 repeat courses of IM betamethasone with ≤7 days between repeat courses or when stratified by women who

received IM betamethasone with 8 to ≤14 days between repeat courses. When the evidence was further stratified by the pre-specified variables, there was no evidence of important difference, indicating a lack of statistical power to detect differences.

Overall, there was no evidence of important difference from 8 RCTs in terms of chronic lung disease for babies of women who received repeat courses of betamethasone compared to babies of women who received a single course of betamethasone. When the evidence was stratified by the pre-specified variables, the quality of the evidence ranged from low to moderate. There was evidence of no important difference when the evidence was stratified by ≤7 days between repeat courses of IM betamethasone for women receiving ≥1 repeat course for both ≤12 mg per course and >12 mg to 24 mg per course stratifications. There was evidence of no important difference for women receiving 1 repeat course of ≤12 mg IM betamethasone at an interval of 8 to ≤14 days. Sub-group effect estimates from the IPD meta-analysis provided low to moderate quality evidence of no important difference for babies of women who received repeat courses of betamethasone compared to babies of women who received a single course of betamethasone and this did not differ by gestational age (GA), number of repeat courses, reason the women was at risk of PTLB or overall total dose of betamethasone.

In terms of birthweight (as measured in grams), overall, 11 RCTs provided high quality evidence of an important harm for babies of women who received repeat courses of corticosteroids compared to babies of women who received a single course of corticosteroids, with a mean difference of 114 grams lower for the repeat course group compared to the single course group. When the evidence was stratified by pre-specified variables there was an important harm for babies of women who received ≥1 repeat course of >12 mg to 24 mg of betamethasone IM with an interval of 8 to ≤14 days between repeat courses compared to women who received a single course. There was evidence of no important difference for women who received ≥1 repeat course of ≤12 or >12 mg to 24 mg per course of betamethasone IM or 25 mg for 7 days, followed by 12.5 mg until birth of methylprednisolone IV at an interval of ≤7 days or for women who received 1 repeat course only of ≤12 or >12 mg to 24 mg per course of betamethasone IM at an interval of 8 to ≤14 days between repeat courses, compared to babies of women who received a single course.

Sub-group effect estimates from the IPD meta-analysis provided high quality evidence of important harm in terms of birthweight (as measured by z-scores) for babies of women who received repeat courses of betamethasone compared to babies of women who received a single course of betamethasone. In terms of birthweight by GA, there was an important harm for women with GA <30 weeks, but evidence of no important difference for babies of women with a GA 30 to <34 weeks for those who received repeat courses of betamethasone compared to babies of women who received a single course of betamethasone. In terms of birthweight by interval between courses, there was an important harm on birthweight for babies of women who received repeat courses with an interval of ≤7 days, and evidence of no important difference for babies of women who received repeat courses with an interval of ≥8 days, compared to babies of women who received a single course only. There was evidence of no important difference in terms of birthweight by the reason women were considered to be at risk of PTLB. In terms of birthweight by overall total dose of betamethasone, there was evidence of no important difference on birthweight for babies of women who received ≤12 mg or >12-24 mg and an important harm for babies of women who received >24-48 mg and >48 mg, compared to babies of women who received a single course only.

In terms of growth outcomes (weight and head circumference) at 2 years, there was moderate to high quality evidence from 3 studies of no important difference for babies of women who received repeat courses of betamethasone compared to babies of women who received a single course of betamethasone.

See appendix F for full GRADE tables.

### **Economic evidence**

### Included studies

A systematic review of the economic literature was conducted but no economic studies were identified which were applicable to this review question.

### **Excluded studies**

No evidence was identified which was applicable to this review question.

### Economic model

No economic modelling was undertaken for this review because the cost of corticosteroids are relatively cheap and therefore the committee considered that recommendations were unlikely to have a significant resource impact to the NHS.

### **Unit costs**

Resource	Unit costs	Source	
Dexamethasone	£19.17 <sup>1</sup>	BNF (2021)	
Betamethasone	£58.24 <sup>2</sup>	BNF (2021)	

<sup>&</sup>lt;sup>1</sup> Based on 2 doses of 12mg and Dexamethasone 3.3mg/1ml solution for injection ampoules at £23.96 for 10 ampoules

# The committee's discussion and interpretation of the evidence

### The outcomes that matter most

The aim of this review was to assess the effectiveness of repeat courses of maternal corticosteroids in women at risk of preterm labour and birth. The committee therefore chose 3 critical outcomes: perinatal mortality, neurodevelopmental delay at 2 years and neonatal admission. These outcomes were selected as the most direct indicators of the efficacy and safety of repeat courses of maternal corticosteroids in women at risk of preterm labour and birth. As exposure to maternal corticosteroids during pregnancy may be associated with neurodevelopmental impairment in the infant, the committee wanted to include neurodevelopmental delay at 2 years.

The committee identified 4 additional important outcomes: intraventricular haemorrhage (IVH), chronic lung disease, birthweight and growth at 2 years (weight and head circumference). As preterm birth may be associated with IVH and chronic lung disease, the committee wanted to determine whether repeat courses of maternal corticosteroids may be effective in preventing these problems in babies of mothers at risk of preterm birth. As a risk of exposure to corticosteroids during pregnancy is reduced birthweight and reduced long-term growth outcomes, the committee considered it was important to capture whether there was any differential harm on these outcomes between repeat courses compared to a single course of corticosteroids.

## The quality of the evidence

One IPD meta-analysis and two additional RCTs were included in this review. The quality of the evidence ranged from low to high, as assessed using GRADE.

The main reason for downgrading was imprecision, where confidence intervals around effect estimates were wide. Additionally, some outcomes were also downgraded for risk of bias due

<sup>&</sup>lt;sup>2</sup> Based on 2 doses of 12mg and Betamethasone 4mg/1ml solution for injection ampoules at £48.53 for 5 ampoules

to incomplete outcome data reporting. The perinatal mortality outcome from the IPD was downgraded for indirectness as it reported death at any time.

### Benefits and harms

Babies born before 34 weeks of gestational age may be at an increased risk of respiratory complications in the immediate postnatal period and later in life. The committee considered the evidence on the benefits and harms of repeat courses of corticosteroids compared to a single course for fetal lung maturation in improving preterm neonatal outcomes.

Overall, the committee noted that there were few benefits of repeat courses of corticosteroids and important harms in terms of birthweight. For the majority of outcomes, including severe neurodevelopmental delay, neonatal admission, chronic lung disease, IVH and growth at 2 years, there were no important differences between repeat courses and a single course of maternal corticosteroids. The committee used the outcomes reported as part of the stratified analyses to identify the possible benefits and harms in terms of the dose, number of courses, interval between courses and gestational age at first dose.

The committee discussed the evidence of an important benefit in terms of perinatal mortality for babies of women receiving repeat courses of corticosteroids with a total dose of between 24 mg to 48 mg; while they agreed that the effect estimate and confidence intervals indicated a clinically important benefit, they needed further granularity on the interval between courses and the gestational age the first course was given to guide decision-making. Perinatal mortality outcomes stratified by number of courses and interval between courses did not show any important differences between women receiving repeat courses and women receiving a single course of maternal corticosteroids. The committee also noted the benefit in terms of moderate neurodevelopmental delay at 2 years follow-up with repeat courses of corticosteroids. The committee weighed these important benefits against the birthweight outcomes and noted that harms were associated with higher total doses, higher number of courses and shorter intervals between courses of corticosteroids for women receiving repeat courses. Although there was a harm identified based on statistical significance in terms of birthweight for babies of women receiving a repeat course of corticosteroids, the committee noted that the absolute impact on the weight in grams or on the z-score was small, with mean reduction in weight of 114 grams for repeat courses compared to a single course. They also noted that weight and head circumference at 2 years were not different between the 2 groups, indicating that the repeat dose may not have had an effect on growth in the longer term.

The committee considered this evidence in the context of their knowledge and expertise that courses of maternal corticosteroids were effective at reducing respiratory complications in preterm babies. Acute respiratory outcomes were not included in the review protocol as the committee considered that any acute neonatal harms would be captured within the neonatal admission outcome. Although there was evidence of no difference in terms of neonatal admission from the meta-analysis of 2 individual studies, this outcome was not reported in the IPD meta-analysis. The committee therefore discussed qualitatively the finding reported in the IPD meta-analysis that repeat courses of maternal corticosteroids reduced the likelihood of babies needing respiratory support after birth. They agreed that the evidence supported a recommendation to consider a single repeat course of corticosteroids for women less than 34+0 weeks gestational age at risk of preterm birth, where the first course was received more than 7 days previously. They noted that in practice, deciding which women at risk of preterm birth to give corticosteroids to was often based on how soon they believed the woman would give birth, as ideally, the corticosteroids should be given in the 48 hours prior to birth to avoid any potential adverse neurodevelopmental outcomes. The committee agreed that the woman's likelihood of birth within 48 hours should therefore be considered when deciding whether to give a single repeat course of corticosteroids and, where possible, other tests that could help determine the likely risk of preterm birth (such as cervical length scans or fetal fibrinonectin tests) should be used to guide decision-making.

Based on the committee's knowledge and expertise, and on the evidence of reduced birthweight for babies of women who received repeat courses of corticosteroids with a first dose at less than 30 weeks gestational age, the committee advised that when considering repeat doses in woman at less than 30 weeks, or where there was a suspicion of fetal growth restriction this should be taken into consideration when deciding whether to give a repeat course of maternal corticosteroids. This would allow a balance of risks to be considered: the risk of preterm birth occurring, the risk of the baby developing respiratory distress after birth, and the risk of a reduction in the birthweight.

Based on the evidence that had shown increased harm relating to birthweight with increased numbers of courses of corticosteroid courses, the committee agreed to recommend that not more than 2 course of corticosteroids should be given.

The committee discussed that sometimes pregnant women required corticosteroids for other conditions, notably for the treatment of Covid-19, and discussed whether corticosteroids administered for other reasons would count as a course, when deciding how many courses a woman could receive. The committee agreed that corticosteroids administered in pregnancy for another reason would not count as one of the courses used prior to preterm labour and birth for the purposes of facilitating neonatal lung maturation. However, they noted that the Royal College of Obstetricians and Gynaecologists guideline for the treatment of Covid-19 in pregnancy did provide a suggested regimen for use specifically in women who were at risk of preterm labour and birth AND who required corticosteroids for Covid-19, and that if this regimen were used then this course would count as one of the courses. The recommendation advising that not more than 2 courses of corticosteroids should be administered was therefore revised to clarify that this was 2 courses 'for preterm labour'.

Overall, the committee were concerned with the lack of evidence for longer-term neurodevelopmental outcomes beyond 2 years of age which they agreed were important for decision-making. Furthermore, the committee wanted more evidence on single repeat courses of corticosteroids as they agreed that the current evidence base did not give a clear picture of the optimal regimen and in which situations babies of women in advanced preterm labour would benefit. They therefore made a research recommendation for studies to explore the short and long-term safety and effectiveness of a single repeat dose or a repeat course of maternal corticosteroids compared to a single course.

### Cost effectiveness and resource use

Offering a single repeat course of corticosteroids to women at risk of preterm labour is likely to increase the proportion of women who are given a repeat course of corticosteroids, although overall impact on use will be balanced by reducing the use of 3 or more courses. The overall impact on usage is therefore likely to be minimal. In addition, considering the low cost of this intervention and the relatively small population of women for whom this will be considered and the potential benefits on perinatal mortality, this recommendation is unlikely to result in a significant cost.

### Recommendations supported by this evidence review

This evidence review supports recommendations 1.9.4 to 1.9.5 and the research recommendation on the effectiveness of a single repeat dose or course of maternal corticosteroids.

# References

### **Effectiveness**

### Atarod 2014

Atarod Z, Taghipour M, Roohanizadeh H et al. (2014) Effects of single course and multicourse betamethasone prior to birth in the prognosis of the preterm neonates: A randomized, double-blind placebo-control clinical trial study. Journal of research in medical sciences: the official journal of Isfahan University of Medical Sciences 19(8): 715-719

### Crowther 2019

Crowther, Caroline A., Middleton, Philippa F., Voysey, Merryn et al. (2019) Effects of repeat prenatal corticosteroids given to women at risk of preterm birth: An individual participant data meta-analysis. PLoS medicine 16(4): e1002771

### Ernawati 2016

Ernawati, Gumilar, Erry, Kuntoro et al. (2016) Expectant management of preterm preeclampsia in Indonesia and the role of steroids. The journal of maternal-fetal & neonatal medicine: the official journal of the European Association of Perinatal Medicine, the Federation of Asia and Oceania Perinatal Societies, the International Society of Perinatal Obstetricians 29(11): 1736-40

# **Appendices**

# **Appendix A Review protocols**

Review protocol for review question: What is the effectiveness of repeat courses of maternal corticosteroids for fetal lung maturation in improving preterm neonatal outcomes?

Table 3: Review protocol

Field	Content
PROSPERO registration number	CRD42021277553
Review title	Effectiveness of repeat courses of maternal corticosteroids for fetal lung maturation
Review question	What is the effectiveness of repeat courses of maternal corticosteroids for fetal lung maturation in improving preterm neonatal outcomes?
Objective	To update recommendations for the clinical effectiveness of repeat courses of maternal corticosteroids for fetal lung maturation in improving preterm neonatal outcomes. Stakeholders have identified an individual patient meta-analysis regarding the effectiveness of repeat courses of steroids, which reports a reduced likelihood of the infant needing respiratory support after birth and an updated Cochrane review which has reported that repeat courses are safe and effective for women with suspected preterm labour. The guideline will be updated to consider the benefits and harms of repeat courses of maternal corticosteroids in light of this new evidence.
Searches	The following databases will be searched:  Cochrane Central Register of Controlled Trials (CENTRAL)  Cochrane Database of Systematic Reviews (CDSR)  Embase  MEDLINE  International Health Technology Assessment database (IHTA)

Field	Content
	Searches will be restricted by:  • Date (2015- )  • English language  • Human studies
	Other searches:  • Inclusion lists of systematic reviews
	<ul> <li>Key papers</li> <li>Crowther 2015 (Cochrane review)</li> <li>Crowther 2019 (Individual patient meta-analysis)</li> </ul> The full search strategies for MEDLINE database will be published in the final review.
Condition or domain being studied	Preterm labour and birth; fetal lung maturation; corticosteroids
Population	<ul> <li>Pregnant women who are considered to be at risk of preterm labour and birth because they have a history of:         <ul> <li>spontaneous preterm birth</li> <li>second stage caesarean birth at full cervical dilatation</li> <li>preterm pre-labour rupture of membranes</li> <li>mid-trimester loss</li> <li>cervical trauma (including surgery – for example, previous cone biopsy [cold knife or laser], large loop excision of the transformation zone [LLETZ – any number] and radical diathermy).</li> </ul> </li> <li>Pregnant women who are considered to be at risk of preterm labour and birth because they have a short cervix that has been identified on ultrasound scan and/or bulging membranes in the current pregnancy.</li> <li>Pregnant women with preterm pre-labour rupture of membranes.</li> <li>Pregnant women clinically suspected to be in preterm labour.</li> <li>Women diagnosed to be in spontaneous preterm labour.</li> </ul>

Field	Content
	Women having a planned preterm birth.
	<ul> <li>Women who received a single course of corticosteroids prior to being randomised to receive either a repeat course or placebo/ no further treatment</li> </ul>
	Women with multi-fetal pregnancies
Intervention	• Repeat courses of corticosteroids (for example, betamethasone, dexamethasone) administered to the women intravenously, intramuscularly or orally
Comparator	• Placebo
	No further treatment (that is single dose of corticosteroid)
Types of study to	Include published full-text papers:
be included	∘ Systematic reviews of RCTs
	o Parallel RCTs (individual, cluster)
	Conference abstracts will not be included because these do not typically have sufficient information to allow full critical appraisal.
Other exclusion	• Population
criteria	o Women in labour at term
	If any study or systematic review includes <1/3 of women with the above characteristics, it will be considered for inclusion but, if included, the evidence will be downgraded for indirectness.
Context	This guideline will partly update the following: Preterm labour and birth (NG25)
Primary outcomes	Perinatal mortality
(critical	<ul> <li>Neurodevelopmental delay at 2 years (reported as dichotomous outcomes, not continuous outcomes such as mean change in score)</li> </ul>
outcomes)	<ul> <li>Severe (score of &gt;2 SD below normal on validated assessment scales, or on Bayley assessment scale of mental</li> </ul>
	developmental index (MDI) or psychomotor developmental index (PDI) <70 or complete inability to assign score due to CP or severe cognitive delay)
	<ul> <li>Moderate ( Score of 1-2 SD below normal on validated assessment scales, or on Bayley assessment scale of MDI or PDI 70- 84 )</li> </ul>
	• Neonatal admission (includes neonatal intensive care unit [NICU] and special care baby unit [SCBU])

Field	Content
Secondary outcomes (important outcomes)	<ul> <li>Intraventricular haemorrhage</li> <li>Chronic lung disease (for example, bronchopulmonary dysplasia [BPD], oxygen dependency at 36 weeks)</li> <li>Birthweight</li> <li>Growth at 2 years (weight, head circumference)</li> </ul>
Data extraction (selection and coding)	All references identified by the searches and from other sources will be uploaded into EPPI and de-duplicated. Titles and abstracts of the retrieved citations will be screened to identify studies that potentially meet the inclusion criteria outlined in the review protocol. Duplicate screening will not be undertaken for this question.  Full versions of the selected studies will be obtained for assessment. Studies that fail to meet the inclusion criteria once the full version has been checked will be excluded at this stage. Each study excluded after checking the full version will be listed, along with the reason for its exclusion.  A standardised form will be used to extract data from studies. The following data will be extracted: study details (reference, country where study was carried out, type and dates), participant characteristics, inclusion and exclusion criteria, details of the interventions if relevant, setting and follow-up, relevant outcome data and source of funding. One reviewer will extract relevant data into a standardised form, and this will be quality assessed by a senior reviewer.
Risk of bias (quality) assessment	Quality assessment of individual studies will be performed using the following checklists:  ROBIS tool for systematic reviews  CheckMAP tool for IPD meta-analysis  Cochrane RoB tool v.2 for RCTs  Cochrane RoB tool v.2 for cluster randomised trials  The quality assessment will be performed by one reviewer and this will be quality assessed by a senior reviewer.
Strategy for data synthesis	Quantitative findings will be formally summarised in the review. Where multiple studies report on the same outcome for the same comparison, meta-analyses will be conducted using Cochrane Review Manager software.  A fixed effect meta-analysis will be conducted and data will be presented as risk ratios if possible or odds ratios when required (for example, if only available in this form in included studies) for dichotomous outcomes, and mean differences or standardised mean differences for continuous outcomes. Heterogeneity in the effect estimates of the individual studies will be assessed using the I2 statistic. Alongside visual inspection of the point estimates and confidence intervals, I2 values of greater than 50% and

Field	Content
	80% will be considered as significant and very significant heterogeneity, respectively. Heterogeneity will be explored as appropriate using sensitivity analyses and pre-specified subgroup analyses. If heterogeneity cannot be explained through subgroup analysis then a random effects model will be used for meta-analysis, or the data will not be pooled.
	The confidence in the findings across all available evidence will be evaluated for each outcome using an adaptation of the 'Grading of Recommendations Assessment, Development and Evaluation (GRADE) toolbox' developed by the international GRADE working group: http://www.gradeworkinggroup.org/
	Minimally important differences:
	All-cause mortality: statistical significance
	Validated scales/continuous outcomes: published MIDs where available
	<ul> <li>All other outcomes &amp; where published MIDs are not available: 0.8 and 1.25 for all relative dichotomous outcomes; +/- 0.5x control group SD for continuous outcomes.</li> </ul>
Analysis of sub-	Evidence will be stratified by:
groups	<ul> <li>Gestational age at first dose: less than 24, 24 to less than 27, 27 to less than 32, 32 to less than 34 and more than 34 completed weeks</li> </ul>
	• Interval between courses: ≤7 days, 8 to ≤14, >14 days
	• Number of repeat courses: 1, 2, 3, 4, 5 or more
	<ul> <li>Reason the woman was considered to be at risk of preterm labour and birth (as outlined in ID 6 – population)</li> <li>Type of corticosteroid given: betamethasone, dexamethasone</li> </ul>
	<ul> <li>Planned dose of corticosteroid given per treatment: &lt;12mg, ≥12mg to 24 mg, &gt;24 mg/per week</li> </ul>
	Method of treatment administration: intramuscular, intra-amniotic, intravenous, oral
	Stratifications will be dealt with in a hierarchy (this is, where possible, stratify first by gestational age at first dose, then by interval between courses, then by number of repeat courses, then by reason why the woman was considered to be at risk of PTLB, then by type of corticosteroid given, then by planned dose of corticosteroid given per treatment, and then by method of treatment administration).
	Evidence will be subgrouped by the following only in the event that there is significant heterogeneity in outcomes:  • Singleton vs multi-fetal pregnancy
	<ul> <li>Country where the study was conducted: high income countries versus low and middle income countries (as defined by the OECD)</li> </ul>

Field	Content							
	Where evidence is stratified or subgrouped the committee will consider on a case by case basis if separate recommendations should be made for distinct groups. Separate recommendations may be made where there is evidence of a differential effect of interventions in distinct groups. If there is a lack of evidence in one group, the committee will consider, based on their experience, whether it is reasonable to extrapolate and assume the interventions will have similar effects in that group compared with others.							
Type and		Intervention						
method of review		Diagnostic						
		Prognostic						
		Qualitative						
		Epidemiologic						
		Service Delivery						
		□ Other (please specify)						
Language	English							
Country	England							
Anticipated or actual start date	15 September 2021							
Anticipated completion date	23 June 2022							
Stage of review	Review stage		Star	rted	Con	npleted		
at time of this submission	Preliminary searches		~		~			
	Piloting of the study s	election process	~		•			
	Formal screening of sagainst eligibility crite		•					
	Data extraction		~		<b>V</b>			

Field	Content		
	Risk of bias (quality) assessment	<b>V</b>	
	Data analysis	<b>V</b>	
Named contact	<ul> <li>5a. Named contact</li> <li>National Guideline Alliance</li> <li>5b. Named contact e-mail</li> <li>PTLB@nice.org.uk</li> <li>5c. Organisational affiliation of the review</li> <li>National Institute for Health and Care Ex</li> </ul>		National Guideline Alliance
Review team members	From the National Guideline Alliance:  NGA Senior Systematic Reviewer  NGA Systematic Reviewer		
Funding sources/sponsor	This systematic review is being complete	ed by the National Gu	ideline Alliance which receives funding from NICE.
Conflicts of interest	expert witnesses) must declare any pote with conflicts of interest. Any relevant integuideline committee meeting. Before each committee Chair and a senior member of	ential conflicts of interderests, or changes to ch meeting, any potent if the development team nember's declaration of	input into NICE guidelines (including the evidence review team and est in line with NICE's code of practice for declaring and dealing interests, will also be declared publicly at the start of each ntial conflicts of interest will be considered by the guideline am. Any decisions to exclude a person from all or part of a meeting of interests will be recorded in the minutes of the meeting. ine.
Collaborators	development of evidence-based recomm	nendations in line with	advisory committee who will use the review to inform the section 3 of <a href="Developing NICE guidelines">Developing NICE guidelines</a> : the <a href="manual">manual</a> . Members of <a href="https://www.nice.org.uk/guidance/indevelopment/gid-ng10174">https://www.nice.org.uk/guidance/indevelopment/gid-ng10174</a>
Other registration details	None		

Field	Content
URL for published protocol	https://www.crd.york.ac.uk/PROSPERO/display_record.php?RecordID=277553
Dissemination plans	NICE may use a range of different methods to raise awareness of the guideline. These include standard approaches such as: notifying registered stakeholders of publication publicising the guideline through NICE's newsletter and alerts issuing a press release or briefing as appropriate, posting news articles on the NICE website, using social media channels, and publicising the guideline within NICE.
Keywords	preterm labour and birth; fetal lung maturation; corticosteroids
Details of existing review of same topic by same authors	Not applicable
Additional information	Not applicable
Details of final publication	www.nice.org.uk

BPD: bronchopulmonary dysplasia; CDSR: Cochrane Database of Systematic Reviews; CP: cerebral palsy; CENTRAL: Cochrane Central Register of Controlled Trials; DARE: Database of Abstracts of Reviews of Effects; GRADE: Grading of Recommendations Assessment, Development and Evaluation; HTA: Health Technology Assessment; LLETZ: large loop excision of the transformation zone; MDI: mental developmental index; MID: minimally important difference; NGA: National Guideline Alliance; NICU: neonatal intensive care unit; NHS: National health service; NICE: National Institute for Health and Care Excellence; PDI: psychomotor developmental index; RCT: randomised controlled trial; RoB: risk of bias; SCBU: special care baby unit; SD: standard deviation

# **Appendix B Literature search strategies**

Literature search strategies for review question: What is the effectiveness of repeat courses of maternal corticosteroids for fetal lung maturation in improving preterm neonatal outcomes?

# Review question search strategies

**Databases: Medline; and Medline In-Process** 

Date of last search: 27/09/2021

#	Searches
1	exp OBSTETRIC LABOR, PREMATURE/
2	exp INFANT, PREMATURE/
3	exp INFANT, LOW BIRTH WEIGHT/
4	(pre term or preterm or pre matur* or prematur* or premmie? or premie or premies or low birth weight? or low birthweight? or LBW? or VLBW?).ti,ab.
5	or/1-4
6	exp ADRENAL CORTEX HORMONES/
7	(Corticosteroid? or Adrenal Cortex Hormone? or 17-Ketosteroid? or Androstenedione or Androsterone or Dehydroepiandrosterone or Estrone or Etiocholanolone or Glucocorticoid? or Beclomethasone or Betamethasone or Budesonide or Clobetasol or Desoximetasone or Dexamethasone or Diflucortolone or Flumethasone or Fluocinolone Acetonide or Fluocortolone or Fluorometholone or Fluprednisolone or Flurandrenolone or (Fluticasone adj3 Salmeterol) or Melengestrol Acetate or Methylprednisolone or Paramethasone or Prednisolone or Prednisolone or Triamcinolone or Hydroxycorticosteroid? or 11-Hydroxycorticosteroid? or Aldosterone or Corticosterone or Hydrocortisone or 18-Hydroxycorticosterone or Tetrahydrocortisone or 18-Hydroxycorticosterone or 18-Hydroxycorticosterone or Pregnenolone or 17-alpha-Hydroxypregnenolone) mp.
8	or/6-7
9	exp RESPIRATORY DISTRESS SYNDROME, NEWBORN/
10	((respirat* or breath*) adj3 (distress* or difficult* or problem? or fail* or complication? or morbidit* or support* or care)).ti,ab.
11	RDS.ti,ab.
12	FETAL ORGAN MATURITY/
13	LUNG/em [Embryology]
14	((lung? or pulmonar?) adj3 (matur* or develop*)).ti,ab.
15	or/9-14
16	5 and 8 and 15
17	limit 16 to english language
18	limit 17 to yr="2015 -Current"
19	LETTER/
20	EDITORIAL/
21	NEWS/
22	exp HISTORICAL ARTICLE/
23	ANECDOTES AS TOPIC/
24	COMMENT/
25	CASE REPORT/
26	(letter or comment*).ti.
27	or/19-26
28	RANDOMIZED CONTROLLED TRIAL/ or random*.ti,ab.
29	27 not 28
30	ANIMALS/ not HUMANS/
31	exp ANIMALS, LABORATORY/
32	exp ANIMAL EXPERIMENTATION/
33	exp MODELS, ANIMAL/
34	exp RODENTIA/
35	(rat or rats or mouse or mice).ti.
36	or/29-35
37	18 not 36
38	META-ANALYSIS/
50	WE INTRIVE FOOT

#	Searches
39	META-ANALYSIS AS TOPIC/
40	(meta analy* or metanaly* or metaanaly*).ti,ab.
41	((systematic* or evidence*) adj2 (review* or overview*)).ti,ab.
42	(reference list* or bibliograph* or hand search* or manual search* or relevant journals).ab.
43	(search strategy or search criteria or systematic search or study selection or data extraction).ab.
44	(search* adj4 literature).ab.
45	(medline or pubmed or cochrane or embase or psychlit or psyclit or psychinfo or psycinfo or cinahl or science citation index or bids or cancerlit).ab.
46	cochrane.jw.
47	or/38-46
48	randomized controlled trial.pt.
49	controlled clinical trial.pt.
50	pragmatic clinical trial.pt.
51	randomi#ed.ab.
52	placebo.ab.
53	randomly.ab.
54	CLINICAL TRIALS AS TOPIC/
55	trial.ti.
56	or/48-55
57	37 and 47
58	37 and 56
59	or/57-58

# Databases: Embase; and Embase Classic

# Date of last search: 27/09/2021

#	
<b>₩</b>	Searches
1	PREMATURE LABOR/
2	PREMATURITY/
3	exp LOW BIRTH WEIGHT/
4	(pre term or preterm or pre matur* or prematur* or premmie? or premie or premies or low birth weight? or low birthweight? or LBW? or VLBW?).ti,ab.
5	or/1-4
6	exp CORTICOSTEROID/
7	(Corticosteroid? or Adrenal Cortex Hormone? or 17-Ketosteroid? or Androstenedione or Androsterone or Dehydroepiandrosterone or Estrone or Etiocholanolone or Glucocorticoid? or Beclomethasone or Betamethasone or Budesonide or Clobetasol or Desoximetasone or Dexamethasone or Diflucortolone or Flumethasone or Fluocinolone Acetonide or Fluocortolone or Fluorometholone or Fluprednisolone or Flurandrenolone or (Fluticasone adj3 Salmeterol) or Melengestrol Acetate or Methylprednisolone or Paramethasone or Prednisolone or Prednisone or Triamcinolone or Hydroxycorticosteroid? or 11-Hydroxycorticosteroid? or Aldosterone or Corticosterone or Hydrocortisone or 18-Hydroxycorticosterone or Tetrahydrocortisol or Tetrahydrocortisol or Tetrahydrocortisol or Tetrahydrocortisol or Tetrahydroxydesoxycorticosterone or Pregnenolone or 17-alpha-Hydroxypregnenolone).mp.
8	or/6-7
9	NEONATAL RESPIRATORY DISTRESS SYNDROME/
10	((respirat* or breath*) adj3 (distress* or difficult* or problem? or fail* or complication? or morbidit* or support* or care)).ti,ab.
11	RDS.ti,ab.
12	FETUS LUNG MATURITY/
13	((lung? or pulmonar?) adj3 (matur* or develop*)).ti,ab.
14	0r/9-13
15	5 and 8 and 14
16	limit 15 to english language
17	limit 16 to yr="2015 -Current"
18	letter.pt. or LETTER/
19	note.pt.
20	editorial.pt.
21	CASE REPORT/ or CASE STUDY/
22	(letter or comment*).ti.
23	or/18-22
24	RANDOMIZED CONTROLLED TRIAL/ or random*.ti,ab.
25	23 not 24
26	ANIMAL/ not HUMAN/
27	NONHUMAN/
28	exp ANIMAL EXPERIMENT/
29	exp EXPERIMENTAL ANIMAL/

#	Searches
30	ANIMAL MODEL/
31	exp RODENT/
32	(rat or rats or mouse or mice).ti.
33	or/25-32
34	17 not 33
35	SYSTEMATIC REVIEW/
36	META-ANALYSIS/
37	(meta analy* or metanaly* or metaanaly*).ti,ab.
38	((systematic or evidence) adj2 (review* or overview*)).ti,ab.
39	(reference list* or bibliograph* or hand search* or manual search* or relevant journals).ab.
40	(search strategy or search criteria or systematic search or study selection or data extraction).ab.
41	(search* adj4 literature).ab.
42	(medline or pubmed or cochrane or embase or psychlit or psyclit or psychinfo or psycinfo or cinahl or science citation index or bids or cancerlit).ab.
43	((pool* or combined) adj2 (data or trials or studies or results)).ab.
44	cochrane.jw.
45	or/35-44
46	random*.ti,ab.
47	factorial*.ti,ab.
48	(crossover* or cross over*).ti,ab.
49	((doubl* or singl*) adj blind*).ti,ab.
50	(assign* or allocat* or volunteer* or placebo*).ti,ab.
51	CROSSOVER PROCEDURE/
52	SINGLE BLIND PROCEDURE/
53	RANDOMIZED CONTROLLED TRIAL/
54	DOUBLE BLIND PROCEDURE/
55	or/46-54
56	34 and 45
57	34 and 55
58	or/56-57

# Databases: Cochrane Central Register of Controlled Trials; and Cochrane Database of Systematic Reviews

# Date of last search: 27/09/2021

Date o	f last search: 27/09/2021
#	Searches
#1	MeSH descriptor: [Obstetric Labor, Premature] explode all trees
#2	MeSH descriptor: [Infant, Premature] explode all trees
#3	MeSH descriptor: [Infant, Low Birth Weight] explode all trees
#4	("pre term" or preterm or "pre matur*" or prematur* or premmie* or premie or premies or "low birth weight*" or "low birthweight*" or LBW* or VLBW*):ti,ab
#5	#1 or #2 or #3 or #4
#6	MeSH descriptor: [Adrenal Cortex Hormones] explode all trees
#7	(Corticosteroid* or "Adrenal Cortex Hormone*" or "17-Ketosteroid*" or Androstenedione or Androsterone or Dehydroepiandrosterone or Estrone or Etiocholanolone or Glucocorticoid* or Beclomethasone or Betamethasone or Budesonide or Clobetasol or Desoximetasone or Dexamethasone or Diflucortolone or Flumethasone or "Fluocinolone Acetonide" or Fluocortolone or Fluorometholone or Fluprednisolone or Flurandrenolone or "Fluticasone Salmeterol" or "Melengestrol Acetate" or Methylprednisolone or Paramethasone or Prednisolone or Prednisone or Triamcinolone or Hydroxycorticosteroid* or "11-Hydroxycorticosteroid*" or Aldosterone or Corticosterone or Hydrocortisone or "18-Hydroxycorticosterone" or Tetrahydrocortisol or "17-Hydroxycorticosterone" or Tetrahydrocortisone or "18-Hydroxydesoxycorticosterone" or Pregnenolone or "17-alpha-Hydroxypregnenolone"):ti,ab
#8	#6 or #7
#9	MeSH descriptor: [Respiratory Distress Syndrome, Newborn] explode all trees
#10	((respirat* or breath*) near/3 (distress* or difficult* or problem* or fail* or complication* or morbidit* or support* or care)):ti,ab
#11	RDS:ti,ab
#12	MeSH descriptor: [Fetal Organ Maturity] this term only
#13	MeSH descriptor: [Lung] this term only and with qualifier(s): [embryology - EM]
#14	((lung* or pulmonar*) near/3 (matur* or develop*)):ti,ab
#15	#9 or #10 or #11 or #12 or #13 or #14
#16	#5 and #8 and #15
#17	#5 and #8 and #15 with Cochrane Library publication date Between Jan 2015 and Sep 2021, in Cochrane Reviews
#18	#5 and #8 and #15 with Publication Year from 2015 to 2021, in Trials

# **Databases: International Health Technology Assessment**

### Date of last search: 27/09/2021

#	Searches
	All: "Respiratory Distress Syndrome, Newborn"[mh]
	OR All: "respiratory distress" or "respiratory complication" or "respiratory morbidity"
	OR All: "Fetal Organ Maturity"[mh]
	OR All: "lung maturity" or "lung development" or "pulmonary maturity" or "pulmonary development"

# Health economics search strategies

**Databases: Medline; and Medline In-Process** 

#	Canada
	Searches CROTETRIO LABOR REFLACTURE!
1	exp OBSTETRIC LABOR, PREMATURE/
2	exp INFANT, PREMATURE/
3	exp INFANT, LOW BIRTH WEIGHT/
4	(pre term or preterm or pre matur* or prematur* or premmie? or premie or premies or low birth weight? or low birthweight? or LBW?).ti,ab.
5	or/1-4
6	exp ADRENAL CORTEX HORMONES/
7	(Corticosteroid? or Adrenal Cortex Hormone? or 17-Ketosteroid? or Androstenedione or Androsterone or Dehydroepiandrosterone or Estrone or Etiocholanolone or Glucocorticoid? or Beclomethasone or Betamethasone or Budesonide or Clobetasol or Desoximetasone or Dexamethasone or Diflucortolone or Flumethasone or Fluocinolone Acetonide or Fluocortolone or Fluorometholone or Fluprednisolone or Flurandrenolone or (Fluticasone adj3 Salmeterol) or Melengestrol Acetate or Methylprednisolone or Paramethasone or Prednisolone or Triamcinolone or Hydroxycorticosteroid? or 11-Hydroxycorticosteroid? or Aldosterone or Corticosterone or Hydrocortisone or 18-Hydroxycorticosterone or Tetrahydrocortisol or 17-Hydroxycorticosterone or Cortodoxone or Tetrahydrocortisol or Tetrahydrocortisone or Desoxycorticosterone or 18-Hydroxydesoxycorticosterone or Pregnenolone or 17-alpha-Hydroxypregnenolone).mp.
8	or/6-7
9	exp RESPIRATORY DISTRESS SYNDROME, NEWBORN/
10	((respirat* or breath*) adj3 (distress* or difficult* or problem? or fail* or complication? or morbidit* or support* or care)).ti,ab.
11	RDS.ti,ab.
12	FETAL ORGAN MATURITY/
13	LUNG/em [Embryology]
14	((lung? or pulmonar?) adj3 (matur* or develop*)).ti,ab.
15	or/9-14
16	5 and 8 and 15
17	limit 16 to english language
18	limit 17 to yr="2015 -Current"
19	LETTER/
20	EDITORIAL/
21	NEWS/
22	exp HISTORICAL ARTICLE/
23	ANECDOTES AS TOPIC/
24	COMMENT/
25	CASE REPORT/
26	(letter or comment*).ti.
27	or/19-26
28	RANDOMIZED CONTROLLED TRIAL/ or random*.ti,ab.
29	27 not 28
30	ANIMALS/ not HUMANS/
31	exp ANIMALS, LABORATORY/
32	exp ANIMAL EXPERIMENTATION/
33	exp MODELS, ANIMAL/
34	exp RODENTIA/
35	(rat or rats or mouse or mice).ti.
36	or/29-35
37	18 not 36
01	TO HOLOU

#	Searches
38	ECONOMICS/
39	VALUE OF LIFE/
40	exp "COSTS AND COST ANALYSIS"/
41	exp ECONOMICS, HOSPITAL/
42	exp ECONOMICS, MEDICAL/
43	exp RESOURCE ALLOCATION/
44	ECONOMICS, NURSING/
45	ECONOMICS, PHARMACEUTICAL/
46	exp "FEES AND CHARGES"/
47	exp BUDGETS/
48	budget*.ti,ab.
49	cost*.ti,ab.
50	(economic* or pharmaco?economic*).ti,ab.
51	(price* or pricing*).ti,ab.
52	(financ* or fee or fees or expenditure* or saving*).ti,ab.
53	(value adj2 (money or monetary)).ti,ab.
54	resourc* allocat*.ti,ab.
55	(fund or funds or funding* or funded).ti,ab.
56	(ration or rations or rationing* or rationed).ti,ab.
57	ec.fs.
58	or/38-57
59	37 and 58

# Databases: Embase; and Embase Classic

#	Searches
1	PREMATURE LABOR/
2	PREMATURITY/
3	exp LOW BIRTH WEIGHT/
4	(pre term or preterm or pre matur* or prematur* or premmie? or premie or premies or low birth weight? or low birthweight? or LBW? or VLBW?).ti,ab.
5	or/1-4
6	exp CORTICOSTEROID/
7	(Corticosteroid? or Adrenal Cortex Hormone? or 17-Ketosteroid? or Androstenedione or Androsterone or Dehydroepiandrosterone or Estrone or Etiocholanolone or Glucocorticoid? or Beclomethasone or Betamethasone or Budesonide or Clobetasol or Desoximetasone or Dexamethasone or Diflucortolone or Flumethasone or Fluocinolone Acetonide or Fluocortolone or Fluorometholone or Flurednisolone or Flurandrenolone or (Fluticasone adj3 Salmeterol) or Melengestrol Acetate or Methylprednisolone or Paramethasone or Prednisolone or Prednisone or Triamcinolone or Hydroxycorticosteroid? or 11-Hydroxycorticosteroid? or Aldosterone or Corticosterone or Hydrocortisone or 18-Hydroxycorticosterone or Tetrahydrocortisone or Desoxycorticosterone or 18-Hydroxydesoxycorticosterone or Pregnenolone or 17-alpha-Hydroxypregnenolone).mp.
8	or/6-7
9	NEONATAL RESPIRATORY DISTRESS SYNDROME/
10	((respirat* or breath*) adj3 (distress* or difficult* or problem? or fail* or complication? or morbidit* or support* or care)).ti,ab.
11	RDS.ti,ab.
12	FETUS LUNG MATURITY/
13	((lung? or pulmonar?) adj3 (matur* or develop*)).ti,ab.
14	or/9-13
15	5 and 8 and 14
16	limit 15 to english language
17	limit 16 to yr="2015 -Current"
18	letter.pt. or LETTER/
19	note.pt.
20	editorial.pt.
21	CASE REPORT/ or CASE STUDY/
22	(letter or comment*).ti.
23	or/18-22
24	RANDOMIZED CONTROLLED TRIAL/ or random*.ti,ab.
25	23 not 24
26	ANIMAL/ not HUMAN/
27	NONHUMAN/
28	exp ANIMAL EXPERIMENT/
29	exp EXPERIMENTAL ANIMAL/

#	Searches
30	ANIMAL MODEL/
31	exp RODENT/
32	(rat or rats or mouse or mice).ti.
33	or/25-32
34	17 not 33
35	HEALTH ECONOMICS/
36	exp ECONOMIC EVALUATION/
37	exp HEALTH CARE COST/
38	exp FEE/
39	BUDGET/
40	FUNDING/
41	RESOURCE ALLOCATION/
42	budget*.ti,ab.
43	cost*.ti,ab.
44	(economic* or pharmaco?economic*).ti,ab.
45	(price* or pricing*).ti,ab.
46	(financ* or fee or fees or expenditure* or saving*).ti,ab.
47	(value adj2 (money or monetary)).ti,ab.
48	resourc* allocat*.ti,ab.
49	(fund or funds or funding* or funded).ti,ab.
50	(ration or rations or rationing* or rationed).ti,ab.
51	or/35-50
52	34 and 51

# **Database: Cochrane Central Register of Controlled Trials**

	i last search. 11/10/2021	
#	Searches	
#1	MeSH descriptor: [Obstetric Labor, Premature] explode all trees	
#2	MeSH descriptor: [Infant, Premature] explode all trees	
#3	MeSH descriptor: [Infant, Low Birth Weight] explode all trees	
#4	("pre term" or preterm or "pre matur*" or prematur* or premmie* or premie or premies or "low birth weight*" or "low birthweight*" or LBW* or VLBW*):ti,ab	
#5	#1 or #2 or #3 or #4	
#6	MeSH descriptor: [Adrenal Cortex Hormones] explode all trees	
#7	(Corticosteroid* or "Adrenal Cortex Hormone*" or "17-Ketosteroid*" or Androstenedione or Androsterone or Dehydroepiandrosterone or Estrone or Etiocholanolone or Glucocorticoid* or Beclomethasone or Betamethasone or Budesonide or Clobetasol or Desoximetasone or Dexamethasone or Diflucortolone or Flumethasone or "Fluocinolone Acetonide" or Fluocortolone or Fluorometholone or Fluprednisolone or Flurandrenolone or "Fluticasone Salmeterol" or "Melengestrol Acetate" or Methylprednisolone or Paramethasone or Prednisolone or Prednisone or Triamcinolone or Hydroxycorticosteroid* or "11-Hydroxycorticosteroid*" or Aldosterone or Corticosterone or Hydroxycorticosteroid*" or Tetrahydrocortisol or "17-Hydroxycorticosterone" or Tetrahydrocorticosterone or Desoxycorticosterone or "18-Hydroxydesoxycorticosterone" or Pregnenolone or "17-alpha-Hydroxypregnenolone"):ti,ab	
#8	#6 or #7	
#9	MeSH descriptor: [Respiratory Distress Syndrome, Newborn] explode all trees	
#10	((respirat* or breath*) near/3 (distress* or difficult* or problem* or fail* or complication* or morbidit* or support* or care)):ti,ab	
#11	RDS:ti,ab	
#12	MeSH descriptor: [Fetal Organ Maturity] this term only	
#13	MeSH descriptor: [Lung] this term only and with qualifier(s): [embryology - EM]	
#14	((lung* or pulmonar*) near/3 (matur* or develop*)):ti,ab	
#15	#9 or #10 or #11 or #12 or #13 or #14	
#16	#5 and #8 and #15	
#17	#5 and #8 and #15 with Publication Year from 2015 to 2021, in Trials	
#18	MeSH descriptor: [Economics] this term only	
#19	MeSH descriptor: [Value of Life] this term only	
#20	MeSH descriptor: [Costs and Cost Analysis] explode all trees	
#21	MeSH descriptor: [Economics, Hospital] explode all trees	
#22	MeSH descriptor: [Economics, Medical] explode all trees	
#23	MeSH descriptor: [Resource Allocation] explode all trees	
#24	MeSH descriptor: [Economics, Nursing] this term only	
#25	MeSH descriptor: [Economics, Pharmaceutical] this term only	
#26	MeSH descriptor: [Fees and Charges] explode all trees	
#27	MeSH descriptor: [Budgets] explode all trees	
#28	budget*:ti,ab	

#	Searches
#29	cost*:ti,ab
#30	(economic* or pharmaco?economic*):ti,ab
#31	(price* or pricing*):ti,ab
#32	(financ* or fee or fees or expenditure* or saving*):ti,ab
#33	(value near/2 (money or monetary)):ti,ab
#34	resourc* allocat*:ti,ab
#35	(fund or funds or funding* or funded):ti,ab
#36	(ration or rations or rationing* or rationed):ti,ab
#37	#18 or #19 or #20 or #21 or #22 or #23 or #24 or #25 or #26 or #27 or #28 or #29 or #30 or #31 or #32 or #33 or #34 or #35 or #36
#38	#17 and #37

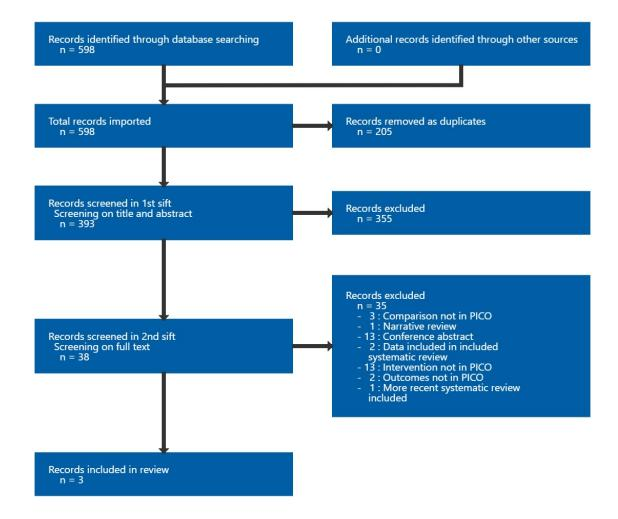
# **Databases: International Health Technology Assessment**

#	Searches		
	All: "Respiratory Distress Syndrome, Newborn"[mh]		
	OR All: "respiratory distress" or "respiratory complication" or "respiratory morbidity"		
	OR All: "Fetal Organ Maturity"[mh]		
	OR All: "lung maturity" or "lung development" or "pulmonary maturity" or "pulmonary development"		

# Appendix C Effectiveness evidence study selection

Study selection for: What is the effectiveness of repeat courses of maternal corticosteroids for fetal lung maturation in improving preterm neonatal outcomes?

Figure 1: Study selection flow chart



# Appendix D Evidence tables

# Evidence tables for review question: What is the effectiveness of repeat courses of maternal corticosteroids for fetal lung maturation in improving preterm neonatal outcomes?

**Table 4: Evidence tables** 

Atarod, 2014

Bibliographic Reference

Atarod Z; Taghipour M; Roohanizadeh H; Fadavi S; Taghavipour M; Effects of single course and multicourse betamethasone prior to birth in the prognosis of the preterm neonates: A randomized, double-blind placebo-control clinical trial study.; Journal of research in medical sciences: the official journal of Isfahan University of Medical Sciences; 2014; vol. 19 (no. 8)

# Study details

Country/ies where study was carried out	Iran
Study type	Randomised controlled trial (RCT)
Study dates	not reported
Inclusion criteria	<ul> <li>Women with risk of preterm labour and birth (gestational age 28-35 weeks, painful or painless uterine contractions, lower abdominal pain and cervical dilatation &lt;3cm) or preterm birth history</li> <li>Women with placenta previa, or chronic detachment and cerclage history</li> <li>Women who had received a single course of betamethasone IM (2x 12mg, every 24 hours) 10 days previously</li> </ul>
Exclusion criteria	<ul> <li>Premature rupture of membranes before entering the trial</li> <li>Major fetal anomalies</li> <li>Intrauterine growth restriction</li> <li>Insulin-dependent diabetes</li> <li>Chorioamnionitis</li> <li>Taking systemic corticosteroids during pregnancy</li> </ul>

Patient characteristics	<ul> <li>Gestational age at intervention: (at randomisation), mean ± SD: not reported (range: 28- 35 weeks)</li> <li>Gestational age at birth: mean ± SD: experimental = not reported (range: 28- 35 weeks)</li> <li>Term deliveries (≥ 37 weeks): only women with preterm deliveries included in analysis</li> <li>Interval between corticosteroid administration and delivery, mean ± SD: not reported</li> <li>Completed repeat course(s): one course, n = 316; two courses, n=138; three courses, n= 149</li> </ul>
Intervention(s)/contro	I Repeat courses group
	<ul> <li>n= 674 (n= 271 women who had preterm birth were analysed in this study)</li> <li>2x 12mg betamethasone IM, every 24 hours, repeated every 10 days for up to 2 additional courses</li> <li>Single course group</li> <li>n= 674 (n= 316 women who had preterm birth were analysed in this study)</li> </ul>
	<ul> <li>11-674 (11-316 women who had pretern birth were analysed in this study)</li> <li>2 x placebo IM, every 24 hours, repeated every 10 days for up to 2 additional courses</li> </ul>
Sources of funding	Not reported
Sample size	N= 1348
Other information	The study analysed only the women who had preterm births  n=138 women received 2 courses and n=149 women received 3 courses of betamethasone in the intervention group

# Study arms

Single course (N = 674)

Multiple course (N = 674)

# **Outcomes**

# **Perinatal mortality**

Outcome	Single course, , N = 316	Multiple course, , N = 271
Perinatal mortality (overall)	n = 89 ; % = 28.1	n = 62; % = 22.9
No of events		
Birthweight (grams)	2015.9 (421.7)	1938 (428.8)
Mean (SD)		

Perinatal mortality (overall) - Polarity - Lower values are better

# Critical appraisal

Section	Question	Answer
Domain 1: Bias arising from the randomisation process	Risk of bias judgement for the randomisation process	Low
Domain 2a: Risk of bias due to deviations from the intended interventions (effect of assignment to intervention)	Risk of bias for deviations from the intended interventions (effect of assignment to intervention)	Low
Domain 2b: Risk of bias due to deviations from the intended interventions (effect of adhering to intervention)	Risk of bias judgement for deviations from the intended interventions (effect of adhering to intervention)	Low
Domain 3. Bias due to missing outcome data	Risk-of-bias judgement for missing outcome data	High Only participants who delivered preterm were included in the analysis.
Domain 4. Bias in measurement of the outcome	Risk-of-bias judgement for measurement of the outcome	Low

Section	Question	Answer
Domain 5. Bias in selection of the reported result	Risk-of-bias judgement for selection of the reported result	Low
Overall bias and Directness	Risk of bias judgement	High
Overall bias and Directness	Overall Directness	Direct
Overall bias and Directness	Risk of bias variation across outcomes	The participants may have been aware of the group they were in if they experienced side effects they knew to be specific to the intervention. The HCPs may have been aware of the groups that the participants were assigned to if they recognised that side effects caused by the intervention were present in the participant The participants were contacted on a weekly basis up until delivery where they could have reported side effects that may have led them to be aware of the group that they were in. The HCPs did contact the participants on a weekly basis up until where they could have reported side effects that may have led them to be aware of the group that they were in

# Crowther, 2019

# Bibliographic Reference

Crowther, Caroline A.; Middleton, Philippa F.; Voysey, Merryn; Askie, Lisa; Zhang, Sasha; Martlow, Tanya K.; Aghajafari, Fariba; Asztalos, Elizabeth V.; Brocklehurst, Peter; Dutta, Sourabh; Garite, Thomas J.; Guinn, Debra A.; Hallman, Mikko; Hardy, Pollyanna; Lee, Men-Jean; Maurel, Kimberley; Mazumder, Premasish; McEvoy, Cindy; Murphy, Kellie E.; Peltoniemi, Outi M.; Thom, Elizabeth A.; Wapner, Ronald J.; Doyle, Lex W.; Group, Precise; Effects of repeat prenatal corticosteroids given to women at risk of preterm birth: An individual participant data meta-analysis; PLoS medicine; 2019; vol. 16 (no. 4); e1002771

# Study details

Country/ies where study was carried out	United States, Canada, Australia, New Zealand, Finland, India, United Kingdom
Study dates	Date of last full search: 20 January 2015 (and updated in 22 January 2019)
Inclusion criteria	Randomised controlled trials (published, unpublished or ongoing) comparing repeat course(s) of prenatal corticosteroids with a single course of corticosteroid in women at risk of preterm birth. Trials were eligible if women had received an initial single course 7 or more days previously.  Aghajafari 2002  • women at 24-30 weeks gestation at continued increased risk of preterm birth who remained undelivered 7 or more days following a single course of antenatal corticosteroids (12 mg/dose betamethasone IM, two doses at 12- or 24-h apart or 5-6mg betamethasone IM, four doses at 12-h apart)  Crowther 2006  • women with singleton or multiple pregnancy < 32 weeks gestation who had received an initial treatment of corticosteroid 7 or more days previously and were judged to be at continued risk of preterm birth  Garite 2009  • women with singleton or twin pregnancy, > 25 weeks and < 33 weeks who had received a course of betamethasone ≥ 14 days previously and who were judged to have recurrent or continued risk of preterm birth  Guinn 2001  • women between 24 and 33 weeks' gestation at high risk of preterm birth who remained undelivered 1 week following an initial course of antenatal corticosteroids
	Mazumder 2008

 women between 26 and 33 weeks' gestation at risk of preterm birth who had received a course of betamethasone 7 or more days previously

#### McEvoy 2002

• women between 25 and 33 weeks' gestation who were at increased risk of preterm birth and remained undelivered 1 week after a single course of antenatal corticosteroids

#### **McEvoy 2010**

 women between 26 and 34 weeks' gestation who had received one course of antenatal corticosteroids at least 14 days previously and were at continued risk of preterm birth

#### Murphy 2008

 women with single, twin or triplet pregnancy between 25 and 32 weeks' gestation who had received an initial course of antenatal corticosteroids (either betamethasone or dexamethasone) 14 -21 days previously and who remained undelivered and at continued high risk of preterm birth

#### Peltoniemi 2007

• women at < 34 weeks' gestation who had received a single course of betamethasone > 7 days previously and were to have elective delivery within 48h or were at very high risk of spontaneous preterm birth within 48h (cervical opening ≥ 3cm and regular contractions at 5 to 10 min intervals)

#### **TEAMS**

 women who have already received one course of antenatal steroids to improve foetal maturity and gestational age is less than 32 weeks

## Wapner 2006

women with intact membranes between 23+0 weeks and 31+6 weeks who had received a single full course of betamethasone or dexamethasone between 7 and 10 days previously and were at high risk of preterm birth, or had the placenta praevia or chronic abruptionStudies included in this evidence report but not included in Crowther 2019:

- Atarod 2014: not identified in database search
- Ernawati 2016: not eligible as participants received repeat courses 48 hours after an initial course

#### **Exclusion criteria**

- Quasi-randomised and crossover trials
- Trials where the fetus received corticosteroids directly

#### Aghajafari 2002

• chronic doses of corticosteroids secondary to medical conditions, contraindication to corticosteroids, clinical evidence of chorioaminonitis, known lethal congenital anomaly

#### Crowther 2006

• contraindication to corticosteroids, in second stage of labour, chorioamnionitis needing urgent delivery, further corticosteroid therapy was judged to be essential

#### Garite 2009

 major fetal anomaly, cervical dilatation 5cm or more, triplet or higher order multiples, ruptured membranes, clinical chorioamnionitis, documented lung maturity, receiving corticosteroids for other indications, HIV or active tuberculosis

#### **Guinn 2001**

 requiring immediate delivery, fetal anomalies incompatible with life, documented fetal lung maturity, maternal active tuberculosis, HIV

#### Mazumder 2008

• unreliable gestational age, frank chorioamnionitis, major fetal malformation

### McEvoy 2002

• insulin-dependent diabetes, drug addiction, known lethal congenital anomaly

### McEvoy 2010

 insulin-dependent diabetes, major fetal or chromosomal abnormality, multiple pregnancy greater than twins, clinical chorioamnionitis, first course of corticosteroids given < 24 weeks' gestation, chronic steroid use during pregnancy for clinical care

## Murphy 2008

 contraindication to corticosteroid use, need for chronic doses of corticosteroids, evidence of chorioamnionitis, known lethal congenital abnormality, initial course of corticosteroids before 23 weeks' gestation, previously participated in the MACS study, women with a multiple pregnancy with fetal death after 13 weeks' gestation

#### Peltoniemi 2007

• long-term maternal corticosteroid use, clinical chorioamnionitis, lethal disease of the fetus

#### **TEAMS**

Not reported

## Wapner 2006

pPROM, confirmed fetal lung maturity, chorioamnionitis, major fetal anomaly, non -reassuring fetal status, systemic corticosteroid use during current pregnancy, insulin -dependent diabetes

## Patient characteristics

### Aghajafari 2002

- Gestational age at intervention: not reported
- Gestational age at birth, mean  $\pm$  SD: experimental = 31  $\pm$  4 weeks; control = 35  $\pm$  5 weeks

- Interval between corticosteroid administration and delivery, median (IQR): experimental = 23 (5,96) days; control = 57 (1,89) days
- Completed repeat course(s): one course = 4/12 (33%); two course = 3/12 (25%); more than two courses = 5/12 (42%)

#### Crowther 2006

- Gestational age at intervention, median (IQR(: experimental = 26.7 weeks (24.7 to 28.7); control = 26.7 weeks (24.7 to 28.7)
- Gestational age at birth, mean ± SD: experimental = 32.5 weeks ± 3.9; control = 32.4 weeks ± 3.9
- Term deliveries (≥ 37 weeks): experimental = 109/567 (19%); control = 94/577 (16%)
- Interval between corticosteroid administration and delivery: not reported
- Completed repeat course(s): one course = 408/982 (42%), two courses = 227/982 (23%), three courses = 117/982 (12%), four or more courses = 215/982 (22%)

#### Garite 2009

- Gestational age at intervention, mean± SD: experimental = 29.5 ± 2.2; control = 29.4 ± 1.9
- Gestational age at birth, mean± SD: experimental = 33.1 ± 3.1; control = 33.04 ± 3.1
- Term deliveries: not reported
- Interval between corticosteroid administration and delivery, mean ± SD: experimental = 24.5 days, SD not reported; control = 25.1 days, SD not reported
- Completed repeat course(s): all women in intervention arm received one repeat course of corticosteroids

#### **Guinn 2001**

- Gestational age at intervention (at randomisation), mean ± SD: experimental = 29.2 weeks ± 2.7; control = 28.8 weeks ± 2.7
- Gestational age at birth: mean ± SD: experimental=33.1 weeks ± 4.0; control=33.5 weeks ± 4.0
- Term deliveries: not reported
- Interval between corticosteroid administration and delivery: mean ± SD: experimental = 5.0 weeks ± 3.7; control = 5.8 weeks ± 3.8
- Completed repeat course(s): two courses = 88/256, three courses = 55/256, four courses = 34/256, five courses = 20/256, six or more courses = 48/256

#### Mazumder 2008

- Gestational age at intervention (at baseline): mean ± SD: experimental = 30.2 weeks ± 4.0; control =30.0 weeks ± 1.7
- · Gestational age at birth: not reported
- Term deliveries: not reported
- Interval between corticosteroid administration and delivery: \*not reported
- Completed repeat course(s): one course = 3/38, two courses = 15/38, three courses = 7/38, four courses = 8/38, five courses = 3/38, six courses = 2/38

### McEvoy 2002

- Gestational age at intervention (at randomisation) mean ± SD: experimental = 29.8 weeks ± 2.9; control = 30.2 weeks ± 2.1
- Gestational age at birth: mean ± SD: experimental = 32.2 weeks ± 3.3; control = 32.8 weeks ± 2.7
- Term deliveries (>36 weeks) experimental = 1/18; control = 1/19
- Interval between corticosteroid administration and delivery, mean (range): experimental = not reported; control = 24 days (7.5 to 55 days)
- Completed repeat course(s): two courses = 8/18, three courses = 5/18, four courses = 4/18, 5 courses = 1/18

#### McEvoy 2010

- Gestational age at intervention: both groups received first course of corticosteroids at about 27 weeks and study dose at 30 weeks
- Gestational age at birth: 83/113 (73.5%) were delivered at ≤34 weeks
- Term deliveries: not reported
- Interval between corticosteroid administration and delivery: not reported
- Completed repeat course(s): all women in intervention arm received the one repeat course of corticosteroids

### Murphy 2008

- Gestational age at intervention: (at randomisation) mean ± SD: experimental = 29.3 weeks ±2.0; control = 29.4 weeks ± 2.0
- Gestational age at birth, mean ± SD: experimental = 34.5 weeks ±3.6; control = 34.9 weeks ± 3.6
- Term deliveries (≥ 37weeks): experimental = 278/935 (30%); control = 318/918 (35%)

- Interval between corticosteroid administration and delivery (time of delivery after repeated drug exposures): <48h = 183/1853 (10%); 48h to < 7 days = 284/1853 (15%); ≥ 7 days = 1374/1853 (75%)
- Completed repeat course(s): "number of courses of study drug": zero courses = 10/1853 (0.5%), one course = 750/1853 (40.5%), two courses = 578/1853 (31%), three courses = 319/1853 (17%), four courses = 194/1853 (10.5%)

#### Peltoniemi 2007

- Gestational age at intervention, mean ± SD: experimental 30.3 weeks ± 2.6, control = 30.7 weeks ± 2.5
- Gestational age at birth: 24-27 weeks = 51/326 (16%), 28-30 weeks = 89/326 (27%), 31-34 weeks = 159/326 (49%), ≥34 weeks = 27/326 (8%)
- Term deliveries: not reported (see above line for reported gestational age categories)
- Interval between corticosteroid administration and delivery, median (IQR): experimental = 9 hours (3 to 23), control = 7 hours (3 to 23)
- Completed repeat course(s): all women in intervention arm received one repeat course of corticosteroids

#### **TEAMS**

- Gestational age at intervention: (at randomisation), mean ± SD: 28.6 weeks ± 6
- Gestational age at birth: mean ± SD: experimental = 28.8 weeks ± 1.9
- Term deliveries (≥ 37 weeks): not reported
- Interval between corticosteroid administration and delivery, mean ± SD: not reported
- Completed repeat course(s): not reported

## Wapner 2006

- Gestational age at intervention: (at randomisation), mean ± SD: experimental = 28.0 weeks ± 2.4; control = 28.1 weeks ± 2.3
- Gestational age at birth: \*Mean ± SD: experimental = 34.8 weeks ± 3.8; control = 34.8 weeks ± 3.9
- Term deliveries (≥ 37 weeks): experimental = 93/157; control = 85/157
- Interval between corticosteroid administration and delivery, mean ± SD: experimental = 47.4 days ± 28.9; control = 47.0 days ± 27.1
- Completed repeat course(s): 63.4% of women received 4 or more study courses of corticosteroids

Intervention(s)/control Intervention: corticosteroids (intravenously, intramuscularly, or orally) in women who have already received a single course of prenatal corticosteroid ≥ 7 days previously

Control: placebo or no placebo

#### Aghajafari 2002

- Intervention: weekly course of 12 mg betamethasone IM, two doses 24h apart, until 33 weeks or delivery if the woman remained at increased risk of preterm birth
- Control: weekly course of placebo, normal saline IM, two doses 24h apart, until 33 weeks or delivery if the woman remained at increased risk of preterm birth

#### Crowther 2006

- Intervention: weekly course of 11.4 mg Celestone Chronodose (7.8 mg betamethasone sodium phosphate and 6 mg betamethasone acetate) if woman remained undelivered at risk of preterm birth and < 32 weeks gestation
- Control: weekly saline IM

#### Garite 2009

- Intervention: single course of 12 mg betamethasone IM, two doses 24h apart (women had received a course of betamethsone ≥ 14 days previously). In some centres betamethasone became unavailable and was replaced with dexamethasone 6 mg IM, 4 doses, every 12h
- Control: weekly saline IM

#### **Guinn 2001**

- Intervention: weekly course of 12 mg betamethasone IM, two doses 24 h apart, until 34 weeks or birth, whichever came first
- Control: similarly administered placebo

#### Mazumder 2008

- Intervention: weekly course of 12 mg betamethasone IM, two doses 24 h apart, until delivery or end of 33rd week of gestation
- Control: no intervention

## McEvoy 2002

- Intervention: weekly course of 12 mg betamethasone IM, two doses, timing not reported, until delivery or 34 weeks' gestation
- Control: weekly doses of IM placebo until delivery or 34 weeks's gestatiom

#### McEvoy 2010

- Intervention: one course of 12 mg betamethasone IM, 2 doses 24h apart
- Control: one course of 25 mg cortisone acetate (inactive steroid 2 doses 24h apart)

### Murphy 2008

- Intervention: 12 mg betamethasone IM (Celestone, 6 mg betamethasone sodium phopshate and 6mg betamethasone acetate), two doses 24h apart, repeated fortnightly until 33 weeks' gestation or birth, whichever happened first. For women with PROM the recommendation was to stop the study medication at 32 weeks' gestation
- Control: similarly appearing IM injection of dilute concentration of aluminium monostearate

#### Peltoniemi 2007

- Intervention: single dose of 12mg betamethasone IM given before 34 weeks of pregnancy, ≥7 days after a full treatment course of betamethasone
- Control: isotonic saline IM

#### **TEAMS**

- Intervention: 12 mg betamethasone, 2 doses 12 or 24 hours apart, usually repeated every 7 days but could be 10–14 days depending on unit's protocol
- Control: placebo

### Wapner 2006

- Intervention: 12 mg betamethasone IM, 2 doses 24h apart, repeated weekly until 33+6 weeks or birth, whichever came first. After 67 women had been recruited the number of courses (including the qualifying course) was limited to 4 because of difficulty in recruitment and interim analysis showed a tendency towards decreased birthweight in the experimental group
- Control: "matching" placebo

#### Sources of funding

Australian National Health and Medical Research Council

#### Individual studies:

- Discipline of Obstetrics and Gynaecology, The University of Adelaide, Australia
- Liggins Institute, University of Auckland, New Zealand
- Australian Department of Health and Ageing, Australia
- National Institute for Health Research, UK
- Action Medical Research, UK

## Sample size

K= 11 studies

N = 4857 women

N = 5915 babies

## Aghajafari 2002

- N = 12 women
- N= 16 babies

#### Crowther 2006

- N = 982 women
- N = 1147 babies

#### Garite 2009

- N = 437 women
- N = 577 babies

#### **Guinn 2001**

- N = 502 women
- N= 496 babies

## Mazumder 2008

- N = 76 women
- N = 76 babies

## McEvoy 2002

- N = 37 women
- N= 37 babies

## McEvoy 2010

• N = 85 women

	N = 113 babies
	Murphy 2008
	<ul> <li>N = 1858 women</li> <li>N = 2318 babies</li> </ul>
	Peltoniemi 2007
	<ul> <li>N = 249 women</li> <li>N = 326 babies</li> </ul>
	TEAMS
	<ul> <li>N= 156 women</li> <li>N= 182 babies</li> </ul>
	Wapner 2006
	<ul> <li>N = 495 women</li> <li>N = 594 babies</li> </ul>
Other information	

Study arms

Outcomes

Aghajafari 2002

Outcome	Multiple courses, , N = 9	Single course, , N = 7
Perinatal mortality	n = 0; % = 0	n = 0; % = 0
No of events		
Intraventricular hemorrhage Grade 3 or 4	n = 0; % = 0	n = 1; % = 14
No of events		
Bronchopulmonary dysplasia Need for oxygen at 36 weeks)	n = 1; % = 11	n = 2; % = 29
No of events		

Perinatal mortality - Polarity - Lower values are better Intraventricular hemorrhage - Polarity - Lower values are better Bronchopulmonary dysplasia - Polarity - Lower values are better n= number of babies

## Crowther 2006

Outcome	Multiple courses, , N = 567	Single course, , N = 577
Perinatal mortality Death before hospital discharge	n = 27; % = 4.8	n = 29 ; % = 5
No of events		
Neonatal admission	n = 407 ; % = 72	n = 399 ; % = 69
No of events		
Intraventricular haemorrhage (all grades)	n = 34; % = 6	n = 39; % = 7
No of events		

Outcome	Multiple courses, , N = 567	Single course, , N = 577
Grade 3-4	n = 5; % = 1	n = 8; % = 1
No of events		
Chronic lung disease Need for oxygen at 36 weeks post conception	n = 76; % = 13	n = 82 ; % = 14
No of events		
Birthweight (grams)	1867 (824)	1877 (816)
Mean (SD)		
Growth at 2 years - weight (kg) Repeat course n= 524; single course n=536	12.6 (1.9)	12.6 (1.9)
Mean (SD)		
Growth at 2 years (head circumference) (cm)	48.9 (1.7)	48.9 (1.8)
Mean (SD)		
<b>Neurodevelopmental delay at 2 years - severe</b> (MDI score > 3 SD below the mean) repeat course n=495; single course n=504	n = 23; % = 4.6	n = 29 ; % = 5.8
No of events		
<b>Neurodevelopmental delay at 2 years - moderate</b> (MDI score, > 2 SD to 3 SD below the mean) repeat course n=495; single course n=504	n = 30; % = 6.1	n = 41; % = 8.1
No of events		

Outcome	Multiple courses, , N = 567	Single course, , N = 577
<b>Birthweight</b> (z-scores) repeat course n=569; single course n=578	-0.13 (0.04)	-0.04 (0.04)
Mean (SE)		

Perinatal mortality - Polarity - Lower values are better
Neonatal admission - Polarity - Lower values are better
Intraventricular haemorrhage (all grades) - Polarity - Lower values are better
Chronic lung disease - Polarity - Lower values are better
Growth at 2 years (head circumference) - Polarity - Lower values are better
n= no. of babies; 2-year follow-up outcomes from Crowther 2007

#### Garite 2009

Outcome	Multiple courses, , N = 276	Single course, , N = 282
Intraventricular haemorrhage (all babies) repeat courses n=272; single course n=274	n = 19; % = 7	n = 25 ; % = 9.1
No of events		
<b>Grade 3-4 (all babies)</b> repeat courses n=272; single course n=274	n = 6; % = 2.2	n = 4; % = 1.5
No of events		
Bronchopulmonary dysplasia (all babies) repeat courses n=273; single course n=278	n = 27; % = 9.9	n = 20; % = 7.2
No of events		
Birthweight (grams)	1905 (738)	1920 (667)
Mean (SD)		

Outcome	Multiple courses, , N = 276	Single course, , N = 282
Birthweight (z-scores)	-0.09 (0.07)	-0.09 (0.06)
Mean (SE)		

Intraventricular haemorrhage (all babies) - Polarity - Lower values are better Bronchopulmonary dysplasia (all babies) - Polarity - Lower values are better n= number of babies

#### Guinn 2001

Outcome	Multiple courses, , N = 256	Single course, , N = 246
Perinatal mortality	n = 5; % = 2	n = 9; % = 3.8
No of events		
Bronchopulmonary dysplasia	n = 28; % = 11.3	n = 26 ; % = 11
No of events		
Intraventricular haemorrhage	n = 30; % = 25.2	n = 25; % = 24.5
No of events		
Grade 3-4	n = 9; % = 7.6	n = 2; % = 2
No of events		
<b>Birthweight</b> (z-scores) repeat course n=291; single course n= 277	-0.05 (0.06)	0.12 (0.07)
Mean (SE)		
Birthweight (grams)	2009.1 (858.7)	2138.8 (875.8)
Mean (SD)		

Perinatal mortality - Polarity - Lower values are better

Bronchopulmonary dysplasia - Polarity - Lower values are better Intraventricular haemorrhage - Polarity - Lower values are better n= no. of babies

#### Mazumder 2008

Outcome	Multiple courses, , N = 37	Single course, , N = 38
Perinatal mortality Death within 28 days	n = 4; % = 11	n = 7; % = 18
No of events		
Bronchopulmonary dysplasia	n = 0; % = 0	n = 0; % = 0
No of events		
Birthweight (grams)	1553.4 (441.4)	1645.6 (627)
Mean (SD)		
<b>Birthweight</b> (z-scores) repeat courses n=37; single course n=36	-1.24 (0.16)	-0.93 (0.18)
Mean (SE)		

Perinatal mortality - Polarity - Lower values are better Bronchopulmonary dysplasia - Polarity - Lower values are better

## McEvoy 2010

Outcome	Multiple courses, , N = 56	Single course, , N = 56
Perinatal mortality	n = 1; % = 2	n = 0; % = 0
No of events		
Birthweight (grams)	1806 (778)	1830 (657)

Outcome	Multiple courses, , N = 56	Single course, , N = 56
Mean (SD)		
Birthweight (z-scores)	0.14 (0.13)	0.12 (0.15)
Mean (SE)		

Perinatal mortality - Polarity - Lower values are better n= number of babies

## McEvoy 2002

Outcome	Multiple courses, , N = 18	Single course, , N = 19
Birthweight (grams)	1767 (659)	1975 (740)
Mean (SD)		
Birthweight (z-scores)	-0.31 (0.27)	-0.04 (0.28)
Mean (SE)		

n= no. of babies

## Murphy 2008

Outcome	Multiple courses, , N = 1164	Single course, , N = 1140
Perinatal mortality Stillbirth or neonatal death ≤28 days after birth or before discharge, whichever happened later  No of events	n = 43 ; % = 4	n = 40 ; % = 4
Neonatal admission  No of events	n = 465 ; % = 42	n = 464 ; % = 42

Outcome	Multiple courses, , N = 1164	Single course, , N = 1140
Intraventricular haemorrhage Grade 3-4	n = 6; % = 0.52	n = 9; % = 0.79
No of events		
Bronchopulmonary dysplasia	n = 19; % = 2	n = 11 ; % = 1
No of events		
Birthweight (grams)	2216 (28.3)	2330 (28.7)
Mean (SD)		
<b>Birthweight</b> (z-scores) repeat courses n=1158; single course n=1137	-0.12 (0.13)	0.12 (0.15)
Mean (SE)		

Perinatal mortality - Polarity - Lower values are better Neonatal admission - Polarity - Lower values are better Intraventricular haemorrhage - Polarity - Lower values are better Bronchopulmonary dysplasia - Polarity - Lower values are better n= number of babies

## Wapner 2006

Outcome	Multiple courses, , N = 296	Single course, , N = 294
Perinatal mortality	n = 3; % = 1.2	n = 6; % = 2.5
No of events		
Intraventricular haemorrhage Multiple courses n= 230; single course n= 230	n = 15; % = 6.5	n = 18; % = 7.8

Outcome	Multiple courses, , N = 296	Single course N = 204
No of events	Multiple Courses, , N - 230	onigie course, , N - 294
	n = 0; % = 0	n = 2; % = 0.87
Intraventricular haemorrhage: Grade 3-4	11 - 0 , 70 - 0	11 - 2 , 70 - 0.07
No of events		
Bronchopulmonary dysplasia	n = 16; % = 6.4	n = 26 ; % = 10.7
Multiple courses n= 250; single course n= 242		
No of events		
Birthweight (grams)	2194.3 (762.3)	2289.6 (791.8)
Unit of analysis is the number of babies; multiple courses n = 296; single course n= 294		
Mean (SD)		
Neurodevelopmental delay: severe	n = 26 ; % = 12.4	n = 23 ; % = 11.8
Bayley PDI score: < 70	20 , /6 1211	20, 70 1110
No of events		
Neurodevelopmental delay: moderate	n = 26 ; % = 12.5	n = 32; % = 16.7
Bayley PDI score: 70-84		
No of events		
Neurodevelopmental delay: severe	n = 39 ; % = 18.7	n = 31; % = 16
Bayley MDI score: < 70		
No of events		
	n - 50 · 0/ - 04 0	FC · 0/ - 00 O
Neurodevelopmental delay: moderate Bayley MDI score: 70-84	n = 50; % = 24.3	n = 56 ; % = 28.9
No of events		

Outcome	Multiple courses, , N = 296	Single course, , N = 294
Growth at 2 years - weight (Kilograms) multiple course n=206; single course n=195	13.5 (2.7)	13.7 (2.6)
Mean (SD)		
Growth at 2 years- head circumference (cm)	49 (1.9)	49.1 (1.8)
Mean (SD)		
<b>Birthweight</b> (z-scores) repeat courses n= 296; single course n=294	-0.21 (0.06)	-0.04 (0.06)
Mean (SE)		

Perinatal mortality - Polarity - Lower values are better Intraventricular haemorrhage - Polarity - Lower values are better

Bronchopulmonary dysplasia - Polarity - Lower values are better

Neurodevelopmental delay at 2 years - Polarity - Lower values are better

2-year follow-up outcomes from Wapner 2007; n= no. of women (for perinatal mortality, IVH and BPD); n= no. of babies (for birthweight and growth outcomes)

#### Peltoniemi 2007

Outcome	Multiple courses, , N = 159	Single course, , N = 167
Perinatal mortality Death during hospitalisation	n = 8; % = 5	n = 3; % = 2
No of events		
Intraventricular haemorrhage	n = 31; % = 20	n = 27 ; % = 17
No of events		
Grade 3-4	n = 6; % = 4	n = 4; % = 3

Outcome	Multiple courses, , N = 159	Single course, , N = 167
No of events		
Bronchopulmonary dysplasia	n = 15; % = 10	n = 14; % = 9
No of events		
Birthweight (grams)	1460 (500)	1558 (487)
Mean (SD)		
<b>Growth at 2 years - weight</b> (Kilograms) Repeat courses n= 115; single course n = 128	12.1 (1.4)	12.1 (1.6)
Mean (SD)		
<b>Growth at 2 years - head circumference</b> (Kilograms) repeat courses n= 115; single course n = 128	49.1 (2)	49.3 (1.5)
Mean (SD)		
<b>Birthweight</b> (z-scores) repeat course n= 160; single course n=165	-0.16 (0.09)	-0.06 (0.08)
Mean (SE)		

Perinatal mortality - Polarity - Lower values are better Intraventricular haemorrhage - Polarity - Lower values are better Bronchopulmonary dysplasia - Polarity - Lower values are better n= number of babies; 2-year follow-up outcomes from Peltoniemi 2009

## Crowther 2019

Outcome	
Perinatal mortality: GA at 1st dose < 26 weeks	0.96 (0.57 to 1.6)
Relative risk/95% CI	

Outcome	
Perinatal mortality: GA at 1st dose 26 to < 28	0.93 (0.61 to 1.43)
Relative risk/95% CI	
Perinatal mortality: GA at 1st dose 28 to < 30	1.17 (0.69 to 1.98)
Relative risk/95% CI	
Perinatal mortality: GA at 1st dose 30 to < 32	1.05 (0.52 to 2.15)
Relative risk/95% CI	
Perinatal mortality: GA at 1st dose 32 to < 34	0.69 (0.18 to 2.6)
Relative risk/95% CI	
Perinatal mortality: Interval between courses: single course	1.28 (0.9 to 1.84)
Relative risk/95% CI	
Perinatal mortality: Interval between courses ≤7 days	0.66 (0.35 to 1.24)
Relative risk/95% CI	
Perinatal mortality: Interval between courses ≥8 days	0.52 (0.26 to 1.03)
Relative risk/95% CI	
	4.40 (0.74 to 2.00)
Perinatal mortality: Reason the woman was considered to be at risk of PTLB: cervical incompetence	1.48 (0.71 to 3.09)
Relative risk/95% CI	
Perinatal mortality: Reason the woman was considered to be at risk of PTLB: preterm premature rupture of membranes	1.01 (0.68 to 1.51)
Relative risk/95% CI	

Outcome	
Perinatal mortality: Reason the woman was considered to be at risk of PTLB: preterm labour	1.28 (0.86 to 1.9)
Relative risk/95% CI	
Perinatal mortality: Reason the woman was considered to be at risk of PTLB: multi-fetal pregnancy	1.38 (0.79 to 2.41)
Relative risk/95% CI	
Perinatal mortality: Dose per treatment: ≤12 mg	1.85 (0.99 to 3.46)
Relative risk/95% CI	
Perinatal mortality: Dose per treatment: >12-24 mg	0.88 (0.6 to 1.29)
Relative risk/95% CI	
Perinatal mortality: Dose per treatment: >24-48 mg	0.33 (0.15 to 0.72)
Relative risk/95% CI	
Perinatal mortality: Dose per treatment: > 48 mg	2.11 (0.87 to 5.11)
Relative risk/95% CI	
Chronic lung disease: GA at 1st dose <26	1.01 (0.76 to 1.36)
Relative risk/95% CI	
Chronic lung disease: GA at 1st dose 26 to < 28	1.18 (0.88 to 1.59)
Relative risk/95% CI	
IVEIGNIAC 1191/30/0 CI	
Chronic lung disease: GA at 1st dose 28 to <30	0.87 (0.53 to 1.41)
Relative risk/95% CI	

Outcome	
Chronic lung disease: GA at 1st dose 30 to <32	0.69 (0.29 to 1.64)
Relative risk/95% CI	
Chronic lung disease: GA at 1st dose 32 to < 34	0.55 (0.04 to 7.73)
Relative risk/95% CI	
Chronic lung disease: No. of repeat courses = 1	1.01 (0.79 to 1.28)
Relative risk/95% CI	
Chronic lung disease: No. of repeat courses = 2 to 3	1.08 (0.74 to 1.58)
Relative risk/95% CI	
Chronic lung disease: No. of repeat courses = 4 to 5	0.56 (0.27 to 1.18)
Relative risk/95% CI	
Chronic lung disease: No. of repeat courses = 6 or more	1.73 (0.45 to 6.67)
Relative risk/95% CI	
Chronic lung disease: Reason the woman was considered to be at risk of PTLB: cervical incompetence	0.72 (0.38 to 1.36)
·	
Relative risk/95% CI	
Chronic lung disease: Reason the woman was considered to be at risk of PTLB: preterm premature rupture of membranes	1.01 (0.68 to 1.51)
Relative risk/95% CI	
Chronic lung disease: Reason the woman was considered to be at risk of PTLB: preterm labour	1.28 (0.86 to 1.9)

Outcome	
Relative risk/95% CI	
Chronic lung disease: Reason the woman was considered to be at risk of PTLB: multi-fetal pregnancy	1.38 (0.79 to 2.41)
Relative risk/95% CI	
Chronic lung disease: Dose per treatment: ≤12 mg	1.05 (0.74 to 1.48)
Relative risk/95% CI	
Chronic lung disease: Dose per treatment: >12-24 mg	0.92 (0.68 to 1.26)
Relative risk/95% CI	
Chronic lung disease: Dose per treatment: >24-48 mg	1.09 (0.71 to 1.68)
Relative risk/95% CI	
Chronic lung disease: Dose per treatment: >48 mg	0.8 (0.42 to 1.52)
Relative risk/95% CI	
Birthweight (z-score): GA at 1st dose <26	-0.31 (-0.49 to -0.12)
Mean Difference (95% CI)	
Birthweight (z-score): GA at 1st dose 26 to < 28	-0.21 (-0.32 to -0.09)
Mean Difference (95% CI)	
Birthweight (z-score): GA at 1st dose 28 to <30	-0.13 (-0.24 to -0.02)
Mean Difference (95% CI)	
Birthweight (z-score): GA at 1st dose 30 to <32	-0.03 (-0.14 to 0.07)
Mean Difference (95% CI)	

Outcome	
Birthweight (z-score): GA at 1st dose 32 to <34	-0.02 (-0.19 to 0.16)
Mean Difference (95% CI)	
Birthweight (z-score): No. of repeat courses = 1	-0.09 (-0.18 to -0.01)
Mean Difference (95% CI)	
Birthweight (z-score): No. of repeat courses = 2 to 3	-0.03 (-0.13 to 0.08)
Mean Difference (95% CI)	
Birthweight (z-score): No. of repeat courses = 4 to 5	-0.26 (-0.4 to -0.11)
Mean Difference (95% CI)	
Birthweight (z-score): No. of repeat courses = 6 or more	-0.57 (-0.83 to -0.32)
Mean Difference (95% CI)	
Birthweight (z-score): Interval between courses: single course	-0.14 (-0.24 to -0.04)
Mean Difference (95% CI)	
Birthweight (z-score): Interval between courses ≤7 days	-0.21 (-0.33 to -0.09)
Mean Difference (95% CI)	
Birthweight (z-score): Interval between courses ≥8 days	-0.24 (-0.37 to -0.1)
Mean Difference (95% CI)	
Birthweight (grams): Reason the woman was considered to be at risk of PTLB: cervical incompetence	-122 (-215 to -28)
Mean Difference (95% CI)	

Outcome	
Birthweight (grams): Reason the woman was considered to be at risk of PTLB: preterm premature rupture of membranes	-100 (-178 to -22)
Standardised Mean (95% CI)	
Birthweight (grams): Reason the woman was considered to be at risk of PTLB: preterm labour	-134 (-194 to -73)
Mean Difference (95% CI)	
Birthweight (grams): Reason the woman was considered to be at risk of PTLB: multi-fetal pregnancy	-100 (-171 to -30)
Mean Difference (95% CI)	
Birthweight (z-score): Dose per treatment: ≤12 mg	-0.1 (-0.24 to 0.04)
Mean Difference (95% CI)	
Birthweight (z-score): Dose per treatment: >12-24 mg	-0.05 (-0.14 to 0.05)
Mean Difference (95% CI)	
Chronic lung disease: Dose per treatment: >24-48 mg	-0.19 (-0.32 to -0.05)
Standardised Mean (95% CI)	
Chronic lung disease: Dose per treatment: >48 mg	-0.16 (-0.27 to -0.05)
Standardised Mean (95% CI)	

Perinatal mortality - Polarity - Lower values are better Chronic lung disease - Polarity - Lower values are better Additional subgroup analysis using data unreported in the original articles

## **TEAMS**

Outcome	Multiple courses, , N = 91	Single course, , N = 91
Birthweight (z-scores)	-0.38 (0.11)	-0.07 (0.14)
Mean (SE)		

#### **Critical appraisal**

Quality of the Cochrane Systematic review assessed using CheckMAP tool

#### Crowther 2019

#### Answer

- 1. Was the IPD meta-analysis done within a systematic review framework? Yes
- 2. Were all of the methods pre-specified in a publicly available protocol? Yes
- 3. Did it have a clear research question qualified by explicit eligibility criteria for trials and participants? Yes
- 4. Did it use a systematic and comprehensive search to identify trials? Yes
- 5. Was the approach to data collection consistent and thorough? Yes
- 6. Were IPD obtained for most trials of the eligible trials and their participants? Yes
- 7. Was the quality of the IPD checked for each trial? Yes
- 8. Was the risk of bias assessed for each trial and informed by checks of the associated IPD? Yes
- 9. Were the methods of meta-analysis appropriate? Unclear: the meta-analysis of IPD effect estimates did not include information on sample size and standard deviation
- 10. Did the project's report cover the items described in PRISMA-IPD or explain why they were not relevant? Yes

Limitations for each of the included studies assessed with the Cochrane Risk of Bias Tool

Aghajafari 2002	Random sequence generation: low
	Allocation concealment: low
	Incomplete outcome data: low
	Selective reporting: low
	Other bias: low
	Blinding of participants and personnel: some concerns
	Blinding of outcome assessment: low
Crowther 2006	Random sequence generation: low
	Allocation concealment: low
	Incomplete outcome data: low
	Selective reporting: low
	Other bias: low
	Blinding of participants and personnel: low
	Blinding of outcome assessment: low
Garite 2009	Random sequence generation: low
	Allocation concealment: low
	Incomplete outcome data: low
	Selective reporting: low
	Other bias: low
	Blinding of participants and personnel: low
	Blinding of outcome assessment: low

Guinn 2001	Random sequence generation: low
	Allocation concealment: low
	Incomplete outcome data: low
	Selective reporting: low
	Other bias: low
	Blinding of participants and personnel: low
	Blinding of outcome assessment: low
Mazumder	Random sequence generation: low
	Allocation concealment: low
	Incomplete outcome data: some concerns
	Selective reporting: some concerns
	Other bias: some concerns
	Blinding of participants and personnel: high
	Blinding of outcome assessment: some concerns
M-F0040	Dandom comunes managetians lass
McEvoy 2010	Random sequence generation: low
	Allocation concealment: low
	Incomplete outcome data: low
	Selective reporting: low
	Other bias: low
	Blinding of participants and personnel: low

	Blinding of outcome assessment: low
McEvoy 2008	Random sequence generation: low  Allocation concealment: low  Incomplete outcome data: low  Selective reporting: low  Other bias: low  Blinding of participants and personnel: low  Blinding of outcome assessment: low
Murphy 2008	Random sequence generation: low  Allocation concealment: low  Incomplete outcome data: low  Selective reporting: low  Other bias: low  Blinding of participants and personnel: low  Blinding of outcome assessment: low
Peltoniemi 2007	Random sequence generation: low Allocation concealment: low Incomplete outcome data: some concerns Selective reporting: low

	Other bias: low Blinding of participants and personnel: low Blinding of outcome assessment: low
TEAMS 1999	Random sequence generation: low  Allocation concealment: low Incomplete outcome data: some concerns Selective reporting: low Other bias: low Blinding of participants and personnel: low Blinding of outcome assessment: low
Wapner 2006	Random sequence generation: low Allocation concealment: low Incomplete outcome data: some concerns Selective reporting: low Other bias: low Blinding of participants and personnel: low Blinding of outcome assessment: low

## Ernawati, 2016

## Bibliographic Reference

Ernawati; Gumilar, Erry; Kuntoro; Soeroso, Joewono; Dekker, Gus; Expectant management of preterm preeclampsia in Indonesia and the role of steroids; The journal of maternal-fetal & neonatal medicine: the official journal of the European Association of Perinatal Medicine, the Federation of Asia and Oceania Perinatal Societies, the International Society of Perinatal Obstetricians; 2016; vol. 29 (no. 11); 1736-40

## Study details

Country/ies where study was carried out	Indonesia
Study type	Randomised controlled trial (RCT)
Study dates	August 2013 - January 2016
Inclusion criteria	<ul> <li>Women with a gestational age of 30-34 weeks with preterm preeclampsia</li> <li>Women who had received 4 x 6 mg dexamethasone IM every 12 hours for fetal lung maturation</li> </ul>
Exclusion criteria	<ul> <li>Women in whom maternal and/or fetal condition required immediate delivery and presence of major coexisting maternal disorders (severe chronic hypertension, preexisting renal disease, pre-existing diabetes mellitus, known infectious diseases – in particular tuberculosis)</li> </ul>
Patient characteristics	<ul> <li>Gestational age at intervention: (at randomisation), mean (days) ± SD: multiple courses group, 224.90 ± 8.20; single course group, 224.14 ± 8.44</li> <li>Gestational age at birth: mean (days) ± SD: multiple courses group, 238.77 ± 8.94; single course group, 237.54 ± 12.97</li> <li>Term deliveries (≥ 37 weeks): not reported</li> <li>Interval between corticosteroid administration and delivery (reported as time between study entry and delivery), mean (days): multiple courses group, 13.7; single course group, 13.8 (no sig. dif.)</li> <li>Completed repeat course(s): not reported</li> </ul>

# **Intervention(s)/control** 48 hours after receiving a single course of corticosteroids, participants were randomized to receive either methylprednisolone or placebo as follows:

- 25 mg methylprednisolone IV or placebo IV for 7 days, followed by 12.5 mg methylprednisolone IV or placebo IV until birth
- Postpartum antenatal IV dose of methylprednisolone or placebo was continued for 48 h
- 4 day oral tapering protocol of 25, 10 and 5 mg of methylprednisolone or placebo, respectively

## **Duration of follow-up** 6 months

## **Sources of funding**

#### n/a

#### Sample size

N= 48 women were randomised (44 included in analysis)

Methylprednisolone group, n= 22 (22 included in analysis)

Placebo group, n= 22 (22 included in analysis)

1 participant in the MP group had 6 days of trial medication, self-discharged for unknown reasons but came back 3 weeks later to give birth (participant included in analysis).

## Study arms

Placebo (PL) (N = 22)

Methylprednisolone (MP) (N = 22)

#### **Outcomes**

## **Primary Outcomes**

Outcome	Placebo (PL), , N = 22	Methylprednisolone (MP), , N = 22
Perinatal mortality (number)	n = 3; % = 13.64	n = 5; % = 22.73
No of events		
Intraventricular haemorrhage (number) All grades	n = 0; % = 0	n = 0; % = 0
No of events		
Grade 3-4	n = 0; % = 0	n = 0; % = 0
No of events		
Birthweight (grams)	1954.17 (617.84)	1924.09 (558.45)
Mean (SD)		

Perinatal mortality - Polarity - Lower values are better Intraventricular haemorrhage - Polarity - Lower values are better Birthweight - Polarity - Higher values are better

## Critical appraisal

Section	Question	Answer
Domain 1: Bias arising from the randomisation process	Risk of bias judgement for the randomisation process	Low
Domain 2a: Risk of bias due to deviations from the intended interventions (effect of assignment to intervention)	Risk of bias for deviations from the intended interventions (effect of assignment to intervention)	Low

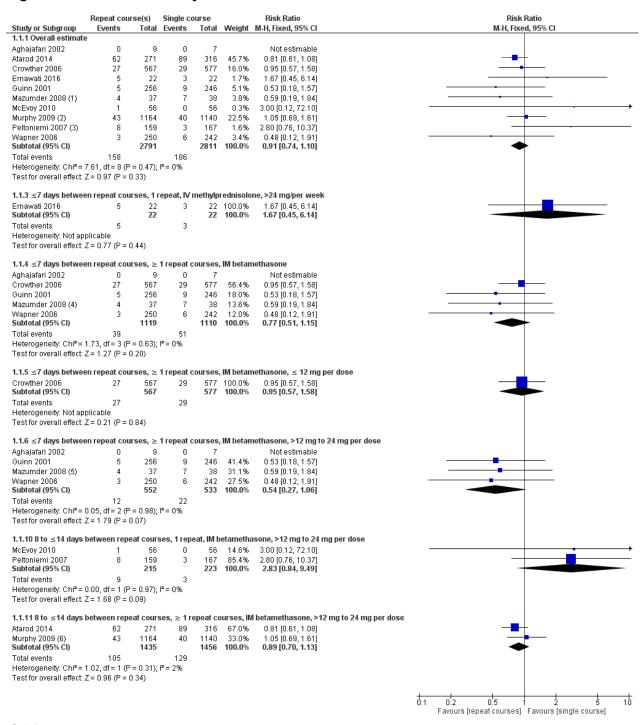
Section	Question	Answer
Domain 2b: Risk of bias due to deviations from the intended interventions (effect of adhering to intervention)	Risk of bias judgement for deviations from the intended interventions (effect of adhering to intervention)	Low
Domain 3. Bias due to missing outcome data	Risk-of-bias judgement for missing outcome data	Low
Domain 4. Bias in measurement of the outcome	Risk-of-bias judgement for measurement of the outcome	Low
Domain 5. Bias in selection of the reported result	Risk-of-bias judgement for selection of the reported result	Some concerns (Pre-specified analysis intentions not available in sufficient detail)
Overall bias and Directness	Risk of bias judgement	Some concerns
Overall bias and Directness	Overall Directness	Direct
Overall bias and Directness	Risk of bias variation across outcomes	n/a

#### **Appendix E Forest plots**

## Forest plots for review question: What is the effectiveness of repeat courses of maternal corticosteroids for fetal lung maturation in improving preterm neonatal outcomes?

This section includes forest plots only for outcomes that are meta-analysed. Outcomes from single studies or reported as part of the IPD meta-analysis are not presented here, unless these were calculated as part of a stratified analysis; the quality assessment for such outcomes is provided in the GRADE profiles in appendix F.

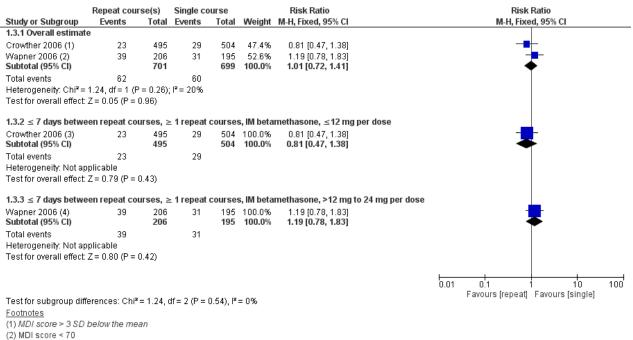
Figure 2: Perinatal mortality



#### Footnotes

- (1) Death within 28 days
- (2) Stillbirth or death ≤ 28 days after birth or before discharge, whichever happened later (3) Death before discharge
- (4) Death within 28 days
- (5) Death within 28 days
- (6) Stillbirth or death ≤28 days after birth or before discharge, whichever happened later

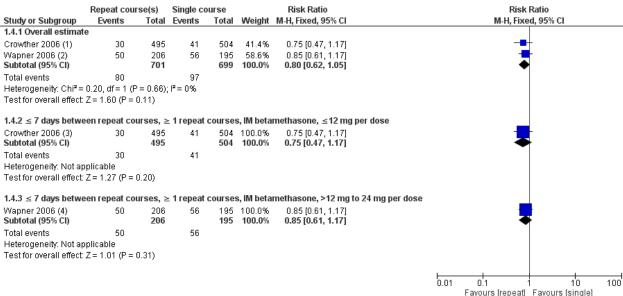
Figure 3: Neurodevelopmental delay at 2 years - severe



(3) MDI score > 3 SD below the mean

(4) MDI score < 70

Figure 4: Neurodevelopmental delay at 2 years – moderate



Test for subgroup differences: Chi<sup>2</sup> = 0.20, df = 2 (P = 0.91), I<sup>2</sup> = 0%

Footnotes

(1) MDI score > 2 SD to 3 SD below the mean

(2) MDI score 70-84

(3) MDI score > 2 SD to 3 SD below the mean

(4) MDI score 70-84

#### Figure 5: Neonatal admission

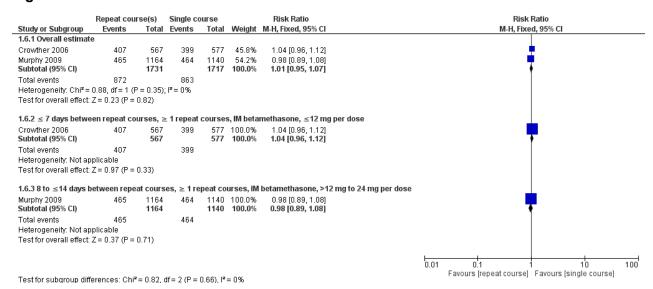


Figure 6: Intraventricular haemorrhage (all grades)

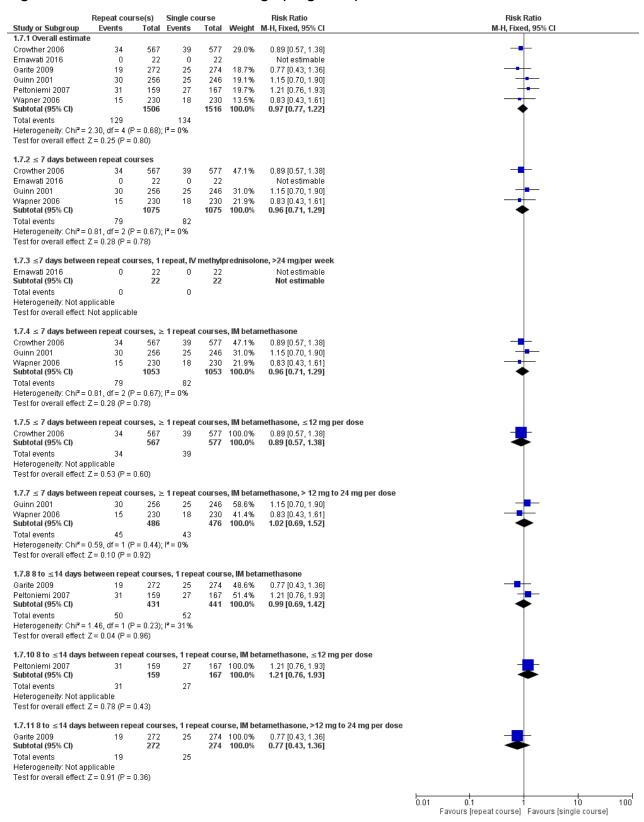


Figure 7: Intraventricular haemorrhage (grades III-IV)

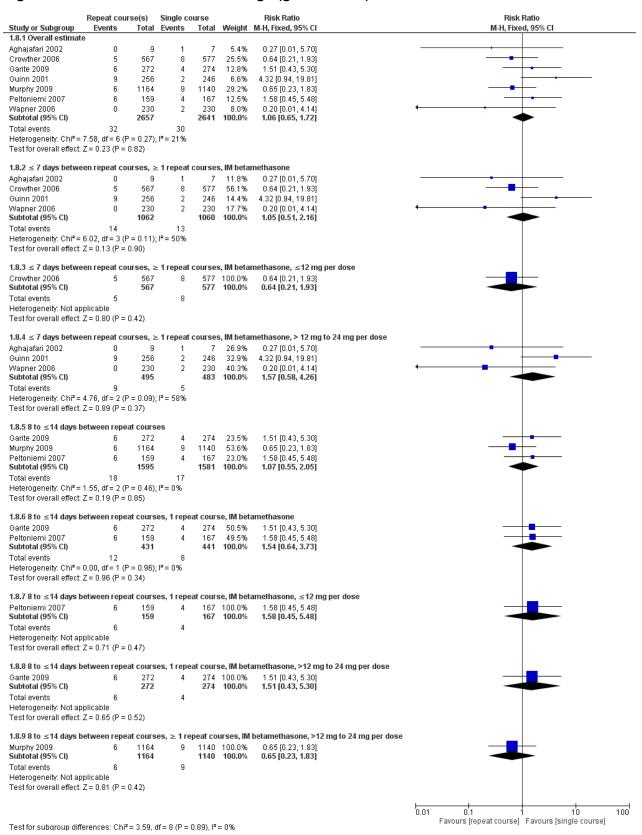


Figure 8: Chronic lung disease

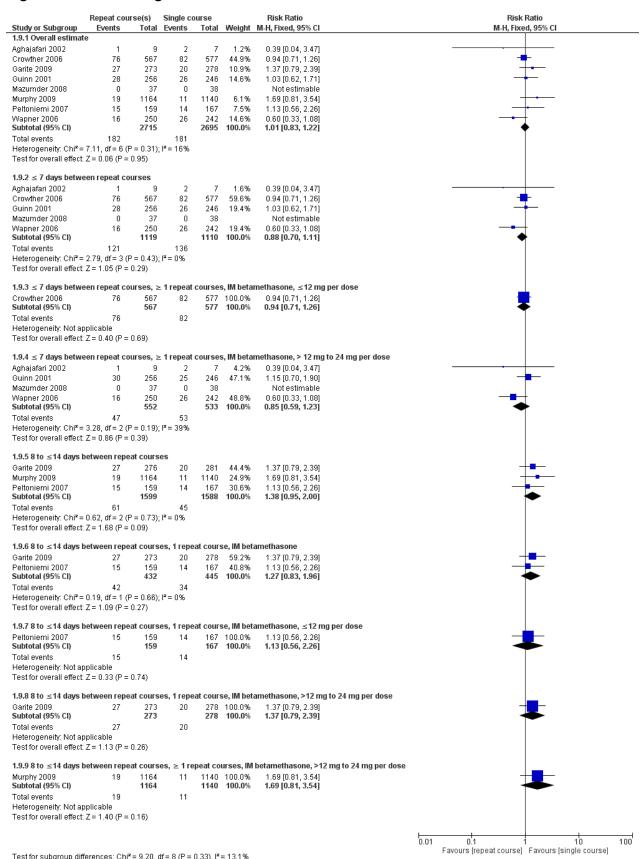
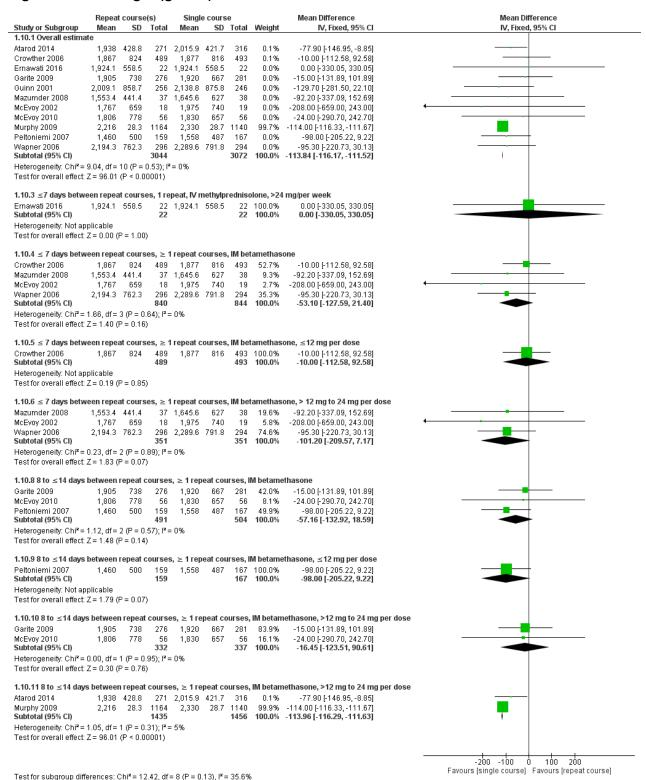


Figure 9: Birthweight (grams)



80

Figure 10: Growth at 2 years - weight (kilograms)

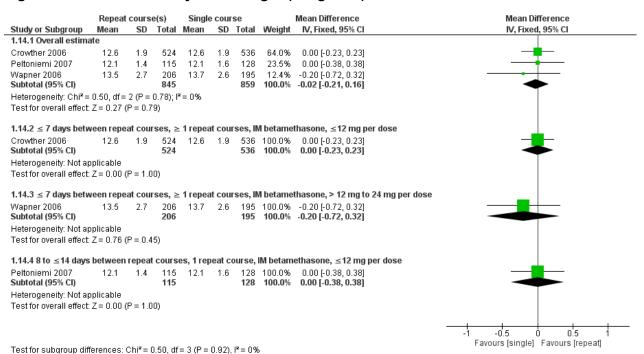
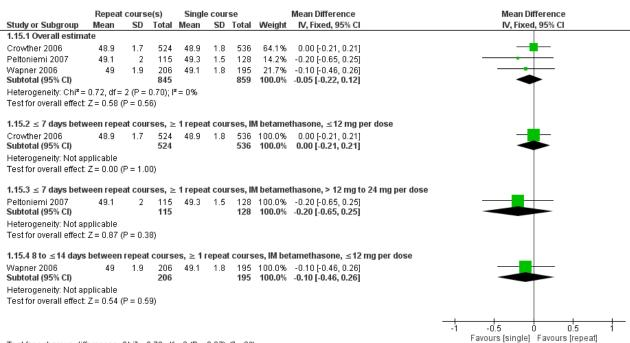


Figure 11: Growth at 2 years - head circumference (cm)



Test for subgroup differences:  $Chi^2 = 0.72$ , df = 3 (P = 0.87),  $I^2 = 0\%$ 

#### **Appendix F GRADE tables**

### GRADE tables for review question: What is the effectiveness of repeat courses of maternal corticosteroids for fetal lung maturation in improving preterm neonatal outcomes?

Table 5: Evidence profile for comparison between repeat course(s) of corticosteroids to single course of corticosteroids (data extracted from individual studies)

II OIII III aivida		- ,										
		C	Quality assessment				No of p	patients	Ef	fect		
No of studies	Design	Risk of bias	Inconsistency	Indirectness	Imprecision	Other considerations	Repeat courses	Single course)	Relative (95% CI)	Absolute	Quality	Importance
Perinatal mortality, overall esti	mate	1										
( 3 )	randomised trials		no serious inconsistency	no serious indirectness	serious¹	none	158/2791 (5.7%)	186/2811 (6.6%)		7 fewer per 1000 (from 17 fewer to 7 more)	MODERATE	CRITICAL
Perinatal mortality, ≤7 days bet	tween repea	t course	es, 1 repeat, IV met	nylprednisolo	one, 25 mg for 7 days,	, followed by 12	.5 mg unt	il birth				
1 (Ernawati 2016)	randomised trials	serious <sup>2</sup>	no serious inconsistency	no serious indirectness	very serious <sup>3</sup>	none	5/22 (22.7%)	3/22 (13.6%)		91 more per 1000 (from 75 fewer to 701 more)	VERY LOW	CRITICAL
Perinatal mortality, ≤7 days bet	tween repea	t course	es, ≥1 repeat course	es, IM betame	ethasone							
5 (Aghajafari 2002, Crowther 2006, Guinn 2001, Mazumder 2008, Wapner 2006)	randomised trials		no serious inconsistency	no serious indirectness	serious <sup>1</sup>	none	39/1119 (3.5%)	51/1110 (4.6%)		11 fewer per 1000 (from 23 fewer to 7 more)	MODERATE	CRITICAL

		C	Quality assessmen	ı			No of p	patients	Ef	fect		
No of studies	Design	Risk of bias	Inconsistency	Indirectness	Imprecision	Other considerations	Repeat courses	Single course)	Relative (95% CI)	Absolute	Quality	Importance
Perinatal mortality, ≤7 days bet	ween repea	t course	es, ≥1 repeat cours	es, IM betame	ethasone, ≤12 mg per	course						
1 (Crowther 2006)	randomised trials		no serious inconsistency	no serious indirectness	serious <sup>1</sup>	none	27/567 (4.8%)	29/577 (5%)		3 fewer per 1000 (from 22 fewer to 29 more)	MODERATE	CRITICAL
Perinatal mortality, ≤7 days bet	ween repea	t course	es, ≥1 repeat cours	es, IM betame	ethasone, >12 mg to 2	24 mg per cours	e					
4 (Aghajafari 2002, Guinn 2001, Mazumder 2008, Wapner 2006)			no serious inconsistency	no serious indirectness	serious <sup>1</sup>	none	12/552 (2.2%)	22/533 (4.1%)	(0.27 to	19 fewer per 1000 (from 30 fewer to 2 more)	MODERATE	CRITICAL
Perinatal mortality, 8 to ≤14 day	ys between	repeat o	ourses, 1 repeat, II	W betamethas	sone, >12 mg to 24 m	g per course						
2 (McEvoy 2010, Peltoniemi 2007)	randomised trials		no serious inconsistency	no serious indirectness	very serious <sup>3</sup>	none	9/215 (4.2%)	3/223 (1.3%)		25 more per 1000 (from 2 fewer to 114 more)	LOW	CRITICAL
Perinatal mortality, 8 to ≤14 day	ys between	repeat o	courses, ≥1 repeat (	courses, IM b	etamethasone, >12 m	ng to 24 mg per	course					
2 (Atarod 2014, Murphy 2008)	randomised trials		no serious inconsistency	no serious indirectness	serious <sup>1</sup>	none	105/1435 (7.3%)	129/1456 (8.9%)		10 fewer per 1000 (from 27 fewer to 12 more)	LOW	CRITICAL

		Ó	Quality assessment	t			No of p	oatients	Ef	fect		
No of studies	Design	Risk of bias	Inconsistency	Indirectness	Imprecision	Other considerations	Repeat courses	Single course)	Relative (95% CI)	Absolute	Quality	Importance
2 (Crowther 2006, Wapner 2006)	randomised trials		no serious inconsistency	no serious indirectness	very serious <sup>4</sup>	none	62/701 (8.8%)	60/699 (8.6%)		1 more per 1000 (from 24 fewer to 35 more)	LOW	CRITICAL
Neurodevelopmental delay (se	vere), ≤7 da	ys betwe	een repeat courses	, ≥1 repeat co	ourses, IM betametha	sone, ≤12 mg pe	er course	(follow-up	2 years)			
1 (Crowther 2006)	randomised trials	no	no serious inconsistency		very serious <sup>4</sup>	none	23/495 (4.6%)		RR 0.81 (0.47 to 1.38)	11 fewer per 1000 (from 30 fewer to 22 more)	LOW	CRITICAL
Neurodevelopmental delay (se	vere), ≤7 da	vs betwe	een repeat courses	, ≥1 repeat co	ourses, IM betametha	sone, >12 mg to	24 mg pe	r course (	follow-u	p 2 years)		
1 (Wapner 2006)	randomised trials		_		very serious <sup>4</sup>	none	39/206		RR 1.19	30 more	VERY LOW	CRITICAL
Neurodevelopmental delay (mo	oderate), ove	erall esti	imate (follow-up 2 v	vears)								
2 (Crowther 2006, Wapner 2006)	randomised trials	no	no serious inconsistency		serious <sup>5</sup>	none	80/701 (11.4%)	97/699 (13.9%)	(0.62 to	28 fewer per 1000 (from 53 fewer to 7 more)	MODERATE	CRITICAL
Neurodevelopmental delay (mo	oderate), ≤7	days be	tween repeat cours	ses, ≥1 repeat	courses, IM betame	thasone, ≤12 mg	per cours	se (follow	-up 2 yea	ırs)		
1 (Crowther 2006)	randomised	no	no serious inconsistency		serious <sup>5</sup>	none	30/495 (6.1%)		RR 0.75	20 fewer per 1000 (from 43 fewer to 14 more)	MODERATE	CRITICAL

		luality assessment			No of p	atients	Eff	ect			
Design F	Risk of bias	Inconsistency	Indirectness	Imprecision	Other considerations	Repeat courses	Single course)	Relative (95% CI)	Absolute	Quality	Importance
erate), ≤7 d	lays bet	tween repeat cours	es, ≥1 repeat	courses, IM betamet	hasone, >12 mg	to 24 mg	per cours	e (follow	-up 2 year	s)	
andomised s ials				serious <sup>5</sup>	none	56/206 (24.3%)		(0.61 to 1.17)	per 1000 (from 112 fewer to	LOW	CRITICAL
nate											
ials s	serious risk of				none			(0.95 to 1.07)	per 1000 (from 25 fewer to	HIGH	CRITICAL
ween repea	at cours	ses, ≥1 repeat cour	ses, IM betan	nethasone, ≤12 mg pe	er course						
ials s	serious risk of				none			(0.96 to 1.12)	per 1000 (from 28 fewer to	HIGH	CRITICAL
s between	repeat	courses, ≥1 repeat	courses, IM	betamethasone, >12	mg to 24 mg per	course					
ials s	serious risk of				none			(0.89 to 1.08)	per 1000 (from 45 fewer to	HIGH	CRITICAL
e mria	perate), <7 condomised sals  nate  ndomised rals  veen repearable  ndomised rals  s between  ndomised rals  s between	erate), ≤7 days bet ndomised serious² als  nate  ndomised no als serious risk of bias  veen repeat cours ndomised no als serious risk of bias  serious risk of bias  serious risk of bias	prate), ≤7 days between repeat course als serious inconsistency  nate  nate  ndomised no no serious inconsistency inconsistency  risk of bias  veen repeat courses, ≥1 repeat courses, serious inconsistency inconsistency inconsistency inconsistency inconsistency inconsistency risk of bias  serious inconsistency risk of bias  setween repeat courses, ≥1 repeat inconsistency inconsistency risk of inconsistency risk of inconsistency risk of inconsistency risk of	bias inconsistency indirectness  erate), ≤7 days between repeat courses, ≥1 repeat  ndomised serious² no serious inconsistency indirectness  nate  ndomised no no serious inconsistency indirectness  erate), ≤7 days between repeat courses, ≥1 repeat  ndomised no no serious indirectness  eveen repeat courses, ≥1 repeat courses, IM betant  ndomised no no serious inconsistency indirectness  erate), ≤7 days between repeat  no serious inconsistency indirectness  no serious inconsistency indirectness  serious inconsistency indirectness  no serious inconsistency indirectness  no serious indirectness  no serious indirectness  indirectness	bias Inconsistency Indirectness Imprecision  erate), ≤7 days between repeat courses, ≥1 repeat courses, IM betamet  ndomised serious² no serious inconsistency indirectness serious⁵  nate  nate  ndomised no serious inconsistency indirectness imprecision  no serious indirectness imprecision  veen repeat courses, ≥1 repeat courses, IM betamethasone, ≤12 mg per  ndomised no no serious inconsistency indirectness imprecision  no serious inconsistency indirectness imprecision  serious inconsistency indirectness imprecision  no serious inconsistency indirectness imprecision	bias inconsistency indirectness imprecision considerations  prate), ≤7 days between repeat courses, ≥1 repeat courses, IM betamethasone, >12 mg andomised serious² no serious inconsistency indirectness indirectness  none  none	bias inconsistency indirectness imprecision considerations courses  prate), ≤7 days between repeat courses, ≥1 repeat courses, IM betamethasone, >12 mg to 24 mg  andomised serious² no serious inconsistency indirectness serious⁵ none 56/206  als serious² no serious inconsistency indirectness imprecision none 872/1731  als serious inconsistency indirectness imprecision (50.4%)  bias no serious inconsistency indirectness imprecision none 407/567  als serious inconsistency indirectness imprecision none 407/567  bias no serious inconsistency indirectness imprecision none 407/567  bias serious inconsistency indirectness imprecision none 407/567  courses  courses  1 mg to 24 mg per course  1 mg to 24 mg per course  1 mdomised no no serious indirectness imprecision none 465/1140  als serious inconsistency indirectness imprecision none 465/1140  als serious inconsistency indirectness imprecision indirectness imprecision none 465/1140  als serious inconsistency indirectness imprecision indirectness imprecision none 465/1140  als serious inconsistency indirectness imprecision indirectness imprecision none 465/1140  als serious inconsistency indirectness imprecision indirectness imprecision	Design Risk of bias Inconsistency Indirectness Imprecision Considerations Courses Single Course)  Parate), ≤7 days between repeat courses, ≥1 repeat courses, IM betamethasone, >12 mg to 24 mg per course serious inconsistency indirectness imprecision inconsistency indirectness imprecision (39.9%) (40.7%)	Design bias Inconsistency Indirectness Imprecision Considerations Courses Single Course) (95% Cl)  Prate), ≤7 days between repeat courses, ≥1 repeat courses, IM betamethasone, >12 mg to 24 mg per course (follow ndomised serious² no serious inconsistency indirectness inconsistency indirectness inconsistency indirectness indirectness inconsistency indirectness indirec	Design   Risk of bias   Inconsistency   Indirectness   Imprecision   Considerations   Courses   Courses	Design   Design

		(	Quality assessmen	t			No of p	patients	Ef	fect		
No of studies	Design	Risk of bias	Inconsistency	Indirectness	Imprecision	Other considerations	Repeat courses	Single course)	Relative (95% CI)	Absolute	Quality	Importance
6 (Crowther 2006, Ernawati 2016, Garite 2009, Guinn 2001, Peltoniemi 2007, Wapner 2006)	randomised trials		no serious inconsistency	no serious indirectness	serious <sup>5</sup>	none	129/1506 (8.6%)	134/1516 (8.8%)		3 fewer per 1000 (from 20 fewer to 19 more)	MODERATE	IMPORTANT
Intraventricular haemorrhage (	all grades*)	, ≤7 day	s between repeat c	ourses								
4 (Crowther 2006, Ernawati 2016, Guinn 2001, Wapner 2006)	randomised trials		no serious inconsistency	no serious indirectness	very serious <sup>4</sup>	none	79/1075 (7.3%)	82/1075 (7.6%)	(0.71 to	3 fewer per 1000 (from 22 fewer to 22 more)	LOW	IMPORTANT
Intraventricular haemorrhage (	all grades*)	, ≤7 days	s between repeat c	ourses, 1 rep	eat, IV methylprednis	olone, 25 mg fo	r 7 days, f	ollowed b	y 12.5 m	g until birt	:h	
1 (Ernawati 2016)	randomised trials				very serious <sup>6</sup>	none	0/22 (0%)	0/22 (0%)	RD 0.00	0 fewer per 1000 (from 7 fewer to 7 more)	VERY LOW	IMPORTANT
Intraventricular haemorrhage (	all grades*)	. ≤7 dav	s between repeat c	ourses. ≥ 1 re	peat courses. IM bet	amethasone						
3 (Crowther 2006, Guinn 2001, Wapner 2006)	randomised trials	Ino	no serious inconsistency		very serious <sup>4</sup>	none	79/1053 (7.5%)	82/1053 (7.8%)		5 fewer per 1000 (from 24 fewer to 20 more)	LOW	IMPORTANT
Intraventricular haemorrhage (	all grades*)	, ≤7 day	s between repeat c	ourses, ≥1 re	peat courses, IM beta	ımethasone, ≤12	mg per c	ourse				
1 (Crowther 2006)	randomised trials		no serious inconsistency	no serious indirectness	very serious <sup>4</sup>	none	34/567 (6%)	39/577 (6.8%)	(0.57 to	7 fewer per 1000 (from 29 fewer to 26 more)	LOW	IMPORTANT

		C	Quality assessment	i			No of p	patients	Ef	fect		
No of studies	Design	Risk of bias	Inconsistency	Indirectness	Imprecision	Other considerations	Repeat courses	Single course)	Relative (95% CI)	Absolute	Quality	Importance
ntraventricular haemorrhage (	all grades*),	, ≤7 days	between repeat c	ourses, ≥1 re <sub>l</sub>	peat courses, IM beta	amethasone, >12	mg to 24	mg per c	ourse			
2 Guinn 2001, Wapner 2006)			no serious inconsistency	no serious indirectness	very serious⁴	none	43/486 (8.8%)	43/476 (9%)		3 fewer per 1000 (from 32 fewer to 42 more)	LOW	IMPORTAN <sup>T</sup>
ntraventricular haemorrhage (	all grades*),	8 to ≤14	l days between rep	eat courses,	1 repeat course, IM b	oetamethasone						
Garite 2009, Peltoniemi 2007)	randomised trials		no serious inconsistency	no serious indirectness	very serious <sup>4</sup>	none	50/431 (11.6%)	52/441 (11.8%)	(0.69 to	1 fewer per 1000 (from 37 fewer to 50 more)	LOW	IMPORTANT
ntraventricular haemorrhage (	all grades*),	, 8 to ≤14	l days between rep	eat courses,	1 repeat course, IM b	oetamethasone, :	≤12 mg pe	er course				
Peltoniemi 2007)	randomised trials		no serious inconsistency	no serious indirectness	very serious <sup>4</sup>	none	31/159 (19.5%)	27/167 (16.2%)		34 more per 1000 (from 39 fewer to 150 more)	LOW	IMPORTAN
ntraventricular haemorrhage (	all grades*),	, 8 to ≤1₄	l days between rep	eat courses,	1 repeat course, IM k	oetamethasone,	>12 mg to	24 mg pe	er course			
Garite 2009)	randomised trials		no serious inconsistency	no serious indirectness	very serious <sup>4</sup>	none	19/272 (7%)	25/274 (9.1%)		21 fewer per 1000 (from 52 fewer to 33 more)	LOW	IMPORTAN'

		C	Quality assessment	ı			No of p	patients	Ef	fect		
No of studies	Design	Risk of bias	Inconsistency	Indirectness	Imprecision	Other considerations	Repeat courses	Single course)	Relative (95% CI)	Absolute	Quality	Importance
7 (Aghajafari 2002, Crowther 2006, Garite 2009, Guinn 2001, Murphy 2009, Peltoniemi 2007, Wapner 2006)	randomised trials		no serious inconsistency	no serious indirectness	very serious <sup>4</sup>	none	32/2657 (1.2%)	30/2641 (1.1%)	RR 1.06 (0.65 to 1.72)	1 more per 1000 (from 4 fewer to 8 more)	LOW	IMPORTANT
Intraventricular haemorrhage (	grades III-IV	′), ≤7 day	ys between repeat	courses, ≥1 r	epeat courses, IM be	tamethasone						
4 (Aghajafari 2002, Crowther 2006, Guinn 2001, Wapner 2006)	randomised trials	no serious risk of bias	serious <sup>7</sup>	no serious indirectness	very serious <sup>4</sup>	none	14/1062 (1.3%)	13/1060 (1.2%)		1 more per 1000 (from 6 fewer to 14 more)	LOW	IMPORTANT
Intraventricular haemorrhage (	grades III-IV	′), ≤7 day	ys between repeat	courses, ≥1 r	epeat courses, IM be	tamethasone, ≤1	2 mg per	course				
1 (Crowther 2006)	randomised trials		no serious inconsistency	no serious indirectness	very serious <sup>4</sup>	none	5/567 (0.88%)	8/577 (1.4%)		5 fewer per 1000 (from 11 fewer to 13 more)	LOW	IMPORTANT
Intraventricular haemorrhage (	grades III-IV	′). ≤7 dav	vs between repeat	courses. ≥1 r	epeat courses. IM be	tamethasone. >1	2 ma to 2	4 ma per	course			
3 (Aghajafari 2002, Guinn 2001, Wapner 2006)	randomised trials		serious <sup>7</sup>		very serious <sup>4</sup>	none	9/495 (1.8%)	5/483 (1%)	RR 1.57	6 more per 1000 (from 4 fewer to 34 more)	LOW	IMPORTANT
Intraventricular haemorrhage (	grades III-IV	′), 8 to ≤	14 days between re	peat courses								
3 (Garite 2009, Murphy 2009, Peltoniemi 2007)	randomised trials	no	no serious inconsistency		very serious <sup>4</sup>	none	18/1595 (1.1%)	17/1581 (1.1%)		1 more per 1000 (from 5 fewer to 11 more)	LOW	IMPORTANT

		C	Quality assessment	:			No of p	oatients	Ef	fect		
No of studies	Design	Risk of bias	Inconsistency	Indirectness	Imprecision	Other considerations	Repeat courses	Single course)	Relative (95% CI)	Absolute	Quality	Importance
ntraventricular haemorrhage (	grades III-IV	′), 8 to ≤′	14 days between re	peat courses	, 1 repeat course, IM	betamethasone						
			no serious inconsistency	no serious indirectness	very serious <sup>4</sup>	none	12/431 (2.8%)			10 more per 1000 (from 7 fewer to 50 more)	LOW	IMPORTAN'
ntraventricular haemorrhage (	grades III-IV	'), 8 to ≤'	14 days between re	peat courses	s, 1 repeat course, IM	betamethasone	, ≤12 mg <sub> </sub>	oer course	<b>)</b>			
			no serious inconsistency	no serious indirectness	very serious <sup>4</sup>	none	6/159 (3.8%)	4/167 (2.4%)	(0.45 to	14 more per 1000 (from 13 fewer to 107 more)	LOW	IMPORTAN <sup>*</sup>
ntraventricular haemorrhage (	grades III-IV	′), 8 to ≤′	14 days between re	peat courses	s, 1 repeat course, IM	betamethasone	, >12 mg t	to 24 mg p	er cours	e		
			no serious inconsistency	no serious indirectness	very serious <sup>4</sup>	none	6/272 (2.2%)	4/274 (1.5%)	RR 1.51 (0.43 to 5.3)	7 more per 1000 (from 8 fewer to 63 more)	LOW	IMPORTAN
ntraventricular haemorrhage (	grades III-IV	′), 8 to ≤	14 days between re	epeat course	s, ≥1 repeat courses,	IM betamethaso	ne, >12 n	ng to 24 m	g per co	urse		
			no serious inconsistency	no serious indirectness	very serious <sup>4</sup>	none	6/1164 (0.52%)	9/1140 (0.79%)		3 fewer per 1000 (from 6 fewer to 7 more)	LOW	IMPORTAN'

		C	Quality assessment	ı			No of p	patients	Ef	fect		
No of studies	Design	Risk of bias	Inconsistency	Indirectness	Imprecision	Other considerations	Repeat courses	Single course)	Relative (95% CI)	Absolute	Quality	Importance
8 (Aghajafari 2002, Crowther 2006, Garite 2009, Guinn 2001, Mazumder 2008, Murphy 2008, Peltoniemi 2007, Wapner 2006)	randomised trials		no serious inconsistency	no serious indirectness	no serious imprecision	none	182/2715 (6.7%)	181/2695 (6.7%)		1 fewer per 1000 (from 11 fewer to 15 more)	HIGH	IMPORTANT
Chronic lung disease, ≤7 days	between rep	oeat cou	irses									
5 (Aghajafari 2002, Crowther 2006, Guinn 2001, Mazumder 2008, Wapner 2006)	randomised trials		no serious inconsistency	no serious indirectness	serious <sup>5</sup>	none		136/1110 (12.3%)		15 fewer per 1000 (from 37 fewer to 12 more)	MODERATE	IMPORTANT
Chronic lung disease, ≤7 days	between rej	peat cou	ırses, ≥1 repeat cou	urses, IM beta	amethasone, ≤12 mg	per course						
1 (Crowther 2006)	randomised trials		no serious inconsistency	no serious indirectness	very serious <sup>4</sup>	none	76/567 (13.4%)	82/577 (14.2%)		9 fewer per 1000 (from 41 fewer to 37 more)	LOW	IMPORTANT
Chronic lung disease, ≤7 days	between rej	oeat cou	ırses, ≥1 repeat coı	urses, IM beta	amethasone, >12 mg	to 24 mg per cou	urse					
4 (Aghajafari 2002, Guinn 2001, Mazumder 2008, Wapner 2006)	randomised trials		no serious inconsistency	no serious indirectness	serious <sup>5</sup>	none	47/532 (8.5%)	53/521 (9.9%)	(0.59 to	15 fewer per 1000 (from 41 fewer to 23 more)	MODERATE	IMPORTANT
Chronic lung disease, 8 to ≤14	days betwe	en repe	at courses									
3 (Garite 2009, Murphy 2008, Peltoniemi 2007)	randomised trials		no serious inconsistency	no serious indirectness	serious <sup>5</sup>	none	61/1599 (3.8%)	45/1588 (2.8%)		11 more per 1000 (from 1 fewer to 28 more)	MODERATE	IMPORTANT

		C	Quality assessment				No of p	patients	Ef	fect		
No of studies	Design	Risk of bias	Inconsistency	Indirectness	Imprecision	Other considerations	Repeat courses	Single course)	Relative (95% CI)	Absolute	Quality	Importance
Chronic lung disease, 8 to ≤14	days between	en repea	at courses, 1 repea	t course, IM k	petamethasone							
2 (Garite 2009, Peltoniemi 2007)	randomised trials		no serious inconsistency	no serious indirectness	serious <sup>5</sup>	none	42/432 (9.7%)	34/445 (7.6%)	(0.83 to	21 more per 1000 (from 13 fewer to 73 more)	MODERATE	IMPORTANT
Chronic lung disease, 8 to ≤14	days betwe	en repea	at courses, 1 repea	t course, IM b	oetamethasone, ≤12 r	ng per course						
1 (Peltoniemi 2007)	randomised trials		no serious inconsistency	no serious indirectness	very serious <sup>4</sup>	none	15/159 (9.4%)	14/167 (8.4%)		11 more per 1000 (from 37 fewer to 106 more)	LOW	IMPORTANT
Chronic lung disease, 8 to ≤14	days betwe	en repea	at courses, 1 repea	t course, IM t	oetamethasone, >12 r	ng to 24 mg per	course					
1 (Garite 2009)	randomised	no	no serious inconsistency		very serious <sup>4</sup>	none	27/273 (9.9%)	20/278 (7.2%)		27 more per 1000 (from 15 fewer to 100 more)	LOW	IMPORTANT
Chronic lung disease, 8 to ≤14	days betwe	en repea	at courses, ≥ 1 repe	eat courses, I	M betamethasone, >1	12 mg to 24 mg p	er course	)				
1 (Murphy 2008)	randomised	no	no serious inconsistency		serious <sup>5</sup>	none		11/1140		7 more per 1000 (from 2 fewer to 25 more)	MODERATE	IMPORTANT
Birthweight, overall estimate; r	measured w	ith: gran	ns									

		C	Quality assessmen	t			No of p	oatients	Ef	fect		
No of studies	Design	Risk of bias	Inconsistency	Indirectness	Imprecision	Other considerations	Repeat courses	Single course)	Relative (95% CI)	Absolute	Quality	Importance
(Atarod 2014, Crowther 2006, Ernawati 2016, Garite 2009, Guinn 2001, Mazumder 2008, McEvoy 2002, McEvoy 2010, Murphy 2008, Peltoniemi 2007, Wapner 2006)	randomised trials		no serious inconsistency	no serious indirectness	no serious imprecision	none	3044	3072	-	MD 113.84 lower (116.17 to 111.52 lower)	HIGH	IMPORTANT
Birthweight, ≤7 days between r	epeat cours	es, 1 re	peat, IV methylpred	dnisolone, 25	mg for 7 days, follow	ved by 12.5 mg u	ıntil birth;	measure	d with: gı	rams		
1 (Ernawati 2016)	randomised trials	serious <sup>2</sup>	no serious inconsistency	no serious indirectness	very serious <sup>8</sup>	none	22	22	-	MD 0 higher (330.05 lower to 330.05 higher)	VERY LOW	IMPORTANT
Birthweight, ≤7 days between r	epeat cours	ses, ≥ 1 ı	repeat courses, IM	betamethaso	ne; measured with: g	grams						
4 (Crowther 2006, Mazumder 2008, McEvoy 2002, Wapner 2006)	randomised trials		no serious inconsistency	no serious indirectness	no serious imprecision	none	840	844	-	MD 53.1 lower (127.59 lower to 21.4 higher)	HIGH	IMPORTANT
Birthweight, ≤7 days between r	epeat cours	ses, ≥ 1 ı	repeat courses, IM	betamethaso	ne, ≤12 mg per cours	se; measured wit	th: grams					
1 (Crowther 2006)	randomised trials		no serious inconsistency	no serious indirectness	no serious imprecision	none	489	493	-	MD 10 lower (112.58 lower to 92.58 higher)	HIGH	IMPORTANT

		C	Quality assessment	ı			No of p	oatients	Ef	fect		
No of studies	Design	Risk of bias	Inconsistency	Indirectness	Imprecision	Other considerations	Repeat courses	Single course)	Relative (95% CI)	Absolute	Quality	Importance
3 (Mazumder 2008, McEvoy 2002, Wapner 2006)			no serious inconsistency	no serious indirectness	no serious imprecision	none	351	351	-	MD 101.2 lower (209.57 lower to 7.17 higher)	HIGH	IMPORTANT
Birthweight, 8 to ≤14 days betw	een repeat	courses	s, 1 repeat courses.	, IM betameth	asone; measured wit	h: grams						
3 (Garite 2009, McEvoy 2010, Peltoniemi 2007)	randomised trials	no	no serious inconsistency		no serious	none	491	504	-	MD 57.16 lower (132.92 lower to 18.59 higher)	HIGH	IMPORTANT
Birthweight, 8 to ≤14 days betw	veen repeat	courses	s, 1 repeat courses,	, IM betameth	asone, ≤12 mg per co	ourse; measured	l with: gra	ıms				
1 (Peltoniemi 2007)			no serious inconsistency	no serious indirectness	no serious imprecision	none	159	167	-	MD 98 lower (205.22 lower to 9.22 higher)	HIGH	IMPORTANT
Birthweight, 8 to ≤14 days betw	veen repeat	courses	, 1 repeat courses,	, IM betameth	asone, >12 mg to 24	mg per course;	measured	l with: gra	ms			
2 (Garite 2009, McEvoy 2010)	randomised trials	no	no serious inconsistency		no serious	none	332	337	-	MD 16.45 lower (123.51 lower to 90.61 higher)	HIGH	IMPORTANT

		c	Quality assessment	ı		No of p	oatients	Ef	fect			
No of studies	Design	Risk of bias	Inconsistency	Indirectness	Imprecision	Other considerations	Repeat courses	Single course)	Relative (95% CI)	Absolute	Quality	Importance
2 (Atarod 2014, Murphy 2008)	randomised trials		no serious inconsistency	no serious indirectness	no serious imprecision	none	1435	1456	-	MD 113.96 lower (116.29 to 111.63 lower)	MODERATE	IMPORTANT
Growth (weight), overall estima	nte (follow-u	p 2 year	s; measured with:	kilograms)								
3 (Crowther 2006, Peltoniemi 2007, Wapner 2006)			no serious inconsistency	no serious indirectness	no serious imprecision	none	845	859	-	MD 0.02 lower (0.21 lower to 0.16 higher)	HIGH	IMPORTANT
Growth (weight), ≤7 days betwe	een repeat c	ourses,	≥1 repeat courses,	, IM betameth	asone, ≤12 mg per c	ourse (follow-up	2 years; ı	measured	with: kil	ograms)		
1 (Crowther 2006)			no serious inconsistency	no serious indirectness	no serious imprecision	none	524	536	-	MD 0 higher (0.23 lower to 0.23 higher)	HIGH	IMPORTANT
Growth (weight), ≤7 days betwe	een repeat c	ourses,	≥1 repeat courses	, IM betameth	asone, >12 mg to 24	mg per course (	follow-up	2 years; n	neasured	d with: kilo	grams)	
1 (Wapner 2006)	randomised trials		no serious inconsistency	no serious indirectness	no serious imprecision	none	206	195	-	MD 0.2 lower (0.72 lower to 0.32 higher)	MODERATE	IMPORTANT

	C	Quality assessment	t			No of p	oatients	Ef	fect		
Design	Risk of bias	Inconsistency	Indirectness	Imprecision	Other considerations	Repeat courses	Single course)			Quality	Importance
trials	serious				none	115	128	-	MD 0 higher (0.38 lower to 0.38 higher)	HIGH	IMPORTANT
overall estin	nate (fol	low-up 2 years; me	easured with:	cm)							
					none	845	859	-	MD 0.05 lower (0.22 lower to 0.12 higher)	HIGH	IMPORTANT
≤7 days bet	ween rej	oeat courses, ≥1 re	peat courses	, IM betamethasone,	≤12 mg per cour	se (follow	∕-up 2 yea	rs; meas	ured with:	cm)	
			no serious indirectness	no serious imprecision	none	524	536	-	MD 0 higher (0.21 lower to 0.21 higher)	HIGH	IMPORTANT
≤7 days bet	ween rep	oeat courses, ≥1 re	peat courses	, IM betamethasone,	>12 mg to 24 mg	per cour	se (follow	-up 2 yea	ars; meası	ıred with: cm)	
randomised trials					none	115	128	-	MD 0.2 lower (0.65 lower to 0.25 higher)	MODERATE	IMPORTANT
	randomised trials  overall estinated trials  overall estinated trials  overall estinated trials  overall estinated trials	Pesign Risk of bias  randomised no serious risk of bias  overall estimate (fol randomised no trials serious risk of bias  ≤7 days between reprandomised no serious risk of bias  ≤7 days between reprandomised serious risk of bias	Tandomised no no serious inconsistency  randomised no no serious inconsistency risk of bias   Tandomised no no serious inconsistency risk of bias  Tandomised no no serious inconsistency risk of bias   Tandomised no no serious inconsistency risk of bias  Tandomised no no serious inconsistency risk of bias  Tandomised no no serious inconsistency risk of bias  Tandomised serious risk of bias	randomised no trials serious inconsistency indirectness inconsistency indirectness inconsistency indirectness inconsistency indirectness indirectness inconsistency indirectness indirectness inconsistency indirectness indirectness inconsistency indirectness indirectness indirectness inconsistency indirectness indirectness inconsistency indirectness inconsistency inconsistency indirectness inconsistency indirectness inconsistency indirectness inconsistency indirectness inconsistency indirectness inconsistency indirectness inconsistency inconsistency indirectness indirectness indirectness indirectness inconsistency indirectness indirectness inconsistency indirectness indirectness inconsistency indirectness	Design       Risk of bias       Inconsistency       Indirectness       Imprecision         randomised no trials       no serious serious risk of bias       no serious inconsistency       no serious indirectness       no serious imprecision         **Todays between repeat courses, of bias       no serious inconsistency       no serious indirectness       no serious indirectness       no serious indirectness         **Todays between repeat courses, ≥1 repeat courses, IM betamethasone, risk of bias       no serious inconsistency indirectness       no serious indirectness         **S7 days between repeat courses, ≥1 repeat courses, IM betamethasone, randomised serious² no serious       no serious indirectness       imprecision	Design Risk of bias Inconsistency Indirectness Imprecision Other considerations  randomised no trials serious inconsistency risk of bias inconsistency risk of bias no serious indirectness imprecision  randomised no no serious no serious inconsistency risk of bias no serious inconsistency risk of bias no serious inconsistency risk of bias no serious indirectness imprecision  S7 days between repeat courses, ≥1 repeat courses, IM betamethasone, ≤12 mg per cour randomised no no serious inconsistency risk of bias no serious indirectness imprecision  S7 days between repeat courses, ≥1 repeat courses, IM betamethasone, ≤12 mg per cour indirectness imprecision  S7 days between repeat courses, ≥1 repeat courses, IM betamethasone, >12 mg to 24 mg randomised serious² no serious no	Design       Risk of bias       Inconsistency       Indirectness       Imprecision       Other considerations       Repeat courses         randomised no trials       no serious serious inconsistency risk of bias       no serious indirectness       no serious imprecision       none       115         115       115       115       115       115       115         116       117       115       115       115       115         117       115 </td <td>Design       Risk of bias       Inconsistency       Indirectness       Imprecision       Other considerations       Repeat courses       Single course)         randomised no trials       no serious inconsistency risk of bias       no serious indirectness       no serious indirectness       no serious indirectness       no serious inconsistency risk of bias       no serious inconsistency risk of bias       no serious indirectness       no serious indirectness       no serious indirectness       no serious inconsistency risk of bias       no serious inconsistency risk of bias       no serious inconsistency risk of bias       no serious indirectness imprecision       no serious inconsistency risk of bias       115       128</td> <td>Design Risk of bias Inconsistency Indirectness Imprecision Other considerations courses Single (95% Ci)  randomised no no serious inconsistency risk of bias Inconsistency risk of bias Inconsistency risk of bias Inconsistency risk of bias Inconsistency indirectness imprecision Inconsistency risk of bias Inconsistency repeat courses, ≥1 repeat courses, IM betamethasone, &gt;12 mg to 24 mg per course (follow-up 2 years) repeat courses, ≥1 repeat courses, IM betamethasone, &gt;12 mg to 24 mg per course (follow-up 2 years) repeat repeat courses, ≥1 repeat courses, IM betamethasone, &gt;12 mg to 24 mg per course (follow-up 2 years) repeat repeat courses, ≥1 repeat courses, IM betamethasone, &gt;12 mg to 24 mg per course (follow-up 2 years) repeat repeat courses, ≥1 repeat courses, IM betamethasone, &gt;12 mg to 24 mg per course (follow-up 2 years) repeat repeat courses, ≥1 repeat courses, IM betamethasone, &gt;12 mg to 24 mg per course (follow-up 2 years) repeat repeat courses, ≥1 repeat courses, IM betamethasone, &gt;12 mg to 24 mg per course (follow-up 2 years) repeat repeat courses, ≥1 repeat courses, IM betamethasone, &gt;12 mg to 24 mg per course (follow-up 2 years) repeat repeat courses, ≥1 repeat courses, IM betamethasone, &gt;12 mg to 24 mg per course (follow-up 2 years) repeat repeat courses, ≥1 repeat courses, IM betamethasone, &gt;12 mg to 24 mg per course (follow-up 2 years) repeat courses, ≥1 rep</td> <td>  Design   Risk of blas   Inconsistency   Indirectness   Imprecision   Other considerations   Repeat courses   Courses   Courses   Relative courses   Relative courses   Repeat courses   Relative courses</td> <td>Design Risk of blas Inconsistency Indirectness Imprecision Other considerations Courses Course (95% CI)  Trandomised no no serious serious inconsistency risk of blas no serious indirectness imprecision  Trandomised no no serious serious inconsistency risk of blas no serious indirectness imprecision  Trandomised no no serious inconsistency risk of blas no serious indirectness imprecision  Trandomised no no serious inconsistency risk of blas no serious indirectness imprecision  Trandomised no no serious inconsistency risk of blas no serious indirectness imprecision  Trandomised no no serious inconsistency risk of blas no serious indirectness imprecision  Trandomised no no serious inconsistency risk of blas no serious indirectness imprecision  Trandomised no no serious inconsistency risk of blas no serious indirectness imprecision  Trandomised no no serious inconsistency risk of blas no serious indirectness imprecision  Trandomised serious no serious inconsistency risk of blas no serious indirectness imprecision  Trandomised serious no serious indirectness imprec</td>	Design       Risk of bias       Inconsistency       Indirectness       Imprecision       Other considerations       Repeat courses       Single course)         randomised no trials       no serious inconsistency risk of bias       no serious indirectness       no serious indirectness       no serious indirectness       no serious inconsistency risk of bias       no serious inconsistency risk of bias       no serious indirectness       no serious indirectness       no serious indirectness       no serious inconsistency risk of bias       no serious inconsistency risk of bias       no serious inconsistency risk of bias       no serious indirectness imprecision       no serious inconsistency risk of bias       115       128	Design Risk of bias Inconsistency Indirectness Imprecision Other considerations courses Single (95% Ci)  randomised no no serious inconsistency risk of bias Inconsistency risk of bias Inconsistency risk of bias Inconsistency risk of bias Inconsistency indirectness imprecision Inconsistency risk of bias Inconsistency repeat courses, ≥1 repeat courses, IM betamethasone, >12 mg to 24 mg per course (follow-up 2 years) repeat courses, ≥1 repeat courses, IM betamethasone, >12 mg to 24 mg per course (follow-up 2 years) repeat repeat courses, ≥1 repeat courses, IM betamethasone, >12 mg to 24 mg per course (follow-up 2 years) repeat repeat courses, ≥1 repeat courses, IM betamethasone, >12 mg to 24 mg per course (follow-up 2 years) repeat repeat courses, ≥1 repeat courses, IM betamethasone, >12 mg to 24 mg per course (follow-up 2 years) repeat repeat courses, ≥1 repeat courses, IM betamethasone, >12 mg to 24 mg per course (follow-up 2 years) repeat repeat courses, ≥1 repeat courses, IM betamethasone, >12 mg to 24 mg per course (follow-up 2 years) repeat repeat courses, ≥1 repeat courses, IM betamethasone, >12 mg to 24 mg per course (follow-up 2 years) repeat repeat courses, ≥1 repeat courses, IM betamethasone, >12 mg to 24 mg per course (follow-up 2 years) repeat repeat courses, ≥1 repeat courses, IM betamethasone, >12 mg to 24 mg per course (follow-up 2 years) repeat courses, ≥1 rep	Design   Risk of blas   Inconsistency   Indirectness   Imprecision   Other considerations   Repeat courses   Courses   Courses   Relative courses   Relative courses   Repeat courses   Relative courses	Design Risk of blas Inconsistency Indirectness Imprecision Other considerations Courses Course (95% CI)  Trandomised no no serious serious inconsistency risk of blas no serious indirectness imprecision  Trandomised no no serious serious inconsistency risk of blas no serious indirectness imprecision  Trandomised no no serious inconsistency risk of blas no serious indirectness imprecision  Trandomised no no serious inconsistency risk of blas no serious indirectness imprecision  Trandomised no no serious inconsistency risk of blas no serious indirectness imprecision  Trandomised no no serious inconsistency risk of blas no serious indirectness imprecision  Trandomised no no serious inconsistency risk of blas no serious indirectness imprecision  Trandomised no no serious inconsistency risk of blas no serious indirectness imprecision  Trandomised no no serious inconsistency risk of blas no serious indirectness imprecision  Trandomised serious no serious inconsistency risk of blas no serious indirectness imprecision  Trandomised serious no serious indirectness imprec

		Ó	Quality assessment	ı			No of p	oatients	Ef	fect		
No of studies	Design	Risk of bias	Inconsistency	Indirectness	Imprecision	Other considerations	Repeat courses	Single	Relative (95% CI)	Absolute	Quality	Importance
1 (Peltoniemi 2007)	randomised trials			no serious indirectness	no serious imprecision	none	206	195	-	MD 0.1 lower (0.46 lower to 0.26 higher)	HIGH	IMPORTANT

<sup>\*</sup> IVH reported by study authors either without specifying grades or where grades III-IV was reported separately MD: mean difference; POR: peto odds ratio; RD: risk difference; RR: risk ratio; SD: standard deviation

Table 7: Evidence profile for comparison between repeat course(s) of corticosteroids to single course of corticosteroids (IPD subgroup effect estimates from Crowther 2019)

			Quality assessmen	t			No of patients <sup>1</sup>		Effect		Quality	Importance
No of studies	Design	Risk of bias	Inconsistency <sup>2</sup>	Indirectness	Imprecision	Other considerations	Repeat courses			Absolute		·
Perinatal mortal	lity, GA at 1	st course <	26 weeks									
1 (Crowther 2019)		no serious risk of bias		serious indirectness <sup>3</sup>	serious <sup>4</sup>	none	-	-	RR 0.96 (0.57 to 1.60)	-	LOW	CRITICAL
Perinatal mortal	lity, GA at 1	st course 2	6 to < 28 weeks									

<sup>1 95%</sup> CI crosses the line of no effect

<sup>2</sup> Serious concerns of risk of bias in the evidence contributing to the outcomes as per RoB 2.0

<sup>3 95%</sup> CI crosses the line of no effect and is subjectively wide

<sup>4 95%</sup> CI crosses 2 MIDs

<sup>5 95%</sup> CI crosses 1 MID

<sup>6</sup> Sample size <200

<sup>7</sup> Serious heterogeneity

<sup>8 95%</sup> CI crosses 2 MIDs (+/-0.5x control group SD, for 'birthweight, ≤ 7 days between repeat courses, 1 repeat IV methylprednisolone, > 24 mg/ week' = +/-279.25)

			Quality assessmen	t			No of patients <sup>1</sup>		Effect		Quality	Importance
No of studies	Design	Risk of bias	Inconsistency <sup>2</sup>	Indirectness	Imprecision	Other considerations	Repeat courses		Relative (95% CI)	Absolute		
1 (Crowther 2019)	randomised trials	no serious risk of bias	N/A	serious indirectness <sup>3</sup>	serious <sup>4</sup>	none	-	-	RR 0.93 (0.61 to 1.43)	-	LOW	CRITICAL
Perinatal mortal	lity, GA at 1	st course 2	8 to < 30 weeks									
1 (Crowther 2019)	randomised trials	no serious risk of bias	N/A	serious indirectness <sup>3</sup>	serious <sup>4</sup>	none	-	-	RR 1.17 (0.69 to 1.98)	-	LOW	CRITICAL
Perinatal morta	lity, GA at 1	st course 3	0 to < 32 weeks									
1 (Crowther 2019)	randomised trials	no serious risk of bias	N/A	serious indirectness <sup>3</sup>	serious <sup>4</sup>	none	-	-	RR 1.05 (0.52 to 2.15)	-	LOW	CRITICAL
Perinatal mortal	lity, GA at 1	st course 3	2 to < 34 weeks									
1 (Crowther 2019)	randomised trials	no serious risk of bias	N/A	serious indirectness <sup>3</sup>	serious <sup>4</sup>	none	-	-	RR 0.69 (0.18 to 2.60)	-	LOW	CRITICAL
Perinatal mortal	lity, Interval	between co	ourses: single repea	t course								
1 (Crowther 2019)	randomised trials	no serious risk of bias	N/A	serious indirectness <sup>3</sup>	serious <sup>4</sup>	none	-	-	RR 1.28 (0.90 to 1.84)	-	LOW	CRITICAL
Perinatal mortal	lity, ≤7 days	between re	epeat courses									
1 (Crowther 2019)	randomised trial	no serious risk of bias	N/A	serious indirectness <sup>3</sup>	very serious <sup>5</sup>	none	-	-	RR 1.48 (0.71 to 3.09)	-	VERY LOW	CRITICAL
	lity, 8 to ≤14	days between	een repeat courses									

			Quality assessmen	t			No of patients <sup>1</sup>		Effect		Quality	Importance
No of studies	Design	Risk of bias	Inconsistency <sup>2</sup>	Indirectness	Imprecision	Other considerations	Repeat courses			Absolute		
Crowther 2019)	randomised trial	no serious risk of bias	N/A	serious indirectness <sup>3</sup>	serious <sup>4</sup>	none	-	-	RR 0.52 (0.26 to 1.03)	-	LOW	CRITICAL
erinatal mortal	ity, Reason	the womar	n was considered to	be at risk of F	PTLB: cervic	al incompetence	9					
Crowther 2019)	randomised trials	no serious risk of bias	N/A	serious indirectness <sup>3</sup>	very serious <sup>5</sup>	none	-	-	RR 1.48 (0.71 to 3.09)	-	VERY LOW	CRITICAL
erinatal mortal	ity, Reason	the womar	n was considered to	be at risk of F	PTLB: preter	m premature ruj	pture of me	embrane	es			
Crowther 2019)	randomised trials	no serious risk of bias	N/A	serious indirectness <sup>3</sup>	serious <sup>4</sup>	none	-	-	RR 1.01 (0.68 to 1.51)	-	LOW	CRITICAL
erinatal mortal	lity, Reason	the womar	n was considered to	be at risk of F	PTLB: preter	m labour						
Crowther 2019)	randomised				serious <sup>4</sup>	none	-	-	RR 1.28 (0.86 to 1.9)	-	LOW	CRITICAL
erinatal mortal	ity, Reason	the womar	n was considered to	be at risk of F	PTLB: multi-f	etal pregnancy						
Crowther 2019)	randomised trials	no serious risk of bias	N/A	serious indirectness <sup>3</sup>	serious <sup>4</sup>	none	-	-	RR 1.38 (0.79 to 2.41)	-	LOW	CRITICAL
erinatal mortal	ity, Overall	total dose	of repeat courses ≤1	2 mg								
Crowther 2019)	randomised trials	no serious risk of bias	N/A	serious indirectness <sup>3</sup>	very serious <sup>5</sup>	none	÷	-	RR 1.85 (0.99 to 3.46)	-	VERY LOW	CRITICAL
erinatal mortal	ity, Overall	total dose	of repeat courses >1	2-24 mg								
	randomised trials	no serious risk of bias	N/A	serious indirectness <sup>3</sup>	serious <sup>4</sup>	none	-	-	RR 0.88 (0.60 to 1.29)	-	LOW	CRITICAL

			Quality assessmen	nt			No of patients <sup>1</sup>		Effect		Quality	Importance
No of studies	Design	Risk of bias	Inconsistency <sup>2</sup>	Indirectness	Imprecision	Other considerations	Repeat courses	_	Relative (95% CI)	Absolute		
(Crowther 2019)												
Perinatal morta	lity, Overall	total dose	of repeat courses >2	4-48 mg								
1 (Crowther 2019)	trials	no serious risk of bias	N/A	serious indirectness <sup>3</sup>	no serious imprecision	none	-	-	RR 0.33 (0.15 to 0.72)	-	MODERATE	CRITICAL
Perinatal morta	lity, Overall	total dose	of repeat courses > 4	48 mg								
1 (Crowther 2019)	trials	no serious risk of bias	N/A	serious indirectness <sup>3</sup>	very serious <sup>5</sup>	none	-	-	RR 2.11 (0.87 to 5.11)	-	VERY LOW	CRITICAL
Chronic lung di	sease, GA a	nt 1st cours	e <26 weeks									
1 (Crowther 2019)	trials	no serious risk of bias	N/A	no serious indirectness	serious <sup>4</sup>	none	-	-	RR 1.01 (0.76 to 1.36)	-	MODERATE	IMPORTANT
` Chronic lung di	sease, GA a	it 1st cours	e 26 to <28 weeks									
1 (Crowther 2019)		no serious risk of bias		no serious indirectness	serious <sup>4</sup>	none	-	-	RR 1.18 (0.88 to 1.59)	-	MODERATE	IMPORTANT
Chronic lung di	sease, GA a	nt 1st cours	e 28 to <30 weeks									
1 (Crowther 2019)	randomised trials	no serious risk of bias	N/A	no serious indirectness	serious <sup>4</sup>	none	-	-	RR 0.87 (0.53 to 1.4)	-	MODERATE	IMPORTANT
Chronic lung di	sease, GA a	it 1st cours	e 30 to <32 weeks									
1 (Crowther 2019)	randomised trials	no serious risk of bias	N/A	no serious indirectness	serious <sup>4</sup>	none	-	-	0.69 (0.29 to 1.64)	-	MODERATE	IMPORTANT

			Quality assessmer	nt			No of patients <sup>1</sup>		Effect		Quality	Importance
No of studies	Design	Risk of bias	Inconsistency <sup>2</sup>	Indirectness	Imprecision	Other considerations	Repeat courses	_	Relative (95% CI)	Absolute		
hronic lung di	sease, GA a	t 1st cours	e 32 to <34 weeks									
Crowther 2019)	randomised trials	no serious risk of bias	N/A	no serious indirectness	very serious <sup>5</sup>	none	-	-	RR 0.55 (0.04 to 7.73)	-	LOW	IMPORTANT
hronic lung di	sease, No. o	of repeat co	urses =1									
Crowther 2019)	randomised trials	no serious risk of bias	N/A	no serious indirectness	serious <sup>4</sup>	none	-	-	RR 1.01 (0.79 to 1.28)	-	MODERATE	IMPORTANT
hronic lung di	sease, No. o	of repeat co	urses =2 to 3									
Crowther 2019)	randomised trials	no serious risk of bias	N/A	no serious indirectness	serious <sup>4</sup>	none	-	-	RR 1.08 (0.74 to 1.58)	-	MODERATE	IMPORTANT
hronic lung di	sease, No. o	of repeat co	urses =4 to 5									
Crowther 2019)	randomised trials	no serious risk of bias	N/A	no serious indirectness	serious <sup>4</sup>	none	-	-	RR 0.56 (0.27 to 1.18)	-	MODERATE	IMPORTANT
hronic lung di	sease, No. o	of repeat co	urses =6 or more									
Crowther 2019)	randomised trials	no serious risk of bias	N/A	no serious indirectness	very serious <sup>5</sup>	none	-	-	RR 1.73 (0.45 to 6.67)	-	LOW	IMPORTANT
hronic lung di	sease, Reas	on the won	nan was considered	to be at risk	of PTLB: cer	vical incompete	nce					
Crowther 2019)	randomised trials	no serious risk of bias	N/A	no serious indirectness	serious <sup>4</sup>	none	-	-	RR 0.72 (0.38 to 1.36)	-	MODERATE	IMPORTANT

			Quality assessmen	t			No of patients <sup>1</sup>		Effect		Quality	Importance
No of studies	Design	Risk of bias	Inconsistency <sup>2</sup>	Indirectness	Imprecision	Other considerations	Repeat courses		Relative (95% CI)	Absolute		
1 (Crowther 2019)	trials	I no serious risk of bias		no serious indirectness	serious <sup>4</sup>	none	-	-	RR 0.94 (0.70 to 1.27)	-	MODERATE	IMPORTANT
Chronic lung di	sease, Reas	son the wor	man was considered	to be at risk o	of PTLB: pre	term labour						
1 (Crowther 2019)	trials	Ino serious risk of bias		no serious indirectness	serious <sup>4</sup>	none	-	-	RR 1.26 (0.77 to 2.06)	-	MODERATE	IMPORTANT
Chronic lung di	sease, Reas	son the wor	man was considered	to be at risk o	of PTLB: mu	lti-fetal pregnan	су					
1 (Crowther 2019)	trials	I no serious risk of bias		no serious indirectness	serious <sup>4</sup>	none	-	-	RR 1.09 (0.70 to 1.68)	-	MODERATE	IMPORTANT
Chronic lung di	sease, Ovei	rall total do	se of repeat courses	≤12 mg								
1 (Crowther 2019)	randomised trials	I no serious risk of bias		no serious indirectness	serious <sup>4</sup>	none	-	-	RR 1.05 (0.74 to 1.48)	-	MODERATE	IMPORTANT
Chronic lung di	sease, Ovei	rall total do	se of repeat courses	>12-24 mg								
1 (Crowther 2019)	trials	I no serious risk of bias		no serious indirectness	serious <sup>4</sup>	none	-	-	RR 0.92 (0.68 to 1.26)	-	MODERATE	IMPORTANT
Chronic lung di	sease, Ovei	rall total do	se of repeat courses	>24-48 mg								
1 (Crowther 2019)	trials	Ino serious risk of bias		no serious indirectness	serious <sup>4</sup>	none	-	-	RR 1.09 (0.71 to 1.68)	-	MODERATE	IMPORTANT
Chronic lung di	sease, Ove	rall total do	se of repeat courses	>48 mg								
1	randomised trials	l no serious risk of bias		no serious indirectness	serious <sup>4</sup>	none	-	-	RR 0.80 (0.42 to 1.52)	-	MODERATE	IMPORTANT

			Quality assessmen	nt			No of patients <sup>1</sup>		Effect		Quality	Importance
No of studies	Design	Risk of bias	Inconsistency <sup>2</sup>	Indirectness	Imprecision	Other considerations	Repeat courses		Relative (95% CI)	Absolute		
(Crowther 2019)												
Birthweight, GA	at 1st cour	se <26; me	asured with: z-score	s								
1 (Crowther 2019)	randomised trials	no serious risk of bias	N/A	no serious indirectness		none	-	-	-	MD 0.31 lower (0.49 lower to 0.12 lower)	HIGH	IMPORTANT
Birthweight, GA	at 1st cour	se 26 to <2	8; measured with: z-	scores								
1 (Crowther 2019)	randomised trials	no serious risk of bias	N/A	no serious indirectness	no serious imprecision	none	-	-	-	MD 0.21 lower (0.32 lower to 0.09 lower)	HIGH	IMPORTANT
Birthweight, GA	at 1st cour	se 28 to <3	0; measured with: z-	scores								'
1 (Crowther 2019)	randomised trials					none	-	-	-	MD 0.13 lower (0.24 lower to 0.02 lower)	HIGH	IMPORTANT
Birthweight, GA	at 1st cour	se 30 to <3	2; measured with: z-	scores								
1 (Crowther 2019)	randomised trials	no serious risk of bias	N/A	no serious indirectness	no serious imprecision	none	-	-	-	MD 0.03 lower (0.14 lower to 0.07 higher)	HIGH	IMPORTANT

			Quality assessmen	t			No of patients <sup>1</sup>		Effect		Quality	Importance
No of studies	Design	Risk of bias	Inconsistency <sup>2</sup>	Indirectness	Imprecision	Other considerations	Repeat courses		Relative (95% CI)	Absolute		·
irthweight, GA	at 1st cour	se 32 to <34	4; measured with: z-	scores								
Crowther 2019)	randomised trials	no serious risk of bias	N/A	no serious indirectness		none	-	-	-	MD 0.02 lower (0.19 lower to 0.16 higher)	HIGH	IMPORTANT
irthweight, No	of repeat c	ourses =1;	measured with: z-so	ores								
	randomised trials	no serious risk of bias	N/A	no serious indirectness	no serious imprecision	none	-	-	-	MD 0.09 lower (0.18 lower to 0.01 lower)	HIGH	IMPORTANT
irthweight, No	of repeat o	ourses =2 t	o 3; measured with:	z-scores								
	randomised trials	no serious risk of bias	N/A	no serious indirectness		none	-	-	-	MD 0.03 lower (0.13 lower to 0.08 lower)	HIGH	IMPORTANT
irthweight, No	of repeat o	ourses =4 t	o 5; measured with:	z-scores								
Crowther 2019)	randomised trials	no serious risk of bias	N/A	no serious indirectness		none	-	-	-	MD 0.26 lower (0.40 lower to 0.11 lower)	HIGH	IMPORTANT

			Quality assessmen	t			No of patients <sup>1</sup>		Effect		Quality	Importance
No of studies	Design	Risk of bias	Inconsistency <sup>2</sup>	Indirectness	Imprecision	Other considerations	Repeat courses		Relative (95% CI)	Absolute		
1 (Crowther 2019)	randomised trials	no serious risk of bias	N/A	no serious indirectness		none	-	-	-	MD 0.57 lower (0.83 lower to 0.32 lower)	HIGH	IMPORTANT
Birthweight, Int	erval betwe	en courses:	: single course; mea	sured with: z	scores							
1 (Crowther 2019)	randomised trials	no serious risk of bias	N/A	no serious indirectness		none	-	-	-	MD 0.14 lower (0.24 lower to 0.04 lower)	HIGH	IMPORTANT
Birthweight, Into	erval betwe	en courses	≤7 days; measured v	with: z-scores	<b>;</b>							
	randomised trials	no serious risk of bias	N/A	no serious indirectness		none	-	-	F	MD 0.18 lower 0.29 lower to 0.07 lower)	HIGH	IMPORTANT
Birthweight, Int	erval betwe	en courses	≥8 days; measured v	with: z-scores								
1	randomised				no serious	none	-	-	-	MD 0.08 lower (0.20 lower to 0.03 higher)	HIGH	IMPORTANT
Birthweight (gra	ıms), Reaso	n the woma	an was considered to	be at risk of	PTLB: cervi	cal incompeten	ce; measu	red with	n: grams			
1 (Crowther 2019)	randomised trials	no serious risk of bias	N/A	no serious indirectness		none	-	-	-	MD 122 lower (215	HIGH	IMPORTANT

Quality assessment							No of patients <sup>1</sup>	Effect		Quality	Importance	
No of studies	Design	Risk of bias	Inconsistency <sup>2</sup>	Indirectness	Imprecision	Other considerations	Repeat courses		Relative (95% CI)	Absolute	,	
										lower to 28 lower)		
irthweight (gra	ıms), Reaso	n the woma	an was considered to	o be at risk of	PTLB: prete	erm premature ru	upture of n	nembrar	nes; measured with: g	ırams		
Crowther 2019)		no serious risk of bias	N/A	no serious indirectness	no serious imprecision	none	-	-		MD 100 lower (178 lower to 22 lower)	HIGH	IMPORTANT
irthweight (gra	ams), Reaso	n the woma	an was considered to	o be at risk of	PTLB: prete	erm labour; mea	sured with	: grams				
Crowther 2019)		no serious risk of bias	N/A	no serious indirectness	no serious imprecision	none	-	-	-	MD 134 lower (195 lower to 73 lower)	HIGH	IMPORTANT
sirthweight(gra	ms), Reaso	n the woma	n was considered to	be at risk of	PTLB: multi-	-fetal pregnancy	; measure	d with: g	grams			
	randomised	no serious risk of bias			no serious		-	-	-	MD 100 lower (171 lower to 30 lower)	HIGH	IMPORTANT
irthweight, Ov	erall total de	ose of repe	at courses ≤12 mg; r	measured wit	h: z-scores							
Crowther 2019)		no serious risk of bias	N/A	no serious indirectness		none	-	-	- -	MD 0.10 lower (0.24 lower to 0.04 higher)	HIGH	IMPORTANT

Quality assessment						No of patients <sup>1</sup>	Effect			Quality	Importance	
No of studies	Design	Risk of bias	Inconsistency <sup>2</sup>	Indirectness	Imprecision	Other considerations	Repeat courses	_	Relative (95% CI)	Absolute		
	randomised trials	no serious risk of bias	N/A	no serious indirectness		none	-	-	-	MD 0.05 lower (0.14 lower to 0.05 higher)	HIGH	IMPORTANT
Birthweight, Ov	erall total de	ose of repe	at courses >24-48 m	g; measured	with: z-score	es						
l	randomised				no serious		-	-	-	MD 0.19 lower (0.32 lower to 0.05 lower)	HIGH	IMPORTANT
Birthweight, Ov	erall total de	ose of repe	at courses >48 mg; r	neasured wit	h: z-scores							
1	randomised				no serious	none	-	-	-	MD 0.16 lower (0.27 lower to 0.05 lower)	HIGH	IMPORTANT

MD: mean difference; RR: risk ratio

<sup>1</sup> Number of participants not reported by authors. Effect estimates and 95% CIs reported only 2 Inconsistency could not be assessed 3 Indirectness due to outcome reported as 'Death at any time'

<sup>4 95%</sup> CI crosses the line of no effect

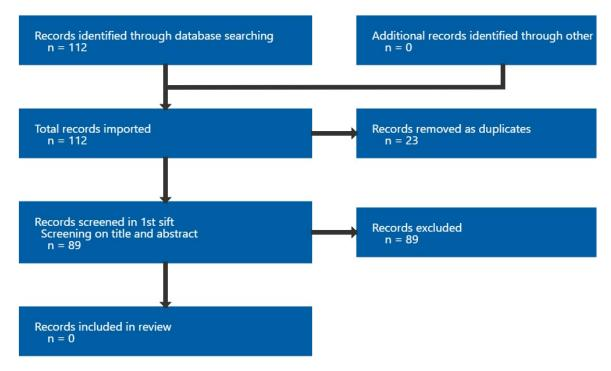
<sup>5 95%</sup> CI crosses the line of no effect and is subjectively wide

#### Appendix G Economic evidence study selection

## Study selection for: What is the effectiveness of repeat courses of maternal corticosteroids for fetal lung maturation in improving preterm neonatal outcomes?

No economic evidence was identified which was applicable to this review question.

Figure 3: Study selection flow chart



#### **Appendix H Economic evidence tables**

Economic evidence tables for review question: What is the effectiveness of repeat courses of maternal corticosteroids for fetal lung maturation in improving preterm neonatal outcomes?

No evidence was identified which was applicable to this review question.

#### Appendix I Economic model

Economic model for review question: What is the effectiveness of repeat courses of maternal corticosteroids for fetal lung maturation in improving preterm neonatal outcomes?

No economic analysis was conducted for this review question.

#### Appendix J Excluded studies

# Excluded studies for review question: What is the effectiveness of repeat courses of maternal corticosteroids for fetal lung maturation in improving preterm neonatal outcomes?

#### **Excluded effectiveness studies**

Table 6: Excluded studies and reasons for their exclusion

Study	Code [Reason]
Abbasalizadeh, Fatemeh, Pouya, Khadijeh, Zakeri, Raana et al. (2020) Prenatal Administration of Betamethasone and Neonatal Respiratory Distress Syndrome in Multifetal Pregnancies: A Randomized Controlled Trial. Current clinical pharmacology 15(2): 164-169	- Intervention not in PICO  Intervention is a single course of corticosteroids
Asztalos EV, Murphy KE, Willan AR et al. (2013) Multiple courses of antenatal corticosteroids for preterm birth study: outcomes in children at 5 years of age (MACS-5). JAMA pediatrics 167(12): 1102-1110	- Outcomes not in PICO  Study presents 5 year follow-up outcomes of a study included in Crowther 2019 (Murphy 2008)
Cartwright, R., Crowther, C., Harding, J. et al. (2019) Influence of fetal growth restriction on neurocognitive function after repeat antenatal betamethasone: Secondary analysis of a randomised trial. Journal of Paediatrics and Child Health 55(supplement1): 12-13	- Conference abstract
Deshmukh, M. and Patole, S. (2020) Antenatal corticosteroids for impending late preterm (34-36+6 weeks) deliveries-current evidence from RCTS. Journal of Paediatrics and Child Health 56(suppl1): 73-74	- Conference abstract
Deshmukh, Mangesh and Patole, Sanjay (2021) Antenatal corticosteroids for impending late preterm (34-36+6 weeks) deliveries-A systematic review and meta-analysis of RCTs. PLoS ONE 16(3march): e0248774	- Intervention not in PICO  Intervention is a single course of corticosteroids
Dorairajan, G., Ontella, V., Bhat, V. et al. (2018) Effect of antenatal dexamethasone on respiratory morbidity of late preterm newborns: A randomized controlled trial. BJOG: An	- Conference abstract

Study	Code [Reason]
International Journal of Obstetrics and Gynaecology 125(supplement1): 67-68	
Dresang, Lee and Hooper-Lane, Christopher (2018) Clinical Inquiries: What are the benefits/risks of giving betamethasone to women at risk of late preterm labor?. The Journal of family practice 67(7): 448-449	- Narrative review
Gubert, Palma, Murphy, Kellie E., Ryu, Michelle et al. (2020) Rescue steroids after administration remote from delivery: A systematic review of the literature. Journal of Obstetrics and Gynaecology Canada 42(5): 676	- Conference abstract
Gupta, P.; Sharma, S.; Kumar, V. (2019) A Randomised Controlled Trial of 12 Hours vs 24 Hours Betamethasone Dosing Interval in Preterm Premature Rupture of Membranes for Prevention of Respiratory Distress Syndrome (RDS) in Neonates. Journal of medical science and clinical research 7(8): 669-674	- Intervention not in PICO  Intervention is a single course of corticosteroids
Hofer, Olivia J., McKinlay, Christopher J. D., Tran, Thach et al. (2021) Antenatal corticosteroids, maternal body mass index and infant morbidity within the ASTEROID trial. The Australian & New Zealand journal of obstetrics & gynaecology 61(3): 380-385	- Intervention not in PICO  Intervention is a single course of corticosteroids
Kashanian, Maryam, Eshraghi, Nooshin, Sheikhansari, Narges et al. (2018) Comparison between two doses of betamethasone administration with 12 hours vs. 24 hours intervals on prevention of respiratory distress syndrome: a randomised trial. Journal of obstetrics and gynaecology: the journal of the Institute of Obstetrics and Gynaecology 38(6): 770-776	- Intervention not in PICO  Intervention is a single course of corticosteroids
McEvoy, Cindy, Schilling, Diane, Spitale, Patricia et al. (2017) Pulmonary function and outcomes in babies randomized to a rescue course of antenatal steroids. Pediatric pulmonology 52(9): 1171-1178	- Outcomes not in PICO
McKinlay, C., Crowther, C. A., Hofer, O. J. et al. (2020) Effect of maternal body mass index on neonatal health following the administration of antenatal corticosteroids. Journal of Paediatrics and Child Health 56(suppl1): 21	- Conference abstract

Study	Code [Reason]
McKinlay, Christopher J. D., Harding, Jane E., Crowther, Caroline A. et al. (2015) Repeat doses of prenatal corticosteroids for women at risk of preterm birth for improving neonatal health outcomes. Cochrane Database of Systematic Reviews 2015(7): cd003935	- Systematic review  More recent systematic review included
Mendez-Figueroa, Hector, Abramovici, Adi, O'Neil, Amy E. et al. (2015) Chorioamnionitis without and with neonatal sepsis: Newborn and infant outcomes. American Journal of Obstetrics and Gynecology 212(1suppl1): S318-S319	- Conference abstract
Mirzamoradi, Masoomeh, Joshaghani, Zahra, Hasani Nejhad, Fatemeh et al. (2020) Evaluation of the effect of antenatal betamethasone on neonatal respiratory morbidity in early-term elective cesarean. Journal of Maternal-Fetal and Neonatal Medicine 33(12): 1994-1999	- Intervention not in PICO  Intervention is a single course of corticosteroids
Mirzamoradi, Masoumeh, Hasani Nejhad, Fatemeh, Jamali, Razyeh et al. (2020) Evaluation of the effect of antenatal betamethasone on neonatal respiratory morbidities in late preterm deliveries (34-37 weeks). Journal of Maternal-Fetal and Neonatal Medicine 33(15): 2533-2540	- Intervention not in PICO  Intervention is a single course of corticosteroids
Mwita, Stanley, Jande, Mary, Katabalo, Deogratias et al. (2021) Reducing neonatal mortality and respiratory distress syndrome associated with preterm birth: a scoping review on the impact of antenatal corticosteroids in lowand middle-income countries. World journal of pediatrics: WJP 17(2): 131-140	- Comparison not in PICO  Participants in control arms in included studies received placebo and did not receive a single course of corticosteroids prior to being randomized
Ninan, Kiran, Morfaw, Frederick, Murphy, Kellie E. et al. (2021) Neonatal and Maternal Outcomes of Lower Versus Standard Doses of Antenatal Corticosteroids for Women at Risk of Preterm Delivery: A Systematic Review of Randomized Controlled Trials. Journal of obstetrics and gynaecology Canada: JOGC = Journal d'obstetrique et gynecologie du Canada: JOGC 43(1): 74-81	- Intervention not in PICO  Intervention is a single course of corticosteroids
Ontela, Vijaya, Dorairajan, Gowri, Bhat, Vishnu B. et al. (2018) Effect of Antenatal Steroids on Respiratory Morbidity of Late Preterm	- Intervention not in PICO  Intervention is a single course of corticosteroids

Study	Code [Reason]
Newborns: A Randomized Controlled Trial. Journal of tropical pediatrics 64(6): 531-538	
Pasquier, Jean-Charles, Claris, Olivier, Rabilloud, Muriel et al. (2019) Intentional early delivery versus expectant management for preterm premature rupture of membranes at 28-32 weeks' gestation: A multicentre randomized controlled trial (MICADO STUDY). European Journal of Obstetrics and Gynecology and Reproductive Biology 233: 30-37	- Intervention not in PICO  Intervention is a single course of corticosteroids
Rasool, A., Farooq, U., Nazir, Q. U. et al. (2017) Efficacy of two regimens of dexamethasone for Management of preterm labour: pilot study. Journal of Ayub Medical College, Abbottabad 29(3): 393-397	- Intervention not in PICO  Intervention is a single course of corticosteroids
Rezaie, M., Soofizadeh, N., Saymari, F. et al. (2016) Comparison of the effect of single versus double doses of Betamethasone on the outcome of preterm neonates: a Clinical trial study. Research journal of pharmaceutical, biological and chemical sciences 7(6): 874-879	- Intervention not in PICO  Intervention is a single course of corticosteroids
Rohwer, A. C.; Oladapo, O. T.; Hofmeyr, G. J. (2020) Strategies for optimising antenatal corticosteroid administration for women with anticipated preterm birth. Cochrane Database of Systematic Reviews	- Intervention not in PICO  Systematic review- included studies evaluate strategies to promote the use of corticosteroids
Schmitz, T. (2016) Prevention of preterm birth complications by antenatal corticosteroid administration. Journal de Gynecologie Obstetrique et Biologie de la Reproduction 45(10): 1399-1417	- Conference abstract
Schmitz, T., Doret, M., Sentilhes, L. et al. (2021) Dose reduction of antenatal betamethasone in women at risk of very preterm delivery (BETADOSE trial). American journal of obstetrics and gynecology 224(2): S723-S724	- Conference abstract
Sela, Hen Y. and Gyamfi-Bannerman, Cynthia (2015) Impact of a 'second course' of antenatal corticosteroids on neonatal outcomes. Reproductive Sciences 22(suppl1): 155a	- Conference abstract
Shaughnessy, Allen F. (2017) Steroids at 34 to 36 Weeks' and Before Term Cesarean	- Conference abstract

Study	Code [Reason]
Decrease Respiratory Distress Syndrome. American family physician 95(4): 257	
Shittu, K., Rabiu, K., Ahmed, S. et al. (2021) Does antenatal corticosteroids reduce respiratory morbidity in late preterm babies?. BJOG: An International Journal of Obstetrics and Gynaecology 128(suppl2): 51-52	- Conference abstract
Uggioni, Maria Laura Rodrigues, Colonetti, Tamy, Grande, Antonio Jose et al. (2021) Corticosteroids in Pregnancy for Preventing RDS: Overview of Systematic Reviews. Reproductive sciences (Thousand Oaks, Calif.)	- Comparison not in PICO  Participants in control arms in included studies received placebo and did not receive a single course of corticosteroids prior to being randomized
Viteri, Oscar A., Blackwell, Sean C., Chauhan, Suneet P. et al. (2016) Antenatal Corticosteroids for the Prevention of Respiratory Distress Syndrome in Premature Twins. Obstetrics and gynecology 128(3): 583-91	- Comparison not in PICO  Participants in control arm did not received placebo and did not receive a single course of corticosteroids prior to randomization
Viteri, Oscar A., Doty, Morgen S., Alrais, Mesk A. et al. (2019) 471: Intended administration of antenatal late preterm steroids: Is a single dose enough?. American Journal of Obstetrics and Gynecology 220(1supplement): 315	- Conference abstract
Yahya, A., Sulayman, H., Abdulkadir, I. et al. (2021) Effect of antenatal corticosteroids in late preterm delivery: A randomised controlled trial. BJOG: An International Journal of Obstetrics and Gynaecology 128(suppl2): 104-105	- Conference abstract

#### **Excluded economic studies**

No economic evidence was identified for this review.

#### Appendix K Research recommendations – full details

Research recommendations for review question: What is the effectiveness of repeat courses of maternal corticosteroids for fetal lung maturation in improving preterm neonatal outcomes?

#### K.1.1 Research recommendation

Is a single repeat dose or a single repeat course (2 doses) of maternal corticosteroids more effective than a single course for preterm neonatal outcomes and longer term outcomes for babies and children, and what is the optimal time interval between completing the initial course (2 doses) and the repeat dose or course?

#### K.1.2 Why this is important

There is evidence for the benefit of maternal corticosteroids on lung maturation in babies born preterm. Some evidence comparing a single course to repeat courses was identified and there is still a lack of clarity over the long-term benefits or harms of a single repeat course. It is also not known if a single repeat dose of corticosteroids would be as effective as a repeat course (2 doses), and the optimal time interval between doses, which may depend on gestational age.

#### K.1.3 Rationale for research recommendation

Table 7: Research recommendation rationale

Importance to 'patients' or the population	Maternal corticosteroids are part of standard antenatal management in women considered to be at high risk of giving birth prematurely and it is important they are used in the most effective way to optimise outcomes for women and babies.
Relevance to NICE guidance	The preterm labour and birth guideline (NG25) needs to be updated to provide clear advice to clinicians on when and how to administer repeat doses or courses of maternal corticosteroids.
Relevance to the NHS	The outcome would affect the short and long term health implications of preterm babies
National priorities	High – saving babies lives includes interventions to improve care in cases of preterm birth
Current evidence base	The current evidence does not provide enough information to define the most effective dose (for example, is a single dose sufficient or is a repeat course required) or timing of repeat maternal corticosteroids.
Equality considerations	None known

#### K.1.4 Modified PICO table

Table 8: Research recommendation modified PICO table

Population	Women between 24 and 34 weeks who have received a course of corticosteroids more than 7 days ago and are at risk of preterm birth within the next 48 hours.
Intervention	Single repeat dose of corticosteroids

	0: 1
	Single repeat course (2 doses) of corticosteroids
Comparator	No further corticosteroids
Outcome	Perinatal mortality
	<ul> <li>Acute respiratory distress (for example, need for oxygen or non- invasive/invasive ventilation)</li> </ul>
	Neurodevelopmental outcomes up to 10 years
	Neonatal admission
	Intraventricular haemorrhage
	<ul> <li>Chronic lung disease (for example, BPD, oxygen dependency at 36 weeks)</li> </ul>
	Birthweight
	Growth outcomes up to 10 years
Study design	Cross-sectional study design
Timeframe	Long-term follow (ideally up to 10 years)
Additional information	Stratify results by gestational age and interval between initial course and repeat dose or course

BPD: bronchopulmonary dysplasia