Final

Major trauma: service delivery

Major trauma services: service delivery for major trauma

NICE Guideline NG40

Appendices G – J

February 2016

Final

Commissioned by the National Institute for Health and Care Excellence











Disclaimer

Those responsible and accountable for commissioning trauma services should take this guideline fully into account. However, this guideline does not override the need for, and importance of, using professional judgement to make decisions appropriate to the circumstances.

Copyright

National Clinical Guideline Centre, 2016

Funding

National Institute for Health and Care Excellence

Contents

Appendices	5
Appendix G: Clinical evidence tables	
Appendix H: GRADE tables	56
Appendix I: Forest plots	69
Appendix J: Excluded clinical studies	80
References	89

Appendices

Appendix G: Clinical evidence tables

G.1 Pre hospital triage to the appropriate destination

Table 1: Cheung 2013 44

Study	Cheung 2013 ⁴⁴
Study type	Retrospective diagnostic cohort study (Trauma Registry)
Number of studies (number of participants	701
Countries and Settings	TARN registered hospitals; UK
Funding	None reported
Duration of study	5 years
Age, gender, ethnicity	(M:F) 2:1; Age: Not reported; Ethnicity: Not reported
Patient characteristics	People aged below 16 sustaining injury or trauma and admitted to a receiving unit direct from the scene of the incident.
Index test	UK Trauma Tools: East Midlands, London, North West, Northern, South West London, Wessex, Pediatric Trauma Score
Reference standard	Later clinical confirmation of Major Trauma: ISS >15
Results: TP:223, 221, 214, 209, 202, 177, 90 FP:391, 339, 377, 363, 75, 250, 33 FN:7, 9, 16, 21, 28, 53, 140 TN: 80,132, 94, 108, 396, 221, 438	
Sensitivity: 0.97, 0.96, 0.93, 0.91, 0.88, 0.77, 0.39	

Study	
	Cheung 2013 44

Specificity: 0.17, 0.28,0.20, 0.23, 0.41, 0.47, 0.93 PPV: 0.36, 0.39, 0.36, 0.37, 0.42, 0.42, 0.74 NPV: 0.91, 0.93, 0.86, 0.85, 0.87, 0.81, 0.76

Table 2: Dinh 2012⁸⁶

Study	Dinh 2012 ⁸⁶
Study type	Retrospective observational study (Trauma Registry)
Number of studies (number of participants	2664
Countries and Settings	Sydney (urban city) Australia, Pre-hospital (Major Trauma Centre)
Funding	None reported
Duration of study	1 year
Age, gender, ethnicity	Non Major Trauma (non-MT): (M:F) 1:1; (Mean Age, SD) 57 (24); Gender: Not reported Major Trauma (MT): (M:F) 3:1; (Mean Age, SD) 42 (19); Gender: Not reported
Patient characteristics	All adult (>15) years old patients who were transported directly by the Ambulance Service of New South Wales(ASNSW) because of injury
Index test	ACS-SCOT: 2006 Triage rule
Reference standard	Later clinical confirmation of Major Trauma: Death, ISS>15
Results: TP: 180 FP: 587 FN: 105 TN: 1792	

Study	Dinh 2012 ⁸⁶
Sensitivity: 0.63	
Sensitivity: 0.63 Specificity: 0.75	
PPV: 0.23	
NPV 0.94	

Table 3: Do 2014 87

Study	Do 2014 ⁸⁷
Study type	Retrospective observational study (Trauma Registry)
Number of studies (number of participants	1934
Countries and Settings	Denmark; Trauma Network - Tertiary hospitals and level 1 trauma centres
Funding	TrygFonden (Private Philantropy)
Duration of study	1 and 5 months
Age, gender, ethnicity	Adult Population: (M:F) 2:1; (Mean Age, Range) 36 (22-51); Ethnicity: Not reported Paediatric Population: (M:F) 1:1; (Mean Age, Range) 10 (6-13); Ethnicity: Not reported
Patient characteristics	All trauma patients aged 79 or less, with a minimum driving distance of 30 minutes to the regional TC, including selfattendees.
Index test	ACS-SCOT: 2006 Triage rule (derivative)
Reference standard	Later clinical confirmation of Major Trauma: ISS>15
Results: TP: 139	
FP: 45	
FN: 43	
TN: 1469	
Sensitivity: 0.76	

Study	Do 2014 ⁸⁷
Specificity: 0.97	
PPV: 0.76 NPV: 0.97	
NPV: 0.97	

Table 4: Ocak 2009 180

Study	Ocak 2009 ¹⁸⁰
Study type	Retrospective observational study (Trauma Registry)
Number of studies (number of participants	302
Countries and Settings	10 trauma centres (3 Level 1 centres) - Holland
Funding	None reported.
Duration of study	1 year
Age, gender, ethnicity	Non Major Trauma (non-MT): (M:F) 1:1; (Mean Age, SD) 59.7 (23.3); Gender: Not reported Major Trauma (MT): (M:F) 2:1; (Mean Age, SD) 48.4 (23.7); Gender: Not reported
Patient characteristics	Adult trauma patients who were transported by ambulance from the accident scene
Index test	ACS-SCOT: 2006 Triage rule
Reference standard	Later clinical confirmation of Major Trauma: ISS>15.
Results:	
TP: 127	
FP:34 FN: 24	
TN: 117	
22/	
Sensitivity: 0.84	
Specificity: 0.77	
PPV: 0.78	

Study	
	Ocak 2009 ¹⁸⁰
NPV: 0.82	

G.2 Receiving trauma teams

Table 5: Eastes **2001**⁹¹

Study	Eastes 2001 ⁹¹
Study type	Before and after study
Number of studies (number of participants)	1 (Total n=4073; POST (2-tiered team) n=2333; PRE (non-tiered team) n=1740)
Countries and setting	Conducted in USA; Setting: Oregon Health Services University (OHSU) a regional Level I trauma centre located in a three-county metropolitan region.
Line of therapy	Not applicable
Duration of study	Intervention time: four years (24 months POST 2-tiered team implementation, 24 months PRE 2-tiered team implementation)
Method of assessment of guideline condition	Adequate method of assessment/diagnosis
Stratum	People treated at a major trauma centre
Subgroup analysis within study	Case-control group of under-triaged and inappropriately activated as MOD instead of FULL.
Inclusion criteria	Trauma patients entered by EMS personnel in the field and transported directly to OHSU
Exclusion criteria	Trauma patients transferred in from other facilities or who arrived in ED by private vehicle
Age, gender and ethnicity	Age - Mean (SD): Only reported for those admitted to hospital – POST (2-tiered team): 35 (19); PRE (non-tiered team): 33 (18). Gender (M:F): Total: 2883/1190; POST (2-tiered team): 1622/711; PRE (2-tiered team): 1261/479. Ethnicity: Not reported
Further population details	
Indirectness of population	No indirectness
Interventions	(n=2333) Intervention 1: Two-tiered system. Post-implementation period (POST): In September 1994 a tiered response protocol was implemented. An emergency medicine physician, using information provided in the radio

Study	Eastes 2001 ⁹¹
	report activated whether the FULL or MOD response.
	• FULL response included staff trauma surgeon, chief trauma resident, staff ED physician, ED resident, staff anaesthesiologist, anaesthesiologist resident, respiratory care practitioner, three ED nurses, ED specialist, radiology technician and transport aid.
	 MOD response omitted the anaesthesiologist, anaesthesiologist resident, respiratory therapist, one nurse and the transportation aid.
	Duration 24 months (January 1, 1996 through December 31, 1997). Concurrent medication/care: None reported
	Further details: Triaging tool 2 (Two-tiered system):
	• FULL trauma protocol triage criteria: airway problems (intubated or attempted intubation), breathing difficulties (respiratory rate <10 or >29 breaths/minute), systolic BP <90mmHg, GCS score <11, penetrating injury to the head, neck or torso, flail chest, paralysis, pelvic instability, amputation proximal to the wrist or ankle, major crush injury to torso or upper thigh (45% of patients in the POST population received triggered this response).
	 MOD trauma protocol triage criteria: GCS score >11 and <13, two or more long bone fractures, fall >20 feet, ejection from vehicle, death in same passenger compartment, extrication time >20 minutes, rollover motor vehicle crash, high-speed motor vehicle crash, auto vs. pedestrian <5mph, special consideration age <5 or >65 years, paramedic discretion (motorcycle crash, all-terrain vehicle, bike crash, significant intrusion/impact, hostile environment, pre-existing medical illness, presence of intoxicants, pregnancy) (55% of patients in the POST population received triggered this response).
	(n=1740) Intervention 2: Non-tiered system. Pre-system period (PRE): Before September 1994 all patients received FULL trauma team activation.
	• FULL response included staff trauma surgeon, chief trauma resident, staff ED physician, ED resident, staff anaesthesiologist, anaesthesiologist resident, respiratory care practitioner, three ED nurses, ED specialist, radiology technician and transport aid.
	Duration 24 months (September 1, 1992 through August 31, 1994). Concurrent medication/care: None reported
	Further details: Triaging tool 1 (non-tiered system):
	• FULL trauma protocol triage criteria only: airway problems (intubated or attempted intubation), breathing difficulties (respiratory rate <10 or >29 breaths/minute), systolic BP <90mmHg, GCS score <11, penetrating injury to the head, neck or torso, flail chest, paralysis, pelvic instability, amputation proximal to the wrist or ankle, major crush injury to torso or upper thigh.

Study	Eastes 2001 ⁹¹
Funding	Funding not stated

RESULTS (NUMBERS ANALYSED) AND RISK OF BIAS FOR COMPARISON: TWO-TIERED versus NON-TIERED

Protocol outcome 1: Mortality @ any time point during study

- Actual outcome for people treated at a major trauma centre: Combination of those who died in ED and those who died after being admitted to hospital during 2 years; POST (2-tiered teams): 103/2333, PRE (non-tiered teams): 109/1740; Risk of bias: High; Indirectness of outcome: No indirectness

Protocol outcome 2: Time in hospital @ any time point during study

- Actual outcome for people treated at a major trauma centre: Hospital length of stay at 2 years; POST (2-tiered teams): mean 5.6 days (SD 6.9); n=1937, PRE (non-tiered teams): mean 6.2 days (SD 8.8); n=1670; Risk of bias: High; Indirectness of outcome: No indirectness

Protocol outcome 3: Time in ED @ any time point during study

- Actual outcome for people treated at a major trauma centre: Length of stay in ED for sub-set of those who were admitted to hospital: POST (2-tiered teams) 1937/2333 (83%); PRE (non-tiered teams) 1670/1740 (96%) during 2 years; Other: Reported as median: POST (2-tiered teams) 1.5 hours; PRE (non-tiered teams) 0.7 hours (p=0.000); Risk of bias: Very high; Indirectness of outcome: No indirectness

Protocol outcome 4: Time to definitive care @ any time point during study

- Actual outcome for people treated at a major trauma centre: Time to OR for sub-set of those who were admitted to hospital: POST (2-tiered teams) 1937/2333 (83%); PRE (non-tiered teams) 1670/1740 (96%) during 2 years; Other: Reported as median: POST (2-tiered teams) 1.3 hours; PRE (non-tiered teams) 1.0 hours (p = 0.000); Risk of bias: Very high; Indirectness of outcome: No indirectness
- Actual outcome for people treated at a major trauma centre: Time to ICU for sub-set of those who were admitted to hospital: POST (2-tiered teams) 1937/2333 (83%); PRE (non-tiered teams) 1670/1740 (96%) during 2 years; Other: Reported as median: POST (2-tiered teams) 1.5 hours; PRE (non-tiered teams) 1.4 hours (p = 0.000); Risk of bias: Very high; Indirectness of outcome: No indirectness

Protocol outcomes not reported by the study	Quality of life; Delays to transfer; Time to CT; Missed/delayed diagnosis of injury; Trauma team member time; Complication rates

Table 6: Kaplan 1997¹⁴⁰

Study	Kaplan 1997 ¹⁴⁰
Study type	Retrospective cohort study

Study	Kaplan 1997 ¹⁴⁰
Number of studies (number of participants)	1 (n=437)
Countries and setting	Conducted in USA
Line of therapy	First-line
Duration of study	Intervention + follow-up: In hospital
Method of assessment of guideline condition	Adequate method of assessment/diagnosis
Stratum	Adults 18 years or older
Subgroup analysis within study	Not applicable
Inclusion criteria	None stated
Exclusion criteria	None stated
Age, gender and ethnicity	Age - Range of means: 43 to 42 years. Gender (M:F): 67.5 to 70% male. Ethnicity: Not reported
Further population details	
Extra comments	All trauma patients admitted to a level 1 trauma facility during two sequential 3 month time periods (1 Jan to 30 June 1995).
Indirectness of population	No indirectness
Interventions	(n=240) Intervention 1: Three-tier system (POST) implementation. The initial top tier (see PRE details in intervention 2 below) was split into two immediate trauma team response categories: category I and II.
	• The responders for each category differ in that the full trauma team (see details in intervention 2 below) responds to category I while the trauma attending and anaesthesia attending are not required to be immediately present for category II patients.
	Duration 3 months (from 1 April to 30 June 1995). Concurrent medication/care: None stated
	Further details: 1. By triaging tool: Triaging tool 2. The criteria for inclusion in category I were based on purely physiological derangements, while those for category II were based on mechanism of injury.
	 Category I triage criteria: Penetrating trauma to head, neck, chest, abdomen, groin and proximal extremities, haemodynamic instability: SBP < 90mmHg, HR > 120 bpm, airway trauma or respiratory distress, GCS < 13, confusion, violence, altered sensorium, paralysis, focal neurological deficit, major amputation. Any patients/situation deemed appropriate by the responsible attending in emergency medicine or trauma (that is, multiple victims).
	• Category II triage criteria: Distal extremity, penetrating injury without vascular compromise, haemodynamic stability with significance mechanism of injury, helicopter transports that do not meet category I criteria, major burns

Study	Kaplan 1997 ¹⁴⁰
	without airway involvement. Any patient/situation deemed appropriate by the responsible emergency medicine or trauma attending (that is, EMS requests a trauma alert but provides no other information).
	 Consultation patients stayed as those not captured by the criteria for the top two tiers.
	(n=197) Intervention 2: Two tiered system. Pre-implementation period (PRE).
	 Trauma alert: The physician component of the trauma service consists of an American College of Surgeons Board certified attending surgeon, a PGY-4 or PGY-5 general surgery resident (who serves as the chief resident on the trauma service) and a PGY-3 and PGy-1 general surgery resident. During the day, a trauma nurse coordinator also attends trauma resuscitations. At night this role is filled by the nurse shift supervisor. Also attending: anaesthetist, operating room charge nurse, respiratory therapist, radiology technician/CT scan technologist, social worker and orderly.
	 Trauma consultation: The EM team initially evaluating the trauma patient is composed of an American College of Emergency Physicians Board attending EM physician, a post-graduate year three EM resident, and/or a post-graduate year one EM intern as well as an ED registered nurse
	Duration 3 months (from 1 Jan to 31 March 1995). Concurrent medication/care: None stated
	Further details: 1. By triaging tool: Triaging tool 1 (Two-tiered system):
	 Patients triaged to immediate evaluation by the trauma team as trauma alerts with criteria based on physiological derangement and/or mechanism of injury: Results from emergency medical services based on mechanisms or vital signs, initial trauma score ≤ 12, request of emergency medicine attending, multiple simultaneous victims.
	 Routine consultation after preliminary emergency medicine staff evaluation if trauma patient does not meet alert criteria.
Funding	Funding not stated

RESULTS (NUMBERS ANALYSED) AND RISK OF BIAS FOR COMPARISON: THREE-TIERED versus TWO-TIERED

Protocol outcome 1: Mortality

- Actual outcome for Adults 18 years or older: Mortality (surviving to discharge) at In hospital; POST (3-tiered): 229/240, PRE (2-tiered): 187/197; Risk of bias: High; Indirectness of outcome: No indirectness
- Actual outcome for Adults 18 years or older: Mortality (dead at any time after presenting to the ED) at In hospital; POST (3-tiered): 13/240, PRE (2-tiered): 11/197; Risk of bias: High; Indirectness of outcome: No indirectness
- Actual outcome for Adults 18 years or older: Mortality (dead following admission to the hospital) at In hospital; POST (3-tiered): 5/240, PRE (2-tiered): 9/197; Risk of bias: High; Indirectness of outcome: No indirectness

Study	Kaplan 1997 ¹⁴⁰
-------	----------------------------

Protocol outcome 2: Complication rates

- Actual outcome for Adults 18 years or older: Complications (overall) at ED; POST (3-tiered): 17/240, PRE (2-tiered): 22/197; Risk of bias: High; Indirectness of outcome: No indirectness
- Actual outcome for Adults 18 years or older: Complication rate per person at ED; POST (3-tiered): mean 0.12 (SD 0.48); n=240, PRE (2-tiered): mean 0.17 (SD 0.52); n=197; Risk of bias: High; Indirectness of outcome: No indirectness

Protocol outcome 3: Time in ED

- Actual outcome for Adults 18 years or older: Overall ED time (hours) at ED; POST (3-tiered): mean 3.53 (SD 2.14); n=240, PRE (2-tiered): mean 3.98 (SD 2.81); n=197; Risk of bias: High; Indirectness of outcome: No indirectness

Protocol outcomes not reported by the study Quality of life; Time to CT; Missed/delayed diagnosis of injury; Trauma team member time; Delays to transfer

Table 7: Tinkoff 1996²⁵¹

Study	Tinkoff 1996 ²⁵¹
Study type	Before and after study
Number of studies (number of participants)	1 (n=Total: 1123; POST (2-tiered team): 542; PRE (non-tiered team): 581)
Countries and setting	Conducted in USA; Setting: State-designated Level I Trauma Centre serving a regional suburban/urban population of approximately one million.
Line of therapy	Not applicable
Duration of study	Intervention time: One year (POST tiered team implementation six months, PRE tiered team implementation six months)
Method of assessment of guideline condition	Adequate method of assessment/diagnosis
Stratum	People treated at a major trauma centre
Subgroup analysis within study	Not applicable
Inclusion criteria	All consecutive Trauma Service admissions (trauma patients requiring hospitalisation)
Exclusion criteria	ED deaths, ED discharges, and patients leaving against medical advice were excluded as they did not represent Trauma Service admissions. Inter-hospital transfers were also excluded as a major portion of the initial evaluation of these patients was performed at another facility.
Age, gender and ethnicity	Age - Mean (SD): POST: 34.4 (no SD reported); PRE: 35.7 (no SD reported). Gender (M:F): Not reported. Ethnicity: Not

Study	Tinkoff 1996 ²⁵¹
	reported
Further population details	
Indirectness of population	No indirectness
Interventions	(n=581) Intervention 1: Trauma teams - Advanced. PRE-tiered trauma response. All patients received what later became the higher-level trauma response. Trauma Code defined as response to patients with recognised lifethreatening or limb-threatening injury. Trauma code response team includes eleven people: emergency medicine attending, 2-3 emergency medicine residents or trauma service residents, two ED nurses (one procedure, one documentation), respiratory therapist, trauma chief resident, anaesthesia, trauma attending x-ray technician or runner ED technician, trauma service nurse Duration January 1, 1992 to June 30, 1992 (6 months). Concurrent medication/care: The operating room, CT technologist and ICU all prepare to receive the patient immediately. The blood bank prepares universal donor blood. Further details: 1. By triaging tool: Triaging tool 1 (Non-tiered trauma response: Vital signs and level of consciousness: witnessed arrest, BP <90 despite ALS, obvious ventilatory compromise, GCS <8. Anatomy of injury: obvious major vascular injury/external haemorrhage, sever maxillofacial injury with potential airway compromise, large wounds, multiple open fractures, major amputation proximal to elbow or knee, suspected head injury (GCS <12) with major torso or extremity injury suspected or present. Mechanism of injury: GSW, major impaling. Logistical: haemodynamic deterioration, simultaneous arrival of 3 or more multitrauma patients.). (n=542) Intervention 2: Trauma teams - Standard. Introduction of two-tiered trauma response - the higher-level trauma code used pre-tiered trauma response stayed the same but a lower level response, or trauma alert, was defined for those with potentially life-threatening or limb-threatening injury. This team included eight people: an emergency medicine attending, 3 emergency medicine residents or one EMR and 2 trauma service residents, two ED nurses (one procedure, one documentation), respiratory therapist, trauma acher triage criteria: Vital signs and level of consciousness: BP

	_
г	_
0	

Study	Tinkoff 1996 ²⁵¹
Funding	Funding not stated
RESULTS (NUMBERS ANALYSED) AND RISK OF BIAS FOR COMPARISON: TWO-TIERED versus NON-TIERED Protocol outcome 1: Time in ED at Define - Actual outcome for people treated at a major trauma centre: Emergency department length of stay (all patients) at Six months; POST (2-tiered): mean 241 minutes (SD 137); n=512, PRE (non-tiered): mean 289 minutes (SD 149); n=532; Risk of bias: High; Indirectness of outcome: No indirectness - Actual outcome for people treated at a major trauma centre: Emergency department length of stay (higher-level code patients only) at Six months; POST (2-tiered): mean 167 minutes (SD 108); n=77, PRE (non-tiered): mean 195 minutes (SD 122); n=142; Risk of bias: High; Indirectness of outcome: No indirectness	
Protocol outcomes not reported by the study	Quality of life at Define; Complication rates at Define; Delays to transfer at Define; Time to CT at Define; Missed/delayed diagnosis of injury at Define; Trauma team member time at Define; Mortality at Define

G.3 A trauma service providing continuity of care

Table 8: Davenport 2010⁶⁹

Table of Davenport 2010		
Study	Davenport 2010 ⁶⁹	
Study type	Retrospective cohort study	
Number of studies (number of participants)	(n=75325)	
Countries and setting	Conducted in United Kingdom	
Line of therapy	First-line	
Duration of study	Intervention time: Audit of data 2000-2005	
Method of assessment of guideline condition	Adequate method of assessment/diagnosis: Major trauma patients as recorded by TARN	
Stratum	Overall	
Subgroup analysis within study	Patients in shock (SBP < 100 mmHg), critically injured patients (ISS > 24), major head injury (>2 on AIS), and patients transferred indirectly. Post-hoc subgroup analyses to compare multidisciplinary ward care in 2000/2004 and multidisciplinary ward care + trauma unit, and to examine unexpected survival in multidisciplinary ward care in 2003 and	

	2004.
la dividad autorita	
Inclusion criteria	Patients' data as reported in the Trauma Audit and Research Network (TARN) for England and Wales and the Royal London Hospital (RLH) trauma registries.
Exclusion criteria	Patients discharged <3 days of admission, patients with fragility fractures or single uncomplicated limb injuries
Recruitment/selection of patients	Patient data recorded between 2000-2005
Age, gender and ethnicity	Age - Median (IQR): 48 years (31-67). Gender (M:F): 43529/31796. Ethnicity: Not reported
Further population details	
Indirectness of population	No indirectness
Interventions	(n=unclear) Intervention 1: Multidisciplinary trauma ward - Multidisciplinary trauma ward (trauma consultant). Multidisciplinary trauma service at the Royal Hospital of London in the years 2003-2004. The multidisciplinary formed in 2003 with overall responsibility for all trauma patients. A formal performance improvement programme was introduced to review all deaths and serious morbidities, and to quality assure the development and implementation of management guidelines. Local acute hospitals were given a single contact point for secondary transfers, the unit adopted a policy of automatic acceptance, and the ethos for duty of care was transferred to the receiving trauma centre. UNCLEAR IF CARE WAS SUPERVISED BY A TRAUMA CONSULTANT OR A SUB-SPECIALTY CONSULTANT. Number of patients is unclear, as patient information only provided for patients entering the service in 2000, 2005, and between 2000-2005. Duration 2 years. Concurrent medication/care: Not described. (n=380) Intervention 2: Multidisciplinary trauma ward - Multidisciplinary trauma ward (trauma consultant). Multidisciplinary trauma service + Trauma unit at the Royal Hospital of London in 2005. This was the first year of the trauma ward, which was an addition to a multidisciplinary ward formed in 2003. The multidisciplinary unit assumed overall responsibility for all trauma patients. A formal performance improvement programme was introduced to review all deaths and serious morbidities, and to quality assure the development and implementation of management guidelines. Local acute hospitals were given a single contact point for secondary transfers, the unit adopted a policy of automatic acceptance, and the ethos for duty of care was transferred to the receiving trauma centre. UNCLEAR IF CARE WAS SUPERVISED BY A TRAUMA CONSULTANT OR A SUB-SPECIALTY CONSULTANT. Duration 1 year. Concurrent medication/care: Usual care (n=17113) Intervention 3: Speciality ward. Multi-speciality trauma care (13 hospitals). Duration 5 years. Concurrent medication/care: Not descr

	medication/care: Not described
Funding	No funding

RESULTS (NUMBERS ANALYSED) AND RISK OF BIAS FOR COMPARISON: MULTIDISCIPLINARY TRAUMA WARD + TRAUMA UNIT versus SPECIALITY WARD

Protocol outcome 1: Mortality

- Actual outcome: Mortality (unadjusted) at discharge or 30 days after admission to hospital; Group 1: 32/380, Group 2: 1371/17113; Risk of bias: Very high; Indirectness of outcome: No indirectness
- Actual outcome: Mortality (unadjusted) ISS >15 at discharge or 30 days after admission to hospital; Group 1: 31/173, Group 2: 1145/5025; Risk of bias: Very high; Indirectness of outcome: No indirectness
- Actual outcome: Mortality (unadjusted) ISS >24 at discharge or 30 days after admission to hospital; Group 1: 30/118, Group 2: 970/2803; Risk of bias: Very high; Indirectness of outcome: No indirectness

RESULTS (NUMBERS ANALYSED) AND RISK OF BIAS FOR COMPARISON: MULTIDISCIPLINARY TRAUMA WARD + TRAUMA UNIT versus NON-SPECIALITY/GENERAL WARD

Protocol outcome 1: Mortality

- Actual outcome: Mortality (unadjusted) at discharge or 30 days after admission to hospital; Group 1: 32/380, Group 2: 2360/55729; Risk of bias: Very high; Indirectness of outcome: No indirectness
- Actual outcome: Mortality (unadjusted) ISS >15 at discharge or 30 days after admission to hospital; Group 1: 31/173, Group 2: 1572/5776; Risk of bias: Very high; Indirectness of outcome: No indirectness
- Actual outcome: Mortality (unadjusted) ISS >24 at discharge or 30 days after admission to hospital; Group 1: 30/118, Group 2: 1210/2607; Risk of bias: Very high; Indirectness of outcome: No indirectness

RESULTS (NUMBERS ANALYSED) AND RISK OF BIAS FOR COMPARISON: SPECIALITY WARD versus NON-SPECIALITY/GENERAL WARD

Protocol outcome 1: Mortality

- Actual outcome: Mortality (unadjusted) at discharge or 30 days after admission to hospital; Group 1: 1371/17113, Group 2: 2360/55729; Risk of bias: Very high; Indirectness of outcome: No indirectness
- Actual outcome: Mortality (unadjusted) ISS >15 at discharge or 30 days after admission to hospital; Group 1: 1145/5025, Group 2: 1572/5776; Risk of bias: Very high; Indirectness of outcome: No indirectness

- Actual outcome: Mortality (unadjusted) ISS >24 at discharge or 30 days after admission to hospital; Group 1: 970/2803, Group 2: 1210/2607; Risk of bias: Very high; Indirectness of outcome: No indirectness

RESULTS (NUMBERS ANALYSED) AND RISK OF BIAS FOR COMPARISON: SPECIALIST WARD (SAME HOSPITAL; 2000) versus MULTIDISCIPLINARY TRAUMA WARD + TRAUMA UNIT

Protocol outcome 1: Mortality

- Actual outcome: Mortality (unadjusted) at discharge or 30 days after admission to hospital; Group 1: 56/484, Group 2: 32/380; Risk of bias: Very high; Indirectness of outcome: No indirectness
- Actual outcome: Mortality (unadjusted) ISS >15 at discharge or 30 days after admission to hospital; Group 1: 55/161, Group 2: 31/173; Risk of bias: Very high; Indirectness of outcome: No indirectness
- Actual outcome: Mortality (unadjusted) ISS >24 at discharge or 30 days after admission to hospital; Group 1: 47/99, Group 2: 30/118; Risk of bias: Very high; Indirectness of outcome: No indirectness
- Actual outcome: Mortality (adjusted) at discharge or 30 days after admission to hospital; Other: Specialist W = 2.6 Cl = 3 7.6; MDM + TU W= 11.2 Cl = 6.2 16.4 (estimated from graph); Risk of bias: High; Indirectness of outcome: No indirectness

RESULTS (NUMBERS ANALYSED) AND RISK OF BIAS FOR COMPARISON: SPECIALIST WARD (SAME HOSPITAL; 2004) versus MULTIDISCIPLINARY TRAUMA WARD + TRAUMA UNIT

Protocol outcome 1: Length of stay

- Actual outcome: Hospital length of stay (ISS >15; 1000 patients before compared with first 1000 patients after introduction of dedicated trauma service) at unclear; Group 1: mean 20 days (SD 47.5); n=1000, Risk of bias: Very high; Indirectness of outcome: No indirectness
- Actual outcome: Hospital length of stay (ISS >24; 1000 patients before compared with first 1000 patients after introduction of dedicated trauma service) at unclear; Group 1: mean 25 days (SD 74.64); n=1000, Group 2: mean 14 days (SD 74.64); n=1000; Risk of bias: Very high; Indirectness of outcome: No indirectness
- Actual outcome: Critical care length of stay (ISS >15; 1000 patients before compared with first 1000 patients after introduction of dedicated trauma service) at unclear; Group 1: mean 3 days (SD 7.23); n=1000, Group 2: mean 2 days (SD 7.23); n=1000; Risk of bias: Very high; Indirectness of outcome: No indirectness
- Actual outcome: Critical care length of stay (ISS >24; 1000 patients before compared with first 1000 patients after introduction of dedicated trauma service) at unclear; Group 1: mean 5 days (SD 20.84); n=1000, Group 2: mean 3 days (SD 20.84); n=1000; Risk of bias: Very high; Indirectness of outcome: No indirectness

Protocol outcomes not reported by the study Quality of life; Readmission (ICU and hospital); Unscheduled reoperation; Patient and carer experience

Table 9: Groven 2011¹¹⁴

Study Groven 2011¹¹⁴

Study type	Historical controlled study
Number of studies (number of participants)	(n=7247)
Countries and setting	Conducted in Norway; Setting: Level 1 trauma centre
Line of therapy	Adjunctive to current care
Duration of study	Intervention time: 7 years
Method of assessment of guideline condition	Adequate method of assessment/diagnosis: Patients admitted through trauma team activation, patients with penetrating injuries proximal to the elbow or knee, or patients with $ISS > 8$
Stratum	Overall
Subgroup analysis within study	Not stratified but pre-specified: Population; severe injury (ISS > 15) and critical injury (ISS > 24)
Inclusion criteria	Patients admitted through trauma team activation, patients with penetrating injuries proximal to the elbow or knee, or patients with ISS > 8 admitted to the trauma centre directly or via a local hospital < 24 hours from injury, or admitted > 24 hours from injury when the trauma team were activated.
Exclusion criteria	Patients dead on arrival or who died in the ED within 30 minutes after admission.
Recruitment/selection of patients	Retrospective review of patients' records
Age, gender and ethnicity	Age - Other: Median = 34. Gender (M:F): 5237 male, 2010 female. Ethnicity: Not reported
Further population details	
Indirectness of population	No indirectness
Interventions	(n=4665) Intervention 1: Multidisciplinary trauma ward - Multidisciplinary trauma ward (trauma consultant). Multidisciplinary trauma team led by a surgical trauma team leader in cooperation with a consultant anaesthesiologist. A trauma medical director and a trauma coordinator were appointed. The introduction of the service led to the development of a clinical governance structure, a performance improvement framework, and specific educational programs for physicians and nurses, and well as the initiation of regional networking. In 2005, the educational program was improved, which included compulsory ATLS video coaching and an extensive and systematic trauma surgical training program. From 2007, the trauma team leader assumed a 'hands-off' position. Duration 4 years (January 2005 - December2008). Concurrent medication/care: Other infrastructure remained unchanged following implementation of multidisciplinary trauma service; the same anaesthetic personnel, emergency department and operating room nurses, blood bank, laboratory, and radiology and intensive care unit staff.

	(n=2582) Intervention 2: Non-speciality/general ward. Hospital provided the full spectrum of trauma care. Criteria for trauma team activation and an institutional trauma manual. The authors report that clinicians faced increasing surgical subspecialisation and non-operative management of blunt trauma cases, the surgeons filling the roles as trauma team leaders had decreasing general and trauma surgical experience, and the consultant subspecialists became more elective in their approach. A review of the operative experience of the trauma team leaders revealed limitations to operative training. An internal audit in 2003 showed multiple deviations from standards of care. Duration 3 years (January 2002 - December 2004). Concurrent medication/care: Other infrastructure was unchanged prior to the implementation of the multidisciplinary trauma service; the same anaesthetic personnel, emergency department and operating room nurses, blood bank, laboratory, and radiology and intensive care unit staff.
Funding	Funding not stated

RESULTS (NUMBERS ANALYSED) AND RISK OF BIAS FOR COMPARISON: MULTIDISCIPLINARY TRAUMA WARD (TRAUMA CONSULTANT) versus NON-SPECIALITY/GENERAL WARD

Protocol outcome 1: Mortality

- Actual outcome: Unadjusted mortality at 30 days; Group 1: 261/4665, Group 2: 218/2582; Risk of bias: Very high; Indirectness of outcome: No indirectness
- Actual outcome: Unadjusted mortality (ISS>15) at 30 days; Group 1: 237/1947, Group 2: 206/1081; Risk of bias: Very high; Indirectness of outcome: No indirectness
- Actual outcome: Unadjusted mortality (ISS>24) at 30 days; Group 1: 196/994, Group 2: 184/614; Risk of bias: Very high; Indirectness of outcome: No indirectness
- Actual outcome: Adjusted mortality (TRISS) at 30 days; Other: Multidisciplinary team W = 1.44 CI = .90 1.99 (n=4659); General ward W = 0.06 CI = -.70 .82 (n=2582); Risk of bias: High; Indirectness of outcome: No indirectness
- Actual outcome: Adjusted mortality (TRISS) ISS>15 at 30 days; Other: Multidisciplinary care W = 3.40 CI = 2.18 4.62 (n=1947); General ward W = -.01 CI = -1.71 1.69 (n=1081); Risk of bias: High; Indirectness of outcome: No indirectness
- Actual outcome: Adjusted mortality (TRISS) ISS>24 at 30 days; Other: Multidisciplinary care W = 6.08 CI = 4.00 8.17 (n=994); General ward W = 0.11 CI = -2.59 2.81 (n=614); Risk of bias: High; Indirectness of outcome: No indirectness

Protocol outcomes not reported by the study

Quality of life; Length of stay; Time to definitive treatment; Readmission (ICU and hospital); Unscheduled reoperation; Patient and carer experience

G.4 Continuity of care: the trauma coordinator role

Table 10: Curtis 2002⁶⁵

Table 10: Curtis 2002	
Study	Curtis 2002 ⁶⁵
Study type	Retrospective cohort study
Number of studies (number of participants)	2 (n=486)
Countries and setting	Conducted in Australia; Setting: St Georges Hospital is a 600 bed teaching hospital of the University of New South Wales. Designated Trauma Centre
Line of therapy	Please Select
Duration of study	Intervention time:
Method of assessment of guideline condition	Partially adequate method of assessment/diagnosis
Stratum	Overall
Subgroup analysis within study	Not applicable
Inclusion criteria	data collected from hospital trauma database on patients who met the following criteria: 1) were in the trauma database entry for pre-specified conditions 2) ISS<16 and 3) Age: 15-69 years
Exclusion criteria	Inter-hospital transfer and ICU patients
Recruitment/selection of patients	Trauma database
Age, gender and ethnicity	Age - Range: 15-69 years. Gender (M:F): Not Reported. Ethnicity:
Further population details	1. Injury severity: Overall/mixed (ISS <8 and ISS 8-15).
Indirectness of population	Serious indirectness: Study population with ISS<16. All population not necessarily Major Trauma
Interventions	(n=148) Intervention 1: Trauma coordinator - Clinical. Full time TCM Positions via two Trauma nurses. Case managers were on duty between 9am to 5 pm Mon-Fri and 11 am-5pmInterventions provided by the TCM nurses were: 1) Daily ward round and review of patient notes2) Identifying and addressing any conflict in medical orders or lack of management plan3) Collaborating between multiple caregivers and fostering communication between teams and paramedical and nursing staff4) Identifying barriers to discharge and contacting relevant personnel to overcome these5) Organising pathologic or radiologic examination and subsequent review in priority cases6) Documentation in medical notes of any intervention or alteration in patient care7) Encouraging regular patient review and documentation of the management plan by the admitting team8) Informing the multiple teams, nursing, and allied health staff (physiotherapy, occupational therapy, and social work) and patient of a new development9) Building a rapport by providing continuity of care with patients and acting as their advocate10) Reassuring patients by ensuring

Study	Curtis 2002 ⁶⁵
	they and their families are kept well informed. Duration August 2000-Jan 2001(5 month). Concurrent medication/care: NA Further details: 1. Concurrent care delivery: MDT care 2. Healthcare system: Not applicable/Not stated/Unclear 3. Service set-up: MTC 4. Stage of trauma network development: Not applicable/Not stated/Unclear (n=338) Intervention 2: No trauma coordinator. 12 months prior to the implementation of TCM (August 2000). Duration July 1999-July 2000(12 months). Concurrent medication/care: NA Further details: 1. Concurrent care delivery: MDT care 2. Healthcare system: Not applicable/Not stated/Unclear 3. Service set-up: MTC 4. Stage of trauma network development: Not applicable/Not stated/Unclear
Funding	Funding not stated

RESULTS (NUMBERS ANALYSED) AND RISK OF BIAS FOR COMPARISON: TCM versus CONTROL

Protocol outcome 1: On-going consequential morbidity at Define

- Actual outcome: Missed Injury Detection at 5 month; Group 1: 8/149, Group 2: 2/327; Risk of bias: High; Indirectness of outcome: Serious indirectness
- Actual outcome: Overall Complication Rate at 5 month; Group 1: 9/149, Group 2: 21/327; Risk of bias: Very high; Indirectness of outcome: Serious indirectness
- Actual outcome: Days to Allied Health Intervention at 5 month; Other: Median Days to Allied Health Intervention was 2.71 in the TCM group and 3.25 in the control group; Risk of bias: High; Indirectness of outcome: Serious indirectness
- Actual outcome: Patients receiving Allied Health Intervention (%) at 5 month; Group 1: 80/149, Group 2: 87/327; Risk of bias: High; Indirectness of outcome: Serious indirectness

Protocol outcome 2: Total hospital length of stay at Define

- Actual outcome: Median Overall LOS at August 2000 to Jan 2001 (5 month); Other: Median LOS is 3 in TCM group and 4 in control group (p value is 0.606); Risk of bias: High; Indirectness of outcome: Serious indirectness
- Actual outcome: Median LOS ISS 8-15 at August 2000 to Jan 2001 (5 month); Other: Median LOS in TCM=3 and Control=5 (p value is 0.712); Risk of bias: High; Indirectness of outcome: Serious indirectness
- Actual outcome: Median LOS Age >50 years at August 2000 to Jan 2001 (5 month); Other: Median LOS was 4 in the TCM group and 6 in the control group (p value is 0.084); Risk of bias: High; Indirectness of outcome: Serious indirectness

Protocol outcomes not reported by the study Mortality at Define; Quality of life at Define; Adverse incident report severity at Define; Time in acute setting at Define; Number of procedures at Define; Time to rehab prescription at Define; ICU length of stay at Define; Impact of traumatic event on concurrent comorbidities at Define; Patient and carer satisfaction at Define; Healthcare staff satisfaction at Define

Table 11: Curtis 2006⁶⁷

Study	Curtis 2006 ⁶⁷
Study type	Retrospective cohort study
Number of studies (number of participants)	1 (n=1541)
Countries and setting	Conducted in Australia; Setting: Study hospital is a 600 bed teaching hospital of a major university. Level One Trauma Centre
Line of therapy	Please Select
Duration of study	Intervention time:
Method of assessment of guideline condition	Partially adequate method of assessment/diagnosis
Stratum	Overall
Subgroup analysis within study	Not applicable
Inclusion criteria	All patients who fulfilled pre-existing trauma database entry criteria during the study period 1st of March 2002 to 8th May 2003
Exclusion criteria	None
Recruitment/selection of patients	TCM group: Consecutive patients admitted to the trauma centre during the first 14 months after implementation of the TCM program control group: Consecutive patients admitted to the trauma centre during the first 14 months prior to implementation of the TCM program
Age, gender and ethnicity	Age - Median (range): TCM: 36 and Control: 32. Gender (M:F): 528:531. Ethnicity: Not Reported
Further population details	1. Injury severity: Overall/mixed (Overall mean (?) ISS for both groups was 9 each.).
Indirectness of population	Serious indirectness: Population included patients with ISS <9, ISS 9-15 and ISS>15. Cannot determine if all data/outcomes can be attributed to Major Trauma
Interventions	(n=755) Intervention 1: Trauma coordinator - Clinical. TCM was provided 7 days a week to all trauma patient admissions and after hours to 11pm on Wednesdays, Thursday and Friday to an average of 15-20 inpatients per day. Interventions commonly performed by the TCM were: a) attending initial patient resuscitation and assisting clinically in the Emergency Department, b) communicating the patient plan with all parties involved including the clinicians, the patient and the family, c) ensuring documentation of the patient management plan and , d) identifying barriers to discharge. A checklist of standard TCM interventions was kept and updated daily for each patient over the course of the admission. Duration 14 months. Concurrent medication/care: None Further details: 1. Concurrent care delivery: MDT care 2. Healthcare system: Not applicable/Not stated/Unclear 3. Service set-up: Not applicable/Not stated/Unclear 4. Stage of trauma network development: Not applicable/Not stated/Unclear

Study	Curtis 2006 ⁶⁷
	(n=786) Intervention 2: No trauma coordinator. Prior to implementation of the TCM group. Duration 14 months. Concurrent medication/care: NA Further details: 1. Concurrent care delivery: 2. Healthcare system: 3. Service set-up: 4. Stage of trauma network development:
Funding	Funding not stated

RESULTS (NUMBERS ANALYSED) AND RISK OF BIAS FOR COMPARISON: TRAUMA CASE MANAGEMENT (TCM) versus CONTROL

Protocol outcome 1: Mortality at Define

- Actual outcome: Number of Deaths at 14 Months; Group 1: 37/755, Group 2: 38/786; Risk of bias: High; Indirectness of outcome: Serious indirectness

Protocol outcome 2: On-going consequential morbidity at Define

- Actual outcome: Number of occurrences of Respiratory Failure at 14 Months; Group 1: 15/755, Group 2: 26/786; Risk of bias: High; Indirectness of outcome: Serious indirectness
- Actual outcome: Number of occurrences of Coagulopathy at 14 Months; Group 1: 17/755, Group 2: 23/786; Risk of bias: High; Indirectness of outcome: Serious indirectness
- Actual outcome: Number of occurrences of Missed Injuries Detect at 14 Months; Group 1: 31/755, Group 2: 35/786; Risk of bias: High; Indirectness of outcome: Serious indirectness
- Actual outcome: Number of occurrences of Deep Vein Thrombosis (DVT) at 14 Months; Group 1: 1/755, Group 2: 7/786; Risk of bias: High; Indirectness of outcome: Serious indirectness
- Actual outcome: Number of Operations at 14 Months; Group 1: 396/755, Group 2: 479/786; Risk of bias: High; Indirectness of outcome: Serious indirectness

Protocol outcome 3: Total hospital length of stay at Define

- Actual outcome: Median LOS in days in Paediatric population at 14 Months; Other: LOS in TCM and control group is 2 days. Authors report this as a significant result of 0.05 with LOS decreasing. There could possibly have been a typo in the results (p value 0.05); Risk of bias: High; Indirectness of outcome: Serious indirectness
- Actual outcome: Median LOS (in days) in Age 45-64 population at 14 Months; Other: Median LOS for patients aged 45-64 years was 5 days in TCM group and 7 in control group (p value 0.353); Risk of bias: High; Indirectness of outcome: Serious indirectness
- Actual outcome: Total Hospital LOS at 14 Months; Other: 7655 days in TCM group and 8464 in control group (p value 0.499); Risk of bias: High; Indirectness of outcome: Serious indirectness
- Actual outcome: Median LOS in days in moderately/severely injured patient groups at 14 Months; Other: No data reported for outcome. The authors report that reductions in LOS were most evident in the moderately (ISS 9-15) and severely (ISS>15) patient groups (Not Reported Not Reported); Risk of bias: High; Indirectness of outcome: No indirectness

Study Curtis 2006⁶⁷

- Actual outcome: Median LOS (in days) in Age 15-44 population at 14 Months; Other: Median LOS in both TCM and control groups was 4 (p value 0.753); Risk of bias: High; Indirectness of outcome: Serious indirectness
- Actual outcome: Median LOS (in days) in Age >64 population at 14 Months; Other: Median LOS was 10 in TCM group and 9 in control group (p value 0.243); Risk of bias: High; Indirectness of outcome: Serious indirectness

Protocol outcome 4: Time in acute setting at Define

- Actual outcome: Number of occurrences of unplanned ICU visits at 14 Months; Group 1: 6/755, Group 2: 14/786; Risk of bias: High; Indirectness of outcome: Very serious indirectness

Protocol outcome 5: Number of procedures at Define

- Actual outcome: Number of people receiving Allied Health Intervention (Occupational Therapy) at 14 Months; Group 1: 249/755, Group 2: 212/786; Risk of bias: High; Indirectness of outcome: Serious indirectness
- Actual outcome: Number of people receiving Allied Health intervention (Physiotherapy) at 14 Months; Group 1: 415/755, Group 2: 354/786; Risk of bias: High; Indirectness of outcome: Serious indirectness
- Actual outcome: Number of people receiving Allied Health intervention (Social Work) at 14 Months; Group 1: 279/755, Group 2: 252/786; Risk of bias: ; Indirectness of outcome: Very serious indirectness

Protocol outcome 6: Time to rehab prescription at Define

- Actual outcome: Median days to Physiotherapy intervention at 14 Months; Other: median days in TCM=1.5 and Control=1.9 (p value=0.036); Risk of bias: High; Indirectness of outcome: Serious indirectness
- Actual outcome: Median days to Occupational Therapy intervention at 14 Months; Other: Median days on TCM group=3.5 and control group=5 (p value is 0.004); Risk of bias: High; Indirectness of outcome: Serious indirectness
- Actual outcome: Median days to Social Work assessment at 14 Months; Other: Median days in TCM group=3 and control=3 (p value=0.445); Risk of bias: High; Indirectness of outcome: Serious indirectness

Protocol outcomes not reported by the study	Quality of life at Define; Adverse incident report severity at Define; ICU length of stay at Define; Impact of traumatic event on concurrent comorbidities at Define; Patient and carer satisfaction at Define; Healthcare staff satisfaction at
	Define

Table 12: Fanta 2006¹⁰⁰(Shebesta 2006²³³)

Study (subsidiary papers)	Fanta 2006 ¹⁰⁰ (Shebesta 2006 ²³³)
Study type	RCT (Patient randomised; Parallel)
Number of studies (number of participants)	(n=76)

Study (subsidiary papers)	Fanta 2006 ¹⁰⁰ (Shebesta 2006 ²³³)
Countries and setting	Conducted in USA; Setting: Cincinnati Children's Hospital Medical Centre (CCHMC)-LEVEL 1 Paediatrics Trauma Centre
Line of therapy	Please Select
Duration of study	Intervention time:
Method of assessment of guideline condition	Adequate method of assessment/diagnosis
Stratum	Overall
Subgroup analysis within study	Not applicable
Inclusion criteria	Define
Exclusion criteria	Children who were admitted to the ICU, taken to the operating room for any chest, abdominal, or head injury; sustained injury caused by suspected child abuse; or with long-standing medical condition
Recruitment/selection of patients	All families with a child between the ages of 2 months and 17 years admitted to the trauma service between April-Nov 2003
Age, gender and ethnicity	Age - Median (range): 2 months-17 years. Gender (M:F): PNP group M:17 F: 14 RES group M:31 f:14. Ethnicity:
Further population details	1. Injury severity: Low injury severity (ISS, GCS, RTS) (average in PNP group=4.39 and RES group=6.60).
Extra comments	PNP group and RES groups did not differ in age or ethnicity. There were no statistical differences in the ISS or cost of patient care between the two groups either
Indirectness of population	Very serious indirectness: Only in the Paediatric population. PNP ISS=4.39 and RES ISS 6.60.Enrollment limited to non-ICU and non-operative patients
Interventions	(n=31) Intervention 1: Trauma coordinator - Clinical. Paediatric Trauma Nurse Practitioner (PNP) - PNP's work only on weekdays. Timings not specified. MTC employed two trauma PNP's, both with over 4 years' experience, one of whom was responsible for inpatient service every weekday. Role of the PNP was re-engineered in January 2002 to a joint practise model (physician and trauma PNP) Trauma PNP assumes primary care of mild to moderately acutely injured children admitted to hospital and carries out the following tasks:1) Makes daily morning rounds with the surgical team during which a basic care plan for each patient is developed and discussed, thereby enhancing the communication process and providing direction for the trauma PNP.2) Performs a comprehensive patient/family assessment which included a complete history and physical examination of the child as well as the determination of the family's psychosocial needs and concerns3) Communicates to specialist services 4) Collects and interprets diagnostic data 5) Orders writing for therapeutic interventions6) Discharges patients. Duration April-November 2003 (8 months). Concurrent medication/care: If patient assigned to PNP group, the PNP took full responsibility for the patients care until discharge. Patients admitted on Monday, Tuesday, Wednesday or Thursday were prospectively randomised to PNP group Further details: 1. Concurrent care delivery: MDT care 2. Healthcare system: Not applicable/Not stated/Unclear 3.

Study (subsidiary papers)	Fanta 2006 ¹⁰⁰ (Shebesta 2006 ²³³)
	Service set-up: MTC 4. Stage of trauma network development: Not applicable/Not stated/Unclear (n=45) Intervention 2: No trauma coordinator. Full care managed by Resident Clinicians (RES) from admission to discharge. Duration April-November 2003 (8 months). Concurrent medication/care: Patients admitted on Friday, Saturday or Sunday were prospectively randomised to RES group Further details: 1. Concurrent care delivery: MDT care 2. Healthcare system: Not applicable/Not stated/Unclear 3. Service set-up: MTC 4. Stage of trauma network development: Not applicable/Not stated/Unclear
Funding	Funding not stated

RESULTS (NUMBERS ANALYSED) AND RISK OF BIAS FOR COMPARISON: PNP versus RES

Protocol outcome 1: Total hospital length of stay at Define

- Actual outcome: Hospital LOS at 8 months; Group 1: mean 1.03 Days (SD 0.18); n=31, Group 2: mean 1.31 Days (SD 0.73); n=45; Risk of bias: High; Indirectness of outcome: Very serious indirectness

Protocol outcome 2: Patient and carer satisfaction at Define

- Actual outcome: Parent satisfaction of care at 8 months; Other: ; Risk of bias: Very high; Indirectness of outcome: Very serious indirectness
- Actual outcome: Nurse satisfaction regarding care of trauma provider at 8 months; Other: 65 nurses completed the surveys. PNP: 31 and RES: 34; Risk of bias: Very high; Indirectness of outcome: Very serious indirectness

Protocol outcomes not reported by the study	Mortality at Define; Quality of life at Define; On-going consequential morbidity at Define; Adverse incident report
	severity at Define; Time in acute setting at Define; Number of procedures at Define; Time to rehab prescription at
	Define; ICU length of stay at Define; Impact of traumatic event on concurrent comorbidities at Define; Healthcare staff
	satisfaction at Define

Table 13: Haan 2007¹¹⁷

Study	Haan 2007 ¹¹⁷
Study type	Retrospective cohort study
Number of studies (number of participants)	1 (n=41702)
Countries and setting	Conducted in USA; Setting: R Adams Cowley Shock and Trauma Centre, Baltimore, Maryland, USA
Line of therapy	Please Select

Study	Haan 2007 ¹¹⁷
Duration of study	Intervention time:
Method of assessment of guideline condition	Adequate method of assessment/diagnosis
Stratum	Overall
Subgroup analysis within study	Not applicable
Inclusion criteria	Define
Exclusion criteria	Define
Recruitment/selection of patients	Trauma registry and trauma management database were used to determine total admissions, number of patients who stayed longer than 24 hours, LOS and the number of hours the centre was in bypass mode Quality management database (created from a nursing quality database and Weekly trauma morbidity mortality conference in which all cases are reviewed) Rates of calls to the Outpatients department and evening call centre after discharge and unplanned walk ins for visits
Age, gender and ethnicity	Age - Other: . Gender (M:F): Not stated. Ethnicity:
Further population details	1. Injury severity: Overall/mixed (Average ISS was roughly >14 and increased over the years, with the average ISS being 16.7 in the final year of study).
Indirectness of population	Serious indirectness: Average ISS in the population was >14 and increased over the years
Interventions	(n=41702) Intervention 1: Trauma coordinator - Clinical. Certified Registered Nurse Practitioners attend discharge rounds which are timed to coincide with the end of work rounds, early enough in the day to facilitate implementation of any discharge plans needed. At each patient's room/bedside a brief history, problem list and treatment plan is presented by the CRNP (which originally used to be presented by the trauma fellow (clinician). Allied Health Services then add their perspective and subspecialists likewise clarify operative planned and discharge needs. The Case Manager (separate entity) then summarizes the discharge plan, considering patient and family wishes. Duration June 2002 to May 2004 (2 years). Concurrent medication/care: Two CRNP's were added to each Trauma Team with each working 5 days per week and maintaining real continuity of care on each service Further details: 1. Concurrent care delivery: MDT care 2. Healthcare system: Not applicable/Not stated/Unclear 3. Service set-up: MTC 4. Stage of trauma network development: Not applicable/Not stated/Unclear (n=41702) Intervention 2: No trauma coordinator. Fellows and senior residents staffed discharge rounds. Duration June 1999 to May 2001 (2 years). Concurrent medication/care: None Further details: 1. Concurrent care delivery: MDT care 2. Healthcare system: Not applicable/Not stated/Unclear 3. Service set-up: MTC 4. Stage of trauma network development: Not applicable/Not stated/Unclear

Study	Haan 2007 ¹¹⁷
Funding	Academic or government funding

RESULTS (NUMBERS ANALYSED) AND RISK OF BIAS FOR COMPARISON: CERTIFIED NURSE PRACTICTIONER (CRNP) versus CONTROL

Protocol outcome 1: Mortality at Define

- Actual outcome: Deaths Per 100 Admissions at Control Period: June 99-May 01; CRNP Period: June 02- May 04; Group 1: 590/14040, Group 2: 654/13919; Risk of bias: High; Indirectness of outcome: No indirectness

Protocol outcome 2: Total hospital length of stay at Define

- Actual outcome: Total Hospital LOS at Control Period: June 99-May 01; CRNP Period: June 02- May 04; Mean CRNP group: 8.2 and control group: 7.5; Risk of bias: High; Indirectness of outcome: No indirectness

Protocol outcome 3: Time in acute setting at Define

- Actual outcome: Number of hours MTC could not accept new admissions at Control Period: June 99-May 01; CRNP Period: June 02- May 04; Mean CRNP group: 3.5 hours and control group: 10 hours; Risk of bias: High; Indirectness of outcome: No indirectness

Protocol outcome 4: Number of procedures at Define

- Actual outcome: Unexpected Readmissions to ICU per 100 ICU discharges at Control Period: June 99-May 01; CRNP Period: June 02- May 04; Group 1: 463/14040, Group 2: 1072/13919; Risk of bias: High; Indirectness of outcome: No indirectness
- Actual outcome: Unexpected Readmissions per 100 live discharges at Control Period: June 99-May 01; CRNP Period: June 02- May 04; Group 1: 154/14040, Group 2: 445/13919; Risk of bias: High; Indirectness of outcome: No indirectness

Protocol outcomes not reported by the study	Quality of life at Define; On-going consequential morbidity at Define; Adverse incident report severity at Define; Time
	to rehab prescription at Define; ICU length of stay at Define; Impact of traumatic event on concurrent comorbidities at
	Define; Patient and carer satisfaction at Define; Healthcare staff satisfaction at Define

Table 14: Jarrett 2009¹³¹

Study	Jarrett 2009 ¹³¹
Study type	Retrospective cohort study
Number of studies (number of participants)	Not Reported (n=Not reported)
Countries and setting	Conducted in USA; Setting: Charleston Area Medical Centre, West Virginia, USA
Line of therapy	Please Select

Study	Jarrett 2009 ¹³¹
Duration of study	Not clear:
Method of assessment of guideline condition	Method of assessment /diagnosis not stated
Stratum	Overall
Subgroup analysis within study	Not applicable
Inclusion criteria	Not stated
Exclusion criteria	Not stated
Recruitment/selection of patients	No clear mention of where data was taken from; possibly trauma registry. Data from MTC of interest (CAMC) is compared against the National Trauma Data Bank (NTDB)-national trauma databank from trauma in the US and Puerto Rico
Age, gender and ethnicity	Age: Gender (M:F): Not reported. Ethnicity:
Further population details	1. Injury severity: Overall/mixed (Comparison of LOS by ISS scores).
Extra comments	The population consists of an overall mix of ISS scores ranging from 1-75 and have been divided into groups corresponding to a particular ISS range.
Indirectness of population	No indirectness: No mention of the actual population being compared in the study
Interventions	(n=1) Intervention 1: Trauma coordinator - Clinical. Charleston Area Medical Centre (CAMC) measure of LOS in the year 2004 with increased advancement of responsibility of the role of the NP with time. Duration 2 years. Concurrent medication/care: Primary focus of the NP is to decrease length of hospital stay. NP's are consistent members of a multidisciplinary team where clinicians rotate weekly or bi-weekly. Some overlap with the case coordinator role; the difference being that the NP drives the discharge plan in collaboration with the senior clinicians while the case coordinator determines the feasibility and financial plans for discharge options. Main role includes: 1) working with consultants to develop their plan of care and determining/establishing a payor source if needed. 2) Trauma patients are followed by the NP along the continuum from ICU to discharge3)NP works with all disciplines of the team (for example, occupational therapists, social workers, case co-ordinators to determine appropriate discharge destination of the patient and work toward that goal on a daily basis4) NP contributes to trauma registry by completing pre-and post-discharge Functional Independence Measures to evaluate outcomes in the trauma population5) contributes to the expanse and dissemination of knowledge through research. On a daily basis, the NP act as an educational resource to the nursing staff and also provide formal education as well Further details: 1. Concurrent care delivery: MDT care 2. Healthcare system: Private healthcare system 3. Service setup: MTC 4. Stage of trauma network development: Not applicable/Not stated/Unclear

Jarrett 2009¹³¹ Study Trauma Data Bank (NTDB)'. It is not clear if the data held in the NTDB database is representative of data for LOS in MTC functioning without TC's. Duration 5 years. Concurrent medication/care: NA Further details: 1. Concurrent care delivery: MDT care 2. Healthcare system: Private healthcare system 3. Service setup: MTC 4. Stage of trauma network development: Not applicable/Not stated/Unclear (n=1) Intervention 3: Trauma coordinator - Clinical. First NP was hired in 1999. However, from 2003-2006, then various steps have been implemented to decrease the LOS and to grow the NP role. Duration 1 year. Concurrent medication/care: Primary focus of the NP is to decrease length of hospital stay. NP's are consistent members of a multidisciplinary team where clinicians rotate weekly or bi-weekly. Some overlap with the case coordinator role; the difference being that the NP drives the discharge plan in collaboration with the senior clinicians while the case coordinator determines the feasibility and financial plans for discharge options. Main role includes: 1) working with consultants to develop their plan of care and determining/establishing a payor source if needed. 2) Trauma patients are followed by the NP along the continuum from ICU to discharge3)NP works with all disciplines of the team (for example, occupational therapists, social workers, case co-ordinators to determine appropriate discharge destination of the patient and work toward that goal on a daily basis4) NP contributes to trauma registry by completing pre-and post-discharge Functional Independence Measures to evaluate outcomes in the trauma population5) contributes to the expanse and dissemination of knowledge through research. On a daily basis, the NP act as an educational resource to the nursing staff and also provide formal education as well Further details: 1. Concurrent care delivery: MDT care 2. Healthcare system: Private healthcare system 3. Service setup: MTC 4. Stage of trauma network development: Not applicable/Not stated/Unclear (n=1) Intervention 4: Trauma coordinator - Clinical. CAMC LOS for 2006 with further steps taken to reduce LOS within the NP role. Duration 5 years. Concurrent medication/care: Primary focus of the NP is to decrease length of hospital stay. NP's are consistent members of a multidisciplinary team where clinicians rotate weekly or bi-weekly. Some overlap with the case coordinator role; the difference being that the NP drives the discharge plan in collaboration with the senior clinicians while the case coordinator determines the feasibility and financial plans for discharge options. Main role includes: 1) working with consultants to develop their plan of care and determining/establishing a payor source if needed. 2) Trauma patients are followed by the NP along the continuum from ICU to discharge3)NP works with all disciplines of the team (for example, occupational therapists, social workers, case co-ordinators to determine appropriate discharge destination of the patient and work toward that goal on a daily basis4) NP contributes to trauma registry by completing pre-and post-discharge Functional Independence Measures to evaluate outcomes in the trauma population5) contributes to the expanse and dissemination of knowledge through research. On a daily

basis, the NP act as an educational resource to the nursing staff and also provide formal education as well

Further details: 1. Concurrent care delivery: MDT care 2. Healthcare system: Private healthcare system 3. Service set-

Study	Jarrett 2009 ¹³¹
	up: MTC 4. Stage of trauma network development: Not applicable/Not stated/Unclear
	(n=1) Intervention 5: Trauma coordinator - Clinical. CAMC LOS for 2001 with further steps taken to reduce LOS within the NP role. Duration 1 year. Concurrent medication/care: Primary focus of the NP is to decrease length of hospital stay. NP's are consistent members of a multidisciplinary team where clinicians rotate weekly or bi-weekly. Some overlap with the case coordinator role; the difference being that the NP drives the discharge plan in collaboration with the senior clinicians while the case coordinator determines the feasibility and financial plans for discharge options. Main role includes: 1) working with consultants to develop their plan of care and determining/establishing a payor source if needed. 2) Trauma patients are followed by the NP along the continuum from ICU to discharge3)NP works with all disciplines of the team (for example, occupational therapists, social workers, case co-ordinators to determine appropriate discharge destination of the patient and work toward that goal on a daily basis4) NP contributes to trauma registry by completing pre-and post-discharge Functional Independence Measures to evaluate outcomes in the trauma population5) contributes to the expanse and dissemination of knowledge through research. On a daily basis, the NP act as an educational resource to the nursing staff and also provide formal education as well Further details: 1. Concurrent care delivery: MDT care 2. Healthcare system: Private healthcare system 3. Service set-up: MTC 4. Stage of trauma network development: Not applicable/Not stated/Unclear
	(n=1) Intervention 6: Trauma coordinator - Clinical. More advancement in the role of the NP role which were thought to have a positive effect on LOS. Duration 2 years. Concurrent medication/care: Primary focus of the NP is to decrease length of hospital stay. NP's are consistent members of a multidisciplinary team where clinicians rotate weekly or biweekly. Some overlap with the case coordinator role; the difference being that the NP drives the discharge plan in collaboration with the senior clinicians while the case coordinator determines the feasibility and financial plans for discharge options. Main role includes: 1) working with consultants to develop their plan of care and determining/establishing a payor source if needed. 2) Trauma patients are followed by the NP along the continuum from ICU to discharge3)NP works with all disciplines of the team (for example, occupational therapists, social workers, case co-ordinators to determine appropriate discharge destination of the patient and work toward that goal on a daily basis4) NP contributes to trauma registry by completing pre-and post-discharge Functional Independence Measures to evaluate outcomes in the trauma population5) contributes to the expanse and dissemination of knowledge through research. On a daily basis, the NP act as an educational resource to the nursing staff and also provide formal education as well Further details: 1. Concurrent care delivery: 2. Healthcare system: 3. Service set-up: 4. Stage of trauma network development:
	(n=1) Intervention 7: Trauma coordinator - Clinical. More steps taken to implement measures to reduce LOS within

Study	Jarrett 2009 ¹³¹
Study	the NP role. Duration 5 years. Concurrent medication/care: Primary focus of the NP is to decrease length of hospital stay. NP's are consistent members of a multidisciplinary team where clinicians rotate weekly or bi-weekly. Some overlap with the case coordinator role; the difference being that the NP drives the discharge plan in collaboration with the senior clinicians while the case coordinator determines the feasibility and financial plans for discharge options. Main role includes: 1) working with consultants to develop their plan of care and determining/establishing a payor source if needed. 2) Trauma patients are followed by the NP along the continuum from ICU to discharge3)NP works with all disciplines of the team (for example, occupational therapists, social workers, case co-ordinators to determine appropriate discharge destination of the patient and work toward that goal on a daily basis4) NP contributes to trauma registry by completing pre-and post-discharge Functional Independence Measures to evaluate outcomes in the trauma population5) contributes to the expanse and dissemination of knowledge through research. On a daily basis, the NP act as an educational resource to the nursing staff and also provide formal education as well Further details: 1. Concurrent care delivery: MDT care 2. Healthcare system: Private healthcare system 3. Service setup: MTC 4. Stage of trauma network development: Not applicable/Not stated/Unclear (n=1) Intervention 8: Trauma coordinator - Clinical. Average CAMC LOS data from 2001-2006. Duration 5 years. Concurrent medication/care: ISS 16-24 Further details: 1. Concurrent care delivery: MDT care 2. Healthcare system: Not applicable/Not stated/Unclear 3. Service set-up: MTC 4. Stage of trauma network development: Not applicable/Not stated/Unclear
	Concurrent medication/care: ISS 25-74 Further details: 1. Concurrent care delivery: 2. Healthcare system: 3. Service set-up: 4. Stage of trauma network development:
Funding	Funding not stated

RESULTS (NUMBERS ANALYSED) AND RISK OF BIAS FOR COMPARISON: CAMC 2004 (ISS 16-24) versus CAMC 2006 (ISS 16-24)

Protocol outcome 1: Total hospital length of stay at Define

- Actual outcome: Effect on LOS off greater advancement of NP role with time in ISS 16-24 group at 5 years; Mean CAMC 2004: 8.7, CAMC 2006: 7.1; Risk of bias: Very high; Indirectness of outcome: No indirectness

RESULTS (NUMBERS ANALYSED) AND RISK OF BIAS FOR COMPARISON: CAMC 2001 (ISS 16-24) versus CAMC 2004 (ISS 16-24)

Study Jarrett 2009¹³¹

Protocol outcome 1: Total hospital length of stay at Define

- Actual outcome: Effect on LOS off greater advancement of NP role with time in ISS 16-24 group at 5 years; Mean CAMC 2001: 8.7, CAMC 2004: 8.7; Risk of bias: Very high; Indirectness of outcome: No indirectness

RESULTS (NUMBERS ANALYSED) AND RISK OF BIAS FOR COMPARISON: CAMC 2001 (ISS 25-74) versus CAMC 2004 (ISS 25-74)

Protocol outcome 1: Total hospital length of stay at Define

- Actual outcome: Effect on LOS off greater advancement of NP role with time in ISS 25-74 group at 5 years; Mean CAMC 2001: 14.7, CAMC 2004: 11.6; Risk of bias: Very high; Indirectness of outcome: No indirectness

RESULTS (NUMBERS ANALYSED) AND RISK OF BIAS FOR COMPARISON: CAMC 2004 (ISS 25-74) versus CAMC 2006 (ISS 25-74)

Protocol outcome 1: Total hospital length of stay at Define

- Actual outcome: Effect on LOS off greater advancement of NP role with time in ISS 25-74 group at 5 years; Mean CAMC 2004: 11.6. CAMC 2006: 13.8; Risk of bias: Very high; Indirectness of outcome: No indirectness

RESULTS (NUMBERS ANALYSED) AND RISK OF BIAS FOR COMPARISON: AVERAGE CAMC LOS (2001-2006) FOR ISS 16-24 versus NTDB 2001-2006

Protocol outcome 1: Total hospital length of stay at Define

- Actual outcome: Comparison of LOS by ISS (16-24) at 5 years (2001-2006); Mean CAMC: 8.2, NTDB: 8.5; Risk of bias: Very high; Indirectness of outcome: Serious indirectness

RESULTS (NUMBERS ANALYSED) AND RISK OF BIAS FOR COMPARISON: AVERAGE CAMC LOS (2001-2006) FOR ISS 25-74 versus NTDB 2001-2006

Protocol outcome 1: Total hospital length of stay at Define

- Actual outcome: Comparison of LOS by ISS (25-74) at 5 years (2001-2006); Mean CAMC: 13.4, NTDB: 13.3; Risk of bias: Very high; Indirectness of outcome: Serious indirectness

Protocol outcomes not reported by the study

Mortality at Define; Quality of life at Define; On-going consequential morbidity at Define; Adverse incident report severity at Define; Time in acute setting at Define; Number of procedures at Define; Time to rehab prescription at Define; ICU length of stay at Define; Impact of traumatic event on concurrent comorbidities at Define; Patient and carer satisfaction at Define; Healthcare staff satisfaction at Define

Table 15: Spisso 1990²⁴²

Study	Spisso 1990 ²⁴²
Study type	Retrospective cohort study
Number of studies (number of participants)	1 (n=1528+1087=2615)
Countries and setting	Conducted in USA; Setting: University of California, Davis Medical Centre, USA
Line of therapy	Please Select
Duration of study	Other:
Method of assessment of guideline condition	Partially adequate method of assessment/diagnosis: Analysis of cost-benefit ratio of the NP's role, an assessment of the documentation of quality of care for both inpatients and outpatients, and an evaluation of the impact of the NP's on the healthcare team
Stratum	Overall
Subgroup analysis within study	Not applicable
Inclusion criteria	Patients with International Classification Of Disease Diagnosis Codes from 800-904.9 and ISS scores of 13 or greater data for the year 1985-186 (pre-NP) compared with 1986-87 (post NP)
Exclusion criteria	Major trauma patients who died in the emergency department or operating room within 24 hours were excluded from the LOS analysis
Recruitment/selection of patients	Data sources used included salary and billing statistics provided from the hospital finance department, fiscal year average inpatient LOS reports, trauma patient medical record data, patient assistance department data, a time benefit survey tool and a NP evaluation tool. Data was then analysed pre- and post- implementation of NP roles
Age, gender and ethnicity	Age: Age not given. Gender (M:F): No stated. Ethnicity:
Further population details	1. Injury severity: Overall/mixed (13 or greater).
Indirectness of population	No indirectness
Interventions	(n=1087) Intervention 1: Trauma coordinator - Clinical. Data from the year 1986-87 (Post implementation of NP) NP's are licensed Registered Nurses who have completed additional training through an educational curriculum meeting standards set by the Board of RN and Board of QA. (Educational programs vary from an 18 month certification to a postgraduate Master's degree NP's with previous critical care background carry out following responsibilities: Clinical case management of Inpatients:1)attending morning rounds with trauma team2) helping to evaluate patient progression through the hospital course, co-ordinating follow-up of care and describing the plan of care to the families3)transcribing verbal orders and clarifying nursing staff questions during morning rounds to facilitate implementation of the team plan4)recommending appropriate treatment modalities per standardised procedures and review complex cases with the physician team and with consultation services to promote multidisciplinary

Study	Spisso 1990 ²⁴²
	communication5)performing procedures such as chest tube removals, minor suturing, simple incisions and drainage, foreign body removals and removal of drains and invasive catheters6) monitoring and evaluating patients readiness for discharge based on a pre-set criteria7)performing pre-discharge physical examinations, writing discharge orders, dictating hospital course summaries and making recommendations for follow-up consult referrals Clinical case management of Outpatients8)staffing the outpatient clinic where follow-up examinations would be performed, monitor on-going patient problems and perform preoperative histories and physical examinations for trauma patients requiring additional elective procedures9) facilitate access to ancillary services for the patients and assure follow-up and support for social and economic needs of the patients10)available to provide resource information and respond to telephone inquiries from ancillary personnel, families and patients. Duration 1 year. Concurrent medication/care: NA Further details: 1. Concurrent care delivery: MDT care 2. Healthcare system: Private healthcare system 3. Service set-up: MTC (Regional Trauma Centre). 4. Stage of trauma network development: Not applicable/Not stated/Unclear (n=1528) Intervention 2: No trauma coordinator. 1985-86 was the year pre implementation of NP. Duration 1 year. Concurrent medication/care: NA Further details: 1. Concurrent care delivery: MDT care 2. Healthcare system: Private healthcare system 3. Service set-up: MTC 4. Stage of trauma network development: Not applicable/Not stated/Unclear
Funding	Funding not stated

RESULTS (NUMBERS ANALYSED) AND RISK OF BIAS FOR COMPARISON: POST-NP versus PRE-NP

Protocol outcome 1: On-going consequential morbidity at Define

- Actual outcome: Compliance with Interdisciplinary consultations via Inpatient Records at 30-day; Group 1: 149/210, Group 2: 198/210; Risk of bias: Very high; Indirectness of outcome: Serious indirectness
- Actual outcome: Description of injuries in discharge summaries at 30-day; Group 1: 163/210, Group 2: 204/210; Risk of bias: Very high; Indirectness of outcome: Serious indirectness
- Actual outcome: Discharge Teaching in discharge summaries at 30-day; Group 1: 144/210, Group 2: 204/210; Risk of bias: Very high; Indirectness of outcome: Serious indirectness
- Actual outcome: Plan for follow-up care in discharge summaries at 30-day; Group 1: 146/210, Group 2: 206/210; Risk of bias: Very high; Indirectness of outcome: Serious indirectness

Protocol outcome 2: Total hospital length of stay at Define

- Actual outcome: Hospital LOS at 1 year; Risk of bias: High; Indirectness of outcome: No indirectness

Study Spisso 1990²⁴²

Protocol outcome 3: Number of procedures at Define

- Actual outcome: Description of procedures in discharge summaries at 30-day; Group 1: 155/210, Group 2: 202/210; Risk of bias: Very high; Indirectness of outcome: Serious indirectness
- Actual outcome: Events of hospitalisation in discharge summaries at 30-day; Group 1: 157/210, Group 2: 198/210; Risk of bias: High; Indirectness of outcome: Serious indirectness

Protocol outcome 4: Patient and carer satisfaction at Define

- Actual outcome: Comparison of outpatients waiting times in minutes at 1 year; Other: Pre- NP: 41 minutes , Post-NP: 19 minutes; Risk of bias: High; Indirectness of outcome: Serious indirectness
- Actual outcome: Comparison of written patients complaints at 1 year; Other: Pre-NP: 16, Post-NP: 7; Risk of bias: Very high; Indirectness of outcome: Serious indirectness

Protocol outcome 5: Healthcare staff satisfaction at Define

- Actual outcome: Clinician time saving via implementation of NP role in minutes at 1 day; Mean 352; Risk of bias: High; Indirectness of outcome: Serious indirectness
- Actual outcome: Percentage of nursing staff rating NP's interacting with RN staff and providing liaison with physicians as 'very' effective at 1 year; Other: 29/30; Risk of bias: Very high; Indirectness of outcome: Serious indirectness
- Actual outcome: Percentage of nursing staff rating NP's interacting with patients and family on plan of care as 'very' effective at 1 year; Other: 29/30; Risk of bias: Very high; Indirectness of outcome: Serious indirectness
- Actual outcome: Percentage of nursing staff rating NP's discharging patients as 'very' effective at 1 year; Other: 28/30; Risk of bias: Very high; Indirectness of outcome: Serious indirectness
- Actual outcome: Percentage of nursing staff rating NP's performing extended role procedures as 'very' effective at 1 year; Other: 18/30; Risk of bias: Very high; Indirectness of outcome: Serious indirectness

Protocol outcomes not reported by the study

Mortality at Define; Quality of life at Define; Adverse incident report severity at Define; Time in acute setting at Define; Time to rehab prescription at Define; ICU length of stay at Define; Impact of traumatic event on concurrent comorbidities at Define

G.5 Documentation and transfer of information

Table 16: McFetridge 2007¹⁵⁶

Study (ref id) McFetridge 2007¹⁵⁶

Study (ref id)	McFetridge 2007 ¹⁵⁶		
Aim	To explore the communication between ED and ICU nursing staff during transfer of critically ill patients from the ED to the ICU.		
Population	Twelve nurses were selected for individual interview (three from ED and ICU, respectively, from each of the acute hospitals. Two focus group interviews were also carried out, each consisting of two ED and two ICU nurses. So each focus group consisted of four nurses. In total, 20 nurses took part in the study. Managers of the ED and ICU departments were asked to identify nurses who had experience of being directly involved in the patient handover between the ED and ICU which was the essential inclusion criteria for this study.		
Catting			
Setting	Nurses were recruited from ED and adult general ICU in two major acute hospitals in Northern Ireland.		
Study design and methodology	Multi-method design combining documentation review, semi-structured individual and focus group interviews. The study was both descriptive and exploratory, thus aiming to enhance the validity of the findings.		
	The research team developed the frameworks for individual and focus group interviews based on available literature and professional experience. In the interviews and focus groups discussion was not limited to the issues within the interview schedule, as through the use of prompts, all participants were encouraged to discuss in detail any aspect of patient handover. A review of hospital-based documentation would elicit any intra-or inter-departmental protocols or documents applicable to patient handover, and opinions put forward by nurses in individual and focus group interviews would ascertain to what extend nurses were aware of and applied such protocols.		
Analysis methods	Recorded data from interviews and focus groups was transcribed and manual content analysis was used to identify categories and themes, using a constant comparative approach. As issues emerged from the data, they were compared with previously identified issues, and eventually combined into themes. Authors employed a narrative presentation format in order to ensure that the richness of data was preserved. Three members of the research team independently analysed the data to achieve internal verification, following which common issues and themes were identified and agreed.		
	Managers from the four departments involved in the study were asked to provide documents and protocols relating to the patient handover and related communication practices. These documents were searched for any relevant content pertaining to the practice of patient handover.		
Themes with findings	Theme 1: The pre-transfer period. ED and ICU nurses had different perceptions as to when the actual handover began. The majority of ED nurses felt that the patient handover did not begin until they communicated directly with the ICU staff nurse within the actual ICU, whilst the ICU nurses felt that the process began when a phone call was made to the ICU alerting them of a pending transfer from the ED. Despite the different perceptions, ED and ICU nurses were of the general opinion that it should begin from within the ED department as often there is little or no contact with ICU staff prior to arriving with the patient to the ICU. Blurring of roles can occur during the handover process as ICU nurses often liaise directly with the on-call anaesthetist to receive information on the patient. Therefore, ICU nurses may not feel the need to communicate with any other individuals prior to the actual transfer. Generally there is some form of telephone communication between the two departments before transfer but a lack of consistency in those individuals involved in the communication was highlighted. Experienced ICU nurses may use informal		

Study (ref id) McFetridge 2007¹⁵⁶

phone calls as an opportunity to ask appropriate questions about the pending transfer.

Theme 2: Arrival of the patient to the intensive care unit. Arrival at the ICU with a critically ill patient is an extremely busy period. The ICU nurses immediately focused on the critical physical needs of the patient and attaching him/her to the monitoring equipment, ventilator and intravenous devices; information exchange with the ED nurse was secondary, although ICU nurses were clearly aware of its importance. ED nurses found it difficult to identify whom to actually handover the patient information to. At this stage ED nurses felt a loss of control in the management of the patient. In order to gain as much information as possible the ICU nurse would listen to doctor-to-doctor handover first before they took handover from the ED nurse, thus, giving the ED nurse the feeling of being overlooked and detached from the handover process. The experienced ICU nurse would be aware of the importance of ensuring the ED nurse is made feel welcome and is engaged in all stages of the patient handover process. It was suggested that another member of the ICU nursing team could settle the patient into the unit, while the patient's ICU nurse could spend uninterrupted time receiving handover.

Theme 3: Information giving and receiving. No standardised framework to structure or guide the patient handover process was used (let alone existed at either hospital); there was lack of consistency and structure to the process. Generally the ED flimsy or other patient documentation was used as an aid memoir. Prioritising and recognising the importance of information - respondents identified a vast amount of information that should be shared between ED and ICU nurses. ED staff felt they had much detail to share regarding the patient but were uncertain how much the ICU nurse had already received from the medical staff. Lack of communication by the ICU staff as to what information they require from ED staff at the time of handover. Nursing staff from both clinical areas recognised that they lacked clarity and awareness of each other's roles.

Theme 4: Influence of experience and attitude of nurses. Besides the detrimental effect of a lack of consistency and structure to the handover, respondents also mentioned that experience and attitude of nurses had an effect on handover quality. Experienced ED nurses had a greater ability to prioritise the information that should be provided to the ICU staff. Likewise new ICU nurses may not know what information has been missed at handover and what questions should be asked. The sense of being 'sidelined' that some ED nurses felt may have a detrimental effect too, but ICU nurses justified their behaviour as they wanted to focus upon the medical handover first and settling the patient into the bed space.

Theme 5: Patient handover: a critical event. The importance of the patient handover was emphasised; it is recognised as an integral process in the continuity of care for the critically ill patient. Respondents expressed that effective and accurate handover would reduce the amount of time spent searching for information at a later stage, has the potential to reduce the risk of critical incidents and would positively influence the care delivered (patient safety).

No specific policy pertaining to patient handover existed in these units. The main document associated with the patient handover process was the ED flimsy and associated medical records. The respondents provided their views of what documentation should be available at handover: ED Flimsy, medical notes, nursing notes, observation chart, CT scan report, arterial blood gas results, blood results, fluid balance chart, x-rays, Medicine Kardex, Electrocardiogram, property form. Reliance on memory alone has the potential to lead to omissions of detail being shared. A structured framework could include a list of mandatory and supplementary documentation for patient handover. Organisational considerations to be given as to how both ED and ICU nurses can have uninterrupted time to complete the handover when the patient arrives at ICU.

Study (ref id)	McFetridge 2007 ¹⁵⁶
Limitations and applicability of evidence	The authors note that it was a small scale study undertaken at two acute hospitals in NI so may lack applicability to the wider UK setting. They suggest that the study would have benefitted from observational data collection of the actual handover process.
	Reflexivity is not specifically mentioned. The researchers all have a nursing background but they do not provide insight into how this may have influenced the interview and analysis process. Unfortunately no depiction of the semi-structured interview schedule is provided. Also, mixing the focus groups to contain both ED and ICU nurses from the same hospital, that is, colleagues may have hindered some respondents to express their views freely.
	It is unlikely that the 'critically ill' patients were specifically or solely presenting with major trauma. Nonetheless the evidence shines a light on the process of patient handover, highlights potential communication barriers between ED and ICU staff which may be relevant to the trauma situation and makes useful recommendations how these may be overcome.

Table 17: Owen 2009¹⁸⁵

Study (ref id)	Owen 2009 ¹⁸⁵	
Aim	To investigate perceptions by paramedics and hospital receiving staff about what enables and constrains handover in ED.	
Population	Nineteen paramedics (including ambulance officers, paramedics and intensive care paramedics with experience ranging from 2-15 years), fifteen nurses (registered nurses working permanently in ED with experience ranging from 3-25 years), and sixteen doctors (combination of ED consultants with a range of 6-18 years' experience, ED registrars and junior doctors rotating through ED) from ambulance services, and ED Selection opportunistic based on participants first-hand experiences with the phenomenon of interest and willingness to participate in the study.	
Setting	Two hospitals and two ambulance services across two states in Australia. The ED selected were an urban/district and a major referral department.	
Study design and methodology	Three experienced qualitative researchers conducted interviews, using open-ended probing questions to elicit participants' perceptions of handover. Semi-structured script was utilised based on issues around handover identified in the literature. Interviews were transcribed verbatim.	
Analysis methods	Thematic analysis based on grounded theory: Two researchers independently assessed the transcripts before reaching a shared agreement about themes. Early themes were revised and refined through a process of constant comparison of instances from the data and confirmed the direction of future interviews. Data analysis was inductive and guided by a grounded theory approach, which results in an organising system of data that are further refined to concepts or themes. Interviewing continued until there was no new information found and the researchers believed saturation was achieved.	
	The researcher considered the importance of reliability and validity as conceptualised as rigour with the goal of accurately representing those whose experiences they were studying. Within the context of this study, the researchers attempted to adhere as closely as possible to the techniques of credibility, dependability, confirmability and transferability to support the rigour of the work.	

	100
Study (ref id)	Owen 2009 ¹⁸⁵
Themes with findings	Theme 1. Difficulties in creating a shared cognitive picture. Paramedics in particular expressed frustration at how to report their perception of the patient in the pre-hospital context in such a way that it would be understood by receiving staff at the hospital ("the difficulty of using language to paint a picture for people when they weren't at the scene"). Receiving staff also spoke of difficulty they had in trying to translate the information they hear from paramedics during handover. Verbal report was just one of the ways they gathered information. The lack of a shared language ('common tongue') contributed to the difficulty in reaching a shared view of the patient during handover between pre-hospital and hospital staff. The interdependent nature of handover in the ED requires that there is a high level of shared understanding among the members of the team about their respective roles, tasks and objectives throughout the handover process (pre-hospital and hospital staff largely operate in different environments, coming together only momentarily – lack of awareness of each other's duties, responsibilities and problems).
	Theme 2. Tensions between 'doing' and 'listening'. A frequent source of tension for paramedics was their experience of receiving staff physically attending to the patient during the handover rather than listening (not being overly attentive to the actual handover). Some paramedics described tactics such as keeping the patient on 'their stretcher' to ensure that the receiving staff stop and listen. There was acknowledgment by receiving staff that they did not always listen attentively during handover, due to the multiple tasks they had to attend to (distractions and competing demands). Need to find a balance between getting involved with the patient and listening to the paramedic. Agreement that handover formed an important part of overall decision-making process – details, nuances and vital clues are contained in the handover. ED staff suggested paramedics ensure their message is heard by being assertive, speaking loudly and ensuring that there was a clear leader in the process.
	Theme 3. Fragmented communication. Colloquial term 'Chinese whispers' used unprompted in over 20 of the interviews to describe how information changed during the handover process. Most participants felt that the lack of a structured process for presenting information contributed to the problem. Lack of consistency. Handover needs to be "to the point" but also cover all the necessary information. The multiple times that handover could be repeated for the same patient (scene > triage > ED nursing staff > doctor) contributed to the problem of information being lost or changed during the process. Distortion in verbal information as it is transmitted to other health-care members. There needs to be a predetermined format and structure to ensure adequate information exchange. Perhaps some kind of minimum amount of information required at handover which both pre-hospital and hospital staff are aware of and have training to support this shared knowledge.
Limitations and applicability of evidence	Possible limitations according to the researchers were that participants were professionals being asked questions concerning their peers who they work with on a daily basis, which may have influenced their responses. The researchers did address this by assuring participants that their responses would be confidential and any reported data anonymised.
	There is no explicit mention of reflexivity. The researchers do not detail their professional backgrounds or provide insight into how this may have influenced the interview and analysis process. Unfortunately no description is provided of the semi-structured interview transcript.
	While this study may not be directly application to our review question due to the population being not specifically major trauma related, the evidence does shine a light on the processes and communication barriers between pre-hospital and hospital staff which may be relevant to the trauma situation (if not exacerbated by the need for definitive diagnosis as early as possible and need for information about mechanism of injury and details of the scene to assess possible 'hidden' symptoms).

Table 18: Suserud 2003²⁴⁵

Study (ref id)	Suserud 2003 ²⁴⁵		
Aim	To investigate the experiences of ambulance nurses reporting on and handing over patients to staff of emergency receiving units.		
Population	Six ambulance nurses with between three and fourteen years' experience of pre-hospital emergency care. Each nurse had to have undertaken a one-year specialist course in emergency care and have at least three years' hospital experience within the specialty. Three nurses also had between three and eight years' experience in causality and emergency departments.		
Setting	Set in the everyday lives of ambulance nurses and from their perspective that the phenomenon must be understood. Three ambulance stations in western Sweden.		
Study design and methodology	Qualitative description derived from phenomenological life world portrayal to evaluate the experiences as they have been lived. Qualitative interviews used to do justice to human experience and describe their significance. Each participant was invited for interview based on their written description of a case in which they had assessed and cared for a seriously ill, priority one patient. All the chosen cases were designated fatal and needed both clinical and surgical treatment. Participants were encouraged to describe how the reporting and handing over of patients was carried out, starting from when they first contacted the receiving hospital and ending when responsibility for the patients was taken on by the emergency unit personnel. The written case descriptions constituted the common starting point for the interviews, but other situations were also reported to illustrate thoughts and experiences.		
Analysis methods	Interviews were taped and transcribed. Analysis of transcriptions consisted of three sections: totality, parts and back to totality. Totality aimed at understanding the collected interview data. Then processing this text into smaller parts, to gain deeper understanding of the text. It was then described in the form of meaning bearing units. During this phase, questions were put in relation to the text and produced as concordant units. This then constituted answers to how the nurses experienced reporting on and handing over of patients. Several themes were identified and described.		
Themes with findings	Theme 1. Preparation during transportation. Ambulance nurses usually contact the hospital emergency nurse in charge during transportation. This allows hospital staff to prepare for patients' care needs. This can include reshuffling patients, assembling enough staff competencies, preparing medication, alerting x-ray units, checking equipment and obtaining any available records (links with theme 7 below).		
	Theme 2. Initial assessment – collecting evidence. Ambulance nurses make initial assessment of the patient and obtain an overall picture. They also monitor patients during transportation so hospital staff has full reports on the patient situation. These reports provide emergency staff with a basis for making medical diagnoses (collecting diagnostic parameters). Recording the entire process of care until handover ought to constitute the basis for the quality of nursing care. It should contain 'on the spot' accounts that form part of the whole chain of care provision, from falling ill until discharge. What should verbal and written reports consist of to illustrate the first appearance of illness or describe an accident site so that the hospital personnel can use this information?		

Study (ref id)	Suserud 2003 ²⁴⁵		
	Theme 3. Explicit care needs. Patients with clear care needs are often easy to hand over. They are quickly identified and made top priority from the moment of alert until hand over at hospital. In some situations these patients are handed over directly to intensive care units (by-passing the emergency section).		
	Theme 4. Implicit care needs. If care needs are less evident it is more difficult to assess and prioritise patients who have diffuse complaints but who are in great need of care. Despite patient conditions being vague, sometimes the receiving hospital staff demand 'preliminary diagnoses' reports to facilitate placing and prioritising of patients. This can be agitating for the ambulance nurses		
	Theme 5. Wrong diagnoses can be enduring. Fear of 'forcing' a diagnosis report and when these may turn out to be wrong. Once expressed, wrong diagnoses can be difficult to rectify, they can hang on to patients and delay appropriate care. Risk that the preliminary diagnoses will follow the patient without updated, proper evaluation being made. This can waste time, and important care needs information might be lost if continuity of care is reduced. Ambulance nurses can feel anxiety over feeling pressed to provide working diagnoses in the preparatory conversations with hospital emergency units.		
	Theme 6. Positive handover – a matter of teamwork. Positive handover is best when patients are smoothly and confidently shuttled into hospital care facilities. In this scenario the trust and confidence that has emerged between patients and ambulance staff during the pre-hospital phase can be transferred to hospital settings. Highlights the importance of maintaining the sequence of the care provision chain.		
	Theme 7. Communicating with receiving staff. Hand-over of responsibility for the patient aided when whole 'troupes' of emergency care staff are available and detailed handover reports are made. An unbroken link between ambulance and hospital emergency ward increased trust for patients and their families in the process. Services viewed as a whole, rather than separate parts.		
	Theme 8. Negative handover – difficulties in communicating. Sometimes difficult to describe complete sequences of illness to receiving staff. Experience-based assessment and clinical knowledge sometimes difficult to verbalise so receiving staff and fully understand. Ambulance nurses can face difficulties having to report complex patient conditions verbally to confused/distracted emergency unit staff in stressful situations (link to theme 9 below).		
	Theme 9. Lack of resources complicates reception. Difficulties arise when receiving units have too little control over the situation due to resource deficiencies including personal competencies, stress-related situations and space capacity. Reduces trust in the safe hand over of patients.		
Limitations and applicability of evidence	Very limited description of analysis method with little information provided with which to assess rigor of analysis process. The themes identified seem more descriptive of the actual process of handover rather than evaluation/perspectives on their experiences. There is no explicit mention of reflexivity. The researchers do not detail their professional backgrounds or provide insight into how this may have influenced the interview and analysis process. For instance, if they came across as health professionals or connected to the hospital, then perhaps participants may have felt slightly like their processes were being audited or their behaviour being monitored and this may have affected how they described their experiences.		

Study (ref id)	Suserud 2003 ²⁴⁵
	This study may not be directly application to our review question due to the population being not specifically major trauma related.

G.6 Trauma audit

Table 19: Cornish 2011 55

Aim	Population	Method
The National Bowel Cancer Audit Project (NBOCAP) collects data from hospitals in the UK and aims to improve surgical outcomes and quality of care for patients. The aims of this study were to understand why trusts were/were not participating in the NBOCAP and how to improve the quality of data collected and feedback.	Of the 171 trusts contacted by email, 66% of trusts (n=117) had at least 1 consultant respond. Of the 117 trusts that responded, 60 (51.2%) had submitted data to the NBOCAP. A total of 549 consultants received the questionnaire, and 159 (29.0%) consultants responded. Fifty-one per cent (n=60) of the trusts had submitted data to the NBOCAP.	This was a prospective e-survey on colorectal surgeons' attitudes towards and opinions of the NBOCAP, within trusts in the UK. A questionnaire was emailed to members of the Association of Coloproctology of Great Britain and Ireland (ACPGBI).

Findings

Reasons for data submission included the following: comparison of a units' data with national data (56.8%), a national audit improves outcomes (45.9%) and generation of information for use at a local level (42.6%). Factors rated likely to influence future data submissions (% agreement): Health Care Commission mandating audit (57.9%), credit in annual health check (42.8%), pressure from patients/patient groups (38.3%), pressure from professional bodies (57.9%), peers becoming involved (56.6%), fully integrated online data submission (62.9%) and online reporting to allow up to date feedback for individual units (72.3%)

The main reasons for non-submission were as follows: lack of technical support (23.6%), lack of funding (19.6%) and lack of dedicated audit time (18.9%). Ninety-six (60.4%) consultants felt that the audit report should identify individual trust results. Fifty-three per cent of consultants (n=87) rated their trusts' resources for audit as being very poor or poor.

Table 20: Racy 2014²⁰⁹

Aim	Population	Method
To identify how data was collected at a local level, what software and methods were used and what resources were allocated to collect and upload trauma data to the TARN.	Major trauma units in the UK	A telephone survey was carried out to collect data from all 26 MTCs in England. The questionnaire was designed to identify what systems and resources were in place at each major trauma centre (MTC) for collecting trauma data and uploading it to TARN, with the questions geared towards assessing the capabilities of the local electronic systems

Aim	Population	Method
		used and whether these would be compatible with an automatic link to the TARN registry.

The majority of hospitals used Microsoft Excel (n=11) as a local database. Seven used dedicated commercial software. Only three responders were able to state whether the software they used was high level architecture compatible (whether it can interact with other systems irrespective of platform). The mean number of TARN data collectors was two per centre, ranging from one to five. Data had been collected and uploaded to the TARN registry for a mean of five years, ranging from one to twelve.

When uploading data to TARN, the data for each patient is entered manually into an online form. Data already input into existing databases has to be entered again, requiring time and a dedicated member of staff, as well as resulting in the duplication of data. Creating an automatic upload to TARN would require the data into the local database to be correctly entered and coded. Failure to do so would result in inaccurate and misleading data or an administrator would have to check the data for accuracy. Some data may be left out and may have to be added later. Data not meeting the inclusion criteria for TARN would have to be filtered out.

Table 21: Rudd 2001²²⁰

Aim	Population	Method
To describe the standards of care for stroke patients in England, Wales and Northern Ireland and to determine the power of national audit, coupled with an active dissemination strategy to effect change.	157 trusts (64% of eligible trusts in England, Wales, and Northern Ireland) participated in both rounds. Participants—5589 consecutive patients admitted with stroke between 1 January 1998 and 31 March 1998 (up to 40 per trust) and 5375 patients admitted between 1 August 1999 and 31	A national audit of organisational structure and retrospective case note audit, repeated within 18 months. Separate postal questionnaires were used to identify the types of change made between the first and second round and to compare the representativeness of the samples. Audit tool—Royal College of Physicians Intercollegiate Working Party
	October 1999 (up to 40 per trust).	stroke audit.

Findings

The proportion of patients managed on stroke units rose between the two audits from 19% to 26% with the proportion managed on general wards falling from 60% to 55% and those managed on general rehabilitation wards falling from 14% to 11%. Standards of assessment, rehabilitation, and discharge planning improved equally on stroke units and general wards, but in many aspects remained poor (41% formal cognitive assessment, 46% weighed once during admission, 67% physiotherapy assessment within 72 hours, 24% plan documented for mood disturbance, 36% carers' needs assessed separately).

Changes that occurred between audit 1 and 2 (N=257 Trusts completing both audits) – Top five improvement listed: Stroke team 21 (10) 135 1, Consultant stroke physician 30 (10) 127, Specialist nurse for stroke 24 (10) 131 2, Interdisciplinary care pathways 56 (30) 101 0, Multidisciplinary documentation 68 (39) 89 0, Better social worker involvement 21 (15) 128 8, Information for patients and relatives 86 (52) 71 0

Feedback of audit results: Trusts indicated that the confidential report detailing their performance against the national benchmark was valuable. Similarly, feedback

Aim	Donulation	Mathad
Aim	Population	Method

from the 17 regional workshops between the audit rounds suggested that they were a stimulating arena for sharing ideas on good practice at a local level. We cannot prove that change would not have occurred with feedback of results alone, but we believe that regional workshops were an important additional factor in giving local clinicians new ideas for change and the confidence to promote those ideas.

G.7 Paediatric trauma training

Table 22: Baker 2009¹⁵

Study	Baker 2009 ¹⁵
Study type	Non-randomised comparative study
Number of studies (number of participants)	1 (n=183)
Countries and setting	Conducted in USA; Setting: Regional paediatric trauma referral centre for a 20 county area in South-western Ohio
Line of therapy	First-line
Duration of study	Not clear
Method of assessment of guideline condition	Adequate method of assessment/diagnosis
Stratum	Overall
Subgroup analysis within study	Not applicable
Inclusion criteria	paediatric patients requiring acute resuscitation and activation of the critical care and trauma response teams upon arrival to ED; all resuscitations initiated by Emergency medical services (EMS) personnel
Exclusion criteria	None reported
Recruitment/selection of patients	Retrospective review of eligible patient records from July 20030 June 2006
Age, gender and ethnicity	Age - Mean (SD): 5.4(5). Gender (M:F): 35:68. Ethnicity: not reported
Further population details	
Extra comments	Used a multivariable analysis
Indirectness of population	Serious indirectness: Not all had trauma (only 45%)

Interventions	(n=65) Intervention 1: Paediatric training - PALS. PALS- trained EMS caregivers with PALs certification. Duration NA. Concurrent medication/care: Verified by the caregiver via telephone call. PALS trained care providers tended to perform EMS runs in the rural areas (n=118) Intervention 2: Paediatric training - standard care. None. Duration NA. Concurrent medication/care: Non-PALS trained providers performed a majority of EMS runs within the urban areas around the hospital.
Funding	Funding not stated

RESULTS (NUMBERS ANALYSED) AND RISK OF BIAS FOR COMPARISON: PALS versus STANDARD CARE

Protocol outcome 1: Mortality

- Actual outcome: Mortality; OR 0.7 (95%CI 0.3 to 1.6); Risk of bias: Very high; Indirectness of outcome: No indirectness

Protocol outcome 2: skill delivery

- Actual outcome: successful intubation in patients requiring intubation; OR 4.4 (95%CI 1.2 to 25.9); Risk of bias: Very high; Indirectness of outcome: No indirectness
- Actual outcome: successful IV/IO access in patients in whom this was attempted; OR 17.4 (95%CI 2.5 to 1000); Risk of bias: Very high; Indirectness of outcome: No indirectness

Protocol outcomes not reported by the study	Quality of life; Hospitalisation; Time to diagnosis; Time to intervention; Time to transfer; skill retention; Other clinical
	outcomes ; Length of stay

G.8 Access to services

G.8.1 Airway

Table 23: Bernard 2010²²

Study (ref. id)	Bernard 2010 ²²
Study type	RCT (Patient randomised; Parallel)
Number of studies (number of participants)	1 (n=312)

Protocol outcome 1: Length of stay at Define

- Actual outcome: Length of stay at ICU; Other: Median (IQR) immediately 107 (32-240) vs. delayed 103 (36 to 261) hours p=0.74; Risk of bias: Low; Indirectness of outcome: No indirectness
- Actual outcome: Length of stay at Hospital stay; Other: Median (IQR) immediately 11 (5-19) delayed 11 (3.5-21) days p=0.75; Risk of bias: Low; Indirectness of outcome: No indirectness

Protocol outcome 2: No. of procedures at Define

- Actual outcome: Craniotomy at Within 6 hours of ED arrival; Group 1: 41/160, Group 2: 32/152; Risk of bias: Low; Indirectness of outcome: No indirectness

Protocol outcome 3: Glasgow Outcomes Scale at Define

- Actual outcome: GOS 5-8 at 6 months; Group 1: 80/157, Group 2: 56/142; Risk of bias: Low; Indirectness of outcome: No indirectness
- Actual outcome: Initial GCS 5-9 and GOS 5-8 at 6 months; Group 1: 45/81, Group 2: 34/73; Risk of bias: Low; Indirectness of outcome: No indirectness

Protocol outcome 4: Mortality at Define

- Actual outcome: Mortality at ED; Group 1: 17/160, Group 2: 14/152; Risk of bias: Low; Indirectness of outcome: No indirectness
- Actual outcome: Mortality at In hospital; Group 1: 53/160, Group 2: 55/152; Risk of bias: Low; Indirectness of outcome: No indirectness
- Actual outcome: Mortality at 6 months; Group 1: 53/157, Group 2: 55/142; Risk of bias: Low; Indirectness of outcome: No indirectness

Protocol outcomes not reported by the study Quality of life at Define; Adverse events at Define

G.8.2 Interventional radiology

Table 24: Howell 2010¹²⁷

	HOWCH LOID									
Reference	Study type	No. of patients	Patient characteristics	Intervention	Comparison	Length of follow-up	Outcome measures	Effect sizes	Source of funding	Comments
Howell 2010 ¹²⁷	2010 ¹²⁷ cohort interventional ident radiology n=379; throu Delayed Natio interventional radiology n=256) Bank 7.1) the second radiology n=256 bank radiolo	rt interventional	Patients Rapid identified IR=<1 hour through the arrival	IR=<1 hour of			Full regression model (rapid vs. delayed, + all covariates)		Government/ academic funding	Due to the availability of data in patients' records, the timing of the procedure is based on the time
		National Trauma Data Bank (version	on			OR (95% CI)	2.0 (1.2-3.4); p=0.009			
			7.1) between 2002-2006.				_	ion model in eated in blunt		since admission, and therefore does

Reference	Study type	No. of patients	Patient characteristics	Intervention	Comparison	Length of follow-up	Outcome measures	Effect sizes	Source of funding	Comments
	, .,,,	Tion on patients	Median ISS					ients (n=293)		not account for
			score=17 (IQR 9-29), overall in- hospital				OR (95% CI)	2.6 (1.2-5.7); p=0.012		time spent pre- hospital. Multivariate
			mortality rate of 23.2%. Mean age=39 years (SD=18). 53.9% penetrating				Full regress patients tre penetrating patients (n	g trauma		analysis is used to control for key confounding factors and differences at
			injury. IR vascular occlusion was				OR (95% CI)	2.9 (1.2-7.3); p=0.023		baseline; however, as a non- randomised,
	abdominal in 31%, in an extremity in 26%, head and neck in 21%, thoracic in 10% aortic in 8%, and other in 4% The majority of	31%, in an extremity in	%, in an tremity in %, head and ck in 21%, oracic in 10%, rtic in 8%, d other in 4%. e majority of			patients tre	ion model in eated in Level I ntre (n=335)		retrospective study, it is not possible to control for all potential confounding factors that may have influenced the	
		neck in 21%, thoracic in 10%,				OR (95% CI)	2.4 (1.1-5.5); p=0.038			
		and other in 4%. The majority of patients that				patients tre	Full regression model in patients treated in Level II Trauma Centre (n=300)		allocation of patients or the outcome of their	
			died did so within the first 48 hours after				OR (95% CI)	2.3 (0.98-5.2); p=0.056		care.
	intended to represent adu hypotensive patients who undergo early therapeutic IF vascular occlusive procedures, a indicated by;	Population was intended to represent adult				all patients	ion model in where time re entered as us variable			
		patients who undergo early, therapeutic IR vascular occlusive procedures, as				Narrative	47% increased risk of mortality for every hour of delay			
			age > 15 years,				Time to dea	ath		

Reference	Study type	No. of patients	Patient characteristics	Intervention	Comparison	Length of follow-up	Outcome measures	Effect sizes	Source of funding	Comments
			systolic BP <90mm Hg on arrival, and who underwent procedures for arterial vessel occlusion (ICD- 9-CM 38.80, 38.82-86 and 38.83) <3 hours of trauma admission. Only patients who were directly transferred to a level I or II trauma centre were included. Patients who underwent vascular occlusive procedures > 3 hours from admission or who underwent early intracranial or venous occlusion procedures (ICD-9-CM 38.81, 38.87 and 38.89) were excluded. Also, patients who underwent any laparotomy or		Companyon		Median time to death for each group -1	Rapid median=0.1; Delayed median=0.1; p=.308		

Reference	Study type	No. of patients	Patient characteristics	Intervention	Comparison	Length of follow-up	Outcome measures	Effect sizes	Source of funding	Comments
			abdominal/pelvi							
			s operation,							
			thoracic							
			operative							
			procedures,							
			open vascular							
			or endovascular							
			repair							
			procedures, or							
			intracranial							
			procedures at							
			any time during							
			hospital stay were excluded.							
			Patients were							
			not excluded							
			for peritoneal							
			lavage,							
			percutaneous							
			gastrostomy,							
			tube							
			thoracostomy,							
			tracheostomy,							
			vena cava							
			interruption,							
			haemodialysis,							
			and endoscopic							
			surgery.							

Table 25: Schwartz 2014²²⁸

Reference	Study type	No. of patients	Patient characteristics	Intervention	Comparison	Length of follow-up	Outcome measures	Effect sizes	Source of funding	Comments	
Schwartz 2014 ²²⁸	Retrospective cohort	n=88 (work hours interventional radiology n=32;	nal patients	Interventional radiology in radiology out working hours of normal	/ -	Full regression model (work day vs. out of hours + covariates)		(work day vs. out of		No funding stated	Due to the availability of data in patients'
		out of hours interventional	through the institution's	(Mon-Fri 7.30 am-5.30 pm);	working hours (Mon-Fri		OR (95%	1.94 (CI		records, the timing of the procedure is	

Reference	Study type	No. of patients	Patient characteristics	Intervention	Comparison	Length of follow-up	Outcome measures	Effect sizes	Source of funding	Comments
		radiology n=56)	Trauma Registry of the American College of Surgeons database admitted between 2008-2011 with a severe pelvic injury (pelvis AIS score ≥3) who received at least 1 unit of blood product, and had documentation of haemorrhagic shock (defined as base deficit >5, transfusion of RBCs in the ED, and faculty documentation of shock in patient notes). Median ISS work hours group=29 (IQR=22 - 43); median ISS out of hours group=27 (19 - 41). Patients with blunt trauma=98%.	median time to interventional radiology=193 minutes (IQR=137-275)	5.30pm – 7.30 am and anytime on weekends and holidays); median time to interventional radiology=301 minutes (IQR=211-389)		CI)	reported in paper=1.05 1–4.967); p=.017		based on the time since admission, and therefore does not account for time spent prehospital. Multivariate analysis is used to control for key confounding factors; these covariates were selected from a larger pool of potential covariates using stepwise logistic regression. Covariates included in the final model were age, injury severity score, shock (base value), and arrival heart rate. 191 patients were identified as being eligible for the study; however 103 patients died within 24-hours without undergoing IR and were excluded (29% of patients admitted during working hours; 62% of patients admitted out of hours)

Appendix H: GRADE tables

H.1 Receiving trauma teams

Table 26: Clinical evidence profile: Two-tiered response team versus non-tiered response team in a Level 1 trauma centre

Quality as	ssessment						No. of pa	atients	Effect			
No. of studies	Design	Risk of bias	Inconsistency	Indirectness	Imprecision	Other	2-tiered	non-tiered strategies	Relative (95% CI)	Absolute	Quality	Importance
Mortality	(follow-up 2 yea	rs)										
1	Observational studies	Serious ^a	No serious inconsistency	No serious indirectness	Serious ^b	None	103/233 3 (4.4%)	6.3%	RR 0.7 (0.54 to 0.92)	19 fewer per 1000 (from 5 fewer to 29 fewer)	VERY LOW	CRITICAL
Hospital le	ength of stay (da	ys) (follow	v-up 2 years; Bette	r indicated by lov	ver values)							
1	Observational studies		No serious inconsistency	No serious indirectness	No serious imprecision	None	1937	1670	-	MD 0.6 lower (1.12 to 0.08 lower)	VERY LOW	CRITICAL
ED length	of stay (minutes	s) - All pati	ents (code, alert o	consultation) (fo	ollow-up 6 mont	hs; Better indicate	d by lowe	r values)				
1	Observational studies		No serious inconsistency	No serious indirectness	No serious imprecision	None	512	532	-	MD 48 lower (65.35 to 30.65 lower)	VERY LOW	CRITICAL
ED length	of stay (minutes	s) - Code p	atients only (follow	v-up 6 months; B	etter indicated b	y lower values)						
1	Observational studies		No serious inconsistency	No serious indirectness	Serious ^b	None	77	142	-	MD 28 lower (59.38 lower to 3.38 higher)	VERY LOW	CRITICAL
Health rel	lated quality of li	fe										
0	-	-	-	-	-	-	-	-	-	-	-	CRITICAL
Complicat	tion rate											
0	-	-	-	-	-	-	-	-	-	-	-	CRITICAL
Delays to	transfer											

0	-	-	-	-	-	-	-	-	-	-	-	CRITICAL		
Time to 0	Т													
0	-	-	-	-	-	-	-	-	-	-	-	CRITICAL		
Missed/d	Missed/delayed diagnosis													
0	-	-	-	-	-	-	-	-	-	-	-	CRITICAL		
Trauma t	Trauma team member time													
0	-	-	-	-	-	-	-	-	-	-	-	CRITICAL		

⁽a) Downgraded by 1 increment if the majority of the evidence was at high risk of bias, and downgraded by 2 increments if the majority of the evidence was at very high risk of bias.

Table 27: Clinical evidence profile: Three-tiered response team versus two-tiered response team in a Level 1 trauma centre

Quality a	ssessment						No. of patie	nts	Effect			
No. Of studies	Design	Risk of bias	Inconsistency	Indirectness	Imprecision	Other	3-tiered	2-tiered strategies	Relative (95% CI)	Absolute	Quality	Importance
Mortality	(post ED present	tation) (fo	llow-up 3 months)									
1	Observational studies	Serious ^a	No serious inconsistency	No serious indirectness	Very serious ^b	None	13/240 (5.4%)	5.6%	RR 0.97 (0.44 to 2.12)	2 fewer per 1000 (from 31 fewer to 63 more)	VERY LOW	CRITICAL
Mortality	(post hospital ac	dmission) (follow-up 3 month	is)								
1	Observational studies	Serious ^a	No serious inconsistency	No serious indirectness	Very serious ^b	None	5/240 (2.1%)	4.6%	RR 0.46 (0.16 to 1.34)	25 fewer per 1000 (from 39 fewer to 16 more)	VERY LOW	CRITICAL
Survival t	o discharge (follo	ow-up 3 m	onths)									
1	Observational studies	Serious ^a	No serious inconsistency	No serious indirectness	No serious imprecision	None	229/240 (95.4%)	94.9%	RR 1.01 (0.96 to 1.05)	9 more per 1000 (from 38 fewer to 47 more)		CRITICAL
Complica	tions (follow-up 3	3 months)										
1	Observational studies	Serious ^a	No serious inconsistency	No serious indirectness	Serious ^b	None	17/240 (7.1%)	11.2%	RR 0.63 (0.35 to	41 fewer per 1000 (from 73 fewer to 18	VERY LOW	CRITICAL

⁽b) Downgraded by 1 increment if the confidence interval crossed one MID or by 2 increments if the confidence interval crossed both MIDs.

										1.16)	more)		
Complica	tion rate per per	son (follov	v-up 3 months; Be	tter indicated by	lower values)								
1	Observational studies	Serious ^a	No serious inconsistency	No serious indirectness	No serious imprecision	None	240	197	7	-	MD 0.05 lower (0.14 lower to 0.04 higher)	VERY LOW	CRITICAL
ED length	of stay (hours) (follow-up	3 months; Better i	ndicated by lowe	r values)								
1	Observational studies	Serious ^a	No serious inconsistency	No serious indirectness	No serious imprecision	None	240	197	7	-	MD 0.45 lower (0.93 lower to 0.03 higher)	VERY LOW	CRITICAL
Health re	lated quality of li	ife											
0	-	-	-	-	-	-	-	-	-		-	-	CRITICAL
Delays to	transfer												
0	-	-	-	-	-	-	-	-	-		-	-	CRITICAL
Time to C	T												
0	-	-	-	-	-	-	-	-	-		-	-	CRITICAL
Missed/d	elayed diagnosis												
0	-	-	-	-	-	-	-	-	-		-	-	CRITICAL
Trauma t	eam member tim	ne											
0	-	-	-	-	-	-	-	-	-		-	-	CRITICAL

⁽a) Downgraded by 1 increment if the majority of the evidence was at high risk of bias, and downgraded by 2 increments if the majority of the evidence was at very high risk of bias

A trauma service providing continuity of care H.2

Table 28: Clinical evidence profile: Multidisciplinary ward versus general ward care

Quality a	ssessment						No. of patients		Effect			
No. of		Risk of							Relative			
studies	Design	bias	Inconsistency	Indirectness	Imprecision	Other	Multidisciplinary ward	General ward	(95% CI)	Absolute	Quality	Importance
Mortality	- ISS > 8 (follow-	-up 30 day	s)									

⁽b) Downgraded by 1 increment if the confidence interval crossed one MID or by 2 increments if the confidence interval crossed both MIDs.

1	Observational studies	Very serious ^a	No serious inconsistency	No serious indirectness	Serious ^b	None	261/4665 (5.6%)	8.4%	RR 0.66 (0.56 to 0.79)	29 fewer per 1000 (from 18 fewer to 37 fewer)	VERY LOW	CRITICAL
Mortality	- ISS > 15 (follow	v-up 30 da	ays)									
1	Observational studies	Very serious ^a	No serious inconsistency	No serious indirectness	Serious ^b	None	237/1947 (12.2%)	19.1%	RR 0.64 (0.54 to 0.76)	69 fewer per 1000 (from 46 fewer to 88 fewer)	VERY LOW	CRITICAL
Mortality	- ISS > 24 (follow	v-up 30 da	ays)									
1	Observational studies	Very serious ^a	No serious inconsistency	No serious indirectness	Serious ^b	None	196/994 (19.7%)	30%	RR 0.66 (0.55 to 0.78)	102 fewer per 1000 (from 66 fewer to 135 fewer)	VERY LOW	CRITICAL

Table 29: Clinical evidence profile: Multidisciplinary ward plus trauma unit versus general ward care

Quality a	ssessment						No. of patients		Effect			
No. of studies	Design	Risk of bias	Inconsistency	Indirectness	Imprecision	Other	Multidisciplinary ward care + trauma unit	General ward care	Relative (95% CI)	Absolute	Quality	Importance
Unadjust	ed mortality - A	ll patient:	s (assessed with:	mortality at dis	charge or 30 (days afte	er admission)					
1	Observational studies	•	No serious inconsistency	No serious indirectness	No serious imprecision	None	32/380 (8.4%)	4.2%	RR 1.99 (1.42 to 2.78)	42 more per 1000 (from 18 more to 75 more)		CRITICAL
Unadjust	ed mortality - IS	SS >15 (as	sessed with: mo	tality at dischar	ge or 30 days	after ac	lmission)					
1	Observational studies	,	No serious inconsistency	No serious indirectness	Serious ^b	None	31/173 (17.9%)	27.2%	RR 0.66 (0.48 to 0.91)	92 fewer per 1000 (from 24 fewer to 141 fewer)		CRITICAL
Unadjust	ed mortality - IS	SS >24 (as	sessed with: mo	tality at dischar	ge or 30 days	after ac	lmission)					
1	Observational studies	•	No serious inconsistency	No serious indirectness	No serious imprecision	None	30/118 (25.4%)	46.4%	RR 0.55 (0.4 to 0.75)	209 fewer per 1000 (from 116 fewer to 278 fewer)	VERY LOW	CRITICAL

⁽a) Downgraded twice as the evidence was at very high risk of bias(b) Downgraded once as the confidence interval crossed one MID

- (a) Downgraded twice as the evidence was at very high risk of bias
- (b) Downgraded once as the confidence interval crossed one MID

Table 30: Clinical evidence profile: Multidisciplinary ward plus trauma unit versus specialist ward care

	uality assessment											
Quality a	ssessment						No. of patients		Effect			
No. of studies	Design	Risk of bias	Inconsistency	Indirectness	Imprecision	Other	Multidisciplinary ward care + trauma unit	Specialist ward care	Relative (95% CI)	Absolute	Quality	Importance
Unadjust	ed mortality - A	ll patients	(assessed with:	mortality at dis	charge or 30 d	ays after	admission)					
1		Very serious ^a	No serious inconsistency	No serious indirectness	Serious ^b	None	32/380 (8.4%)	8%	RR 1.05 (0.75 to 1.47)	·	VERY LOW	CRITICAL
Unadjust	ed mortality - IS	S >15 (as:	sessed with: mor	tality at dischar	ge or 30 days a	after adm	nission)				,	
1		Very serious ^a	No serious inconsistency	No serious indirectness	Serious ^b	None	31/173 (17.9%)	22.8%	RR 0.79 (0.57 to 1.09)	48 fewer per 1000 (from 98 fewer to 21 more)	VERY LOW	CRITICAL
Unadjust	ed mortality - IS	S >24 (as:	sessed with: mor	tality at dischar	ge or 30 days	after adm	nission)					
1		Very serious ^a	No serious inconsistency	No serious indirectness	Serious ^b	None	30/118 (25.4%)	34.6%	RR 0.73 (0.54 to 1)	93 fewer per 1000 (from 159 fewer to 0 more)	VERY LOW	CRITICAL

⁽a) Downgraded twice as the evidence was at very high risk of bias

Table 31: Clinical evidence profile: Multidisciplinary ward plus trauma unit versus specialist ward care (same hospital; 2000)

Quality a	ssessment						No. of patients		Effect			
No. of		Risk of					Multidisciplinary ward	Specialist	Relative			
studies	Design	bias	Inconsistency	Indirectness	Imprecision	Other	care + Trauma unit	ward care	(95% CI)	Absolute	Quality	Importance
Unadjusted mortality - All patients (assessed with: mortality at discharge or 30 days after admission)												
Unadjust	eu mortanty - A	ii patient	s (assessed with:	mortality at dis	charge or 30 c	aays arter	admission)					

⁽b) Downgraded once as the confidence interval crossed one MID

									1.1)	more)				
Unadjust	Inadjusted mortality - ISS >15 (assessed with: mortality at discharge or 30 days after admission)													
1	Observational studies	, .	No serious inconsistency		No serious imprecision	None	31/173 (17.9%)	34.2%	RR 0.52 (0.36 to 0.77)	164 fewer per 1000 (from 79 fewer to 219 fewer)	VERY LOW	CRITICAL		
Unadjust	ted mortality - I	SS >24 (as	sessed with: mor	tality at dischar	ge or 30 days	after adn	nission)							
1	Observational studies	, ,	No serious inconsistency	No serious indirectness	No serious imprecision	None	30/118 (25.4%)	47.5%	RR 0.54 (0.37 to 0.78)	218 fewer per 1000 (from 105 fewer to 299 fewer)	VERY LOW	CRITICAL		

⁽a) Downgraded twice as the evidence was at very high risk of bias(b) 2 Downgraded once as the confidence interval crossed one MID

Table 32: Multidisciplinary ward care (2004) versus multidisciplinary ward care plus trauma unit

Quality a	ssessment						No. of patients		Effect			
No. of studies	Design	Risk of bias	Inconsistency	Indirectness	Imprecision	Other	Multidisciplinary ward care	Multidisciplinary ward care + trauma unit	Relative (95% CI)	Absolute	Quality	Importance
	are length of sta vard; better ind			ith: a compari	ison of the 10	00 patient	ts admitted immediat	ely before and 1000 patie	ents admitte	d immediately after	the introdu	ction of the
-	Observational studies	,	No serious inconsistency		No serious imprecision	None	1000	1000	-	MD 1 higher (0.37 to 1.63 higher)	VERY LOW	CRITICAL
	are length of sta vard; better ind			ith: a compari	ison of the 10	00 patient	ts admitted immediat	ely before and 1000 patie	ents admitte	d immediately after	the introdu	ction of the
	Observational		No serious inconsistency	No serious indirectness	No serious imprecision	None	1000	1000	-	MD 2 higher (0.17 to 3.83 higher)	VERY LOW	CRITICAL
	studies											
		ISS >15 (r		a comparison	of the 1000 p	oatients a	dmitted immediately	before and 1000 patients	admitted in	nmediately after the	e introductio	on of the

National	
Clinical	
Guideline	
Centre,	
2016	

1	Observational	Very	No serious	No serious	No serious	None	1000	1000	-	MD 11 higher	VERY LOW	CRITICAL
	studies	serious ^a	inconsistency	indirectness	imprecision					(4.46 to 17.54		
										higher)		

- (a) Downgraded twice as the evidence was at very high risk of bias
- (b) Downgraded once as the confidence interval crossed one MID

Table 33: Specialist ward care versus general ward care

									·			
Quality a	ssessment						No. of patients		Effect			
No. of studies	Design	Risk of bias	Inconsistency	Indirectness	Imprecision	Other	Speciality ward care	General ward care	Relative (95% CI)	Absolute	Quality	Importance
Unadjusto	ed mortality - All	patients	(assessed with:	mortality at dis	charge or 30 o	days after	admission)					
1	Observational studies	Very serious ^a	No serious inconsistency	No serious indirectness	No serious imprecision	None	1371/17113 (8%)	4.2%	RR 1.89 (1.77 to 2.02)	37 more per 1000 (from 32 more to 43 more)	VERY LOW	CRITICAL
Unadjusto	ed mortality - ISS	5 >15										
1	Observational studies	Very serious ^a		No serious indirectness	No serious imprecision	None	1145/5025 (22.8%)	27.2%	RR 0.84 (0.78 to 0.89)	44 fewer per 1000 (from 30 fewer to 60 fewer)	VERY LOW	
Unadjusto	ed mortality - ISS	5 >24										
1	Observational studies	Very serious ^a	No serious inconsistency	No serious indirectness	Serious ^b	None	970/2803 (34.6%)	46.4%	RR 0.75 (0.7 to 0.8)	116 fewer per 1000 (from 93 fewer to 139 fewer)	VERY LOW	CRITICAL

- (a) Downgraded twice as the evidence was at very high risk of bias
- (b) Downgraded once as the confidence interval crossed one MID

H.3 Continuity of care: the trauma coordinator role

Table 34: Clinical evidence profile: Trauma Coordinator versus no Trauma Coordinator

	Quality assessment	No. of	Effect	Quality	Importance
_					

							patients					
No. of studies	Design	Risk of bias	Inconsistency	Indirectness	Imprecision	Other considerations	тс	No TC	Relative (95% CI)	Absolute		
Mortality (follow-up 14 mor	nths; assess	sed with: Number of	deaths)								
1	Observational studies	Serious	No serious inconsistency	Serious ^a	Very serious ^b	None	37/755 (4.9%)			0 more per 1000 (from 17 fewer to 28 more)	VERY LOW	CRITICAL
Number of	people receiving	Allied Hea	alth Intervention - O	ccupational Th	nerapy (follow-up	14 months; assess	ed with:	Case-m	nix database)			
1	Observational studies	Serious ^c	No serious inconsistency	Serious ^a	Serious ^b	None	249/75 5 (33%)		RR 1.22 (1.05 to 1.43)	59 more per 1000 (from 13 more to 116 more)	VERY LOW	CRITICAL
Number of	people receiving	Allied Hea	alth Intervention - Ph	ysiotherapy (follow-up 14 mor	nths; assessed with	: Case-m	ix data)				
1	Observational studies	Serious ^c	No serious inconsistency	Serious ^a	Serious ^b	None	415/75 5 (55%)			99 more per 1000 (from 45 more to 158 more)	VERY LOW	CRITICAL
Number of	people receiving	Allied Hea	alth Intervention - Sc	cial Work (fo	llow-up 14 month	s; assessed with: C	ase-mix (data)				
1	Observational studies	Serious ^c	No serious inconsistency	Serious ^a	Serious ^b	None	279/75 5 (37%)		RR 1.15 (1 to 1.32)	48 more per 1000 (from 0 more to 103 more)	VERY LOW	CRITICAL
Patients re	ceiving Allied Hea	alth Interve	ention (follow-up 5 r	nonths; asses	sed with: Case-M	ix Data)						
1	Observational studies	Serious ^c	No serious inconsistency	Serious ^a	No serious imprecision	None	87/149 (58.4%)		RR 2.65 (2.08 to 3.39)	363 more per 1000 (from 238 more to 526 more)	VERY LOW	CRITICAL
Number of	Unplanned ICU v	visits (follow	w-up 14 months; ass	essed with: C	ase-mix data)							
1	Observational studies	Serious ^c	No serious inconsistency	Serious ^a	Serious ^b	None	6/755 (0.79%)			10 fewer per 1000 (from 15 fewer to 3 more)	VERY LOW	CRITICAL
Document	ation in patient re	ecords - Co	mpleteness of descr	iption of prod	cedures in dischar	ge summaries (follo	ow-up 30	days)				
1	Observational studies	Very serious ^c	No serious inconsistency	Serious ^a	Serious ^b	None	202/21 0 (96.2%)		•	221 more per 1000 (from 148 more to 310 more)	VERY LOW	CRITICAL
Document	ation in patient re	ecords - Co	mpleteness of even	ts of hospitali	sation in discharg	e summaries (follo	w-up 30	days)				
1	Observational studies	Very serious ^c	No serious inconsistency	Serious ^a	Serious ^b	None	198/21 0			194 more per 1000 (from 120 more to 277 more)	VERY LOW	CRITICAL

							(94.3%)					
Documen	tation in patient r	ecords - Co	ompleteness of desc	cription of inju	ries in discharge	summaries (follow-	up 30 day	ys)				
1	Observational studies	Very serious ^c	No serious inconsistency	Serious ^a	Serious ^b	None	204/21 0 (97.1%)		RR 1.25 (1.16 to 1.35)	194 more per 1000 (from 124 more to 272 more)	VERY LOW	CRITICAL
Documen	tation in patient r	ecords - Co	ompleteness of discl	harge teachin	g in discharge sun	nmaries (follow-up	30 days)					
1	Observational studies	Very serious ^c	No serious inconsistency	Serious ^a	No serious imprecision	None	204/21 0 (97.1%)		RR 1.42 (1.29 to 1.56)	288 more per 1000 (from 199 more to 384 more)	VERY LOW	CRITICAL
Documen	tation in patient r	ecords - Co	ompleteness of plan	for follow-up	care in discharge	summaries (follow	-up 30 da	ays)				
1	Observational studies	Very serious ^c	No serious inconsistency	Serious ^a	No serious imprecision	None	206/21 0 (98.1%)	69.5%	RR 1.41 (1.29 to 1.55)	285 more per 1000 (from 202 more to 382 more)	VERY LOW	CRITICAL
Documen	tation in patient r	ecords - Co	ompliance with obta	ining interdis	ciplinary consulta	tions when indicate	ed in inpa	tient re	ecords (follow-u	ıp 30 days)		
1	Observational studies	Very serious ^c	No serious inconsistency	Serious ^a	Serious ^b	None	198/21 0 (94.3%)		RR 1.33 (1.21 to 1.46)	234 more per 1000 (from 149 more to 327 more)	VERY LOW	CRITICAL
Number o	of occurrences of o	complication	ons - Overall Compli	cation Rate @	August 2000 to J	an 2001 (5 months	(follow-	up 5 m	onths; assessed	l with: Databases)		
1	Observational studies	Serious ^c	No serious inconsistency	Serious ^a	Very serious ^b	None	21/327 (6.4%)	6%	RR 1.06 (0.5 to 2.27)	4 more per 1000 (from 30 fewer to 76 more)	VERY LOW	CRITICAL
Number o	of occurrences of o	complication	ons - Number of occ	urrences of R	espiratory Failure	(14 Months) (follow	w-up 14 r	nonths	; assessed with	: Databases)		
1	Observational studies	Serious ^c	No serious inconsistency	Serious ^a	Serious ^b	None	15/755 (2%)	3.3%	RR 0.6 (0.32 to 1.13)	13 fewer per 1000 (from 22 fewer to 4 more)	VERY LOW	
Number o	of occurrences of o	complication	ons - Number of occ	urrences of C	oagulopathy (14 N	Months) (follow-up	14 month	ns; asse	essed with: Data	abases)		
1	Observational studies	Serious ^c	No serious inconsistency	Serious ^a	Very serious ^b	None	17/755 (2.3%)		RR 0.77 (0.41 to 1.43)	7 fewer per 1000 (from 17 fewer to 12 more)	VERY LOW	CRITICAL
Number o	of occurrences of o	complication	ons - Number of occ	urrences of D	eep Vein Thromb	osis (DVT) (14 Mont	ths) (follo	w-up 1	.4 months; asse	ssed with: Databases)		
1	Observational studies	Serious ^c	No serious inconsistency	Serious ^a	Serious ^b	None	1/755 (0.13%)		RR 0.15 (0.02 to 1.21)	8 fewer per 1000 (from 9 fewer to 2 more)	VERY LOW	
Number o	of procedures (foll	ow-up 14 r	months; assessed w	ith: Database:	s)							
1	Observational	Serious ^c	No serious	Serious ^a	No serious	None	396/75	60.9%	RR 0.86 (0.79	85 fewer per 1000 (from	VERY LOW	CRITICAL

	studies		inconsistency		imprecision		5 (52.5%)		to 0.94)	37 fewer to 128 fewer)				
Missed Inj	ury detection (fol	low-up 5 m	nonths; assessed wi	th: Databases)									
1	Observational studies	Serious ^c	No serious inconsistency	Serious ^a	No serious imprecision	None	2/327 (0.61%)	5.4%	RR 0.11 (0.02 to 0.53)	48 fewer per 1000 (from 25 fewer to 53 fewer)	VERY LOW	CRITICAL		
Number o	f missed injuries (follow-up	14 months; assessed	d with: Databa	ases)									
1	Observational Serious ^c No serious Serious ^a Very serious ^b None 31/755 4.1% RR 0.92 (0.57 3 fewer per 1000 (from VERY LOW CRITICAL studies inconsistency													
Hospital L	Hospital LOS (follow-up 8 months; measured with: Prospective Data; Better indicated by lower values)													
1	Observational Serious No serious Very Serious None 31 45 - MD 0.28 lower (0.5 to VERY LOW CRITICAL studies inconsistency serious serious Serious None 31 45 - MD 0.006 lower)													
Health rel	ated quality of life													
Time to rehabilitation prescription														
Impact of	Impact of traumatic event on concurrent morbidities.													

- (a) The majority of the evidence included an indirect population (downgrade by one increment) or a very indirect population (downgrade by two increments)
- (b) Downgraded by 1 increment if the confidence interval crossed one MID or by 2 increments if the confidence interval crossed both MID's.
- (c) Downgraded by 1 increment if the majority of the evidence was a high risk of bias, and downgraded by 2 increments if the majority of the evidence was at very high risk of bias

H.4 Paediatric training

Table 35: Clinical evidence profile: PALS versus no PALS

Quality as	Quality assessment N					No. of patients	Effect					
No. Of	No. Of Risk of								Relative			
studies	Design	bias	Inconsistency	Indirectness	Imprecision	Other	PALS versus standard care	Control	(95% CI)	Absolute	Quality	Importance
Mortality												

Very serious^c None 24/65 Serious^b CRITICAL OR 0.7 (0.3 to 72 fewer per 1000 **VERY** Randomised Very No serious trials seriousa inconsistency (36.9%)1.63) (from 197 fewer to LOW 114 more) Successful intubation in those requiring it Serious^b Serious^c Randomised Very No serious None 40/47 OR 4.4 (1.2 to 325 more per 1000 **VERY** CRITICAL serious^a inconsistency (from 46 more to 462 LOW trials (85.1%)16.13) more) Successful IV/IO access in those for whom it was attempted Serious^b None 57/57 OR 17.4 (2.5 287 more per 1000 **VERY** CRITICAL Randomised Very No serious No serious serious^a trials inconsistency imprecision (100%)to 121.11) (from 158 more to LOW 308 more)

- (a) The non-randomised study did adjust for some confounding variables, but there would have been some residual bias. Attrition bias was serious.
- (b) Indirectness was serious as only 47% had trauma
- (c) If the CIs crossed one default MID, imprecision was deemed serious, and if they crossed two MIDs imprecision was regarded as very serious.

H.5 Access to services

H.5.1 Airway

Table 36: Clinical evidence profile: pre-hospital versus ER intubation

Quality as	Quality assessment							s	Effect			
No. of studies	Design	Risk of bias	Inconsistency	Indirectness	Imprecision	Other	Pre-hospital	ED	Relative (95% CI)	Absolute	Quality	Importance
Mortality	- ED											
1	Randomised trials	No serious risk of bias	No serious inconsistency	No serious indirectness	Very serious ^a	None	17/160 (10.6%)	14/152 (9.2%)	RR 1.15 (0.59 to 2.26)	14 more per 1000 (from 38 fewer to 116 more)	LOW	CRITICAL

Mortality	– in hospital											
1	Randomised trials	No serious risk of bias	No serious inconsistency	No serious indirectness	serious ^a	None	53/160 (33.1%)	55/152 (36.2%)	RR 0.92 (0.67 to 1.124)	29 fewer per 1000 (from 119 fewer to 45 more)	MODERATE	CRITICAL
Mortality	– 6 months											
1	Randomised trials		No serious inconsistency	No serious indirectness	Serious ^a	None	53/157 (33.8%)	55/142 (38.7%)	RR 0.87 (0.64 to 1.18)	50 fewer per 1000 (from 139 fewer to 70 more)	MODERATE	CRITICAL
Glasgow C	Outcome Scale 6	extended 5-8	- All patients									
1	Randomised trials	No serious risk of bias	No serious inconsistency	No serious indirectness	Serious ^a	None	80/157 (51%)	56/142 (39.4%)	RR 1.29 (1 to 1.67)	114 more per 1000 (from 0 more to 264 more)	MODERATE	CRITICAL
Glasgow C	Outcome Scale 6	extended 5-8	- Initial Glasgow	Coma Scale 5-9)							
1	Randomised trials	No serious risk of bias	No serious inconsistency	No serious indirectness	Serious ^a	None	45/81 (55.6%)	34/73 (46.6%)	RR 1.19 (0.87 to 1.63)	88 more per 1000 (from 61 fewer to 293 more)	MODERATE	CRITICAL
Cranioton	Craniotomy within 6 hours of ED arrival											
1	Randomised trials	No serious risk of bias	No serious inconsistency	No serious indirectness	Very serious ^a	None	41/160 (25.6%)	32/152 (21.1%)	RR 1.22 (0.81 to 1.83)	46 more per 1000 (from 40 fewer to 175 more)	LOW	CRITICAL

⁽a) Outcomes were downgraded by one increment if the upper or lower 95% CI crossed the lower MID or the upper or lower 95% CI crossed the upper MID. Outcomes were downgraded by two increments if the upper CI simultaneously crossed the upper MID and the lower CI crossed the lower MID. Default MIDs were set at RRs of 0.75 and 1.25 for dichotomous variables, and at 0.5 of the control group weighted mean standard deviation either side of the null line for continuous variables.

H.5.2 Interventional radiology

Table 37: Clinical evidence profile: Rapid versus delayed interventional radiology

Quality	Quality assessment						No. of patients		Effect			
No. of studies	Design	Risk of bias	Inconsistency	Indirectness	Imprecision	Other	Rapid		Relative (95% CI)	Absolute	Quality	Importance

In-hospital	In-hospital mortality (Blunt trauma)													
	Observational studies		No serious inconsistency	No serious indirectness	Serious	None	Not reported	Not reported	OR 2.4 (1.05 to 5.49)	Not calculated ^b	VERY LOW	CRITICAL		
In-hospital	n-hospital mortality (Penetrating trauma)													
	Observational studies		No serious inconsistency	No serious indirectness	Serious	None	Not reported	Not reported	OR 2.26 (0.98 to 5.21)	Not calculated ^b	VERY LOW	CRITICAL		

Table 38: Clinical evidence profile: Work hours versus out of hours interventional radiology

Quality as	sessment						No. of patier	its	Effect			
No. of studies	Design	Risk of bias	Inconsistency	Indirectness	Imprecision	Other	Work hours	Out of hours	Relative (95% CI)	Absolute	Quality	Importance
30-day mo	ortality											
1	Observational studies	, ,	No serious inconsistency	No serious indirectness	Serious	None	32		5.49)	/	VERY LOW	CRITICAL

⁽a) Downgraded by two increments as evidence was at very high risk of bias

⁽a) Downgraded by two increments as evidence was at very high risk of bias(b) Absolute values could not be reported as insufficient data reported in the paper

Appendix I: Forest plots

I.1 Pre-hospital triage to the appropriate destination

Figure 1: Sensitivity and specificity of index test ACS-SCOT in detecting major trauma

Study	TP	FP	FN	TN	Sensitivity (95% CI)	Specificity (95% CI)	Sensitivity (95% CI)	Specificity (95% CI)
Dinh 2012	180	587	105	1792	0.63 [0.57, 0.69]	0.75 [0.74, 0.77]	-	•
Do 2014	139	45	43	1469	0.76 [0.70, 0.82]	0.97 [0.96, 0.98]	-	
Ocak 2009	127	34	24	117	0.84 [0.77, 0.90]	0.77 [0.70, 0.84]	-	
Ocak 2009	127	34	24	117	0.84 [0.77, 0.90]	0.77 [0.70, 0.84]	0.02.04.06.08.1	0 02 04 06 08

Figure 2: Sensitivity and specificity of index test ACS COT in detecting major trauma in children



Figure 3: Sensitivity and specificity of index test UK Tools in detecting major trauma in children (London)



Figure 4: Sensitivity and specificity of index test UK Tools in detecting major trauma in children (East Midlands)



Figure 5: Sensitivity and specificity of index test UK Tools in detecting major trauma in children (North West)



Figure 6: Sensitivity and specificity of index test UK Tools in detecting major trauma in children (Northern)



Figure 7: Sensitivity and specificity of index test UK Tools in detecting major trauma in children (South West London)

 Study
 TP
 FP
 FN
 TN
 Sensitivity (95% CI)
 Specificity (95% CI)
 Sensitivity (95% CI)
 Specificity (95% CI)

Figure 8: Sensitivity and specificity of index test UK Tools in detecting major trauma in children (Wessex)

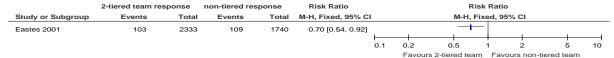
 Study
 TP
 FP
 FN
 TN
 Sensitivity (95% CI)
 Specificity (95% CI)
 Sensitivity (95% CI)
 Specificity (95% CI)

 Cheung 2013
 177
 250
 53
 221
 0.77 [0.71, 0.82]
 0.47 [0.42, 0.52]
 1.4 (0.42, 0.52)
 1.4 (0.42, 0.52)
 1.4 (0.42, 0.52)
 1.4 (0.42, 0.52)
 1.4 (0.42, 0.52)
 1.4 (0.42, 0.52)
 1.4 (0.42, 0.52)
 1.4 (0.42, 0.52)
 1.4 (0.42, 0.52)
 1.4 (0.42, 0.52)
 1.4 (0.42, 0.52)
 1.4 (0.42, 0.52)
 1.4 (0.42, 0.52)
 1.4 (0.42, 0.52)
 1.4 (0.42, 0.52)
 1.4 (0.42, 0.52)
 1.4 (0.42, 0.52)
 1.4 (0.42, 0.52)
 1.4 (0.42, 0.52)
 1.4 (0.42, 0.52)
 1.4 (0.42, 0.52)
 1.4 (0.42, 0.52)
 1.4 (0.42, 0.52)
 1.4 (0.42, 0.52)
 1.4 (0.42, 0.52)
 1.4 (0.42, 0.52)
 1.4 (0.42, 0.52)
 1.4 (0.42, 0.52)
 1.4 (0.42, 0.52)
 1.4 (0.42, 0.52)
 1.4 (0.42, 0.52)
 1.4 (0.42, 0.52)
 1.4 (0.42, 0.52)
 1.4 (0.42, 0.52)
 1.4 (0.42, 0.52)
 1.4 (0.42, 0.52)
 1.4 (0.42, 0.52)
 1.4 (0.42, 0.52)
 1.4 (0.42, 0.52)
 1.4 (0.42, 0.52)
 1.4 (0.42, 0.52)
 1.4 (0.42, 0.52)
 1.4 (0.42, 0.52)
 1.4 (0.42, 0.52)
 1.4 (0.42, 0.52)
 1.4 (0.42, 0.52)
 1.4

I.2 Receiving trauma teams

I.2.1 Mortality

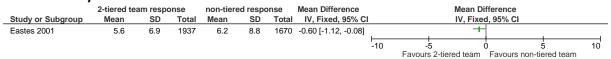
Figure 9: Two-tiered response team versus non-tiered response team in a Level 1 trauma centre



I.2.2 Hospital length of stay

Figure 10: Two-tiered response team versus non-tiered response team in a Level 1 trauma centre:

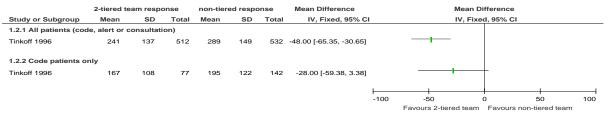
Davs



I.2.3 Emergency department length of stay

Figure 11: Two-tiered response team versus non-tiered response team in a Level 1 trauma centre:

Minutes



I.2.4 Mortality

Figure 12: Three-tiered response team versus two-tiered response team in a Level 1 trauma centre: Mortality post presenting to ED

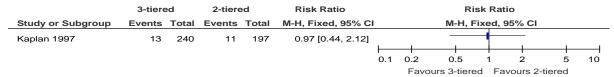


Figure 13: Three-tiered response team versus two-tiered response team in a Level 1 trauma centre: Mortality post admission to hospital

	3-tiered		2-tiered		Risk Ratio	atio			Risk Ratio				
Study or Subgroup	Events	Total	Events	Total	M-H, Fixed, 95% CI	M-H, Fixed, 95% CI							
Kaplan 1997	5	240	9	197	0.46 [0.16, 1.34]			-					
						0.1	0.2	0.5	1	2	5	10	
							Favours 3-tiered Favours 2-tiered						

I.2.5 Survival

Figure 14: Three-tiered response team versus two-tiered response team in a Level 1 trauma centre: survival to discharge

	3-tiered		2-tiered		Risk Ratio							
Study or Subgroup	Events	Total	Events	Total	M-H, Fixed, 95% CI			M-H, F	ixe	d, 95% CI		
Kaplan 1997	229	240	187	197	1.01 [0.96, 1.05]							
						0.1	0.2 Favo	0.5 urs 2-tiere	1 hd	2 Favours 3-tier	5 ed	10

I.2.6 Complications

Figure 15: Three-tiered response team versus two-tiered response team in a Level 1 trauma centre: complications overall



Figure 16: Three-tiered response team versus two-tiered response team in a Level 1 trauma centre: complication rates per person

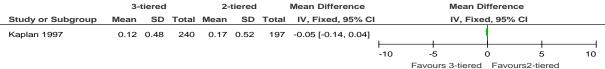
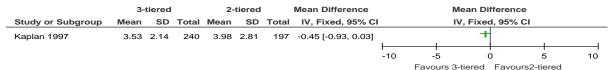


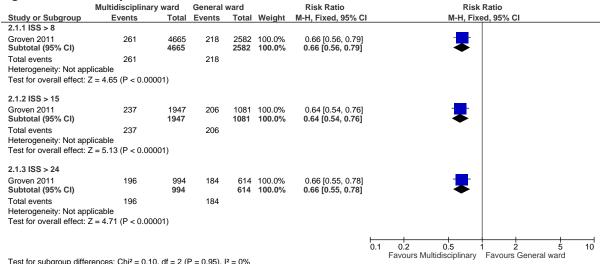
Figure 17: Three-tiered response team versus two-tiered response team in a Level 1 trauma centre: Hours



I.3 A trauma service providing continuity of care

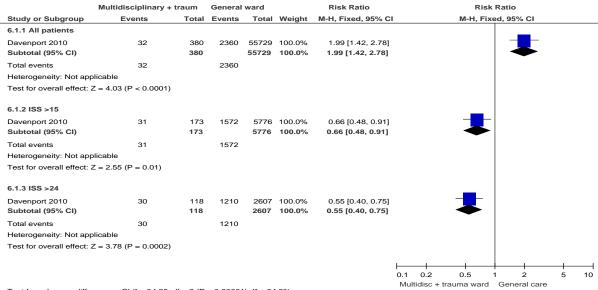
I.3.1 Multidisciplinary ward versus general ward care

Figure 18: Mortality



I.3.2 Multidisciplinary ward plus trauma ward versus general ward care

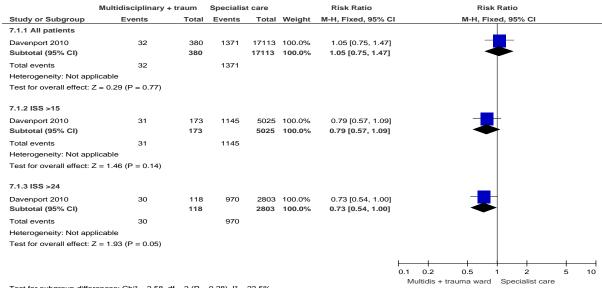
Figure 19: Mortality



Test for subgroup differences: Chi² = 34.89, df = 2 (P < 0.00001), l² = 94.3%

1.3.3 Multidisciplinary ward plus trauma ward versus specialist ward care

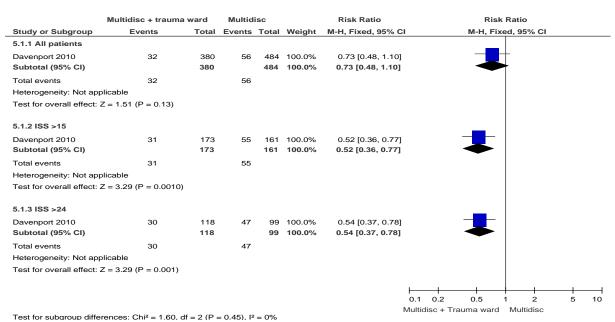
Figure 20: Mortality



Test for subgroup differences: Chi² = 2.58, df = 2 (P = 0.28), I^2 = 22.5%

Multidisciplinary ward care versus multidisciplinary ward care plus trauma ward 1.3.4

Figure 21: Mortality



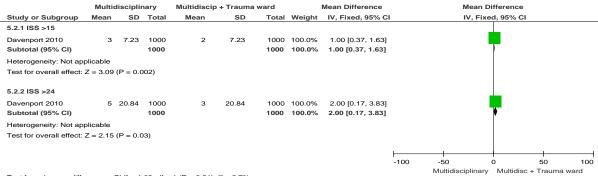
National Clinical Guideline Centre, 2016

Figure 22: Hospital length of stay

•	•		_	•								
	Multi	discipli	nary	Multidisci	+ trauma	ward		Mean Difference		Mean Di	fference	
Study or Subgroup	Mean	SD	Total	Mean	SD	Total	Weight	IV, Fixed, 95% C	ı	IV, Fixed	d, 95% CI	
5.3.1 ISS >15												
Davenport 2010	20	47.5	1000	13	47.5	1000	100.0%	7.00 [2.84, 11.16]				
Subtotal (95% CI)			1000			1000	100.0%	7.00 [2.84, 11.16]			◆	
Heterogeneity: Not ap	plicable											
Test for overall effect:	Z = 3.30	(P = 0.0	0010)									
5.3.2 ISS >24												
Davenport 2010	25	74.64	1000	14	74.64	1000	100.0%	11.00 [4.46, 17.54]			 	
Subtotal (95% CI)			1000			1000	100.0%	11.00 [4.46, 17.54]			•	
Heterogeneity: Not ap	plicable											
Test for overall effect:	Z = 3.30	(P = 0.0)	0010)									
									-100	-50	50	100
										Favours Multidisciplinary	Favours Multidisc	+ TU

Test for subgroup differences: Chi² = 1.02, df = 1 (P = 0.31), I² = 2.2%

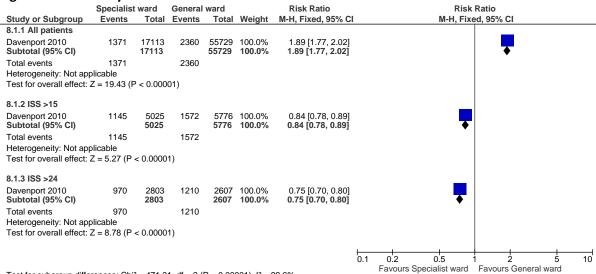
Figure 23: Critical care length of stay



Test for subgroup differences: $Chi^2 = 1.03$, df = 1 (P = 0.31), $I^2 = 2.7\%$

1.3.5 Specialist ward care versus general ward care

Figure 24: Mortality



Test for subgroup differences: $Chi^2 = 471.31$, df = 2 (P < 0.00001), $I^2 = 99.6\%$

I.4 Continuity of care: the trauma coordinator role

I.4.1 Trauma coordinators versus no trauma coordinator

Figure 25: Mortality

	Trauma Coord	dinator	No Trauma Coor	rdinator		Risk Ratio			Risk	Ratio)		
Study or Subgroup	Events	Total	Events	Total	Weight	M-H, Fixed, 95% CI			M-H, Fixe	ed, 95	% CI		
Curtis 2006	37	755	38	786	100.0%	1.01 [0.65, 1.58]			_				
Total (95% CI)		755		786	100.0%	1.01 [0.65, 1.58]			⋖				
Total events	37		38										
Heterogeneity: Not ap	plicable						0.1	0.2	0.5	_	+		10
Test for overall effect:	Z = 0.06 (P = 0.9)	95)					0.1	0.2	Favours TC	Favo	ours No	TC TC	10

Figure 26: Number of people receiving Allied Health Intervention

	Trauma Coor	dinator	No Trauma Coo	rdinator	Risk Ratio	Risk Ratio
Study or Subgroup	Events	Total	Events	Total	M-H, Fixed, 95% CI	M-H, Fixed, 95% CI
1.2.1 Occupational Ti	herapy					
Curtis 2006	249	755	212	786	1.22 [1.05, 1.43]	
1.2.2 Physiotherapy						
Curtis 2006	415	755	354	786	1.22 [1.10, 1.35]	+
1.2.3 Social Work						
Curtis 2006	279	755	252	786	1.15 [1.00, 1.32]	+
						0.1 0.2 0.5 1 2 5 10 Favours No TC Favours TC

Figure 27: Number of unplanned ICU visits

•		•					
	Trauma Coor	dinator	No Trauma Cool	rdinator		Risk Ratio	Risk Ratio
Study or Subgroup	Events	Total	Events	Total	Weight	M-H, Fixed, 95% CI	M-H, Fixed, 95% CI
Curtis 2006	6	755	14	786	100.0%	0.45 [0.17, 1.15]	
Total (95% CI)		755		786	100.0%	0.45 [0.17, 1.15]	
Total events	6		14				
Heterogeneity: Not app	•						0.1 0.2 0.5 1 2 5 10
Test for overall effect:	Z = 1.66 (P = 0.7)	10)					Favours TC Favours no TC

Figure 28: Documentation in patient records

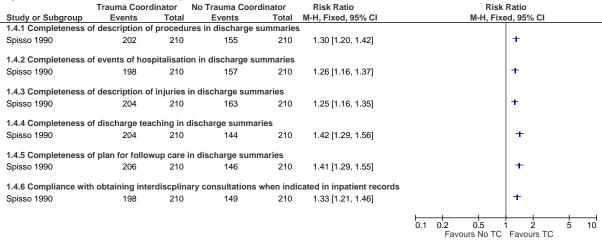


Figure 29: Number of occurrences of complication

	Trauma Coord	dinator	No Trauma Coor	dinator	Risk Ratio		Risk Ratio	
Study or Subgroup	Events	Total	Events	Total	M-H, Fixed, 95% C	l	M-H, Fixed, 95% CI	
1.5.2 Overall Complic	cation Rate @ A	ugust 20	00 to Jan 2001 (5 r	nonths)				
Curtis 2002	21	327	9	149	1.06 [0.50, 2.27]		-	
1.5.3 Number of occu	urrences of Res	piratory F	Failure (14 Months)				
Curtis 2006	15	755	26	786	0.60 [0.32, 1.13]			
1.5.4 Number of occu	urrences of Coa	gulopath	y (14 Months)					
Curtis 2006	17	755	23	786	0.77 [0.41, 1.43]		+	
1.5.5 Number of occu	urrences of Dee	p Vein Th	rombosis (DVT) (14 Months)			
Curtis 2006	1	755	7	786	0.15 [0.02, 1.21]		- 	
						0.02	0.1 1 10	
						0.02	Favours TC Favours No TC	30

Figure 30: Number of procedures

•	Trauma Coor	dinator	No Trauma Coo	rdinator		Risk Ratio		Risk Ratio	
Study or Subgroup	Events	Total	Events	Total	Weight	M-H, Fixed, 95% CI		M-H, Fixed, 95% C	I
Curtis 2006	396	755	479	786	100.0%	0.86 [0.79, 0.94]			
Total (95% CI)		755		786	100.0%	0.86 [0.79, 0.94]		•	
Total events Heterogeneity: Not ap	•		479				0.2	0.5	
Test for overall effect:	Z = 3.34 (P = 0.0)	0008)						Favours TC Favours	No TC

Figure 31: Number of missed injuries

	Trauma Coor	dinator	No Trauma Co	ordinator	Risk Ratio		Risk	Ratio	
Study or Subgroup	Events	Total	Events	Total	M-H, Fixed, 95% CI		M-H, Fixe	ed, 95% CI	
Curtis 2002	2	327	8	149	0.11 [0.02, 0.53]				
Curtis 2006	31	755	35	786	0.92 [0.57, 1.48]		_		
						0.05 0.2	2 .	1 5	20
						Fav	ours TC	Favours No	o TC

Figure 32: Hospital length of stay

	Trauma	Coordin	nator	No Traun	na Coordi	inator		Mean Difference		M	ean Differen	ce	
Study or Subgroup	Mean	SD	Total	Mean	SD	Total	Weight	IV, Fixed, 95% CI		I۷	, Fixed, 95%	CI	
Fanta 2006	1.03	0.18	31	1.31	0.73	45	100.0%	-0.28 [-0.50, -0.06]					
Total (95% CI)			31			45	100.0%	-0.28 [-0.50, -0.06]			•		
Heterogeneity: Not app Test for overall effect:		9 = 0.01)							-10	-5 Favou	0 rs TC Favo	5 urs no TC	10

I.5 Paediatric trauma training

Figure 33: PALS training versus no PALS training for mortality

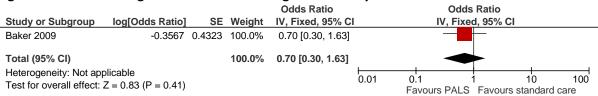


Figure 34: PALS training versus no PALS training for successful intubation if required

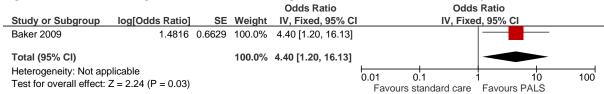
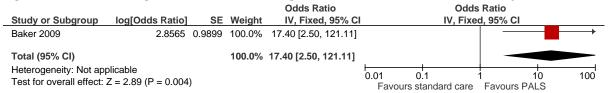


Figure 35: PALS training versus no PALS training for successful IV/IO access if attempted



I.6 Access to services

I.6.1 Airway

I.6.1.1 Pre-hospital versus hospital intubation - RCT

Figure 36: Mortality

	Pre-hos	pital	Hospi	tal		Risk Ratio	Risk Ratio
Study or Subgroup	Events	Total	Events	Total	Weight	M-H, Fixed, 95% C	M-H, Fixed, 95% CI
2.1.1 ED							
Bernard 2010	17	160	14		100.0%	1.15 [0.59, 2.26]	- -
Subtotal (95% CI)		160		152	100.0%	1.15 [0.59, 2.26]	
Total events	17		14				
Heterogeneity: Not app							
Test for overall effect:	Z = 0.42 (F	P = 0.68)				
2.1.2 In hospital							
Bernard 2010	53	160	55		100.0%	0.92 [0.67, 1.24]	
Subtotal (95% CI)		160		152	100.0%	0.92 [0.67, 1.24]	•
Total events	53		55				
Heterogeneity: Not app							
Test for overall effect:	Z = 0.57 (F	P = 0.57)				
2.1.3 6 months							
Bernard 2010	53	157	55	142	100.0%	0.87 [0.64, 1.18]	
Subtotal (95% CI)		157		142	100.0%	0.87 [0.64, 1.18]	•
Total events	53		55				
Heterogeneity: Not app							
Test for overall effect:	Z = 0.89 (F	P = 0.37)				
							0.01 0.1 1 10 100
Test for subgroup diffe	roncos: Ch	si2 — 0 50	s df = 2 /	D _ 0 7	'6\ I2 _ 00	<i>t</i> .	Favours pre-hospital Favours hospital
rear for aubidroup dille	iciloes. Cl	0.5	J, ui – Z (0.7	0,, 1 - 0/	U	

Figure 37: Glasgow Outcomes Scale extended 5-8

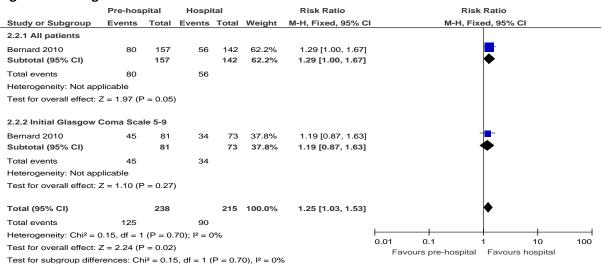


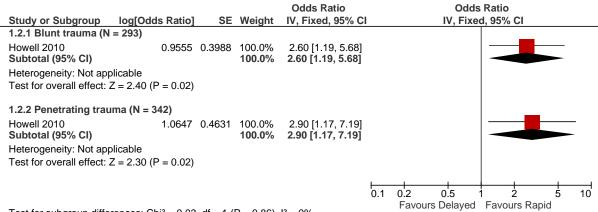
Figure 38: Craniotomy within 6 hours of ED arrival

	Pre-hos	pital	Hospi	tal		Risk Ratio			Risk	Ratio		
Study or Subgroup	Events	Total	Events	Total	Weight	M-H, Fixed, 95% CI			M-H, Fixe	ed, 95% CI		
Bernard 2010	41	160	32	152	100.0%	1.22 [0.81, 1.83]			=	-		
Total (95% CI)		160		152	100.0%	1.22 [0.81, 1.83]			•	•		
Total events	41		32									
Heterogeneity: Not ap	plicable						0.01	0.1		1	10	100
Test for overall effect:	Z = 0.95 (F	P = 0.34)						re-hospital	Favours he		100

I.6.2 Interventional radiology

1.6.2.1 Rapid (less than 1 hour) versus later (1-3 hours) interventional radiology

Figure 39: In hospital mortality



Test for subgroup differences: $Chi^2 = 0.03$, df = 1 (P = 0.86), $I^2 = 0\%$

Appendix J: Excluded clinical studies

J.1 Pre-hospital triage to the appropriate destination

Table 39: Studies excluded from the clinical review

Reference	Reason for exclusion
Aprahamian 1990 11	Study assesses association between paediatric trauma score and injury severity (non-diagnostic).
Ashkenazi 2006 ¹³	Major incident triage rule.
Balik 1993 ¹⁶	Study reports association between paediatric Trauma Score and Death (non-Diagnostic)
Bamoski 1998 ¹⁷	Non-validated local triage tool - no evidence of validation. Association of Air Medical Services).
Baxt 1989 ¹⁹	Data cannot be extracted.
Baxt 1990 ²⁰	Study develops triage tool – no validation (Trauma Triage Rule)
Bouillon 1997 27	Cut off points selected – study bias.
Brown 2009 ³⁰	Systematic meta-analysis for ambulance activation.
Brown 2011C ²⁹	Compares steps along the ACS-SCOT tool.
Buren 2013 ³⁴	Non-validated local triage tool - no evidence of validation. (Viborg Regional Hospital Tool).
Burstein 1996 ³⁶	Outdated Rule - Considers 1990 ACS Guideline.
Chan 1989 ⁴³	Outdated Rule - Considers Trauma Score.
Ciesla 2013 ⁴⁶	Unclear reporting of trauma triage rule.
Claridge 2010 48	Compares tiered trauma teams.
Cross 2012 ⁵⁹	Major incident triage tool – (Sacco triage criteria)
Cross 2013 ⁶⁰	Comparison of major incident triage tools.
Cottington 1988 57	Outdated triage tool – Trauma Score.
Cox 2011 ⁵⁸	Study data reported in Cox 2012.
Crystal 2004 ⁶²	Study compares pre-alert mechanisms for the emergency teams (non-diagnostic)
Davidson 2014 70	Comparison of individual steps along the ACS-SCOT protocol.
Davis 2012 ⁷³	Non-validated local triage tool – no evidence of validation. (Florida State Triage Rule).
Deane 1986 ⁷⁷	Outdated Rule - Considers Trauma Score.
Delgado 2012 80	Abstract only
Demetriades 1998 82	Prognostic study assessing variables predictive of mortality/major trauma (non-diagnostic).
Dowd 2000 ⁸⁸	In hospital trauma activation protocol.
Eastbridge 2010 92	Non-validated triage tool – (Field Triage Tool – Military setting).
Fullerton 2014 ¹⁰⁵	Non validated triage tool – (Los Angeles Country Trauma Triage Decision Scheme)
Garwe 2011 ¹⁰⁹	Study compares outcomes between direct and indirect transfer to MTC in pelvic patients (non-diagnostic).
Garwe 2012 ¹¹¹	Study compares outcomes between direct and indirect transfer to MTC in pelvic patients (non-diagnostic).
Gawre 2011A 110	Study compares factors between direct and indirect transfer to MTC in

Reference Reason for exclusion pelvic patients (non-diagnostic). Henry 1996A 124 Horne 2012 126 Major incident triage tool. Johnson 1996 136 Non-validated local triage tool - no evidence of validate Trauma Triage Checklist). Jones 1993 137 Risk prediction tool for major haemorrhage. Kann 2007 139 Outdated Rule - Considers 1999 ACS Guideline. Lossius 2000 150 Non-validated triage tool - unclear explanation. In-ho Mann 1997 152 Before and after study of trauma network (non-diagnostic). MicLellan 1989 158 In-hospital validation of early scoring system (estimat score). Meisler 2009 160 Abstract only Moen 2008 163 Study compares outcome of patients with severe hear directly to a neurosurgical department with those initiocal hospital (non-diagnostic). Mohan 2011 164 In hospital triage tool. Monti 1991 165 Outdated Rule - Considers 1990 ACS Guideline. Morris 167 Outdated Rule - Considers Trauma Score. Nakahara 2010A 168 Non-validated local triage tool - no evidence of valid. Nakamura 2012 169 Comparison of clinical outcomes between age groups protocol (non-diagnostic study) Nasr 2007 170 Non-validated in hospital trauma activation tool (Sick Trauma Rule). Newgard 2002A 173 Prognostic study assessing variables predictive of mo (non-diagnostic). Newgard 2010A 175 Non-validated triage tool - (Unclear description of cli Non-validated triage tool - considers only the physio ACSCOT. Newgard 2010A 175 Non-validated triage tool - considers only the physio ACSCOT. Newgard 2010A 177 Non-validated triage tool - no evidence of valid. Triage Rule). Non-validated local triage tool - no evidence of valid. Triage Rule). Non-validated local triage tool - no evidence of valid. Triage Rule). Potoka 2001 202 Study develops new tool - comparison with Paediatri.	tion. (Paediatric
Henry 1996A ¹²⁴ Horne 2012 ¹²⁶ Major incident triage tool. Johnson 1996 ¹³⁶ Non-validated local triage tool - no evidence of validation tool for major haemorrhage. Kann 2007 ¹³⁹ Outdated Rule - Considers 1999 ACS Guideline. Lossius 2000 ¹⁵⁰ Non-validated triage tool - unclear explanation. In-hold Mann 1997 ¹⁵² Before and after study of trauma network (non-diagrous McLellan 1989 ¹⁵⁸ In-hospital validation of early scoring system (estimatiscore). Meisler 2009 ¹⁶⁰ Abstract only Moen 2008 ¹⁶³ Study compares outcome of patients with severe hear directly to a neurosurgical department with those initiocal hospital (non-diagnostic). Mohan 2011 ¹⁶⁴ In hospital triage tool. Monti 1991 ¹⁶⁵ Outdated Rule - Considers 1990 ACS Guideline. Morris ¹⁶⁷ Outdated Rule - Considers Trauma Score. Nakahara 2010A ¹⁶⁸ Non-validated local triage tool - no evidence of validation in hospital trauma activation tool (Sick Trauma Rule). Newgard 2002 ¹⁷⁰ Non-validated in hospital trauma activation tool (Sick Trauma Rule). Newgard 2010A ¹⁷³ Prognostic study assessing variables predictive of mo (non-diagnostic). Newgard 2010A ¹⁷⁵ Non-validated triage tool - (Unclear description of cli Newgard 2010C ¹⁷¹ Non-validated triage tool - considers only the physion ACSCOT. Newgard 2010A ¹⁷⁵ Non-validated triage tool - considers only the physion ACSCOT. Newgard 2011 Abstract only Norcross 1995 ¹⁷⁶ Outdated Rule - Considers 1990 ACS Guideline. Non-validated triage tool - unclear explanation. In-hold Non-validated triage tool - no evidence of validatinge Rule). Phillips 1996A ¹⁹³ Non-validated local triage tool - no evidence of validatinge Rule).	tion. (Paediatric
Horne 2012 ¹²⁶ Major incident triage tool. Johnson 1996 ¹³⁶ Non-validated local triage tool - no evidence of validated and triage tool - no evidence of validated properties of the properti	tion. (Paediatric
Johnson 1996 ¹³⁶ Non-validated local triage tool - no evidence of validate Trauma Triage Checklist). Jones 1993 ¹³⁷ Risk prediction tool for major haemorrhage. Kann 2007 ¹³⁹ Outdated Rule - Considers 1999 ACS Guideline. Lossius 2000 ¹⁵⁰ Non-validated triage tool - unclear explanation. In-ho Mann 1997 ¹⁵² Before and after study of trauma network (non-diagn McLellan 1989 ¹⁵⁸ In-hospital validation of early scoring system (estimatiscore). Meisler 2009 ¹⁶⁰ Abstract only Moen 2008 ¹⁶³ Study compares outcome of patients with severe headirectly to a neurosurgical department with those initiocal hospital (non-diagnostic). Mohan 2011 ¹⁶⁴ In hospital triage tool. Morris ¹⁶⁷ Outdated Rule - Considers 1990 ACS Guideline. Morris ¹⁶⁸ Non-validated local triage tool - no evidence of valid. Nakamura 2012 ¹⁶⁹ Comparison of clinical outcomes between age groups protocol (non-diagnostic study) Nasr 2007 ¹⁷⁰ Non-validated in hospital trauma activation tool (Sick Trauma Rule). Newgard 2002A ¹⁷³ Prognostic study assessing variables predictive of mo (non-diagnostic). Newgard 2010A ¹⁷⁵ Non-validated triage tool - (Unclear description of clinengard 2010A ¹⁷⁵ Non-validated triage tool - considers only the physion ACSCOT. Newgard 2013C ¹⁷¹ Non-validated triage tool - unclear explanation. In-ho Abstract only Norcross 1995 ¹⁷⁶ Outdated Rule - Considers 1990 ACS Guideline. Non-validated triage tool - no evidence of validating Rule). Phillips 1996 ¹⁹⁴ Non-validated local triage tool - no evidence of validating Rule).	tion. (Paediatric
Trauma Triage Checklist). Jones 1993 ¹³⁷ Risk prediction tool for major haemorrhage. Kann 2007 ¹³⁹ Outdated Rule - Considers 1999 ACS Guideline. Lossius 2000 ¹⁵⁰ Non-validated triage tool – unclear explanation. In-hu Mann 1997 ¹⁵² Before and after study of trauma network (non-diagn McLellan 1989 ¹⁵⁸ In-hospital validation of early scoring system (estimat score). Meisler 2009 ¹⁶⁰ Abstract only Moen 2008 ¹⁶³ Study compares outcome of patients with severe headirectly to a neurosurgical department with those initiocal hospital (non-diagnostic). Mohan 2011 ¹⁶⁴ In hospital triage tool. Monti 1991 ¹⁶⁵ Outdated Rule - Considers 1990 ACS Guideline. Morris ¹⁶⁷ Outdated Rule - Considers Trauma Score. Nakahara 2010A ¹⁶⁸ Non-validated local triage tool – no evidence of valid. Nakamura 2012 ¹⁶⁹ Comparison of clinical outcomes between age groups protocol (non-diagnostic study) Nasr 2007 ¹⁷⁰ Non-validated in hospital trauma activation tool (Sick Trauma Rule). Newgard 2002A ¹⁷³ Prognostic study assessing variables predictive of monon-diagnostic). Newgard 2010A ¹⁷⁵ Non-validated triage tool – (Unclear description of clinon-diagnostic). Newgard 2010A ¹⁷⁶ Non-validated triage tool – considers only the physion ACSCOT. Newgard 2013C ¹⁷¹ Abstract only Norcross 1995 ¹⁷⁶ Outdated Rule - Considers 1990 ACS Guideline. Nuss 2001 ¹⁷⁷ Non-validated triage tool – unclear explanation. In-hu Non-validated triage tool – no evidence of validating Rule). Phillips 1996 ¹⁹⁴ Non-validated local triage tool – no evidence of validating Rule).	tion. (Paediatric
Kann 2007 ¹³⁹ Outdated Rule - Considers 1999 ACS Guideline. Lossius 2000 ¹⁵⁰ Non-validated triage tool – unclear explanation. In-ho Mann 1997 ¹⁵² Before and after study of trauma network (non-diagr McLellan 1989 ¹⁵⁸ In-hospital validation of early scoring system (estimatiscore). Meisler 2009 ¹⁶⁰ Abstract only Moen 2008 ¹⁶³ Study compares outcome of patients with severe hear directly to a neurosurgical department with those inflocal hospital (non-diagnostic). Mohan 2011 ¹⁶⁴ In hospital triage tool. Morris ¹⁶⁷ Outdated Rule - Considers 1990 ACS Guideline. Morris ¹⁶⁸ Outdated Rule - Considers Trauma Score. Nakahara 2010A ¹⁶⁸ Non-validated local triage tool – no evidence of validated (non-diagnostic) study) Nasr 2007 ¹⁷⁰ Non-validated in hospital trauma activation tool (Sick Trauma Rule). Newgard 2002A ¹⁷³ Prognostic study assessing variables predictive of monon-diagnostic. Newgard 2010A ¹⁷⁵ Non-validated triage tool – (Unclear description of clino-diagnostic). Newgard 2010A ¹⁷⁵ Non-validated triage tool – considers only the physion ACSCOT. Newgard 2013C ¹⁷¹ Abstract only Norcross 1995 ¹⁷⁶ Outdated Rule - Considers 1990 ACS Guideline. Nuss 2001 ¹⁷⁷ Non-validated triage tool – unclear explanation. In-hor Phillips 1996 ¹⁹⁴ Non-validated local triage tool – no evidence of validating Rule).	
Lossius 2000 ¹⁵⁰ Non-validated triage tool — unclear explanation. In-he Mann 1997 ¹⁵² Before and after study of trauma network (non-diagr McLellan 1989 ¹⁵⁸ In-hospital validation of early scoring system (estimat score). Meisler 2009 ¹⁶⁰ Abstract only Moen 2008 ¹⁶³ Study compares outcome of patients with severe hear directly to a neurosurgical department with those initiocal hospital (non-diagnostic). Mohan 2011 ¹⁶⁴ In hospital triage tool. Morris ¹⁶⁷ Outdated Rule - Considers 1990 ACS Guideline. Morris ¹⁶⁸ Nakamara 2010A ¹⁶⁸ Non-validated local triage tool — no evidence of valid. Nakamura 2012 ¹⁶⁹ Comparison of clinical outcomes between age groups protocol (non-diagnostic study) Nasr 2007 ¹⁷⁰ Non-validated in hospital trauma activation tool (Sick Trauma Rule). Newgard 2002A ¹⁷³ Prognostic study assessing variables predictive of mo (non-diagnostic). Newgard 2010A ¹⁷⁵ Non-validated triage tool — (Unclear description of cli Newgard 2013C ¹⁷¹ Non-validated triage tool — considers only the physio ACSCOT. Newgard 2013C ¹⁷¹ Non-validated Rule - Considers 1990 ACS Guideline. Nuss 2001 ¹⁷⁷ Non-validated triage tool — unclear explanation. In-he Phillips 1996 ¹⁹⁴ Non-validated local triage tool — no evidence of validatinge Rule).	
Mann 1997 ¹⁵² Before and after study of trauma network (non-diagn McLellan 1989 ¹⁵⁸ In-hospital validation of early scoring system (estimat score). Meisler 2009 ¹⁶⁰ Abstract only Moen 2008 ¹⁶³ Study compares outcome of patients with severe headirectly to a neurosurgical department with those initiocal hospital (non-diagnostic). Mohan 2011 ¹⁶⁴ In hospital triage tool. Monti 1991 ¹⁶⁵ Outdated Rule - Considers 1990 ACS Guideline. Morris ¹⁶⁷ Outdated Rule - Considers Trauma Score. Nakahara 2010A ¹⁶⁸ Non-validated local triage tool – no evidence of validated in hospital trauma activation tool (Sick Trauma Rule). Newgard 2007 ¹⁷⁰ Non-validated in hospital trauma activation tool (Sick Trauma Rule). Newgard 2002A ¹⁷³ Prognostic study assessing variables predictive of mo (non-diagnostic). Newgard 2010A ¹⁷⁵ Non-validated triage tool – (Unclear description of cli Newgard 2013C ¹⁷¹ Non-validated triage tool – considers only the physio ACSCOT. Newgard 2013C ¹⁷¹ Abstract only Norcross 1995 ¹⁷⁶ Outdated Rule - Considers 1990 ACS Guideline. Nuss 2001 ¹⁷⁷ Non-validated triage tool – unclear explanation. In-ho Phillips 1996 ¹⁹⁴ Non-validated local triage tool – no evidence of validatinge Rule).	
McLellan 1989 ¹⁵⁸ In-hospital validation of early scoring system (estimat score). Meisler 2009 ¹⁶⁰ Abstract only Moen 2008 ¹⁶³ Study compares outcome of patients with severe hear directly to a neurosurgical department with those initiocal hospital (non-diagnostic). Mohan 2011 ¹⁶⁴ In hospital triage tool. Monti 1991 ¹⁶⁵ Outdated Rule - Considers 1990 ACS Guideline. Morris ¹⁶⁷ Outdated Rule - Considers Trauma Score. Nakahara 2010A ¹⁶⁸ Non-validated local triage tool – no evidence of validated in hospital trauma activation tool (Sick Trauma Rule). Newgard 2002A ¹⁷³ Prognostic study assessing variables predictive of monon-diagnostic). Newgard 2010A ¹⁷⁵ Non-validated triage tool – (Unclear description of climal Newgard 2010A ¹⁷⁵ Non-validated triage tool – considers only the physion ACSCOT. Newgard 2013C ¹⁷¹ Abstract only Norcross 1995 ¹⁷⁶ Outdated Rule - Considers 1990 ACS Guideline. Nuss 2001 ¹⁷⁷ Non-validated triage tool – unclear explanation. In-hold Phillips 1996 ¹⁹⁴ Non-validated local triage tool – no evidence of validating Rule). Phillips 1996A ¹⁹³ Non-validated local triage tool – no evidence of validating Rule).	ospital triage tool.
Meisler 2009 ¹⁶⁰ Abstract only Moen 2008 ¹⁶³ Study compares outcome of patients with severe head irectly to a neurosurgical department with those initiocal hospital (non-diagnostic). Mohan 2011 ¹⁶⁴ In hospital triage tool. Monti 1991 ¹⁶⁵ Outdated Rule - Considers 1990 ACS Guideline. Morris ¹⁶⁷ Outdated Rule - Considers Trauma Score. Nakahara 2010A ¹⁶⁸ Non-validated local triage tool – no evidence of validated local triage tool – (Unclear description of clinon-diagnostic). Newgard 2002A ¹⁷³ Prognostic study assessing variables predictive of monon-diagnostic. Newgard 2013C ¹⁷² Non-validated triage tool – (Unclear description of clinon-validated triage tool – considers only the physion ACSCOT. Newgard 2013C ¹⁷¹ Abstract only Norcross 1995 ¹⁷⁶ Outdated Rule - Considers 1990 ACS Guideline. Nuss 2001 ¹⁷⁷ Non-validated triage tool – unclear explanation. In-house to provide triage tool – no evidence of validated Rule). Phillips 1996A ¹⁹³ Non-validated local triage tool – no evidence of validated Rule).	ostic).
Moen 2008 ¹⁶³ Study compares outcome of patients with severe head directly to a neurosurgical department with those initiocal hospital (non-diagnostic). Mohan 2011 ¹⁶⁴ In hospital triage tool. Monti 1991 ¹⁶⁵ Outdated Rule - Considers 1990 ACS Guideline. Morris ¹⁶⁷ Outdated Rule - Considers Trauma Score. Nakahara 2010A ¹⁶⁸ Non-validated local triage tool – no evidence of validated non-diagnostic study) Nasr 2007 ¹⁷⁰ Non-validated in hospital trauma activation tool (Sick Trauma Rule). Newgard 2002A ¹⁷³ Prognostic study assessing variables predictive of monon-diagnostic). Newgard 2010A ¹⁷⁵ Non-validated triage tool – (Unclear description of clinical outcomes between age groups protocol (non-diagnostic). Newgard 2010A ¹⁷⁵ Non-validated triage tool – (Unclear description of clinical outcomes only the physion ACSCOT. Newgard 2013C ¹⁷¹ Abstract only Norcross 1995 ¹⁷⁶ Outdated Rule - Considers 1990 ACS Guideline. Nuss 2001 ¹⁷⁷ Non-validated triage tool – unclear explanation. In-hold Triage Rule). Phillips 1996A ¹⁹³ Non-validated local triage tool – no evidence of validating Rule).	ed injury severity
directly to a neurosurgical department with those initiocal hospital (non-diagnostic). Mohan 2011 164 In hospital triage tool. Monti 1991 165 Outdated Rule - Considers 1990 ACS Guideline. Morris 167 Outdated Rule - Considers Trauma Score. Nakahara 2010A 168 Non-validated local triage tool – no evidence of validated local triage tool – no evidence of validated local triage tool – no evidence of validated in hospital trauma activation tool (Sick Trauma Rule). Newgard 2002A 173 Prognostic study assessing variables predictive of monon-diagnostic). Newgard 2005 172 Non-validated triage tool – (Unclear description of click Newgard 2010A 175 Non-validated triage tool – considers only the physion ACSCOT. Newgard 2013C 171 Abstract only Norcross 1995 176 Outdated Rule - Considers 1990 ACS Guideline. Nuss 2001 177 Non-validated triage tool – unclear explanation. In-hold Phillips 1996 194 Non-validated local triage tool – no evidence of validating Rule). Phillips 1996A 193 Non-validated local triage tool – no evidence of validating Rule).	
Monti 1991 ¹⁶⁵ Morris ¹⁶⁷ Outdated Rule - Considers 1990 ACS Guideline. Nakahara 2010A ¹⁶⁸ Non-validated local triage tool – no evidence of validated non-diagnostic study) Nasr 2007 ¹⁷⁰ Non-validated in hospital trauma activation tool (Sick Trauma Rule). Newgard 2002A ¹⁷³ Prognostic study assessing variables predictive of monon-diagnostic). Newgard 2010A ¹⁷⁵ Non-validated triage tool – (Unclear description of clinal Newgard 2010A ¹⁷⁵ Non-validated triage tool – considers only the physion ACSCOT. Newgard 2013C ¹⁷¹ Norcross 1995 ¹⁷⁶ Outdated Rule - Considers 1990 ACS Guideline. Nuss 2001 ¹⁷⁷ Non-validated triage tool – unclear explanation. In-hor non-validated local triage tool – no evidence of validated Rule). Phillips 1996A ¹⁹³ Non-validated local triage tool – no evidence of validated Rule).	• •
Morris ¹⁶⁷ Outdated Rule - Considers Trauma Score. Nakahara 2010A ¹⁶⁸ Non-validated local triage tool – no evidence of validated local triage local – no evidence of validated local local triage local – no evidence of validated local loca	
Nakahara 2010A ¹⁶⁸ Non-validated local triage tool – no evidence of validated Nakamura 2012 ¹⁶⁹ Comparison of clinical outcomes between age groups protocol (non-diagnostic study) Nasr 2007 ¹⁷⁰ Non-validated in hospital trauma activation tool (Sick Trauma Rule). Newgard 2002A ¹⁷³ Prognostic study assessing variables predictive of mo (non-diagnostic). Newgard 2005 ¹⁷² Non-validated triage tool – (Unclear description of cli Newgard 2010A ¹⁷⁵ Non-validated triage tool – considers only the physio ACSCOT. Newgard 2013C ¹⁷¹ Abstract only Norcross 1995 ¹⁷⁶ Outdated Rule - Considers 1990 ACS Guideline. Nuss 2001 ¹⁷⁷ Non-validated triage tool – unclear explanation. In-hold Triage Rule). Phillips 1996A ¹⁹³ Non-validated local triage tool – no evidence of validating Rule).	
Nakamura 2012 ¹⁶⁹ Comparison of clinical outcomes between age groups protocol (non-diagnostic study) Nasr 2007 ¹⁷⁰ Non-validated in hospital trauma activation tool (Sick Trauma Rule). Newgard 2002A ¹⁷³ Prognostic study assessing variables predictive of mo (non-diagnostic). Newgard 2005 ¹⁷² Non-validated triage tool – (Unclear description of cli Newgard 2010A ¹⁷⁵ Non-validated triage tool – considers only the physion ACSCOT. Newgard 2013C ¹⁷¹ Norcross 1995 ¹⁷⁶ Outdated Rule - Considers 1990 ACS Guideline. Nuss 2001 ¹⁷⁷ Non-validated triage tool – unclear explanation. In-hold Phillips 1996 ¹⁹⁴ Non-validated local triage tool – no evidence of validating Rule). Phillips 1996A ¹⁹³ Non-validated local triage tool – no evidence of validating Rule).	
protocol (non-diagnostic study) Nasr 2007 ¹⁷⁰ Non-validated in hospital trauma activation tool (Sick Trauma Rule). Newgard 2002A ¹⁷³ Prognostic study assessing variables predictive of mo (non-diagnostic). Newgard 2005 ¹⁷² Non-validated triage tool – (Unclear description of cli Newgard 2010A ¹⁷⁵ Non-validated triage tool – considers only the physio ACSCOT. Newgard 2013C ¹⁷¹ Abstract only Norcross 1995 ¹⁷⁶ Outdated Rule - Considers 1990 ACS Guideline. Nuss 2001 ¹⁷⁷ Non-validated triage tool – unclear explanation. In-ho Phillips 1996 ¹⁹⁴ Non-validated local triage tool – no evidence of validating Rule). Phillips 1996A ¹⁹³ Non-validated local triage tool – no evidence of validating Rule).	ation.
Trauma Rule). Newgard 2002A ¹⁷³ Prognostic study assessing variables predictive of mo (non-diagnostic). Newgard 2005 ¹⁷² Non-validated triage tool – (Unclear description of cli Newgard 2010A ¹⁷⁵ Non-validated triage tool – considers only the physio ACSCOT. Newgard 2013C ¹⁷¹ Abstract only Norcross 1995 ¹⁷⁶ Outdated Rule - Considers 1990 ACS Guideline. Nuss 2001 ¹⁷⁷ Non-validated triage tool – unclear explanation. In-ho Phillips 1996 ¹⁹⁴ Non-validated local triage tool – no evidence of validating Rule). Phillips 1996A ¹⁹³ Non-validated local triage tool – no evidence of validating Rule).	using the ACS-SCOT
(non-diagnostic). Newgard 2005 ¹⁷² Non-validated triage tool – (Unclear description of cli Newgard 2010A ¹⁷⁵ Non-validated triage tool – considers only the physio ACSCOT. Newgard 2013C ¹⁷¹ Abstract only Norcross 1995 ¹⁷⁶ Outdated Rule - Considers 1990 ACS Guideline. Nuss 2001 ¹⁷⁷ Non-validated triage tool – unclear explanation. In-ho Phillips 1996 ¹⁹⁴ Non-validated local triage tool – no evidence of validation and triage Rule). Phillips 1996A ¹⁹³ Non-validated local triage tool – no evidence of validation and triage Rule).	Kids Paediatric
Newgard 2010A ¹⁷⁵ Non-validated triage tool – considers only the physio ACSCOT. Newgard 2013C ¹⁷¹ Abstract only Norcross 1995 ¹⁷⁶ Outdated Rule - Considers 1990 ACS Guideline. Nuss 2001 ¹⁷⁷ Non-validated triage tool – unclear explanation. In-ho Phillips 1996 ¹⁹⁴ Non-validated local triage tool – no evidence of validating Rule). Phillips 1996A ¹⁹³ Non-validated local triage tool – no evidence of validating Rule).	rtality/major trauma
ACSCOT. Newgard 2013C ¹⁷¹ Abstract only Norcross 1995 ¹⁷⁶ Outdated Rule - Considers 1990 ACS Guideline. Nuss 2001 ¹⁷⁷ Non-validated triage tool – unclear explanation. In-ho Phillips 1996 ¹⁹⁴ Non-validated local triage tool – no evidence of validated Rule - Considers 1990 ACS Guideline. Non-validated triage tool – unclear explanation. In-ho Non-validated local triage tool – no evidence of validated Rule).	nical decision tool)
Norcross 1995 ¹⁷⁶ Outdated Rule - Considers 1990 ACS Guideline. Nuss 2001 ¹⁷⁷ Non-validated triage tool – unclear explanation. In-ho Phillips 1996 ¹⁹⁴ Non-validated local triage tool – no evidence of validation and triage Rule). Phillips 1996A ¹⁹³ Non-validated local triage tool – no evidence of validation and triage Rule).	ogic criteria of
Nuss 2001 ¹⁷⁷ Non-validated triage tool – unclear explanation. In-ho Phillips 1996 ¹⁹⁴ Non-validated local triage tool – no evidence of validation of triage Rule). Phillips 1996A ¹⁹³ Non-validated local triage tool – no evidence of validation of triage Rule).	
Phillips 1996 ¹⁹⁴ Non-validated local triage tool – no evidence of validation of triage Rule). Phillips 1996A ¹⁹³ Non-validated local triage tool – no evidence of validation of triage Rule).	
Triage Rule). Phillips 1996A ¹⁹³ Non-validated local triage tool – no evidence of validated Rule).	ospital triage tool.
Phillips 1996A ¹⁹³ Non-validated local triage tool – no evidence of validated local triage Rule).	ation. (Florida State
	ation. (Florida State
at cut-offs relating to Major Trauma.	c trauma score not
Potter 2013 ²⁰³ Incomplete reporting of data – cannot be extracted.	
Purtill 2008 ²⁰⁶ Incomplete study data – cannot be extracted.	
Qazi 1998 ²⁰⁷ Outdated Rule - Considers 1990 ACS Guideline.	
Rehn 2009 ²¹⁴ Study uses ASC-SCOT tool for trauma team activation Incorrect report of outcomes.	within a hospital.
Rominski 2014 ²¹⁷ Non-validated local triage tool - no evidence of validated Score).	tion. (South African
Sacco 2007 ²²² Major incident protocol – Sacco triage method	
Samplais 1997C ²²³ Study compares outcomes between direct and indire for MT patients (Non-diagnostic).	ct transfer to MTC

Reference	Reason for exclusion
Sartorius 2010 ²²⁴	Study reports prognostic ability of MGAP to predict death (non-diagnostic).
Scheetz 2003 ²²⁵	Outdated Rule - Considers 1999 ACS Guideline.
Scheetz 2007 ²²⁶	Invalidated triage tool – (CART 16 and CART 18 schemes)
Shah 2013 ²³²	Reports diagnostic accuracy of biochemical test (lactate test) -non-triage tool.
Shifflette 2010 ²³⁴	Study compares outcomes between different age groups (non-diagnostic).
Sola 1994 ²³⁹	In hospital trauma team activation algorithm.
Talbert 2007 ²⁴⁷	Abstract only
Ukiyama 2012 ²⁵⁵	In-hospital surgical triage tool – non-trauma population.
Uleberg 2007 ²⁵⁶	Outdated Rule - Considers 1993 ACS Guideline.
Van laarhoven 2014 ²⁵⁷	Non-validated triage tool – (The Field Triage Protocol - Netherlands)
Veenema 1995 ²⁵⁸	Compares prior stabilisation versus direct MTC transfer (non-diagnostic).
Viven 2011 ^{174,260}	Study not in English.
Wallis 2006 ²⁶²	Comparison of major incident triage tools (Paediatric Triage Tape, Jumpstart, Start, Careflight)
Wallis 2006A ²⁶³	Major incident tool (Paediatric Triage Tape)
Wolllaston 2004 ²⁷⁰	Non-validated local triage tool – no evidence of validation. (Toowoomba Adult Trauma Rule).
Wormer 2013 ²⁷¹	Study reports the impact of a trauma education on activation air ambulance (non-diagnostic).
Wuerz 1996 ²⁷²	Outdated Rule - Considers 1990 ACS Guideline.

J.2 Pre-alert processes

Table 40: Studies excluded from the clinical review

Reference	Reason for exclusion
Booth 2013 ²⁶	All patients not just trauma
Brown 2001 ³¹	All patients not just trauma

J.3 Receiving trauma teams

Table 41: Studies excluded from the clinical review

Study	Reason for exclusion	
Ahmed 2007 ⁴	Wrong comparison. Comparing different trauma team leaders	
Alberts 1999 ⁶	Wrong comparison. Before and after reorganisation of a trauma service with no details of trauma teams	
Anon-2002 ¹	Summary of service implementation	
Anon-2011 ²	Abstract	
Baker 1985 ¹⁴	Multiple interventions implemented at the same time	
Bevan 2009 ²³	No relevant outcomes - reports over and under triage rates	
Bhakta 2013 ²⁴	Wrong comparison. Implementation of a 24/7 open trauma bed protocol	
Chittawatanarat 2013 ⁴⁵	Wrong intervention	
Claridge 2010 ⁴⁸	Wrong intervention	

Study	Reason for exclusion
Cole 2013 ⁵³	Wrong comparison. Comparing different trauma team leaders
Cummings 2007 ⁶⁴	Wrong comparison. Comparing different trauma team leaders
Curtis 2011 ⁶⁶	Outcomes for over and under triaged patients
Davis 2010 ⁷⁴	Accuracy of an unvalidated pre-hospital triage tool
Deane 1989 ⁷⁶	Accuracy of a pre-hospital unvalidated triage tool
Dekeyser 1994 ⁷⁹	Financial costs of a 2-tiered system
Demarest 1999 ⁸¹	Comparison of in house vs. on call attending trauma surgeon. Wrong comparison. Comparing different trauma team leaders
Deo 1997 ⁸³	Comparison of different no of doctors resuscitating
Dutton 2003 ⁹⁰	Wrong intervention
Fallon 2014 ⁹⁹	Implementation of an attending vs. on call surgeon. Before and after study with significant differences in injury severity and no reporting of other confounders
Groven 2011 ¹¹⁴	Wrong comparison. Implementation of trauma service
Hartmann 1996 ¹²⁰	Wrong comparison. Comparing different trauma team leaders
Haut 2006 ¹²¹	Comparison of full time vs. part time trauma surgeon
Helling 2003 ¹²³	Wrong comparison. In-house vs. out of hospital attending trauma surgeon
Jenkins 2013 ¹³⁴	Review cross checked for references
Jenkins 2014 ¹³⁵	Wrong comparison. Comparing outcome for those treated by each tier rather than a comparison of different tiered or non-tiered systems.
Kouzminova 2009 ¹⁴³	Wrong comparison
Leeper 2013 ¹⁴⁶	Wrong comparison. Comparing different trauma team leaders
Lillebo 2012 ¹⁴⁸	Wrong intervention
Mcnicholas 2010 ¹⁵⁹	Abstract
Ochsner 1995 ¹⁸¹	Accuracy of a unvalidated pre-hospital triage tool
Ong 2014 ¹⁸³	Abstract
Plaisier 1998 ¹⁹⁵	Not People without traumatic brain injury. Inappropriate comparison
Podnos 1998 ¹⁹⁶	Wrong comparison. Comparing different trauma team leaders
Rehn 2012 ²¹³	Reports over and under triage rates
Ryan 1998 ²²¹	Comparison of outcomes for major trauma vs. stable trauma patients
Toulson 2005 ²⁵²	No relevant outcomes
Williams 2011 ²⁶⁷	Comparison of stable vs. major trauma patients

J.4 Transfer between emergency departments

Table 42: Studies excluded from the clinical review

Reference	Reason for exclusion
Burrell 1989 ³⁵	Incorrect study design (case series)
Isler 1977 ¹³⁰	Incorrect study design (abstract only)
Mann 2002 ¹⁵³	Incorrect interventions (air vs. ground transfer)
McGinn 1996 ¹⁵⁷	Incorrect study design (case series)
Porter 2014 ²⁰¹	Incorrect interventions (introduction of a call centre to arrange transfer and acceptance of trauma patients)
Ramnarayan 2003 ²¹⁰	Incorrect population (not trauma)

J.5 A trauma service providing continuity of care

Table 43: Studies excluded from the clinical review

Study	Reason for exclusion
Baker 198514	Study did not account for key confounding factors
Bhakta 201324	Study not relevant to the review: implementation of a 24/7 open trauma bed protocol in the surgical intensive care unit
Dutton 200390	Study not relevant to review: implementation of multidisciplinary rounds

J.6 Continuity of care the trauma coordinator role

Table 44: Studies excluded from the clinical review

Study	Reason for exclusion
Anderson 1991 ⁸	Incorrect study design. Commentary on trauma service delivery
Anderson 1994 ⁹	Incorrect study design. Commentary on trauma service delivery
Armitage 1997 ¹²	Conference abstract
Beachley 1988 ²¹	Incorrect study design. Background information only - delete from paper
beautiley 1500	flow chart
Brackin 2000 ²⁸	Conference abstract
Bull 2006 ³³	Conference abstract
Carter 2011 ⁴⁰	Incorrect study design. Commentary on trauma charge nurse role
Chakravarthy 2008 ⁴²	Incorrect study design. Commentary on the trauma nurse practitioner role
Civil 1995 ⁴⁷	Incorrect study design. Commentary on introduction of trauma coordinator
Clemow 2006 ⁵⁰	Incorrect study design. Audit of the impact of new ways of working. Not review population
Crouch 2015 ⁶¹	Incorrect study design. Survey.
Dekeyser 1993 ⁷⁸	Incorrect study design. Commentary on trauma nurse coordinator role
Gunnels 2001 ¹¹⁶	Incorrect study design. Commentary on critical response nurse role
Harrahill 1995 ¹¹⁹	Incorrect study design. Commentary on trauma case management
Harrahill 1999 ¹¹⁸	Incorrect study design. Commentary on role of trauma nurse practitioner
Heinemann 2004 ¹²²	Not review population. Treatment for substance use in patients with substance use issues following treatment for TBI
Hollingsworth-fridlund 2004 ¹²⁵	Incorrect study design. Commentary on quality assurance of trauma services
Jelinek 2014 ¹³²	Incorrect interventions. Trauma report nurse - triage responsibility only
Jones 2001 ¹³⁸	Incorrect study design. Commentary on training of critical care nurses
Martin 2011 ¹⁵⁵	Incorrect study design. Commentary on the impact of trauma nurses (no data)
Mendis 2012 ¹⁶¹	Indirect Population (lower limb) and not Major Trauma
Morgan 1987 ¹⁶⁶	Incorrect study design. Commentary on role of trauma nurse coordinator
Price 1988 ²⁰⁵	Incorrect study design. Commentary on role of trauma coordinator
Revell 2013 ²¹⁵	Conference abstract
Schweer 2004 ²²⁹	two models of care compared: case management vs. trauma co-ordinator

Sesperez 2001 ²³¹	Outcomes are not based on data from case management on its own but combination of implementation of clinical pathways and case management together
Songne 1991 ²⁴⁰	Incorrect study design. Commentary on role of trauma nurse

J.7 Documentation and transfer of information

Table 45: Studies excluded from the clinical review

Reference	Reason for exclusion
Carter 2009 ³⁸	Incorrect study design
Evans 2010 ⁹⁷	Incorrect study design
Evans 2010 ⁹⁶	Incorrect study design
Gopwani 2015 ¹¹²	No reportable data
Jenkin 2007 ¹³³	Incorrect study design
Knutsen 2013 ¹⁴²	Incorrect study design
Yong 2008 ²⁷³	Incorrect study design

J.8 Trauma audit

Table 46: Studies excluded from the clinical review

Reference	Reason for exclusion
Appelros 2007 ¹⁰	Reports on changes in stroke outcome in relation to fluctuation in submitting data to a national stroke audit
Batty 2004 ¹⁸	National audits conducted over two time periods to compare evidence – based prescribing in older people. No information provided on how the results were disseminated between audits. Reports changes in performance indicators.
Clark 1992 ⁴⁹	Investigation of the effectiveness of computer based and manual district and unit information systems for identifying hospital deaths eligible for reporting to the National Confidential Enquiry into Perioperative Deaths
Edwards 2007 ⁹³	Assessed whether it was possible to compared data being collected by a number of trauma services across Europe
Fuller 2011 ¹⁰⁴	Reports changes in care using the UK Trauma Audit and Research Network. No details on how the results were disseminated between audits.
Gordon 1989 ¹¹³	Audit of trauma deaths occurring in an accident and emergency department. No feedback on the audit findings given to staff
Hysong 2006 ¹²⁹	Compared how high versus low performers (clinical practice guideline adherence) use clinical audit data for feedback purpose. No trauma population
Lecky 2000 ¹⁴⁴	Reports changes in care using the UK Trauma Audit and Research Network. No details on how the results were disseminated between audits.
Olthof 2013 ¹⁸²	Reports on reliability of data collected for a Danish National Audit on trauma
O'Reilly 2015 ¹⁷⁹	Compared different local trauma registries in terms of information recorded.
Owen 1999 ¹⁸⁶	Reports consistency of data abstraction, interpretation and entry by two hospitals with an identical trauma database program

Reference	Reason for exclusion
Papadopoulos 1996 ¹⁸⁷	Reports autopsy findings of preventable pre-hospital deaths
Pedersen 2012 ¹⁸⁸	Reports on reliability of data collected for a Danish National Audit on schizophrenia
Penney 1995 ¹⁸⁹	Reports on changes in practice as a result of a National audit project on gynaecologists in Scotland
Peterson 2007 ¹⁹⁰	Intervention to improve adherence to guidelines
Petroze 2014 ¹⁹²	Reports on outcomes associated with hospital infections using a trauma registry in Rwanda
Pohlemann 2011 ¹⁹⁷	Reports survival trends and predictors of mortality using a German pelvic registry
Reeves 2008 ²¹²	Reports inter-rater reliability of data elements collected for a National stroke registry
Ringdal (2007) ²¹⁶	Feasibility study of using data from existing trauma registries of major hospitals in Scandinavia. Reports on common data points collected
Rostami 2009 ²¹⁸	Report on non-trauma local audits
Schwamm 2006 ²²⁷	Discussion of the challenges of quality improvement programs
Shravat 2006 ²³⁵	Reports changes in care as a result of the NICE head injury guideline
Sousa 2006 ²⁴¹	Literature review checked for references
Tee 2013 ²⁴⁹	Systematic review to assess the current state of spine registries

J.9 Paediatric trauma training

Table 47: Studies excluded from the clinical review

Study	Reason for exclusion
Ablah 20093	Incorrect study design
American academy of pediatrics 20137	Incorrect study design. Inappropriate comparison. Incorrect interventions
Burt 200737	Inappropriate comparison. Incorrect interventions
Carter 201339	Inappropriate comparison
Cooper 199354	Incorrect interventions
D'amelio 199568	Incorrect interventions
Dhingra 201284	Incorrect interventions
Falcone 200898	Incorrect interventions
Foltin 2002102	Incorrect interventions
Kendirli 2011141	Not guideline condition
Lin 2000149	Incorrect interventions
Mansfield 2001154	Incorrect population
Petrosyan 2009191	Incorrect interventions
Popp 2012200	Incorrect interventions
Pracht 2008204	Incorrect interventions
Schweich 1998230	Incorrect interventions
Srivastava 2012243	Incorrect interventions. Not guideline condition
Stone 2010244	Systematic review: literature search not sufficiently rigorous
Svenson 1996246	Incorrect interventions
Thorpe 2013250	Incorrect interventions

Study	Reason for exclusion
Trainor 2000253	Incorrect interventions
Waisman 2002261	No comparator group
Weinstock 2005265	Incorrect interventions
Wolfram 2003269	No comparator group

J.10 Information and support

Table 48: Studies excluded from the clinical review

Reference	Reason for exclusion
Castillo 2013 ⁴¹	Cohort study comparing multicomponent intervention (peer support, self-management, information provision and provider training). The only outcome reported in the multivariate analysis is PHQ. A final value score is used and there is no reporting of this score as baseline.
Coco 2012 ⁵²	Staff views on information and support for traumatic brain injury. No data on who should provide the information.
Coco 2013 ⁵¹	No information who should provide the information
Gabbe 2013 ¹⁰⁶	Patient views on what information should be provided. Included in major trauma guideline
Leith 2004 ¹⁴⁷	Patient and carers with traumatic brain injury views on service provision. No data on who should provide the information
O'Brien 2004 ¹⁷⁸	Patient experience of trauma resuscitation

J.11 Access to services

J.11.1 Airway

Table 49: Studies excluded from the clinical review

Study	Reason for exclusion
Althani 20145	Groups not matched at baseline and no adjustment
Bochicchio 200325	Specific interventions not directly compared
Bukur 201132	Specific interventions not directly compared
Corral 200756	Case study
Cudnik 201063	Wrong comparison
Davis 2005 71	Specific interventions not directly compared
Davis 2005C 72	Specific interventions not directly compared
Dunham 201489	Delay greater than 24 hours
Evans 201095	Groups not matched at baseline and no adjustment (GCS)
Evans 201194	Factors associated with complication in pre-hospital intubation
Frankel 1997103	Pre-hospital and hospital intubation groups not directly compared (reports deaths compared with TRISS)
Garner 1999108	Comparison of paramedic vs. physician care
Garner 2001107	No relevant outcomes. Results reported for treatment by critical care team but not just airway intervention
Hussmann 2011128	Intubated vs. non-intubated patients

Study	Reason for exclusion
Miraflor 2011162	No details of brain injury or shock
Oswalt 1992184	Not matched on confounders and no adjusted analysis
Ruchholtz 2002219.	Specific interventions not directly compared
Sise 2009237	Wrong comparison
Sloane 2000238	Groups not matched at baseline and no adjustment (ISS)
Trupka 1994254	Groups not matched at baseline and no adjustment (ISS)
Wang 2010264	Outcomes by experience in intubation
Winchell 1997268	Shock not compared/reported between groups and not adjusted for
Zonies 2009274	Abstract

J.11.2 Interventional radiology

Table 50: Studies excluded from the clinical review

Reference	Reason for exclusion
DeBoer 1982 ⁷⁵	Case series
Dick 2013 ⁸⁵	Incorrect intervention: fluid resuscitation
Farber 2012 ¹⁰¹	Incorrect intervention: fasciotomy
Gul 2012 ¹¹⁵	Case series
Lee 1984 ¹⁴⁵	Incorrect intervention: Laparotomy
Lu 1993 ¹⁵¹	Case series
Pommerening 2014 ¹⁹⁸	Incorrect intervention: Laparotomy
Poole 1994 ¹⁹⁹	Incorrect intervention: Fasciotomy
Rabin 2014 ²⁰⁸	Incorrect intervention: Aortic repair
Reed 2006 ²¹¹	Case series
Simmons 2011 ²³⁶	Incorrect intervention: Vascular surgery
Tanizaki 2014 ²⁴⁸	Incorrect intervention: Pelvic embolisation
Velmahos 1997a ²⁵⁹	Incorrect intervention: Fasciotomy
Williams 1997 ²⁶⁶	Incorrect intervention: Fasciotomy

References

- 1 Assessing trauma patients boosts efficiency. ED Management. 2002; 14(9):102
- 2 Improved flow aids patient safety. ED Management. 2011; 23(1):10-11
- Ablah E, Tinius AM, Konda K. Pediatric emergency preparedness training: are we on a path toward national dissemination? Journal of Trauma. 2009; 67(2 Suppl):S152-S158
- 4 Ahmed JM, Tallon JM, Petrie DA. Trauma management outcomes associated with nonsurgeon versus surgeon trauma team leaders. Annals of Emergency Medicine. 2007; 50(1):7-12
- 5 Al-Thani H, El-Menyar A, Latifi R. Prehospital versus Emergency Room Intubation of Trauma Patients in Qatar: A-2-year Observational Study. North American Journal of Medical Sciences. 2014; 6(1):12-18
- 6 Alberts KA, Bellander BM, Modin G. Improved trauma care after reorganisation: a retrospective analysis. European Journal of Surgery. 1999; 165(5):426-430
- 7 American Academy of Pediatrics, American College of Emergency Physicians, Emergency Nurses Association. Joint policy statement Guidelines for care of children in the Emergency Department. Journal of Emergency Nursing. 2013; 39(2):116-131
- 8 Anderson DS. Trauma center organization: a product line management model. Emergency Care Quarterly. 1991; 7(3):1-6
- 9 Anderson DS. Trauma service: cost-effective management of a cost-intensive resource. Trauma Quarterly. 1994; 11(4):328-332
- 10 Appelros P, Samuelsson M, Karlsson-Tivenius S, Lokander M, Terent A. A national stroke quality register: 12 years experience from a participating hospital. European Journal of Neurology. 2007; 14(8):890-894
- 11 Aprahamian C, Cattey RP, Walker AP, Gruchow HW, Seabrook G. Pediatric Trauma Score. Predictor of hospital resource use? Archives of Surgery. 1990; 125(9):1128-1131
- 12 Armitage K. Trauma at the new Children's Hospital Westmead NSW: the role of the trauma research nurse. Australian Emergency Nursing Journal. 1997; 1(2):21
- 13 Ashkenazi I, Kessel B, Khashan T, Haspel J, Oren M, Olsha O et al. Precision of in-hospital triage in mass-casualty incidents after terror attacks. Prehospital and Disaster Medicine. 2006; 21(1):20-23
- 14 Baker CC, Degutis LC, DeSantis J, Baue AE. Impact of a trauma service on trauma care in a university hospital. American Journal of Surgery. 1985; 149(4):453-458
- 15 Baker TW, King W, Soto W, Asher C, Stolfi A, Rowin ME. The efficacy of pediatric advanced life support training in emergency medical service providers. Pediatric Emergency Care. 2009; 25(8):508-512
- 16 Balik E, Ozok G, Ulman I, Demircan M, Sakalli U. Pediatric trauma score: Is it reliable in predicting mortality? Pediatric Surgery International. 1993; 8(1):54-55

- 17 Bamoski A, Kovach B, Podmore M, Pastis E, Fallon WFJ. Trauma triage: do AAMS transport guidelines do it effectively? Air Medical Journal. 1998; 17(1):19-23
- 18 Batty GM, Grant RL, Aggarwal R, Lowe D, Potter JM, Pearson MG et al. National clinical sentinel audit of evidence-based prescribing for older people. Journal of Evaluation in Clinical Practice. 2004; 10(2):273-279
- 19 Baxt WG, Berry CC, Epperson MD, Scalzitti V. The failure of prehospital trauma prediction rules to classify trauma patients accurately. Annals of Emergency Medicine. 1989; 18(1):1-8
- 20 Baxt WG, Jones G, Fortlage D. The trauma triage rule: a new, resource-based approach to the prehospital identification of major trauma victims. Annals of Emergency Medicine. 1990; 19(12):1401-1406
- 21 Beachley M, Snow S, Trimble P. Developing trauma care systems: the trauma nurse coordinator. Journal of Nursing Administration. 1988; 18(7-8):34-42
- 22 Bernard SA, Nguyen V, Cameron P, Masci K, Fitzgerald M, Cooper DJ et al. Prehospital rapid sequence intubation improves functional outcome for patients with severe traumatic brain injury: a randomized controlled trial. Annals of Surgery. 2010; 252(6):959-965
- 23 Bevan C, Officer C, Crameri J, Palmer C, Babl FE. Reducing "cry wolf" Changing trauma team activation at a pediatric trauma centre. Journal of Trauma. 2009; 66(3):698-702
- 24 Bhakta A, Bloom M, Warren H, Shah N, Casas T, Ewing T et al. The impact of implementing a 24/7 open trauma bed protocol in the surgical intensive care unit on throughput and outcomes.

 Journal of Trauma and Acute Care Surgery. 2013; 75(1):97-101
- 25 Bochicchio GV, Ilahi O, Joshi M, Bochicchio K, Scalea TM. Endotracheal intubation in the field does not improve outcome in trauma patients who present without an acutely lethal traumatic brain injury. Journal of Trauma. 2003; 54(2):307-311
- 26 Booth SM, Bloch M. An evaluation of a new prehospital pre-alert guidance tool. Emergency Medicine Journal. 2013; 30(10):820-823
- 27 Bouillon B, Lefering R, Vorweg M, Tiling T, Neugebauer E, Troidl H. Trauma score systems: Cologne Validation Study. Journal of Trauma. 1997; 42(4):652-658
- 28 Brackin LH, Martin N, Sheets S, Morse VL. Case study: implementation of trauma care coordination and its impact on emergency department length of stay... selected abstracts from the 3rd Annual Society of Trauma Nurses Conference: trauma nursing -- critical issues. Journal of Trauma Nursing. 2000; 7(2):40
- 29 Brown JB, Stassen NA, Bankey PE, Sangosanya AT, Cheng JD, Gestring ML. Mechanism of injury and special consideration criteria still matter: An evaluation of the national trauma triage protocol. Journal of Trauma Injury, Infection and Critical Care. 2011; 70(1):38-45
- 30 Brown LH, Hubble MW, Cone DC, Millin MG, Schwartz B, Patterson PD et al. Paramedic determinations of medical necessity: a meta-analysis. Prehospital Emergency Care. 2009; 13(4):516-527
- 31 Brown R, Warwick J. Blue calls--time for a change? Emergency Medicine Journal. 2001; 18(4):289-292

- 32 Bukur M, Kurtovic S, Berry C, Tanios M, Margulies DR, Ley EJ et al. Pre-hospital intubation is associated with increased mortality after traumatic brain injury. Journal of Surgical Research. 2011; 170(1):e117-e121
- 33 Bull K. Equipping level 1 registered nurses to coordinate a metropolitan emergency department... CENA 2006 National Conference abstracts. Australasian Emergency Nursing Journal. 2006; 9(3):139-140
- 34 Buren LAH, Daugaard M, Larsen JKR, Laustrup TK. Visitation by physicians did not improve triage in trauma patients. Danish Medical Journal. 2013; 60(11):A4717
- 35 Burrell AR, Haynes SB, Wilson RD. A rural retrieval service. Anaesthesia and Intensive Care. 1989; 17(2):175-179
- 36 Burstein JL, Henry MC, Alicandro JM, McFadden K, Thode HCJ, Hollander JE. Evidence for and impact of selective reporting of trauma triage mechanism criteria. Academic Emergency Medicine. 1996; 3(11):1011-1015
- 37 Burt CW, Middleton KR. Factors associated with ability to treat pediatric emergencies in US hospitals. Pediatric Emergency Care. 2007; 23(10):681-689
- 38 Carter AJE, Davis KA, Evans LV, Cone DC. Information loss in emergency medical services handover of trauma patients. Prehospital Emergency Care. 2009; 13(3):280-285
- 39 Carter EA, Waterhouse LJ, Kovler ML, Fritzeen J, Burd RS. Adherence to ATLS primary and secondary surveys during pediatric trauma resuscitation. Resuscitation. 2013; 84(1):66-71
- 40 Carter R. The Trauma Charge Nurse in the Pediatric Emergency Department. Journal of Emergency Nursing. 2011; 37(3):289-291
- 41 Castillo RC, Wegener ST, Newell MZ, Carlini AR, Bradford AN, Heins SE et al. Improving outcomes at Level I trauma centers: an early evaluation of the Trauma Survivors Network. Journal of Trauma and Acute Care Surgery. 2013; 74(6):1534-1540
- 42 Chakravarthy AA. Core competencies for a trauma subspecialty nurse practitioner. Journal of Trauma Nursing. 2008; 15(3):145-148
- 43 Chan BS, Walker PJ, Cass DT. Urban trauma: an analysis of 1,116 paediatric cases. Journal of Trauma. 1989; 29(11):1540-1547
- 44 Cheung R, Ardolino A, Lawrence T, Bouamra O, Lecky F, Berry K et al. The accuracy of existing prehospital triage tools for injured children in England--an analysis using trauma registry data. Emergency Medicine Journal. 2013; 30(6):476-479
- 45 Chittawatanarat K, Ditsatham C, Chandacham K, Chotirosniramit N. Effects of rapid response trauma team in thoracic injuries in northern trauma center level I. Journal of the Medical Association of Thailand. 2013; 96(10):1319-1325
- 46 Ciesla DJ, Tepas JJ, Pracht EE, Langland-Orban B, Cha JY, Flint LM. Fifteen-year trauma system performance analysis demonstrates optimal coverage for most severely injured patients and identifies a vulnerable population. Journal of the American College of Surgeons. 2013; 216(4):687-688

- 47 Civil I. Trauma system coordination in New Zealand: a year of progress. New Zealand Medical Journal. 1995; 108(996):93-94
- 48 Claridge JA, Golob JFJ, Leukhardt WH, Kan JA, Como JJ, Malangoni MA et al. Trauma team activation can be tailored by prehospital criteria. American Surgeon. 2010; 76(12):1401-1407
- 49 Clark L, Doyle P, Duran E, Kishore P. Effective audit: reporting to the National Confidential Enquiry into Perioperative Deaths. BMJ. 1992; 304(6840):1472-1474
- 50 Clemow R, Seah J. Collaborative working to improve the return of patients to their usual place of residence following fractured neck of femur. Journal of Orthopaedic Nursing. 2006; 10(1):33-37
- 51 Coco K, Tossavainen K, Jaaskelainen JE, Turunen H. The provision of emotional support to the families of traumatic brain injury patients: perspectives of Finnish nurses. Journal of Clinical Nursing. 2013; 22(9-10):1467-1476
- 52 Coco K, Tossavainen K, Jääskeläinen J, Turunen H. Providing informational support to the families of TBI patients: a survey of nursing staff in Finland. British Journal of Neuroscience Nursing. 2012; 8(6):337-345
- 53 Cole EM, West A, Davenport R, Naganathar S, Kanzara T, Carey M et al. Can residents be effective trauma team leaders in a major trauma centre? Injury. 2013; 44(1):18-22
- 54 Cooper A, Barlow B, DiScala C, String D, Ray K, Mottley L et al. Efficacy of pediatric trauma care: Results of a population-based study. Journal of Pediatric Surgery. 1993; 28(3):299-305
- 55 Cornish JA, Tilney HS, Tan E, Thompson MR, Smith JJ, Tekkis PP. The National Bowel Cancer Audit Project: what do trusts think of the National Bowel Cancer Audit and how can it be improved? Techniques in Coloproctology. 2011; 15(1):53-59
- 56 Corral E, Silva J, Suarez RM, Nunez J, Cuesta C. A successful emergency thoracotomy performed in the field. Resuscitation. 2007; 75(3):530-533
- 57 Cottington EM, Young JC, Shufflebarger CM, Kyes F, Peterson FVJ, Diamond DL. The utility of physiological status, injury site, and injury mechanism in identifying patients with major trauma. Journal of Trauma. 1988; 28(3):305-311
- 58 Cox S, Smith K, Currell A, Harriss L, Barger B, Cameron P. Differentiation of confirmed major trauma patients and potential major trauma patients using pre-hospital trauma triage criteria. Injury. 2011; 42(9):889-895
- 59 Cross KP, Cicero MX. Independent application of the Sacco Disaster Triage Method to pediatric trauma patients. Prehospital and Disaster Medicine. 2012; 27(4):306-311
- 60 Cross KP, Cicero MX. Head-to-head comparison of disaster triage methods in pediatric, adult, and geriatric patients. Annals of Emergency Medicine. 2013; 61(6):668-676
- 61 Crouch R, McHale H, Palfrey R, Curtis K. The trauma nurse coordinator in England: a survey of demographics, roles and resources. International Emergency Nursing. 2015; 23(1):8-12
- 62 Crystal R, Bleetman A, Steyn R. Ambulance crew assessment of trauma severity and alerting practice for trauma patients brought to a general hospital. Resuscitation. 2004; 60(3):279-282

- 63 Cudnik MT, Newgard CD, Daya M, Jui J. The impact of rapid sequence intubation on trauma patient mortality in attempted prehospital intubation. Journal of Emergency Medicine. 2010; 38(2):175-181
- 64 Cummings GE, Mayes DC. A comparative study of designated Trauma Team Leaders on trauma patient survival and emergency department length-of-stay. CJEM. 2007; 9(2):105-110
- 65 Curtis K, Lien D, Chan A, Grove P, Morris R. The impact of trauma case management on patient outcomes. Journal of Trauma. 2002; 53(3):477-482
- 66 Curtis K, Olivier J, Mitchell R, Cook A, Rankin T, Rana A et al. Evaluation of a tiered trauma call system in a level 1 trauma centre. Injury. 2011; 42(1):57-62
- 67 Curtis K, Zou Y, Morris R, Black D. Trauma case management: improving patient outcomes. Injury. 2006; 37(7):626-632
- 68 D'Amelio LF, Hammond JS, Thomasseau J, Sutyak JP. "Adult" trauma surgeons with pediatric commitment: a logical solution to the pediatric trauma manpower problem. American Surgeon. 1995; 61(11):968-974
- 69 Davenport RA, Tai N, West A, Bouamra O, Aylwin C, Woodford M et al. A major trauma centre is a specialty hospital not a hospital of specialties. British Journal of Surgery. 2010; 97(1):109-117
- 70 Davidson GH, Rivara FP, Mack CD, Kaufman R, Jurkovich GJ, Bulger EM. Validation of prehospital trauma triage criteria for motor vehicle collisions. Journal of Trauma and Acute Care Surgery. 2014; 76(3):755-761
- 71 Davis DP, Peay J, Serrano JA, Buono C, Vilke GM, Sise MJ et al. The impact of aeromedical response to patients with moderate to severe traumatic brain injury. Annals of Emergency Medicine. 2005; 46(2):115-122
- 72 Davis DP, Peay J, Sise MJ, Vilke GM, Kennedy F, Eastman AB et al. The impact of prehospital endotracheal intubation on outcome in moderate to severe traumatic brain injury. Journal of Trauma. 2005; 58(5):933-939
- 73 Davis JS, Allan BJ, Sobowale O, Ivascu F, Orion K, Schulman CI. Evaluation of a new elderly trauma triage algorithm. Southern Medical Journal. 2012; 105(9):447-451
- 74 Davis T, Dinh M, Roncal S, Byrne C, Petchell J, Leonard E et al. Prospective evaluation of a twotiered trauma activation protocol in an Australian major trauma referral hospital. Injury. 2010; 41(5):470-474
- 75 de Boer HH, Horrevorts AM, Gimbrere JS. Emergency laparotomy in multiply injured patients. Injury. 1982; 14(1):35-38
- 76 Deane SA, Gaudry PL, Pearson I, Ledwidge DG, Read C. Implementation of a trauma team. Australian and New Zealand Journal of Surgery. 1989; 59(5):373-378
- 77 Deane SA, Gaudry PL, Roberts RF, Juul O, Little JM. Trauma triage--a comparison of the trauma score and the vital signs score. Australian and New Zealand Journal of Surgery. 1986; 56(3):191-197
- 78 DeKeyser FG, Paratore A, Camp L. Trauma nurse coordinator: three unique roles. Nursing Management. 1993; 24(12):56A-56H

- 79 DeKeyser FG, Paratore A, Seneca RP, Trask A. Decreasing the cost of trauma care: a system of secondary inhospital triage. Annals of Emergency Medicine. 1994; 23(4):841-844
- 80 Delgado MK, Spain D, Weir S, Goldhaber-Fiebert J. The cost-effectiveness of improvements in prehospital trauma triage in the U.S. Academic Emergency Medicine. 2012; 19:S138
- 81 Demarest GB, Scannell G, Sanchez K, Dziwulski A, Qualls C, Schermer CR et al. In-house versus oncall attending trauma surgeons at comparable level I trauma centers: a prospective study. Journal of Trauma. 1999; 46(4):535-2
- 82 Demetriades D, Chan LS, Velmahos G, Berne TV, Cornwell EE, Belzberg H et al. TRISS methodology in trauma: the need for alternatives. British Journal of Surgery. 1998; 85(3):379-384
- 83 Deo SD, Knottenbelt JD, Peden MM. Evaluation of a small trauma team for major resuscitation. Injury. 1997; 28(9-10):633-637
- 84 Dhingra P, Ngeth P, Prak M, Ung S. Assessment of the effect of Advanced Paediatric Life Support training on level of self-perceived preparedness among health-care workers in Cambodia. Emergency Medicine Australasia. 2012; 24(3):329-335
- 85 Dick F, Erdoes G, Opfermann P, Eberle B, Schmidli J, von Allmen RS. Delayed volume resuscitation during initial management of ruptured abdominal aortic aneurysm. Journal of Vascular Surgery. 2013; 57(4):943-950
- 86 Dinh MM, Oliver M, Bein KJ, Roncal S, Byrne CM. Performance of the New South Wales Ambulance Service major trauma transport protocol (T1) at an inner city trauma centre. Emergency Medicine Australasia. 2012; 24(4):401-407
- 87 DO HQ, Hesselfeldt R, Steinmetz J, Rasmussen LS. Is paediatric trauma severity overestimated at triage? An observational follow-up study. Acta Anaesthesiologica Scandinavica. 2014; 58(1):98-105
- 88 Dowd MD, McAneney C, Lacher M, Ruddy RM. Maximizing the sensitivity and specificity of pediatric trauma team activation criteria. Academic Emergency Medicine. 2000; 7(10):1119-1125
- 89 Dunham CM, Cutrona AF, Gruber BS, Calderon JE, Ransom KJ, Flowers LL. Early tracheostomy in severe traumatic brain injury: evidence for decreased mechanical ventilation and increased hospital mortality. International Journal of Burns and Trauma. 2014; 4(1):14-24
- 90 Dutton RP, Cooper C, Jones A, Leone S, Kramer ME, Scalea TM. Daily multidisciplinary rounds shorten length of stay for trauma patients. Journal of Trauma-Injury Infection and Critical Care. 2003; 55(5):913-919
- 91 Eastes LS, Norton R, Brand D, Pearson S, Mullins RJ. Outcomes of patients using a tiered trauma response protocol. Journal of Trauma. 2001; 50(5):908-913
- 92 Eastridge BJ, Butler F, Wade CE, Holcomb JB, Salinas J, Champion HR et al. Field triage score (FTS) in battlefield casualties: validation of a novel triage technique in a combat environment.

 American Journal of Surgery. 2010; 200(6):724-727
- 93 Edwards A, Di Bartolomeo S, Chieregato A, Coats T, Della Corte F, Giannoudis P et al. A comparison of European Trauma Registries. The first report from the EuroTARN Group. Resuscitation. 2007; 75(2):286-297

- 94 Evans HL, Warner K, Bulger EM, Sharar SR, Maier RV, Cuschieri J. Pre-hospital intubation factors and pneumonia in trauma patients. Surgical Infections. 2011; 12(5):339-344
- 95 Evans HL, Zonies DH, Warner KJ, Bulger EM, Sharar SR, Maier RV et al. Timing of intubation and ventilator-associated pneumonia following injury. Archives of Surgery. 2010; 145(11):1041-1046
- 96 Evans SM, Murray A, Patrick I, Fitzgerald M, Smith S, Andrianopoulos N et al. Assessing clinical handover between paramedics and the trauma team. Injury. 2010; 41(5):460-464
- 97 Evans SM, Murray A, Patrick I, Fitzgerald M, Smith S, Cameron P. Clinical handover in the trauma setting: a qualitative study of paramedics and trauma team members. Quality and Safety in Health Care. 2010; 19(6):e57
- 98 Falcone RAJ, Daugherty M, Schweer L, Patterson M, Brown RL, Garcia VF. Multidisciplinary pediatric trauma team training using high-fidelity trauma simulation. Journal of Pediatric Surgery. 2008; 43(6):1065-1071
- 99 Fallon SC, Delemos D, Christopher D, Frost M, Wesson DE, Naik-Mathuria B. Trauma surgeon becomes consultant: evaluation of a protocol for management of intermediate-level trauma patients. Journal of Pediatric Surgery. 2014; 49(1):178-3
- 100 Fanta K, Cook B, Falcone RAJ, Rickets C, Schweer L, Brown RL et al. Pediatric trauma nurse practitioners provide excellent care with superior patient satisfaction for injured children. Journal of Pediatric Surgery. 2006; 41(1):277-281
- 101 Farber A, Tan TW, Hamburg NM, Kalish JA, Joglar F, Onigman T et al. Early fasciotomy in patients with extremity vascular injury is associated with decreased risk of adverse limb outcomes: a review of the National Trauma Data Bank. Injury. 2012; 43(9):1486-1491
- 102 Foltin G, Markenson D, Tunik M, Wellborn C, Treiber M, Cooper A. Assessment of pediatric patients by emergency medical technicians-basic. Pediatric Emergency Care. 2002; 18(2):81-85
- 103 Frankel H, Rozycki G, Champion H, Harviel JD, Bass R. The use of TRISS methodology to validate prehospital intubation by urban EMS providers. American Journal of Emergency Medicine. 1997; 15(7):630-632
- 104 Fuller G, Bouamra O, Woodford M, Jenks T, Patel H, Coats TJ et al. Temporal trends in head injury outcomes from 2003 to 2009 in England and Wales. British Journal of Neurosurgery. 2011; 25(3):414-421
- 105 Fullerton Z, Donald GW, Cryer HG, Lewis CE, Cheaito A, Cohen M et al. Trauma system overtriage: are we on track? American Surgeon. 2014; 80(10):960-965
- 106 Gabbe BJ, Sleney JS, Gosling CM, Wilson K, Hart MJ, Sutherland AM et al. Patient perspectives of care in a regionalised trauma system: lessons from the Victorian State Trauma System. Medical Journal of Australia. 2013; 198(3):149-152
- 107 Garner A, Crooks J, Lee A, Bishop R. Efficacy of prehospital critical care teams for severe blunt head injury in the Australian setting. Injury. 2001; 32(6):455-460
- 108 Garner A, Rashford S, Lee A, Bartolacci R. Addition of physicians to paramedic helicopter services decreases blunt trauma mortality. Australian and New Zealand Journal of Surgery. 1999; 69(10):697-701

- 109 Garwe T, Cowan LD, Neas BR, Sacra JC, Albrecht RM. Directness of transport of major trauma patients to a level I trauma center: a propensity-adjusted survival analysis of the impact on short-term mortality. Journal of Trauma. 2011; 70(5):1118-1127
- 110 Garwe T, Cowan LD, Neas BR, Sacra JC, Albrecht RM, Rich KM. A propensity score analysis of prehospital factors and directness of transport of major trauma patients to a level I trauma center. Journal of Trauma. 2011; 70(1):120-129
- 111 Garwe T, Roberts ZV, Albrecht RM, Morgan AE, Johnson JJ, Neas BR. Direct transport of geriatric trauma patients with pelvic fractures to a Level I trauma center within an organized trauma system: impact on two-week incidence of in-hospital complications. American Journal of Surgery. 2012; 204(6):921-926
- 112 Gopwani PR, Brown KM, Quinn MJ, Dorosz EJ, Chamberlain JM. SOUND: a structured handoff tool improves patient handoffs in a pediatric emergency department. Pediatric Emergency Care. 2015; 31(2):83-87
- 113 Gordon MWG, Luke C, Robertson CE, Busuttil A. An audit of trauma deaths occurring in the accident and emergency department. Archives of Emergency Medicine. 1989; 6(2):107-115
- 114 Groven S, Eken T, Skaga NO, Roise O, Naess PA, Gaarder C. Long-lasting performance improvement after formalization of a dedicated trauma service. Journal of Trauma. 2011; 70(3):569-574
- 115 Gul M, Aliosmanoglu I, Oguz A, Ulger BV, Turkoglu A. Factors effecting mortality in abdominal major vascular injuries. HealthMED. 2012; 6(12):4043-4046
- 116 Gunnels D, Gunnels M. The critical response nurse role: an innovative solution for providing skilled trauma nurses. International Journal of Trauma Nursing. 2001; 7(1):3-7
- 117 Haan JM, Dutton RP, Willis M, Leone S, Kramer ME, Scalea TM. Discharge rounds in the 80-hour workweek: importance of the trauma nurse practitioner. Journal of Trauma. 2007; 63(2):339-343
- 118 Harrahill M, Eastes L. Trauma nurse practitioner: the perfect job? Journal of Emergency Nursing. 1999; 25(4):337-338
- 119 Harrahill MA. Trauma case management: an extension of the trauma coordinator role. International Journal of Trauma Nursing. 1995; 1(3):70-73
- 120 Hartmann J, Gabram S, Jacobs L, Libby M. A model for an integrated emergency medicine/trauma service. Academic Emergency Medicine. 1996; 3(12):1136-1139
- 121 Haut ER, Chang DC, Efron DT, Cornwell EE. Injured patients have lower mortality when treated by "full-time" trauma surgeons vs. surgeons who cover trauma "part-time". Journal of Trauma. 2006; 61(2):272-279
- 122 Heinemann AW, Corrigan JD, Moore D. Case Management for Traumatic Brain Injury Survivors with Alcohol Problems. Rehabilitation Psychology. 2004; 49(2):156-166
- 123 Helling TS, Nelson PW, Shook JW, Lainhart K, Kintigh D. The presence of in-house attending trauma surgeons does not improve management or outcome of critically injured patients. Journal of Trauma. 2003; 55(1):20-25

- 124 Henry MC, Hollander JE, Alicandro JM, Cassara G, O'Malley S, Thode HCJ. Incremental benefit of individual American College of Surgeons trauma triage criteria. Academic Emergency Medicine. 1996; 3(11):992-1000
- 125 Hollingsworth-Fridlund P, Mattice C, Hotz H, Martin K, Fitzpatrick K, Klein J. A trauma Performance Improvement plan template. Journal of Trauma Nursing. 2004; 11(4):144-152
- 126 Horne S, Vassallo J, Read J, Ball S. UK triage--an improved tool for an evolving threat. Injury. 2013; 44(1):23-28
- 127 Howell GM, Peitzman AB, Nirula R, Rosengart MR, Alarcon LH, Billiar TR et al. Delay to therapeutic interventional radiology postinjury: time is of the essence. Journal of Trauma. 2010; 68(6):1296-1300
- 128 Hussmann B, Lefering R, Waydhas C, Ruchholtz S, Wafaisade A, Kauther MD et al. Prehospital intubation of the moderately injured patient: a cause of morbidity? A matched-pairs analysis of 1,200 patients from the DGU Trauma Registry. Critical Care. 2011; 15(5):R207
- 129 Hysong SJ, Best RG, Pugh JA. Audit and feedback and clinical practice guideline adherence: making feedback actionable. Implementation Science. 2006; 1:9
- 130 Isler C. Reducing the risk in relocating the elderly. Abstracts of Hospital Management Studies. 1978; 14(3):18453-184CH
- 131 Jarrett LA, Emmett M. Utilizing trauma nurse practitioners to decrease length of stay. Journal of Trauma Nursing. 2009; 16(2):68-72
- 132 Jelinek L, Fahje C, Immermann C, Elsbernd T. The trauma report nurse: a trauma triage process improvement project. Journal of Emergency Nursing. 2014; 40(5):e111-e117
- 133 Jenkin A, Abelson-Mitchell N, Cooper S. Patient handover: time for a change? Accident and Emergency Nursing. 2007; 15(3):141-147
- 134 Jenkins P, Kehoe A, Smith JE. Is a two-tier trauma team activation system the most effective way to manage trauma in the UK? Trauma. 2013; 15(4):322-330
- 135 Jenkins P, Rogers J, Kehoe A, Smith JE. An evaluation of the use of a two-tiered trauma team activation system in a UK major trauma centre. Emergency Medicine Journal. 2014;
- 136 Johnson WP. Evaluation of the Pediatric Trauma Triage Checklist as a prehospital pediatric trauma triage tool for the state of Florida. Prehospital and Disaster Medicine. 1996; 11(1):20-26
- 137 Jones J, Newman C, Krohmer J, Mattice C. Accuracy of the Prehospital Index in identifying major hemorrhage in trauma victims. Prehospital and Disaster Medicine. 1993; 8(3):237-240
- 138 Jones TL, Mims BC, Luecke LE. Two successful models for preparing competent critical care nurses. The Parkland Health and Hospital System Critical Care and Trauma Nurse Internship and Critical Care Residency. Critical Care Nursing Clinics of North America. 2001; 13(1):35-52
- 139 Kann SH, Hougaard K, Christensen EF. Evaluation of pre-hospital trauma triage criteria: a prospective study at a Danish level I trauma centre. Acta Anaesthesiologica Scandinavica. 2007; 51(9):1172-1177

- 140 Kaplan LJ, Santora TA, Blank-Reid CA, Trooskin SZ. Improved emergency department efficiency with a three-tier trauma triage system. Injury. 1997; 28(7):449-453
- 141 Kendirli T, Caltik A, Duman M, Yilmaz HL, Yildizdas D, Bosnak M et al. Effect of pediatric advanced life support course on pediatric residents' intubation success. Pediatrics International. 2011; 53(1):94-99
- 142 Knutsen GO, Fredriksen K. Usage of documented pre-hospital observations in secondary care: a questionnaire study and retrospective comparison of records. Scandinavian Journal of Trauma, Resuscitation and Emergency Medicine. 2013; 21:13
- 143 Kouzminova N, Shatney C, Palm E, McCullough M, Sherck J. The efficacy of a two-tiered trauma activation system at a level I trauma center. Journal of Trauma. 2009; 67(4):829-833
- 144 Lecky F, Woodford M, Yates DW. Trends in trauma care in England and Wales 1989-97. The Lancet. 2000; 355(9217):1771-1775
- 145 Lee WC, Uddo JFJ, Nance FC. Surgical judgment in the management of abdominal stab wounds. Utilizing clinical criteria from a 10-year experience. Annals of Surgery. 1984; 199(5):549-554
- 146 Leeper WR, Leeper TJ, Vogt KN, Charyk-Stewart T, Gray DK, Parry NG. The role of trauma team leaders in missed injuries: does specialty matter? Journal of Trauma and Acute Care Surgery. 2013; 75(3):387-390
- 147 Leith KH, Phillips L, Sample PL. Exploring the service needs and experiences of persons with TBI and their families: the South Carolina experience. Brain Injury. 2004; 18(12):1191-1208
- 148 Lillebo B, Seim A, Vinjevoll OP, Uleberg O. What is optimal timing for trauma team alerts? A retrospective observational study of alert timing effects on the initial management of trauma patients. Journal of Multidisciplinary Healthcare. 2012; 5:207-213
- 149 Lin IJ, Chi CS, Chen CH, Wang TM. The follow-up on the training course of pediatric advanced life support. Acta Paediatrica Taiwanica = Taiwan Er Ke Yi Xue Hui Za Zhi. 2000; 41(4):205-210
- 150 Lossius HM, Langhelle A, Pillgram-Larsen J, Lossius TA, Soreide E, Laake P et al. Efficiency of activation of the trauma team in a Norwegian trauma referral centre. European Journal of Surgery. 2000; 166(10):760-764
- 151 Lu Y, Huang Y, Zhao L, Li R, Shi K, Ma P et al. Management of major arterial injuries of the limbs in 166 cases. Iowa Orthopaedic Journal. 1993; 13:183-195
- 152 Mann NC, Hedges JR, Mullins RJ, Helfand M, Worrall W, Zechnich AD. Rural hospital transfer patterns before and after implementation of a statewide trauma system. OHSU Rural Trauma Research Group. Academic Emergency Medicine. 1997; 4(8):764-771
- 153 Mann NC, Pinkney KA, Price DD, Rowland D, Arthur M, Hedges JR et al. Injury mortality following the loss of air medical support for rural interhospital transport. Academic Emergency Medicine. 2002; 9(7):694-698
- 154 Mansfield CJ, Price J, Frush KS, Dallara J. Pediatric emergencies in the office: are family physicians as prepared as pediatricians? Journal of Family Practice. 2001; 50(9):757-761
- 155 Martin S. Designated Trauma Nurses in the Emergency Department: Do They Impact Patient Outcomes? Journal of Emergency Nursing. 2011; 37(4):413-416

- 156 McFetridge B, Gillespie M, Goode D, Melby V. An exploration of the handover process of critically ill patients between nursing staff from the emergency department and the intensive care unit. Nursing in Critical Care. 2007; 12(6):261-269
- 157 McGinn GH, MacKenzie RE, Donnelly JA, Smith EA, Runcie CJ. Interhospital transfer of the critically ill trauma patient: the potential role of a specialist transport team in a trauma system. Journal of Accident and Emergency Medicine. 1996; 13(2):90-92
- 158 McLellan BA, Koch JP, Wortzman D, Rogers C, Szalai J, Williams D. Early identification of high-risk patients using the "estimated" injury severity score and age. Accident; Analysis and Prevention. 1989; 21(3):283-290
- 159 McNicholas A, Fernandez F, Malka A, Cardenas L, Zavilla J, Schwab C. A tier II trauma triage system within the emergency department is effective in identifying injured geriatric patients at risk for ICU admission. Critical Care Medicine. 2010; 38:A52
- 160 Meisler R, Berlac PA. Prehospital trauma triage before and after deployment of a physicianmanned mobile emergency care unit. Acta Anaesthesiologica Scandinavica, Supplement. 2009; 53(119):51
- 161 Mendis D, Vesely M. Improvements in the management of trauma patients with the introduction of a lower limb trauma coordinator. Trauma Monthly. 2012; 16(4):201-202
- 162 Miraflor E, Chuang K, Miranda MA, Dryden W, Yeung L, Strumwasser A et al. Timing is everything: delayed intubation is associated with increased mortality in initially stable trauma patients. Journal of Surgical Research. 2011; 170(2):286-290
- 163 Moen KG, Klepstad P, Skandsen T, Fredriksli OA, Vik A. Direct transport versus interhospital transfer of patients with severe head injury in Norway. European Journal of Emergency Medicine. 2008; 15(5):249-255
- 164 Mohan D, Rosengart MR, Farris C, Cohen E, Angus DC, Barnato AE. Assessing the feasibility of the American College of Surgeons' benchmarks for the triage of trauma patients. Archives of Surgery. 2011; 146(7):786-792
- 165 Monti A, Badiali S, Gordini G, Marchello V, Fiandri MT. Field triage of major trauma victims in helicopter emergency service. Urgences Medicales. 1991; 10(6):367-370
- 166 Morgan T, Schwab CW. The trauma nurse coordinator in a regionalized system of trauma care. Nursing Management. 1987; 18(4):80B-assim
- 167 Morris JAJ, Auerbach PS, Marshall GA, Bluth RF, Johnson LG, Trunkey DD. The Trauma Score as a triage tool in the prehospital setting. JAMA. 1986; 256(10):1319-1325
- 168 Nakahara S, Matsuoka T, Ueno M, Mizushima Y, Ichikawa M, Yokota J et al. Predictive factors for undertriage among severe blunt trauma patients: what enables them to slip through an established trauma triage protocol? Journal of Trauma. 2010; 68(5):1044-1051
- 169 Nakamura Y, Daya M, Bulger EM, Schreiber M, Mackersie R, Hsia RY et al. Evaluating Age in the Field Triage of Injured Persons. Annals of Emergency Medicine. 2012; 60(3):335-345
- 170 Nasr A, Mikrogianakis A, McDowall D, Wales P. External validation and modification of a pediatric trauma triage tool. Journal of Trauma. 2007; 62(3):606-609

- 171 Newgard CD, Richardson D, Haukoos JS, Bulger EM, Hsia RY, Staudenmayer K et al. Predictive value and appropriate ranges of prehospital physiologic criteria for identifying seriously injured older adults during field triage. Academic Emergency Medicine. 2013; 20(5 SUPPL. 1):S116
- 172 Newgard CD, Hui SHJ, Griffin A, Wuerstle M, Pratt F, Lewis RJ. Prospective validation of an out-of-hospital decision rule to identify seriously injured children involved in motor vehicle crashes.

 Academic Emergency Medicine. 2005; 12(8):679-687
- 173 Newgard CD, Lewis RJ, Jolly BT. Use of out-of-hospital variables to predict severity of injury in pediatric patients involved in motor vehicle crashes. Annals of Emergency Medicine. 2002; 39(5):481-491
- 174 Newgard CD, Rudser K, Atkins DL, Berg R, Osmond MH, Bulger EM et al. The availability and use of out-of-hospital physiologic information to identify high-risk injured children in a multisite, population-based cohort. Prehospital Emergency Care. 2009; 13(4):420-431
- 175 Newgard CD, Rudser K, Hedges JR, Kerby JD, Stiell IG, Davis DP et al. A critical assessment of the out-of-hospital trauma triage guidelines for physiologic abnormality. Journal of Trauma. 2010; 68(2):452-462
- 176 Norcross ED, Ford DW, Cooper ME, Zone-Smith L, Byrne TK, Yarbrough DR. Application of American College of Surgeons' field triage guidelines by pre-hospital personnel. Journal of the American College of Surgeons. 1995; 181(6):539-544
- 177 Nuss KE, Dietrich AM, Smith GA. Effectiveness of a pediatric trauma team protocol. Pediatric Emergency Care. 2001; 17(2):96-100
- 178 O'Brien JA, Fothergill-Bourbonnais F. The experience of trauma resuscitation in the emergency department: themes from seven patients. Journal of Emergency Nursing: JEN. 2004; 30(3):216-224
- 179 O'Reilly GM, Gabbe B, Cameron PA. Trauma registry methodology: A survey of trauma registry custodians to determine current approaches. Injury. 2015; 46(2):201-206
- 180 Ocak G, Sturms LM, Hoogeveen JM, Le Cessie S, Jukema GN. Prehospital identification of major trauma patients. Langenbeck's Archives of Surgery. 2009; 394(2):285-292
- 181 Ochsner MG, Schmidt JA, Rozycki GS, Champion HR. The evaluation of a two-tier trauma response system at a major trauma center: is it cost effective and safe? Journal of Trauma. 1995; 39(5):971-977
- 182 Olthof DC, Luitse JSK, De Groot FMJ, Goslings JC. A Dutch regional trauma registry: Quality check of the registered data. BMJ Quality and Safety. 2013; 22(9):752-758
- 183 Ong AW, Fernandez F, Spinka R, Butler S. Evaluation of outcomes after adoption of a three-tiered trauma triage system. Journal of the American College of Surgeons. 2014; 219(4 SUPPL. 1):e147-e148
- 184 Oswalt JL, Hedges JR, Soifer BE, Lowe DK. Analysis of trauma intubations. American Journal of Emergency Medicine. 1992; 10(6):511-514
- 185 Owen C, Hemmings L, Brown T. Lost in translation: maximizing handover effectiveness between paramedics and receiving staff in the emergency department. Emergency Medicine Australasia: EMA. 2009; 21(2):102-107

- 186 Owen JL, Bolenbaucher RM, Moore ML. Trauma registry databases: a comparison of data abstraction, interpretation, and entry at two level I trauma centers. Journal of Trauma-Injury Infection and Critical Care. 1999; 46(6):1100-1104
- 187 Papadopoulos IN, Bukis D, Karalas E, Katsaragakis S, Stergiopoulos S, Peros G et al. Preventable prehospital trauma deaths in a Hellenic urban health region: an audit of prehospital trauma care. Journal of Trauma-Injury Infection and Critical Care. 1996; 41(5):864-869
- 188 Pedersen CG, Gradus JL, Johnsen SP, Mainz J. Challenges in validating quality of care data in a schizophrenia registry: Experience from the Danish national Indicator Project. Clinical Epidemiology. 2012; 4(1):201-207
- 189 Penney GC, Templeton A. Impact of a national audit project on gynaecologists in Scotland. Quality in Health Care. 1995; 4(1):37-39
- 190 Peterson A, Carlhed R, Lindahl B, Lindstrom G, Aberg C, Andersson-Gare B et al. Improving guideline adherence through intensive quality improvement and the use of a National Quality Register in Sweden for acute myocardial infarction. Quality Management in Health Care. 2007; 16(1):25-37
- 191 Petrosyan M, Guner YS, Emami CN, Ford HR. Disparities in the delivery of pediatric trauma care. Journal of Trauma. 2009; 67(2 Suppl):S114-S119
- 192 Petroze RT, Byiringiro JC, Kyamanywa P, Ntakiyiruta G, Calland JF, Sawyer RG. Infectious outcomes assessment for health system strengthening in low-resource settings: The novel use of a trauma registry in Rwanda. Surgical Infections. 2014; 15(4):382-386
- 193 Phillips S, Rond PC, Kelly SM, Swartz PD. The failure of triage criteria to identify geriatric patients with trauma: results from the Florida Trauma Triage Study. Journal of Trauma. 1996; 40(2):278-283
- 194 Phillips S, Rond PC, Kelly SM, Swartz PD. The need for pediatric-specific triage criteria: results from the Florida Trauma Triage Study. Pediatric Emergency Care. 1996; 12(6):394-399
- 195 Plaisier BR, Meldon SW, Super DM, Jouriles NJ, Barnoski AL, Fallon WFJ et al. Effectiveness of a 2-specialty, 2-tiered triage and trauma team activation protocol. Annals of Emergency Medicine. 1998; 32(4):436-441
- 196 Podnos YD, Wilson SE, Williams RA. Effect of surgical panel composition on patient outcome at a level I trauma center. Archives of Surgery. 1998; 133(8):847-854
- 197 Pohlemann T, Stengel D, Tosounidis G, Reilmann H, Stuby F, Stockle U et al. Survival trends and predictors of mortality in severe pelvic trauma: Estimates from the German Pelvic Trauma Registry Initiative. Injury. 2011; 42(10):997-1002
- 198 Pommerening MJ, Dubose JJ, Zielinski MD, Phelan HA, Scalea TM, Inaba K et al. Time to first take-back operation predicts successful primary fascial closure in patients undergoing damage control laparotomy. Surgery. 2014; 156(2):431-438
- 199 Poole GV, Agnew SG, Griswold JA, Rhodes RS. The mangled lower extremity: can salvage be predicted? American Surgeon. 1994; 60(1):50-55
- 200 Popp J, Yochum L, Spinella PC, Donahue S, Finck C. Simulation training for surgical residents in pediatric trauma scenarios. Connecticut Medicine. 2012; 76(3):159-162

- 201 Porter A, Wyrick D, Bowman SM, Recicar J, Maxson RT. The effectiveness of a statewide trauma call center in reducing time to definitive care for severely injured patients. Journal of Trauma and Acute Care Surgery. 2014; 76(4):907-2
- 202 Potoka DA, Schall LC, Ford HR. Development of a novel age-specific pediatric trauma score. Journal of Pediatric Surgery. 2001; 36(1):106-112
- 203 Potter D, Kehoe A, Smith JE. The sensitivity of pre-hospital and in-hospital tools for the identification of major trauma patients presenting to a major trauma centre. Journal of the Royal Naval Medical Service. 2013; 99(1):16-19
- 204 Pracht EE, Tepas III JJ, Langland-Orban B, Simpson L, Pieper P, Flint LM. Do pediatric patients with trauma in Florida have reduced mortality rates when treated in designated trauma centers? Journal of Pediatric Surgery. 2008; 43(1):212-221
- 205 Price JP. Trauma nurse coordinator. Critical Care Nurse. 1988; 8(3):87-90
- 206 Purtill MA, Benedict K, Hernandez-Boussard T, Brundage SI, Kritayakirana K, Sherck JP et al. Validation of a prehospital trauma triage tool: a 10-year perspective. Journal of Trauma. 2008; 65(6):1253-1257
- 207 Qazi K, Wright MS, Kippes C. Stable pediatric blunt trauma patients: is trauma team activation always necessary? Journal of Trauma. 1998; 45(3):562-564
- 208 Rabin J, Harris DG, Crews GA, Ho M, Taylor BS, Sarkar R et al. Early aortic repair worsens concurrent traumatic brain injury. Annals of Thoracic Surgery. 2014; 98(1):46-2
- 209 Racy M, Al-Nammari S, Hing CB. A survey of trauma database utilisation in England. Injury. 2014; 45(3):624-628
- 210 Ramnarayan P, Britto J, Tanna A, Thomas D, Alexander S, Habibi P. Does the use of a specialised paediatric retrieval service result in the loss of vital stabilisation skills among referring hospital staff? Archives of Disease in Childhood. 2003; 88(10):851-854
- 211 Reed AB, Thompson JK, Crafton CJ, Delvecchio C, Giglia JS. Timing of endovascular repair of blunt traumatic thoracic aortic transections. Journal of Vascular Surgery. 2006; 43(4):684-688
- 212 Reeves MJ, Mullard AJ, Wehner S. Inter-rater reliability of data elements from a prototype of the Paul Coverdell National Acute Stroke Registry. BMC Neurology. 2008; 8
- 213 Rehn M, Lossius HM, Tjosevik KE, Vetrhus M, Ostebo O, Eken T et al. Efficacy of a two-tiered trauma team activation protocol in a Norwegian trauma centre. British Journal of Surgery. 2012; 99(2):199-208
- 214 Rehn M, Eken T, Kruger AJ, Steen PA, Skaga NO, Lossius HM. Precision of field triage in patients brought to a trauma centre after introducing trauma team activation guidelines. Scandinavian Journal of Trauma, Resuscitation and Emergency Medicine. 2009; 17:1
- 215 Revell R. The implementation of the major trauma case manager role in the east midlands trauma centre... Selected abstracts from the Royal College of Nursing Society of Orthopaedic and Trauma Nursing 26th Annual Conference September 12th-13th Glasgow, United Kingdom. International Journal of Orthopaedic & Trauma Nursing. 2013; 17(4):214

- 216 Ringdal KG, Lossius HM, Christensen EF, Gronborg H, Handolin L, Leppaniemi A et al. Feasibility of comparing core data from existing trauma registries in Scandinavia. Reaching for a Scandinavian Major Trauma Outcome Study (MTOS). Scandinavian Journal of Surgery. 2007; 96(4):325-331
- 217 Rominski S, Bell SA, Oduro G, Ampong P, Oteng R, Donkor P. The implementation of the South African Triage Score (SATS) in an urban teaching hospital, Ghana. African Journal of Emergency Medicine. 2014; 4(2):71-75
- 218 Rostami R, Nahm M, Pieper CF. What can we learn from a decade of database audits? The Duke Clinical Research Institute experience, 1997-2006. Clinical Trials. 2009; 6(2):141-150
- 219 Ruchholtz S, Waydhas C, Ose C, Lewan U, Nast-Kolb D, Working Group on Multiple Trauma of the German Trauma Society. Prehospital intubation in severe thoracic trauma without respiratory insufficiency: a matched-pair analysis based on the Trauma Registry of the German Trauma Society. Journal of Trauma. 2002; 52(5):879-886
- 220 Rudd AG, Lowe D, Irwin P, Rutledge Z, Pearson M. National stroke audit: A tool for change? Quality in Health Care. 2001; 10(3):141-151
- 221 Ryan JM, Gaudry PL, McDougall PA, McGrath PJ. Implementation of a two-tier trauma response. Injury. 1998; 29(9):677-683
- 222 Sacco WJ, Navin DM, Waddell RK, Fiedler KE, Long WB, Buckman RFJ. A new resource-constrained triage method applied to victims of penetrating injury. Journal of Trauma. 2007; 63(2):316-325
- 223 Sampalis JS, Denis R, Frechette P, Brown R, Fleiszer D, Mulder D. Direct transport to tertiary trauma centers versus transfer from lower level facilities: Impact on mortality and morbidity among patients with major trauma. Journal of Trauma Injury, Infection and Critical Care. 1997; 43(2):288-296
- 224 Sartorius D, Le Manach Y, David JS, Rancurel E, Smail N, Thicoipe M et al. Mechanism, glasgow coma scale, age, and arterial pressure (MGAP): a new simple prehospital triage score to predict mortality in trauma patients. Critical Care Medicine. 2010; 38(3):831-837
- 225 Scheetz LJ. Effectiveness of prehospital trauma triage guidelines for the identification of major trauma in elderly motor vehicle crash victims. Journal of Emergency Nursing. 2003; 29(2):109-115
- 226 Scheetz LJ, Zhang J, Kolassa JE. Using crash scene variables to predict the need for trauma center care in older persons. Research in Nursing and Health. 2007; 30(4):399-412
- 227 Schwamm L, Reeves MJ, Frankel M. Designing a Sustainable National Registry for Stroke Quality Improvement. American Journal of Preventive Medicine. 2006; 31(6 SUPPL. 2):S251-S257
- 228 Schwartz DA, Medina M, Cotton BA, Rahbar E, Wade CE, Cohen AM et al. Are we delivering two standards of care for pelvic trauma? Availability of angioembolization after hours and on weekends increases time to therapeutic intervention. Journal of Trauma and Acute Care Surgery. 2014; 76(1):134-139
- 229 Schweer LH, Cook BS, Fanta KB. Trauma nurse practitioner: front line approach to management of the pediatric trauma patient in an academic program. Journal of Trauma Nursing. 2004; 11(4):157-163

- 230 Schweich PJ, Smith KM, Dowd MD, Walkley EI. Pediatric emergency medicine practice patterns: a comparison of pediatric and general emergency physicians. Pediatric Emergency Care. 1998; 14(2):89-94
- 231 Sesperez J, Wilson S, Jalaludin B, Seger M, Sugrue M. Trauma case management and clinical pathways: prospective evaluation of their effect on selected patient outcomes in five key trauma conditions. Journal of Trauma. 2001; 50(4):643-649
- 232 Shah A, Guyette F, Suffoletto B, Schultz B, Quintero J, Predis E et al. Diagnostic accuracy of a single point-of-care prehospital serum lactate for predicting outcomes in pediatric trauma patients. Pediatric Emergency Care. 2013; 29(6):715-719
- 233 Shebesta KF, Cook B, Rickets C, Schweer L, Brown RL, Garcia VF et al. Pediatric trauma nurse practitioners increase bedside nurses' satisfaction with pediatric trauma patient care. Journal of Trauma Nursing. 2006; 13(2):66-69
- 234 Shifflette VK, Lorenzo M, Mangram AJ, Truitt MS, Amos JD, Dunn EL. Should age be a factor to change from a level II to a level i trauma activation? Journal of Trauma Injury, Infection and Critical Care. 2010; 69(1):88-92
- 235 Shravat BP, Huseyin TS, Hynes KA. NICE guideline for the management of head injury: an audit demonstrating its impact on a district general hospital, with a cost analysis for England and Wales. Emergency Medicine Journal. 2006; 23(2):109-113
- 236 Simmons JD, Gunter JW, Schmieg REJ, Manley JD, Rushton FWJ, Porter JM et al. Popliteal artery injuries in an urban trauma center with a rural catchment area: do delays in definitive treatment affect amputation? American Surgeon. 2011; 77(11):1521-1525
- 237 Sise MJ, Shackford SR, Sise CB, Sack DI, Paci GM, Yale RS et al. Early intubation in the management of trauma patients: indications and outcomes in 1,000 consecutive patients. Journal of Trauma. 2009; 66(1):32-40
- 238 Sloane C, Vilke GM, Chan TC, Hayden SR, Hoyt DB, Rosen P. Rapid sequence intubation in the field versus hospital in trauma patients. Journal of Emergency Medicine. 2000; 19(3):259-264
- 239 Sola JE, Scherer LR, Haller JAJ, Colombani PM, Papa PA, Paidas CN. Criteria for safe cost-effective pediatric trauma triage: prehospital evaluation and distribution of injured children. Journal of Pediatric Surgery. 1994; 29(6):738-741
- 240 Songne EA, Holmquist P. Comprehensive care by trauma nurse providers: Mission Hospital's tenyear experience. Journal of Emergency Nursing. 1991; 17(2):73-79
- 241 Sousa P, Bazeley M, Johansson S, Wijk H. The use of national registries data in three European countries in order to improve health care quality. International Journal of Health Care Quality Assurance. 2006; 19(7):551-560
- 242 Spisso J, O'Callaghan C, McKennan M, Holcroft JW. Improved quality of care and reduction of housestaff workload using trauma nurse practitioners. Journal of Trauma. 1990; 30(6):660-665
- 243 Srivastava G, Roddy M, Langsam D, Agrawal D. An educational video improves technique in performance of pediatric lumbar punctures. Pediatric Emergency Care. 2012; 28(1):12-16
- 244 Stone KP, Woodward GA. Pediatric Patients in the Adult Trauma Bay-Comfort Level and Challenges. Clinical Pediatric Emergency Medicine. 2010; 11(1):48-56

- 245 Suserud BO, Bruce K. Ambulance nursing. Part Three. Emergency Nurse: the Journal of the RCN Accident and Emergency Nursing Association. 2003; 11(2):16-21
- 246 Svenson JE, Nypaver M, Calhoun R. Pediatric prehospital care: epidemiology of use in a predominantly rural state. Pediatric Emergency Care. 1996; 12(3):173-179
- 247 Talbert S, Talbert DA. A comparison of a decision tree induction algorithm with the ACS guidelines for trauma triage. AMIA Annual Symposium Proceedings. 2007;1127
- 248 Tanizaki S, Maeda S, Matano H, Sera M, Nagai H, Ishida H. Time to pelvic embolization for hemodynamically unstable pelvic fractures may affect the survival for delays up to 60 min. Injury. 2014; 45(4):738-741
- 249 Tee JW, Chan PC, Rosenfeld JV, Gruen RL. Dedicated spine trauma clinical quality registries: a systematic review. Global Spine Journal. 2013; 3(4):265-272
- 250Thorpe E, McLeod K, Vaidya M. A study to assess whether the clinical background of a paediatric trauma team leader affects their choice of imaging modality in comparable trauma patients. Emergency Medicine Journal. 2013; 30(10):877
- 251 Tinkoff GH, O'Connor RE, Fulda GJ. Impact of a two-tiered trauma response in the emergency department: promoting efficient resource utilization. Journal of Trauma. 1996; 41(4):735-740
- 252 Toulson K, Laskowski-Jones L, McConnell LA. Implementation of the five-level emergency severity index in a level I trauma center emergency department with a three-tiered triage scheme. Journal of Emergency Nursing. 2005; 31(3):259-264
- 253 Trainor JL, Krug SE. The training of pediatric residents in the care of acutely ill and injured children. Archives of Pediatrics and Adolescent Medicine. 2000; 154(11):1154-1159
- 254 Trupka A, Waydhas C, Nast-Kolb D, Schweiberer L. Early intubation in severely injured patients. European Journal of Emergency Medicine. 1994; 1(1):1-8
- 255 Ukiyama E, Nirasawa Y, Watanabe Y, Makino A, Masuko K, Mochizuki T et al. Pediatric surgery triage: problems and improvements. Pediatrics International. 2012; 54(4):501-503
- 256 Uleberg O, Vinjevoll OP, Eriksson U, Aadahl P, Skogvoll E. Overtriage in trauma what are the causes? Acta Anaesthesiologica Scandinavica. 2007; 51(9):1178-1183
- 257 van Laarhoven JJEM, Lansink KWW, van Heijl M, Lichtveld RA, Leenen LPH. Accuracy of the field triage protocol in selecting severely injured patients after high energy trauma. Injury. 2014; 45(5):869-873
- 258 Veenema KR, Rodewald LE. Stabilization of rural multiple-trauma patients at level III emergency departments before transfer to a level I regional trauma center. Annals of Emergency Medicine. 1995; 25(2):175-181
- 259 Velmahos GC, Theodorou D, Demetriades D, Chan L, Berne TV, Asensio J et al. Complications and nonclosure rates of fasciotomy for trauma and related risk factors. World Journal of Surgery. 1997; 21(3):247-253
- 260 Vivien B, Raux M, Riou B. Prehospital assessment of trauma severity. Annales Francaises De Medecine D'Urgence. 2011; 1(1):33-42

- 261 Waisman Y, Amir L, Mimouni M. Does the pediatric advanced life support course improve knowledge of pediatric resuscitation? Pediatric Emergency Care. 2002; 18(3):168-170
- 262 Wallis LA, Carley S. Comparison of paediatric major incident primary triage tools. Emergency Medicine Journal. 2006; 23(6):475-478
- 263 Wallis LA, Carley S. Validation of the Paediatric Triage Tape. Emergency Medicine Journal. 2006; 23(1):47-50
- 264 Wang HE, Balasubramani GK, Cook LJ, Lave JR, Yealy DM. Out-of-hospital endotracheal intubation experience and patient outcomes. Annals of Emergency Medicine. 2010; 55(6):527-537
- 265 Weinstock PH, Kappus LJ, Kleinman ME, Grenier B, Hickey P, Burns JP. Toward a new paradigm in hospital-based pediatric education: The development of an onsite simulator program. Pediatric Critical Care Medicine. 2005; 6(6):635-721
- 266 Williams AB, Luchette FA, Papaconstantinou HT, Lim E, Hurst JM, Johannigman JA et al. The effect of early versus late fasciotomy in the management of extremity trauma. Surgery. 1997; 122(4):861-866
- 267 Williams D, Foglia R, Megison S, Garcia N, Foglia M, Vinson L. Trauma activation: are we making the right call? A 3-year experience at a Level I pediatric trauma center. Journal of Pediatric Surgery. 2011; 46(10):1985-1991
- 268 Winchell RJ, Hoyt DB. Endotracheal intubation in the field improves survival in patients with severe head injury. Trauma Research and Education Foundation of San Diego. Archives of Surgery. 1997; 132(6):592-597
- 269 Wolfram RW, Warren CM, Doyle CR, Kerns R, Frye S. Retention of Pediatric Advanced Life Support (PALS) course concepts. Journal of Emergency Medicine. 2003; 25(4):475-479
- 270 Wollaston A, Fahey P, McKay M, Hegney D, Miller P, Wollaston J. Reliability and validity of the Toowoomba adult trauma triage tool: A Queensland, Australia study. Accident and Emergency Nursing. 2004; 12(4):230-237
- 271 Wormer BA, Fleming GP, Christmas AB, Sing RF, Thomason MH, Huynh T. Improving overtriage of aeromedical transport in trauma: a regional process improvement initiative. Journal of Trauma and Acute Care Surgery. 2013; 75(1):92-96
- 272 Wuerz R, Taylor J, Smith JS. Accuracy of trauma triage in patients transported by helicopter. Air Medical Journal. 1996; 15(4):168-170
- 273 Yong G, Dent AW, Weiland TJ. Handover from paramedics: observations and emergency department clinician perceptions. Emergency Medicine Australasia. 2008; 20(2):149-155
- 274Zonies DH, Warner K, Cuschieri J, Bulger EM, Sharar S, Maier RV et al. Timing of intubation, aspiration and ventilator associated pneumonia in trauma patients. Surgical Infections. 2009; 10(2):252