National Institute for Health and Care Excellence

Final

Chapter 12 Alternatives to hospital care

Emergency and acute medical care in over 16s: service delivery and organisation

NICE guideline 82

December 2017

Developed by the National Guideline Centre, hosted by the Royal College of Physicians

1

Disclaimer

Healthcare professionals are expected to take NICE clinical guidelines fully into account when exercising their clinical judgement. However, the guidance does not override the responsibility of healthcare professionals to make decisions appropriate to the circumstances of each patient, in consultation with the patient and/or their guardian or carer.

Copyright

© NICE 2017. All rights reserved. Subject to Notice of rights.

Contents

12	Alter	natives	to hospital care	5
	12.1	Introdu	uction	5
	12.2		question: Does community-based intermediate care improve outcomes red with hospital care?	5
		12.2.1	Definitions of the different alternatives to hospital care evaluated in this review	6
	12.3	Clinical	evidence	9
		12.3.1	Individual patient data (IPD) analysis	10
		12.3.2	Summary of included studies	10
	12.4	Econor	nic evidence	34
	12.5	Eviden	ce statements	45
		12.5.1	Clinical	45
		12.5.2	Economic	46
	12.6	Recom	mendations and link to evidence	48
Ref	erence	:S		54
Арр	endic	es		77
	Appe	ndix A: ſ	Review protocol	77
	Appe	ndix B: (Clinical article selection	79
	Appe	ndix C: F	Forest plots	80
	Appe	ndix D: (Clinical evidence tables	91
	Appe	ndix E: [Economic evidence tables	138
	Appe	ndix F: (GRADE tables	167
	Appe	ndix G: l	Excluded clinical studies	176
	Anne	ndix H: F	Excluded economic studies	184

12 Alternatives to hospital care

12.1 Introduction

There is an increasing evidence base to support the treatment of some acute medical illnesses using ambulatory care, that is, where patients receive treatment whilst staying in their own home or care home after a clinical assessment. In addition, there is an increasing recognition that not all patients have a good experience of hospital bed based care, and that treatment in the usual place of residence would be preferable if safe to do so with an appropriate care model in place.

Whilst there are policy statements from national bodies that are supportive of greater provision of alternatives to hospital care for acute medical illness, there is current uncertainty over the most clinically and cost-effective models of alternatives to hospital care.

12.2 Review question: Does community-based intermediate care improve outcomes compared with hospital care?

For full details see review protocol in Appendix A.

Table 1: PICO characteristics of review question

Table 1: PICO cha	aracteristics of review question
Population	Adults and young people (16 years and over) with a suspected or confirmed AME or at risk of an AME.
Interventions	Alternatives to hospital care including the following: • Hospital at home including care at home led by • Secondary care physicians • Primary care (GP and nurse) • Both • Step up/down care • Rapid response schemes • Virtual wards For definitions of each intervention please refer section 1.2.1. Strata: • Early discharge • Admission avoidance
Comparison	
Comparison Outcomes	Hospital-based care/services.
outcomes	 Mortality (CRITICAL) Avoidable adverse events (CRITICAL) Quality of life (CRITICAL) Patient satisfaction (CRITICAL) Length of hospital stay (IMPORTANT) Length of stay in programme (IMPORTANT)
	 Number of presentations to Emergency Department (IMPORTANT) Number of admissions to hospital (CRITICAL) Number of GP presentations (IMPORTANT) Readmission (up to 30 days since admission) (IMPORTANT)
Study design	Systematic reviews (SRs) of RCTs, RCTs, observational studies only to be included if no relevant SRs or RCTs are identified.

12.2.1 Definitions of the different alternatives to hospital care evaluated in this review

12.2.1.1 Intermediate Care (IC)

The development of IC services was set out in 2001 within the National Service Framework for Older People. The aims of IC were stated as being to:

- promote faster recovery from illness,
- support timely discharge from hospital,
- prevent unnecessary acute hospital admission,
- · maximise independent living.

The expectation was of multi-agency working based on comprehensive geriatric assessment, with short-term interventions to enable users to remain or resume living at home.

Definition of intermediate care

The definition of intermediate care provided in the Department of Health paper 'Intermediate Care - Halfway Home'⁸⁰ was used; "a range of integrated services to promote faster recovery from illness, prevent unnecessary acute hospital admission and premature admission to long-term residential care, support timely discharge from hospital and maximise independent living". The guidance makes clear that intermediate care services involve multi-disciplinary team working. Although homecare reablement is included within intermediate care services in some areas, services that do not have a clinical health element are not included.

The National Intermediate Care Audit demonstrates that intermediate care does increase the likelihood of returning home, improve the ability to perform activities of daily living and also increases the achievement of person specific goals. However, there is significant variation in delivery between regions throughout England and unfortunately at present it is not making a difference to the whole-system due to the lack of capacity within the service.²¹⁴

Classification of Intermediate Care Schemes (as taken from the Department of Health 'Audit of Intermediate Care', 2008)

i. Home from hospital

A home from hospital scheme generally aims to provide short-term post-discharge care at a more intensive level than would normally be provided by professionals such as District Nursing. Home from hospital schemes are generally delivered in the user's own home and led by nursing staff, sometimes with input from medical and allied health professionals.

ii. Rapid response schemes

Rapid response schemes generally aim to support a user in their own home or other location either as a means of preventing admission or as a means of facilitating discharge from the acute hospital sector. Usually led by either a nurse or allied health professional, rapid response schemes can cover a wide range of interventions including administration of intravenous therapies, peg tube and catheter replacement, crisis psychiatric care and provide enhanced care to palliative care patients.

iii. Step up/down schemes

Step up/down schemes usually provide care in a setting other than an acute hospital and this can include a residential or, more usually, a nursing home. Time limited in nature, these schemes aim to either prevent admission to hospital, or aid in the discharge and transfer back home from hospital. Step up/down schemes can be aimed at similar patients to both rapid response and rehabilitation.

However, normally the users require more intensive therapy or continuous monitoring than could be provided in their own home.

iv. Rehabilitation schemes

The delivery of community rehabilitation is cognisant with the role of intermediate care which has been promoted by the Department of Health. Rehabilitation is defined as "a process aiming to restore personal autonomy to those aspects of daily life considered most relevant by patients and service users, and their family carers" (Kings Fund, 1998). It is believed that this form of care will reduce the burden on the NHS through the promotion of independence.

Rehabilitation schemes usually provide time limited therapy for patients who require on-going allied health support (generally physiotherapy or occupational therapy) to regain maximum independence. Users of rehabilitation schemes will often have sustained some form of fracture and may also have undergone surgery. Rehabilitation schemes can be delivered by a multi-disciplinary team, but are often led by physiotherapists and/or occupational therapists. These schemes may be longer-term in nature than other types of schemes.

Rehabilitation is defined as the process of restoration of skills by a person who has had an illness or injury so as to regain maximum self-sufficiency and function in a normal or as near normal manner as possible. Rehabilitation is a process aiming to restore personal autonomy to those aspects of daily life considered most relevant to patients, service users and their carers. It can be delivered at a community hospital, residential home or within a patient's own home.

v. Stroke schemes

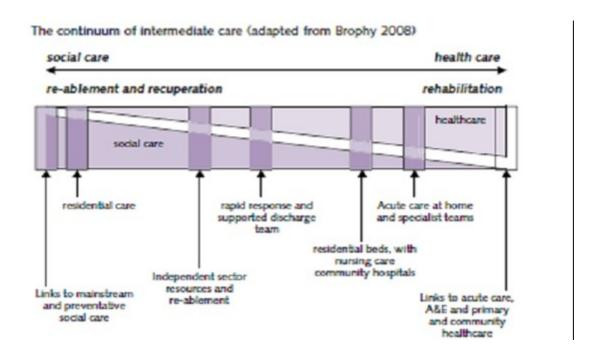
Stroke schemes tend to provide a high level of support for those patients who have undergone a cerebrovascular accident (CVA) and to provide a high level of rehabilitation, usually in the users own home, to assist them in gaining an increased level of independence. Stroke schemes can be delivered by a multi-disciplinary team that includes medical, nursing, allied health and social work, and also can include the assistance of generic rehabilitation assistants (covering physiotherapy and occupational therapy). These schemes may be longer-term in nature than other types of schemes.

vi. Community hospital schemes

Community hospital schemes usually provide acute hospital ward type care, but generally under the management of GPs rather than consultants. Community hospital schemes can provide nursing, rehabilitation or step up/down type care and are generally aimed at those users who require a high level of supervision or the administration of medicines or interventions which would not be suitable for a nursing home or a users' own home setting.

vii. Miscellaneous schemes

These schemes included a range of schemes which did not directly fit into one of the classifications previously described. They included an ED assessment team, a twilight nursing team, and a long-term behaviour support team. It could be debated whether these schemes can truly be classified as intermediate.



Within the Intermediate tier there is distinction between:

- viii. Enabling Homecare which provides the fundamental building block of a care system where optimised independence and choice is a primary goal. This is aimed at ensuring such skills are maintained by the individual and will be found across the whole care system including any homecare delivered as part of an intermediate tier.
- **ix. Reablement** for people with poor physical or mental health or disability where there is potential to improve independence and choice by learning or re-learning the skills necessary for daily living; and:

When referring to reablement in this context it is also helpful to distinguish between:

- Intake reablement where all new referrals to adult social services (in particular home care) are considered for reablement; and
- Targeted reablement where referrals to reablement are received from specific sources, normally hospital discharge or to prevent hospital admission.
 - **x. Hospital-at-home care** is generally defined as the community based provision of services usually associated with acute inpatient care.

"Hospital-at-home" programs are defined by the provision, in patients' own homes and for a limited period, of a specific service that requires active participation by health care professionals. The care tends to be multidisciplinary and may include technical services, such as intravenous services.

Many disparate models have been developed under the hospital-at-home label, leading to difficulties in evaluating their effectiveness.

Key features of the Johns Hopkins "hospital-at-home" model:

- A substitutive model providing hospital-level care for patients living in a specified geographic catchment area delineated by 30 minute travel time.
- Eligible patients are those with certain acute illnesses that require hospital-level care who also meet previously validated medical eligibility criteria.
- Robust input from physicians (at least daily visits and 24 hour coverage) and nurses (initial continuous nursing care following by intermittent visits and 24 hour coverage).

- Patient retains inpatient status and the hospital or health system retains responsibility for the acute care episode.
- Care is provided in a coordinated manner similar to that in an inpatient ward.

xi. The Virtual Ward

Virtual wards are a form of preventive hospital-at-home for patients at high predicted risk of unplanned hospital admission.

A model of home-based coordinated care with the aim of reducing hospital admissions in a relatively low-cost manner. The "virtual ward" program provides multidisciplinary case management services to people who have been identified, using a predictive model, as high risks for future emergency hospitalisation. Virtual wards use the systems, staffing and daily routine of a hospital ward to deliver preventive care to patients in their own homes. The Virtual Wards work just like a hospital ward, using the same staffing, systems and daily routines, except that the people being cared for stay in their own homes throughout.

Virtual wards seek to improve integration through a number of strategies, including a shared record, multidisciplinary team meetings ("ward rounds") and an automated alert system for informing virtual ward staff when a patient accesses another care service, such as attending local ED. Another strategy for promoting integration was to include a social worker as a core member of the virtual ward staff. In this regard, it could be argued that virtual wards are an adaptation of the public health model of chronic disease management described by Kendall and colleagues but rather than integrating health and education, virtual wards instead aim to provide patients with a well organised and coordinated service that crosses the health care and social care sectors.

Community matrons:

Community matrons are highly experienced senior nurses who work closely with patients in the community to provide, plan and organise their care. They mainly work with those with a serious long term or complex range of conditions. They therefore have an important role in the management of chronic long-term disease and multi-morbidity. These patients account a large consumption of NHS resources. Clear leadership, guidance and communication between the many services which are involved in the patient care is important to avoid mishaps. Therefore, the community matron is ideally placed to deliver this with the appropriate training and support. This review will determine if increasing the remit of community matrons and increasing the number of locations where community matrons can be accessed improves patient outcomes.

12.3 Clinical evidence

We searched for systematic reviews and randomised trials comparing the effectiveness of alternatives to hospital care (hospital at home, step-up/down care, rapid response schemes and virtual wards) with hospital care to improve outcomes for patients.

Thirty four randomised controlled trials were identified that compared alternatives to hospital care with hospital care. We identified 3 Cochrane reviews evaluating different alternatives to hospital care. All the reviews were assessed for relevance to the review protocol and methodology and were adapted and updated as part of this systematic review. The classification of interventions of the studies included in the Cochrane reviews did not match the definitions of interventions pre-specified by the guideline committee. We re-classified the studies included in the Cochrane reviews according to the definitions of the interventions (see section 12.2.1). Data for the studies presented in the Cochrane reviews has been included in the analysis. We have updated the Cochrane reviews with randomised controlled trials found from the search.

The studies have been classified in 2 strata- admission avoidance and early discharge. Admission avoidance is a service that provides active treatment by health care professionals outside hospital for a condition that otherwise would require acute hospital in-patient admission. Early discharge is a service that provides active treatment by health care professionals outside hospital for a condition that otherwise would require continued acute hospital in-patient care.

Within each strata, the studies have been grouped according to the type of service provided: hospital at home led by primary care, hospital at home led by secondary care, hospital at home led by primary and secondary care, step-up/down care and virtual wards.

12.3.1 Individual patient data (IPD) analysis

Two Cochrane reviews that met the protocol criteria for the alternatives to hospital care review (1 in the strata for early discharge and 1in the strata for admission avoidance) presented IPD analysis as well as RCT level meta-analysis.

Details of analyses presented in both Cochrane reviews are:

- Review strata 1 –Admission avoidance: Cochrane review on hospital at home admission avoidance. The review includes 10 trials.
 - o 4 trials were included in the IPD analysis (hazard ratios and log hazard ratios presented for 2 of our protocol outcomes; mortality and admissions).
 - o All 10 trials were included in the RCT meta-analysis. The RCT meta-analyses included RCT data from the 4 trials included in the IPD meta-analysis.
- Review strata 2- Early discharge: Cochrane review on hospital at home early discharge. The review includes 26 trials.
 - o 13 trials were included in the IPD analysis (hazard ratios and log hazard ratios presented for 2 of our protocol outcomes; mortality and admissions).
 - o All 26 trials were included in the RCT meta-analysis. The RCT meta-analyses included RCT data from the 13 trials included in the IPD meta-analysis.

The results of the IPD analysis have been presented as part of this evidence review (see section D.3, Appendix D).

See also the study selection flow chart in Appendix B, study evidence tables in Appendix E, forest plots in Appendix D, GRADE tables in Appendix G and excluded studies list in Appendix H.

12.3.2 Summary of included studies

Following is a summary of the number of studies included for each of the interventions:

- Hospital at home (led by primary care):
 - Number of studies identified in Cochrane reviews: 10.
 - o Number of studies identified from search: 4.
- Hospital at home (led by secondary care):
 - o Number of studies identified in Cochrane reviews: 4.
 - Number of studies identified from search: 3.
- Hospital at home (led by primary and secondary care):
 - o Number of studies identified in Cochrane reviews: 7.
 - Number of studies identified from search: 1.
- Virtual wards:
 - Number of studies identified in Cochrane reviews: 0.
 - Number of studies identified from search: 2.
- Step up/down care:

- o Number of studies identified in Cochrane reviews: 0.
- o Number of studies identified from search: 5

See Table 2 below for details of the PICO characteristics of the studies included in the review.

Table 2: Summary of studies included in the review

Table 2. Sui	Table 2: Summary of studies included in the review				
	Intervention and				
Study	comparison	Population	Outcomes	Comments	
Cochrane revision Jeppesen 2012 ¹⁶⁰		Patients presenting to the emergency department with an exacerbation of their COPD. Studies must not have recruited patients for whom treatment at home is usually not viewed as an responsible option (for example, patients with an impaired level of consciousness, acute confusion, acute changes on the radiograph or electrocardiogram, arterial pH less than 7.35, concomitant medical	Mortality, readmission rates, health related quality of life, lung function and direct costs.	Eight RCTs in Cochrane review, of which 7 studies included in our evidence review One study Nissen 2007 not included as study not in English.	
Shepperd 2008 ²⁷¹	Hospital at home admission avoidance. Randomised controlled trials comparing admission avoidance hospital at home with acute hospital in-patient care.	conditions). Patients aged 18 years and over. The admission avoidance hospital at home interventions may admit patients directly from the community thereby avoiding physical contact with the hospital, or may admit from the emergency room.	Mortality, admissions, functional ability, quality of life, cognitive ability, patient satisfaction and costs.	Ten RCTs in Cochrane review, of which 8 RCTs included in our review. 2 RCTs excluded- Nicholson 2001- cost data only, Tibaldi 2004- no relevant outcomes.	
Shepperd 2009 ²⁷³	Hospital at home early discharge. Randomised controlled trials comparing early discharge hospital at home with acute hospital in-patient	Patients aged 18 years and over. Evaluations of obstetric, paediatric and mental health hospital at home schemes are excluded from this	Mortality, readmission rates, satisfaction, destination at follow-up and cost savings	Twenty six RCTs in Cochrane review. (6/26 studies included our evidence review)	

Charles	Intervention and	Damidatian	0	Camananta
Study	comparison	Population review.	Outcomes	Comments
Hospital at Ho	care. ome (Primary Care)	review.		
Rich 1993 ²⁴¹	Hospital at home (extensive discharge	Adults (n=98) >70 years, with	Readmission (90 days), length of	Not in Cochrane review.
RCT	planning). Team: nurse-led. Versus	congestive heart failure. Washington University, USA.	stay.	EARLY DISCHARGE
	Control group: usual care after discharge (hospital services as required).			
Utens 2012 ³⁰⁰ Utens 2013 ³⁰² Utens 2014 ³⁰³	Hospital from home (early discharge) Team: community nurses. Versus	Adults (n=139) >40 years, admitted for exacerbation of COPD.	Admissions, quality of life, mortality, patient satisfaction and carer stress.	Not in Cochrane review. Follow up for 3 months. EARLY DISCHARGE
RCT	Control group: usual hospital care.			
Corwin 2005 ⁶⁶ RCT	Hospital at home Team: GP or community GP and community care nurses. Versus Control group: hospital	Adults (n=200) >16 years of age, with clinical signs of cellulitis or failure of oral antibiotics.	Readmission (within 4 weeks), length of stay and satisfaction.	Included in Cochrane review. Hospital at home admission avoidance. ADMISSION AVOIDANCE
	administration of antibiotics.			
Cotton 2000 ⁶⁷ RCT	Hospital at home (early discharge) Team: specialist respiratory nurses, GP. Versus	Adults (n=81) exacerbation of COPD.	Readmissions (within 60 days), mortality.	Included in Cochrane review. Hospital at home early discharge. Hospital at home for acute exacerbations of chronic obstructive pulmonary disease (COPD).
	Control: discharged after usual care.			EARLY DISCHARGE
Hernandez 2003 ¹⁴¹ RCT	Hospital at home (early discharge) Team: GP-led, respiratory nurse.	Adults (n=222) with exacerbations of chronic COPD.	Mortality, presentations to ED, readmissions (8 weeks), length of	Included in Cochrane review Hospital at home for acute exacerbations of
	Versus		stay, quality of life and patient	chronic obstructive pulmonary.

Study	Intervention and comparison	Population	Outcomes	Comments
Study	Companion	Opulation	satisfaction.	Comments
	Control group: normal discharge after usual hospital care.			EARLY DISCHARGE
Ojoo 2002 ²²² RCT	Hospital at home Team: outreach nurses. Versus Control group: inpatient care.	Adults (n= 60) >18 years, with an acute exacerbation of COPD.	Readmissions (3 months), mortality, quality of life, patient satisfaction and carer satisfaction.	Included in Cochrane review: Hospital at home early discharge. Hospital at home for acute exacerbations of chronic obstructive pulmonary. EARLY DISCHARGE
Richards 2005 ²⁴² RCT	Hospital at home Team: GP and primary care nurses. Versus Control group:	Adults (n=55) with mild to moderately severe pneumonia.	Readmission (6 weeks), quality of life and adverse events.	Included in Cochrane review: Hospital at home admission avoidance. ADMISSION AVOIDANCE
Shepperd 1998 ²⁶⁵ Shepperd 1998 ²⁶⁸ RCT	hospital management. Hospital at home Team: nurse-led, physiotherapist, occupational therapist, pathology, SALT. GPs held responsibility. Versus Control group: inpatient hospital care.	Adults (n=532) recovering from surgery mainly but elderly medical and COPD patients also (table 6&7); outcomes for medical elderly patients reported only.	Readmission (3 months), mortality, quality of life and carer stress.	Included in Cochrane review: Hospital at home early discharge. EARLY DISCHARGE
Talcott 2011 ²⁸⁶ RCT USA	Home treatment: Supervised by the patients treating physician with additional assistance available from the research team. Patients at home were required to measure their temperature and blood pressure at least 4 times daily. They were examined by a home care nurse	n=117 Adult outpatients with post chemotherapy fever and neutropenia (absolute neutrophil count less than 500µl) that persisted after at least 24 hours.	Mortality and hospital readmission.	Admission avoidance

	Intervention and			
Study	comparison	Population	Outcomes	Comments
Wilson	who used a written protocol and was instructed to contact the primary physician if abnormal findings occurred. In addition, a physician examined each home care patient 2 to 4 days after discharge, at least weekly thereafter. Outpatients were readmitted to the hospital whenever a physician felt the patient's condition warranted it, if the patient requested or it proved infeasible to administer the prescribed antibiotics. Control: Continued inpatient antibiotic therapy. Hospital at home	Adults (n=199) with	Mortality and	Included in Cochrane
1999 ³¹² Wilson 2002 ³¹⁴ Wilson 2003 ³¹³ RCT	Team: nurse-led, physiotherapist, occupational therapists, health workers. GPs retain responsibility.	an acute condition.	readmissions (3 months).	review: Hospital at home admission avoidance. ADMISSION AVOIDANCE
	Control group: hospital care.			
Hospital at Ho	me (Secondary care)			
Ince 2014 ¹⁵⁴ RCT Turkey	Home monitoring group. After a median of 12 hours patients discharged from hospital and visited on 2 nd , 3 rd and 5 th days by staff nurse. Patients discharged with an IV port and basic instructions for the maintenance of the port. All patients	Patients aged >18 years with a diagnosis of mild non-alcoholic acute intestinal pancreatitis.	30 day hospital readmission.	Not in Cochrane review. EARLY DISCHARGE

	Intervention and			
Study	Intervention and comparison	Population	Outcomes	Comments
Study	were visited in their homes twice a day by an experienced nurse and all information transferred back to the attending physician. Patients given phone numbers of 2 physicians as emergency contacts. Versus Hospital group — treatment in hospital.		Outcomes	
Mendoza 2009 ²⁰² RCT	Hospital at Home (seen daily by specialist nurse and physician; from hospital). Versus Inpatient hospital care.	Adults (n=80) >65 years of age with decompensated heart failure were recruited from Emergency Department of Spanish University Hospital.	Mortality, readmission (for HF within 1 year follow-up), length of stay and quality of life.	Not in Cochrane review. Follow up for 12 months. ADMISSION AVOIDANCE
Patel 2008 ²²⁹ RCT	Hospital at Home (seen by specialist nurse at home; access to cardiologist consultant via phone). Versus Inpatient hospital care.	Adults (n=31)with a mean age of 77 years, presenting with deteriorating chronic heart failure were recruited from Swedish University Hospital.	Mortality and length of stay.	Not in Cochrane review. Follow up for 12 months. EARLY DISCHARGE
Tibaldi 2009 ²⁹⁶ RCT	Hospital at Home (geriatricians, nurses, physiotherapists, social worker and counsellor). Versus Inpatient hospital care (general medical ward).	Elderly patients (n=101) with acute decompensation of chronic heart failure were recruited from the Emergency Department of an Italian University Teaching and Tertiary Care Hospital.	Mortality, admissions, length of stay and quality of life.	Not in Cochrane review. Follow up for 6 months. ADMISSION AVOIDANCE
Aimonino 2008 ⁷	Hospital at home Team: geriatricians, nurses,	Adults (n=104) >75 years of age, presenting with	Readmission (at 6 months), mortality at 6 month, length	Included in Cochrane review: Randomised controlled

	Intervention and			
Study	comparison	Population	Outcomes	Comments
RCT	physiotherapists, social workers, counsellors. Versus Control group: routine hospital care.	acute exacerbation of COPD.	of stay, quality of life, patient satisfaction and carer stress.	trials comparing home versus hospital care treatment for acute exacerbation of COPD. 6 month follow up. ADMISSION AVOIDANCE
Vianello 2013A ³⁰⁴ RCT Italy	Hospital at home: Non-invasive ventilation (NIV) delivered at home by a portable ventilator; manually and/or mechanically assisted cough; continuous SpO2 monitoring; antibiotic therapy; pulmonology visit at home; district nurse visit at home and telephone access to pulmonologists. Hospital group: Received usual care, consisting of the same drugs and all other supportive measures delivered to the hospital at home group at the discretion of the ward team.	n=59 Neuromuscular disease patients with respiratory tract infection and with urgent need of hospitalisation.	Hospitalisation.	ADMISSION AVOIDANCE
Hospital at Ho	me (Primary & Seconda	ry Care)		
Nikolaus 1999 ²¹⁶ RCT	Hospital at Home Team: GP-led, nurses, physiotherapist and occupational therapists. Worked closely with hospital staff and primary care physician. Versus Control group: usual care in hospital and follow-up. Hospital at Home (in-	Adults (n=545) >65 years. Elderly hospitalised patients. Patients (n=25)	Mortality, readmission (at 1 year follow-up), length of stay and patient satisfaction.	Not in Cochrane review. 12 month follow up. EARLY DISCHARGE
DOWNER		. deleties (II-25)		cocinane review.

	Intervention and			
Study	comparison	Population	Outcomes	Comments
2001 ³⁸ RCT	patient status; home visits by nurses, GP and daily contact between these HP and hospital respiratory team) Versus Control: inpatient hospital care.	presenting with exacerbation of chronic obstructive pulmonary disease to emergency departments (or respiratory outpatient clinic) of hospital in Brisbane, Australia.	year follow-up).	Randomised controlled trials comparing home versus hospital care treatment for acute exacerbation of COPD. EARLY DISCHARGE
Caplan 2005 ⁴⁶ Caplan 1999 ⁴⁷ RCT	Hospital outreach team providing antibiotics, medications, blood transfusion. Team included nurse, GP, hospital physician, physiotherapists and occupational therapist. Versus Control group: inpatient care plus treated in accordance with standard regimens.	Adults (n=100) >65 years of age. Range of conditions including pneumonia, urinary tract infections and cellulitis, endocarditis and osteomyelitis. Recruited from admission.	Admissions, adverse events, patient satisfaction and carer satisfaction.	Included in Cochrane review: Hospital at home admission avoidance. 3 month follow up. ADMISSION AVOIDANCE
Davies 2000 ⁷⁹ RCT	Hospital at home. Team: nurse-led but 'clinical responsibility for the patients remained with the hospital respiratory physician'. Versus Control group: hospital care as an inpatient.	Adults (n=150) with a mean age of 70 years; experiencing an acute exacerbation of COPD.	Readmissions (3 months), quality of life and mortality.	Included in Cochrane review: Hospital at home admission avoidance and Randomised controlled trials comparing home versus hospital care treatment for acute exacerbation of COPD. 3 month follow up ADMISSION AVOIDANCE
Donald 1995 ⁸⁹ RCT	Hospital at home Team: full-time nurse, manager/coordinator , physiotherapists and occupational therapists. Overall responsibility for the	Adults (n=60) with a mean age of 82 years, who had been admitted acutely under the care of the elderly care physicians.	Readmission (6 months) and mortality.	In Cochrane review: Hospital at home early discharge. EARLY DISCHARGE

	Intoniontics and			
Study	Intervention and comparison	Population	Outcomes	Comments
July	patient while under the care of HAH remained with the consultant, although the GP provided routine and emergency medical care. Versus Control group: conventional discharge.		outcomes .	
Harris 2005 ¹³⁸ RCT	Hospital at home Team: nurse-led but 'clinical responsibility was held by dedicated HAH registrar, consultant geriatrician and in some cases the GP'. Versus Standard hospital inpatient care.	Adults (n=285) with a mean age of 81 years presenting at ED or admitted to hospital for a broad range of diagnoses: fractures (28%); miscellaneous medical problems (18%); respiratory problems (16%); stroke and neurological diagnoses (14%); falls and injuries (11%); cardiac diagnoses (8%); and rehabilitation and other problems (5%). Location: New	Readmission (30 days), admissions, mortality, length of stay, quality of life, carer stress, carer satisfaction and patient satisfaction.	Included in Cochrane review: Hospital at home admission avoidance. Hospital at home early discharge. EARLY DISCHARGE
Skwarska 2000 ²⁷⁷ RCT	Hospital at home Team: GP and nurses. Review at weekly meetings with consultant and medical advice from on call registrar or consultant. Versus Control group: treated in the inpatient respiratory unit.	Zealand. Adults (n=184) with an acute exacerbation of COPD.	Readmissions (at 3 months), admissions, mortality.	Included in Cochrane review: Hospital at home early discharge. Hospital at home for acute exacerbations of chronic obstructive pulmonary. Follow up of 18 months. EARLY DISCHARGE
Step up – Step	down/Community Hos	pital		
Applegate19	Community hospital	Patients (n=155)	Mortality and	Not in Cochrane

	Intervention and			
Study	comparison	Population	Outcomes	Comments
90 ¹⁶ RCT	(geriatric assessment unit) versus usual care. Team consisted of physicians, rehabilitation nurses, physical therapists, occupational therapist, psychologists, social workers, nutritionists and specialists in speech therapy and audiology. Usual care: received wide range of services after discharge from the acute care hospital, include home health care and care in other rehabilitation units (that is, community services).	aged 65 years or over, risk of nursing home placement and potentially reversible functional impairment. All recruited from geriatric assessment unit.	length of stay.	review. Follow up of 12 months. ADMISSION AVOIDANCE
Garasen 2007 ¹¹⁰ Garasen 2008 ¹⁰⁹ RCT	Community Hospital versus traditional prolonged care at a general hospital group.	Patients (n=142) aged 60 years or more admitted to the general hospital due to an acute illness or an acute exacerbation of a known chronic disease.	Mortality, readmission (26 week follow-up) and length of stay.	Not in Cochrane review. Follow up of 12 months. EARLY DISCHARGE
Herfjord 2014 ¹⁴⁰ RCT Norway	Intermediate care- Patients transferred from hospital to a nursing home unit with increased staff and multi-disciplinary assessment for a maximum stay of 3 weeks. Versus Usual care in hospital.	Patients admitted acutely from home to medical or orthopaedic department, aged 70 years or older, respiratory and circulatory stable and deemed able to return home within 3 weeks. Exclusion criteria: severe dementia, delirium, any need for surgery or intensive care treatment.	Mortality (1 year) and length of hospital stay.	Not in Cochrane review. Follow-up 1 year. EARLY DISCHARGE
Young 2007 ³²²	Community Hospital versus general	Elderly patients (n=390) requiring	Mortality.	Not in Cochrane review.

a. I	Intervention and			
Study	comparison	Population	Outcomes	Comments
RCT	hospital.	rehabilitation after hospital admission with acute illness.		Follow up for 6 months. EARLY DISCHARGE
Virtual Wards				
Jakahsan		Dationts > 45 years	Martality and	Not in Cochrane
Jakobsen 2015 ¹⁵⁹	Virtual hospital - home based tele- health hospitalisation.	Patients >45 years of age, with severe or very severe COPD, who had an acute exacerbation	Mortality and quality of life.	review. EARLY DISCHARGE
RCT	Participants were	of COPD, who were compliant, and who		
Denmark	transported home within the first 24 hours of hospital admission. Patients were given the following equipment: touch screen with webcam, spirometer, thermometer, nebuliser, medicines and oxygen compressor. Daily ward rounds using the touch screen at appointed hours. Versus Usual care- standard hospital treatment.	had an expected hospitalisation of more than 2 days.		
Dhalla 2014 ⁸³ RCT	Virtual Ward (received usual care plus daily MDT meetings; patients were assessed by phone, at home or the clinic) versus usual care.	Adults (n=1923) at high risk of readmission (determined by length of stay, acuity of admission, comorbidities and emergency department visits in previous 6 months) being discharged from the general medicine wards of 4 participating hospitals in Toronto, Canada. Patients: 10% heart failure, 90% other conditions (not	Mortality, readmission (at 30 days) and presentations to ED.	Not in Cochrane review. Outcomes closest to discharge reported that is, 30 days. Paper also reports the same outcomes at 90 days, 6 months and 1 year. ADMISSION AVOIDANCE

Study	Intervention and comparison	Population	Outcomes	Comments
		specified).		

Table 3: Summary GRADE profiles for alternatives compared with hospital care

Alternatives compared to Hospital care											
Outcomes	No of	Quality of	Relative	Anticipate	ed absolute effects						
Participants the evidence (studies) (GRADE) Follow up	effect (95% CI)	Risk with Hospital care	Risk difference with Alternatives (95% CI)								
Alternatives compared with Hospital at home led by prin	Alternatives compared with Hospital at home led by primary care - early discharge										
Mortality - early discharge - Hospital at home led by	591	$\oplus \oplus \ominus \ominus$	RR 0.9	Moderate							
primary care	(5 studies)	LOWa due to imprecision	(0.47 to 1.71)	69 per 1000	7 fewer per 1000 (from 37 fewer to 49 more)						
Length of stay (initial inpatient days) - early discharge - Hospital at home led by primary care	222 (1 study)	⊕⊕⊕⊖ MODERATEa due to imprecision			The mean length of stay (initial inpatient days) - early discharge - hospital at home led by primary care in the intervention groups was 2.44 lower (3.34 to 1.54 lower)						
Admissions - early discharge - Hospital at home led by	585	(6 studies) LOWa,b (0	RR 0.92 (0.73 to 1.15)	Moderate							
primary care	(6 studies)			367 per 1000	29 fewer per 1000 (from 99 fewer to 55 more)						
Presentations to ED - early discharge - Hospital at	222	$\oplus \oplus \oplus \ominus$	RR 0.44	Moderate							
home led by primary care	(1 study)	MODERATEa due to imprecision	(0.22 to 0.86)	208 per 1000	116 fewer per 1000 (from 29 fewer to 162 fewer)						
Quality of life (high score is good) - early discharge - hospital at home led by primary care (SGRQ; change score; reversed)	282 (2 studies)	⊕⊕⊕⊝ MODERATEa due to imprecision			The mean QOL (high score is good) - early discharge - hospital at home led by (SGRQ change score; reversed) in the intervention groups was 3.49 higher (0.38 lower to 7.36 higher)						
Quality of life (higher values better QoL) - early discharge - hospital at home led by primary care (COOP chart; change score; reversed)	75 (1 study)	⊕⊕⊕⊖ MODERATEa due to imprecision			The mean Quality of life (higher values better QOL) - early discharge - hospital at home led by primary care (COOP chart; change score; reversed) in the intervention groups was						

Alternatives compared to Hospital care					
					0.17 standard deviations higher (0.29 lower to 0.62 higher)
Patient Satisfaction (continuous-higher values more satisfied) - early discharge - Hospital at home led by primary care	285 (2 studies)	⊕⊕⊕ нібн			The mean patient satisfaction (continuous-higher values more satisfied) - early discharge - hospital at home led by primary care in the intervention groups was 0.25 standard deviations higher (0.01 to 0.48 higher)
Patient satisfaction (dichotomous) - early discharge -	54	$\oplus \oplus \oplus \ominus$	RR 1.04	Moderate	
Hospital at home led by Primary care	(1 study)	MODERATED due to risk of bias	(0.88 to 1.24)	889 per 1000	36 more per 1000 (from 107 fewer to 213 more)
Carer satisfaction (dichotomous) - early discharge -	34	$\oplus \oplus \oplus \ominus$	RR 0.97	Moderate	
Hospital at home led by primary care	(1 study)	MODERATED due to risk of bias	(0.79 to 1.19)	929 per 1000	28 fewer per 1000 (from 195 fewer to 177 more)
Quality of life (high score is good) - early discharge - hospital at home led by primary care (EQ-5D; change score)	101 (1 study)	⊕⊕⊖⊖ LOWa,b due to risk of bias, imprecision			The mean Quality of life (high score is good) - early discharge - hospital at home led by primary care (eq-5d; change score) in the intervention groups was 0.04 higher (0.07 lower to 0.16 higher)
Alternatives compared with Hospital at home led by sec	ondary care- earl	y discharge			
Mortality - early discharge - Hospital at home led by	31	$\oplus \ominus \ominus \ominus$	RR 1.38	Moderate	
secondary care	(1study)	VERY LOWa,b due to risk of bias, imprecision	(0.22 to 8.59)	111 per 1000	42 more per 1000 (from 87 fewer to 842 more)
Readmissions-early discharge- Hospital at home led by	84	$\oplus \ominus \ominus \ominus$	RR 0.50	Moderate	
secondary care (1 study) VERY LOWa,b,c due to risk of bias, imprecision,	(0.05 to 5.31)	127 per 1000	64 fewer per 1000 (from 121 fewer to 547 more)		

Alternatives compared to Hospital care										
		inconsistenc								
		у,								
Alternatives compared with Hospital at home led by primary and secondary care - early discharge										
Mortality - early discharge - Hospital at home led by		RR 1.02	Moderate							
both primary and secondary care	(4 studies)	VERY LOWa,b due to risk of bias, imprecision		140 per 1000	3 more per 1000 (from 39 fewer to 62 more)					
Readmissions (30 days) - early discharge - Hospital at	285	$\oplus \oplus \oplus \ominus$	RR 1.66	Moderate						
home led by both primary and secondary care	(1 study)	MODERATEa due to imprecision	(0.97 to 2.83)	127 per 1000	84 more per 1000 (from 4 fewer to 232 more)					
Admissions - early discharge - Hospital at home led by 835 ⊕⊕⊕⊖		RR 0.94	Moderate							
both primary and secondary care	(5 studies)	MODERATEb due to risk of bias	(0.74 to 1.2)	200 per 1000	12 fewer per 1000 (from 52 fewer to 40 more)					
Length of stay (days in treatment) - early discharge - Hospital at home led by primary and secondary care	285 (1 study)	⊕⊕⊕⊖ MODERATEa due to imprecision			The mean length of stay (days in treatment) - early discharge - hospital at home led by primary and secondary care in the intervention groups was 3.1 higher (1.81 to 4.39 higher)					
Carer satisfaction (dichotomous) - early discharge -	127	$\oplus \oplus \oplus \ominus$	RR 1.61	Moderate						
Hospital at home led by both primary and secondary care	(1 study)	MODERATEa due to imprecision	(1.14 to 2.28)	414 per 1000	253 more per 1000 (from 58 more to 530 more)					
Patient Satisfaction (continuous-higher values more satisfied) - early discharge - Hospital at home led by primary and secondary care	281 (1 study)	⊕⊕⊕⊖ MODERATEb due to risk of bias			The mean patient satisfaction (continuous-higher values more satisfied) - early discharge - hospital at home led by primary and secondary care in the intervention groups was 0.25 standard deviations higher (0.01 to 0.48 higher)					
Quality of life (high score is good) - early discharge - hospital at home led by primary and secondary care	241 (1 study)	⊕⊕⊕ HIGH			The mean Quality of life (high score is good) - early discharge - hospital at home led by primary and					

Alternatives compared to Hospital care									
(final score; SF-36; physical)					secondary care (final score; sf-36; physical) in the intervention groups was 0.4 higher (2.2 lower to 3 higher)				
Patient satisfaction (dichotomous) - early discharge -	232	$\oplus \oplus \oplus \ominus$	RR 1.15	Moderate					
Hospital at home led by both primary and secondary care	(1 study)	MODERATEa due to imprecision	(1 to 1.32)	725 per 1000	109 more per 1000 (from 0 more to 232 more)				
Quality of life (high score is good) - early discharge - hospital at home led by primary and secondary care (final score; SF-36; mental)	241 (1 study)	⊕⊕⊕ ніGн			The mean Quality of life (high score is good) - early discharge - hospital at home led by primary and secondary care (final score; sf-36; mental) in the intervention groups was 1.3 higher (1.55 lower to 4.15 higher)				
Alternatives compared with step-up/down care- early discharge									
Mortality - early discharge - Step up/down care	1008 (3 studies)	⊕⊕⊖⊖ LOW ^{a,b} due to risk of bias, imprecision	RR 0.88	Moderate					
			(0.71 to 1.1)	215 per 1000	26 fewer per 1000 (from 62 more to 22 more)				
Length of stay (initial inpatient days) - early discharge - Step up/down care	518 (2 studies)	⊕⊖⊖⊖ VERY LOW ^{a,b,c} due to risk of bias, inconsistenc y, imprecision			The mean length of stay (initial inpatient days) - early discharge - step up/down care in the intervention groups was 3.59 higher (1.23 to 5.95 higher)				
Readmissions - early discharge - Step up/down care	142	$\oplus \oplus \oplus \ominus$	RR 0.54	Moderate					
	(1 study)	MODERATE ^a due to imprecision	(0.31 to 0.96)	357 per 1000	164 fewer per 1000 (from 14 fewer to 246 fewer)				
Alternatives compared with virtual wards- early discharge	ge								
Mortality- early discharge- virtual wards	57	$\oplus \ominus \ominus \ominus$	RR 0.72	Moderate					

Alternatives compared to Hospital care					
	(1 study)	VERY LOW ^{a,b} due to risk of bias, imprecision	(0.18 to 2.95)	143 per 1000	40 fewer per 1000 (from 117 more to 279 more)
Quality of life -early discharge- virtual wards (EQ-5D summary index; change score)	57 (1 study)	⊕⊕⊕⊖ MODERATE ^b due to risk of bias			The mean Quality of life -early discharge- virtual wards (eq-5d summary index; change score) in the intervention groups was 0.00 higher (0.15 lower to 0.15 higher)
Alternatives compared with hospital at home led by prin	nary care- admiss	ion avoidance			
Mortality - Admission avoidance - Hospital at home led	285	$\oplus \oplus \oplus \ominus$	RR 0.82	Moderate	
by primary care	(2 studies)	MODERATE ^a due to imprecision	(0.53 to 1.29)	309 per 1000	56 fewer per 1000 (from 145 fewer to 90 more)
Admissions(>30 days) - Admission avoidance - Hospital at home led by primary care 285 (2 studies)		000	(0.73 to 2.29)	Moderate	
		due to imprecision		100 per 1000	30 more per 1000 (from 28 fewer to 133 more)
Adverse events - Admission avoidance - Hospital at	49	$\oplus \oplus \ominus \ominus$	RR 1.3	Moderate	
home led by primary care	(1 study)	LOW ^a due to imprecision	(0.62 to 2.73)	320 per 1000	96 more per 1000 (from 122 fewer to 554 more)
Days to discharge (hazard ratio) - Admission avoidance	194	$\oplus \oplus \ominus \ominus$	HR 0.95	Moderate	
- Hospital at Home Primary Care (Hazard Ratio)	(1 study)	LOW ^a due to imprecision	(0.71 to 1.27)	0 per 1000	-
Patient satisfaction (dichotomous) - Admission	179	$\oplus \oplus \oplus \oplus$	RR 0.97	Moderate	
avoidance - Hospital at home led by Primary care	voidance - Hospital at home led by Primary care (1 study) HIGH	(0.92 to 1.02)	989 per 1000	30 fewer per 1000 (from 79 fewer to 20 more)	

Alternatives compared to Hospital care						
Readmissions(<30 days) - Admission avoidance - Hospital at home led by primary care	307 (2 studies)	⊕⊕⊕⊕ HIGH	RR 4.68 (1.53 to 14.31)	Moderate		
,,,,,,,,,,,,,,,,,,,,,,,,,,,,,,,,,,,,,,,	(31per 1000	31per 1000	
Quality of life (high score is good) - Admission avoidance - hospital at home led by primary care (final score; SF-12; mental)	49 (1 study)	⊕⊕⊖⊖ LOW ^a due to imprecision			The mean Quality of life (high score is good) - admission avoidance - hospital at home led by primary care (final score; sf-12; mental) in the intervention groups was 0.6 lower (5.46 lower to 4.26 higher)	
Quality of life (high score is good) - Admission avoidance - hospital at home led by primary care (final score; SF-12; physical)	49 (1 study)	⊕⊕⊕⊖ MODERATE ^a due to imprecision			The mean Quality of life (high score is good) - admission avoidance - hospital at home led by primary care (final score; sf-12; physical) in the intervention groups was 3.6 lower (8.78 lower to 1.58 higher)	
Alternatives compared with hospital at home led by sec	ondary care- adm	ission avoidance	e			
Mortality - Admission avoidance - Hospital at home led	329	$\oplus \oplus \ominus \ominus$	RR 0.8	Moderate		
by secondary care	(4 studies)	LOW ^a due to imprecision	(0.47 to 1.35)	150 per 1000	30 fewer per 1000 (from 80 fewer to 53 more)	
Admissions(>30 days) - Admission avoidance - Hospital	252	$\oplus \oplus \ominus \ominus$	RR 0.56	Moderate		
at home led by secondary care	(3 studies)	LOW ^{a,b} due to risk of bias, imprecision	(0.42 to 0.75)	500 per 1000	220 fewer per 1000 (from 125 fewer to 290 fewer)	
Length of stay (days in treatment) - Admission avoidance - Hospital at home led by secondary care	172 (2 studies)	⊕⊕⊖⊖ LOW ^{b,d} due to risk of bias, inconsistenc			The mean length of stay (days in treatment) - admission avoidance - hospital at home led by secondary care in the intervention groups was 4.69 higher (2.86 to 6.52 higher)	
Quality of life high score is good) - Admission	71	$\oplus \oplus \ominus \ominus$			The mean Quality of life (high score is good) -	

Alternatives compared to Hospital care					
avoidance - hospital at home led by secondary care (change score; SF-36; mental)	(1 study)	LOW ^{a,b} due to risk of bias, imprecision			admission avoidance - hospital at home led by secondary care (change score; sf-36; mental) in the intervention groups was 1.2 higher (1.46 lower to 3.86 higher)
Patient satisfaction (dichotomous) - Admission	104	$\oplus \oplus \oplus \oplus$	RR 1.07	Moderate	
avoidance - Hospital at home led by secondary care	(1 study)	HIGH	(0.95 to 1.2)	885 per 1000	62 more per 1000 (from 44 fewer to 177 more)
Quality of life (high score is good) - Admission avoidance- hospital at home led by secondary care (NHP, change score; reversed)	205 (2 studies)	⊕⊕⊕⊝ MODERATE ^e due to inconsistenc y			The mean Quality of life (high score is good) - admission avoidance - hospital at home led by secondary care (nhp, change score; reversed) in the intervention groups was 1.13 higher (0.29 to 1.97 higher)
Quality of life (high score is good) - Admission avoidance- hospital at home led by secondary care (change score; SF-36; physical)	71 (1 study)	⊕⊕⊖⊖ LOW ^{a,b} due to risk of bias, imprecision			The mean Quality of life (high score is good) - admission avoidance - hospital at home led by secondary care (change score; sf-36; physical) in the intervention groups was 1.4 higher (2.38 lower to 5.18 higher)
Alternatives compared with hospital at home led by prin	mary and seconda	ary care- admiss	ion avoidand	e	
Adverse events - Admission avoidance - Hospital at	100	$\oplus \oplus \ominus \ominus$	RR 0.72	Moderate	
home led by both primary and secondary care	(1 study)	LOW ^a due to imprecision	(0.27 to 1.93)	163 per 1000	46 fewer per 1000 (from 119 fewer to 152 more)
Admissions(>30 days) - Admission avoidance - Hospital	250	$\oplus \oplus \ominus \ominus$	RR 1.14	Moderate	
at home led by both primary and secondary care	(2 studies)	LOW ^a due to imprecision	(0.74 to 1.74)	221 per 1000	31 more per 1000 (from 57 fewer to 164 more)
Mortality - Admission avoidance - Hospital at home led	ortality - Admission avoidance - Hospital at home led 150 $\oplus \oplus \ominus$	$\oplus \oplus \ominus \ominus$	RR 1.12	Moderate	
by both primary and secondary care	(1 study)	LOW ^a due to imprecision	(0.36 to 3.47)	80 per 1000	10 more per 1000 (from 51 fewer to 198 more)
Patient Satisfaction (continuous-higher score is good) - Admission avoidance - Hospital at home led by	60 (1 study)	rom₃ ⊕⊕⊝⊝			The mean patient satisfaction (continuous-higher score is good) - admission avoidance - hospital at

Alternatives compared to Hospital care					
primary and secondary care (reversed scale)		due to imprecision			home led by primary and secondary care (reversed scale) in the intervention groups was 1.98 standard deviations higher (1.33 to 2.64 higher)
Carer satisfaction (continuous) - Admission avoidance - Hospital at home led by primary and secondary care	41 (1 study)	⊕⊕⊕ нібн			The mean carer satisfaction (continuous) - admission avoidance - hospital at home led by primary and secondary care in the intervention groups was 1.55 standard deviations higher (0.8 to 2.29 higher)
Quality of life (high score is good) - Admission avoidance - hospital at home led by primary and secondary care (SGRQ; change score; reversed)	50 (1 study)	⊕⊕⊕⊖ MODERATE ^a due to imprecision			The mean Quality of life I (high score is good) - admission avoidance - hospital at home led by primary and secondary care (sgrq; change score; reversed) in the intervention groups was 2.83 lower (11.75 lower to 6.09 higher)
Alternatives compared with step-up/down care- admiss	ion avoidance				
Length of stay (initial inpatient days) - Admission avoidance - Step up/down care	155 (1 study)	⊕⊕⊖ LOW ^{a,b} due to risk of bias, imprecision			The mean length of stay (initial inpatient days) - admission avoidance - step up/down care in the intervention groups was 4.1 lower (8.58 lower to 0.38 higher)
Mortality - Admission avoidance - Step up/down care	155	$\oplus \oplus \oplus \ominus$	RR 0.49	Moderate	
	(1 study)	MODERATE ^a due to imprecision	(0.22 to 1.09)	208 per 1000	106 fewer per 1000 (from 162 fewer to 19 more)
Alternatives compared with virtual wards- admission av	oidance				
Mortality - Admission avoidance - Virtual wards	1913	$\oplus \oplus \ominus \ominus$	RR 0.85	Moderate	
	(1 study)	LOW ^a due to imprecision	(0.56 to 1.28)	49 per 1000	7 fewer per 1000 (from 22 fewer to 14 more)
Readmissions (30 days) - Admission avoidance - Virtual	1919	$\oplus \oplus \oplus \oplus$	RR 0.89	Moderate	
wards	(1 study)	HIGH	(0.74 to 1.06)	213 per 1000	23 fewer per 1000 (from 55 fewer to 13 more)
Presentations to ED - Admission avoidance - Virtual wards	1920 (1 study)	⊕⊕⊕ HIGH	RR 0.95 (0.82 to	Moderate	

Alternatives compared to Hospital care				
		1.09)	296 per 1000	15 fewer per 1000 (from 53 fewer to 27 more)

- (a) Downgraded by 1 increment if the confidence interval crossed 1 MID point, and downgraded by 2 increments if the confidence interval crossed 2 MID points.
- (b) Downgraded by 1 increment if the majority of the evidence was at high risk of bias, and downgraded by 2 increments if the majority of the evidence was at very high risk of bias.
- (c) Downgraded by 1 or 2 increments because heterogeneity, I^2 =92%, unexplained by sub-group analysis.
- (d) Downgraded by 1 or 2 increments because heterogeneity, I^2 =88%, unexplained by sub-group analysis.
- (e) Downgraded by 1 or 2 increments because heterogeneity, I²=50%, unexplained by sub-group analysis.

Narrative findings

Length of hospital stay

Cotton 2000⁶⁷

Mean length of initial admission (range) for the early discharge group 3.2 (1-16) and for conventional management 6.1 (1-13).

Richards 2005²⁴²

The median number of days to discharge in the home group was 4 (range: 1-14), compared with 2 (range, 0-10) in the hospital group (p=0.004).

Wilson 1999³¹²

Analyses by intention to treat showed significantly shorter stays in care for the hospital at home group than for the hospital group (median initial stay, 8 days versus 14.5 days, p=0.026); median total days of care in 3 months, 9 days versus 16 days, p=0.031.

Donald 199589

At 6 months the hospital at home total days in hospital (after study entry) of 22.5 (IQR 5-30) and the control group a mean number of days of 20.2 (IQR 8-27).

Applegate 1990¹⁶

The mean length of stay in the geriatric assessment unit was 23.6 (+/-13.2) days. For the high risk stratum, the average stay was 28.6 (+/-14.4 days) and for the lower risk stratum it was 21.1 (+/-11.9) days.

Zimmer 1985³²⁵

Mean length of hospital stay during first 6 months for intervention (n=81) was 12.6 days and for control was 14.3 days.

Emergency department visits

Aiken 2006⁶

In the 6 months prior to the onset of PhoenixCare intervention, PhoenixCare participants averaged 0.12 emergency department visits per month (SD=0.18). Control participants averaged 0.11 emergency department visits per month (SD=0.02). This level of utilisation remained essentially unchanged during the intervention, with averages of 0.11 (SD=0.34) and 0.10 (SD=0.31) visits per month for Phoenix Care and control participants, respectively.

Zimmer 1985³²⁵

Mean ED visits per patient per month for days at risk in the first 6 months of study; intervention (n=81) 0.26 and control (n=75) 0.05.

Quality of Life

Applegate 1990¹⁶

The group assigned to the geriatric assessment unit had significantly more improvement (p<0.05) than the control group in regard to 3 basic self-care activities (bathing, dressing and the ability to transfer) during the 6 months after randomisation.

Patient satisfaction

Richards 2005²⁴²

Patient satisfaction with medical and nursing care was high in both groups, but significantly higher in the home care group (p=0.001). In the home care group, all patients reported that they were 'very happy' with their care. In the hospital care group, 60% were 'very happy', 32% 'quite happy' and 8% 'neither happy nor unhappy'.

Wilson 2002³¹⁴

Patient satisfaction was greater with Hospital at Home than with hospital. Reasons included a more personal style of care and a feeling that staying at home was therapeutic. Carers did not feel that Hospital at Home imposed an extra workload.

Skwarska²⁷⁷

Replies to the questionnaires on satisfaction with the service were received from 69% of the patients treated at home, 95% of whom said they were 'completely satisfied' with the services and 90% felt they had been cared for just as well or better at home than they would have been in hospital.

Young 2007³²²

The reported patient satisfaction was similar for both groups. At 1 week after hospital discharge, the community hospital group showed greater satisfaction with the statement 'I am happy with the amount of recovery I have made' (odds ratio=2.12, 95% CI=1.30-3.46; p=0.004).

Zimmer 1985³²⁵

Mean unadjusted patient satisfaction scores at 6 months for the community palliative group was 95.0 (n=31; p=not statically significant) and for the control group 89.3 (n=22; p=not statically significant).

Carer satisfaction

Donald 1995⁸⁹

There were 13 HAH carers and 7 control group carers, all of whom were interviewed at each assessment. A large majority of carers were happy with the timing of discharge. Questions ratings carer's opinions of how good they were at the caring role, and how well they were coping, were answered similarly with 2 HAH carers and 1 control group carer admitting difficulties in coping. No clear differences between the groups emerged, but the numbers were small.

Carer stress

Tibaldi 2009²⁹⁶

The level of stress of the caregiver was high on admission in both groups but more severe in caregivers of Geriatric Home Hospital Service (relative stress scale score, 25.4 [16.6] versus 17.1 [10.8] in the general medical ward group; p=0.003).

12.4 Economic evidence

Twelve economic evaluations, published in 13 papers, relating to hospital-at-home, virtual wards and step-up/step down community care have been included in this review. ^{7,23,102,118,202,204,229,235,242,288,292,296,304} One study ²⁰⁴ was relevant to all 3 of these strata.

These are summarised in the economic evidence profile tables (Table 4, to Table 10) and the economic evidence tables in Appendix E.

One study²³⁹ of hospital-at-home was excluded due to very serious limitations and three more^{17,165,225} were selectively excluded because there was better quality evidence available. One paper relating to step-up/step-down interventions was identified but was excluded due to the availability of more applicable evidence.²²¹ Another paper relating to virtual wards was identified but excluded due to serious limitations.¹⁸⁶ All of these are listed in Appendix H, with reasons for exclusion given.

The economic article selection protocol and flow chart for the whole guideline can found in the guideline's Appendix 41A and Appendix 41B.

Table 4: Economic evidence summary - Hospital at home versus inpatient care

Study	Country	Subgroup	Study design	Population	Incremental cost per patient	Main incremental effect per patient	Cost effectiveness
Admission avoida	nce						
Aimonino Ricauda 2008 ⁷	Italy	Hospital-led	RCT	COPD	Saves £202	-6% mortality	HaH dominates
Mendoza 2009 ²⁰²	Spain	Hospital-led	RCT	Heart Failure	Saves £2800	-3.4% mortality	HaH dominates
Richards 2005 ²⁴²	New Zealand	Primary care- led	RCT	Community acquired pneumonia	Saves £171	4.3% avoidable adverse events	Inpatient care costs £3,976 per AE avoided
Tibaldi 2009 ²⁹⁶	Italy	Hospital	RCT	Heart Failure	Saves £217	No difference in mortality	HaH dominates
Thornton 2005 ²⁹² & Elliott 2005 ¹⁰²	UK	Hospital-led	Retrospective cohort study	Cystic Fibrosis	Saves £9,081	-16.2% patients with = 0% decline in respiratory function</td <td>Inpatient care costs £46,098 per extra patient with no decline</td>	Inpatient care costs £46,098 per extra patient with no decline
Vianello 2013 ³⁰⁴	Italy	Both hospital and primary care	RCT	Neuromuscular disease patients with Respiratory tract infection	Saves £7,395	-3.3% mortality	HaH dominates
Early discharge							
Goossens 2013 ¹¹⁸	Netherlands	Primary care- led	RCT	COPD	Saves £131	-0.005 QALYs	Inpatient care cost £24,000 per QALY

Note: All studies were rated as partially applicable with potentially serious limitations – QALYs were rarely estimated; not all costs were included; only 2 studies were from a UK NHS perspective; based on individual studies rather than a systematic review of the evidence.

AE: adverse events; COPD=chronic obstructive pulmonary disease; HaH=Hospital-at- home; RCT=randomised controlled trial.

Study	Country	Subgroup	Study design	Population	Incremental cost per patient	Main incremental effect per patient	Cost effectiveness
Both admission avoidance and early discharge							
Bakerly 2009 ²³	UK	Hospital-led	Matched case- control	COPD	Saves £600	N/A	HaH cost-saving
Patel 2008 ²²⁹	Sweden	Hospital-led	RCT	Heart failure	Saves £1960	+0.01 QALYs	HaH dominates
Puig-Junov 2007 ²³⁵	Spain	Primary care- led	RCT	COPD	Saves £560	-2.8% mortality (Hernandez 2003 ¹⁴¹)	HaH dominates
Teuffel 2011 ²⁸⁸	Canada	Hospital-led	Decision tree	Cancer with low risk febrile neutropenia	Saves £4,000- £5,500	+0.03-0.1 QAFNEs	HaH dominates

Note: All studies were rated as partially applicable with potentially serious limitations – QALYs were rarely estimated; not all costs were included; only 2 studies were from a UK NHS perspective; based on individual studies rather than a systematic review of the evidence.

COPD=chronic obstructive pulmonary disease; HaH=Hospital-at- home; N/A: not applicable (for comparative costing studies); QALY=quality-adjusted life-year; QAFNE=quality-adjusted febrile neutropaenia episode; RCT=randomised controlled trial.

Table 5: Economic evidence profile: Hospital at home versus inpatient hospital care – Admission avoidance

Study	Applicability	Limitations	Other comments	Incremental cost	Incremental effects	Cost effectiveness	Uncertainty
Aimonino Ricauda 2008 ⁷	Partially applicable ^(a)	Potentially serious limitations ^(b)	RCT. Elderly patients aged > 75 years, with exacerbation of COPD who were assessed in the ED for at least 12 to 24 hours and with stable clinical condition. Admission to a physician-led, substitutive clinical unit model at a geriatric home under the care of a team of geriatricians, nurses, physiotherapists, social workers and counsellors (hospital-at-home). Compared to admission to hospital ward.	Saves £202	-6% mortality	HaH dominates	No sensitivity analysis reported
Mendoza 2009 ²⁰²	Partially applicable ^(c)	Potentially serious limitations ^(d)	RCT. Elderly patients (>65 years) presenting to the ED with decompensated heart failure. HaH vs inpatient hospital care.	Saves £2800	-3.4% mortality	HaH dominates	No sensitivity analysis reported.
Richards 2005 ²⁴²	Partially applicable ^(e)	Potentially serious limitations ^(f)	RCT. Patients presenting to the ED with a clinical diagnosis of community-acquired pneumonia that is mild to moderately severe and who are low risk (CURB-65 score of 0-2). Treatment at home delivered by primary care teams under the Extended Care @Home program which provides extended medical and nursing care to patients in their home. Compared to in-hospital antibiotic treatment	Saves £171	4.3% avoidable adverse events	Inpatient care costs £3,976 per AE avoided	No sensitivity analysis reported

Study	Applicability	Limitations	Other comments	Incremental cost	Incremental effects	Cost effectiveness	Uncertainty
Tibaldi 2009 ²⁹⁶	Partially applicable ^(g)	Potentially serious limitations ^(h)	RCT. Patients, 75 years or older, with a pre-existing diagnosis of CHF and persistent functional impairment indicative of New York Heart Association class III or IV. Hospital-led geriatric hospital-at-home service provided by a multidisciplinary team compared to routine hospital care in a general medical ward.	Saves £217	No difference in mortality	HaH dominates	No sensitivity analysis reported
Thornton 2005 ²⁹² &Elliott 2005 ¹⁰²	Partially applicable ⁽ⁱ⁾	Potentially serious limitations ^(j)	Retrospective cohort study. Adults with confirmed cystic fibrosis (CF) who experienced at least one respiratory exacerbation during the study period. Intervention: Home treatment with IV antibiotics, where the patient received >60% of the treatment courses at home. Comparator: Hospital treatment with intravenous (IV) antibiotics, where the patient received >60% of the treatment courses at hospital.	Saves £9,081	-16.2% patients with = 0% decline in respiratory function</td <td>Inpatient care costs £46,098 per extra patient with no decline</td> <td>No sensitivity analysis reported. Bootstrapping of cost data was used to calculate CIs</td>	Inpatient care costs £46,098 per extra patient with no decline	No sensitivity analysis reported. Bootstrapping of cost data was used to calculate CIs
Vianello 2013 ³⁰⁴	Partially applicable ^(k)	Potentially serious limitations ^(l)	RCT. Adult neuromuscular patients with respiratory tract infection requiring hospital admission Intervention: Treatment at home under the care of a Hospital-at-home service. The service was delivered primarily by a district nurse with follow-up from a pulmonologist and respiratory therapist. Comparator: Admission to hospital for inpatient treatment of respiratory tract infection.	Saves £7,395	-3.3% mortality	HaH dominates	No sensitivity analysis reported

COPD=chronic obstructive pulmonary disease; HaH=Hospital-at- home; RCT=randomised controlled trial.

Chapter 12 Alternatives

to hospital care

- (a) OALYs are not used as an outcome measure. Some uncertainty regarding the applicability of Italian resource use (2005) and unit costs (2005) to the NHS context.
- (b) Within-trial analysis; so does not reflect all the evidence available for this comparison. Local unit costs from hospital records were used; so may not reflect national unit costs. Uncertainty was not appropriately addressed and no sensitivity analysis undertaken.
- (c) QALYs are not used as outcome measure. Spanish resource use data (2006-2007) and unit costs (2008), so some uncertainty about the applicability of resource use and costs to current NHS context.
- (d) RCT-based analysis, so from one study by definition therefore not reflecting all evidence in area. Some local costs used; so there is uncertainty as to whether these will reflect national costs. Some uncertainty about whether time horizon is sufficient to capture all benefits and costs.
- (e) There is uncertainty about the applicability of resource use (2002-2003) and unit costs (2003) from New Zealand to the NHS context. QALYs were not used as an outcome measure.
- (f) Within-trial analysis so does not reflect all the evidence available for this comparison. The short time horizon (6 weeks) may not reflect all potential differences in costs and outcomes. Unit costs from EC@H service records were used to calculate the costs for patients in the home treatment group. It is not clear whether these costs are national level. Univariate analysis was used in the comparison and no sensitivity analysis was undertaken.
- (g) Cost-consequences analysis, so QALYs are not used as outcome. Some uncertainty about the applicability of resource use and unit costs from Italy in 2005 to the current NHS context. RCT-based analysis so from one study by definition therefore not reflecting all evidence in area.
- (h) There is some uncertainty about whether time horizon is sufficient to reflect all the possible downstream differences in costs and outcomes. The sources of unit costs are not clearly described, so not clear whether they are local or national unit costs. No sensitivity analysis is reported.
- (i) QALYs are not used as outcome.
- (j) Some uncertainty about the applicability of resource use and unit costs from 2002 to the current NHS context. Retrospective observational study, so by definition not reflecting all evidence in this area. Univariate analysis was used, so results subject to confounding. Some uncertainty about whether time horizon is sufficient to reflect all differences in costs and outcomes. Both local and National unit costs used, so some uncertainty regarding whether the local costs reflect national averages. Limited sensitivity analysis presented.
- (k) Cost-consequences analysis, so QALYs are not used as outcome. Some uncertainty about the applicability of resource use and unit costs from Italy in 2010 to the current NHS context.
- (I) RCT-based analysis so from one study by definition therefore not reflecting all evidence in area. It is not clear whether the cost of hospitalisation is included for those patients in the hospital at home arm who failed treatment and required hospitalisation. Unit costs from both local and national sources so may not be completely reflective of national unit costs. No sensitivity analysis is reported.

Table 6: Economic evidence profile: Hospital at home versus inpatient hospital care – Early discharge

Study	Applicability	Limitations	Other comments	Incremental cost	Incremental effects	Cost effectiveness	Uncertainty
Goossens 2013 ¹¹⁸	Partially applicable ^(a)	Potentially serious limitations ^(b)	RCT. Patients (40 years or older) admitted to one of the participating hospitals for a COPD exacerbation. Early supported discharge scheme (hospital-at-home) after an initial 3 days under usual hospital treatment involving treatment and supervision at home for the remaining 4 days by a community nurse who is generically trained	Saves £131	-0.005 QALYs	Inpatient care cost £24,000 per QALY	Probability Intervention cost saving: 61.2% Probability Intervention cost-effective at 20K/30K threshold): 58%/55%

Study	Applicability	Limitations	Other comments	Incremental cost	Incremental effects	Cost effectiveness	Uncertainty
			(not specialist).				
CORD about in			ocnital at home: OALV-auglity adjusted life	207			

COPD=chronic obstructive pulmonary disease; HaH=Hospital-at- home; QALY=quality-adjusted life-year; RCT=randomised controlled trial.

- (a) Some uncertainty regarding the applicability of resource use (2007-2011) and unit costs (2009) from the Netherlands.
- (b) RCT-based analysis, so from one study by definition therefore not reflecting all evidence in area that compares early supported discharge versus inpatient admission. Micro-costing study was used to calculate the cost of inpatient bed day cost in the base case analysis, which does not reflect the national unit cost for inpatient hospital day. Some uncertainty about whether time horizon of 3 months is sufficient to capture all benefits and costs.

Table 7: Economic evidence profile: Hospital at home versus inpatient hospital care – Both admission avoidance and early discharge

Study	Applicability	Limitations	Other comments	Incremental cost	Incremental effects	Cost effectiveness	Uncertainty
Bakerly 2009 ²³	Partially applicable ^(a)	Potentially serious limitations ^(b)	Matched case-control study. Patients admitted to a university hospital with acute exacerbation of COPD. Care delivered by an acute COPD assessment service, which provided an integrated care model. Compared to usual inpatient care.	Saves £600	N/A	HaH cost-saving	No sensitivity analysis reported
Patel 2008 ²²⁹	Partially applicable ^(c)	Potentially serious limitations ^(d)	Patients seeking care for deterioration of chronic heart failure identified within 24-48 hours after admission from three medical facilities: ED, Heart failure outpatient clinic and a medical ward. Home care under the direction of a	Saves £1960	+0.01 QALYs	HaH dominates	Various sensitivity analyses were conducted but HAH continued to dominate

Study	Applicability	Limitations	Other comments specialist nurse (HC) versus hospital	Incremental cost	Incremental effects	Cost effectiveness	Uncertainty
			inpatient care.				
Puig-Junov 2007 ²³⁵	Partially applicable ^(e)	Potentially serious limitations ^(f)	RCT. Patients presenting to ED with acute exacerbation of COPD. Nurse-led hospital-at-home involving up to 5 visits from specialist respiratory nurse and phone consultation whenever needed. Compared to inpatient hospital care.	Saves £560	-2.8% mortality (Hernandez 2003 ¹⁴¹)	HaH dominates	No sensitivity analysis reported
Teuffel 2011 ²⁸⁸	Partially applicable ^(g)	Potentially serious limitations ^(h)	Decision tree. Adult cancer patients low risk of febrile neutropenia receiving antibiotic treatment. Intervention 1. Inpatient IV antibiotics Intervention 2. Inpatient IV antibiotics and then early discharge with oral antibiotics Intervention 3. Home IV antibiotics Intervention 4. Home oral antibiotics	Saves £4,000- £5,500 (2/3/4 vs 1)	+0.03-0.1 QAFNES (2/3/4 vs 1)	HaH dominates (2/3/4 vs 1)	PSA was used. The results were sensitive to variations in the costs of in-patient stay, outpatient visits, and home nurse visits. The duration of treatment and some utility assumptions were also key inputs. In some scenarios, home intravenous treatment was the preferred strategy, but the inpatient treatments were never cost-effective.

COPD=chronic obstructive pulmonary disease; HaH=Hospital-at- home; IV: intravenous; N/A: not applicable (for comparative costing studies); QALY=quality-adjusted life-year; QAFNE=quality-adjusted febrile neutropenia episode; RCT=randomised controlled trial.

Chapter 12 Alternatives

to hospital care

- (a) The model evaluated in the study is an integrated care model, with hospital at home representing one component of the model. The study compares costs only and no health outcomes are considered. No sensitivity analysis is reported.
- (b) Some uncertainty exists regarding the applicability of resource use and costs from 2007 to the current NHS context. QALYs were not used as an outcome measure as the study compares costs only. Observational, matched case control study with no adjustment for possible confounders other than the matching variables. So, so does not reflect all the evidence available for this comparison. One year follow-up; so may not capture the long-term consequences of the intervention.
- (c) Some uncertainty about the applicability of resource use and costs (2004-2006) from Sweden. QALYs are calculated using the VAS values.
- (d) RCT-based analysis so from one study by definition therefore not reflecting all evidence in area. Local costs are used; some uncertainty as to whether these reflect national costs. Some uncertainty regarding whether time horizon is sufficient (12 months follow-up). Limited number of deterministic sensitivity analyses presented.
- (e) Uncertainty regarding the applicability of resource use (1999-2000) and unit costs (2000) from Spain to the UK NHS context. Comparative cost analysis, assuming equivalent outcomes, so QALYs are not used as an outcome measure.
- (f) Short time horizon (8 weeks) which might not capture all the differences in costs. Within-trial comparative costing analysis so does not reflect all the evidence in this area. The authors assumed equivalent health outcomes despite a previous publication from the same trial reporting favourable outcomes for hospital-at-home. Uncertainty was not adequately addressed and no sensitivity analysis undertaken.
- (g) Some uncertainty regarding the applicability of resource use and unit costs from Canada (2009). The outcome used is not QALYs, but rather a quality adjusted FN episode.
- (h) The short time horizon used (30 days) might not reflect all differences between strategies in terms of costs and outcomes. Some local costs were used to calculate the costs of hospital fees/charges and home care nurse visits. It was not reported how the baseline risk studies were identified. The cost-effectiveness threshold used in the PSA was arbitrary and may not have a meaningful interpretation.

Table 8: Economic evidence profile: Step up/Step-down care versus inpatient hospital care

Study	Applicability	Limitations	Other comments	Incremental cost	Incremental effects	Cost effectiveness	Uncertainty
Monitor 2015 ²⁰⁴	Partially applicable ^(a)	Potentially serious limitations ^(b)	Hospital simulation model Short-term treatment to patients who are not suffering a hyper-acute episode in a community hospital setting. Patients referred by GP or ambulance, receiving treatment within two hours from a multidisciplinary team led by a consultant, seven days a week. Compared to usual hospital care.	Total cost over five years: £1m Total cost in fifth year (per patient): -£115	N/A	N/A	Estimated that a similar scheme would need to cost around £550 to £600 per patient intervention to be cost saving compared to treating patients in the acute setting.

Study Applicabi	ty Limitations	Other comments	Incremental cost	Incremental effects	Cost effectiveness	Uncertainty
O'Reilly partially 2008 ²²⁰ applicable	Minor limitations ^(d)	RCT (same paper) – 6 months Population: Older people needing rehabilitation after an acute illness for which they required admission to hospital Two comparators: 1. Multidisciplinary care in a district general hospital at the department for care of elderly people 2. Prompt transfer to the locality based community hospital	2 versus 1 Total cost (mean per patient): £720	2 versus 1 QALYs gained (mean per patient): 0.048	2 versus 1 ICER= £16,324 per QALY gained	Costs of initial hospital admission, subsequent readmission and institutional care costs were explored in sensitivity analyses which gave similar results to the base case analysis. (e)

- (a) No health outcomes.
- (b) Not enough detail around methodology and modelled cohort. Costs not explicitly reported as per patient value. Full breakdown of cost inputs and outputs not reported.
- (c) Unit costs from 2001-2002.
- (d) Within-trial analysis so does not reflect all the evidence available for this comparison between care at a community hospital and at a district general hospital setting. The short time horizon (6 months) may not reflect all potential differences in costs and outcomes. An assumption was also made about the persistence of effect up to 1 year, which was not supported by evidence. Both local and national unit costs were used for the analysis. It is not clear whether the local unit costs used for some of the community care resources would be representative of national unit costs. Additionally, only a limited number of assumptions was tested in sensitivity analysis.
- (e) A threshold analysis showed that when the per diem cost of the community hospital is reduced by over 30%, the mean cost per patient treated at a community hospital becomes lower than at a general hospital.

 Table 9:
 Economic evidence profile: Virtual wards care versus inpatient care

Study	Applicability	Limitations	Other comments	Incremental cost	Incremental effects	Cost effectiveness	Uncertainty
Monitor 2015 ²⁰⁴	Partially applicable ^(a)	Potentially serious limitations ^(b)	Hospital simulation model 24-hour remote triaging, advice and treatment to patients through video link. Aim to prevent unwell patients from attending hospital.	Total cost over five years: £0m Total cost in fifth year (per patient): -£404	N/A	N/A	Estimated that a similar scheme would need to cost around £4,000 to £4,300 per patient intervention to be cost saving compared to treating patients in the acute setting.

Study	Applicability	Limitations	Other comments	Incremental cost	Incremental effects	Cost effectiveness	Uncertainty
			Scheme provided by senior nurses to primarily frail elderly living in nursing homes. Compared to usual hospital care.				

⁽a) No health outcomes.

Table 10: Economic evidence profile: Rapid response scheme versus usual inpatient care

Study	Applicability	Limitations	Other comments	Incremental cost	Incremental effects	Cost effectiveness	Uncertainty
Monitor 2015 ²⁰⁴	Partially applicable ^(a)	Potentially serious limitations ^(b)	Hospital simulation model Intervention was rapid response plus early supported discharge Rapid response and early supported discharge scheme. Scheme ran by a single consultant-led multidisciplinary team, seven days a week within patients own home. Scheme targets patients identified in acute inpatient wards, often recovering from an operation. Compared with usual hospital care.	Total cost over five years: £4m Total cost in fifth year (per patient): -£116	N/A	N/A	Estimated that a similar scheme would need to cost around £350 per patient intervention to be cost saving compared to treating patients in the acute setting.

⁽a) No health outcomes.

⁽b) Not enough detail around methodology and modelled cohort. Costs not explicitly reported as per patient value. Full breakdown of cost inputs and outputs not reported.

⁽b) Not enough detail around methodology and modelled cohort. Full breakdown of cost inputs and outputs not reported.

12.5 Evidence statements

12.5.1 Clinical

Strata - Early discharge

Six studies comprising 591 people evaluated the role of hospital at home led by primary care in adults and young people at risk of an AME, or with a suspected or confirmed AME. The evidence suggested that hospital at home led by primary care may provide a benefit in reduced admissions (6 studies, low quality), presentations to ED (1 study, moderate quality), hospital length of stay (1 study, moderate quality), quality of life (various scores reported total of 5 studies, low to moderate quality) and patient satisfaction (continuous outcome: 2 studies, high quality and dichotomous; 1 study, moderate quality). The evidence suggested that there was no effect on mortality (5 studies, low quality) and there was a possible reduction in carer satisfaction (1 study, moderate quality) in hospital at home led by primary care compared to hospital care.

One study comprising 197 people evaluated the role of **hospital at home led by secondary care** in adults and young people at risk of an AME, or with a suspected or confirmed AME. The evidence suggested that hospital at home led by secondary care may provide a benefit in reduced readmissions (1 study, very low quality). There was a possible increase in mortality (1 study, very low quality) in hospital at home led by secondary care compared to hospital care.

Five studies comprising 895 people evaluated the role of **hospital at home led by both primary and secondary care** in adults and young people at risk of an AME, or with a suspected or confirmed AME. The evidence showed that hospital at home led by primary and secondary care provided a benefit in reduced admissions (5 studies, moderate quality), and carer satisfaction (1 study, moderate quality). The evidence suggested that there was no effect on mortality (4 studies, very low quality). There was an increase in re-admissions (1 study, moderate quality) and length of stay (1 study, moderate quality) in hospital at home led by both primary and secondary care compared to hospital care. Evidence on quality of life showed no difference in 1 study and an improvement in another study (both moderate quality). Similarly, patient satisfaction in 1 study showed no difference the other showed an improvement (both high quality).

Three studies comprising 1008 people evaluated the role of **step-up/down care** in adults and young people at risk of an AME, or with a suspected or confirmed AME. The evidence suggested that step-up/down care may provide a benefit in reduced mortality (3 studies, low quality) and readmissions compared to hospital care. There was a suggested increase in length of stay (2 studies, very low quality) in step-up/down care compared to hospital care.

One study comprising 57 people evaluated the role of virtual wards in adults and young people at risk of an AME, or with a suspected or confirmed AME. The evidence suggested that virtual wards may provide a benefit in reduced mortality (1 study, very low quality). The evidence suggested that there was no effect on quality of life (1 study, moderate quality) in virtual wards compared to hospital care.

Strata - Admission avoidance

Four studies comprising 571 people evaluated the role of **hospital at home led by primary care** in adults and young people at risk of an AME, or with a suspected or confirmed AME. The evidence suggested that hospital at home led by primary care may provide a benefit in reduced mortality (2 studies, moderate quality) and quality of life on SF-12 physical scores ((1 study, moderate quality). The evidence suggested that there was no effect on days to discharge (1 study, low quality). There was an increase in readmissions under 30 days (2 studies, high quality), adverse events (1 study, low

quality) and reduced patient satisfaction (1 study, high quality) in hospital at home led by primary care compared to hospital care. No difference was identified for admissions over 30 days (2 studies, low quality) and quality of life on SF-12 mental scores (1 study, low quality).

Four studies comprising 329 people evaluated the role of **hospital at home led by secondary care** in adults and young people at risk of an AME, or with a suspected or confirmed AME. The evidence suggested that hospital at home led by secondary care may provide a benefit in reduced mortality (4 studies, low quality), reduced admissions after 30 days (3 studies, low quality), improved patient satisfaction (1 study, high quality) and quality of life (3 different scores reported, low to moderate quality). The evidence suggested that there was increased length of stay (2 studies, low quality) in hospital at home led by secondary care compared to hospital care.

Two studies comprising 252 people evaluated the role of **hospital at home led by both primary and secondary care** in adults and young people at risk of an AME, or with a suspected or confirmed AME. The evidence suggested that hospital at home led by primary and secondary care may provide a benefit in improved patient satisfaction (1 study, low quality), carer satisfaction (1 study, high quality) and reduced adverse events (1 study, low quality). There was a possible increase in mortality (1 study, low quality), admissions (2 studies, low quality) and reduced quality of life (1 study, moderate quality) in hospital at home led by both primary and secondary care compared to hospital care.

One study comprising 155 people evaluated the role of **step-up/down** care in adults and young people at risk of an AME, or with a suspected or confirmed AME. The evidence suggested step-up/down care may provide a benefit in reduced mortality (1 study, moderate quality) and length of stay (1 study, low quality) compared to hospital care.

One study comprising 1920 people evaluated the role of **virtual wards** in adults and young people at risk of an AME, or with a suspected or confirmed AME. The evidence suggested that virtual wards provide a benefit in reduced mortality (1 study, low quality), reduced re-admissions (1 study, high quality) and presentations to ED (1 study, high quality) compared to hospital care.

12.5.2 Economic

Four cost-effectiveness analyses and one cost-utility analysis found that **hospital at home led by secondary care** dominated inpatient care. One cost analysis found it to be cost saving (cost difference: £600 per patient) and one cost effectiveness analysis showed that inpatient care was more costly and more effective (£46,000 per extra patient with no decline in respiratory function). These studies were assessed as partially applicable with potentially serious limitations.

One cost-utility analysis found that inpatient care was not cost effective at a threshold of £20,000 per QALY compared with **hospital at home led by primary care** but it was cost-effective at a threshold of £30,000 per QALY gained (ICER:£24,000 per QALY gained). One cost-effectiveness analysis found that inpatient care was dominated. One cost-effectiveness analysis found that inpatient care was more effective but more costly (£4,000 per adverse event avoided). These studies were assessed as partially applicable with potentially serious limitations.

One cost-effectiveness analysis found that **hospital at home led by both primary and secondary care** dominated inpatient care. This study was assessed as partially applicable with potentially serious limitations.

One cost-utility analysis found that **step up/step down** was cost effective compared with inpatient care (ICER: £16,300 per QALY gained). One cost comparison study found that it was cost saving (cost difference: £115 per patient). These studies were assessed as partially applicable with potentially serious limitations.

One cost comparison study found that **virtual wards** are cost saving (cost difference: £404 per patient). This study was assessed as partially applicable with potentially serious limitations.

One cost comparison study found that **rapid response and early supported discharge** was cost saving (cost difference: £116 per patient). This study was assessed as partially applicable with potentially serious limitations.

12.6 Recommendations and link to evidence

Recommendations	6. Provide multidisciplinary intermediate care as an alternative to hospital care to prevent admission and promote earlier discharge. Ensure that the benefits and risks of the various types of intermediate care are discussed with the person and their family or carer ^a .
Research recommendations	-
Relative values of different outcomes	Quality of life, mortality, avoidable adverse events, patient and/or carer satisfaction and number of admissions to hospital were considered by the committee to be critical outcomes. Number of GP presentations, readmission, length of hospital stay and number of presentations to the Emergency Department were considered by the committee to be important outcomes.
Trade-off between benefits and harms	 This review examined evidence for the following interventions: Hospital at home. Step up/down care. Virtual wards. Rapid responses schemes (no evidence available). The studies in the reviews have been classified into 2 strata depending on the main purpose of the intervention; admission avoidance and early discharge. Admission avoidance: where a service that provides active treatment by health care professionals outside hospital for a condition that otherwise would require acute hospital in-patient admission. Patients may avoid admission to an acute hospital ward after receiving community based care. Early discharge: where a service that provides active treatment by health care professionals outside hospital for a condition that otherwise would require continued acute hospital in-patient care. Patients may be discharged early from hospital to receive care in the community. Hospital at home There was evidence from 36 RCTs comparing hospital at home (led by primary care, secondary care or both primary and secondary care), step-up/down care and virtual wards. The studies were categorised into 2 strata: hospital at home services focussing on early discharge and hospital at home services focussing on admission avoidance. Within each category, the evidence was classified into hospital at home led by primary care, hospital at home led by primary care, step up/down care and virtual wards. Stratum – Early discharge Hospital at home led by primary care Six studies evaluated hospital at home led by primary care compared to usual hospital care. The evidence suggested that hospital at home led by primary care may provide a benefit in reduced admissions, presentations to ED, hospital length of stay, quality of life and patient satisfaction. The evidence suggested that there was no effect on mortality and there was reduced carer satisfaction in hospital at home led

a NICE has published guidelines on transition between inpatient hospital settings and community or care home settings for adults with social care needs and intermediate care including reablement

Recommendations 6. Provide multidisciplinary intermediate care as an alternative to hospital care to prevent admission and promote earlier discharge. Ensure that the benefits and risks of the various types of intermediate care are discussed with the person and their family or carer^a. Research recommendations - hyprimary care compared to usual best ital care. No evidence was identified for

by primary care compared to usual hospital care. No evidence was identified for avoidable adverse events, GP presentations or readmissions.

Hospital at home led by secondary care

Two studies evaluated hospital at home led by secondary care compared to usual hospital care. The evidence suggested that hospital at home led by secondary care may provide a benefit in reduced re-admissions. However, there was a possible increase in mortality. No evidence was identified for avoidable adverse events, quality of life, patient satisfaction, length of stay, length of stay in programme, presentation to ED, admissions and GP presentations.

Hospital at home led by both primary and secondary care

Five studies evaluated hospital at home led by both primary and secondary care compared to usual hospital care. The evidence showed a benefit in reduced admissions, and carer satisfaction compared to hospital care. The evidence suggested that there was no effect on mortality. There was an increase in readmissions (30 days) and length of stay (days in treatment) in hospital at home led primary and secondary care compared to usual hospital care. Evidence on quality of life and on patient satisfaction was either neutral or suggested a trend for improvement. No evidence was identified for avoidable adverse events, length of stay in programme, presentation to ED and presentation to GP.

Step-up/down care

Three studies evaluated step-up/down care compared to hospital care. The evidence suggested that step-up/down care may provide a benefit in reduced mortality and readmissions compared to hospital care. There was a suggested increase in length of stay (initial inpatient days) in step-up down care compared to hospital care.

No evidence was identified for avoidable adverse events, quality of life, patient satisfaction, length of stay in programme, number of presentations to ED, number of GP presentations and admissions.

Virtual wards

One study evaluated virtual wards compared to hospital care. The evidence suggested that virtual wards may provide a benefit in reduced mortality compared to hospital care but there was no effect on quality of life. No evidence was identified for avoidable adverse events, patient satisfaction, length of hospital stay, length of stay in programme, number of presentation to ED, number of admissions to hospital, number of GP presentation and readmission.

Stratum - Admission avoidance

There was variation in how these diverse admission avoidance schemes operated. Some schemes admitted patients directly from the community and some from the emergency department.

The majority of the trials included in the admission avoidance strata recruited elderly patients with medical events like stroke and COPD requiring admission to hospital.

Recommendations 6. Provide multidisciplinary intermediate care as an alternative to hospital care to prevent admission and promote earlier discharge. Ensure that the benefits and risks of the various types of intermediate care are discussed with the person and their family or carera. Research recommendations

The committee considered that avoiding readmission was likely to be particularly important for people with chronic conditions as in this group hospital admission might have a disproportionately adverse effect on psychological wellbeing and independence.

Hospital at home led by primary care

Four studies evaluated the role of **hospital at home led by primary care** in adults and young people at risk of an AME, or with a suspected or confirmed AME. The evidence suggested that hospital at home led by primary care may provide a benefit in reduced mortality and quality of life on SF-12physical scores. The evidence suggested that there was no effect on days to discharge. There was an increase in readmissions under 30 days, adverse events and reduced patient satisfaction in hospital at home led by primary care compared to hospital care. No difference was identified for admissions over 30 days and quality of life on SF-12 mental scores.

Hospital at home led by secondary care

Four studies evaluated hospital at home led by secondary care compared to hospital care. The evidence suggested that hospital at home led by secondary care may provide a benefit in reduced mortality, admissions (>30 days), improved patient satisfaction and quality of life compared to hospital care. The evidence suggested that there was increased length of stay in hospital at home led by secondary care compared to hospital care. No evidence was identified for avoidable adverse events, length of stay in programme, number of presentations to ED, number of GP presentations and readmission.

Hospital at home led by both primary and secondary care

Two studies evaluated hospital at home led by both primary and secondary care compared to hospital care. The evidence suggested that hospital at home led by primary and secondary care may provide a benefit in improved patient satisfaction, carer satisfaction and reduced adverse events compared to hospital care. There was a possible increase in mortality, admissions (>30 days) and reduced quality of life in hospital at home led by primary and secondary care compared to hospital care. No evidence was identified for length of stay, length of stay in programme, number of presentations to ED, number of GP presentation and readmission.

Step-up down care

One study evaluated step-up/down care compared to hospital care. The evidence suggested step-up/down care may provide a benefit in reduced mortality and length of stay compared to hospital care. No evidence was identified for avoidable adverse events, quality of life, patient satisfaction, length of stay in programme, number of presentations to ED, number of GP presentations and readmissions.

Virtual wards

One study evaluated virtual wards compared to hospital care. The evidence suggested that virtual wards provide a benefit in reduced mortality, reduced readmissions (30 days) and presentations to ED compared to hospital care. No

Recommendations 6. Provide multidisciplinary intermediate care as an alternative to hospital care to prevent admission and promote earlier discharge. Ensure that the benefits and risks of the various types of intermediate care are discussed with the person and their family or carer^a. Research recommendations evidence was identified for avoidable adverse events, quality of life, patient satisfaction, length of hospital stay, length of stay in programme, number of admissions to hospital and number of GP presentations. Rapid response schemes No evidence was available to evaluate rapid response schemes. Overall The committee chose to recommend alternatives to hospital care given the potential benefits in patient and carer satisfaction, facilitation of early discharge and prevention of hospital admission, if there is a discussion of the potential benefits and risks with the patient and their carer. The committee also concluded that RCT evidence supported the concept that, with appropriate patient selection, hospital at home schemes could be considered safe. The committee discussed what type of alternatives to hospital care should be recommended: hospital at home, community-based intermediate care or community-based care. This review did not search for data that specifically compared different schemes. The committee agreed that service development would need to be undertaken collaboratively between primary and secondary care. The committee noted that 'hospital-at-home' was not easily defined and that there were some regions in which community-based intermediate care could differ. Therefore, the committee chose to recommend community-based intermediate care generally, rather than specifying the precise content of the various interventions. The committee also noted that there were many different schemes and with different names, which could be confusing for the patient as well as the service provider. It was however felt that, despite this, if one concentrated on what each individual scheme provided to the patient then they were very similar. They generally involved nurses and/or therapists with medical support providing nursing care, rehabilitative therapy, education and support to a patient in the community with an aim to promote independence, prevent admission and facilitate discharge. Indeed, it was felt that if the names of the services were simplified under 1 heading, it would be much easier to understand and the focus could be on the level of support and care the patient required. The committee wished to clarify that community-based care should only be provided where equivalent care could be provided in a non-hospital based setting and following appropriate risk stratification using appropriate diagnostics, clinical presentation, patient preference, history and safety netting. The committee noted that there were some groups of people (for example, people with life threatening conditions such as acute myocardial infarction) in whom the provision of care in a non-hospital based setting was not appropriate in the acute stage. Trade-off between Hospital at home net effects and costs Eleven economic evaluations were included covering the 3 models of hospital at home (secondary care-led, primary care-led and mixed model). This evidence

consistently showed that hospital at home schemes can be provided at a lower cost for a variety of patient groups. Seven studies showed that hospital at home was

Recommendations 6. Provide multidisciplinary intermediate care as an alternative to hospital care to prevent admission and promote earlier discharge. Ensure that the benefits and risks of the various types of intermediate care are discussed with the person and their family or carer^a. Research recommendations dominant when compared to inpatient care, where it appeared to improve outcomes as well as lower costs. This was the case for all three of the full economic evaluations of interventions combining both admission avoidance and early discharge. In the remaining three studies, the health benefit for hospital care was small and did not appear to be cost effective. Cost savings were greatest for those interventions that included admission avoidance. The committee highlighted the importance of assessing patients' risk before referring them to be cared for under a hospital-at home service, which was in line with the inclusion criteria of the included studies. The committee also highlighted the importance of providing 24-hour access to care for hospital-at-home patients as currently available hospital-at-home services differ in terms of the hours that they operate. For example, the committee noted that most of the included studies provided 24-hour access to the service, either in person or via phone. The provision of these services across a 24 hour, 7-day period may affect cost in terms of both staff costs as well as its impact on patients' safety and efficacy. Anecdotally, the committee noted that many schemes provided extended day hours or 24 hours a day but services are shared with other out-of-hour services. Step up/step-down models One economic evaluation showed that care in a community hospital was cost effective compared to inpatient care, at a cost of £16,400 per QALY gained, which is below the NICE threshold. A cost simulation study showed that long-term costs were lower but it would take more than 5 years to break even because of the time taken to build up credibility and reach optimal scale. Virtual wards One cost simulation study showed that long-term costs were lower but it would take about 5 years to break even. Rapid response schemes A cost simulation study showed that long-term costs were lower but it would take more than 5 years to break even. Quality of evidence Overall, the quality of the evidence was graded from very low to high. Evidence was downgraded and this was mainly due to risk of bias, imprecision and inconsistency. The economic evidence for hospital at home was rated as partially applicable with potentially serious limitations, since QALYs were rarely measured, only two studies were set in the UK and the effectiveness evidence was not based on a systematic review. Other considerations The committee highlighted that they were aware of observational studies of alternatives to hospital care but wished to prioritise the inclusion of higher quality, RCT evidence for inclusion in the review. The committee emphasised that where possible, decisions about treatment location should be made collaboratively with the patient. It was noted that patient acceptability would need to be determined on a case by case basis. It is important that patients should be involved in discussions of risks and benefits. Overall it was felt the provision of intermediate care as an alternative to hospital admission should be supported and developed in view of the evidence reviewed. It

Recommendations 6. Provide multidisciplinary intermediate care as an alternative to hospital care to prevent admission and promote earlier discharge. Ensure that the benefits and risks of the various types of intermediate care are discussed with the person and their family or carer^a. Research recommendations

also fits with the NHS Five Year Forward View by providing more care in the community, but supported by primary and secondary care in an integrated way. The health economic data suggests that this model of care may be cost saving which is another important issue for the NHS in the ensuing years. Although it is likely that in the initial phase in development or expansion of schemes they may be costlier and will take some years to break even, and then become cost saving as some of the economic evidence showed. One barrier to the development of this model of care could be the conflict between primary and secondary care. The skills and resources of both sectors and the third sector (voluntary) will need to be harnessed for such models of care to work. It is also important that areas of good practice are shared. Simplification of delivery of intermediate care would also be of use; rather than focusing on the title of the service, it would be better if the needs of the patient are the focus of delivery of care. This would probably allow services between regions to be compared with each other and benchmarking of services.

The National Audit of Intermediate Care²¹⁴ defines intermediate care in 4 categories:

- Crisis response.
- Home-based intermediate care.
- Bed-based intermediate care.
- Reablement.

The committee discussed existing guidance from NICE on social care and felt is was appropriate to cross reference the following guideline:

- Transition between inpatient hospital settings and community or care home settings for adults with social care needs (2015).²¹⁰
- Older people with social care needs and multiple long-term conditions (2015).²⁰⁹
- Transition between inpatient mental health settings and community or care home settings (2016).²¹²
- Home care: delivering personal care and practical support to older people living in their own homes (2015).²⁰⁸
- Intermediate care including reablement (2017). 213—
- Managing medicines for adults receiving social care in the community (2017).²¹¹

References

- 1 Swing-beds meet patients needs and improve hospitals cash-flow. Hospitals. 1982; 56(13):39-40
- 2 Abernethy AP, Currow DC, Shelby-James T, Rowett D, May F, Samsa GP et al. Delivery strategies to optimize resource utilization and performance status for patients with advanced life-limiting illness: results from the "palliative care trial" [ISRCTN 81117481]. Journal of Pain and Symptom Management. 2013; 45(3):488-505
- 3 Abou ESG, Dowswell T, Mousa HA. Planned home versus hospital care for preterm prelabour rupture of the membranes (PPROM) prior to 37 weeks' gestation. Cochrane Database of Systematic Reviews. 2014; Issue 4:CD008053. DOI:10.1002/14651858.CD008053.pub3
- Adib-Hajbaghery M, Maghaminejad F, Abbasi A. The role of continuous care in reducing readmission for patients with heart failure. Journal of Caring Sciences. 2013; 2(4):255-267
- Adler MW, Waller JJ, Creese A, Thorne SC. Randomised controlled trial of early discharge for inguinal hernia and varicose veins. Journal of Epidemiology and Community Health. 1978; 32(2):136-142
- Aiken LS, Butner J, Lockhart CA, Volk-Craft BE, Hamilton G, Williams FG. Outcome evaluation of a randomized trial of the PhoenixCare intervention: program of case management and coordinated care for the seriously chronically ill. Journal of Palliative Medicine. 2006; 9(1):111-126
- 7 Aimonino Ricauda N, Tibaldi V, Leff B, Scarafiotti C, Marinello R, Zanocchi M et al. Substitutive "hospital at home" versus inpatient care for elderly patients with exacerbations of chronic obstructive pulmonary disease: a prospective randomized, controlled trial. Journal of the American Geriatrics Society. 2008; 56(3):493-500
- 8 Aimonino N, Molaschi M, Salerno D, Roglia D, Rocco M, Fabris F. The home hospitalization of frail elderly patients with advanced dementia. Archives of Gerontology and Geriatrics. 2001; 7:19-23
- 9 Aimonino N, Salerno D, Roglia D, Molaschi M, Fabris F. The home hospitalization service of elderly patients with ischemic stroke: follow-up study. European Journal of Neurology. 2000; 7(Suppl 3):111-112
- 10 Alder IL, Augenstein LL, Rogerson TD. Gas-liquid chromatographic determination of sodium 5-[2-chloro-4-(trifluoromethyl)phenoxy]-2-nitrobenzoate residues on soybeans and foliage, soil, milk, and liver. J Assoc Off Anal Chem. 1978; 61(6):1456-1458
- 11 Allen J. Surgical Internet at a glance: the Virtual Hospital. American Journal of Surgery. 1999; 178(1):1
- 12 Anderson C, Ni MC, Rubenach S, Clark M, Spencer C, Winsor A. Early supportive discharge and rehabilitation trial in stroke (ESPRIT). Royal Australasian College of Physicians Annual Scientific Meeting. 2000;16
- 13 Anderson C, Ni Mhurchu C, Brown PM, Carter K. Stroke rehabilitation services to accelerate hospital discharge and provide home-based care: an overview and cost analysis. Pharmacoeconomics. 2002; 20(8):537-552

- 14 Anderson DJ, Burrell AD, Bearne A. Cost associated with venous thromboembolism treatment in the community. Journal of Medical Economics. 2002; 5(1-10):1-10
- 15 Andrei CL, Sinescu CJ, Ianula RM. Can be the home care of the heart failure patients a better economic alternative? European Journal of Heart Failure Supplements. 2011; 2011(11):S29
- 16 Applegate WB, Miller ST, Graney MJ, Elam JT, Burns R, Akins DE. A randomized, controlled trial of a geriatric assessment unit in a community rehabilitation hospital. New England Journal of Medicine. 1990; 322(22):1572-1578
- 17 Armstrong CD, Hogg WE, Lemelin J, Dahrouge S, Martin C, Viner GS et al. Home-based intermediate care program vs hospitalization: cost comparison study. Canadian Family Physician. 2008; 54(1):66-73
- 18 Askim T, Morkved S, Indredavik B. Intensive motor training combined with early supported discharge after treatment in a comprehensive stroke unit. A randomised controlled trial. Cerebrovascular Diseases. 2009; 27(Suppl 6):42
- 19 Aujesky D, Roy PM, Verschuren F, Righini M, Osterwalder J, Egloff M et al. Outpatient versus inpatient treatment for patients with acute pulmonary embolism: an international, open-label, randomised, non-inferiority trial. The Lancet. 2011; 378(9785):41-48
- 20 Avlund K, Jepsen E, Vass M, Lundemark H. Effects of comprehensive follow-up home visits after hospitalization on functional ability and readmissions among old patients. A randomized controlled study. Scandinavian Journal of Occupational Therapy. 2002; 9(1):17-22
- 21 Bai M, Reynolds NR, McCorkle R. The promise of clinical interventions for hepatocellular carcinoma from the west to mainland China. Palliative and Supportive Care. 2013; 11(6):503-522
- 22 Bajwah S, Ross JR, Wells AU, Mohammed K, Oyebode C, Birring SS et al. Palliative care for patients with advanced fibrotic lung disease: a randomised controlled phase II and feasibility trial of a community case conference intervention. Thorax. 2015; 70(9):830-839
- 23 Bakerly ND, Davies C, Dyer M, Dhillon P. Cost analysis of an integrated care model in the management of acute exacerbations of chronic obstructive pulmonary disease. Chronic Respiratory Disease. 2009; 6(4):201-208
- 24 Bakken MS, Ranhoff AH, Engeland A, Ruths S. Inappropriate prescribing for older people admitted to an intermediate-care nursing home unit and hospital wards. Scandinavian Journal of Primary Health Care. 2012; 30(3):169-175
- 25 Balaban RB, Weissman JS, Samuel PA, Woolhandler S. Redefining and redesigning hospital discharge to enhance patient care: a randomized controlled study. Journal of General Internal Medicine. 2008; 23(8):1228-1233
- 26 Barnes MP. Community rehabilitation after stroke. Critical Reviews in Physical and Rehabilitation Medicine. 2003; 15(3-4):223-234
- 27 Beech R, Russell W, Little R, Sherlow-Jones S. An evaluation of a multidisciplinary team for intermediate care at home. International Journal of Integrated Care. 2004; 4:e02
- 28 Bernhaut J, Mackay K. Extended nursing roles in intermediate care: a cost-benefit evaluation. Nursing Times. 2002; 98(21):37-39

- 29 Bethell HJ, Mullee MA. A controlled trial of community based coronary rehabilitation. British Heart Journal. 1990; 64(6):370-375
- 30 Beynon JH, Padiachy D. The past and future of geriatric day hospitals. Reviews in Clinical Gerontology. 2009; 19(1):45-51
- 31 Biese K, LaMantia M, Shofer F, McCall B, Roberts E, Stearns SC et al. A randomized trial exploring the effect of a telephone call follow-up on care plan compliance among older adults discharged home from the emergency department. Academic Emergency Medicine. 2014; 21(2):188-195
- 32 Blackburn GG, Foody JM, Sprecher DL, Park E, Apperson-Hansen C, Pashkow FJ. Cardiac rehabilitation participation patterns in a large, tertiary care center: evidence for selection bias. Journal of Cardiopulmonary Rehabilitation. 2000; 20(3):189-195
- 33 Blair J, Corrigall H, Angus NJ, Thompson DR, Leslie S. Home versus hospital-based cardiac rehabilitation: a systematic review. Rural and Remote Health. 2011; 11(2):1532
- 34 Board N, Brennan N, Caplan GA. A randomised controlled trial of the costs of hospital as compared with hospital in the home for acute medical patients. Australian and New Zealand Journal of Public Health. 2000; 24(3):305-311
- 35 Booth JE, Roberts JA, Flather M, Lamping DL, Mister R, Abdalla M et al. A trial of early discharge with homecare compared to conventional hospital care for patients undergoing coronary artery bypass grafting. Heart. 2004; 90(11):1344-1345
- 36 Boston NK, Boynton PM, Hood S. An inner city GP unit versus conventional care for elderly patients: prospective comparison of health functioning, use of services and patient satisfaction. Family Practice. 2001; 18(2):141-148
- 37 Boter H. Multicenter randomized controlled trial of an outreach nursing support program for recently discharged stroke patients. Stroke. a journal of cerebral circulation 2004; 35(12):2867-2872
- 38 Bowler S, Schollay D, Nicholson C, Jackson C, Serisier D, and O'Rourke P. A pilot study comparing substitutable care at home with usual hospital care for acute chronic obstructive pulmonary disease (COPD). Brisbane, Australia. Commonwealth department of health and aged care, 2001
- 39 Bowman C, Black D. Intermediate not indeterminate care. Hospital Medicine. 1998; 59(11):877-879
- 40 Brooks N. Intermediate care rapid assessment support service: an evaluation. British Journal of Community Nursing. 2002; 7(12):623-633
- 41 Brooks N, Ashton A, Hainsworth B. Pilot evaluation of an intermediate care scheme. Nursing Standard. 2003; 17(23):33-35
- 42 Brunner M, Skeat J, Morris ME. Outcomes of speech-language pathology following stroke: investigation of inpatient rehabilitation and rehabilitation in the home programs. International Journal of Speech-Language Pathology. 2008; 10(5):305-313
- 43 Bryan K. Policies for reducing delayed discharge from hospital. British Medical Bulletin. 2010; 95(1):33-46

- 44 Buus BJ, Refsgaard J, Kanstrup H, Paaske JS, Qvist I, Christensen B et al. Hospital-based versus community-based shared care cardiac rehabilitation after acute coronary syndrome: protocol for a randomized clinical trial. Danish Medical Journal. 2013; 60(9):A4699
- 45 Campbell H, Karnon J, Dowie R. Cost analysis of a hospital-at-home initiative using discrete event simulation. Journal of Health Services Research and Policy. 2001; 6(1):14-22
- 46 Caplan GA, Coconis J, Woods J. Effect of hospital in the home treatment on physical and cognitive function: a randomized controlled trial. Journals of Gerontology Series A, Biological Sciences and Medical Sciences. 2005; 60(8):1035-1038
- 47 Caplan GA, Ward JA, Brennan NJ, Coconis J, Board N, Brown A. Hospital in the home: a randomised controlled trial. Medical Journal of Australia. 1999; 170(4):156-160
- 48 Caplan GA, Meller A, Squires B, Chan S, Willett W. Advance care planning and hospital in the nursing home. Age and Ageing. 2006; 35(6):581-585
- 49 Caplan GA, Sulaiman NS, Mangin DA, Aimonino Ricauda N, Wilson AD, Barclay L. A meta-analysis of "hospital in the home". Medical Journal of Australia. 2012; 197(9):512-519
- 50 Caplan GA, Williams AJ, Daly B, Abraham K. A randomized, controlled trial of comprehensive geriatric assessment and multidisciplinary intervention after discharge of elderly from the emergency department—the DEED II study. Journal of the American Geriatrics Society. 2004; 52(9):1417-1423
- 51 Carroll C. Minding the Gap: what does intermediate care do? CME Journal Geriatric Medicine. 2005; 7(2):96-101
- 52 Cassel JB, Kerr K, Pantilat S, Smith TJ. Palliative care consultation and hospital length of stay. Journal of Palliative Medicine. 2010; 13(6):761-767
- 53 Chan R, Webster J. A Cochrane review on the effects of end-of-life care pathways: do they improve patient outcomes? Australian Journal of Cancer Nursing. 2011; 12(2):26-30
- 54 Chan RJ, Webster J. End-of-life care pathways for improving outcomes in caring for the dying. Cochrane Database of Systematic Reviews. 2013; Issue 11:CD008006. DOI:10.1002/14651858.CD008006.pub3
- 55 Chappell H, Dickey C. Decreased rehospitalization costs through intermittent nursing visits to nursing home patients. Journal of Nursing Administration. 1993; 23(3):49-52
- 56 Chard SE. Community neurorehabilitation: a synthesis of current evidence and future research directions. NeuroRx. 2006; 3(4):525-534
- 57 Chen A, Bushmeneva K, Zagorski B, Colantonio A, Parsons D, Wodchis WP. Direct cost associated with acquired brain injury in Ontario. BMC Neurology. 2012; 12:76
- 58 Chumbler NR, Li X, Quigley P, Morey MC, Rose D, Griffiths P et al. A randomized controlled trial on stroke telerehabilitation: the effects on falls self-efficacy and satisfaction with care. Journal of Telemedicine and Telecare. 2015; 21(3):139-143
- 59 Coast J, Richards SH, Peters TJ, Gunnell DJ, Darlow MA, Pounsford J. Hospital at home or acute hospital care? A cost minimisation analysis. BMJ. 1998; 316(7147):1802-1806

- 60 Cobelli F, Tavazzi L. Relative role of ambulatory and residential rehabilitation. Journal of Cardiovascular Risk. 1996; 3(2):172-175
- 61 Coburn AF, Fortinsky RH, McGuire CA. The impact of Medicaid reimbursement policy on subacute care in hospitals. Medical Care. 1989; 27(1):25-33
- 62 Cohen IL, Booth FV. Cost containment and mechanical ventilation in the United States. New Horizons. 1994; 2(3):283-290
- 63 Colprim D, Inzitari M. Incidence and risk factors for unplanned transfers to acute general hospitals from an intermediate care and rehabilitation geriatric facility. Journal of the American Medical Directors Association. 2014; 15(9):687-4
- 64 Colprim D, Martin R, Parer M, Prieto J, Espinosa L, Inzitari M. Direct admission to intermediate care for older adults with reactivated chronic diseases as an alternative to conventional hospitalization. Journal of the American Medical Directors Association. 2013; 14(4):300-302
- 65 Conley J, O'Brien CW, Leff BA, Bolen S, Zulman D. Alternative strategies to inpatient hospitalization for acute medical conditions: a systematic review. JAMA Internal Medicine. 2016; 176(11):1693-1702
- 66 Corwin P, Toop L, McGeoch G, Than M, Wynn-Thomas S, Wells JE et al. Randomised controlled trial of intravenous antibiotic treatment for cellulitis at home compared with hospital. BMJ. 2005; 330(7483):129
- 67 Cotton MM, Bucknall CE, Dagg KD, Johnson MK, MacGregor G, Stewart C et al. Early discharge for patients with exacerbations of chronic obstructive pulmonary disease: a randomized controlled trial. Thorax. 2000; 55(11):902-906
- 68 Courtney M, Edwards H, Chang A, Parker A, Finlayson K, Hamilton K. Fewer emergency readmissions and better quality of life for older adults at risk of hospital readmission: a randomized controlled trial to determine the effectiveness of a 24-week exercise and telephone follow-up program. Journal of the American Geriatrics Society. 2009; 57(3):395-402
- 69 Cowie A, Moseley O. Home- versus hospital-based exercise training in heart failure: an economic analysis. British Journal of Cardiology. 2014; 21(2):76
- 70 Craig LE, Wu O, Bernhardt J, Langhorne P. Approaches to economic evaluations of stroke rehabilitation. International Journal of Stroke. 2014; 9(1):88-100
- 71 Crawford-Faucher A. Home- and center-based cardiac rehabilitation equally effective. American Family Physician. 2010; 82(8):994-995
- 72 Crotty M, Kittel A, Hayball N. Home rehabilitation for older adults with fractured hips: how many will take part? Journal of Quality in Clinical Practice. 2000; 20(2-3):65-68
- 73 Crotty M, Miller M, Whitehead C, Krishnan J, Hearn T. Hip fracture treatments--what happens to patients from residential care? Journal of Quality in Clinical Practice. 2000; 20(4):167-170
- 74 Crotty M, Whitehead C, Miller M, Gray S. Patient and caregiver outcomes 12 months after home-based therapy for hip fracture: a randomized controlled trial. Archives of Physical Medicine and Rehabilitation. 2003; 84(8):1237-1239

- 75 Crotty M, Whitehead CH, Gray S, Finucane PM. Early discharge and home rehabilitation after hip fracture achieves functional improvements: a randomized controlled trial. Clinical Rehabilitation. 2002; 16(4):406-413
- 76 Cunliffe A, Husbands S, Gladman J. Satisfaction with an early supported discharge service for older people. Age and Ageing. 2002; 31(Suppl 2):43
- 77 Dalal HM, Evans PH. Achieving national service framework standards for cardiac rehabilitation and secondary prevention. BMJ. 2003; 326(7387):481-484
- 78 Daly BJ, Douglas SL, Gunzler D, Lipson AR. Clinical trial of a supportive care team for patients with advanced cancer. Journal of Pain and Symptom Management. 2013; 46(6):775-784
- 79 Davies L, Wilkinson M, Bonner S, Calverley PM, Angus RM. "Hospital at home" versus hospital care in patients with exacerbations of chronic obstructive pulmonary disease: prospective randomised controlled trial. BMJ. 2000; 321(7271):1265-1268
- 80 Department of Health. Intermediate care halfway home. Updated guidance for the NHS and Local Authorities, 2009. Available from: http://webarchive.nationalarchives.gov.uk/20130107105354/http://www.dh.gov.uk/prod_consum_dh/groups/dh_digitalassets/@dh/@en/@pg/documents/digitalasset/dh_103154.pdf
- 81 Deutsch A, Granger CV, Heinemann AW, Fiedler RC, DeJong G, Kane RL et al. Poststroke rehabilitation: outcomes and reimbursement of inpatient rehabilitation facilities and subacute rehabilitation programs. Stroke. 2006; 37(6):1477-1482
- 82 Dey P, Woodman M, and FASTER trial group. Manchester FASTER trial [unpublished], 2003
- 83 Dhalla IA, O'Brien T, Morra D, Thorpe KE, Wong BM, Mehta R et al. Effect of a postdischarge virtual ward on readmission or death for high-risk patients: a randomized clinical trial. JAMA Journal of the American Medical Association. 2014; 312(13):1305-1312
- 84 Dias FD, Sampaio LMM, da Silva GA, Gomes ELFD, do Nascimento ESP, Alves VLS et al. Home-based pulmonary rehabilitation in patients with chronic obstructive pulmonary disease: a randomized clinical trial. International Journal of Chronic Obstructive Pulmonary Disease. 2013; 8:537-544
- 85 Dickson HG, Conforti DA. Hospital in the home: a randomised controlled trial. Medical Journal of Australia. 1999; 171(2):109-110
- 86 DiMartino LD, Weiner BJ, Mayer DK, Jackson GL, Biddle AK. Do palliative care interventions reduce emergency department visits among patients with cancer at the end of life? A systematic review. Journal of Palliative Medicine. 2014; 17(12):1384-1399
- 87 Dolansky MA, Xu F, Zullo M, Shishehbor M, Moore SM, Rimm AA. Post-acute care services received by older adults following a cardiac event: a population-based analysis. Journal of Cardiovascular Nursing. 2010; 25(4):342-349
- 88 Dombi WA. Avalere health study conclusively proves home care is cost effective, saves billions for Medicare yearly, and effectively limits re-hospitalization. Caring. 2009; 28(6):22-23
- 89 Donald IP, Baldwin RN, Bannerjee M. Gloucester hospital-at-home: a randomized controlled trial. Age and Ageing. 1995; 24(5):434-439

- 90 Donaldson RJ. Hospital versus domiciliary care in acute myocardial infarction. Health and Hygiene. 1982; 4(2-4):103-107
- 91 Donath S. Hospital in the home: real cost reductions or merely cost-shifting? Australian and New Zealand Journal of Public Health. 2001; 25(2):187-188
- 92 Donlevy JA, Pietruch BL. The connection delivery model: care across the continuum. Nursing Management. 1996; 27(5):34-36
- 93 Donnelly ML, Jamieson JL, Brett-Maclean P. Primary care geriatrics in British Columbia: a short report. Geriatrics Today: Journal of the Canadian Geriatrics Society. 2002; 5(4):175-178
- 94 Dorney-Smith S. Nurse-led homeless intermediate care: an economic evaluation. British Journal of Nursing. 2011; 20(18):1193-1197
- 95 Dow B. The shifting cost of care: early discharge for rehabilitation. Australian Health Review. 2004; 28(3):260-265
- 96 Dow B, Black K, Bremner F, Fearn M. A comparison of a hospital-based and two home-based rehabilitation programmes. Disability and Rehabilitation. 2007; 29(8):635-641
- 97 Duffy JR, Hoskins LM, Dudley-Brown S. Improving outcomes for older adults with heart failure: a randomized trial using a theory-guided nursing intervention. Journal of Nursing Care Quality. 2010; 25(1):56-64
- 98 Dyar S, Lesperance M, Shannon R, Sloan J, Colon-Otero G. A nurse practitioner directed intervention improves the quality of life of patients with metastatic cancer: results of a randomized pilot study. Journal of Palliative Medicine. 2012; 15(8):890-895
- 99 Echevarria C, Brewin K, Horobin H, Bryant A, Corbett S, Steer J et al. Early supported discharge/hospital at home for acute exacerbation of chronic obstructive pulmonary disease: a review and meta-analysis. COPD. 2016; 13(4):523-533
- 100 Eldar R. Rehabilitation in the community for patients with stroke: a review. Topics in Stroke Rehabilitation. 2000; 6(4):48-59
- 101 Elder AT. Can we manage more acutely ill elderly patients in the community? Age and Ageing. 2001; 30(6):441-443
- 102 Elliott RA, Thornton J, Webb AK, Dodd M, Tully MP. Comparing costs of home- versus hospital-based treatment of infections in adults in a specialist cystic fibrosis center. International Journal of Technology Assessment in Health Care. 2005; 21(4):506-510
- 103 Emme C, Mortensen EL, Rydahl-Hansen S, Ostergaard B, Svarre Jakobsen A, Schou L et al. The impact of virtual admission on self-efficacy in patients with chronic obstructive pulmonary disease a randomised clinical trial. Journal of Clinical Nursing. 2014; 23(21-22):3124-3137
- 104 Emme C, Rydahl-Hansen S, Ostergaard B, Schou L, Svarre Jakobsen A, Phanareth K. How virtual admission affects coping telemedicine for patients with chronic obstructive pulmonary disease. Journal of Clinical Nursing. 2014; 23(9-10):1445-1458
- 105 Eron LJ, Marineau M, Baclig E, Yonehara C, King P. The virtual hospital: treating acute infections in the home by telemedicine. Hawaii Medical Journal. 2004; 63(10):291-293

- 106 Feltner C, Jones CD, Cene CW, Zheng ZJ, Sueta CA, Coker-Schwimmer EJL et al. Transitional care interventions to prevent readmissions for persons with heart failure: a systematic review and meta-analysis. Annals of Internal Medicine. 2014; 160(11):774-784
- 107 Fenton FR, Tessier L, Struening EL, Smith FA, Benoit C, Contandriopoulos AP et al. A two-year follow-up of a comparative trial of the cost-effectiveness of home and hospital psychiatric treatment. Canadian Journal of Psychiatry. 1984; 29(3):205-211
- 108 Franklin BA. Multifactorial cardiac rehabilitation did not reduce mortality or morbidity after acute myocardial infarction. Annals of Internal Medicine. 2012; 157(2):JC2-11
- 109 Garåsen H, Windspoll R, Johnsen R. Long-term patients' outcomes after intermediate care at a community hospital for elderly patients: 12-month follow-up of a randomized controlled trial. Scandinavian Journal of Public Health. 2008; 36(2):197-204
- 110 Garasen H, Windspoll R, Johnsen R. Intermediate care at a community hospital as an alternative to prolonged general hospital care for elderly patients: a randomised controlled trial. BMC Public Health. 2007; 7:68
- 111 Gaspoz JM, Lee TH, Weinstein MC, Cook EF, Goldman P, Komaroff AL et al. Cost-effectiveness of a new short-stay unit to "rule out" acute myocardial infarction in low risk patients. Journal of the American College of Cardiology. 1994; 24(5):1249-1259
- 112 Ghanem M, Elaal EA, Mehany M, Tolba K. Home-based pulmonary rehabilitation program: effect on exercise tolerance and quality of life in chronic obstructive pulmonary disease patients.

 Annals of Thoracic Medicine. 2010; 5(1):18-25
- 113 Gjelsvik BEB, Hofstad H, Smedal T, Eide GE, Naess H, Skouen JS et al. Balance and walking after three different models of stroke rehabilitation: early supported discharge in a day unit or at home, and traditional treatment (control). BMJ Open. 2014; 4(5):e004358
- 114 Gladman JR, Lincoln NB. Follow-up of a controlled trial of domiciliary stroke rehabilitation (DOMINO Study). Age and Ageing. 1994; 23(1):9-13
- 115 Glasby J, Martin G, Regen E. Older people and the relationship between hospital services and intermediate care: results from a national evaluation. Journal of Interprofessional Care. 2008; 22(6):639-649
- 116 Glick HA, Polsky D, Willke RJ, Alves WM, Kassell N, Schulman K. Comparison of the use of medical resources and outcomes in the treatment of aneurysmal subarachnoid hemorrhage between Canada and the United States. Stroke. 1998; 29(2):351-358
- 117 Gobbi M, Monger E, Watkinson G, Spencer A, Weaver M, Lathlean J et al. Virtual Interactive Practice: a strategy to enhance learning and competence in health care students. Studies in Health Technology and Informatics. 2004; 107(Pt 2):874-878
- 118 Goossens LMA, Utens CMA, Smeenk FWJM, van Schayck OCP, van Vliet M, van Litsenburg W et al. Cost-effectiveness of early assisted discharge for COPD exacerbations in The Netherlands. Value in Health. 2013; 16(4):517-528
- 119 Gracey DR, Viggiano RW, Naessens JM, Hubmayr RD, Silverstein MD, Koenig GE. Outcomes of patients admitted to a chronic ventilator-dependent unit in an acute-care hospital. Mayo Clinic Proceedings. 1992; 67(2):131-136

- 120 Graham LA. Organization of rehabilitation services. Handbook of Clinical Neurology. 2013; 110:113-120
- 121 Grande GE, Farquhar MC, Barclay SI, Todd CJ. Caregiver bereavement outcome: relationship with hospice at home, satisfaction with care, and home death. Journal of Palliative Care. 2004; 20(2):69-77
- 122 Graverholt B, Forsetlund L, Jamtvedt G. Reducing hospital admissions from nursing homes: a systematic review. BMC Health Services Research. 2014; 14:36
- 123 Greer JA, Pirl WF, Jackson VA, Muzikansky A, Lennes IT, Heist RS et al. Effect of early palliative care on chemotherapy use and end-of-life care in patients with metastatic non-small-cell lung cancer. Journal of Clinical Oncology. 2012; 30(4):394-400
- 124 Gregory P, Edwards L, Faurot K, Williams SW, Felix ACG. Patient preferences for stroke rehabilitation. Topics in Stroke Rehabilitation. 2010; 17(5):394-400
- 125 Gregory PC, Han E. Disparities in postacute stroke rehabilitation disposition to acute inpatient rehabilitation vs. home: findings from the North Carolina Hospital Discharge Database. American Journal of Physical Medicine and Rehabilitation. 2009; 88(2):100-107
- 126 Griffiths P. Intermediate care in nursing-led units a comprehensive overview of the evidence base. Reviews in Clinical Gerontology. 2006; 16(1):71-77
- 127 Griffiths P, Harris R, Richardson G, Hallett N, Heard S, Wilson-Barnett J. Substitution of a nursing-led inpatient unit for acute services: randomized controlled trial of outcomes and cost of nursing-led intermediate care. Age and Ageing. 2001; 30(6):483-488
- 128 Griffiths P, Wilson-Barnett J. Influences on length of stay in intermediate care: lessons from the nursing-led inpatient unit studies. International Journal of Nursing Studies. 2000; 37(3):245-255
- 129 Griffiths P, Wilson-Barnett J, Richardson G, Spilsbury K, Miller F, Harris R. The effectiveness of intermediate care in a nursing-led in-patient unit. International Journal of Nursing Studies. 2000; 37(2):153-161
- 130 Griffiths P. Effectiveness of intermediate care delivered in nurse-led units. British Journal of Community Nursing. 2006; 11(5):205-208
- 131 Griffiths P, Edwards M, Forbes A, Harris R. Post-acute intermediate care in nursing-led units: a systematic review of effectiveness. International Journal of Nursing Studies. 2005; 42(1):107-116
- 132 Gunnell D, Coast J, Richards SH, Peters TJ, Pounsford JC, Darlow MA. How great a burden does early discharge to hospital-at-home impose on carers? A randomized controlled trial. Age and Ageing. 2000; 29(2):137-142
- 133 Hackett ML, Vandal AC, Anderson CS, Rubenach SE. Long-term outcome in stroke patients and caregivers following accelerated hospital discharge and home-based rehabilitation. Stroke. a journal of cerebral circulation 2002; 33(2):643-645
- 134 Hamlet KS, Hobgood A, Hamar GB, Dobbs AC, Rula EY, Pope JE. Impact of predictive model-directed end-of-life counseling for Medicare beneficiaries. American Journal of Managed Care. 2010; 16(5):379-384

- 135 Hannan EL, Racz MJ, Walford G, Ryan TJ, Isom OW, Bennett E et al. Predictors of readmission for complications of coronary artery bypass graft surgery. JAMA Journal of the American Medical Association. 2003; 290(6):773-780
- 136 Hansen FR, Spedtsberg K, Schroll M. Geriatric follow-up by home visits after discharge from hospital: a randomized controlled trial. Age and Ageing. 1992; 21(6):445-450
- 137 Hardy C, Whitwell D, Sarsfield B, Maimaris C. Admission avoidance and early discharge of acute hospital admissions: an accident and emergency based scheme. Emergency Medicine Journal. 2001; 18(6):435-440
- 138 Harris R, Ashton T, Broad J, Connolly G, Richmond D. The effectiveness, acceptability and costs of a hospital-at-home service compared with acute hospital care: a randomized controlled trial. Journal of Health Services Research and Policy. 2005; 10(3):158-166
- 139 Hauser B, Robinson J, Powers JS, Laubacher MA. The evaluation of an intermediate care--geriatric evaluation unit in a Veterans Administration Hospital. Southern Medical Journal. 1991; 84(5):597-602
- 140 Herfjord JK, Heggestad T, Ersland H, Ranhoff AH. Intermediate care in nursing home after hospital admission: a randomized controlled trial with one year follow-up. BMC Research Notes. 2014; 7:889
- 141 Hernandez C, Casas A, Escarrabill J, Alonso J, Puig-Junoy J, Farrero E et al. Home hospitalisation of exacerbated chronic obstructive pulmonary disease patients. European Respiratory Journal. 2003; 21(1):58-67
- 142 Hernandez C, Alonso A, Garcia-Aymerich J, Grimsmo A, Vontetsianos T, Garcia Cuyas F et al. Integrated care services: lessons learned from the deployment of the NEXES project. International Journal of Integrated Care. 2015; 15:e006
- 143 Herr K, Titler M, Fine PG, Sanders S, Cavanaugh JE, Swegle J et al. The effect of a translating research into practice (TRIP)--cancer intervention on cancer pain management in older adults in hospice. Pain Medicine. 2012; 13(8):1004-1017
- 144 Heseltine D. Community outreach rehabilitation. Age and Ageing. 2001; 30(Suppl 3):40-42
- 145 Hill AM, Etherton-Beer C, Haines TP. Tailored education for older patients to facilitate engagement in falls prevention strategies after hospital discharge--a pilot randomized controlled trial. PloS One. 2013; 8(5):e63450
- 146 Hill JD, Hampton JR, Mitchell JR. A randomised trial of home-versus-hospital management for patients with suspected myocardial infarction. The Lancet. 1978; 1(8069):837-841
- 147 Hofstad H, Gjelsvik BEB, Naess H, Eide GE, Skouen JS. Early supported discharge after stroke in Bergen (ESD Stroke Bergen): three and six months results of a randomised controlled trial comparing two early supported discharge schemes with treatment as usual. BMC Neurology. 2014; 14(1):239
- 148 Hudson P, Trauer T, Kelly B, O'Connor M, Thomas K, Summers M et al. Reducing the psychological distress of family caregivers of home-based palliative care patients: short-term effects from a randomised controlled trial. Psycho-Oncology. 2013; 22(9):1987-1993

- 149 Hudson P, Trauer T, Kelly B, O'Connor M, Thomas K, Zordan R et al. Reducing the psychological distress of family caregivers of home based palliative care patients: longer term effects from a randomised controlled trial. Psycho-Oncology. 2015; 24:19-24
- 150 Hughes SL, Cummings J, Weaver F, Manheim LM, Conrad KJ, Nash K. A randomized trial of Veterans Administration home care for severely disabled veterans. Medical Care. 1990; 28(2):135-145
- 151 Hunger M, Kirchberger I, Holle R, Seidl H, Kuch B, Wende R et al. Does nurse-based case management for aged myocardial infarction patients improve risk factors, physical functioning and mental health? The KORINNA trial. European Journal of Preventive Cardiology. 2015; 22(4):442-450
- 152 Huo J, Lairson DR, Du XL, Chan W, Buchholz TA, Guadagnolo BA. Survival and cost-effectiveness of hospice care for metastatic melanoma patients. American Journal of Managed Care. 2014; 20(5):366-373
- 153 Hwang SJ, Chang HT, Hwang IH, Wu CY, Yang WH, Li CP. Hospice offers more palliative care but costs less than usual care for terminal geriatric hepatocellular carcinoma patients: a nationwide study. Journal of Palliative Medicine. 2013; 16(7):780-785
- 154 Ince AT, Senturk H, Singh VK, Yildiz K, Danalioglu A, Cinar A et al. A randomized controlled trial of home monitoring versus hospitalization for mild non-alcoholic acute interstitial pancreatitis: a pilot study. Pancreatology. 2014; 14(3):174-178
- 155 Indredavik B, Bakke F, Slordahl SA, Rokseth R, Haheim LL. Treatment in a combined acute and rehabilitation stroke unit: which aspects are most important? Stroke. 1999; 30(5):917-923
- 156 Indredavik B, Rohweder G, Naalsund E, Lydersen S. Medical complications in a comprehensive stroke unit and an early supported discharge service. Stroke. 2008; 39(2):414-420
- 157 Jackson JC, Ely EW, Morey MC, Anderson VM, Denne LB, Clune J et al. Cognitive and physical rehabilitation of intensive care unit survivors: results of the RETURN randomized controlled pilot investigation. Critical Care Medicine. 2012; 40(4):1088-1097
- 158 Jakobsen AS, Laursen LC, Ostergaard B, Rydahl-Hansen S, Phanareth KV. Hospital-admitted COPD patients treated at home using telemedicine technology in The Virtual Hospital Trial: methods of a randomized effectiveness trial. Trials. 2013; 14:280
- 159 Jakobsen AS, Laursen LC, Rydahl-Hansen S, Ostergaard B, Gerds TA, Emme C et al. Home-based telehealth hospitalization for exacerbation of chronic obstructive pulmonary disease: findings from "the virtual hospital" trial. Telemedicine Journal and E-Health. 2015; 21(5):364-373
- 160 Jeppesen E, Brurberg KG, Vist GE, Wedzicha JA, Wright JJ, Greenstone M et al. Hospital at home for acute exacerbations of chronic obstructive pulmonary disease. Cochrane Database of Systematic Reviews. 2012; Issue 5:CD003573. DOI:10.1002/14651858.CD003573.pub2
- 161 Jolly K, Lip GY, Taylor RS, Mant JW, Lane DA, Lee KW et al. Recruitment of ethnic minority patients to a cardiac rehabilitation trial: the Birmingham Rehabilitation Uptake Maximisation (BRUM) study [ISRCTN72884263]. BMC Medical Research Methodology. 2005; 5:18
- 162 Jones J, Wilson A, Parker H, Wynn A, Jagger C, Spiers N et al. Economic evaluation of hospital at home versus hospital care: cost minimisation analysis of data from randomised controlled trial. BMJ. 1999; 319(7224):1547-1550

- 163 Jones J, Carroll A. Hospital admission avoidance through the introduction of a virtual ward. British Journal of Community Nursing. 2014; 19(7):330-334
- 164 Kalra L, Evans A, Perez I, Knapp M, Donaldson N, Swift CG. Alternative strategies for stroke care: a prospective randomised controlled trial. The Lancet. 2000; 356(9233):894-899
- 165 Kameshwar K, Karahalios A, Janus E, Karunajeewa H. False economies in home-based parenteral antibiotic treatment: a health-economic case study of management of lower-limb cellulitis in Australia. Journal of Antimicrobial Chemotherapy. 2016; 71(3):830-835
- 166 Kenny RA, O'Shea D, Walker HF. Impact of a dedicated syncope and falls facility for older adults on emergency beds. Age and Ageing. 2002; 31(4):272-275
- 167 Kinley J, Hockley J, Stone L, Dewey M, Hansford P, Stewart R et al. The provision of care for residents dying in U.K. nursing care homes. Age and Ageing. 2014; 43:375-379
- 168 Konrad D, Corrigan ML, Hamilton C, Steiger E, Kirby DF. Identification and early treatment of dehydration in home parenteral nutrition and home intravenous fluid patients prevents hospital admissions. Nutrition in Clinical Practice. 2012; 27(6):802-807
- 169 Koopman MM, Prandoni P, Piovella F, Ockelford PA, Brandjes DP, van der Meer J et al. Treatment of venous thrombosis with intravenous unfractionated heparin administered in the hospital as compared with subcutaneous low-molecular-weight heparin administered at home. The Tasman Study Group. New England Journal of Medicine. 1996; 334(11):682-687
- 170 Kornowski R, Zeeli D, Averbuch M, Finkelstein A, Schwartz D, Moshkovitz M et al. Intensive home-care surveillance prevents hospitalization and improves morbidity rates among elderly patients with severe congestive heart failure. American Heart Journal. 1995; 129(4):762-766
- 171 Kortke H, Stromeyer H, Zittermann A, Buhr N, Zimmermann E, Wienecke E et al. New East-Westfalian postoperative therapy concept: a telemedicine guide for the study of ambulatory rehabilitation of patients after cardiac surgery. Telemedicine Journal and E-Health. 2006; 12(4):475-483
- 172 Korzeniowska-Kubacka I, Bilinska M, Dobraszkiewicz-Wasilewska B, Piotrowicz R. Comparison between hybrid and standard centre-based cardiac rehabilitation in female patients after myocardial infarction: a pilot study. Kardiologia Polska. 2014; 72(3):269-274
- 173 Kwok T, Lee J, Woo J, Lee DT, Griffith S. A randomized controlled trial of a community nurse-supported hospital discharge programme in older patients with chronic heart failure. Journal of Clinical Nursing. 2008; 17(1):109-117
- 174 Langhorne P, Dennis MS, Kalra L, Shepperd S, Wade DT, Wolfe CD. Services for helping acute stroke patients avoid hospital admission. Cochrane Database of Systematic Reviews. 2000; Issue 2:CD000444. DOI:10.1002/14651858.CD000444
- 175 Langhorne P, Taylor G, Murray G, Dennis M, Anderson C, Bautz-Holter E et al. Early supported discharge services for stroke patients: a meta-analysis of individual patients' data. The Lancet. 2005; 365(9458):501-506
- 176 Lappegard O, Hjortdahl P. Acute admissions to a community hospital: experiences from Hallingdal sjukestugu. Scandinavian Journal of Public Health. 2012; 40(4):309-315
- 177 Last S. Intermediate care. Bed spread. Health Service Journal. 2000; 110(5717):22-23

- 178 Latour CHM, de Vos R, Huyse FJ, de Jonge P, van Gemert LAM, Stalman WAB. Effectiveness of post-discharge case management in general-medical outpatients: a randomized, controlled trial. Psychosomatics. 2006; 47(5):421-429
- 179 Leon A, Caceres C, Fernandez E, Chausa P, Martin M, Codina C et al. A new multidisciplinary home care telemedicine system to monitor stable chronic human immunodeficiency virus-infected patients: a randomized study. PloS One. 2011; 6(1):e14515
- 180 Leppert W, Majkowicz M, Forycka M, Mess E, Zdun-Ryzewska A. Quality of life assessment in advanced cancer patients treated at home, an inpatient unit, and a day care center. OncoTargets and Therapy. 2014; 7:687-695
- 181 Leung DYP, Lee DT-F, Lee IFK, Lam LW, Lee SWY, Chan MWM et al. The effect of a virtual ward program on emergency services utilization and quality of life in frail elderly patients after discharge: a pilot study. Clinical Interventions in Aging. 2015; 10:413-420
- 182 Lewis G. Virtual wards, real nursing. Nursing Standard. 2007; 21(43):64
- 183 Lewis G, Bardsley M, Vaithianathan R, Steventon A, Georghiou T, Billings J et al. Do 'virtual wards' reduce rates of unplanned hospital admissions, and at what cost? A research protocol using propensity matched controls. International Journal of Integrated Care. 2011; 11:e079
- 184 Lewis G, Vaithianathan R, Wright L, Brice MR, Lovell P, Rankin S et al. Integrating care for highrisk patients in England using the virtual ward model: lessons in the process of care integration from three case sites. International Journal of Integrated Care. 2013; 13:e046
- 185 Lewis G, Wright L, Vaithianathan R. Multidisciplinary case management for patients at high risk of hospitalization: comparison of virtual ward models in the United kingdom, United States, and Canada. Population Health Management. 2012; 15(5):315-321
- 186 Lewis GH, Georghiou T, and Steventon A. Impact of "Virtual Wards" on hospital use: a research study using propensity matched controls and a cost analysis. Southampton. National Institute for Health Research, 2013. Available from: http://www.nets.nihr.ac.uk/__data/assets/pdf_file/0011/87923/FR-09-1816-1021.pdf
- 187 Lim WK, Lambert SF, Gray LC. Effectiveness of case management and post-acute services in older people after hospital discharge. Medical Journal of Australia. Australia 2003; 178(6):262-266
- 188 Linertova R, Garcia-Perez L, Vazquez-Diaz JR, Lorenzo-Riera A, Sarria-Santamera A. Interventions to reduce hospital readmissions in the elderly: in-hospital or home care. A systematic review. Journal of Evaluation in Clinical Practice. 2011; 17(6):1167-1175
- 189 Liu XL, Tan JY, Wang T, Zhang Q, Zhang M, Yao LQ et al. Effectiveness of home-based pulmonary rehabilitation for patients with chronic obstructive pulmonary disease: a meta-analysis of randomized controlled trials. Rehabilitation Nursing. 2014; 39(1):36-59
- 190 Martin F, Oyewole A, Moloney A. A randomized controlled trial of a high support hospital discharge team for elderly people. Age and Ageing. 1994; 23(3):228-234
- 191 Mason S, Wardrope J, Perrin J. Developing a community paramedic practitioner intermediate care support scheme for older people with minor conditions. Emergency Medicine Journal. 2003; 20(2):196-198

- 192 Mather HG, Morgan DC, Pearson NG, Read KL, Shaw DB, Steed GR et al. Myocardial infarction: a comparison between home and hospital care for patients. BMJ. 1976; 1(6015):925-929
- 193 Matukaitis J, Stillman P, Wykpisz E, Ewen E. Appropriate admissions to the appropriate unit: a decision tree approach. American Journal of Medical Quality. 2005; 20(2):90-97
- 194 Mayhew L, Lawrence D. The costs and service implications of substituting intermediate care for acute hospital care. Health Services Management Research. 2006; 19(2):80-93
- 195 Mayo N, Wood-Dauphinee S, Tamblyn R, Cote R, Gayton D, Carlton J et al. There's no place like home: a trial of early discharge and intensive home rehabilitation post stroke. Cerebrovascular Diseases. 1998; 8(Suppl 4):94
- 196 Mayo NE, Wood-Dauphinee S, Cote R, Gayton D, Carlton J, Buttery J et al. There's no place like home: an evaluation of early supported discharge for stroke. Stroke. 2000; 31(5):1016-1023
- 197 McKegney FP, Bailey LR, Yates JW. Prediction and management of pain in patients with advanced cancer. General Hospital Psychiatry. 1981; 3(2):95-101
- 198 McNamee P, Christensen J, Soutter J, Rodgers H, Craig N, Pearson P et al. Cost analysis of early supported hospital discharge for stroke. Age and Ageing. 1998; 27(3):345-351
- 199 McWhinney IR, Bass MJ, Donner A. Evaluation of a palliative care service: problems and pitfalls. BMJ. 1994; 309(6965):1340-1342
- 200 Melin AL, Bygren LO. Efficacy of the rehabilitation of elderly primary health care patients after short-stay hospital treatment. Medical Care. 1992; 30(11):1004-1015
- 201 Melin AL, Hakansson S, Bygren LO. The cost-effectiveness of rehabilitation in the home: a study of Swedish elderly. American Journal of Public Health. 1993; 83(3):356-362
- 202 Mendoza H, Martin MJ, Garcia A, Aros F, Aizpuru F, Regalado De Los Cobos J et al. 'Hospital at home' care model as an effective alternative in the management of decompensated chronic heart failure. European Journal of Heart Failure. 2009; 11(12):1208-1213
- 203 Meyer RP. Consider medical care at home. Geriatrics. 2009; 64(6):9-11
- 204 Monitor. Moving healthcare closer to home: financial impacts, 2015. Available from: https://www.gov.uk/guidance/moving-healthcare-closer-to-home
- 205 Muijen M, Marks I, Connolly J, Audini B. Home based care and standard hospital care for patients with severe mental illness: a randomised controlled trial. BMJ. 1992; 304(6829):749-754
- 206 Murphy N, Bell C, Costello RW. Extending a home from hospital care programme for COPD exacerbations to include pulmonary rehabilitation. Respiratory Medicine. 2005; 99(10):1297-1302
- 207 Mussi CM, Ruschel K, de Souza EN, Lopes AN, Trojahn MM, Paraboni CC et al. Home visit improves knowledge, self-care and adhesion in heart failure: randomized clinical trial HELEN-I. Revista Latino-Americana De Enfermagem. 2013; 21:20-28
- 208 National Collaborating Centre for Social Care. Home care: delivering personal care and practical support to older people living in their own homes. NICE guideline 21. London. National Institute for Health and Care Excellence, 2015. Available from: https://www.nice.org.uk/guidance/ng21

- 209 National Institute for Health and Care Excellence. Older people with social care needs and multiple long-term conditions, 2015. Available from:

 https://www.nice.org.uk/guidance/ng22/resources/older-people-with-social-care-needs-and-multiple-longterm-conditions-1837328537797
- 210 National Institute for Health and Care Excellence. Transition between inpatient hospital settings and community or care home settings for adults with social care needs, 2015. Available from: https://www.nice.org.uk/guidance/ng27/resources/transition-between-inpatient-hospital-settings-and-community-or-care-home-settings-for-adults-with-social-care-needs-1837336935877
- 211 National Institute for Health and Care Excellence. Managing medicines for adults receiving social care in the community. nice guideline 67. London: 2016. Available from: https://www.nice.org.uk/guidance/ng67
- 212 National Institute for Health and Care Excellence. Transition between inpatient mental health settings and community or care home settings, 2016. Available from:

 https://www.nice.org.uk/guidance/ng53/resources/transition-between-inpatient-mental-health-settings-and-community-or-care-home-settings-1837511615941
- 213 National Institute for Health and Care Excellence. Intermediate care including reablement. nice guideline 74. London: 2017. Available from: https://www.nice.org.uk/guidance/ng74
- 214 NHS Benchmarking Network. National Audit of Intermediate Care summary report, 2015. Available from: http://www.nhsbenchmarking.nhs.uk/CubeCore/.uploads/NAIC/Reports/NAICReport2015FINAL A4printableversion.pdf
- 215 Nicholson C, Bowler S, Jackson C, Schollay D, Tweeddale M, O'Rourke P. Cost comparison of hospital- and home-based treatment models for acute chronic obstructive pulmonary disease. Australian Health Review. 2001; 24(4):181-187
- 216 Nikolaus T, Specht-Leible N, Bach M, Oster P, Schlierf G. A randomized trial of comprehensive geriatric assessment and home intervention in the care of hospitalized patients. Age and Ageing. 1999; 28(6):543-550
- 217 Nissen I, Jensen MS. Nurse-supported discharge of patients with exacerbation of chronic obstructive pulmonary disease. Ugeskrift for Laeger. 2007; 169(23):2220-2223
- 218 Nordly M, Benthien KS, Von Der Maase H, Johansen C, Kruse M, Timm H et al. The DOMUS study protocol: a randomized clinical trial of accelerated transition from oncological treatment to specialized palliative care at home. BMC Palliative Care. 2014; 13:44
- 219 Nyatanga B. Extending virtual wards to palliative care delivered in the community. British Journal of Community Nursing. 2014; 19(7):328-329
- 220 O'Reilly J, Lowson K, Green J, Young JB, Forster A. Post-acute care for older people in community hospitals—a cost-effectiveness analysis within a multi-centre randomised controlled trial. Age and Ageing. 2008; 37(5):513-520
- 221 O'Reilly J, Lowson K, Young J, Forster A, Green J, Small N. A cost-effectiveness analysis within a randomised controlled trial of post-acute care of older people in a community hospital. BMJ. United Kingdom 2006; 333:228-231

- 222 Ojoo JC, Moon T, McGlone S, Martin K, Gardiner ED, Greenstone MA et al. Patients' and carers' preferences in two models of care for acute exacerbations of COPD: results of a randomised controlled trial. Thorax. 2002; 57(2):167-169
- 223 Organisation for Economic Co-operation and Development (OECD). Purchasing power parities (PPP), 2007. Available from: http://www.oecd.org/std/ppp
- 224 Palmer Hill S, Flynn J, Crawford EJP. Early discharge following total knee replacement -- a trial of patient satisfaction and outcomes using an orthopaedic outreach team. Journal of Orthopaedic Nursing. 2000; 4(3):121-126
- 225 Palmieri F, Alberici F, Deales A, Furneri G, Menichetti F, Orchi N et al. Early discharge of infectious disease patients: an opportunity or extra cost for the Italian Healthcare System? Le Infezioni in Medicina. 2013; 21(4):270-278
- 226 Pandian JD. A multicentre, randomized, blinded outcome assessor, controlled trial, whether a family-led caregiver-delivered home-based rehabilitation intervention versus usual care is an effective, affordable Early Support Discharge strategy for those with disabling stroke in India. 2013. Available from: http://www.ctri.nic.in/Clinicaltrials/pmaindet2.php?trialid=6195 [Last accessed: 29 December 14 A.D.]
- 227 Pandian JD, Felix C, Alim M, Gandhi DBC, Syrigapu A, Tugnawat DK. The Attend trial-family-led rehabilitation after stroke in India: a modified version of early supported discharge with a caregiver delivered home based poststroke rehabilitation. International Journal of Stroke. 2014; 9(Suppl 3):252-253
- 228 Patel A, Knapp M, Perez I, Evans A, Kalra L. Alternative strategies for stroke care: cost-effectiveness and cost-utility analyses from a prospective randomized controlled trial. Stroke. 2004; 35(1):196-203
- 229 Patel H, Shafazand M, Ekman I, Hojgard S, Swedberg K, Schaufelberger M. Home care as an option in worsening chronic heart failure -- a pilot study to evaluate feasibility, quality adjusted life years and cost-effectiveness. European Journal of Heart Failure. 2008; 10(7):675-681
- 230 Penque S, Petersen B, Arom K, Ratner E, Halm M. Early discharge with home health care in the coronary artery bypass patient. Dimensions of Critical Care Nursing. 1999; 18(6):40-48
- 231 Pittiglio LI, Harris MA, Mili F. Development and evaluation of a three-dimensional virtual hospital unit: VI-MED. Computers, Informatics, Nursing. 2011; 29(5):267-271
- 232 Plochg T, Delnoij DMJ, van der Kruk TF, Janmaat TACM, Klazinga NS. Intermediate care: for better or worse? Process evaluation of an intermediate care model between a university hospital and a residential home. BMC Health Services Research. 2005; 5:38
- 233 Pozzilli C, Brunetti M, Amicosante AMV, Gasperini C, Ristori G, Palmisano L et al. Home based management in multiple sclerosis: results of a randomised controlled trial. Journal of Neurology, Neurosurgery and Psychiatry. 2002; 73(3):250-255
- 234 Prior MK, Bahret BA, Allen RI, Pasupuleti S. The efficacy of a senior outreach program in the reduction of hospital readmissions and emergency department visits among chronically ill seniors. Social Work in Health Care. 2012; 51(4):345-360

- 235 Puig-Junoy J, Casas A, Font-Planells J, Escarrabill J, Hernandez C, Alonso J et al. The impact of home hospitalization on healthcare costs of exacerbations in COPD patients. European Journal of Health Economics. 2007; 8(4):325-332
- 236 Qaddoura A, Yazdan-Ashoori P, Kabali C, Thabane L, Haynes RB, Connolly SJ et al. Efficacy of hospital at home in patients with heart failure: a systematic review and meta-analysis. PloS One. 2015; 10(6):e0129282
- 237 Ram FSF, Wedzicha JA, Wright JJ, Greenstone M, Lasserson TJ. Hospital at home for acute exacerbations of chronic obstructive pulmonary disease. Cochrane Database of Systematic Reviews. 2009; Issue 4:CD003573. DOI:DOI: 10.1002/14651858.CD003573
- 238 Raphael MJ, Nadeau-Fredette AC, Tennankore KK, Chan CT. A virtual ward for home hemodialysis patients a pilot trial. Canadian Journal of Kidney Health and Disease. 2015; 2:37
- 239 Raphael R, Yves D, Giselle C, Magali M, Odile CM. Cancer treatment at home or in the hospital: what are the costs for French public health insurance? Findings of a comprehensive-cancer centre. Health Policy. 2005; 72(2):141-148
- 240 Ricauda NA, Bo M, Molaschi M, Massaia M, Salerno D, Amati D et al. Home hospitalization service for acute uncomplicated first ischemic stroke in elderly patients: a randomized trial. Journal of the American Geriatrics Society. 2004; 52(2):278-283
- 241 Rich MW, Vinson JM, Sperry JC, Shah AS, Spinner LR, Chung MK et al. Prevention of readmission in elderly patients with congestive heart failure: results of a prospective, randomized pilot study. Journal of General Internal Medicine. 1993; 8(11):585-590
- 242 Richards DA, Toop LJ, Epton MJ, McGeoch GRB, Town GI, Wynn-Thomas SMH et al. Home management of mild to moderately severe community-acquired pneumonia: a randomised controlled trial. Medical Journal of Australia. 2005; 183(5):235-238
- 243 Richards SH. Correction: randomised controlled trial comparing effectiveness and acceptability of an early discharge, hospital at home scheme with acute hospital care (British Medical Journal (1998) 13 June (1796-1801)). BMJ. 1998; 317(7161):786
- 244 Richards SH, Coast J, Gunnell DJ, Peters TJ, Pounsford J, Darlow MA. Randomised controlled trial comparing effectiveness and acceptability of an early discharge, hospital at home scheme with acute hospital care. BMJ. 1998; 316(7147):1796-1801
- 245 Richardson G, Griffiths P, Wilson-Barnett J, Spilsbury K, Batehup L. Economic evaluation of a nursing-led intermediate care unit. International Journal of Technology Assessment in Health Care. 2001; 17(3):442-450
- 246 Robinson J. Facilitating earlier transfer of care from acute stroke services into the community. Nursing Times. 2009; 105(12):12-13
- 247 Rodriguez-Cerrillo M, Poza-Montoro A, Fernandez-Diaz E, Inurrieta-Romero A, Matesanz-David M. Home treatment of patients with acute cholecystitis. European Journal of Internal Medicine. 2012; 23(1):e10-e13
- 248 Rodriguez-Cerrillo M, Poza-Montoro A, Fernandez-Diaz E, Romero AI. Patients with uncomplicated diverticulitis and comorbidity can be treated at home. European Journal of Internal Medicine. 2010; 21(6):553-554

- 249 Rosbotham-Williams A. Integrating health care services for older people. Nursing Times. 2002; 98(32):40-41
- 250 Round A, Crabb T, Buckingham K, Mejzner R, Pearce V, Ayres R et al. Six month outcomes after emergency admission of elderly patients to a community or a district general hospital. Family Practice. 2004; 21(2):173-179
- 251 Rout A, Ashby S, Maslin-Prothero S, Masterson A, Priest H, Beach M et al. A literature review of interprofessional working and intermediate care in the UK. Journal of Clinical Nursing. 2011; 20(5-6):775-783
- 252 Rowley JM, Hampton JR, Mitchell JR. Home care for patients with suspected myocardial infarction: use made by general practitioners of a hospital team for initial management. BMJ. 1984; 289(6442):403-406
- 253 Ruckley CV, Cuthbertson C, Fenwick N, Prescott RJ, Garraway WM. Day care after operations for hernia or varicose veins: a controlled trial. British Journal of Surgery. 1978; 65(7):456-459
- 254 Rudkin ST, Harrison S, Harvey I, White RJ. A randomised trial of hospital v home rehabilitation in severe chronic ostructive pulmonary disease (COPD). Thorax. 1997; 52(Suppl 6):A11
- 255 Santana S, Rente J, Neves C, Redondo P, Szczygiel N, Larsen T et al. Early home-supported discharge for patients with stroke in Portugal: a randomised controlled trial. Clinical Rehabilitation. 2017; 31(2):197-206
- 256 Sartain SA, Maxwell MJ, Todd PJ, Jones KH, Bagust A, Haycox A et al. Randomised controlled trial comparing an acute paediatric hospital at home scheme with conventional hospital care.

 Archives of Disease in Childhood. 2002; 87(5):371-375
- 257 Saysell E, Routley C. Pilot project of an intermediate palliative care unit within a registered care home. International Journal of Palliative Nursing. 2004; 10(8):393-398
- 258 Schachter ME, Bargman JM, Copland M, Hladunewich M, Tennankore KK, Levin A et al. Rationale for a home dialysis virtual ward: design and implementation. BMC Nephrology. 2014; 15:33
- 259 Scheinberg L, Koren MJ, Bluestone M, McDowell FH. Effects of early hospital discharge to home care on the costs and outcome of care of stroke patients: a randomised trial in progress. Cerebrovascular Diseases. 1986; 1:289-296
- 260 Schneller K. Intermediate care for homeless people: results of a pilot project. Emergency Nurse. 2012; 20(6):20-24
- 261 Schou L, Ostergaard B, Rasmussen LS, Rydahl-Hansen S, Jakobsen AS, Emme C et al. Telemedicine-based treatment versus hospitalization in patients with severe chronic obstructive pulmonary disease and exacerbation: effect on cognitive function. A randomized clinical trial. Telemedicine Journal and E-Health. 2014; 20(7):640-646
- 262 Schraibman IG, Milne AA, Royle EM. Home versus in-patient treatment for deep vein thrombosis. Cochrane Database of Systematic Reviews. 2001; Issue 2:CD003076. DOI:10.1002/14651858.CD003076
- 263 Scott IA. Public hospital bed crisis: too few or too misused? Australian Health Review. 2010; 34(3):317-324

- 264 Senaratne MP, Irwin ME, Shaben S, Griffiths J, Nagendran J, Kasza L et al. Feasibility of direct discharge from the coronary/intermediate care unit after acute myocardial infarction. Journal of the American College of Cardiology. 1999; 33(4):1040-1046
- 265 Shepperd S. A randomised controlled trial comparing hospital at home with in-patient hospital care 1998.
- 266 Shepperd S. Hospital at home: the evidence is not compelling. Annals of Internal Medicine. 2005; 143(11):840-841
- 267 Shepperd S, Harwood D, Gray A, Vessey M, Morgan P. Randomised controlled trial comparing hospital at home care with inpatient hospital care. II: cost minimisation analysis. BMJ. 1998; 316(7147):1791-1796
- 268 Shepperd S, Harwood D, Jenkinson C, Gray A, Vessey M, Morgan P. Randomised controlled trial comparing hospital at home care with inpatient hospital care. I: three month follow up of health outcomes. BMJ. 1998; 316(7147):1786-1791
- 269 Shepperd S, Iliffe S. The effectiveness of hospital at home compared with in-patient hospital care: a systematic review. Journal of Public Health Medicine. 1998; 20(3):344-350
- 270 Shepperd S, Iliffe S. Hospital at home versus in-patient hospital care. Cochrane Database of Systematic Reviews. 2005; Issue 3:CD000356. DOI:10.1002/14651858.CD000356.pub2
- 271 Shepperd S, Doll H, Angus RM, Clarke MJ, Iliffe S, Kalra L et al. Hospital at home admission avoidance. Cochrane Database of Systematic Reviews. 2008; Issue 4:CD007491. DOI:10.1002/14651858.CD007491
- 272 Shepperd S, Doll H, Angus RM, Clarke MJ, Iliffe S, Kalra L et al. Avoiding hospital admission through provision of hospital care at home: a systematic review and meta-analysis of individual patient data. CMAJ Canadian Medical Association Journal. 2009; 180(2):175-182
- 273 Shepperd S, Doll H, Broad J, Gladman J, Iliffe S, Langhorne P et al. Early discharge hospital at home. Cochrane Database of Systematic Reviews. 2009; Issue 1:CD000356. DOI:10.1002/14651858.CD000356.pub3
- 274 Shepperd S, Iliffe S, Doll HA, Clarke MJ, Kalra L, Wilson AD et al. Admission avoidance hospital at home. Cochrane Database of Systematic Reviews. 2016; Issue 9:CD007491. DOI:10.1002/14651858.CD007491.pub2
- 275 Sidebottom AC, Jorgenson A, Richards H, Kirven J, Sillah A. Inpatient palliative care for patients with acute heart failure: outcomes from a randomized trial. Journal of Palliative Medicine. 2015; 18(2):134-142
- 276 Sinclair AJ, Conroy SP, Davies M, Bayer AJ. Post-discharge home-based support for older cardiac patients: a randomised controlled trial. Age and Ageing. 2005; 34(4):338-343
- 277 Skwarska E, Cohen G, Skwarski KM, Lamb C, Bushell D, Parker S et al. Randomized controlled trial of supported discharge in patients with exacerbations of chronic obstructive pulmonary disease. Thorax. 2000; 55(11):907-912
- 278 Stephenson AE, Chetwynd SJ. A method of analysing general practioner decision making concerning home or hospital coronary care. Community Health Studies. 1984; 8(3):297-300

- 279 Steventon A, Bardsley M, Billings J, Georghiou T, Lewis GH. The role of matched controls in building an evidence base for hospital-avoidance schemes: a retrospective evaluation. Health Services Research. 2012; 47(4):1679-1698
- 280 Stewart S, Marley JE, Horowitz JD. Effects of a multidisciplinary, home-based intervention on unplanned readmissions and survival among patients with chronic congestive heart failure: a randomised controlled study. The Lancet. 1999; 354(9184):1077-1083
- 281 Stewart S, Pearson S, Horowitz JD. Effects of a home-based intervention among patients with congestive heart failure discharged from acute hospital care. Archives of Internal Medicine. 1998; 158(10):1067-1072
- 282 Stromberg A, Martensson J, Fridlund B, Levin LA, Karlsson JE, Dahlstrom U. Nurse-led heart failure clinics improve survival and self-care behaviour in patients with heart failure: results from a prospective, randomised trial. European Heart Journal. 2003; 24(11):1014-1023
- 283 Subirana Serrate R, Ferrer-Roca O, Gonzalez-Davila E. A cost-minimization analysis of oncology home care versus hospital care. Journal of Telemedicine and Telecare. 2001; 7(4):226-232
- 284 Suijker JJ, Buurman BM, ter Riet G, van Rijn M, de Haan RJ, de Rooij SE et al. Comprehensive geriatric assessment, multifactorial interventions and nurse-led care coordination to prevent functional decline in community-dwelling older persons: protocol of a cluster randomized trial. BMC Health Services Research. 2012; 12:85
- 285 Suwanwela NC, Phanthumchinda K, Limtongkul S, Suvanprakorn P. Comparison of short (3-day) hospitalization followed by home care treatment and conventional (10-day) hospitalization for acute ischemic stroke. Cerebrovascular Diseases. 2002; 13(4):267-271
- 286 Talcott JA, Yeap BY, Clark JA, Siegel RD, Loggers ET, Lu C et al. Safety of early discharge for low-risk patients with febrile neutropenia: a multicenter randomized controlled trial. Journal of Clinical Oncology. 2011; 29(30):3977-3983
- 287 Teng J, Mayo NE, Latimer E, Hanley J, Wood-Dauphinee S, Cote R et al. Costs and caregiver consequences of early supported discharge for stroke patients. Stroke. 2003; 34(2):528-536
- 288 Teuffel O, Amir E, Alibhai S, Beyene J, Sung L. Cost effectiveness of outpatient treatment for febrile neutropaenia in adult cancer patients. British Journal of Cancer. Canada 2011; 104(9):1377-1383
- 289 Thomas DR, Brahan R, Haywood BP. Inpatient community-based geriatric assessment reduces subsequent mortality. Journal of the American Geriatrics Society. 1993; 41(2):101-104
- 290 Thomas JA. Hospital in the home: a randomised controlled trial. Medical Journal of Australia. 1999; 171(2):110-111
- 291 Thorne D, Jeffery S. Intermediate care. Homeward bound. Health Service Journal. 2001; 111(5785):28-29
- 292 Thornton J, Elliott RA, Tully MP, Dodd M, Webb AK. Clinical and economic choices in the treatment of respiratory infections in cystic fibrosis: comparing hospital and home care. Journal of Cystic Fibrosis. 2005; 4(4):239-247

- 293 Thorsen AM, Holmqvist LW, de Pedro-Cuesta J, von Koch L. A randomized controlled trial of early supported discharge and continued rehabilitation at home after stroke: five-year follow-up of patient outcome. Stroke. 2005; 36(2):297-303
- 294Thorsen AM, Widen Holmqvist L, von Koch L. Early supported discharge and continued rehabilitation at home after stroke: 5-year follow-up of resource use. Journal of Stroke and Cerebrovascular Diseases. 2006; 15(4):139-143
- 295 Tibaldi V, Aimonino N, Ponzetto M, Stasi MF, Amati D, Raspo S et al. A randomized controlled trial of a home hospital intervention for frail elderly demented patients: behavioral disturbances and caregiver's stress. Archives of Gerontology and Geriatrics. 2004; 2004(9):431-436
- 296 Tibaldi V, Isaia G, Scarafiotti C, Gariglio F, Zanocchi M, Bo M et al. Hospital at home for elderly patients with acute decompensation of chronic heart failure: a prospective randomized controlled trial. Archives of Internal Medicine. 2009; 169(17):1569-1575
- 297 Tistad M, von Koch L. Usual clinical practice for early supported discharge after stroke with continued rehabilitation at home: an observational comparative study. PloS One. 2015; 10(7):e0133536
- 298 Trappes-Lomax T, Ellis A, Fox M, Taylor R, Power M, Stead J et al. Buying time I: a prospective, controlled trial of a joint health/social care residential rehabilitation unit for older people on discharge from hospital. Health and Social Care in the Community. 2006; 14(1):49-62
- 299 Upton S, Culshaw M, Stephenson J. An observational study to identify factors associated with hospital readmission and to evaluate the impact of mandating validation of discharge prescriptions on readmission rate. International Journal of Pharmacy Practice. 2014; 22:45-46
- 300 Utens CMA, Goossens LMA, Smeenk FWJM, Rutten-van Molken MPMH, van Vliet M, Braken MW et al. Early assisted discharge with generic community nursing for chronic obstructive pulmonary disease exacerbations: results of a randomised controlled trial. BMJ Open. 2012; 2(5):e001684
- 301 Utens CMA, Goossens LMA, Smeenk FWJM, van Schayck OCP, van Litsenburg W, Janssen A et al. Effectiveness and cost-effectiveness of early assisted discharge for chronic obstructive pulmonary disease exacerbations: the design of a randomised controlled trial. BMC Public Health. 2010; 10:618
- 302 Utens CMA, Goossens LMA, van Schayck OCP, Rutten-van Molken MPMH, van Litsenburg W, Janssen A et al. Patient preference and satisfaction in hospital-at-home and usual hospital care for COPD exacerbations: results of a randomised controlled trial. International Journal of Nursing Studies. 2013; 50(11):1537-1549
- 303 Utens CMA, van Schayck OCP, Goossens LMA, Rutten-van Molken MPHM, DeMunck DRAJ, Seezink W et al. Informal caregiver strain, preference and satisfaction in hospital-at-home and usual hospital care for COPD exacerbations: results of a randomised controlled trial. International Journal of Nursing Studies. 2014; 51(8):1093-1102
- 304 Vianello A, Savoia F, Pipitone E, Nordio B, Gallina G, Paladini L et al. "Hospital at home" for neuromuscular disease patients with respiratory tract infection: a pilot study. Respiratory Care. 2013; 58(12):2061-2068
- 305 von Koch L, de Pedro-Cuesta J, Kostulas V, Almazan J, Widen HL. Randomized controlled trial of rehabilitation at home after stroke: one-year follow-up of patient outcome, resource use and cost. Cerebrovascular Diseases. 2001; 12(2):131-138

- 306 von Koch L, Holmqvist LW, Kostulas V, Almazan J, de Pedro-Cuesta J. A randomized controlled trial of rehabilitation at home after stroke in Southwest Stockholm: outcome at six months. Scandinavian Journal of Rehabilitation Medicine. 2000; 32(2):80-86
- 307 Wakefield BJ, Ward MM, Holman JE, Ray A, Scherubel M, Burns TL et al. Evaluation of home telehealth following hospitalization for heart failure: a randomized trial. Telemedicine Journal and E-Health. 2008; 14(8):753-761
- 308 Walshe C, Luker KA. District nurses' role in palliative care provision: a realist review. International Journal of Nursing Studies. 2010; 47(9):1167-1183
- 309 Widen Holmqvist L, de Pedro-Cuesta J, Holm M, Kostulas V. Intervention design for rehabilitation at home after stroke. A pilot feasibility study. Scandinavian Journal of Rehabilitation Medicine. 1995; 27(1):43-50
- 310 Widen HL, de Pedro-Cuesta J, Moller G, Holm M, Siden A. A pilot study of rehabilitation at home after stroke: a health-economic appraisal. Scandinavian Journal of Rehabilitation Medicine. 1996; 28(1):9-18
- 311 Widen HL, von Koch L, Kostulas V, Holm M, Widsell G, Tegler H et al. A randomized controlled trial of rehabilitation at home after stroke in southwest Stockholm. Stroke. 1998; 29(3):591-597
- 312 Wilson A, Parker H, Wynn A, Jagger C, Spiers N, Jones J et al. Randomised controlled trial of effectiveness of Leicester hospital at home scheme compared with hospital care. BMJ. 1999; 319(7224):1542-1546
- 313 Wilson A, Parker H, Wynn A, Spiers N. Performance of hospital-at-home after a randomised controlled trial. Journal of Health Services Research and Policy. 2003; 8(3):160-164
- 314 Wilson A, Wynn A, Parker H. Patient and carer satisfaction with 'hospital at home': quantitative and qualitative results from a randomised controlled trial. British Journal of General Practice. 2002; 52(474):9-13
- 315 Winkel A, Ekdahl C, Gard G. Early discharge to therapy-based rehabilitation at home in patients with stroke: a systematic review. Physical Therapy Reviews. 2008; 13(3):167-187
- 316 Wolfe CD, Tilling K, Rudd AG. The effectiveness of community-based rehabilitation for stroke patients who remain at home: a pilot randomized trial. Clinical Rehabilitation. 2000; 14(6):563-569
- 317 Woodend AK, Sherrard H, Fraser M, Stuewe L, Cheung T, Struthers C. Telehome monitoring in patients with cardiac disease who are at high risk of readmission. Heart and Lung: Journal of Acute and Critical Care. 2008; 37(1):36-45
- 318 Woodhams V, de Lusignan S, Mughal S, Head G, Debar S, Desombre T et al. Triumph of hope over experience: learning from interventions to reduce avoidable hospital admissions identified through an Academic Health and Social Care Network. BMC Health Services Research. 2012; 12:153
- 319 Young J, Green J. Effects of delays in transfer on independence outcomes for older people requiring postacute care in community hospitals in England. Journal of Clinical Gerontology and Geriatrics. 2010; 1(2):48-52

- 320 Young J, Sharan U. Medical assessment and direct admissions to a community hospital. Clinical Governance. 2003; 8(3):213-217
- 321 Young JB, Robinson M, Chell S, Sanderson D, Chaplin S, Burns E et al. A whole system study of intermediate care services for older people. Age and Ageing. 2005; 34(6):577-583
- 322 Young J, Green J, Forster A, Small N, Lowson K, Bogle S et al. Postacute care for older people in community hospitals: a multicenter randomized, controlled trial. Journal of the American Geriatrics Society. 2007; 55(12):1995-2002
- 323 Young T, Busgeeth K. Home-based care for reducing morbidity and mortality in people infected with HIV/AIDS. Cochrane Database of Systematic Reviews. 2010; Issue 1:CD005417. DOI:10.1002/14651858.CD005417.pub2
- 324 Ytterberg C, Thorsen AM, Widen HL, Koch L. Changes in health-related quality of life between 1 and 5 years after stroke: a randomized controlled trial of early supported discharge and continued rehabilitation at home. Cerebrovascular Diseases. 2009; 27(Suppl 6):43
- 325 Zimmer JG, Groth-Juncker A, McCusker J. A randomized controlled study of a home health care team. American Journal of Public Health. 1985; 75(2):134-141

Appendices

Appendix A: Review protocol

Table 11: Review protocol: Alternatives to hospital care

Review question	Alternatives to hospital care
Guideline condition and its definition	Acute Medical Emergencies. Definition: a medical emergency can arise in anyone, for example, in people without a previously diagnosed medical condition, with an acute exacerbation of underlying chronic illness, after surgery or after trauma.
Objectives	To determine if wider provision of community-based intermediate care prevents people from staying in hospitals longer than necessary while not impacting on patient and carer outcomes.
Review population	Adults and young people (16 years and over) with a suspected or confirmed AME or patients at risk of AME.
	Adults (17 years and above). Young people (aged 16-17 years).
	Line of therapy not an inclusion criterion.
Interventions and comparators: generic/class; specific/drug (All interventions will be compared with each other, unless otherwise stated)	Hospital at home; hospital at home led by primary care. Hospital at home; hospital at home led by secondary care. Step up/down care; step up/down care. Rapid response schemes. Virtual wards. Hospital-based care/services. Usual Care.
Outcomes	 Quality of life at during study period (Continuous) CRITICAL Length of hospital stay at during study period (Continuous) IMPORTANT Mortality at during study period (Dichotomous) CRITICAL Avoidable adverse events at during study period (Dichotomous) CRITICAL Patient and/or carer satisfaction at during study period (Dichotomous) CRITICAL Number of presentations to Emergency Department at during study period (Dichotomous) IMPORTANT Number of admissions to hospital at after 30 days of first admission (Dichotomous) CRITICAL Number of GP presentations at during study period (Dichotomous) IMPORTANT Readmission up to 30 days (Dichotomous) IMPORTANT
Study design	Systematic reviews (SRs) of RCTs, RCTs, observational studies only to be included if no relevant SRs or RCTs are identified.
Unit of randomization	Patient.
Crossover study	Permitted.
Minimum duration of study	Not defined.
Stratification	Early discharge. Admission avoidance.
Reasons for stratification	Each of them targets a separate outcome: early discharge would be primarily aimed at reducing length of stay, while admission avoidance would be primarily aimed at reducing hospital admission. Also, the population would be different as the admission avoidance group could be managed at home for the whole

	episode of care (they could be cared for at home from the start) while the early discharge group needs to be "stabilised" at hospital first then discharged.
Subgroup analyses if there is heterogeneity	- Frail elderly (frail elderly; not frail elderly); different from younger population.
Search criteria	Databases: Medline, Embase, the Cochrane Library. Date limits for search: none. Language: English.

Appendix B: Clinical article selection

Figure 1: Flow chart of clinical article selection for the review of alternatives to hospital care Additional records identified Records identified through database through other sources, searching, Hospital at home, n= 3400 Hospital at home, n= 20 virtual wards, n=1 virtual wards, n=235 Records screened, hospital at home, n= 3420 virtual wards, n=236 Records excluded, Hospital at home, n= 3131 virtual wards. n=213 Full-text articles assessed for eligibility, Hospital at home, n= 289 virtual wards, n=23 Studies included in review, Studies excluded from review, Hospital at home, n= 34 Hospital at home, n=234 virtual wards, n=2 virtual wards, n=21 Reasons for exclusion: see Appendix H

Appendix C: Forest plots

C.1.1 Early discharge

Figure 2: Mortality- Early discharge

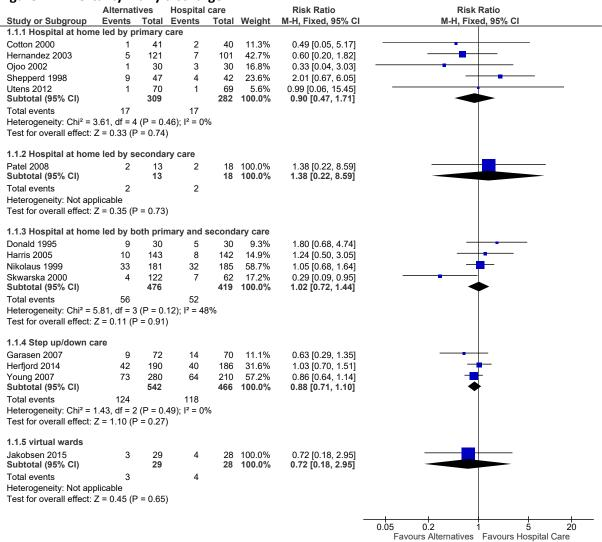


Figure 3: Readmissions (30 days) - Early discharge

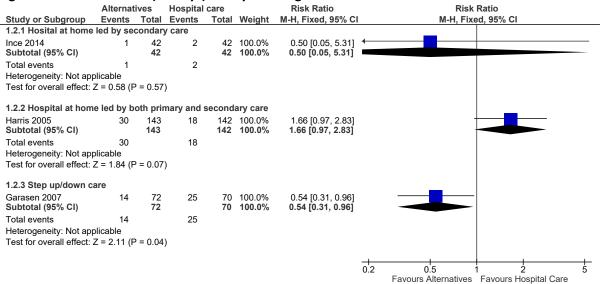


Figure 4: Admissions - Early discharge

	Alternat	ives	Hospital			Risk Ratio		Risk Ratio
Study or Subgroup				Total	Weight	M-H, Fixed, 95% CI		M-H, Fixed, 95% CI
1.3.1 Hospital at hor	ne led by p	rimary	care					
Cotton 2000	12	41	12	40	12.7%	0.98 [0.50, 1.91]		
Hernandez 2003	23	121	26	101	29.6%	0.74 [0.45, 1.21]		
Ojoo 2002	10	30	13	30	13.6%	0.77 [0.40, 1.47]		
Rich 1993	21	63	16	35	21.5%	0.73 [0.44, 1.20]		
Shepperd 1998	13	38	5	37	5.3%	2.53 [1.00, 6.40]		
Utens 2012	17	24	17	25	17.4%	1.04 [0.72, 1.51]		
Subtotal (95% CI)		317		268	100.0%	0.92 [0.73, 1.15]		•
Total events	96		89					
1.3.3 Hospital at hor	-	-	-		-			
Bowler 2001	6	13	2	12	2.2%	2.77 [0.69, 11.17]		- .
Donald 1995	9	30	6	30	6.3%	1.50 [0.61, 3.69]		
Harris 2005	14	143	15	142	15.7%	0.93 [0.46, 1.85]		
Nikolaus 1999	43	140	45	141	46.8%	0.96 [0.68, 1.36]		
Skwarska 2000	27	122	21	62	29.1%	0.65 [0.40, 1.06]		
Subtotal (95% CI)		448		387	100.0%	0.94 [0.74, 1.20]		•
Total events	99		89					
Heterogeneity: Chi2 =	5.55, df = 4	P = 0	$(24); I^2 = 2$	8%				
Test for overall effect	: Z = 0.50 (F	P = 0.62)					
							0.1	0.2 0.5 1 2 5 1
								Favours Alternatives Favours Hospital Care

Figure 5: Presentations to ED - Early discharge

	Alternat	ives	Hospital	care		Risk Ratio		Risk Ratio	
Study or Subgroup	Events	Total	Events	Total	Weight	M-H, Fixed, 95% CI		M-H, Fixed, 95% CI	
1.4.1 Hospital at hom	e led by p	rimary	care						
Hernandez 2003 Subtotal (95% CI)	11	121 121	21	101 101	100.0% 100.0 %	0.44 [0.22, 0.86] 0.44 [0.22, 0.86]			
Total events Heterogeneity: Not ap Test for overall effect:		P = 0.02	21						
							0.1	0.2 0.5 1 2 5 Favours Alternatives Favours Hospital Care	10

Figure 6: Length of stay (initial inpatient days) - Early discharge

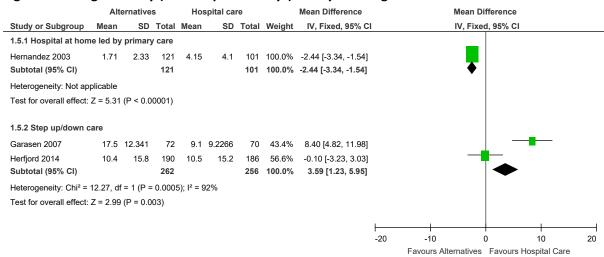


Figure 7: Length of stay (days in treatment) - Early discharge

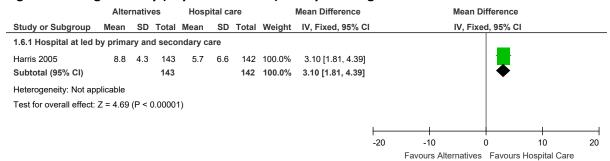


Figure 8: Quality of life(high score is good) - Early discharge

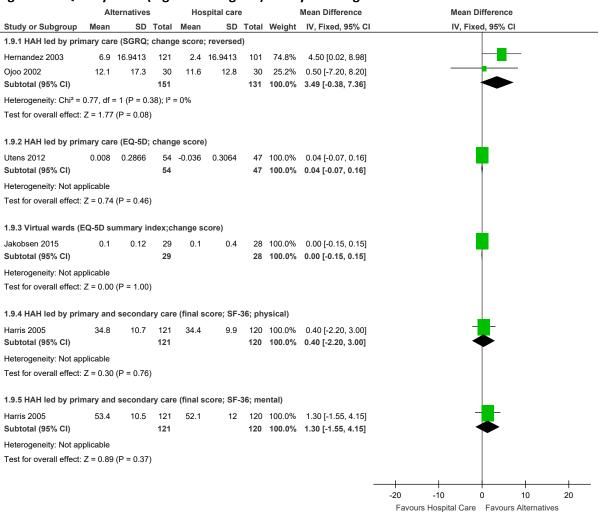
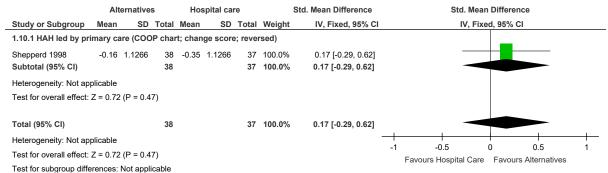
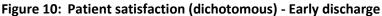


Figure 9: Quality of life (higher values better QoL) - Early discharge





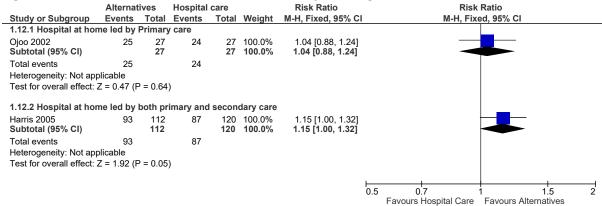
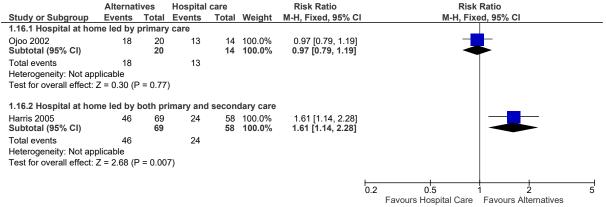


Figure 11: Patient Satisfaction (continuous-higher values more satisfied) - Early discharge

		Iternatives			ospital care			d. Mean Difference		Std. Mean Difference	
Study or Subgroup	Mean	SD	Total	Mean	SD	Total	Weight	IV, Fixed, 95% CI		IV, Fixed, 95% CI	
1.15.1 Hospital at hor	me led b	y primary	care							_	
Hernandez 2003	8	1.698411	121	7.5	1.698411	101	77.7%	0.29 [0.03, 0.56]			
Utens 2012	71	12.5	29	70	12.7	34	22.3%	0.08 [-0.42, 0.57]		-	
Subtotal (95% CI)			150			135	100.0%	0.25 [0.01, 0.48]		•	
Heterogeneity: Chi² =	0.56, df =	= 1 (P = 0.4	5); I² =	0%							
Test for overall effect:	Z = 2.05	(P = 0.04)									
		,	and se	condar	y care					L	
Test for overall effect: 1.15.2 Hospital at hor Nikolaus 1999	me led b	,	and se		y care 2.843387	141	100.0%	0.25 [0.01, 0.48]			
1.15.2 Hospital at hor	me led b	y primary			-	141 141	100.0% 100.0 %	0.25 [0.01, 0.48] 0.25 [0.01, 0.48]		•	
1.15.2 Hospital at hor Nikolaus 1999	me led b	y primary	140		-					•	
1.15.2 Hospital at hor Nikolaus 1999 Subtotal (95% CI)	me led b 3.9 plicable	y primary : 2.843387	140		-					•	
1.15.2 Hospital at hor Nikolaus 1999 Subtotal (95% CI) Heterogeneity: Not ap	me led b 3.9 plicable	y primary : 2.843387	140		-					•	
1.15.2 Hospital at hor Nikolaus 1999 Subtotal (95% CI) Heterogeneity: Not ap	me led b 3.9 plicable	y primary : 2.843387	140		-				4 2	0 2	+

Figure 12: Carer satisfaction (dichotomous) - Early discharge



C.1.2 Admission avoidance

Figure 13: Mortality - Admission avoidance

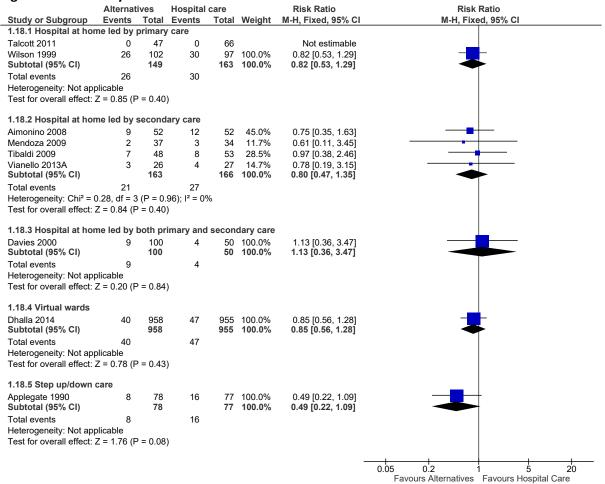


Figure 14: Readmissions (< 30 days) - Admission avoidance

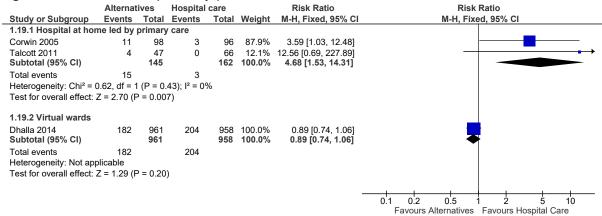


Figure 15: Admissions(>30 days) - Admission avoidance

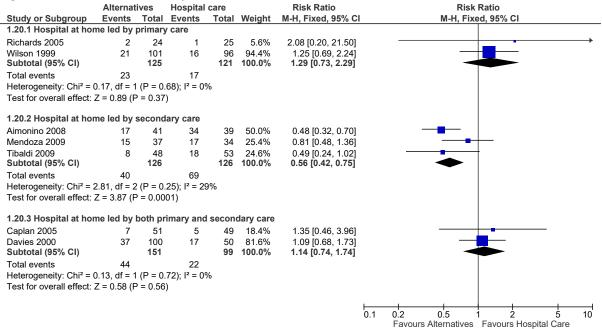
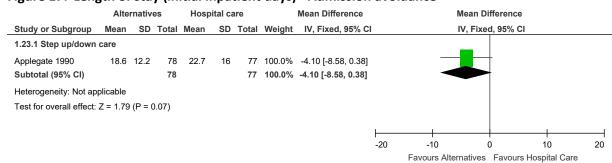
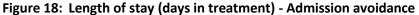


Figure 16: Presentations to ED - Admission avoidance

	Alternat	ives	Hospital	care		Risk Ratio	Risk Ratio
Study or Subgroup	Events	Total	Events	Total	Weight	M-H, Fixed, 95% CI	M-H, Fixed, 95% CI
1.21.1 Virtual wards							
Dhalla 2014	270	961	284	959	100.0%	0.95 [0.82, 1.09]	_ _
Subtotal (95% CI)		961		959	100.0%	0.95 [0.82, 1.09]	◆
Total events	270		284				
Heterogeneity: Not ap	plicable						
Test for overall effect:	Z = 0.73 (F	P = 0.46)				
						_	0.5 0.7 1 1.5 2
							Favours Alternatives Favours Hospital Care

Figure 17: Length of stay (initial inpatient days) - Admission avoidance





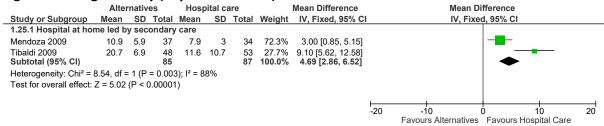


Figure 19: Quality of life (high score is good) - Admission avoidance

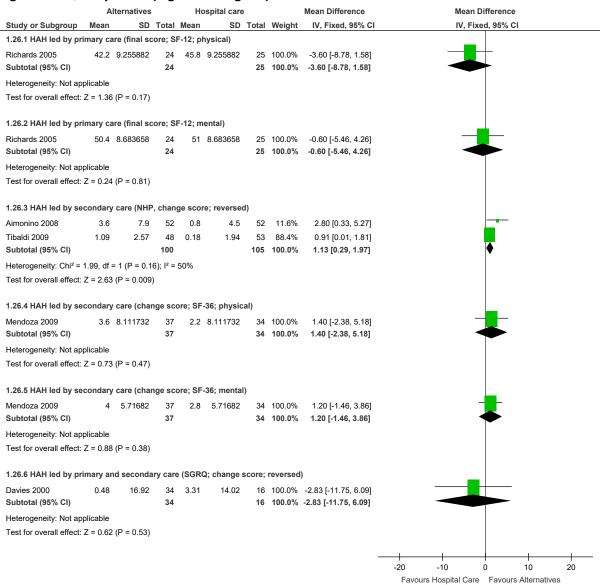


Figure 20: Patient satisfaction (dichotomous) - Admission avoidance

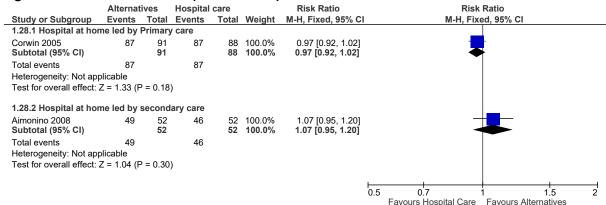


Figure 21: Patient Satisfaction (continuous-higher score is good) - Admission avoidance

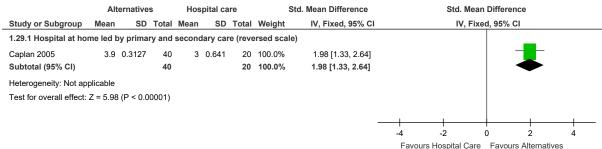


Figure 22: Days to discharge (hazard ratio) - Admission avoidance

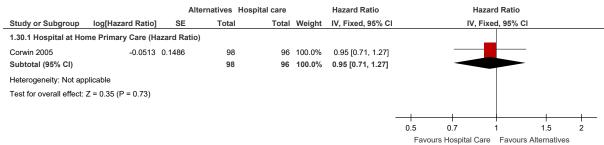


Figure 23: Carer satisfaction (continuous) - Admission avoidance

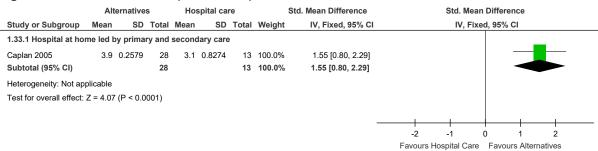
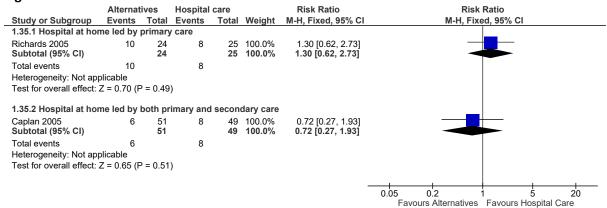


Figure 24: Adverse events - Admission avoidance



C.1.3 Individual patient data analyses

Figure 25: IPD generic inverse variance early discharge elderly medical mortality at 3 months

		Hospital at home In	patient care		Mortality	Mo	rtality	
log[Mortality]	SE	Total	Total	Weight	IV, Fixed, 95% CI	IV, Fixe	ed, 95% CI	
onths in older p	atients	with a mix of conditi	ons (Martin at	6 months	5)			
-0.13	0.344	185	185	38.7%	0.88 [0.45, 1.72]	_	•	
0.229	0.475	104	105	20.3%	1.26 [0.50, 3.19]	-	 -	
-0.21	0.817	29	25	6.9%	0.81 [0.16, 4.02]			
-0.318	0.527	143	76	16.5%	0.73 [0.26, 2.04]	-	 	
0.617	0.508	63 524	63 454	17.7% 100.0%	1.85 [0.68, 5.02] 1.04 [0.68, 1.58]		◆	
2.25, df = 4 (P =	0.69); l ²	2 = 0%						
Z = 0.18 (P = 0.8	6)							
		524	454	100.0%	1.04 [0.68, 1.58]		♦	
2.25, df = 4 (P =	0.69); l ²	2 = 0%				0.001	1 10	1000
Z = 0.18 (P = 0.8)	6)							
rences: Not appl	icable					i avouis treatment	i avouis contic	"
	onths in older p -0.13 0.229 -0.21 -0.318 0.617 2.25, df = 4 (P = Z = 0.18 (P = 0.8	onths in older patients -0.13	$\begin{array}{c c c c c c c c c c c c c c c c c c c $	onths in older patients with a mix of conditions (Martin at -0.13 0.344 185 185 0.229 0.475 104 105 -0.21 0.817 29 25 -0.318 0.527 143 76 0.617 0.508 63 63 524 454 2.25, df = 4 (P = 0.69); I² = 0% Z = 0.18 (P = 0.86) 524 454 Z = 0.18 (P = 0.69); I² = 0% Z = 0.18 (P = 0.69); I² = 0% Z = 0.18 (P = 0.69); I² = 0% Z = 0.18 (P = 0.69); I² = 0% Z = 0.18 (P = 0.86)	log[Mortality] SE Total Total Weight	log[Mortality] SE Total Total Weight IV, Fixed, 95% Cl	Iog[Mortality] SE	Iog[Mortality] SE

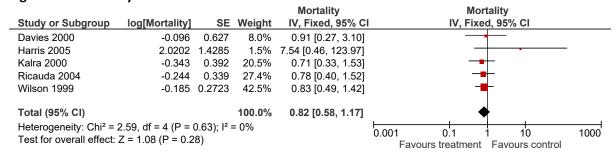
Figure 26: IPD generic inverse variance early discharge readmission at 3 months

Study or Subgroup	log[Readmission]		Hospital at home Total		Weight	Readmission IV, Fixed, 95% C	Readmission IV, Fixed, 95% C	i e
Cunliffe 2004	0.226	0.213	185	185	71.1%	1.25 [0.83, 1.90]	-	
Harris 2005	0.996	0.677	104	105	7.0%	2.71 [0.72, 10.21]	+-	
Shepperd 1998	0.867	0.384	63	63	21.9%	2.38 [1.12, 5.05]		
Total (95% CI)			352	353	100.0%	1.52 [1.07, 2.16]	•	
Heterogeneity: Chi ² = : Test for overall effect:); I ² = 31	1%					0 1000 s control

Figure 27: Readmission 3 months (excluding readmissions in the first 14 days)

				Readmission	R	Readmission	
Study or Subgroup	log[Readmission]	SE	Weight	IV, Fixed, 95% C	I IV,	Fixed, 95% CI	
Davies 2000	0.241	0.336	54.2%	1.27 [0.66, 2.46]		-	
Harris 2005	0.6729	1.225	4.1%	1.96 [0.18, 21.63]	-	-	
Wilson 1999	0.452	0.383	41.7%	1.57 [0.74, 3.33]		+	
Total (95% CI)			100.0%	1.41 [0.87, 2.30]		•	
• ,	= 0.25, df = 2 (P = 0.88) t: Z = 1.40 (P = 0.16)	; I ² = 0%	6		0.001 0.1 Favours treatr	1 10 ment Favours contro	1000

Figure 28: Mortality 3 months



Appendix D: Clinical evidence tables

D.1.1 Cochrane Review

Cochrane Review	
Study	Herfjord 2014 ¹⁴⁰
Study type	RCT (Patient randomised; Parallel).
Number of studies (number of participants)	1 (n=400).
Countries and setting	Conducted in Norway.
Line of therapy	Not applicable.
Duration of study	Intervention + follow up: intervention 3 weeks +1 year follow-up.
Method of assessment of guideline condition	Adequate method of assessment/diagnosis.
Stratum	Early discharge.
Subgroup analysis within study	Not applicable.
Inclusion criteria	Patients admitted acutely from home to medical or orthopaedic departments if they were a resident of the municipality, aged 70 years or older; respiratory and circulatory stable and deemed able to return home within three weeks.
Exclusion criteria	Severe dementia, delirium, any need for surgery or intensive care treatment.
Recruitment/selection of patients	Suitable patients were invited to participate in the trial if attending physician considered intermediate care an appropriate treatment option, and if randomisation could take place within the first 72 hours after admission.
Age, gender and ethnicity	Age - Mean (range): Intervention group- 83.6 (70-96); 84.6 (71-98). Gender (M:F): Females %: intervention group- 73.2%; control group-73.7%. Ethnicity: not stated
Further population details	Not stated.
Indirectness of population	No indirectness.
Interventions	(n=200) Intervention 1: Hospital at home - Hospital at home led by primary care. The intervention included rapid transfer to intermediate care unit in a nursing home. The unit consisted of a single ward with 15 beds. The services were provided by a multi-disciplinary team of physician, nurse, physiotherapist and health care worker. The residing physician would either be a specialist in geriatric medicine and internal medicine or a junior doctor supervised by the geriatrician. Patients were mobilised out of bed and out of the room as soon as possible, and were encouraged to practice and maintain daily self-care activities and to exercise individually indoors and outdoors when possible. They

Study	Herfjord 2014 ¹⁴⁰
	were offered individual physiotherapy and group-based exercise. The doctor made a ward round at least twice a week for each patient and other team members participated in the pre-ward round briefing. The multi-disciplinary team met twice weekly, discussed patients systematically and decided further plans for treatment. This included decisions regarding time of discharge within the 3 week maximum and making arrangements for further treatment and care after discharge. Duration: 3 weeks. Concurrent medication/care: not stated. Comments: Hospital at nursing home led by secondary care. (n=200) Intervention 2: Hospital-based care/services. Patients in the control group stayed in hospital and received usual care according to their condition. Some major differences between the intermediate care unit and the hospitals would be presence of physicians at weekends, availability of diagnostic tests, especially radiologic examinations and monitoring equipment like telemetry. In hospitals multi-disciplinary assessment was not applied systematically and patients were not likely to meet a geriatrician. Duration: 3 weeks. Concurrent medication/care: not stated.
Funding	Academic or government funding.

RESULTS (NUMBERS ANALYSED) AND RISK OF BIAS FOR COMPARISON: HOSPITAL AT HOME LED BY PRIMARY CARE versus HOSPITAL-BASED CARE/SERVICES

Protocol outcome 1: Length of hospital stay at during study period

- Actual outcome: Length of hospital stay at 1 year; Group 1: mean 10.4 (SD 15.8); n=190, Group 2: mean 10.5 (SD 15.2); n=186; Risk of bias: All domain High, Selection
- Low, Blinding High, Incomplete outcome data Low, Outcome reporting Low, Measurement Low, Crossover Low, Subgroups Low; Indirectness of outcome: No indirectness

Protocol outcome 2: Mortality at during study period

- Actual outcome: Mortality at 1 year; Group 1: 42/190, Group 2: 40/186; Risk of bias: All domain - High, Selection - Low, Blinding - High, Incomplete outcome data - Low, Outcome reporting - Low, Measurement - Low, Crossover - Low, Subgroups - Low; Indirectness of outcome: No indirectness

Protocol outcomes not reported by the study

Quality of life at during study period; Patient and/or carer satisfaction at during study period; Number of presentations to Emergency Department at during study period; Number of admissions to hospital at After 28 days of first admission; Number of GP presentations at during study period; Readmission up to 30 days; Avoidable adverse events at during study period.

Study	Ince 2014 ¹⁵⁴
Study type	RCT (Patient randomised; Parallel).
Number of studies (number of participants)	1 (n=84).

Study	Ince 2014 ¹⁵⁴
Countries and setting	Conducted in Turkey; setting: University School of Medicine and home.
Line of therapy	Not applicable.
Duration of study	Intervention + follow up: follow-up 30 days.
Method of assessment of guideline condition	Adequate method of assessment/diagnosis.
Stratum	Early discharge.
Subgroup analysis within study	Not applicable.
Inclusion criteria	Patients with mild non-alcoholic acute pancreatitis (NAAP).
Exclusion criteria	Not stated.
Recruitment/selection of patients	Not stated.
Age, gender and ethnicity	Age - Mean (SD): Home group-54.9 (16.4); hospital group- 54.2 (19.6). Gender (M:F): Define. Ethnicity: not stated.
Further population details	Not stated.
Indirectness of population	No indirectness.
Interventions	(n=42) Intervention 1: Hospital at home - Hospital at home led by primary care. Home monitoring group. After a median of 12 hours patients discharged from hospital and visited on 2nd, 3rd and 5th days by staff nurse. Patients discharged with an IV port and basic instructions for the maintenance of the port. All patients were visited in their homes twice a day by an experienced nurse and all information transferred back to the attending physician. During the home visit, the vital signs, symptoms, and general condition of each patient were recorded and transmitted by the nurse back to the attending physician. Patients given phone numbers of two physicians as emergency contacts. On the 7th, 14th and 30th days, the patients were requested to return for a follow-up visit at which time an assessment of their symptoms, physical examination and lab evaluation was conducted. Duration: 30 days. Concurrent medication/care: not stated (n=42) Intervention 2: Hospital-based care/services. Hospital group – treatment in hospital. Duration: 30 days.
	Concurrent medication/care: not stated.
Funding	No funding.

RESULTS (NUMBERS ANALYSED) AND RISK OF BIAS FOR COMPARISON: HOSPITAL AT HOME LED BY PRIMARY CARE versus HOSPITAL-BASED CARE/SERVICES.

Protocol outcome 1: Readmission up to 30 days.

- Actual outcome: Hospital re-admission at 30 days; Group 1: 1/42, Group 2: 2/42; Risk of bias: All domain - High, Selection - High, Blinding - High, Incomplete outcome

Study	Ince 2014 ¹⁵⁴
data - Low, Outcome reporting - Low, Measurer	nent - Low, Crossover - Low, Subgroups - Low; Indirectness of outcome: No indirectness
Protocol outcomes not reported by the study	Quality of life at during study period; Mortality at during study period; Avoidable adverse events at during study period; Patient and/or carer satisfaction at during study period; Number of presentations to Emergency Department at during study period; Number of admissions to hospital at after 28 days of first admission; Number of GP presentations at during study period; Length of hospital stay at during study period.

Study	Jakobsen 2015 ¹⁵⁹
Study type	RCT (Patient randomised; Parallel).
Number of studies (number of participants)	(n=57).
Countries and setting	Conducted in Denmark; Setting: 2 University hospitals and home.
Line of therapy	Not applicable.
Duration of study	Intervention + follow up: follow-up-180 days after discharge.
Method of assessment of guideline condition	Adequate method of assessment/diagnosis.
Stratum	Early discharge.
Subgroup analysis within study	Not applicable
Inclusion criteria	Patients >45 years of age, with severe or very severe COPD, who had an acute exacerbation of COPD, who were compliant, and who had an expected hospitalisation of more than 2 days.
Exclusion criteria	People with need of non-invasive ventilation (NIV) or manual or mechanical ventilation or of intravenous antibiotics, who had a Ph value of <7.35, who had unstable heart disease, malignancy, or poorly regulated diabetes, who were unable to give informed consent, or who had participated in another trial.
Age, gender and ethnicity	Age - Mean (SD): <60 years: control- 5 (17.9%); intervention- 5 (17.2) >80 years: control-6 (21.4); intervention-6 (20.7). Gender (M:F): female, n(%): control- 17 (60.7); intervention-18 (62.1). Ethnicity: not stated.
Further population details	1. Frail elderly.
Extra comments	Patients admitted with acute exacerbations were treated according to a strict hospital protocol for exacerbations in COPD.
Indirectness of population	No indirectness.
Interventions	(n=29) Intervention 1: Hospital at home - Hospital at home led by primary care. Virtual hospital- home based telehealth hospitalisation Participants were transported home within the first 24 hours of hospital admission. Patients were given the following equipment's – touch screen with webcam, spirometer, thermometer, nebuliser, medicine

Study	Jakobsen 2015 ¹⁵⁹
	box containing antibiotics, prednisone, sedative, beta 2 agonists and anticholinergics, and oxygen compressor. Patients were ready for daily ward rounds using the touch screen at appointed hours. Unscheduled and acute contacts could always be effectuated 24/7 by the patient pressing the 'call hospital' button on the touch screen. Hospital personnel were instructed to treat the telehealth participants exactly the same way as they would treat them had they been present at the hospital except from physical contact which was not possible. Duration: 6 months. Concurrent medication/care: not stated. Comments: Patients in both groups were discharged by the attending doctor if they fulfilled the following five criteria: 1) slept >4 hours without awakening from respiratory symptoms, 2) forced expiratory volume in 1s not decreasing, 3) clinically stable, 4) condition improved during admission, 5) oxygen saturation >90% without supplemental oxygen or with regular oxygen supply if they were long term oxygen users. (n=28) Intervention 2: Hospital-based care/services. The patients allocated to the control group were hospitalised as usual, receiving standard hospital treatment for an exacerbation. Duration: 6 months. Concurrent medication/care: not stated.
Funding	No funding.

RESULTS (NUMBERS ANALYSED) AND RISK OF BIAS FOR COMPARISON: HOSPITAL AT HOME LED BY PRIMARY CARE versus HOSPITAL-BASED CARE/SERVICES.

Protocol outcome 1: Quality of life at during study period.

- Actual outcome: Quality of life (EQ-5D summary index) at 30 days after discharge; Risk of bias: All domain - High, Selection - Low, Blinding - High, Incomplete outcome data - Low, Outcome reporting - Low, Measurement - Low, Crossover - Low, Subgroups - Low; Indirectness of outcome: No indirectness

Protocol outcome 2: Mortality at during study period.

- Actual outcome: Mortality at 30 days after discharge; Group 1: 0/29, Group 2: 0/28; Risk of bias: All domain - Low, Selection - Low, Blinding - Low, Incomplete outcome data - Low, Outcome reporting - Low, Measurement - Low, Crossover - Low, Subgroups - Low; Indirectness of outcome: No indirectness - Actual outcome: Mortality at 6 months; Group 1: 3/29, Group 2: 4/28; Risk of bias: All domain - Low, Selection - Low, Blinding - Low, Incomplete outcome data - Low, Outcome reporting - Low, Measurement - Low, Crossover - Low, Subgroups - Low; Indirectness of outcome: No indirectness

Protocol outcomes not reported by the study

Avoidable adverse events at during study period; Patient and/or carer satisfaction at during study period; Number of presentations to Emergency Department at during study period; Number of admissions to hospital at After 28 days of first admission; Number of GP presentations at during study period; Readmission up to 30 days; Length of hospital stay at during study period.

Study	Jeppesen 2012 ¹⁶⁰
Study type	Systematic review of RCTs – Hospital at home for acute exacerbations of chronic obstructive pulmonary disease (COPD).
Number of studies (number of participants)	8 RCTs (n=870). (7 RCTs included in our review)
Countries and setting	Conducted in Australia, Denmark, Italy, Spain and the UK (4 trials).
Duration of study	The first search for this review was conducted up to and including August 2003 and the updated search was conducted up to February 2012.
Stratum	Admission avoidance.
Subgroup analysis within study	Sys review – pre-specified in protocol.
Inclusion criteria	The authors considered only randomised trials (RCTs) where patients presented to the emergency department with an exacerbation of their COPD and were randomised to either home support or hospital admission. They included only trials where patients randomised to home support were discharged from hospital within 72 hours of presenting to the emergency department and after an initial assessment by the hospital medical team.
Exclusion criteria	Studies must not have recruited patients for whom treatment at home is not an appropriate option in respiratory guidelines, that is, in the case of patients with an impaired level of consciousness, acute confusion, acute changes on the radiograph or electrocardiogram, arterial pH less than 7.35, concomitant medical conditions or those patients who present at the emergency department for social reasons.
Recruitment/selection of patients	The authors included patients with a diagnosis of COPD with an acute exacerbation presenting to an emergency department for treatment. Studies must not have recruited patients for whom treatment at home is not an appropriate option in respiratory guidelines, that is, in the case of patients with an impaired level of consciousness, acute confusion, acute changes on the radiograph or electrocardiogram, arterial pH less than 7.35, concomitant medical conditions or those patients who present at the emergency department for social reasons.
Age, gender and ethnicity	Overall summary of patient information not provided.
Further population details	Not stated.
Extra comments	-
Indirectness of population	No indirectness.
Interventions	Patients randomised to home support would be under the care of a specialist respiratory nurse (under guidance of the hospital medical team). All patients randomised to home support would be provided with the treatment as deemed appropriate at the time of initial assessment on presentation to the emergency department. All home support patients would have regular scheduled visits by the nurse as well as additional visits as requested by the patient or deemed appropriate by the nurse or the medical team. All home support patients

Study	Jeppesen 2012 ¹⁶⁰			
	should be visited by the respiratory nurse until discharged from care. Patients randomised to in-hospital care would be treated as usual and at the discretion of the hospital medical team.			
Funding	Not stated.			
Summary of included stud	lies			
Study	Intervention and comparison	Population	Outcomes	Comments
Aimonino Ricauda 2008 ⁷ RCT Italy	Hospital at home Team: geriatricians, nurses, physiotherapists, social workers, counsellors Versus Control group: routine hospital care.	Adults (n=104) >75 years of age, presenting with acute exacerbation of COPD.	Hospital readmission, mortality at 6 month, quality of life, caregiver satisfaction Risk of bias (assessed in Cochrane review) For objective outcomes: Risk of bias: Selection - Low, Blinding - Low, Incomplete outcome data - Low, Outcome reporting - Low, other-low For subjective outcomes: Risk of bias: Selection - low, Blinding - high, Incomplete outcome data - Low, Outcome reporting - Low, other-low	Included in Cochrane: Randomised controlled trials comparing home versus hospital care treatment for acute exacerbation of COPD. 6 month follow up.
Bowler 2001 ³⁸ Nicholson 2001 ²¹⁵ RCT Australia	Hospital at Home (in-patient status; home visits by nurses, GP and daily contact between these HP and hospital respiratory team) Versus Control: inpatient hospital care	Patients presenting with exacerbation of chronic obstructive pulmonary disease to emergency departments (or respiratory outpatient clinic) of hospital in Brisbane, Australia	Patient satisfaction, carer strain. Risk of bias (assessed in Cochrane review)For subjective outcomes: Risk of bias: Selection – unclear risk, Blinding - high, Incomplete outcome data - Low, Outcome reporting - high, other-high	In Cochrane Review: Randomised controlled trials comparing home versus hospital care treatment for acute exacerbation of COPD.
Cotton 2000 ⁶⁷ RCT	Hospital at home (early discharge) Team: specialist respiratory	Adults (n=81) exacerbation of COPD	Readmission, length of stay, mortality Risk of bias (assessed in Cochrane	Included in Cochrane: Hospital at home early discharge.

Study	Jeppesen 2012 ¹⁶⁰			
UK (Scotland)	nurses, GP Versus Control: discharged after usual care.		review) For objective outcomes: Risk of bias: Selection - Low, Blinding - Low, Incomplete outcome data - Low, Outcome reporting - Low, other-low For subjective outcomes: Risk of bias: Selection - low, Blinding - high, Incomplete outcome data - Low, Outcome reporting - Low, other-low	Hospital at home for acute exacerbations of chronic obstructive pulmonary disease (COPD).
Davies 2000 ⁷⁹ RCT UK	Hospital at home. Team: nurse-led but 'clinical responsibility for the patients remained with the hospital respiratory physician' Versus Control group: hospital care as an inpatient.	Adults (n=150) with a mean age of 70 years; experiencing an acute exacerbation of COPD.	Admissions, quality of life, mortality. Risk of bias (assessed in Cochrane review) For objective outcomes: Risk of bias: Selection - Low, Blinding - Low, Incomplete outcome data - high, Outcome reporting - Low, other-low For subjective outcomes: Risk of bias: Selection - low, Blinding - high, Incomplete outcome data - high, Outcome reporting - Low, other-low	Included in Cochrane: Hospital at home admission avoidance and Randomised controlled trials comparing home versus hospital care treatment for acute exacerbation of COPD. 3 month follow up
Hernandez 2003 ¹⁴¹ RCT Spain	Hospital at home (early discharge) Team: GP-led, respiratory nurse Versus	Adults (n=222) with exacerbations of chronic COPD	Mortality, ED visits, readmissions, quality of life, satisfaction Risk of bias (assessed in Cochrane review)	Included in Cochrane: Hospital at home for acute exacerbations of chronic obstructive pulmonary disease (COPD).

Study	Jeppesen 2012 ¹⁶⁰			
	Control group: normal discharge after usual hospital care.		For objective outcomes: Risk of bias: Selection - Low, Blinding - Low, Incomplete outcome data - Low, Outcome reporting - Low, other bias-high	
			For subjective outcomes: Risk of bias: Selection - low, Blinding - high, Incomplete outcome data - Low, Outcome reporting - Low, other bias-high	
Ojoo 2002 ²²² RCT UK	Hospital at home Team: outreach nurses Versus Control group: inpatient care.	Adults (n=60) >18 years, with an acute exacerbation of COPD	Satisfaction Risk of bias (assessed in Cochrane review) For subjective outcomes: Risk of bias: Selection – unclear risk, Blinding - high, Incomplete outcome data - Low, Outcome reporting - low, other bias- low	Included in Cochrane: Hospital at home early discharge. Hospital at home for acute exacerbations of chronic obstructive pulmonary disease (COPD).
Skwarska 2000 ²⁷⁷ RCT UK	Hospital at home Team: GP and nurses. Review at weekly meetings with consultant and medical advice from on call registrar or consultant. Versus Control group: treated in the inpatient respiratory unit.	Adults (n=184) with an acute exacerbation of COPD	Quality of life, satisfaction. Risk of bias (assessed in Cochrane review) For subjective outcomes: Risk of bias: Selection - low, Blinding - high, Incomplete outcome data - high, Outcome reporting - Low, other-low	Included in Cochrane: Hospital at home early discharge. Hospital at home for acute exacerbations of chronic obstructive pulmonary disease (COPD). Follow up of 18 months.

Study	Shepperd 2008 ²⁷¹
Study type	Systematic review of RCTs – Hospital at home admission avoidance.
Number of studies (number of participants)	10 (n=1333). (8 RCTs included in our review).
Countries and setting	Conducted in Australia, Italy, New Zealand and the United Kingdom.
Duration of study	Databases were searched through to January 2008.
Stratum	Admission avoidance.
Subgroup analysis within study	Sys review – pre-specified in protocol.
Inclusion criteria	Patients aged 18 years and over that were included in admission avoidance hospital at home schemes.
Exclusion criteria	Patients with long-term care needs were not included unless they required admission to hospital for an acute episode of care. Evaluations of obstetric, paediatric and mental health hospital at home schemes were excluded from the review since the preliminary literature searches by the authors suggested that separate reviews would be justified for each of these groups.
Recruitment/selection of patients	Randomised controlled trials recruiting patients aged 18 years and over. Studies comparing admission avoidance hospital at home with acute hospital inpatient care. The schemes may admit patients directly from the community, so avoiding physical contact with the hospital, or may admit from the emergency room.
Age, gender and ethnicity	Not stated overall.
Further population details	Two trials recruited patients with chronic obstructive pulmonary disease (COPD) (Davies 2000; Nicholson 2001), two trials recruited patients recovering from a moderately severe stroke who were clinically stable (Kalra 2000; Ricauda 2004), and three trials recruited patients with an acute medical condition who were mainly elderly (Caplan 1999; Harris 2005; Wilson 1999). As noted above, there was one trial each for patients with cellulitis (Corwin 2005), patients with community acquired pneumonia (Richards 2005).
Extra comments	-
Indirectness of population	No indirectness
Interventions	Hospital at home - Admission avoidance hospital at home schemes compared to acute hospital inpatient care. The schemes may admit patients directly from the community or from the emergency room. Definition used by the authors: hospital at home is a service that can avoid the need for hospital admission by providing active treatment by health care professionals in the patient's home for a condition that otherwise would require acute hospital in-patient care, and always for a limited time period. In particular, hospital at home has to offer a specific service to patients in their home requiring health care professionals to take an active part in the patients' care. If hospital at home were not available then the patient would be admitted to an acute hospital ward. Therefore, the following services are excluded from this review: • services providing long term care;

Study	Shepperd 2008 ²⁷¹			
J. J	 services provided in outpatient settings or post discharge from hospital; and self-care by the patient in their home such as self-administration of an intra-venous infusion. 			
Funding	Not stated.			
Summary of included studies				
Study	Intervention and comparison	Population	Outcomes	Comments
Caplan 2005 ⁴⁶ Caplan 1999 ⁴⁷ RCT Australia	Hospital outreach team providing antibiotics, medications, blood transfusion. Team: included nurse, GP, hospital physician, physiotherapists and occupational therapist. Versus Control group: treated in accordance with standard regimens.	Adults (n=100) >65 years of age. Range of conditions including pneumonia, urinary tract infections and cellulitis, endocarditis and osteomyelitis.	Quality of life (Barthel), patients and carer satisfaction, adverse events and mortality. Risk of bias (assessed in Cochrane review) Risk of bias: Selection – low (no further details for other domains)	Included in Cochrane: Hospital at home admission avoidance. 3 month follow up.
Corwin 2005 ⁶⁶ RCT New Zealand	Hospital at home Team: GP or community GP and community care nurses Versus Control group: hospital administration of antibiotics.	Adults (n=200) >16 years of age, with clinical signs of cellulitis or failure of oral antibiotics	Adverse events, length of stay, satisfaction Risk of bias (assessed in Cochrane review) Risk of bias: Selection – low (no further details for other domains)	Included in Cochrane: Hospital at home admission avoidance.
Davies 2000 ⁷⁹ RCT UK	Hospital at home. Team: nurse-led but 'clinical responsibility for the patients remained with the hospital respiratory physician' Versus Control group: hospital care as an inpatient.	Adults (n=150) with a mean age of 70 years; experiencing an acute exacerbation of COPD.	Admissions, quality of life, mortality. Risk of bias (assessed in Cochrane review) Risk of bias: Selection – unclear risk (no further details for other domains)	Included in Cochrane: Hospital at home admission avoidance and Randomised controlled trials comparing home versus hospital care treatment for acute exacerbation of COPD.

Study	Shepperd 2008 ²⁷¹			
				3 month follow up
Harris 2005 ¹³⁸ RCT New Zealand	Home from hospital Team: nurse-led but 'clinical responsibility was held by dedicated HAH registrar, consultant geriatrician and in some cases the GP' Versus	Adults (n=285) with a mean age of 81 years presenting at ED or admitted to hospital for a broad range of diagnoses: fractures (28%); miscellaneous medical problems (18%); respiratory problems (16%); stroke and neurological diagnoses (14%); falls and injuries (11%); cardiac diagnoses (8%); and rehabilitation and other problems (5%) Location: New Zealand	Risk of bias (assessed in Cochrane review) Risk of bias: Selection – low (no further details for other domains)	Included in Cochrane: Hospital at home admission avoidance. Hospital at home early discharge.
Kalra 2000 ¹⁶⁴ RCT UK	Hospital outreach admission avoidance MDT with joint care from community services. Three arm trial: Stroke unit care (n=148) Versus Stroke team (n=150) Versus Home care (n=149)	Adults (n=457) recovering from a moderate to severe stroke	Mortality, Readmission, length of stay, Ranking level of independence, Barthel Risk of bias (assessed in Cochrane review) Risk of bias: Selection – low (no further details for other domains)	Included in Cochrane: Hospital at home admission avoidance.
Nicholson 2001 ²¹⁵ RCT Australia	Hospital at home (discharge from Emergency Department) Patients retained in patient status and received clinical supervision from hospital specialist, and hospital had legal and financial responsibility; also	Patients with chronic obstructive pulmonary disease Inclusion criteria: age > 45 years, COPD, current or ex smoker, FEV1 < 60% predicted, admission requested by GP or OPD clinic staff or ED	Cost to the health service Risk of bias (assessed in Cochrane review) Risk of bias: Selection — unclear risk (no further details for other domains)	

Study	Shepperd 2008 ²⁷¹			
	received care from GP, community nursing and domiciliary care. Hospital medical staff provided 24 hour telephone support	staff, telephone at home treatment = 13 control = 12		
Ricauda 2004 ²⁴⁰ RCT Italy	Home treatment (from a geriatric home hospitalisation service) Team: geriatricians, nurses, dieticians, physiotherapists, psychologists and social workers dedicated to the home management of stroke. Versus General medical ward.	Adults (n=120) elderly patients, with a mean age of 82 years; admitted to the emergency department with first acute ischemic stroke.	Quality of life, mortality, avoidable adverse events (respiratory and urinary tract infections) Risk of bias (assessed in Cochrane review) Risk of bias: Selection – unclear risk (no further details for other domains)	Included in Cochrane: Hospital at home admission avoidance.
Richards 2005 ²⁴² RCT New Zealand	Hospital at home Team: GP and primary care nurses Versus Control group: hospital management	Adults (n=55) with mild to moderately severe pneumonia	Length of stay (days to discharge), satisfaction. Risk of bias (assessed in Cochrane review) Risk of bias: Selection – low (no further details for other domains)	Included in Cochrane: Hospital at home admission avoidance.
Wilson 1999 ³¹² Wilson 2002 ³¹⁴ Wilson 2003 ³¹³ RCT UK	Hospital at home Team: nurse-led, physiotherapist, occupational therapists, health workers. GPs retain responsibility. Versus Control group: hospital care.	Adults (n =199) with an acute condition.	Mortality, readmission, length of stay, satisfaction. Risk of bias (assessed in Cochrane review) Risk of bias: Selection – low (no further details for other domains)	Included in Cochrane: Hospital at home admission avoidance.

Study	Shepperd 2009 ²⁷³
Study type	Systematic review of RCTs – Hospital at home early discharge.
Number of studies (number of participants)	26 (n=3967). (6/26 studies included in our review)
Countries and setting	Conducted in Australia, Canada, New Zealand, Norway, Sweden, Thailand, and the UK (the majority of trials).
Duration of study	Databases were searched through to January/February 2008.
Stratum	Early discharge.
Subgroup analysis within study	Sys review – pre-specified in protocol.
Inclusion criteria	The review includes evaluations of early discharge hospital at home schemes that include patients aged 18 years and over. Patients were either recovering from a stroke, following elective surgery, or were older people with a mix of conditions.
Exclusion criteria	Patients with long-term care needs were not included unless they required admission to hospital for an acute episode of care. Evaluations of obstetric, paediatric and mental health hospital at home schemes were excluded from the review since the authors' preliminary literature searches suggested that separate reviews would be justified for each of these groups due to the different types of patient group and volume of literature. The following services were excluded from this review: services providing long term care, services provided in out-patient settings or post discharge from hospital, and self-care by the patient in their home such as self-administration of an intravenous infusion.
Recruitment/selection of patients	The review includes evaluations of early discharge hospital at home schemes that include patients aged 18 years and over. Patients were either recovering from a stroke, following elective surgery, or were older people with a mix of conditions.
Age, gender and ethnicity	Not stated overall.
Further population details	Not stated.
Extra comments	-
Indirectness of population	No indirectness – we excluded the papers with patients recovering from elective surgery for our analysis.
Interventions	Studies comparing early discharge hospital at home with acute hospital in-patient care. The authors used the following definition to determine if studies should be included in the review: hospital at home is a service that provides active treatment by health care professionals in the patient's home for a condition that otherwise would require acute hospital in-patient care, and always for a limited time period. In particular, hospital at home has to offer a specific service to patients in their home requiring health care professionals to take an active part in the patients' care. If hospital at home were not available then the patient would not be discharged early from hospital and would remain on an acute hospital ward. Therefore, the following services were excluded from this review: services providing long term care, services provided in out-patient settings or post discharge from hospital, and self-care by the patient in their home such as self-administration of an intravenous infusion.

Study	Shepperd 2009 ²⁷³				
Funding	Not stated.				
Summary of included studie	Summary of included studies				
Study	Intervention and comparison	Population	Outcomes	Comments	
Cotton 2000 ⁶⁷ RCT UK	Hospital at home (early discharge) Team: specialist respiratory nurses, GP Versus Control: discharged after usual care.	Adults (n=81) exacerbation of COPD	Readmission, length of stay, mortality Risk of bias (assessed in Cochrane review) Risk of bias: Selection – low (no further details for other domains)	Included in Cochrane: Hospital at home early discharge. Hospital at home for acute exacerbations of chronic obstructive pulmonary disease (COPD).	
Donald 1995 ⁸⁹ RCT UK	Hospital at home Team: full-time nurse, manager/coordinator, physiotherapists and occupational therapists. Overall responsibility for the patient while under the care of HAH remained with the consultant, although the GP provided routine and emergency medical care Versus Control group: conventional discharge.	Adults (n=60) with a mean age of 82 years, who had been admitted acutely under the care of the elderly care physicians.	Readmission, mortality, length of hospital stay. Risk of bias (assessed in Cochrane review) Risk of bias: Selection – low (no further details for other domains)	In Cochrane Review: Hospital at home early discharge.	
Harris 2005 ¹³⁸ RCT New Zealand	Home from hospital Team: nurse-led but 'clinical responsibility was held by dedicated HAH registrar, consultant geriatrician and in some cases the GP' Versus	Adults (n=285) with a mean age of 81 years presenting at ED or admitted to hospital for a broad range of diagnoses: fractures (28%); miscellaneous medical problems (18%); respiratory problems (16%); stroke and neurological	Mortality, Readmission, Quality of life, Satisfaction, Length of stay Risk of bias (assessed in Cochrane review) Risk of bias: Selection – low (no further details for other domains)	Included in Cochrane: Hospital at home admission avoidance. Hospital at home early discharge.	

Study	Shepperd 2009 ²⁷³			
		diagnoses (14%); falls and injuries (11%); cardiac diagnoses (8%); and rehabilitation and other problems (5%) Location: New Zealand		
Ojoo 2002 ²²² RCT UK	Hospital at home Team: outreach nurses Versus Control group: inpatient care.	Adults (n= 60) >18 years, with an acute exacerbation of COPD	Satisfaction Risk of bias (assessed in Cochrane review) Risk of bias: Selection – low (no further details for other domains)	Included in Cochrane: Hospital at home early discharge. Hospital at home for acute exacerbations of chronic obstructive pulmonary.
Shepperd 1998 ²⁶⁵ Shepperd 1998 ²⁶⁸ RCT UK	Hospital at home Team: nurse-led, physiotherapist, occupational therapist, pathology, SALT. GPs held responsibility. Versus Control group: inpatient hospital care.	Adults (n=532) recovering from surgery mainly but elderly and COPD patients also (table 6&7); outcomes for medical elderly patients reported only	Quality of life, carer satisfaction, readmission, mortality. Risk of bias (assessed in Cochrane review) Risk of bias: Selection – low (no further details for other domains)	Included in Cochrane: Hospital at home early discharge.
Skwarska 2000 ²⁷⁷ RCT UK	Hospital at home Team: GP and nurses. Review at weekly meetings with consultant and medical advice from on call registrar or consultant. Versus Control group: treated in the inpatient respiratory unit.	Adults (n=184) with an acute exacerbation of COPD	Quality of life, satisfaction. Risk of bias (assessed in Cochrane review) Risk of bias: Selection — unclear risk (no further details for other domains)	Included in Cochrane: Hospital at home early discharge. Hospital at home for acute exacerbations of chronic obstructive pulmonary. Follow up of 18 months.

Hospital at home (Primary Care)

Study	COURTNEY 2009 ⁶⁸
Study type	RCT (Patient randomised; Parallel).
Number of participants	Intervention group=64.
	Control group=64 (n=128).
Countries and setting	Tertiary metropolitan hospital in Australia.
Duration of study	Recruitment August 2004 – December 2006. Follow up for 24 weeks.
Stratum	Overall.
Subgroup analysis within study	Quality of Life measure according to the four major admission diagnoses (cardiac, respiratory, gastrointestinal and falls).
Inclusion criteria	Inclusion criteria were chosen based on previously published research identifying risk factors for readmission.
	65 years or older and admitted with a medical condition.
	At least 1 risk factor for readmission (aged >75, multiple admissions in previous 6 months, multiple comorbidities, lived alone, lacked social support, poor self-rated health, moderate to severe functional impairment and history of depression).
Exclusion criteria	Patients' ability to participate in the planned intervention (for example, patients who were unable to walk independently or suffered a cognitive deficit would not be able to safely manage the intervention exercise programme).
Recruitment/selection of patients	A sample of 128 participants was recruited within 72 hours of admission to medical wards at a tertiary hospital in Brisbane, Australia. An information package on the study was provided and explained to potential participants, and signed consent was obtained from all participants. Baseline data were collected before randomisation and were thus blinded. After collection of baseline data, the research nurse at the clinical site contacted the project coordinator, who was blinded to baseline data and randomly allocated participants using a computerised randomisation program to the control or intervention group.
Age, gender and ethnicity	Age Mean: 78.8 Gender (% of F): 62.3% (76/122) Ethnicity: not stated.
Further population details	Not stated.
Extra comments	-
Indirectness of population	No indirectness.
Interventions	(n=64)Intervention 1: Hospital at home-In addition to usual care, they received an intervention following the 'Older Hospitalised Patients'

Study	COURTNEY 2009 ⁶⁸
	Discharge Planning and In-home Follow-up Protocol (OHP-DP)', developed by the authors. The protocol commenced within 72 hours of admission and continued within 72 hours of admission and continued throughout hospitalisation, after transfer to home and in home for 6 months. The intervention was modified to the population of older patients who are at known risk of readmission yet still relatively healthy and potentially able to live independently, because it was felt that this group would particularly benefits from a relatively low resource intensive preventative intervention.
	Within 72 hours of admission, a registered nurse and physiotherapist undertook a comprehensive patient and developed a goal-directed, individualised care plan in consultation with the patient, health professionals, family and caregivers. The care plan included exercise intervention, nursing intervention while participant in the hospital, intervention after discharge. The latter included a nurse home visit within 48 hours of discharge to assess access availability of support, address transitional concerns, provide advice and support and ensure that the exercise program could be safely undertaken at home. Extra home visits were provided if required. Weekly follow-up telephone calls were provided for 4 weeks, followed by monthly follow up for a further 5 months. The nurse was also available for contact between 9am and 5pm weekdays. (n=64)Intervention 2: Hospital based care/services: Participants in the control received the routine care, discharge planning and
	rehabilitation advice normally provided. If in-home follow-up was necessary, it was organised in the routine manner (for example, referral to community health services).
Funding	Australian Research Council Discovery Project Grant.

RESULTS (NUMBERS ANALYSED) AND RISK OF BIAS FOR COMPARISON: HOSPITAL AT HOME (PRIMARY CARE) versus INPATIENT HOSPITAL CARE.

Protocol outcome 1: Length of stay.

- Actual outcome: Length of stay; Group 1: Mean (SD): 4.6 (+/-2.7); Group 2: Mean (SD): 4.7 (+/-3.3); Risk of bias: All domain low, Selection low, Blinding Low, Incomplete outcome data Low, Outcome reporting Low, Measurement Low, Crossover Low, Subgroups Low; Indirectness of outcome: No indirectness
- Actual outcome: Emergency hospital readmissions; Group 1: 22.0% (21 readmissions); Group 2: 46.7% (49 readmissions); Risk of bias: All domain low, Selection low, Blinding Low, Incomplete outcome data Low, Outcome reporting Low, Measurement Low, Crossover Low, Subgroups Low; Indirectness of outcome: No indirectness

Protocol outcome 3: GP presentations.

- Actual outcome: Emergency GP visits; Group 1: 25.0% (13 emergency GP visits); Group 2: 67.3% (86 emergency GP visits); Risk of bias: All domain - low, Selection - low, Blinding - Low, Incomplete outcome data - Low, Outcome reporting - Low, Measurement - Low, Crossover - Low, Subgroups - Low; Indirectness of outcome: No indirectness

Protocol outcome 4: Quality of Life.

- Actual outcome: Health-related Quality of Life: Physical Component and Mental Component summary score; Group 1: Physical: Mean (SD): 43.8 (+/-9.4), Mental: Mean (SD): 59.4 (+/-5.1); Group 1: Physical: Mean (SD): 26.0 (+/-9.9), Mental: Mean (SD): 48.3 (+/-7.7); Risk of bias: All domain - low, Selection - low, Blinding - Low, Incomplete outcome data - Low, Outcome reporting - Low, Measurement - Low, Crossover - Low, Subgroups - Low; Indirectness of outcome: No indirectness

Protocol outcomes not

Mortality, avoidable adverse events, patient and/or carer satisfaction, length of stay, number of avoidable admissions.

Study	COURTNEY 2009 ⁶⁸
reported by the study	

Study	KWOK 2008 ¹⁷³
Study type	RCT (Patient randomised; Parallel).
Number of participants	Intervention group=49. Control group=56 (n=105).
Countries and setting	Prince of Wales Hospital, a major teaching hospital in Hong Kong.
Duration of study	Recruitment September 1999 – February 2001. Follow up for 6 months.
Stratum	Early discharge.
Subgroup analysis within study	No.
Inclusion criteria	> 60 years of age.Residing within the region.At least one hospital admission for chronic heart failure in the 12 months prior to the index admission.
Exclusion criteria	Communication problems but without caregivers. Residing in a nursing home. Terminal diseases with a life expectancy of less than 6 months.
Recruitment/selection of patients	Eligible subjects were identified and recruited by a research nurse on the day or the day before hospital discharge. After obtaining written consent from the subjects, the research nurse recorded demographic data, functional status, cognitive function, psychological state and a general health questionnaire. The ward nurses then phoned a second research assistant who assigned trial grouping according to a random number table. The group assignment was made known to patients. One intervention and two control group subjects dropped out because of moving out of Hong Kong and the development of symptomatic cancer.
Age, gender and ethnicity	Age. Mean (SD); Intervention: 79.5 years (+/-6.6). Control: 76.8 years (+/-7.0). Gender. (% of M): Intervention: 45.0% (22/49). Control: 45.0% (25/56). Ethnicity: not stated.

Study	KWOK 2008 ¹⁷³
Further population details	The intervention group subjects were more likely to be recipients of 'comprehensive social security allowance' and had greater economical handicap.
Extra comments	
Indirectness of population	No indirectness.
Interventions	(n=49) Intervention 1: Hospital at home- The subjects were visited by a designated community nurse before they were discharged from the hospital. The objectives were to provide health counselling, such as drug compliance, dietary advice and to encourage subjects to contact the community nurse via a telephone hotline during office hours when they developed symptoms. The community nurse carried a pager and a mobile phone. The trained clerk, who answered the hotline, relayed the message from the subjects to the community nurse via the pager. The subjects were then visited by the community nurse at home within seven days of discharge. During the home visits, the community nurse checked vital signs and signs for poor control of CHF —ankle swelling, dyspnoea and basal crepitation on auscultation. Medications were checked and compliance encouraged. Avoidance of salty and high fat foods and regular physical exercise were promoted. Home care and day care services were arranged if social support was found to be insufficient. The community nurse thereafter performed weekly home visits for another month and monthly thereafter. The community nurse liaised closely with either a geriatrician or a cardiologist in their respective hospitals. After liaison, the community nurse could alter medication regime, arrange urgent hospital outpatient appointments and clinical admission. When subjects were readmitted, the community nurse visited the patient in hospital and provided background information to attending doctors. Subjects who refused further home visits were monitored by the community nurse by telephone. n=56) Intervention 2: The control subjects received usual medical and social care, except that they were followed up in the hospital outpatient clinics by the same group of designated geriatricians or cardiologists.
Funding	Health Services Research Committee/Health Care & Promotion Fund of Hong Kong.

RESULTS (NUMBERS ANALYSED) AND RISK OF BIAS FOR COMPARISON: HOSPITAL AT HOME (PRIMARY CARE) versus INPATIENT HOSPITAL CARE.

Protocol outcome 1: Readmission.

- Actual outcome: Readmission rates; Group 1: 46.0% (21 readmissions); Group 2: 57.0% (49 readmissions);

Risk of bias: All domain - High, Selection - High, Blinding - Low, Incomplete outcome data - Low, Outcome reporting - Low, Measurement - Low, Crossover - Low, Subgroups - Low; Indirectness of outcome: No indirectness

Protocol outcome 2: Mortality.

- Actual outcome: Death; Group 1: 4/49; Group 2: 8/56; Risk of bias: All domain - High, Selection - High, Blinding - Low, Incomplete outcome data - Low, Outcome reporting - Low, Measurement - Low, Crossover - Low, Subgroups - Low; Indirectness of outcome: No indirectness

Protocol outcomes not	
reported by the study	

Avoidable adverse events, quality of life, patients and/or carer satisfaction, length of stay, number of presentations to ED, number of avoidable admissions, reduced GP presentations.

Study	RICH 1993 ²⁴¹
Study type	RCT (Patient randomised; Parallel).
Number of participants	Intervention group=63. Control group=35 n=90.
Countries and setting	Jewish Hospital at Washington University; secondary and tertiary care university teaching hospital.
Duration of study	Recruitment April 1988 – March 1989. Follow up for 3 months.
Stratum	Early discharge Readmission risk categories low (0 risk factors n=52), intermediate (1 risk factor, n=123) or high (≥ 2 risk factors, n=65) based on the presence of four independent risk factors for readmission defined in a prior study at the same institution: four or more prior hospitalisations within the preceding five-year interval, previous history of CHF, hypercholesterolemia and right bundle branch block on the admitting ECG.
Subgroup analysis within study	Moderate-risk and high-risk subgroups.
Inclusion criteria	> 70 years of age. Admitted to medical ward between April 1988 and March 1989 Definite diagnosis of CHF (presence of definite radiographic evidence of pulmonary congestion) or by the presence of typical historical and physical findings of the CHF in conjunction with symptomatic improvement following dieresis.
Exclusion criteria	Low risk for readmission, as these patients would be unlikely to benefit significantly from a program designed to reduce readmission frequency. Residence outside the catchment area. Planned discharge to a nursing home or other chronic care facility. Non-cardiac illness likely to result in non-preventable readmission (for example, terminal malignancy). Server mental incapacity or psychiatric disturbance. Patient or physician refusal. Logical and discretionary reasons.
Recruitment/selection of patients	98 patients agreed to participate. After signing appropriate informed consent documents, the subjects were stratified according to risk category and randomly assigned on a 2:1 basis to receive either the study intervention or conventional medical care as determined by the patients' usual physician. 21 patients (8%) died during the initial hospitalisation and were excluded from further analysis.
Age, gender and ethnicity	Age.

Study	RICH 1993 ²⁴¹
	Mean (SD); Intervention: 80 years (+/-6.3). Control: 77.3 years (+/-6.1). Gender (% of M): Intervention: 39.7% (25/63). Control: 42.9% (15/35). Ethnicity (White). Intervention: 46.0% (29/63). Control: 57.1% (20/35).
Further population details	
Extra comments	
Indirectness of population	No indirectness.
Interventions	(n=63) Intervention 1: Hospital at home- Consisted of four components: intensive education about CHF and its treatments, a detailed analysis of medications with specific recommendations designed to improve compliance and reduce adverse effects, early discharge planning and enhanced follow-up through home care and telephone contacts. At the time of discharge, a discharge summary form was completed by the study nurse detailing medications, dietary and activity restrictions and any anticipated problem areas identified by the social worker, hospital home care representative or study personnel. This form was transmitted to a nurse working with the Jewish Hospital Home Care Division, who then visited the patient at home within 48 hours (in most cases within 24 hours) of hospital discharge. In addition to surveying the home environment and identifying any additional problem areas, the home care nurse again reinforced the teaching materials, reviewed medications, diet and activity guidelines, assisted with initiating the daily weight chart and performed a general physical assessment and cardiovascular examination. The patients were seen three times in the first week, during which time the above functions were repeated and they were subsequently seen at regular intervals in accordance with federal home-care guidelines. In addition, the study burse contacted all patients by telephone to assess their progress, answer any questions and keep communication line open. All patients were encouraged to contact study personal or their personal physicians anytime new problems, symptoms or questions occurred. (n=35) Intervention 2: Hospital based care/services-The patients randomised to standard care received all conventional treatments as requested by the patients attending physician. Such measures could include social service evaluation, dietary and medication teaching, home care and all other available hospital services. However, because these patients were not seen regularly by the study nurse and did not receive the study ed
Funding	Community Research Grant-in-Aid from the American Heart Association.

RESULTS (NUMBERS ANALYSED) AND RISK OF BIAS FOR COMPARISON: HOSPITAL AT HOME (PRIMARY CARE) versus INPATIENT HOSPITAL CARE.

Protocol outcome 1: Readmission.

- Actual outcome: Readmission rates; Group 1: 33.3% (21/63 readmissions); Group 2: 45.7% (16/35 readmissions); Risk of bias: All domain - High, Selection - High, Blinding - High, Incomplete outcome data - Low, Outcome reporting - Low, Measurement - Low, Crossover - Low, Subgroups - Low; Indirectness of outcome: No indirectness Protocol outcome 2: Length of stay.

Study	RICH 1993 ²⁴¹
- Actual outcome: Total hospital days; Group 1: Mean (SEM): 4.3 (+/-1.1); Group 2: Mean (SEM): 5.7 (+/-2.0); Risk of bias: All domain - High, Selection - High, Blinding - High, Incomplete outcome data - Low, Outcome reporting - Low, Measurement - Low, Crossover - Low, Subgroups - Low; Indirectness of outcome: No indirectness	
Protocol outcomes not reported by the study	Mortality, avoidable adverse events, quality of life, patient and/or carer satisfaction, number of presentations to ED, number of avoidable admissions, reduced GP presentations.

Study	STEWART 1998 ²⁸¹ STEWART 1999 ²⁸⁰
Study type	RCT (Patient randomised; Parallel).
Number of participants	Home based intervention=49. Usual care=48 (n=97)
Countries and setting	Cardiology Unit of the Queen Elizabeth Hospital/University of Adelaide, Woodville, South Australia.
Duration of study	6 month follow up.
Stratum	Overall.
Subgroup analysis within study	n/a.
Inclusion criteria	Presence of CHF (defined on the basis of a formal demonstration, impaired systolic function and persistent functional impairment indicative of New York Heart Association class 2, 3 or 4 statuses. Acute ischemia or infarction with previously documented CHF were included. Being discharged home and requiring continuous pharmacotherapeutic intervention for a chronic condition. Patients with CHF who were determined to be at high risk for unplanned readmission were identified on the basis of 1 or more unplanned admissions for acute heart failure before study entry.
Exclusion criteria	Acute MI or unstable angina pectoris. Presence of terminal malignancy requiring palliative care. Home address outside catchment area.
Recruitment/selection of patients	Not stated.
Age, gender and ethnicity	Age. Years (SD); Intervention: 76 years (+/-11). Control: 74 years (+/-10). Gender. M:F; Intervention: 22:27. Control: 25:23.

Study	STEWART 1998 ²⁸¹ STEWART 1999 ²⁸⁰
	Ethnicity (Non-English speaking background).
	Intervention: 10/49. Control: 9/48.
Further population details	Not stated.
Extra comments	-
Indirectness of population	No indirectness.
Interventions	(n=49) Intervention 1: Hospital at home- Before discharge, patients assigned to an HBI (n=49) were visited by the study nurse (S.P.) and counselled in relation to complying with the treatment regimen and reporting any sign of clinical deterioration or acute worsening of their heart failure. One week after discharge, these patients were visited at home by the study nurse and pharmacist. On arrival, the study pharmacist performed an assessment of the patient's knowledge of the prescribed medications (via questionnaire) and the extent of compliance (via pill count). Patients who demonstrated poor medication knowledge (<75% composite knowledge score of dosage, intended effect, potential adverse effects, and special instructions) or malcompliance (≥15% deviation from prescribed dosage at discharge) received a combination of the following: (1) remedial counselling, (2) initiation of a daily reminder routine to enhance timely administration of medications, (3) introduction of a weekly medication container enabling pre-distribution of dosages, (4) incremental monitoring by caregivers, (5) provision of a medication information and reminder card, and (6) referral to a community pharmacist for more regular review thereafter. Patients were further evaluated by the study nurse to detect any clinical deterioration or adverse effects of prescribed medication since discharge; those requiring medical review were immediately referred to their primary care physician. After the home visit, all patients' primary care physicians were contacted by the study nurse to inform them of the home visit and to discuss the need (if any) for further remedial action or more intensive follow-up thereafter. (n=48) Intervention 2: Hospital based care/services- Patients assigned to the UC group (n=48) received the pre-existing levels of post discharge care: all patients in the UC group had appointments to be reviewed by their primary care physician or cardiologist (in the hospital's outpatient department) within 2 weeks of discharge. Furthermore,
Funding	Commonwealth Department of Health and Family Services, Canberra, Australia, through the Pharmaceutical Education Program.

RESULTS (NUMBERS ANALYSED) AND RISK OF BIAS FOR COMPARISON: HOSPITAL AT HOME (PRIMARY CARE) versus INPATIENT HOSPITAL CARE.

Protocol outcome 1: Readmission.

- Actual outcome: Unplanned Readmission rates; Group 1: 24/49 readmissions; Group 2: 31/48 readmissions. Risk of bias: Selection - Low, Outcome reporting - high, other-unclear risk

Protocol outcome 2: Mortality.

- Actual outcome: Out of hospital deaths; Group 1: 6/49; Group 2: 12/48. Risk of bias: Selection - Low, Outcome reporting - high, other-unclear risk

Study	STEWART 1998 ²⁸¹ STEWART 1999 ²⁸⁰
Protocol outcomes not	Avoidable adverse events, quality of life, patient and/or carer satisfaction. Length of stay, number of presentations of ED, number of
reported by the study	avoidable admissions, reduced GP presentations.

Hospital at Home (Secondary Care)

Study	MENDOZA 2009 ²⁰²
Study type	RCT; prospective, randomised study
Number of studies (number of participants)	1 (n=80); Randomised into 2 groups (1:1); 9 patients withdrew; analysis done on n=71; Hospital at Home (n=37), Inpatient Hospital Care (n=34)
Countries and setting	Txagorritxu University Hospital, Vitoria-Gasteiz, Spain, with a catchment area of 250'000 people and a HaH unit staffed by 6 physicians and 8 nurses
Duration of study	Between May 2006 and March 2007
Stratum	Admission avoidance
Subgroup analysis within study	n/a
Inclusion criteria	Aged ≥65 years; with diagnosis and prognosis evaluation of heart failure (HF) since at least 12 months prior to the study; New York Heart Association (NYHA) functional class II or III before coming to ED due to exacerbation
Exclusion criteria	Admitted in the preceding 2 months for deterioration of HF or acute coronary syndrome; presence of severe symptoms such as sudden worsening of HF; poor prognosis factors (haemodynamic instability, severe arrhythmia, baseline creatinine above 2.5 mg/dL); no response to treatment in the ED; active cancer, severe dementia, or any other disease at an advanced stage indicating life expectancy of less than 6 months; acute psychiatric diseases, active alcoholism; active pulmonary tuberculosis; those living in a psycho-geriatric institution; no guarantee of all-day supervision; absence of a telephone at home or living more than 10km from the hospital
Recruitment/selection of patients	All patients sought care at the ED on their own initiative or were referred by GP. When ED doctors diagnosed decompensation of CHF and identified patient as potential candidate for the study based on eligibility criteria, the doctor responsible for recruitment to the study was called. Once patient assigned consent form, they were randomly allocated (1:1) to one of the intervention groups.
Age, gender and ethnicity	Hospital at Home (n=37)= Age – Mean (SD): 78.1 years (6.2). Gender (M/F): 1/1. Ethnicity: no information given Inpatient Hospital Care (n=34)= Age – Mean (SD): 79.9 years (6.3). Gender (M/F): 2/1. Ethnicity: no information given
Further population details	There are differences in group characteristics although not statistically significant: For example, patients in Inpatient Hospital Care group slightly older, more males (p=0.06), less admissions in previous year for HF, lower functional status (p=0.06; Barthel index).

MENDOZA 2009 ²⁰²
Although they recorded data at months 1, 3, 6 and 12, the authors only report outcome data at 1 year follow-up.
No indirectness
(n=37) Intervention 1: Hospital at Home- HaH unit staffed by 6 physicians and 8 nurses Patients were explained HaH unit while they were still in ED, given an info sheet and contact numbers. Within 12 – 24 hours of ED visit they received visits to their homes from an internal medicine specialist and a nurse, who were staff members of the HaH unit. In case of deterioration occurring outside working hours (daily 8am to 9pm), patients and family were instructed to call 112, emergency services, explaining that they were patients under the supervision of the HaH unit. Apart from nursing and clinical evaluation, samples were taken for laboratory tests and ECGs performed in patient's home when necessary. X-ray and echocardiography at hospital was equally accessible for HaH patients as for inpatients. Daily visits by specialist nurse. Physician visited daily or every other day depending on their clinical condition. Treatment within HaH finished with referral to primary care after recovery or, in the case of deterioration or no response to treatment, with transfer to the cardiology ward. (n=34) Intervention 2: Inpatient Hospital Care Patients were admitted to the hospital, cardiology ward and were managed by the usual staff of cardiology specialists and nurses, in accordance with guideline recommendations. Concurrent medication/care: both received usual care
Follow-up: After initial admission (intervention), patients were followed up by their primary care physician, who was not aware of the study. A physician or nurse from the study team contacted each patient at months 1, 3, 6 and 12 to record events such as death, new admissions, or visits to ED, the cardiologist, or GP. Blood tests, re-evaluation of functional status and health-related QoL were performed at month 12.
This study was financed with a grant from the Caja Vital Kutxa ('a Spanish Savings Bank, a socially-conscious financial institution that leads the financial sector in its 116 area of influence').

All results at 12 months follow-up as no other data presented

RESULTS (NUMBERS ANALYSED) AND RISK OF BIAS FOR COMPARISON: HOSPITAL AT HOME versus INPATIENT HOSPITAL CARE

Protocol outcome 1: Mortality

- Actual outcome: Death; Group 1: n=2/37; Group 2: n=3/34; p=0.67; Risk of bias: All domain - High, Selection - High, Blinding - Low, Incomplete outcome data - Low, Outcome reporting - Low, Measurement - Low, Crossover - Low, Subgroups - Low; Indirectness of outcome: No indirectness

Protocol outcome 2: Readmission

- Actual outcome: Readmission for heart failure at 1 year; Group 1: n=15/37, Group 2: n=17/34; p=0.42; Risk of bias: All domain - High, Selection - High, Blinding - High, Incomplete outcome data - Low, Outcome reporting - Low, Measurement - Low, Crossover - Low, Subgroups - Low; Indirectness of outcome: No indirectness

Study MENDOZA 2009²⁰²

Protocol outcome 3: length of stay

- Actual outcome: average length of stay: days (SD); Group 1: 10.9 (5.9), Group 2: 7.9 (3.0); p=0.01; Risk of bias: All domain High, Selection High, Blinding Low, Incomplete outcome data Low, Outcome reporting Low, Measurement Low, Crossover Low, Subgroups Low; Indirectness of outcome: No indirectness Protocol outcome 4: Quality of Life (physical)
- Actual outcome: Quality of Life (physical component of SF36); Group 1: 3.6 (-0.5; 7.7); Group 2: 2.2 (-1.9; 6.4); p=0.47; Risk of bias: All domain High, Selection High, Blinding High, Incomplete outcome data Low, Outcome reporting Low, Measurement Low, Crossover Low, Subgroups Low; Indirectness of outcome: No indirectness

Protocol outcome 5: Quality of Life (mental)

- Actual outcome: Quality of Life (mental component of SF36); Group 1: 4.0 (-0.9; 8.9), Group 2: 2.8 (-2.4; 8.0); p=0.38; Risk of bias: All domain High, Selection High, Blinding High, Incomplete outcome data Low, Outcome reporting Low, Measurement Low, Crossover Low, Subgroups Low; Indirectness of outcome: No indirectness Protocol outcome 6: Functional status (difference from baseline)
- Actual outcome: Variation in Barthel Index (higher values=more independent); Group 1: 4.0 (-0.9; 8.9), Group 2: 4.7 (-2.2; 11.5); p=0.21; Risk of bias: All domain High, Selection High, Blinding High, Incomplete outcome data Low, Outcome reporting Low, Measurement Low, Crossover Low, Subgroups Low; Indirectness of outcome: No indirectness

Protocol outcomes not reported by the study

Avoidable adverse events, patient and/or carer satisfaction, number of presentations to ED, number of unnecessary admissions, reduced GP presentations

Study	PATEL 2008 ²²⁹
Study type	RCT; open, randomised, controlled pilot study
Number of studies (number of participants)	1 (n=31); Randomised into 2 groups; Hospital at Home (n=13), Conventional Care (n=18)
Countries and setting	Sahlgrenska University Hospital/Oestra, a hospital serving 250'000 inhabitants in Goeteborg, Sweden
Duration of study	Between April 2004 and May 2006
Stratum	Early discharge
Subgroup analysis within study	n/a
Inclusion criteria	Prior diagnosis of chronic heart failure (CHF) according to the European Society of Cardiology guidelines, assessed as being in need of hospital care by their consulting physician and complying with all of the inclusion criteria:.
	Earlier diagnosed with (CHF) with diastolic or systolic left ventricular dysfunction; deterioration of HF 3 days with symptoms of increasing dyspnoea, orthopnoea, weight gain ≥ 2kg, debuting peripheral oedema or abdominal swelling; clinical signs, for example, extended

Study	PATEL 2008 ²²⁹
	jugular vein, leg oedema, tachypnoea, pulmonary rales, ascites and third heart sound; at least one symptom and one sign should be present; New York Heart Association (NYHA) class II-IV
Exclusion criteria	Unwillingness to participate; worsening of CHF <3 days; newly onset HF; pulmonary or pre-pulmonary oedema; need for monitoring of arrhythmia; other morbidities indicating need for hospitalisation; living at an institution; inability to follow instructions; S-Haemoglobin < 100 g/L or a decrease of S-haemoglobin > 20 g/L ; S-Creatinine > $250 \mu\text{mol/L}$; S-Potassium >5.5 mmol/L or <3.4 mmol/L; S-Troponin T>0.05 $\mu\text{g/L}$; Creatine kinase-MB>5 $\mu\text{g/L}$; ASAT and ALAT >three times above the normal value; Systolic blood pressure <95 mm Hg; heart rate <45 or >110 beats/min
Recruitment/selection of patients	Patients seeking care for deterioration of CHF were identified within 24 hr after admission from 3 medical facilities: an ED, a heart failure (HF) outpatient clinic and a medical ward. After one year the protocol was amended with an extension of time to 48 hr for study inclusion. After consent was obtained routine blood tests were performed, complete history taken and examination done by cardiologist, and then patients were randomised to one of the 2 groups.
Age, gender and ethnicity	Hospital at Home (n=13)= Age – Mean (SD): 77 years (10). Gender (M/F): 1/1. Ethnicity: no information given
	Conventional Care (n=18)= Age – Mean (SD): 78 years (8). Gender (M/F): 4/1. Ethnicity: no information given
Further population details	The conventional care group included a larger number of male, more educated patients as well as a higher prevalence of diabetes (p<0.05).
Extra comments	Three of the 18 patients in the conventional care group withdrew their consent during the study period (2 because of fatigue, 1 did not give a reason). Sample size quite small; considerably smaller than their sample size calculation suggested (77 per group). Paper sets out to measure QoL but then does not report it, just QALY's. Study records follow-ups at 1, 4, 8 and 12 months, but only
	presents data relevant to clinical review at 12 months follow-up. Paper is not clear whether they are Means (SD) or Medians (SE).
Indirectness of population	No indirectness
Interventions	(n=13) Intervention 1: Hospital at home Hospital at Home (paper calls it Home Care group): patients were initially treated in ED or in the ward for up to 48 hrs and subsequently sent home. All patients were followed up the day after returning home by a specialist nurse from the HF clinic. Patients were visited daily or every other day by the specialist nurse for the next 5-7 days as determined by the patients' health status. Home visits were terminated when a patient: was symptomatically stable or improving; had stable or falling weight; had no signs of pulmonary rales and had no oedema above the ankle. Specialist nurse could be phoned during office hours; nurses at intensive cardiac care unit could be phoned after office hours. Cardiologist was always available for telephone consultation. After termination of home visits, patients were referred to the HF clinic for drug up-titration if necessary. After each home visit, the nurse and study physician had a short consultation to discuss the patient's condition. (n=18) Intervention 2: Conventional Care -patients treated in accordance with hospital treatment guidelines. All data were collected in the same way as in the HC group.

Study	PATEL 2008 ²²⁹	
	Concurrent medication/care: both received usual care	
Funding	Support from Swedish Research Council and other academic and government bodies.	
All results at 12 months follow-up as no other data presented		
RESULTS (NUMBERS ANALYSED) AND RISK OF BIAS FOR COMPARISON: HOSPITAL AT HOME versus CONVENTIONAL CARE		

Protocol outcome 1: Mortality

- Actual outcome: Death; Group 1: n=2/13; Group 2: n=2/18;

Risk of bias: All domain - high, Selection - high, Blinding - high, Incomplete outcome data - Low, Outcome reporting - Low, Measurement - Low, Crossover - Low, Subgroups - Low; Indirectness of outcome: No indirectness

Protocol outcome 2: length of stay

- Actual outcome: average length of stay of hospitalisation: mean number of days (SD); Group 1: 5.6 (9.4); Group 2: 4.5 (6.2);

Risk of bias: All domain - high, Selection - high, Blinding - high, Incomplete outcome data - Low, Outcome reporting - Low, Measurement - Low, Crossover - Low, Subgroups - Low; Indirectness of outcome: No indirectness

Study	TIBALDI 2009 ²⁹⁶
Study type	RCT; prospective, single-blind, randomised controlled trial
Number of studies (number of participants)	1 (n=101); Randomised into 2 groups (1:1); Hospital at Home (n=48), General Medical Ward (n=53); followed-up to 6 months: Hospital at Home (n=39), General Medical Ward (n=43)
Countries and setting	San Giovanni Battista Hospital of Torino, Italy (large, urban university teaching and tertiary care hospital)
Duration of study	1st April 2004 to 31st April 2005
Stratum	admission avoidance
Subgroup analysis within study	n/a

Study	TIBALDI 2009 ²⁹⁶
Inclusion criteria	Aged ≥75 years with pre-existing diagnosis of chronic heart failure (CHF- stage C according to the American Heart Association classification) and a persistent functional impairment indicative of New York Heart Association (NYHA) class III or IV status were considered eligible for the study when admitted to the ED of the hospital for acute decompensation of their chronic condition and assessed as being in need of hospital care. Additional inclusion criteria: appropriate care supervision at home, telephone connection, living in the hospital-at-home catchment area, informed consent, at least 1 previous admission for acute CHF, and need for intravenous drug infusion
Exclusion criteria	New-onset heart failure; absence of family and social support; need for mechanical ventilation, haemodialysis, or intensive monitoring; severe dementia (Mini Mental Examination score <14); terminal malignant neoplasm; severe renal impairment (estimated glomerular filtration rate <20 mL/min); hepatic failure (Child-Pugh classes B and C); serum haemoglobin levels less than 9 g/dL (to convert to grams per litre, multiply by 10); and planned cardiac surgery (for example, valve replacement).
Recruitment/selection of patients	In the ED all potentially eligible patients with an acute decompensation of CHF underwent baseline standard clinical evaluation, routine blood tests, chest radiography etc. Study participants were enrolled within 12 to 24 hours of ED admission by research assistants who screened patients for eligibility and obtained informed consent. The project manager then randomly assigned patients to one of the two groups.
Age, gender and ethnicity	Hospital at Home (n=48)= Age – Mean (SD): 82.2 years (5.2). Gender (M/F): 1/1. Ethnicity: no information given General Medical Ward (n=53)= Age – Mean (SD): 80.1 years (4.9). Gender (M/F): 1/1. Ethnicity: no information given
Further population details	At baseline 2 groups were similar in all sociodemographic, health and clinical characteristics apart from age: patients in HaH group slightly older (p=0.04).
Extra comments	Sample analysed on intention-to-treat basis. The population sample was very old, comorbid and acutely ill. The number of deaths (7 in HaH and 8 in hospital group) and patients lost to follow-up (2 in each group) was very similar for both groups.
Indirectness of population	No indirectness
Interventions	(n=48) Intervention 1: Hospital at Home
	Hospital at Home (paper calls it Geriatric Hospital at Home service): provides substitutive HaH care in a clinical unit model and has been in operation for more than 20 years. The MDT is equipped with 7 cars and consists of 4 geriatricians, 13 nurses, 3 physios, 1 social worker, and 1 counsellor. The main feature is that physicians and nurses work together as a team, with daily meetings to discuss the needs of each patient and to organise individualised medical care plans. 7 days a week and on average for 25 patients per day and 450 patients per year. Close collaboration between HaH team and ED department. HaH patients are considered hospital patients, and all services are provided by the hospital, which retains legal and financial responsibility for care. In the ED all necessary diagnostic tests are provided and then the patient moves home by ambulance. In the first days after admission to HaH each patient was visited at home on a daily basis by physicians and nurses. Thereafter at intervals of 2 to 3 days or less, as required by the clinical condition of the patient. (n=53) Intervention 2: General Medical Ward
	Routine hospital care. Protocols for prevention of nosocomial infections, bed sores, and immobilisation are routinely adopted for frail

elderly inpatients. Concurrent medication/care: both received usual care	
Concurrent medication/care; both received usual care	
concurrent medication, care. Som received asaar care	
Study reports follow-up at 6 months.	
Funding Not mentioned. But author affiliations are with the Department of Medicine at t	the University of Torino, Italy

All results at 6 months follow-up as no other data presented

RESULTS (NUMBERS ANALYSED) AND RISK OF BIAS FOR COMPARISON: HOSPITAL AT HOME versus GENERAL MEDICAL WARD

Protocol outcome 1: Mortality

- Actual outcome: Death; Group 1: n=7/48; Group 2: n=8/53; Risk of bias: All domain - low, Selection - low, Blinding - low, Incomplete outcome data - Low, Outcome reporting - Low, Measurement - Low, Crossover - Low, Subgroups - Low; Indirectness of outcome: No indirectness

Protocol outcome 2: Admission

- Actual outcome: Admission to hospital; Group 1: n=8/48, Group 2: n=18/53; Risk of bias: All domain - low, Selection - low, Blinding - low, Incomplete outcome data - Low, Outcome reporting - Low, Measurement - Low, Crossover - Low, Subgroups - Low; Indirectness of outcome: No indirectness

Protocol outcome 3: length of stay

- Actual outcome: average length of stay in ED: mean hours (SD; range); Group 1: 14.6 (3.4; 3-24 hrs), Group 2: 16.3 (3.0; 5-24 hrs); Risk of bias: All domain low, Selection low, Blinding low, Incomplete outcome data Low, Outcome reporting Low, Measurement Low, Crossover Low, Subgroups Low; Indirectness of outcome: No indirectness Protocol outcome 4: length of stay
- Actual outcome: average length of stay of first additional hospital admission: mean (SD); Group 1: 22.1 (9.5); Group 2: 25.3 (12.2); Risk of bias: All domain low, Selection low, Blinding low, Incomplete outcome data Low, Outcome reporting Low, Measurement Low, Crossover Low, Subgroups Low; Indirectness of outcome: No indirectness

Protocol outcome 5: length of stay

- Actual outcome: overall length of treatment: mean days (SD); Group 1: 20.7 (6.9); Group 2:11.6 (10.7); p=0.001; Risk of bias: All domain low, Selection low, Blinding
- low, Incomplete outcome data Low, Outcome reporting Low, Measurement Low, Crossover Low, Subgroups Low; Indirectness of outcome: No indirectnessProtocol outcome 6: Quality of Life
- Actual outcome: Nottingham Health Profile (higher values=better; mean (SD) changes in scores from baseline); Group 1: +1.09 (2.57), Group 2: +0.18 (1.94); Risk of bias: All domain low, Selection low, Blinding low, Incomplete outcome data Low, Outcome reporting Low, Measurement Low, Crossover Low, Subgroups Low; Indirectness of outcome: No indirectness

Protocol outcomes not reported by the study

Avoidable adverse events, patient and/or carer satisfaction, number of presentations to ED, readmission, reduced GP presentations

Study	Talcott 2011 ²⁸⁶
Study type	RCT (Patient randomised; Parallel)
Number of studies (number of participants)	1 (n=117)
Countries and setting	Conducted in USA; Setting: Hospital and home
Line of therapy	1st line
Duration of study	Intervention + follow up:
Method of assessment of guideline condition	Adequate method of assessment/diagnosis
Stratum	Admission avoidance
Subgroup analysis within study	Not applicable
Inclusion criteria	Adult outpatients with post chemotherapy fever and neutropenia (absolute neutrophil count less than 500μ l) that persisted after at least 24 hour.
Exclusion criteria	AIDs associated malignancy, neutropenia arising more than 21days after chemotherapy, and intensive chemotherapy requiring bone marrow or peripheral stem cell support.
Recruitment/selection of patients	Outpatients at presentation, exhibit no indication for hospitalisation other than fever and neutropenia, such as systemic hypotension, altered mental status, respiratory failure, or inadequate oral fluid intake during 24 hour observation, and have adequately controlled cancer.
Age, gender and ethnicity	Age - Median (range): Hospital care: 47 (20-81); early discharge: 47 (25-74). Gender (M:F): Hospital care: 33/33; HAH: 28/19. Ethnicity: not stated
Further population details	1. Frail elderly
Indirectness of population	
Interventions	(n=47) Intervention 1: Hospital at home - Hospital at home led by primary care. Patients were supervised by the treating physician with additional assistance available from the research team. Patients at home were required to measure their temperature and blood pressure at least 4 times daily. They were examined by a home care nurse who used a written protocol and was instructed to contact the primary physician if abnormal findings occurred. In addition, a physician examined each home care patient 2 to 4 days after discharge, at least weekly thereafter. Outpatients were readmitted to the hospital whenever a physician felt the patient's condition warranted it, if the patient requested or it proved infeasible to administer the prescribed antibiotics. Duration: study period. Concurrent medication/care: not feasible
	(n=66) Intervention 2: Hospital-based care/services. Continued inpatient antibiotic therapy. Duration: study period.

Study	Talcott 2011 ²⁸⁶
	Concurrent medication/care: not stated
Funding	Funding not stated
RESULTS (NUMBERS ANALYSED) AND RISK OF BIAS FOR COMPARISON: HOSPITAL AT HOME LED BY PRIMARY CARE versus HOSPITAL-BASED CARE/SERVICES Protocol outcome 1: Mortality at during study period - Actual outcome for Early discharge: Mortality at end of study; Group 1: 0/47, Group 2: 0/66; Risk of bias: All domain - Low, Selection - Low, Blinding - Low, Incomplete outcome data - Low, Outcome reporting - Low, Measurement - Low, Crossover - Low, Subgroups - Low; Indirectness of outcome: No indirectness Protocol outcome 2: Number of admissions to hospital at After 28 days of first admission - Actual outcome for Early discharge: Hospital re-admission at end of study; Group 1: 4/47, Group 2: 0/66; Risk of bias: All domain - Low, Selection - Low, Blinding - Low Incomplete outcome data - Low, Outcome reporting - Low, Measurement - Low, Crossover - Low, Subgroups - Low; Indirectness of outcome: No indirectness	
Protocol outcomes not reported by the study	Quality of life at during study period; Avoidable adverse events at during study period; Patient and/or carer satisfaction at during study period; Number of presentations to Emergency Department at during study period; Number of GP presentations at during study period; Readmission up to 30 days; Length of hospital stay at during study period

Study	Vianello 2013 ³⁰⁴
Study type	RCT (Patient randomised; Parallel).
Number of studies (number of participants)	1 (n=59).
Countries and setting	Conducted in Italy; Setting: Hospital and home.
Line of therapy	1st line.
Duration of study	Intervention + follow up: Follow-up -3 months.
Method of assessment of guideline condition	Adequate method of assessment/diagnosis.
Stratum	Admission avoidance.
Subgroup analysis within study	Not applicable.
Inclusion criteria	Neuromuscular disease patients with respiratory tract infection and with urgent need of hospitalisation
Exclusion criteria	Requirement of critical care with 24 hour surveillance; living outside the geographic area covered by our district nurse service; no non-professional care givers or care giver networks at home; and presence of an advance directive

Study	Vianello 2013 ³⁰⁴	
	declining to undergo intubation and/or CPR.	
Recruitment/selection of patients	All consecutive neuromuscular disease (NMD) patients who were referred to the ED or to the out-patient clinic between Jan 2009 and Dec2011 with respiratory tract infection and urgent hospitalisation were recruited.	
Age, gender and ethnicity	Age - Mean (SD): HAH: 44.6 (20.4); HOSPITAL: 46.7 (20.2). Gender (M:F): HAH: 17/9; Hospital: 24/3. Ethnicity: not stated.	
Further population details	1. Frail elderly.	
Indirectness of population	No indirectness.	
Interventions	(n=26) Intervention 1: Hospital at home - Hospital at home led by primary care. Non-invasive ventilation (NIV) delivered at home by a portable ventilator; manually and/or mechanically assisted cough; continuous SpO2 monitoring; antibiotic therapy; pulmonology visit at home; district nurse visit at home; telephone access to pulmonologists. Duration: end of study. Concurrent medication/care: not stated. (n=27) Intervention 2: Hospital-based care/services. Patients received usual care, consisting of the same drugs and all other supportive measures delivered to the hospital at home group at the discretion of the ward team. Duration: end of study. Concurrent medication/care: not stated.	
Funding	Funding not stated.	
RESULTS (NUMBERS ANALYSED) AND RISK OF BIAS FOR COMPARISON: HOSPITAL AT HOME LED BY PRIMARY CARE versus HOSPITAL-BASED CARE/SERVICES. Protocol outcome 1: Mortality at during study period Actual outcome for Admission avoidance: Mortality at 3 months; Group 1: 3/26, Group 2: 4/27; Risk of bias: All domain - Low, Selection - High, Blinding - Low, Incomplete outcome data - Low, Measurement - Low, Crossover - Low, Subgroups - Low; Indirectness of outcome: No indirectness		
Protocol outcomes not reported by the study	Quality of life at during study period; Avoidable adverse events at during study period; Patient and/or carer satisfaction at during study period; Number of presentations to Emergency Department at during study period; Number of admissions to hospital at After 28 days of first admission; Number of GP presentations at during study period; Readmission up to 30 days; Length of hospital stay at during study period.	

D.2 Hospital at Home (Primary & Secondary Care)

Study **NIKOLAUS 1999²¹⁶**

Study	NIKOLAUS 1999 ²¹⁶
Study type	RCT (Patient randomised; Parallel).
Number of participants	n=545.
Countries and setting	University Hospital of Heidelberg.
Duration of study	Follow up for 12 months.
Stratum	Early discharge.
Subgroup analysis within study	None.
Inclusion criteria	Elderly (>65 years) who lived at home before admission. Had multiple chronic conditions or functional deterioration after convalescence. At risk of nursing home placement.
Exclusion criteria	Terminally ill or severe dementia. Patients who lived too far away (>15km) for the home intervention team to make regular visits.
Recruitment/selection of patients	Patients over 65 years with acute disease are usually referred to the geriatric centre at the University Hospital of Heidelberg. They are either referred directly by their general practitioner or admitted from the emergency wards of the departments of internal medicine, neurology and surgery. Eligible patients gave informed consent and randomly assigned to (i) comprehensive geriatric assessment and additional in-hospital and post-discharge follow up treatment by an interdisciplinary home intervention team, (ii) comprehensive geriatric assessment with recommendations, followed by usual care at home or (iii) assessment of activities of daily living and cognition, followed by usual care in hospital and at home. The randomisation was carried out by means of sealed envelopes containing group assignments using a random number sequence. Baseline characteristics of the subjects were comparable. 30 subjects lost to follow up (and the baseline characteristics of these subjects were comparable to those of the whole study sample.
Age, gender and ethnicity	Age. Mean: 84.1 years. Gender. (% of F): 73.4%. Ethnicity: not stated.
Further population details	Not stated.
Extra comments	-

Study	NIKOLAUS 1999 ²¹⁶
Indirectness of population	No indirectness.
Interventions	Intervention 1: Hospital at home-consisted of 3 nurses, a physiotherapist, an occupational therapist, asocial worker and a secretary. The tea, worked closely with hospital staff and the primary care physician. While the patient was in hospital the team gave them additional treatment (such as additional training in washing, eating, dressing and/or walking). One home visit was carried out during the hospital stay to evaluate the patient's home (for example, for safety hazards) and to prescribe technical aids, when necessary. After discharge, the team provided treatment (such as physiotherapy/occupational therapy).
	The mean treatment period was 7.6 days (range 1 – 41 days). At least 1 home visit was carried out within 3 days of discharge. Three months after discharge, a follow up visit was made to check whether recommendation were being implemented, home care continued and technical aids used, and to identify any new problem.
	Intervention 2: Hospital based care/services-assessment of activities of daily living and cognition, followed by usual care in hospital and at home.
Funding	Sozialministerium Baden Wurttemberg (Government Funding).

RESULTS (NUMBERS ANALYSED) AND RISK OF BIAS FOR COMPARISON: HOSPITAL AT HOME (PRIMARY & SECONDARY) Versus USUAL CARE.

Protocol outcome 1: Length of stay.

- Actual outcome: Length of hospital stay, days; Group 1: Mean (range): 33.5 (30.4-36.5); Group 2: Mean (range): 42.7 (39.8-45.6); Risk of bias: All domain - high, Selection - high, Blinding - low, Incomplete outcome data - Low, Outcome reporting - Low, Measurement - Low, Crossover - Low, Subgroups - Low; Indirectness of outcome: No indirectness

Protocol outcome 2: Quality of Life.

- Actual outcome: Activities of daily living score; Group 1: Mean (range): 81.2 (77.8-84.6); Group 2: Mean (range): 80.9 (78.1-83.8); Risk of bias: All domain - high, Selection - high, Blinding - low, Incomplete outcome data - Low, Outcome reporting - Low, Measurement - Low, Crossover - Low, Subgroups - Low; Indirectness of outcome: No indirectness

Protocol outcome 3: Patient Satisfaction.

- Actual outcome: Self-perceived score/life satisfaction score; Group 1: Self-perceived health score: Mean (range): 3.7 (3.4-4.0), Life satisfaction score: Mean (range): 3.9 (3.6-4.2); Group 2: Self-perceived health score: Mean (range): 3.0 (2.8-3.2), Life satisfaction score: Mean (range): 3.2 (2.9-3.4); Risk of bias: All domain - high, Selection - high, Blinding - high, Incomplete outcome data - Low, Outcome reporting - Low, Measurement - Low, Crossover - Low, Subgroups - Low; Indirectness of outcome: No indirectness

Protocol outcome 4: Readmission.

- Actual outcome: Rehospitalisation; Group 1: 43/140 (30.7%); Group 2: 45/141 (31.9%); Risk of bias: All domain - high, Selection - high, Blinding - low, Incomplete outcome data - Low, Outcome reporting - Low, Measurement - Low, Crossover - Low, Subgroups - Low; Indirectness of outcome: No indirectness

Protocol outcomes not
reported by the study

Mortality, avoidable adverse events, carer satisfaction, number of presentations to ED, number of avoidable admissions, reduced GP presentations.

D.3 Step up – Step down/Community Hospital

Study	APPLEGATE 1990 ¹⁶
Study type	RCT (Patient randomised; Parallel).
Number of participants	Geriatric Assessment Unit (n=78). Control Group (n=77) n=155.
Countries and setting	Geriatric Assessment Unit, Baptist Memorial Hospital, Memphis, USA.
Duration of study	July 1985 – June 1987 was the enrolment period; patients followed up for 1 year thereafter.
Stratum	Admission avoidance.
Subgroup analysis within study	Yes. Stratification performed before randomisation according to whether the patient, the family or the consulting physician thought that the patient had a higher or lower risk of immediately going to a nursing home.
Inclusion criteria	At risk for nursing home placement. To have potentially reversible functional impairment in more than one activity of daily living, or both. Age of 65 or older. Loss of independence in more than one activity of daily living. Willingness to participate in a randomised study and give signed informed consent. Access to a primary physician willing to resume care of the patient at discharge.
Exclusion criteria	Medical problems that were unstable or required continued short term monitoring. If their survival was estimated to be less than six months. If they had serious chronic mental impairment. If a nursing home placement was considered inevitable.
Recruitment/selection of patients	278 referrals received from physicians and social work personnel, to the Hospital. Of which 123 were considered ineligible. The remaining 155 patients were randomly assigned, 77 to the control group and 78 to the geriatric assessment unit. Further details: baseline characteristics of patients well-balanced across both groups; all completed the study (no loss/drop outs recorded).
Age, gender and ethnicity	Age. Mean: 78.8 years (range: 61-100). Gender. (% of F): 77%.

Study	APPLEGATE 1990 ¹⁶
	Nationality.
	White (84.5%), other (15.5%).
Further population details	Most common diagnoses at referral: hip fractures in 28 patients, other fractures in 23, other conditions requiring orthopaedic surgery in 9, conditions requiring non-orthopaedic surgery in 14, circulatory disorders in 21, stoke in 15, musculoskeletal disorders in 9, psychiatric disorders in 7, endocrine disorders in 6 and miscellaneous medical disorders in 17.
Extra comments	-
Indirectness of population	No indirectness.
Interventions	(n=78) Intervention 1: Hospital at home- The Geriatric Assessment Unit: 10-bed unit in rehabilitation hospital (occupies a separate building from main hospital). Primary objective of the unit was to improve health and functional status sufficiently that patients at risk of institutionalisation could avoid placement in a nursing home. Within the unit, an interdisciplinary assessment of medical, social and psychological function was completed within 72 hours of admission by a team of physicians (university faculty and fellows), rehabilitation nurses, physical therapists, occupational therapist, psychologists, social workers, nutritionists and specialists in speech therapy and audiology. After the assessments were completed, the team determined at the first of a series of weekly meetings whether the patient was a candidate for a specific treatment, rehabilitation or both. If medical treatment was required, the patient was either treated in the unit or returned to the acre of the referring physician. Any patient with a defect in vision, hearing, or speech was referred to the appropriate therapist. If the patients needed rehabilitation care, a rehabilitation plan with specific goals was developed, and the patients' progress was revaluated weekly. All patients receiving rehabilitation care were required were required to have a degree of impairment such that physical, occupational or recreational therapy was needed in some combination three times a day in order to meet Medicare requirements. When patients reached their rehabilitation goals or attained a stable level of function, they were discharged without any subsequent services from the geriatric-assessment-unit team. (n=77) Intervention 2- Standard care: Neither the staff members of the geriatric assessment unit nor the investigators in the study were involved in the care of the patients in the control group after randomisation. Instead, the controls received the usual care provided by their physicians. There were no differences between groups in the specialties
	rehabilitation units.
Funding	None stated.

RESULTS (NUMBERS ANALYSED) AND RISK OF BIAS FOR COMPARISON: STEP UP/STEP DOWN versus STANDARD CARE.

Protocol outcome 1: Mortality.

- Actual outcome: Mortality at 6 months; differences between two groups greatest at 6 months (p=0.08) but diminished thereafter.

Study APPLEGATE 1990¹⁶

Group 1: 8/78 patients; Group 2: 1/77 patients; Risk of bias: All domain - low, Selection - low, Blinding - Low, Incomplete outcome data - Low, Outcome reporting - Low, Measurement - Low, Crossover - Low, Subgroups - Low; Indirectness of outcome: No indirectness

Protocol outcome 2: Length of Stay.

- Actual outcome: Length of stay in acute hospitals; Group 1: 69 days (SD not reported); Group 2: 74 days (SD not reported); Risk of bias: All domain - low, Selection - low, Blinding - Low, Incomplete outcome data - Low, Outcome reporting - Low, Measurement - Low, Crossover - Low, Subgroups - Low; Indirectness of outcome: No indirectness

Protocol outcome 3: Quality of Life.

- Actual outcome: Functional Status;

Geriatric assessment unit had significantly more improvement (P<0.05) than the control group in regard to three basic self-care activities (bathing, dressing and the ability to transfer) during the six months after randomisation and tended to have less deterioration in one other activity (the ability to administer medications).

Risk of bias: All domain - high, Selection - low, Blinding - high, Incomplete outcome data - Low, Outcome reporting - Low, Measurement - Low, Crossover - Low, Subgroups - Low; Indirectness of outcome: No indirectness

Protocol outcomes not	Avoidable adverse event
reported by the study	admissions: reduced GP

Avoidable adverse events; patient and/or carer satisfaction; re-admission; number of presentations to ED; Number of unnecessary admissions; reduced GP presentations.

Study	GARASEN 2007 ¹¹⁰ GARASEN 2008 ¹⁰⁹
Study type	RCT (Patient randomised; Parallel).
Number of participants	Community Hospital=72.
	General Hospital=70 n=142.
Countries and setting	Sobstad Nursing Home (reassigned to become a community hospital) and St Olavs University Hospital, Norway.
Duration of study	August 2003 – May 2004. Follow up for 12 months.
Stratum	Early discharge.
Subgroup analysis within study	None reported.
Inclusion criteria	Patients aged 60 years or more admitted to the general hospital due to an acute illness or an acute exacerbation of a known chronic disease.

Study	GARASEN 2007 ¹¹⁰ GARASEN 2008 ¹⁰⁹
	Probably be in need of inward care for more than 3 to 4 days.
	Admitted from their own homes.
	Expected to return home when inward care was finished.
Exclusion criteria	Severe dementia.
	A psychiatric disorder needing specialised care 24 hours a day.
Recruitment/selection of patients	When an eligible patient was identified and accepted for inclusion, a blinded randomisation was performed by the Clinical Research Department at the Faculty of Medicine using random number tables in blocks to ensure balanced groups.
Age, gender and ethnicity	Age.
	Community Hospital (Mean=80.8. Median=81.5).
	Assigned General Hospital (Mean=81.3. Median=81).
	Gender. Community Hospital (Males=34. Females=102).
	Assigned General Hospital (Males=27. Females=43).
	Ethnicity: not stated.
Further population details	Activities of Daily Living.
	Community Hospital (Mean=2.24).
	Assigned General Hospital (Mean=2.05).
	A non-significant difference (p=0.27).
Extra comments	-
Indirectness of population	No indirectness.
Interventions	(n=72) Intervention 1: Hospital at home- Intermediate Care Intervention: The experimental intervention was based on individualised intermediate care including evaluation and treatment ('care' and 'cure') of each patient's diseases. However, the main focus was to improve the patients' ability to manage daily activities when returning home.
	On admission to the community hospital the physicians performed a medical examination of the patients and a careful evaluation of available earlier health records from the admitting general practitioner, the general hospital physicians and the community home care services. The communication with each patient and his family focusing on physical and mental challenges was also essential to understand the needs and level of care.
	Intermediate care at the community hospital was compared to conventional care in general hospital beds at medical, surgical and orthopaedic departments.
	(n=70) Intervention 2: Hospital based care/services-General Hospital: Traditional prolonged care at a hospital.

Study	GARASEN 2007 ¹¹⁰ GARASEN 2008 ¹⁰⁹
Funding	Central Norway Regional Health Authority.

RESULTS (NUMBERS ANALYSED) AND RISK OF BIAS FOR COMPARISON: STEP UP/STEP DOWN (COMMUNITY HOSPITAL) versus STANDARD CARE.

Protocol outcome 1: Readmission.

- Actual outcome: Readmission for the same disease; Group 114/72 (19.4%); Group 2: 25/70 (35.7%); Risk of bias: All domain - low, Selection - low, Blinding - Low, Incomplete outcome data - Low, Outcome reporting - Low, Measurement - Low, Crossover - Low, Subgroups - Low; Indirectness of outcome: No indirectness

Protocol outcome 2: Length of Stay.

- Actual outcome: Number of days of care after randomisation; Group 1:31 days (95% CI 26.1-34.7); Group 2: 29.8days (95% CI 23.2-36.4); Risk of bias: All domain - low, Selection - low, Blinding - Low, Incomplete outcome data - Low, Outcome reporting - Low, Measurement - Low, Crossover - Low, Subgroups - Low; Indirectness of outcome: No indirectness

Protocol outcome 3: Mortality.

- Actual outcome: Mortality within 6 months; Group 1:9/72 (12.5%); Group 2: 14/70 (20%). Risk of bias: All domain low, Selection low, Blinding Low, Incomplete outcome data Low, Outcome reporting Low, Measurement Low, Crossover Low, Subgroups Low; Indirectness of outcome: No indirectness
- Actual outcome: Mortality within 12 months; Group 1: 13/72 (18.1%); Group 2: 22/70 (31.4%); Risk of bias: All domain low, Selection low, Blinding Low, Incomplete outcome data Low, Outcome reporting Low, Measurement Low, Crossover Low, Subgroups Low; Indirectness of outcome: No indirectness

Protocol outcomes not	Avoidable adverse events; quality of life; patient and/or carer satisfaction; number of presentations to ED; number of unnecessary
reported by the study	admissions; reduced GP presentations.

Study	THOMAS 1993 ²⁸⁹
Study type	RCT (Patient randomised; Parallel).
Number of participants	Experimental group (Community Hospital) = 68. Control group (no intervention) = 64 n=132. Five patients refused assessment (control group=2, experimental group=3) and seven patients were lost to follow up (control=4, experimental=3).
Countries and setting	A non-academic affiliated 503-bed community hospital.
Duration of study	Follow up for 6 months.
Stratum	Overall.

Study	THOMAS 1993 ²⁸⁹
Subgroup analysis within study	None reported.
Inclusion criteria	All patients over the age of 70 years admitted to a 503-bed community hospital were eligible.
Exclusion criteria	Refusal of consent. Admission to intensive care unit, coronary care unit, an obvious terminal illness, renal haemodialysis. Place of residence greater than 50 miles from the hospital.
Recruitment/selection of patients	Study patients were similar in both groups at randomisation.
Age, gender and ethnicity	Age. Experimental group (Community Hospital): 76 (+/- 5.4). Control group: 77 (+/- 5.4). Gender. Experimental group (Community Hospital): Male: 22; Female 40. Control group: Male: 24; Female 34. Race. Experimental group (Community Hospital): White: 49; Black: 13. Control group: White: 43; Black: 15.
Further population details	Not stated.
Extra comments	-
Indirectness of population	No indirectness
Interventions	(n=68) Intervention 1: Community Hospital- received individual assessments from each team member consisting of a physician, geriatric nurse specialist, pharmacist, and physical therapists. Team discussions of each patient led to formal recommendations placed in the patients charts. An additional copy of the consultation was mailed to the attending physicians' office. The team continued to monitor progress of the experimental group. (n=64) Intervention 2: In-hospital treatment then discharged. Received no recommendations and no subsequent visits.
Funding	Not stated.
DECLUTE AND EDG ANALYS	SED) AND DISK OF DIAS FOR COMPARISON: STED LID/STED DOWN warries STANDARD CARE

RESULTS (NUMBERS ANALYSED) AND RISK OF BIAS FOR COMPARISON: STEP UP/STEP DOWN versus STANDARD CARE.

Protocol outcome 1: Mortality.

- Actual outcome: Death at 6 months; Group 1:3/62 (6%); Group 2: 12/58 (21%); Risk of bias: All domain - high, Selection - high, Blinding - low, Incomplete outcome

Study THOMAS 1993²⁸⁹

data - Low, Outcome reporting - Low, Measurement - Low, Crossover - Low, Subgroups - Low; Indirectness of outcome: No indirectness

- Actual outcome: Death at 12 months; Group 1:7/68 (10%); Group 2: 13/64 (20%); Risk of bias: All domain - high, Selection - high, Blinding - low, Incomplete outcome data - Low, Outcome reporting - Low, Measurement - Low, Crossover - Low, Subgroups - Low; Indirectness of outcome: No indirectness

Protocol outcome 2: Length of Stay.

- Actual outcome: Length of hospital stay; Group 1:9 days; Group 2: 10.1 days; Risk of bias: All domain high, Selection high, Blinding low, Incomplete outcome data Low, Outcome reporting Low, Measurement Low, Crossover Low, Subgroups Low; Indirectness of outcome: No indirectness Protocol outcome 3: Readmissions.
- Actual outcome: Readmissions in 6 months; Group 1:0.3 per patient; Group 2: 0.6 per patient; Risk of bias: All domain high, Selection high, Blinding low, Incomplete outcome data Low, Outcome reporting Low, Measurement Low, Crossover Low, Subgroups Low; Indirectness of outcome: No indirectness

Protocol outcome 4: Quality of Life.

- Actual outcome: Functional activity scores using Katz ADL scale; Group 1: 61% (36/59) remained same. 17% (10/59) worsened. 22% (13/59) showed improvement; Group 2: 70% (32/46) remained the same. 23% (10/46) worsened. 7% (4/46) showed improvement.

Risk of bias: All domain - high, Selection - high, Blinding - high, Incomplete outcome data - Low, Outcome reporting - Low, Measurement - Low, Crossover - Low, Subgroups - Low; Indirectness of outcome: No indirectness

Protocol outcomes not	Avoidable adverse events; patient and/or carer satisfaction; number of presentations to ED; number of unnecessary admissions; reduced
reported by the study	GP presentations.

Study	YOUNG 2007 ³²²
Study type	RCT (single-blind, randomised, prospective trial).
Number of participants	Community Hospital=280.
	General Hospital=210 n=390.
Countries and setting	Community hospitals in five geographical areas in urban and rural settings in the midlands and North England.
Duration of study	November 2000 – August 2003 patient identification. Follow up for 6 months.
Stratum	Early discharge.
Subgroup analysis within study	None reported.

Study	YOUNG 2007 ³²²
Inclusion criteria	Address within the catchment area of the relevant community hospital.
	In the opinion of their attending senior physician, were medically stable and in need of post-acute rehabilitation care before anticipated home discharge.
Exclusion criteria	Patients with features of medical instability (pyrexia, breathlessness at rest, history of chest pain within 48 hours, or need for IV medications).
	Patients who were drowsy or unconscious.
	Patients requiring stroke unit rehabilitation with a specialists or treatment in other departments such as surgery or coronary care.
	Patients who needed new residential new residential or nursing home placements.
Recruitment/selection of patients	773 elderly patients who had been emergently admitted to elderly care departments (four general hospital sites) or a combined elderly and medical unit (one general hospital site) were identified and monitored. Of these, 490 were recruited, 280 randomised to community hospital care and 210 to usual care. 421 (86%) received the treatment to which they were allocated.
	Further details: the characteristics were of the groups were similar at baseline. Lost/drop outs – Community 11/280; Usual care 11/210.
Age, gender and ethnicity	Age. Community Hospital (Median=86. Range=81-90). General Hospital (Median=86. Range=82-90). Gender. Community Hospital (Males=83. Females=197). General Hospital (Males=69. Females=141). Ethnicity: not stated.
Further population details	Not stated.
Extra comments	-
Indirectness of population	No indirectness.
Interventions	(n=280) Intervention 1: Community Hospital - The seven participating community hospitals in the five sites ranged from a consultant-led rehabilitation hospital in an urban setting to small, rural, general practitioner-led units. The community hospitals provided a multi-disciplinary rehabilitation approach with multidisciplinary assessment and treatment, individualised care plans, involvement of therapists, shared coverage between consultants and general practitioners, and close involvement of social service staff. (n=210) Intervention 2: General Hospital: Usual care consisted primarily of an extended general hospital stay with multidisciplinary care but could include transfer to other post-acute services according to existing local operational policies.
Funding	Department of Health.
	RESULTS (NUMBERS ANALYSED) AND RISK OF BIAS FOR COMPARISON: STEP UP/STEP DOWN versus STANDARD CARE.

Study	YOUNG 2007 ³²²
	Protocol outcome 1: Length of Stay Actual outcome: Length of hospital stay care after randomisation; Community Hospital: Median: 22 days (range: 1-195; interquartile range: 11-45); General Hospital: Median: 20 days (range: 1-230; interquartile range: 10-34); Risk of bias: All domain - low, Selection - low, Blinding - Low, Incomplete outcome data - Low, Outcome reporting - Low, Measurement - Low, Crossover - Low, Subgroups - Low; Indirectness of outcome: No indirectness
	Protocol outcome 2: Quality of Life Actual outcome: NEADL Scale as a measure of independence at 6 months; Community Hospital: Median 20 (IQR 9-32); General Hospital: Median 20 (IQR 6-32). Risk of bias: All domain - low, Selection - low, Blinding - Low, Incomplete outcome data - Low, Outcome reporting - Low, Measurement - Low, Crossover - Low, Subgroups - Low; Indirectness of outcome: No indirectness
	- Actual outcome: Barthel Index (functional activity restriction) at 6 months; Community Hospital: Median 16 (IQR 13-18); General Hospital: Median 16 (IQR 12-18); Risk of bias: All domain - low, Selection - low, Blinding - Low, Incomplete outcome data - Low, Outcome reporting - Low, Measurement - Low, Crossover - Low, Subgroups - Low; Indirectness of outcome: No indirectness
	Protocol outcome 3: Mortality Actual outcome: Death at 6 months; Community Hospital: 73/280 (26.1%); General Hospital: 64/210 (30.5%); Risk of bias: All domain - low, Selection - low, Blinding - Low, Incomplete outcome data - Low, Outcome reporting - Low, Measurement - Low, Crossover - Low, Subgroups - Low; Indirectness of outcome: No indirectness
	Protocol outcome 4: Patient satisfaction. - Actual outcome: Patient satisfaction. The reported patient satisfaction was similar for both groups. At 1 week after hospital discharge, the community hospital group showed greater satisfaction with the statement 'I am happy with the amount of recovery I have made'; Risk of bias: All domain - low, Selection - low, Blinding - Low, Incomplete outcome data - Low, Outcome reporting - Low, Measurement - Low, Crossover - Low, Subgroups - Low; Indirectness of outcome: No indirectness
Protocol outcomes not reported by the study	Avoidable adverse events; carer satisfaction; readmission; number of presentations to ED; number of unnecessary admissions; reduced GP presentations.

Virtual Wards

Study	DHALLA 2014 ⁸³
Study type	RCT; parallel-group randomised trial.
Number of studies (number of participants)	1 (n=1923); 'High-risk population' randomised into 2 groups (ratio 1:1): Virtual Ward (n=963) or Usual Care (n=960).
Countries and setting	General internal medicine wards of 4 participating hospitals in Toronto, Canada.
Duration of study	Between June 2010 to May 2013.
Stratum	Admission avoidance.
Subgroup analysis within study	n/a
Inclusion criteria	Aged ≥18 years; being discharged from the general internal medicine ward of any of the 4 participating hospitals; at high risk of readmission (as determined by LACE [length of stay, acuity of admission, comorbidities, and emergency department visits in the previous 6 months] score ≥10), and resided within the boundaries of the Toronto Central Local Health Integration Network.
Exclusion criteria	Being discharged to a rehabilitation or complex continuing care facility, if neither they nor anyone they could designate could speak English, if they had been previously enrolled in the study, of if they did not wish to participate.
Recruitment/selection of patients	Patients randomised when discharge was imminent or immediately after discharge. 30143 patients were assessed for eligibility at the 4 hospitals. Of the 6559 eligible patients, 1932 were randomly assigned to one of the two groups. The randomisation list was stratified by discharge site and homelessness.
Age, gender and ethnicity	Usual Care (n=960) = Age – Mean (SD): 71.3 years (16.0). Gender (M/F): $1/1$. Ethnicity: no information given. Virtual Ward (n=963) = Age – Mean (SD): 71.2 years (16.1). Gender (M/F): $1/1$. Ethnicity: no information given.
Further population details	No important differences between the two groups in terms of demographics. Reason for hospitalisation: 10% heart failure; 90% other.
Extra comments	
Indirectness of population	No indirectness.
Interventions	(n=963) Intervention 1: Virtual ward- in addition to receiving usual care, patients assigned to the virtual ward group were admitted to the virtual ward on the day they were discharged home. They were contacted by a team member the next day, provided with written information about the services available. Patients could call the relevant member of the team during business hours; or call was sent to the VW physician's pager after hours. Team consisted of care coordinators, part-time pharmacist, part-time nurse, full-time physician, clerical assistant. Most of the staff worked for the Toronto Central Community Care Access Centre. The team met every morning to discuss newly admitted and current patients and to design and execute individualised care plans. Patients could be assessed by phone, at home, in a clinic at the hospital where the VW team was based, or alternative location (for example, GP office). Patients were discharged from VW when the team believed they were ready for discharge or when it was clear that they were unwilling to further engage with the team.

Study	DHALLA 2014 ⁸³
	(n=960) Intervention 2- Usual care: typewritten structured discharge summary given to patient at time of discharge and also sent to GP, a prescription when indicated, counselling from the resident physician or other members of the health care team, arrangements for homecare as needed, and recommendations or appointments for follow-up care with the patient's primary care and specialist physicians. Follow-up at a post-discharge clinic was not a routine practice at any of the hospitals but could have been arranged at the discretion of the discharging physicians.
	Concurrent medication/care: both received usual care but VW group received extra VW team support.
	Retrospective analysis of data by authors indicated that VW team provided high intensity of care. Patients were discussed at the MDT meetings an average of 6.3x (SD=2.1) and received an average of 2.8 home visits (SD=0.95). This does not include potential extra care provided by home care contractors or physicians not associated with VW. The mean length of stay in VW was 35.5days (SD=27.0).
Funding	Canadian Institutes of Health Research, the Ontario Ministry of Health and Long-Term Care, the Green Shield Canada Foundation, the University of Toronto Department of Medicine, and the Academic Funding Plan Innovation Fund.

RESULTS (NUMBERS ANALYSED) AND RISK OF BIAS FOR COMPARISON: VIRTUAL WARD versus USUAL CARE.

Protocol outcome 1: Mortality (at 30 days) reported as number/total number. (%).

- Actual outcome: Death; Group 1: n=40/958 (4.2); Group 2: n=47/955 (4.9); Risk of bias: All domain - high, Selection - high, Blinding - low, Incomplete outcome data - Low, Outcome reporting - Low, Measurement - Low, Crossover - Low, Subgroups - Low; Indirectness of outcome: No indirectness

Protocol outcome 2: Readmission (at 30 days).

- Actual outcome: readmission; Group 1: n=182/961 (18.9), Group 2: n=204/958 (21.3); Risk of bias: All domain - high, Selection - high, Blinding - low, Incomplete outcome data - Low, Outcome reporting - Low, Measurement - Low, Crossover - Low, Subgroups - Low; Indirectness of outcome: No indirectness

Protocol outcome 3: ED visits (at 30 days).

- Actual outcome: ED visits; Group 1: n=270/961 (28.1), Group 2: n=284/959 (29.6); Risk of bias: All domain - high, Selection - high, Blinding - low, Incomplete outcome data - Low, Outcome reporting - Low, Measurement - Low, Crossover - Low, Subgroups - Low; Indirectness of outcome: No indirectness

Note: outcomes closest to discharge reported that is, 30 days. Paper also reports the same outcomes at 90 days, 6 months, and 1 year.

Protocol outcomes not
reported by the study

Avoidable adverse events, quality of life, patient and/or carer satisfaction, length of stay, number of unnecessary admissions, reduced GP presentations.

Appendix E: Economic evidence tables

E.1 Hospital at Home

E.1.1 Admission avoidance

Study	Aimonino-Ricauda 2008 ⁹			
Study details	Population & interventions	Costs	Health outcomes	Cost effectiveness
Economic analysis: CCA (health outcome: various outcomes) Study design: RCT Approach to analysis: within-trial analysis of individual patient level cost and outcome data on Intention-to-treat basis. Perspective: Italian health care provider Follow-up: 6 months Discounting: Costs: n/a; Outcomes: n/a	Population: (n=104) Elderly patients aged > 75 years, with exacerbation of COPD who were assessed in the ED for at least 12 to 24 hours and with stable clinical condition. Cohort settings: Mean age: Intervention 1: 79.2 years (SD=3.1) Intervention 2: 80.1 years (SD=3.2) Male: Intervention 1: 75% Intervention 2: 56% Intervention 1: (n=52) Admission to general medical ward	Total costs (mean per patient): Intervention 1: £1,302 Intervention 2:£1,100 Incremental (2–1): -£202 (95% CI: NR; p=0.38) Cost per day (mean per patient) Intervention 1: £142 Intervention 2:£95 Incremental (2–1): -£47 (95% CI: NR; p=0.002) Currency & cost year: 2005 euros converted to 2005 US dollars using currency exchange rate (presented here as 2005 UK pounds ^(a)) Cost components incorporated:	Mortality (mean per patient): Intervention 1: 23% Intervention 2: 17% Incremental (2–1): -6% (95% CI: NR; p=0.72) Hospital admission (reported as readmission) Intervention 1: 87% Intervention 2: 42% Incremental (2–1): -45% (95% CI: NR; p=0.001) Days between discharge and re-admission Intervention 1: 37 days Intervention 2: 78 days Incremental (2–1):41 days (95% CI: NR; p=0.005)	ICER (Intervention 2 versus Intervention 1): n/a Analysis of uncertainty: No sensitivity analysis reported

Study	Aimonino-Ricauda 2008 ⁹			
Study details	Population & interventions	Costs	Health outcomes	Cost effectiveness
	Intervention 2: (n=52) Admission to a physician-led, substitutive clinical unit model at a geriatric home under the care of a team of geriatricians, nurses, physiotherapists, social workers and counsellors (hospital-at-home). Hospital-at-home patients are considered hospital patients and the hospital, which retains legal and financial responsibility, provides all services.	Staff time (geriatricians, nurses, counsellors, dieticians, social workers) Hospital stay (beds, staff, examinations, medications, rehabilitation, miscellaneous expenses) ED visits	Change in geriatric depression scale Intervention 1: 0.7 Intervention 2: -3.1 Incremental (2-1): -2.6 (95% CI: NR; p=0.00) Change in Nottingham health profile score Intervention 1: 0.8 Intervention 2: 3.6 Incremental (2-1): 2.8 (95% CI: NR; p=0.04) Change in activities of daily living score Intervention 1: -0.6 Intervention 2: -1.4 Incremental (2-1): -0.8 (95% CI: NR; p=0.10) Change in mini mental state examination score Intervention 1: -0.5 Intervention 2: -0.4 Incremental (2-1): 0.1 (95% CI: NR; p=0.88) Change in mini-nutritional assessment score Intervention 1:-1.2 Intervention 2:-1.7 Incremental (2-1): -0.5	

\Box	\vdash	\vdash	
	\vdash	7	

Study	Aimonino-Ricauda 2008 ⁹			
Study details	Population & interventions	Costs	Health outcomes	Cost effectiveness
			(95% CI: NR; p=0.59)	
			Change in relatives' stress	
			scale score	
			Intervention 1:2.6	
			Intervention 2:4.6	
			Incremental (2-1):2.0	
			(95% CI: NR; p=0.16)	
			Satisfaction very	
			good/excellent at	
			discharge	
			Intervention 1:88%	
			Intervention 2: 94%	
			Incremental (2–1): 6%	
			(95% CI: NR; p=083)	

Data sources

Health outcomes: RCT study with baseline characteristics ascertained at randomisation. Follow-up visit at 6 months with health outcomes recorded. Data were also collected from the hospital medical records for hospitalisation, mortality, resource use and costs. Quality-of-life weights: not used (CCA). Cost sources: Resource use and unit costs were based on the hospital medical records data.

Comments

Source of funding: Public funding Applicability and limitations: QALYs are not used as an outcome measure. Some uncertainty regarding the applicability of Italian resource use (2005) and unit costs (2005) to the NHS context. Within-trial analysis; so does not reflect all the evidence available for this comparison. Local unit costs from hospital records were used; so may not reflect the National unit costs. Uncertainty was not appropriately addressed and no sensitivity analysis undertaken.

Overall applicability^(b): partially applicable Overall quality^(c): potentially serious limitations

Abbreviations: CCA: cost-consequence analysis; 95% CI: 95% confidence interval; COPD: chronic obstructive pulmonary disease; ED: emergency department; ICER: incremental costeffectiveness ratio; NA: not applicable; NR: not reported; QALYs: quality-adjusted life years.

- (a) Converted using 2005 purchasing power parities.²²³
- (b) Directly applicable/Partially applicable/Not applicable.
- (c) Minor limitations/Potentially serious limitations/Very serious limitations.

Study	Mendoza 2009 ²⁰²				
Study details	Population & interventions	Costs	Health outcomes	Cost effectiveness	
Economic analysis: CCA (health outcome: various health outcomes) Study design: RCT Approach to analysis: Analysis of individual level data for health outcomes and resource use. Unit costs applied. Perspective: Spain direct medical costs Follow-up 12 months Discounting: Costs: n/a; Outcomes: n/a	Population: elderly patients (>65 years) presenting to the ED with decompensated heart failure (HF) Cohort: (n=71) Mean age (SD): Intervention 1: 79.9 (6.3) Intervention 2: 78.1 (6.2) Male: 29.8% Intervention 1: (n=34) Inpatient hospital care (IHC) Intervention 2: (n=37) Hospital at home (HaH)	Total costs (mean per patient): Index episode Intervention 1: £4,096 Intervention 2: £2,297 Incremental (2–1): -£1,772 (95% CI: NR; p<0.001) Follow-up (12 months) Intervention 1: £4,175 Intervention 2: £3,095 Incremental (2–1): -£1,080 (95% CI: NR; p<0.001) Currency & cost year: 2008 Euros (presented here as 2008 UK pounds ^(a))	Mortality: Intervention 1: 3 (8.8%) Intervention 2: 2 (5.4%) Incremental (2–1): -3.4% (95% CI: NR; p=0.67) Readmission for HF: Intervention 1: 17 (50%) Intervention 2: 15 (40.5%) Incremental (2–1): -9.5% (95% CI: NR; p=0.42) Combined clinical outcome: Intervention 1: 19 (55.9%) Intervention 2: 20 (54.1%) Incremental (2–1): -4.8% (95% CI: NR; p=0.88)	ICER (Intervention 2 versus Intervention 1): NA Analysis of uncertainty: No sensitivity analysis conducted.	
		Cost components incorporated: Hospital stay for index episode Medications Diagnostic tests Consumables Transport Visits to HF clinic Visits to primary care physician	Functional status (variation in BI): Intervention 1: 4.7 (95% CI: -2.2; 11.5) Intervention 2: 4.0 (95% CI: -0.9; 8.9) Incremental (2–1): -0.7 (95% CI: NR; p=0.21) health-related quality of life (HRQoL) [Idem SF-36 physical component] Intervention 1: 2.2 (95% CI:1.9; 6.4) Intervention 2: 3.6 (95% CI:0.5; 7.7) Incremental (2–1): 1.4 (95% CI: NR; p=0.47)		

Study	Mendoza 2009 ²⁰²			
Study details	Population & interventions	Costs	Health outcomes	Cost effectiveness
		Visits to ED		
		Re-admissions	HRQoL [Idem SF-36 mental component]	
			Intervention 1: 2.8 (95% CI: -2.4; 8.0)	
			Intervention 2: 4.0 (95% CI: -0.9; 8.9)	
			Incremental (2-1): 1.2	
			(95% CI: NR; p=0.38)	

Data sources

Health outcomes: Baseline: nursing and clinical evaluation, laboratory tests and ECG undertaken and functional status (BI) and HRQoL (SF-36) data collected. Follow-up: clinical data collected from patients at months 1, 3, 6 and 12, blood tests, functional status (BI) and HRQoL (SF-36) re-assessed at 12 months. Cost sources: using data collected from hospital records and using questionnaires administered during follow-up. Unit costs were based on compensation charged by Basque Health Service-Osakidetza (for hospital stays, visits and diagnostic tests) and hospital pharmacy reference prices (medications).

Comments

Source of funding: Grant from Caja Vital Kutxa (financial institution). **Applicability and limitations:** QALYs are not used as outcome measure. Spanish resource use data (2006-2007) and unit costs (2008), so some uncertainty about the applicability of resource use and costs to current NHS context. RCT-based analysis, so from one study by definition therefore not reflecting all evidence in area. Some local costs used; so there is uncertainty as to whether these will reflect national costs. Some uncertainty about whether time horizon is sufficient to capture all benefits and costs.

Overall applicability^(b): partially applicable Overall quality^(c): potentially serious limitations

Abbreviations: CCA: cost—consequences analysis; 95% CI: 95% confidence interval; da: deterministic analysis; ED: emergency department; HF: Heart failure; HRQoL: Health-Related quality of life; ICER: incremental cost-effectiveness ratio; NA: not applicable; NR: not reported; pa: probabilistic analysis; QALYs: quality-adjusted life years; SF-36: Short-Form 36.

- (a) Converted using 2008 purchasing power parities.²²³
- (b) Directly applicable/Partially applicable/Not applicable
- $\begin{tabular}{ll} (c) \it Minor limitations/Potentially serious limitations/Very serious limitations. \end{tabular}$

Study	Richards 2005 ²⁴²			
Study details	Population & interventions	Costs	Health outcomes	Cost effectiveness
Economic analysis: CCA (health outcome: various outcomes)	Population: Patients presenting to the ED at Christchurch Hospital, New Zealand with a clinical	Total costs (mean per patient): Intervention 1: £665 Intervention 2: £495	From clinical review: Duration until discharge: Intervention 1: 2 days (range 0-10)	ICER (Intervention 2 versus Intervention 1): NA Analysis of uncertainty: No sensitivity

143

Study	Richards 2005 ²⁴²			
Study details	Population & interventions	Costs	Health outcomes	Cost effectiveness
Approach to analysis: Within-trial analysis with individual patient data on both costs and outcomes collected and analysed using univariate analysis. Perspective: New Zealand funder's perspective (direct medical costs) Follow-up: 6 weeks Discounting: Costs: n/a; Outcomes: n/a	diagnosis of community acquired pneumonia (CAP) that is mild to moderately severe and who has been assessed as low risk (CURB-65 score of 0-2, corresponding to mortality risk of 0.7-9.2%). Cohort settings: (n=55 (ITT), 49 (PP)) Mean age: Intervention 1: 49.8 years Intervention 2: 50.1 years Male: Intervention 1: 13/25 (52%) Intervention 2: 13/24 (54.2%)	Incremental (2–1): -£171 (95% CI: NR; p=NR) Currency & cost year: 2003 New Zealand Dollars (presented here as 2003 UK pounds ^(a)) Cost components incorporated: Staff time Transport Equipment Pharmaceuticals Support services (such as home help) Administration Laboratory tests Radiological examinations	Intervention 2: 4 days (range 1-14) Incremental (2-1): 2 days (95% CI: NR; p=0.004) Duration of IV antibiotic administration: Intervention 1: 2 days Intervention 2: 3 days Incremental (2-1): 1 day (95% CI: NR; p=0.22) Duration of oral antibiotic administration: Intervention 1: 7 days Intervention 2: 9 days Incremental (2-1): 2 days (95% CI: NR; p=0.22)	analysis reported No significant difference was observed in patient rated symptoms at 2 weeks. There was significant difference in sleep disturbance in favour of hospital treatment (p<0.001) at two weeks which did not persist at 6 weeks. There was also no significant difference in time to resolution of fever, tachycardia and tachypnoea.
	Intervention 1: (n=25) Standard treatment with antibiotics in hospital following initiation of treatment at the ED. Intervention 2: (n=24) Treatment at home delivered by primary care teams under the Extended Care @Home (EC@H) program which provides extended medical		Functional outcomes (SF- 12 mental component): At 2 weeks Intervention 1: 48.6 Intervention 2: 48.3 Incremental (2-1): -0.3 (95% CI: NR; p=0.91) At 6 weeks Intervention 1: 51 Intervention 2: 50.4	

Study	Richards 2005 ²⁴²			
Study details	Population & interventions	Costs	Health outcomes	Cost effectiveness
	and nursing care to patients in their home. The team provides IV antibiotic service using standard cannula, home support service, short-term home nursing and mobile diagnostic testing. The patients had a daily visit from the GP and at least twice daily visit from a nurse. Patients' Chest X-ray was reviewed initially by a respiratory physician. Patients were given a 24-hour telephone number to contact in case of emergency.		Incremental (2-1): -0.6 (95% CI: NR; p=0.81) Functional outcomes (SF- 12 physical component): At 2 weeks Intervention 1: 40.2 Intervention 2: 38.1 Incremental (2-1): -2.1 (95% CI: NR; p=0.45) At 6 weeks Intervention 1: 45.8 Intervention 2: 42.2 Incremental (2-1): -3.6 (95% CI: NR; p=0.18) Adverse events: See clinical review Patient satisfaction: Intervention 1: 60% "very happy" with their care Intervention 2: 100% "very happy" with their care Incremental (2-1): 40% (95% CI: NR; p=0.001)	

Health outcomes: Randomised controlled trials with baseline data collected at trial entry. Outcome measures included general functioning (SF-12 score), duration to

Study Ric	Richards 2005 ²⁴²				
Study details Po	Population & interventions	Costs	Health outcomes	Cost effectiveness	

discharge, duration of IV antibiotics and subsequent oral antibiotics administration, self-rated symptom severity, complications and patient satisfaction. Data on self-rated symptom severity, general functioning and adverse events were recorded daily. Data on duration of admission and antibiotics were extracted from the case records. Patients were contacted by telephone at 2 and 6 weeks after presentation to record satisfaction, self-rated symptom severity, and functional outcome (SF-12). Quality-of-life weights: SF-12 utility data were collected from patients but not combined with costs in a full cost-utility analysis. Cost sources: resource use data were collected from the EC@H data for the home care group patients. Victorian DRG costs were used for the hospital treatment group.

Comments

Source of funding: NR. Applicability and limitations: There is uncertainty about the applicability of resource use (2002-2003) and unit costs (2003) from New Zealand to the NHS context. QALYs were not used as an outcome measure. Within-trial analysis so does not reflect all the evidence available for this comparison. The short time horizon (6 weeks) may not reflect all potential differences in costs and outcomes. Unit costs from EC@H service records were used to calculate the costs for patients in the home treatment group. It is not clear whether these costs are national level. Univariate analysis was used in the comparison and no sensitivity analysis was undertaken.

Overall applicability^(b): partially applicable Overall quality^(c): potentially serious limitations

Abbreviations: CCA: cost—consequence analysis; 95% CI: 95% confidence interval; ED: emergency department; ICER: incremental cost-effectiveness ratio; NR: not reported; QALYs: quality-adjusted life years; SF-12: short form-12.

- (a) Converted using 2003 purchasing power parities.²²³
- (b) Directly applicable/Partially applicable/Not applicable.
- (c) Minor limitations/Potentially serious limitations/Very serious limitations.

Study	Tibaldi 2009 ²⁹⁶			
Study details	Population & interventions	Costs	Health outcomes	Cost effectiveness
Economic analysis: CCA (health outcome: various including mortality, quality of life, depression, functional, nutritional and cognitive status) Study design: RCT Approach to analysis: Within-trial analysis of costs and outcomes.	Population: Patients, 75 years or older, with a pre-existing diagnosis of CHF and persistent functional impairment indicative of New York Heart Association (NYHA) class III or IV. Cohort settings: n=101 Mean age:	Total costs (mean per patient): Intervention 1: £1,554 Intervention 2: £1,337 Incremental (2-1): -£217 (95% CI: NR; p<0.001) Cost per day (mean per patient): Intervention 1: £206 Intervention 2: £81	Mortality (6-months): Intervention 1: 15% Intervention 2: 15% Incremental (2–1): 0 (95% CI: NR; p=0.83) See clinical review for the other health outcomes	ICER (Intervention 2 versus Intervention 1): n/a Analysis of uncertainty: No sensitivity analysis is reported. The authors reported that a proportion of patients in the GMW arm were institutionalised on discharge (16%) for an average of 26 days at a mean cost per day of £115. Adding this cost to the GHHS arm

Parametric tests (paired and unpaired t-test was used for analysing costs. Perspective: Italian Healthcare system Follow-up: 6 months Treatment effect duration(a): 6 months Discounting: Costs: n/a; Outcomes: n/a Intervention 1: 80. Intervention 2: 82. Male: Intervention 1: 579 Intervention 2: 469 Intervention 1: 679 Intervention 1: 679 Intervention 2: 469 Intervention 3: 469 Inte	(95% CI: NR; p=NR) Currency & cost year: 2005 Euros (presented here as 2005 UK pounds ^(b)) =53) Cost components incorporated: Hospital costs (including costs for beds, staff time, examinations, medications and rehabilitation, non-sanitary and administrative	would increase the saving in mean total cost per patient from £217to £226.
--	--	--

Data sources

Health outcomes: Within trial analysis with data on quality of life, depression, functional and nutritional status and clinical symptoms collected at baseline and at 6 months follow-up. Six-month mortality was also reported. Quality-of-life weights: n/a. Cost sources: hospital cost data were collected from the official hospital medical cost database.

Comments

Source of funding: NR. Applicability and limitations: Cost-consequences analysis, so QALYs are not used as outcome. Some uncertainty about the applicability of resource use and unit costs from Italy in 2005 to the current NHS context. RCT-based analysis so from one study by definition therefore not reflecting all evidence in area. There is also some uncertainty about whether time horizon is sufficient to reflect all the possible downstream differences in costs and outcomes. The sources of unit costs are not clearly described, so not clear whether they are local or national unit costs. No sensitivity analysis is reported.

Overall applicability^(c): Partially applicable Overall quality ^(d): Potentially serious limitations

Abbreviations: CCA: cost—consequence analysis; CHF: Chronic heart failure; 95% CI: 95% confidence interval; ICER: incremental cost-effectiveness ratio; NR: not reported; QALYs: quality-adjusted life years.

- (a) For studies where the time horizon is longer than the treatment duration, an assumption needs to be made about the continuation of the study effect. For example, does a difference in utility between groups during treatment continue beyond the end of treatment and if so for how long.
- (b) Converted using 2005 purchasing power parities.²²³

- (c) Directly applicable/Partially applicable/Not applicable.(d) Minor limitations/Potentially serious limitations/Very serious limitations.

Study	Thornton 2005 ²⁹² and Elliott 2	.005 ¹⁰²		
Study details	Population & interventions	Costs	Health outcomes	Cost effectiveness
Economic analysis: CEA (health outcome: proportion of patients with ≤ 0% decline in FEV₁) Study design: Retrospective observational study Approach to analysis: Individual patient data analysis for both costs and outcomes. Perspective: UK NHS Trust (secondary care provider) Time horizon/Follow-up: one year Treatment effect duration(a): one year Discounting: Costs: n/a; Outcomes: n/a	Population: Adults (≥ 16 years) with confirmed cystic fibrosis (CF) who experienced at least one respiratory exacerbation during the study period, identified from Manchester Adult CF Centre. Cohort settings: (n=116) Mean age: Intervention 1: 26 years Intervention 2: 26 years Intervention 3: 25 years Male: Intervention 1: 58.8% Intervention 2: 36.2% Intervention 3: 61.1% Intervention 1: (n=51) Hospital treatment with intravenous (IV) antibiotics, where the patient received >60% of the treatment courses at hospital Intervention 2: (n=47) Home treatment with IV antibiotics, where the patient received >60% of	Total costs (mean per patient): Intervention 1: £22,609 Intervention 2: £13,528 Intervention 3: £19,927 Incremental (2–1): -£9,081 (95% CI: NR; p=NR) Currency & cost year: 2002 UK pounds. Cost components incorporated: Hospital stay, clinic appointments, laboratory tests, standard home kits, staff time, IV antibiotics	proportion of patients with ≤ 0% decline in FEV1: Intervention 1: 58.8% Intervention 2: 42.6% Intervention 3: 50% Incremental (2-1): -16.2% (95% CI: NR; p=NR) proportion of patients with ≤ 2% decline in FEV1: Intervention 1: 62.7% Intervention 2: 42.6% Intervention 3: 55.6% Incremental (2-1): -20.1% (95% CI: NR; p=0.045)	ICER (Intervention 2 versus Intervention 1): £46,098 per extra patient with ≤ 0% decline in FEV₁ 95% CI: -£362,472 to £374,044 £37,885 per extra patient with ≤2% decline in FEV₁ 95% CI: £1,236 to £269,023 Analysis of uncertainty: Bootstrapping of cost data was used to calculate CIs and represent uncertainty

Study	Thornton 2005 ²⁹² and Elliott 2005 ¹⁰²			
Study details	Population & interventions	Costs	Health outcomes	Cost effectiveness
	the treatment courses at home. Intervention 3: (n=18) Both home and hospital treatment with IV antibiotics, where the patient received almost			
	equal amounts of home and hospital treatment			

Data sources

Health outcomes: Observational data analysis using univariate tests (independent samples t-test, ANOVA and Chi-Sqaure). **Quality-of-life weights:** NA. **Cost sources:** resource use data collected from hospital records, ward diaries and a time and motion study. Unit costs were based on both national and local sources including BNF, hospital supplies catalogue and hospital finance records.

Comments

Source of funding: institutional funding. **Applicability and limitations:** CEA, so QALYs are not used as outcome. The perspective is that of an NHS trust only and does not include personal and social services. Some uncertainty about the applicability of resource use and unit costs from 2002 to the current NHS context. Retrospective observational study, so by definition not reflecting all evidence in this area. Univariate analysis was used, so results subject to confounding. Some uncertainty about whether time horizon is sufficient to reflect all differences in costs and outcomes. Both local and National unit costs used, so some uncertainty regarding whether the local costs reflect national averages. Limited sensitivity analysis presented. **Other:**

Overall applicability^(b): partially applicable Overall quality^(c): potentially serious limitations

Abbreviations: CEA: cost-effectiveness analysis; 95% CI: 95% confidence interval; CF: cystic fibrosis; EV_1 : Fixed expiratory volume in 1 second; ICER: incremental cost-effectiveness ratio; IV: Intravenous; NHS: National Health Service; NR: not reported; QALYs: quality-adjusted life years.

- (a) For studies where the time horizon is longer than the treatment duration, an assumption needs to be made about the continuation of the study effect. For example, does a difference in utility between groups during treatment continue beyond the end of treatment and if so for how long.
- (b) Directly applicable/Partially applicable/Not applicable.
- $(c) \ \textit{Minor limitations/Potentially serious limitations/Very serious limitations}.$

Study	Vianello 2013 ³⁰⁴			
Study details	Population & interventions	Costs	Health outcomes	Cost effectiveness
Economic analysis: CCA	Population:	Total costs (mean per	Mortality-3months:	ICER (Intervention 2 versus Intervention 1):

(health outcome: mortality, treatment failure, time to recovery)

Study design: RCT Approach to analysis: within trial analysis of health outcomes and resource use. Unpaired ttest was used to compare costs in both arms.

Perspective: Italian health care provider Follow-up: 3 months

duration(a): 3 months **Discounting:** Costs: n/a;

Outcomes: n/a

Treatment effect

Adult neuromuscular patients with respiratory tract infection requiring hospital admission

Cohort settings: (n=59)

Mean age:

Intervention 1:46.7 years Intervention 2: 44.6 years

Male:

Intervention 1: 88.9% Intervention 2: 65.4%

Intervention 1: (n=27)

Admission to hospital for inpatient treatment of respiratory tract infection

Intervention 2: (n=26)

Treatment at home under was delivered primarily by a district nurse with follow-up

patient):

Intervention 1: £7,875 Intervention 2: f480 Incremental (2-1): £7,395

(95% CI: NR; p<0.001)

Currency & cost year: 2010 Euros (presented here as 2010 UK pounds(b))

Cost components incorporated:

Hospital stays

Home visits by pulmonologist, district nurse and respiratory therapist. Daily rental costs for mechanical cough assist and portable ventilator, antibiotic prescriptions and telephone calls.

n/a

Intervention 1: 14.8%

Intervention 2: 11.5 %

(95% CI: NR; p=0.42)

Incremental (2-1):- 3.3%

Analysis of uncertainty:

no sensitivity analysis reported

the care of a Hospital-athome service. The service from a pulmonologist and respiratory therapist.

Data sources

Health outcomes: Within trial analysis with baseline data collected using clinical and functional measure. Data on mortality were collected 3 months. Quality-of-life weights: n/a. Cost sources: both local and national unit cost sources were used.

Comments

Source of funding: NR. Applicability and limitations: Cost-consequences analysis, so QALYs are not used as outcome. Some uncertainty about the applicability of resource use and unit costs from Italy in 2010 to the current NHS context. RCT-based analysis so from one study by definition therefore not reflecting all evidence in area. It is not clear whether the cost of hospitalisation is included for those patients in the hospital at home arm who failed treatment and required hospitalisation. Unit costs from both local and national sources so may not be completely reflective of national unit costs. No sensitivity analysis is reported.

Overall applicability(c): partially applicable Overall quality(d): potentially serious limitations

Abbreviations: CCA: cost–consequence analysis; 95% CI: 95% confidence interval; ICER: incremental cost-effectiveness ratio; NR: not reported; QALYs: quality-adjusted life years.

- (a) For studies where the time horizon is longer than the treatment duration, an assumption needs to be made about the continuation of the study effect. For example, does a difference in utility between groups during treatment continue beyond the end of treatment and if so for how long.
- (b) Converted using 2010 purchasing power parities.²²³
- (c) Directly applicable/Partially applicable/Not applicable.
- (d) Minor limitations/Potentially serious limitations/Very serious limitations.

E.1.2 Early discharge

Study	Goossens 2013 ¹¹⁸			
Study details	Population & interventions	Costs	Health outcomes	Cost effectiveness
Economic analysis: CUA (health outcome: QALYs). NB CEA also but not presented in this table.	Population: Patients (40 years or older) admitted to one of the participating hospitals for a COPD exacerbation	Total cost of initial admission plus follow-up (mean per patient): Intervention 1: £3,350 Intervention 2: £3,219 Incremental (2-1): -£131	QALYs (mean per patient): Intervention 1: 0.175 Intervention 2: 0.170 Incremental (2–1): -0.005 (95% CI: -0.021 to 0.0095; p=NR)	ICER (Intervention 2 versus Intervention 1): £24,252 per QALY lost 95% CI: NR Probability Intervention 2 cost saving: 61.2% Probability Intervention cost-effective at
Study design: RCT (Going Home under Early Assisted Discharge trial) – associated clinical papers Utens 2012, Utens 2013 and Uten 2014 ^{300,302,303} Approach to analysis: Analysis of individual patient-level data. Unit costs applied. EQ-5D data analysed using multivariable analysis, adjusting for baseline score. Cost data analysed	Cohort settings: (n=139) Start age: Intervention 1: 67.8 years (SD=11.3) Intervention 2: 68.3 years (SD=10.3) Male: Intervention 1: 55.1% Intervention 2: 68.9% Intervention 1: (n=69) Continuation of inpatient	(95% CI: -£977 to £719; p=NR) Costs of initial admission: Intervention 1: £1,140 Intervention 2: £950 Incremental (2–1): -£190 (95% CI: -£246 to £131; p=NR) Currency & cost year: 2009 Euros (presented here as 2009 UK pounds ^(b))		Analysis of uncertainty: Bootstrapping of cost and outcome data was used to address uncertainty. SAs conducted included: Using different unit cost per inpatient hospital day instead of micro-costing study estimate: from Dutch Manual for Costing Studies, using the most costly and the least costly hospital and the most costly and the least costly patient estimates. Early supported discharge was cost saving all

Study	Goossens 2013 ¹¹⁸			
Study details	Population & interventions	Costs	Health outcomes	Cost effectiveness
using linear repeated- measures model with correlated error terms. Intention to treat analysis with missing values handled using repeated measures model. Perspective: Netherland health care perspective (societal also analysed but not presented here) Follow-up ^(a) : 3 months Discounting: Costs: n/a; Outcomes: n/a	hospital treatment (HOSP) for COPD exacerbation for 4 days, after an initial 3 days under usual hospital treatment Intervention 2: (n=70) Early supported discharge (ESD) scheme (hospital-athome) after an initial 3 days under usual hospital treatment involving treatment and supervision at home for the remaining 4 days by a community nurse who is generically trained (not specialist). The community nurse visited the patient once to three times on the day of discharge and the three following days. This care package is delivered by community-based home-care organisation which could support the patient in their daily activities (for example washing and dressing). The general practitioner was informed of the early discharge but the respiratory physician of the hospital kept the final	Cost components incorporated: Hospital stay Physician visits Community nursing care Hospital admissions Emergency department visits Visits/contact with: pulmonologist or other, specialist physicians, GP and other health care professionals Number of ambulance rides Medication use		SAs. The ICER ranged from £1,444 per QALY lost to £211,342 per QALY lost for all SAs. The probability that ESD was cost saving ranged from 50% to 99.8%. Using the inpatient hospital day cost from the Dutch Manual for Costing Studies (National unit cost) resulted in the best case scenario for ESD, resulting in an ICER of £211,342 per QALY lost and probability that ESD was cost saving of 99.8%.

Study	Goossens 2013 ¹¹⁸			
Study details	Population & interventions			
	responsibility			

Data sources

Health outcomes: Within RCT analysis. Clinical outcome data were collected from patients after 7 days (end of initial admission) and 3 months (initial follow-up). Quality-of-life assessment using EQ-5D took place at the end of follow-up (3 months) Quality-of-life weights: EQ-5D Dutch tariff (scores range from -0.329 (worst possible state) to 1 (perfect health)]. Cost sources: resource use data for hospital-at-home patients recorded using 4-day diary during initial admission and weekly diary during follow-up. Standard unit costs from the Dutch Manual for Costing Studies and the official list of drug prices were used as the source of unit costs. A micro-costing study was also conducted to determine the cost of an inpatient hospital day.

Comments

Source of funding: Institutional funding. **Applicability and limitations:** Some uncertainty regarding the applicability of resource use (2007-2011) and unit costs (2009) from the Netherlands. RCT-based analysis, so from one study by definition therefore not reflecting all evidence in area that compares early supported discharge versus inpatient admission. Micro-costing study was used to calculate the cost of inpatient bed day cost in the base case analysis, which does not reflect the national unit cost for inpatient hospital day. Some uncertainty about whether time horizon of 3 months is sufficient to capture all benefits and costs.

Overall applicability(d): Partially applicable Overall quality(e): Potentially serious limitations

Abbreviations: CEA: Cost-effectiveness analysis; 95% CI: 95% confidence interval; CUA: cost—utility analysis; EQ-5D: Euroqol 5 dimensions (scale: 0.0 [death] to 1.0 [full health], negative values mean worse than death); ESD: Early supported discharge; ICER: incremental cost-effectiveness ratio; NR: not reported; pa: probabilistic analysis; QALYs: quality-adjusted life years; SA: sensitivity analysis.

- (a) An assumption is made about the continuation of the intervention effect beyond the 4-day treatment period.
- (b) Converted using 2009 purchasing power parities.²²³
- (c) Estimated from graph.
- (d) Directly applicable/Partially applicable/Not applicable.
- (e) Minor limitations/Potentially serious limitations/Very serious limitations.

E.1.3 Both admission avoidance and early discharge

Study	Bakerly 2009 ²³			
Study details	Population & interventions	Costs	Health outcomes	Cost effectiveness
Economic analysis: CC (health outcome: N/A) Study design: matched case-control, with retrospective controls matched on age, sex and post code Approach to analysis: Means and mean differences, with biascorrected bootstrap analysis used to calculate 95% CIs around the mean estimates. Perspective: UK NHS Follow-up 12 months Treatment effect duration ^(a) : 12 months Discounting: Costs: NR; Outcomes NR:	Population: Patients admitted to a university hospital with acute exacerbation of COPD (AECOPD) Cohort settings: (n=225) Mean age: Intervention 1: 68 years Intervention 2: 70 years Male: Intervention 1: 56% Intervention 2: 55% Intervention 1: (n=95) Usual inpatient care for AECOPD, where patients stayed in hospital for the whole length of the admission. Intervention 2: (n=130) Care delivered by an acute COPD assessment service (ACAS), which provided an integrated care model. *	Total costs (mean per patient): Intervention 1: £2,256 Intervention 2: £1,653 Incremental (2–1): -£600 (95% CI: NR; p<0.001) Currency & cost year: 2007 UK pounds Cost components incorporated: Specialist nurse visits Emergency department visits Emergency home visits Contacts with other health care professionals (GP, district nurse, occupational therapist) Emergency ambulance transfers Hospital admissions and length of stay Outpatient clinic visits	N/A (3-month readmission rate was assumed equal)	ICER (Intervention 2 versus Intervention 1): N/A 95% CI: N/A Probability Intervention 2 cost-effective (£20K/30K threshold): N/A Analysis of uncertainty: Bootstrapping was used to calculate 95% CI around the mean cost estimates. Total costs: Intervention 1: 95% CI: £2,126 to £2,407 Intervention 2: 95% CI: £1,521 to £1,802

Health outcomes: N/A (3-month readmission rate was assumed equal). Quality-of-life weights: N/A. Cost sources: the unit costs were derived from national sources (NHS reference costs and PSSRU)

Comments

Source of funding: Local, non-commercial funding (local respiratory research fund). Applicability and limitations: The model evaluated in the study is an integrated care model, with hospital at home representing one component of the model. Some uncertainty exists regarding the applicability of resource use and costs from 2007 to the current NHS context. QALYs were not used as an outcome measure as the study compares costs only. Observational, matched case control study with no adjustment for possible confounders other than the matching variables. So, so does not reflect all the evidence available for this comparison. One year follow-up; so may not capture the long-term consequences of the intervention. The study compares costs only and no health outcomes are considered. No sensitivity analysis is reported.

Overall applicability^(b): partially applicable Overall quality ^(c): potentially serious limitations

- * The ACAS team comprised 3 full-time specialist respiratory nurses and middle-grade physician (0.4 whole time equivalent) assessing AECOPD admissions daily. Suitable patients received the following interventions: early discharge (with support at home, available 7-days a week from 9:00 am to 5:00 pm.), patient's education and clinic assessment 60 days from the index episode, where a clinical management plan is agreed and communicated to the patient's GP. Patients' could also refer themselves or be referred by their GP to the ACAS service (avoiding admissions) Abbreviations: CC: comparative costing; COPD: Chronic obstructive pulmonary disease; 95% CI: 95% confidence interval; ICER: incremental cost-effectiveness ratio; NR: not reported; QALYs: quality-adjusted life years.
- (a) For studies where the time horizon is longer than the treatment duration, an assumption needs to be made about the continuation of the study effect. For example, does a difference in utility between groups during treatment continue beyond the end of treatment and if so for how long.
- (b) Directly applicable/Partially applicable/Not applicable.
- (c) Minor limitations/Potentially serious limitations/Very serious limitations.

Study	Patel 2008 ²²⁹			
Study details	Population & interventions	Costs	Health outcomes	Cost effectiveness
Economic analysis: CUA (health outcome: QALYs) Study design: Within –trial analysis (RCT) Approach to analysis: Analysis of individual level data for resource use. Unit costs applied. Perspective: Not reported (appears to be Swedish healthcare system) Follow-up: 12 months	Population: Patients seeking care for deterioration of chronic heart failure identified within 24-48 hours after admission from three medical facilities: ED, Heart failure outpatient clinic and a medical ward. Cohort settings: (n=31) Start age: Intervention 1: 78 years (SD=8)	Total costs (mean per patient): Intervention 1: £3,671 Intervention 2: £1,711 Incremental (2–1):- £1,960 (95% CI: NR; p=0.05) Currency & cost year: Assumed to be 2006 Euros[(presented here as 2006 UK pounds ^(a))] Cost components incorporated: Specialist nurses' time	QALYs (mean per patient): EQ-5D visual analogue scale: Intervention 1: 0.43 Intervention 2: 0.44 Incremental (2–1): 0.01 (95% CI: NR; p=NR) SG utilities: Intervention 1: 0.64 Intervention 2: 0.71 Incremental (2–1): 0.01 (95% CI: NR; p=NR)	ICER (Intervention 2 versus Intervention 1): 2 dominates 1 Analysis of uncertainty: SA using last value carried forward for people lost to follow-up: EQ-5D QALYs for the intervention 1 group 0.5 SG QALYs for the intervention 1 group: 0.75 QALYs calculation using the following alternative assumptions (Not clear which one is base case): Any change in HRQoL between two measurement points occurred immediately after the first measurement point

Study	Patel 2008 ²²⁹			
Study details	Population & interventions	Costs	Health outcomes	Cost effectiveness
Discounting: Costs: n/a; Outcomes: n/a	Intervention 2: 77 years (SD=10) Male: Intervention 1: 83% Intervention 2: 46% Intervention 1: (n=18) Hospital admission/conventional care (CC) Intervention 2: (n=13) Home care under the direction of a specialist nurse (HC)	(including home visits, administration, transportation) Physicians' time (including consultations, prescriptions, referrals) Laboratory tests IV diuretics Emergency visits Hospitalisations due to HF Telephone contacts with HF clinic Visits to HF clinic		Any change in HRQoL occurred immediately before the second measurement point Any change occurred in HRQoL exactly half-way between the two measurement points No differences were observed Costs: Difference in the cost of initial intervention was significant (p<0.001) Difference in total costs was significant (p=0.04) Differences in total costs including HF clinic was significant (p=0.05) Outcomes: No significant difference in QALYs gained

Data sources

Health outcomes: patients completed four follow-up sets of questionnaires at 1, 4, 8 and 12 months. Patients' clinical status was documented and information about clinical events was elicited through patient interviews and complemented by the patients' medical records. **Quality-of-life weights:** EQ-5D visual analogue scale values rather than tariff utilities were used. SG utilities were also measured. **Cost sources:** resource use data was recorded using patient interviews and patients' medical records. Costs were based on the hospital's financial department records.

Comments

Source of funding: NR. Applicability and limitations: Some uncertainty about the applicability of resource use and costs (2004-2006) from Sweden. QALYs are calculated using the VAS values. RCT-based analysis so from one study by definition therefore not reflecting all evidence in area. Local costs are used; some uncertainty as to whether these reflect national costs. Some uncertainty regarding whether time horizon is sufficient (12 months follow-up). Limited number of deterministic sensitivity analyses presented.

Overall applicability^(b): Partially applicable Overall quality^(c): potentially serious limitations

Abbreviations: 95% CI: 95% confidence interval; CUA: cost—utility analysis; ED: Emergency department; EQ-5D: Euroqol 5 dimensions (scale: 0.0 [death] to 1.0 [full health], negative values mean worse than death); HF: heart failure; ICER: incremental cost-effectiveness ratio; NR: not reported; pa: probabilistic analysis; QALYs: quality-adjusted life years; SA: sensitivity analysis; SG: Standard gamble; VAS: Visual analogue scale.

- (a) Converted using 2006 purchasing power parities.²²³
- (b) Directly applicable/Partially applicable/Not applicable.
- (c) Minor limitations/Potentially serious limitations/Very serious limitations.

Study	Puig-Junoy 2007 ²³⁵			
Study details	Population & interventions	Costs	Health outcomes	Cost effectiveness
Economic analysis: CC (health outcome: n/a) Study design: RCT (linked to Hernandez 2003 ¹⁴¹ (see clinical review) Approach to analysis: Resource use data collected from patient medical records and using resource use instruments. Cost data collected withintrial were analysed using multiple regression analysis with log transformation and bias correction Perspective: Spanish public health insurer (third party payer) Follow-up 8 weeks Discounting: Costs: n/a; Outcomes: n/a	Population: Patients presenting to ED with acute exacerbation of COPD. Cohort settings: (n=180) Mean age: 70.8 years Male:97.8% Intervention 1: (n=77) Conventional care in hospital (CC) Intervention 2: (n=103) Nurse-led hospital-at-home involving up to 5 visits from specialist respiratory nurse and phone consultation whenever needed. Patients were followed up for 8 weeks then discharged.	Total costs (mean per patient, adjusted): Intervention 1: £1,560 Intervention 2: £1,000 Incremental (2–1): -£560 (95% CI: NR; p< 0.01) For patients with low severity COPD: Incremental (2–1): -£397 (95% CI: NR; p=NR) For patients with moderate severity COPD: Incremental (2–1): -£671 (95% CI: NR; p=NR) For patients with severe COPD: Incremental (2–1): -£1229 (95% CI: NR; p=NR) Currency & cost year: 2000 Euros (presented here as 2000 UK pounds ^(a))] Cost components incorporated: Hospital stays (initial hospitalisation and readmission), ED visits, Outpatient visits Primary care physician visits, Visits for social support, Nurse visits at home, Ambulatory treatment prescriptions, Phone calls, Transportation services	n/a (CC)	ICER (Intervention 2 versus Intervention 1): NA Analysis of uncertainty: No sensitivity analysis reported
Data sources				

Health outcomes: n/a (data on health outcomes from this RCT were reported in another paper (Hernandez 2003¹⁴¹); however, the analysis set for the cost analysis is

different from that in Hernandez 2003¹⁴¹. **Quality-of-life weights:** n/a **Cost sources:** Labour cost market prices including value added taxes and overheads were used to calculate costs of nurse visits at home, phone calls and transportation services. Hospital unit costs per in-hospital stay and visits were calculated as average observed tariffs for COPD patients in a public insurance company covering the civil servants of the City Council of Barcelona (PAMEM).

Comments

Source of funding: NR. Applicability and limitations: Uncertainty regarding the applicability of resource use (1999-2000) and unit costs (2000) from Spain to the UK NHS context. Comparative cost analysis, assuming equivalent outcomes, so QALYs are not used as an outcome measure. Short time horizon (8 weeks) which might not capture all the differences in costs. Within-trial comparative costing analysis so does not reflect all the evidence in this area. The authors assumed equivalent health outcomes despite a previous publication from the same trial reporting favourable outcomes for hospital-at-home. Uncertainty was not appropriately addressed and no sensitivity analysis undertaken.

Overall applicability(b): partially applicable Overall quality(c): potentially serious limitations

Abbreviations: 95% CI: 95% confidence interval; CC: comparative costing; COPD: chronic obstructive pulmonary disease; CUA: cost—utility analysis; ED: emergency department; ICER: incremental cost-effectiveness ratio; NR: not reported; QALYs: quality-adjusted life years.

- (a) Converted using 2000 purchasing power parities.²²³
- (b) Directly applicable/Partially applicable/Not applicable.
- (c) Minor limitations/Potentially serious limitations/Very serious limitations.

Study	Teuffel 2011 ²⁸⁸							
Study details	Population & interventions	Costs	Health outcomes	Cost	effectivenes	s		
Economic analysis: CUA	Population:	Total costs (mean per	Quality-adjusted FN	ICER:				
(health outcome: quality-	Adult cancer patients low	patient):	episodes (QAFNEs):	Int	Inc cost	Inc QAFNE	ICER	
adjusted febrile neutropenia episodes	risk FN receiving antibiotic	Intervention 1: £7,366	Intervention 1: 0.62	1	Dominated			
[QAFNE])	treatment	Intervention 2: £3,322	Intervention 2: 0.66	2	Dominated			
[Cohout sottings.	Intervention 3: £2,273	Intervention 3: 0.72	3	£387	0.07	£5,534	
Study design: Probabilistic decision analytic model	Cohort settings: hypothetical cohort	Intervention 4: £1,885	Intervention 4: 0.65	4	Baseline re			
Approach to analysis: The analysis was based on a decision-tree model	Start age: NR Male: NR	For incremental analysis see cost effectiveness column	For incremental analysis see cost effectiveness column	treati more	ment were d	nd with hospita ominated, as t nd less effecti	hey were	
Perspective: Time horizon ^(a) : One FN episode (maximum follow- up of 30 days)	Intervention 1: treatment in hospital with intravenous antibiotics (combination of piperacillin and tazobactam, plus tobramycin) (HospIV)	Currency & cost year: 2009 Canadian dollars (presented here as 2009 UK		At a threshold of ~ £2000 per QAFNE (calculated to be corresponding to a costeffectiveness threshold of £27,000 per QALY:				

Study	Teuffel 2011 ²⁸⁸			
Study details	Population & interventions	Costs	Health outcomes	Cost effectiveness
Discounting: Costs: n/a; Outcomes: n/a	Early discharge after 48 hours in-patient observation with IV antibiotics (combination of piperacillin and tazobactam, plus tobramycin), followed by oral out-patient treatment (EarlyDC) Intervention 3: Entire out-patient management with intravenous antibiotics (combination of piperacillin and tazobactam, plus tobramycin) (HomeIV) Intervention 4: Out-patient management with oral antibiotics (ciprofloxacin plus the combination of amoxicillin and clavulanate)(HomePO) Treatment duration was 6 days for all strategies	pounds ^(b))] Cost components incorporated: Hospitalisations, initial consultation, out-patient visits, home nursing, and medications.		Intervention 4 (HomePO) was cost-effective in 54% of simulations, while intervention 3 (HomeIV) was cost-effective in 38% of simulations. Intervention 2 (EarlyDC) was cost-effective in 8% of simulations and intervention 1 was cost-effective in less than 1% of simulations. Analysis of uncertainty: PSA was used. The results were sensitive to variations in the costs of in-patient stay, outpatient visits, and home nurse visits. The duration of treatment and some utility assumptions were also key inputs. In some scenarios, home intravenous treatment was the preferred strategy, but the in-patient treatments were never cost-effective.
Data sources				

Data sources

Health outcomes: Systematic review of effectiveness evidence was conducted as part of the study and only RCTs were included. Further data were from observational studies. Quality-of-life weights: preference elicitation study conducted with 77 adult cancer patients receiving treatment in hospital using VAS and the values transformed into SG utilities using power function. Cost sources: The resource quantities were mostly from published studies. Unit costs were from the Ontario Health Insurance Schedule of Benefits and Fees, the local finance offices, and the Department of Pharmacy at Princess Margaret Hospital.

Comments

Study Teuffel 2011²⁸⁸ Study details Population & interventions Costs Health outcomes Cost effectiveness

Source of funding: Institutional funding. Applicability and limitations: Some uncertainty regarding the applicability of resource use and unit costs from Canada (2009). The outcome used is not QALYs, but rather a quality adjusted FN episode. The short time horizon used (30 days) might not reflect all differences between strategies in terms of costs and outcomes. Some local costs were used to calculate the costs of hospital fees/charges and home care nurse visits. The baseline probability of health care-associated infection was based on data from observational studies. It was not reported how these studies were identified. The cost-effectiveness threshold used in the PSA was arbitrary and may not have a meaningful interpretation.

Overall applicability(c): Partially applicable Overall quality(d): Potentially serious limitations

Abbreviations: CCA: cost—consequence analysis; CEA: cost-effectiveness analysis; 95% CI: 95% confidence interval; CUA: cost—utility analysis; da: deterministic analysis; EQ-5D: Euroqol 5 dimensions (scale: 0.0 [death] to 1.0 [full health], negative values mean worse than death); ICER: incremental cost-effectiveness ratio; IV: intravenous; NR: not reported; pa: probabilistic analysis; QALYs: quality-adjusted life year; SA: sensitivity analysis; SG: standard gamble; VAS: visual analogue scale.

- (a) It is not clear if an assumption of continuous treatment effect beyond initial treatment duration is used in the analysis.
- (b) Converted using 2009 purchasing power parities.²²³
- (c) Directly applicable/Partially applicable/Not applicable.
- (d) Minor limitations/Potentially serious limitations/Very serious limitations.

E.2 Step-up/Step-down

Study	Monitor 2015 ²⁰⁴			
Study details	Population & interventions	Costs	Health outcomes	Cost effectiveness
Study design: Discrete event simulation model Approach to analysis: Simulation model of individual patients flowing through a local health economy based on input data including patient characteristics, system capacity and referral pattern. Comparison of capacity used with and without a scheme with unit costs applied, broken down into fixed, semifixed and variable. Perspective: UK NHS (societal also included) Time horizon ^(a) : 5 years Discounting: Costs: n/a; Outcomes: n/a	Population: Simulated hospital inpatients. Cohort settings: n/a Intervention 1: Usual hospital care. Intervention 2: Short-term treatment to patients who are not suffering a hyper-acute episode in a community hospital setting. Patients referred by GP or ambulance, receiving treatment within two hours from a multidisciplinary team led by a consultant, seven days a week.	Total cumulative costs over five years: Intervention 1: NR Intervention 2: NR Incremental (2–1): £1m (95% CI: NR; p=NR) Cost of patient spell in fifth year of the scheme: Intervention 1: £674 Intervention 2: £559 Incremental (2–1): -£115 (95% CI: NR; p=NR) Currency & cost year: UK pounds; year NR Cost components incorporated: Setup, fixed, semi-fixed and variable costs.	N/A	Results show the scheme will not break ever over five years. However, in the fifth year, uptake of the service is high enough to see it be cost saving. Analysis of uncertainty: Estimated that a similar scheme would need to cost around £550 to £600 per patient intervention to be cost saving compared to treating patients in the acute setting.

Data sources

Health outcomes: NA Quality-of-life weights: NA Cost sources: Bottom-up costs reviewed through data requests to providers running similar schemes and used to build costs models identifying the workforce, variable and setup costs of schemes. Identified key factors that influence cost structure of schemes and then test with other providers and clinicians. Acute pathway costs from a combination of patient-level information and costing systems, cost data and ward staffing model.

Study	Monitor 2015 ²⁰⁴			
Study details	Population & interventions	Costs	Health outcomes	Cost effectiveness

Comments

Source of funding: NHS England **Applicability and limitations:** Not enough detail around methodology and modelled cohort. Costs not explicitly reported as per patient value. Cost year not reported for comparison. Full breakdown of cost inputs and outputs not reported.

Overall applicability(b): Partially applicable Overall quality(c): Potentially serious limitations

Abbreviations: CC: Comparative costing analysis; 95% CI: 95% confidence interval; CUA: cost—utility analysis; EQ-5D: EuroQol 5 dimensions (scale: 0.0 [death] to 1.0 [full health], negative values mean worse than death);; ICER: incremental cost-effectiveness ratio; NR: not reported; pa: probabilistic analysis; QALYs: quality-adjusted life years; SA: sensitivity analysis.

- (a) One year modelling with extrapolation for further 4 years.
- (b) Directly applicable/Partially applicable/Not applicable.
- (c) Minor limitations/Potentially serious limitations/Very serious limitations.

Study	O'Reilly 2008 ²²⁰			
Study details	Population & interventions	Costs	Health outcomes	Cost effectiveness
Economic analysis: CUA (health outcome: QALYs)	Population: Elderly patients requiring rehabilitation following	Total costs (mean per patient): Intervention 1: £8,226	QALYs (mean per patient): Intervention 1: 0.298 Intervention 2: 0.340	ICER (Intervention 2 versus Intervention 1): £16,324 per QALY gained (pa) 95% CI: NR
Approach to analysis: Within-trial analysis of individual patient level cost and outcome data. Resource use data collected from hospital patient administration system and via questionnaires. Data collected from patient questionnaires were corroborated against a community database and agreement ascertained. Missing values were	hospital admission with an acute illness Cohort settings: (n=490) Mean age: NR Male: NR Intervention 1: (n=210) General hospital care Intervention 2: (n=280) Community hospital care	Intervention 2: £8,946 Incremental (2–1): £720 (95% CI: -£523 to £1,964; p=NR) Currency & cost year: 2001-2002 UK pounds Cost components incorporated: Hospital admissions, visits to emergency department, day hospitals, day centres, general practitioners, outpatient visits, out-of-hours services, home visits	Incremental (2–1): 0.048 (95% CI: -0.028 to 0.123; p=0.214)	Probability Intervention 2 cost-effective (£10k/30K threshold): 47%/50% Analysis of uncertainty: Bootstrapping was used to assess the impact of uncertainty. Costs of initial hospital admission, subsequent readmission and institutional care costs were explored in sensitivity analyses which gave similar results to the base case analysis. A threshold analysis showed that when the per diem cost of the community hospital is reduced by over 30%, the mean cost per patient treated at a community hospital

imputed using the mean	by health or social care staff,	becomes lower than at a general hospital.
value for the treatment	residential and nursing	
group.	homes, equipment and	
	adaptation.	
Perspective: UK NHS and		
PSS		
Follow-up: 6 months		
Treatment effect		
duration ^(a) : 12 months		
Discounting: Costs: n/a;		
Outcomes: n/a		
2 2.332 22, 3.		

Data sources

Health outcomes: Within-trial analysis with EQ-5D data collected at baseline, at one week after discharge. And 3 and 6 months after randomisation. Quality-of-life weights: EQ-5D UK tariff was used to calculate QALYs. Cost sources: Resource use data were collected one week after discharge, and 3 and 6 months following randomisation using an interviewer-completed questionnaire administered to the patients and their carers. Hospital inpatient use data were obtained from the hospital patient administration system. Both local and national sources including PSSRU and NHS Reference Costs and NHS Purchasing and Supply Agency were used to calculate costs. Cost of hospital stay was based on data from the hospitals' finance departments and included both direct and indirect costs. Costs were calculated net of patients' contribution, where this occurred (for example in case of some community services such as chiropody and home care).

Comments

Source of funding: Government and charity funding. Applicability and limitations: Some uncertainty regarding the applicability of resource use and unit costs from 2001-2002 to current NHS context. Within-trial analysis so does not reflect all the evidence available for this comparison between care at a community hospital and at a district general hospital setting. The short time horizon (6 months) may not reflect all potential differences in costs and outcomes. An assumption was also made about the persistence of effect up to 1 year, which was not supported by evidence. Both local and national unit costs were used for the analysis. It is not clear whether the local unit costs used for some of the community care resources would be representative of national unit costs. Additionally, only a limited number of assumptions was tested in sensitivity analysis.

Overall applicability(b): partially applicable Overall quality(c): minor limitations

Abbreviations: 95% CI: 95% confidence interval; CUA: cost—utility analysis; EQ-5D: Euroqol 5 dimensions (scale: 0.0 [death] to 1.0 [full health], negative values mean worse than death); ICER: incremental cost-effectiveness ratio; NR: not reported; pa: probabilistic analysis; QALYs: quality-adjusted life years.

- (a) For studies where the time horizon is longer than the treatment duration, an assumption needs to be made about the continuation of the study effect. For example, does a difference in utility between groups during treatment continue beyond the end of treatment and if so for how long.
- (b) Directly applicable/Partially applicable/Not applicable.
- (c) Minor limitations/Potentially serious limitations/Very serious limitations.

E.3 Virtual wards

Study	Monitor 2015 ²⁰⁴			
Study details	Population & interventions	Costs	Health outcomes	Cost effectiveness
Study design: Discrete event simulation model Approach to analysis: Simulation model of individual patients flowing through a local health economy based on input data including patient characteristics, system capacity and referral pattern. Comparison of capacity used with and without a scheme with unit costs applied, broken down into fixed, semifixed and variable. Perspective: UK NHS (societal also included) Time horizon(a): 5 years Discounting: Costs: n/a; Outcomes: n/a	Population: Simulated hospital inpatients. Cohort settings: n/a Intervention 1: Usual hospital care. Intervention 2: 24 hour remote triaging, advice and treatment to patients through video link. Aim to prevent unwell patients from attending hospital. Scheme provided by senior nurses to primarily frail elderly living in nursing homes.	Total cumulative costs over five years: Intervention 1: NR Intervention 2: NR Incremental (2–1): £0m (95% CI: NR; p=NR) Cost of patient spell in fifth year of the scheme: Intervention 1: £690 Intervention 2: £286 Incremental (2–1): -£404 (95% CI: NR; p=NR) Currency & cost year: UK pounds; year NR Cost components incorporated: Setup, fixed, semi-fixed and variable costs.	N/A	Results show the scheme will not break even over five years. However, in the fifth year, uptake of the service is high enough to see it be cost saving. Analysis of uncertainty: Estimated that a similar scheme would need to cost around £4,000 to £4,300 per patient intervention to be cost saving compared to treating patients in the acute setting.

Study	Monitor 2015 ²⁰⁴	onitor 2015 ²⁰⁴							
Study details	Population & interventions	oulation & interventions							

Data sources

Health outcomes: NA **Quality-of-life weights:** NA **Cost sources:** Bottom-up costs reviewed through data requests to providers running similar schemes and used to build costs models identifying the workforce, variable and setup costs of schemes. Identified key factors that influence cost structure of schemes and then test with other providers and clinicians. Acute pathway costs from a combination of patient-level information and costing systems, cost data and ward staffing model.

Comments

Source of funding: NHS England **Applicability and limitations:** Not enough detail around methodology and modelled cohort. Costs not explicitly reported as per patient value. Cost year not reported for comparison. Full breakdown of cost inputs and outputs not reported.

Overall applicability^(b): Partially applicable Overall quality^(c): Potentially serious limitations

Abbreviations: CC: Comparative costing analysis; 95% CI: 95% confidence interval; CUA: cost—utility analysis; EQ-5D: Euroqol 5 dimensions (scale: 0.0 [death] to 1.0 [full health], negative values mean worse than death);; ICER: incremental cost-effectiveness ratio; NR: not reported; pa: probabilistic analysis; QALYs: quality-adjusted life years; SA: sensitivity analysis.

- (a) One year modelling with extrapolation for further 4 years.
- (b) Directly applicable/Partially applicable/Not applicable.
- (c) Minor limitations/Potentially serious limitations/Very serious limitations.

E.4 Rapid response

Study	Monitor 2015 ²⁰⁴			
Study details	Population & interventions	Costs	Health outcomes	Cost effectiveness
Economic analysis: CC Study design: Discrete event simulation model Approach to analysis: Simulation model of individual patients flowing through a local health economy based on input data including patient characteristics, system capacity and referral pattern. Comparison of capacity used with and without a scheme with unit costs applied, broken down into fixed, semifixed and variable. Perspective: UK NHS (societal also included) Time horizon(a): 5 years Discounting: n/a	Population: Simulated hospital inpatients. Cohort settings: n/a Intervention 1: Usual hospital care. Intervention 2: Rapid response and early supported discharge scheme. Scheme ran by a single consultant-led multidisciplinary team, seven days a week within patients own home. Scheme targets patients identified in acute inpatient wards, often recovering from an operation.	Total cumulative costs over five years: Incremental (2–1): £4m (95% CI: NR; p=NR) Cost of patient spell in fifth year of the scheme: Intervention 1: £618 Intervention 2: £502 Incremental (2–1): -£116 (95% CI: NR; p=NR) Currency & cost year: UK pounds; year NR Cost components incorporated: Setup, fixed, semi-fixed and variable costs.	N/A	Results show the scheme will not break even over five years. However, in the fifth year, uptake of the service is high enough to see it be cost saving. Analysis of uncertainty: Estimated that a similar scheme would need to cost around £350 per patient intervention to be cost saving compared to treating patients in the acute setting.
Data saurasa				

Data sources

Health outcomes: NA Quality-of-life weights: NA Cost sources: Bottom-up costs reviewed through data requests to providers running similar schemes and used to build costs models identifying the workforce, variable and setup costs of schemes. Identified key factors that influence cost structure of schemes and then test with other providers and clinicians. Acute pathway costs from a combination of patient-level information and costing systems, cost data and ward staffing model.

Comments

Source of funding: NHS England **Applicability and limitations:** Not enough detail around methodology and modelled cohort. Costs not explicitly reported as per patient value. Cost year not reported for comparison. Full breakdown of cost inputs and outputs not reported.

Overall applicability(b): Partially applicable Overall quality(c): Potentially serious limitations

Abbreviations: CC: Comparative costing analysis; 95% CI: 95% confidence interval; n/a: not applicable; NR: not reported;

- (a) One year modelling with extrapolation for further 4 years.
- (b) Directly applicable/Partially applicable/Not applicable.
- (c) Minor limitations/Potentially serious limitations/Very serious limitations.

Appendix F: GRADE tables

Table 12: Clinical evidence profiles- Alternatives compared with hospital care

			Quality ass	essment			No of pa	tients		Effect	Quality	Importance
No of studies	Design	Risk of bias	Inconsistency	Indirectness	Imprecision	Other considerations	Alternatives	Hospital care	Relative (95% CI)	Absolute		
Nortality	- early discha	arge - Hospi	tal at home led by	primary care	I		l					
;		no serious risk of bias	no serious inconsistency	no serious indirectness	very serious ¹	None	17/309 (5.5%)	6.9%	RR 0.9 (0.47 to 1.71)	7 fewer per 1000 (from 37 fewer to 49 more)	⊕⊕OO LOW	CRITICAL
Length of	stay (initial i	inpatient day	ys) - early dischai	ge - Hospital at	home led by pr	rimary care						
		no serious risk of bias	no serious inconsistency	no serious indirectness	serious ¹	None	121	101	-	MD 2.44 lower (3.34 to 1.54 lower)	⊕⊕⊕O MODERAT E	CRITICAL
Admissio	ns - early dis	charge - Ho	spital at home led	l by primary car	re							
,	randomised trials	serious ²	no serious inconsistency	no serious indirectness	serious ¹	None	96/317 (30.3%)	36.7%	RR 0.92 (0.73 to 1.15)	29 fewer per 1000 (from 99 fewer to 55 more)	⊕⊕OO LOW	IMPORTAN T
Presentat	tions to ED -	early discha	rge - Hospital at h	nome led by prir	nary care							
	randomised trials	no serious risk of bias	no serious inconsistency	no serious indirectness	serious ¹	None	11/121 (9.1%)	20.8%	RR 0.44 (0.22 to 0.86)	116 fewer per 1000 (from 29 fewer to 162 fewer)	⊕⊕⊕O MODERAT E	IMPORTAN T
Quality of	l f life (high sc	ore is good)	- early discharge	- HAH led by p	l rimary care (SG	RQ; change score	e; reversed)					

2	randomised trials	no serious risk of bias	no serious inconsistency	no serious indirectness	serious ¹	None	151	131	-	MD 3.49 higher (0.38 lower to 7.36 higher)	⊕⊕⊕O MODERAT E	CRITICAL
Quality o	of life (higher	values bette	r QoL) - early dis	charge - HAH le	ed by primary ca	are (COOP chart;	change score;	reversed)				
1		no serious risk of bias	no serious inconsistency	no serious indirectness	serious ¹	None	38	37	-	SMD 0.17 higher (0.29 lower to 0.62 higher)	⊕⊕⊕O MODERAT E	CRITICAL
Patient S	Satisfaction (c	ontinuous-h	igher values mo	re satisfied) - ea	arly discharge -	Hospital at home	primary care					
2	randomised trials	no serious risk of bias	no serious inconsistency	no serious indirectness	no serious imprecision	None	150	135	-	SMD 0.25 higher (0.01 to 0.48 higher)	⊕⊕⊕⊕ HIGH	CRITICAL
Patient s	satisfaction (d	ichotomous) - early discharg	e - Hospital at h	nome led by Pri	mary care						
1	randomised trials	serious ²	no serious inconsistency	no serious indirectness	no serious imprecision	None	25/27 (92.6%)	88.9%	RR 1.04 (0.88 to 1.24)	36 more per 1000 (from 107 fewer to 213 more)	⊕⊕⊕O MODERAT E	CRITICAL
Carer sa	tisfaction (dic	hotomous) -	- early discharge	- Hospital at ho	me led by prima	ary care				l.		
1	randomised trials	serious ²	no serious inconsistency	no serious indirectness	no serious imprecision	None	18/20 (90%)	92.9%	RR 0.97 (0.79 to 1.19)	28 fewer per 1000 (from 195 fewer to 177 more)	⊕⊕⊕O MODERAT E	CRITICAL
Quality	of life (high sc	ore is good)	- early discharg	e - HAH led by p	orimary care (EC	Q-5D; change sco	ore)					
1	randomised trials	serious ²	no serious inconsistency	no serious indirectness	serious ¹	None	54	47	-	MD 0.04 higher (0.07 lower to 0.16 higher)	⊕⊕OO LOW	CRITICAL
Mortality	y - early discha	arge - Hospi	tal at home led b	y secondary ca	re	1	ı			1	<u> </u>	
1	randomised trials	very serious ²	no serious inconsistency	no serious indirectness	very serious ¹	None	2/13 (15.4%)	11.1%	RR 1.38 (0.22 to 8.59)	42more per 1000 (from 87 fewer to 842 more)	⊕OOO VERY LOW	CRITICAL

Re-Admi	ssions early o	discharge- H	ospital at home l	ed by secondar	ry care							
1	randomised trials	serious ²	no serious inconsistency	no serious indirectness	very serious ¹	None	1/42	12.7%	RR 0.50 (0.05 to 5.31)	64 fewer per 1000 (121 fewer to 547 more)	⊕000 VERY LOW	IMPORTAN T
Mortality	- early discha	arge - Hospi	tal at home led b	y both primary	and secondary	care						
4	randomised trials	serious ²	no serious inconsistency	no serious indirectness	very serious ¹	None	56/476 (11.8%)	14%	RR 1.02 (0.72 to 1.44)	3 more per 1000 (from 39 fewer to 62 more)	⊕OOO VERY LOW	CRITICAL
Readmis	sions (30 day	s) - early dis	scharge - Hospita	at home led by	y both primary	and secondary ca	re	•				
1	randomised trials	no serious risk of bias	no serious inconsistency	no serious indirectness	serious ¹	None	30/143 (21%)	12.7%	RR 1.66 (0.97 to 2.83)	84 more per 1000 (from 4 fewer to 232 more)	⊕⊕⊕O MODERAT E	IMPORTAN T
Admissio	ons - early dis	charge - Ho	spital at home le	d by both prima	ry and seconda	ary care						
5	randomised trials	serious ²	no serious inconsistency	no serious indirectness	no serious imprecision	None	99/448 (22.1%)	20%	RR 0.94 (0.74 to 1.2)	12 fewer per 1000 (from 52 fewer to 40 more)	⊕⊕⊕O MODERAT E	IMPORTAN T
Length o	f stay (days ii	n treatment)	- early discharge	e - Hospital at le	d by primary ar	nd secondary care	(Better indica	ated by low	ver values)			
1	randomised trials	no serious risk of bias	no serious inconsistency	no serious indirectness	serious ¹	None	143	142	-	MD 3.1 higher (1.81 to 4.39 higher)	⊕⊕⊕O MODERAT E	CRITICAL
Carer sat	isfaction (dic	hotomous)	early discharge	- Hospital at ho	me led by both	primary and seco	ndary care	1		ļ.		
1	randomised trials	no serious risk of bias	no serious inconsistency	no serious indirectness	serious ¹	None	46/69 (66.7%)	41.4%	RR 1.61 (1.14 to 2.28)	253 more per 1000 (from 58 more to 530 more)	⊕⊕⊕O MODERAT E	CRITICAL
Patient S	atisfaction (c	ontinuous-h	igher values mo	re satisfied) - ea	rly discharge -	Hospital at home	led by primary	y and seco	ndary care			

1	randomised trials	serious ²	no serious inconsistency	no serious indirectness	no serious imprecision	None	140	141	-	SMD 0.25 higher (0.01 to 0.48 higher)	⊕⊕⊕O MODERAT E	CRITICAL
Quality	of life (high sc	ore is good)	- early discharg	e - HAH led by p	orimary and sec	ondary care (final	score; SF-36;	physical)	<u> </u>		<u> </u>	
1	randomised trials	no serious risk of bias	no serious inconsistency	no serious indirectness	no serious imprecision	None	121	120	-	MD 0.4 higher (2.2 lower to 3 higher)	⊕⊕⊕⊕ HIGH	CRITICAL
Patient s	satisfaction (d	ichotomous) - early discharg	e - Hospital at h	nome led by bot	h primary and sec	condary care			<u> </u>		
1	randomised trials	no serious risk of bias	no serious inconsistency	no serious indirectness	serious ¹	None	93/112 (83%)	72.5%	RR 1.15 (1 to 1.32)	109 more per 1000 (from 0 more to 232 more)	⊕⊕⊕O MODERAT E	CRITICAL
Quality	of life (high sc	ore is good)	- early discharg	e - HAH led by p	primary and sec	ondary care (final	score; SF-36;	mental)		Į.		
1	randomised trials	no serious risk of bias	no serious inconsistency	no serious indirectness	no serious imprecision	None	121	120	-	MD 1.3 higher (1.55 lower to 4.15 higher)	⊕⊕⊕⊕ HIGH	CRITICAL
Mortality	y - early disch	arge - Step ι	ıp/down care									
3	randomised trials	serious ²	no serious inconsistency	no serious indirectness	serious ¹	None	124/542 (22.9%)	21.5%	RR 0.88 (0.71 to 1.1)	26 fewer per 1000 (from 62 more to 22 more)	⊕⊕OO LOW	CRITICAL
Length o	of stay (initial	inpatient da	ys) - early discha	rge - Step up/de	own care (Bette	r indicated by low	er values)					
2	randomised trials	serious risk of bias ²	very serious ³	no serious indirectness	serious ¹	None	258	260	-	MD 3.59 higher (1.23 to 5.95 higher)	⊕000 VERY LOW	CRITICAL
Readmis	ssions - early	discharge - S	Step up/down ca	re				ı				
1	randomised trials	no serious risk of bias	no serious inconsistency	no serious indirectness	serious ¹	None	14/72 (19.4%)	35.7%	RR 0.54 (0.31 to 0.96)	164 fewer per 1000 (from 14 fewer to 246 fewer)	⊕⊕⊕O MODERAT E	IMPORTAN T
Mortality	y- early discha	irge- virtual	wards									

1	randomised trials	serious ²	no serious inconsistency	no serious indirectness	serious ¹	None	3/29 (10.3%)	14.3%	RR 0.72 (0.18 to 2.95)	40 fewer per 1000 (from 117 more to 279 more)	⊕⊕OO VERY LOW	CRITICAL
Quality	of life -early di	scharge- vir	tual wards (EQ-5	D summary ind	ex; change sco	re)						
1	randomised trials	serious ²	no serious inconsistency	no serious indirectness	no serious imprecision	None	29	28	-	MD 0.00 higher (0.15 lower to 0.15 higher)	⊕⊕⊕O MODERAT E	CRITICAL
Mortality	/ - Admission	avoidance -	Hospital at home	e led by primary	care							
2		no serious risk of bias	no serious inconsistency	no serious indirectness	serious ¹	None	26/149 (17.4%)	30.9%	RR 0.82 (0.53 to 1.29)	56 fewer per 1000 (from 145 fewer to 90 more)	⊕⊕⊕O MODERAT E	CRITICAL
Admissi	ons(>30 days)	- Admissio	n avoidance - Ho	spital at home I	ed by primary c	are						
2		no serious risk of bias	no serious inconsistency	no serious indirectness	very serious ¹	None	23/125 (18.4%)	10.3%	RR 1.29 (0.73 to 2.29)	30 more per 1000 (from 28 fewer to 133 more)	⊕⊕OO LOW	IMPORTAN T
Adverse	events - Adm	ission avoid	lance - Hospital	at home led by p	orimary care	1	·		1	ļ.		
1		no serious risk of bias	no serious inconsistency	no serious indirectness	very serious ¹	None	10/24 (41.7%)	32%	RR 1.3 (0.62 to 2.73)	96 more per 1000 (from 122 fewer to 554 more)	⊕⊕OO LOW	CRITICAL
Days to	discharge (ha	zard ratio) -	Admission avoid	lance - Hospital	at Home Prima	ry Care (Hazard R	atio)					
1		no serious risk of bias	no serious inconsistency	no serious indirectness	very serious ¹	None	0/98 (0%)	0%	HR 0.95 (0.71 to 1.27)	-	⊕⊕OO LOW	IMPORTAN T
Patient s	satisfaction (di	ichotomous) - Admission av	oidance - Hospi	tal at home led l	by Primary care				L		
1	randomised trials	no serious risk of bias	no serious inconsistency	no serious indirectness	no serious imprecision	None	87/91 (95.6%)	98.9%	RR 0.97 (0.92 to 1.02)	30 fewer per 1000 (from 79 fewer to 20 more)	⊕⊕⊕⊕ HIGH	CRITICAL

Readm	issions (< 30 d	ays) - Admis	sion avoidance	- Hospital at ho	me led by prima	ry care						
2	randomised trials	no serious risk of bias	no serious inconsistency	no serious indirectness	no serious imprecision	None	15/145	10.3%	RR 4.68 (1.53 to 14.31)	114 more per 1000 (from 16 more to 413 more)	⊕⊕⊕⊕ HIGH	IMPORTAN T
Quality	of life (high so	ore is good)	- Admission av	oidance - HAH I	ed by primary ca	are (final score	SF-12; mental)				<u> </u>	
1	randomised trials	no serious risk of bias	no serious inconsistency	no serious indirectness	very serious ¹	None	24	25	-	MD 0.6 lower (5.46 lower to 4.26 higher)	⊕⊕OO LOW	CRITICAL
Quality	of life (high so	ore is good)	- Admission av	oidance - HAH I	ed by primary ca	are (final score	SF-12; physical)				
1	randomised trials	no serious risk of bias	no serious inconsistency	no serious indirectness	serious ¹	None	24	25	-	MD 3.6 lower (8.78 lower to 1.58 higher)	⊕⊕⊕O MODERAT E	CRITICAL
Mortali	ty - Admission	avoidance -	Hospital at hom	e led by second	lary care							
4	randomised trials	no serious risk of bias	no serious inconsistency	no serious indirectness	very serious ¹	None	21/163 (12.9%)	15%	RR 0.8 (0.47 to 1.35)	30 fewer per 1000 (from 80 fewer to 53 more)	⊕⊕OO LOW	CRITICAL
Admiss	sions(>30 days) - Admissio	n avoidance - Ho	ospital at home	led by secondar	y care						
3	randomised trials	serious ²	no serious inconsistency	no serious indirectness	serious ¹	None	40/126 (31.7%)	50%	RR 0.56 (0.42 to 0.75)	220 fewer per 1000 (from 125 fewer to 290 fewer)	⊕⊕OO LOW	IMPORTAN T
Length	of stay (days i	n treatment)	- Admission avo	oidance - Hospi	tal at home led b	y secondary ca	are (Better indica	ited by lov	wer values)			
2	randomised trials	serious ²	serious ⁴	no serious indirectness	no serious imprecision	None	85	87	-	MD 4.69 higher (2.86 to 6.52 higher)	⊕⊕OO LOW	IMPORTAN T
Quality	of life (high so	ore is good)	- Admission av	oidance - HAH I	ed by secondary	/ care (change	score; SF-36; me	ental)				
1	randomised trials	serious ²	no serious inconsistency	no serious indirectness	serious ¹	None	37	34	-	MD 1.2 higher (1.46 lower to 3.86 higher)	⊕⊕OO LOW	CRITICAL

atient	satisfaction (d	ichotomous) - Admission av	oidance - Hospi	tal at home led	by secondary ca	ire					
	randomised trials	no serious risk of bias	no serious inconsistency	no serious indirectness	no serious imprecision	None	49/52 (94.2%)	88.5%	RR 1.07 (0.95 to 1.2)	62 more per 1000 (from 44 fewer to 177 more)	⊕⊕⊕⊕ HIGH	CRITICAL
uality	of life (high sc	ore is good)	- Admission avo	oidance - HAH I	ed by secondary	/ care (NHP, cha	nge score; reve	ersed)				
	randomised trials	no serious risk of bias	serious ⁵	no serious indirectness	no serious imprecision	None	100	105	-	MD 1.13 higher (0.29 to 1.97 higher)	⊕⊕⊕O MODERAT E	CRITICAL
Quality	of life (high sc	ore is good)	- Admission avo	oidance - HAH I	ed by secondary	/ care (change s	core; SF-36; ph	ysical)				
	randomised trials	serious ²	no serious inconsistency	no serious indirectness	serious ¹	None	37	34	-	MD 1.4 higher (2.38 lower to 5.18 higher)	⊕⊕OO LOW	CRITICAL
dverse	e events - Adm	ission avoid	lance - Hospital	at home led by	both primary an	d secondary car	e					
	randomised trials	no serious risk of bias	no serious inconsistency	no serious indirectness	very serious ¹	None	6/51 (11.8%)	16.3%	RR 0.72 (0.27 to 1.93)	46 fewer per 1000 (from 119 fewer to 152 more)	⊕⊕OO LOW	CRITICAL
dmiss	ions(>30 days)	- Admissio	n avoidance - Ho	spital at home	ed by both prim	ary and second	ary care					
	randomised trials	no serious risk of bias	no serious inconsistency	no serious indirectness	very serious ¹	None	44/151 (29.1%)	22.1%	RR 1.14 (0.74 to 1.74)	31 more per 1000 (from 57 fewer to 164 more)	⊕⊕OO LOW	IMPORTAN T
ortalit	y - Admission	avoidance -	Hospital at hom	e led by both pr	imary and seco	ndary care						
	randomised trials	no serious risk of bias	no serious inconsistency	no serious indirectness	very serious ¹	None	9/100 (9%)	8%	RR 1.12 (0.36 to 3.47)	10 more per 1000 (from 51 fewer to 198 more)	⊕⊕OO LOW	CRITICAL
atient	Satisfaction (c	ontinuous-h	igher score is g	ood) - Admissio	n avoidance - H	ospital at home	led by primary	and secon	dary care (re	versed scale)	<u> </u>	l
	randomised	no serious	no serious	no serious	very serious ¹	None	40	20	-	SMD 1.98 higher	⊕⊕ОО	CRITICAL

	trials	risk of bias	inconsistency	indirectness						(1.33 to 2.64 higher)	LOW	
Carer sat	tisfaction (cor	 ntinuous) - 4	dmission avoida	nce - Hospital a	t home led by r	rimary and secor	ndary care					
Julio 1 Juli			tallinggion avoid	ando moophan c		a. y aa 0000.	idary care					
1	randomised trials	no serious risk of bias	no serious inconsistency	no serious indirectness	no serious imprecision	None	28	13	-	SMD 1.55 higher (0.8 to 2.29 higher)	⊕⊕⊕⊕ HIGH	CRITICAL
Quality o	of life (high sc	ore is good)	- Admission avo	pidance - HAH le	d by primary ar	nd secondary care	e (SGRQ; char	nge score;	reversed)	1		1
1	randomised trials	no serious risk of bias	no serious inconsistency	no serious indirectness	serious ¹	None	34	16	-	MD 2.83 lower (11.75 lower to 6.09 higher)	⊕⊕⊕O MODERAT E	CRITICAL
Length o	f stay (initial i	inpatient day	ys) - Admission a	avoidance - Step	up/down care	(Better indicated	by lower value	es)		•		
1	randomised trials	serious ²	no serious inconsistency	no serious indirectness	serious ¹	None	78	77	-	MD 4.1 lower (8.58 lower to 0.38 higher)	⊕⊕OO LOW	IMPORTAN T
Mortality	- Admission	avoidance -	Step up/down ca	are		1		ļ				
1	randomised trials	no serious risk of bias	no serious inconsistency	no serious indirectness	serious ¹	None	8/78 (10.3%)	20.8%	RR 0.49 (0.22 to 1.09)	106 fewer per 1000 (from 162 fewer to 19 more)	⊕⊕⊕O MODERAT E	CRITICAL
Mortality	- Admission	avoidance -	Virtual wards									
1	randomised trials	no serious risk of bias	no serious inconsistency	no serious indirectness	very serious ¹	None	40/958 (4.2%)	4.9%	RR 0.85 (0.56 to 1.28)	7 fewer per 1000 (from 22 fewer to 14 more)	⊕⊕OO LOW	CRITICAL
Readmis	sions (30 day	s) - Admissi	ion avoidance - V	/irtual wards						L		
1	randomised trials	no serious risk of bias	no serious inconsistency	no serious indirectness	no serious imprecision	None	182/961 (18.9%)	21.3%	RR 0.89 (0.74 to 1.06)	23 fewer per 1000 (from 55 fewer to 13 more)	⊕⊕⊕⊕ HIGH	IMPORTAN T
Presenta	itions to ED -	Admission a	avoidance - Virtu	al wards								ı

\vdash		
<u> </u>		
-		
	Н	7

1	randomised	no serious	no serious	no serious	no serious	None	270/961	29.6%	RR 0.95	15 fewer per 1000	$\oplus \oplus \oplus \oplus$	IMPORTAN
	trials	risk of bias	inconsistency	indirectness	imprecision		(28.1%)		(0.82 to	(from 53 fewer to 27	HIGH	Т
									1.09)	more)		

¹ Downgraded by 1 increment if the confidence interval crossed 1 MID point, and downgraded by 2 increments if the confidence interval crossed 2 MID points.

² Downgraded by 1 increment if the majority of the evidence was at high risk of bias, and downgraded by 2 increments if the majority of the evidence was at very high risk of bias.

³ Downgraded by 1 or 2 increments because heterogeneity, I²=92%, unexplained by sub-group analysis.

⁴ Downgraded by 1 or 2 increments because heterogeneity, I²=88%, unexplained by sub-group analysis.

⁵ Downgraded by 1 or 2 increments because heterogeneity, I²=50%, unexplained by sub-group analysis.

Appendix G: Excluded clinical studies

Table 13: Studies excluded from the clinical review

Reference	Reason for exclusion
Abernethy 2013 ²	Data presented 'per patient' and not overall
Abou el senoun 2014 ³	Incorrect population and intervention. Planned home versus hospital management for women with preterm pre-labour rupture of membranes
Adib-hajbaghery 2013 ⁴	Incorrect intervention. Effect of post-discharge follow-up on re-admission of patients with heart failure
Adler 1978 ⁵	Not relevant: patients following elective surgery
Aimonino2000 ⁹	Conference abstract; later published as Ricauda 2004 ²⁴⁰
Aimonino 2001 ⁸	Patients not treated for acute medical emergency (advanced dementia patients)
Alder 1978 ¹⁰	Incorrect population- Patients following elective surgery (hernia and varicose veins)
Allen 1999 ¹¹	Not RCT; description of a website
Anderson 2000A ¹²	Included in community rehab review
Anderson 2002B ¹³	Not RCT; Systematic review
Anderson 2002A ¹⁴	No clinical outcomes; Costs only
Andrei 2011 ¹⁵	Abstract
Anonymous 1982B ¹	Not relevant comparison
Armstrong 2008B ¹⁷	Not RCT; Retrospective single arm study
Askim 2009 ¹⁸	conference abstract
Aujesky 2011 ¹⁹	RCT but no community care (self- administered injections)
Avlund 2002 ²⁰	Incorrect intervention. comprehensive geriatric assessment with follow- up by interdisciplinary geriatric team after discharge from hospital compared to existing discharge procedures
Bajwah 2015 ²²	Not relevant intervention. Palliative care for patients with advanced fibrotic lung disease. Study to be considered for community palliative review
Bai 2013 ²¹	Not RCT; systematic review
Bakken 2012 ²⁴	No RCT; not relevant
Balaban 2008 ²⁵	Incorrect intervention. The study evaluated a discharge transfer intervention designed to improve communication between inpatient and outpatient care teams.
Barnes 2003 ²⁶	Not RCT; review
Beech 2004 ²⁷	Not RCT; service evaluation
Bernhaut 2002 ²⁸	Not RCT, service evaluation
Bethell 1990 ²⁹	Not substitute for usual care; control group received no intervention, only advice what exercises they could do by themselves
Beynon 2009 ³⁰	Not RCT; literature review
Biese 2014 ³¹	Incorrect intervention-post-discharge telephone call follow-up by a nurse among older adults discharged home from the emergency department
Blackburn 2000 ³²	Not RCT; not relevant; costs only

Reference	Reason for exclusion
Blair 2011 ³³	Not RCT; systematic review
Board 2000 ³⁴	Not relevant; costs only
Booth 2004 ³⁵	Not relevant; patients following bypass surgery
Boston 2001 ³⁶	Not RCT; prospective non-randomised comparative study
Boter 2004 ³⁷	Incorrect intervention. Study to be considered in the community nursing
	review.
Bowman 1998 ³⁹	Not RCT; review
Brooks 2002 ⁴⁰	Not RCT; retrospective case study
Brooks 2003 ⁴¹	Not RCT; retrospective documentary analysis
Brunner 2008 ⁴²	Not RCT; other experimental design
Bryan 2010 ⁴³	Not RCT; literature review
Buus 2013 ⁴⁴	Protocol only; no study data
Campbell 2001 ⁴⁵	No clinical outcomes; costs only
Caplan 2006 ⁴⁸	Included in community rehab review
Caplan 2012 ⁴⁹	Not RCT; systematic review
Caplan 2004 ⁵⁰	Comparison is not hospital-based care
Carroll 2005 ⁵¹	Not RCT; review
Cassel 2010 ⁵²	Not RCT; review
Chan 2011 ⁵³	Not RCT; Cochrane review, but NO included studies as none met the criteria
Chan 2013 ⁵⁴	Not RCT; Cochrane review, but NO included studies as none met the criteria
Chappell 1993 ⁵⁵	Not relevant; retrospective cost analysis
Chard 2006 ⁵⁶	Not RCT; review
Chen 2012A ⁵⁷	Not relevant; costs associated with acquired brain injury
Chumbler 2015 ⁵⁸	Not relevant intervention -multifaceted stroke tele-rehabilitation intervention on falls-related self-efficacy and satisfaction with care. Study to be considered in the community rehab review
Coast ⁵⁹	Not relevant; majority of patients with trauma and elective surgery
Cobelli 1996 ⁶⁰	Not RCT; review
Coburn 1989 ⁶¹	Not RCT; quasi-experimental; cost
Cohen 1994 ⁶²	Not RCT; review
Colprim 2012 ⁶⁴	Not RCT; quasi-experimental study
Colprim 2014 ⁶³	Not RCT; prospective cohort study
Conley 2016 ⁶⁵	Systematic review- screened for relevant references
Cowie 2014 ⁶⁹	Not RCT; economic analysis
Craig 2014 ⁷⁰	Not RCT; review
Crawford-Faucher 2010 ⁷¹	Not RCT; systematic review - screened for relevant references
Crotty 2002 ⁷⁵	RCT but not relevant as trauma patients only (hip fracture)
Crotty 2000 ⁷³	Not RCT; audit of trauma patients
Crotty 2000A ⁷²	RCT but not relevant as trauma patients only (hip fracture)
Crotty 2003 ⁷⁴	RCT but not relevant as trauma patients only
Cunliffe 2002 ⁷⁶	Not RCT; qualitative study; abstract only
Dalal 2003 ⁷⁷	Not RCT; non-randomised prospective study

Reference	Reason for exclusion
Daly 2013 ⁷⁸	Intervention incorrect. Set in outpatient setting
Deutsch 2006 ⁸¹	Not RCT; retrospective study
Dey ⁸²	RCT; but unpublished data only. We have no access to paper and information in Cochrane review (Hospital at home early discharge) is insufficient to categorise the intervention
Dias 2013 84	RCT but not relevant (does not compare to inpatient rehabilitation)
Dickson 1999 ⁸⁵	Letter to the editor
DiMartino 86 2014	Not RCT; systematic review- screened for relevant references
Dolansky 2010 ⁸⁷	Not RCT
Dombi 2009 ⁸⁸	Not RCT; commentary on costs
Donaldson 1982 ⁹⁰	Not RCT; retrospective study
Donath 2001 ⁹¹	Not RCT; Commentary
Donlevy 1996A ⁹²	Not relevant; article is on cross-training to provide care at home on discharge
Donnelly 2002 ⁹³	Included in community rehab review
Dorney-Smith 2011 ⁹⁴	Not RCT; case study of the cost of nurse-led hostels for the homeless
Dow 2004 ⁹⁵	Not RCT; case study
Dow 2007 ⁹⁶	Not RCT; qualitative study
Duffy 2010 ⁹⁷	RCT but wrong comparison (control group not in hospital)
Dyar 2012 ⁹⁸	Incorrect intervention. Only discussions of end of life
ECHEVARRIA2016 ⁹⁹	Systematic review- checked for relevant references
Eldar 2000A ¹⁰⁰	Not RCT; review
Elder 2001 ¹⁰¹	Not RCT; literature review
Emme 2014 ¹⁰³	RCT; but no relevant outcomes
Emme 2014A ¹⁰⁴	RCT; but no relevant outcomes
Eron 2004 ¹⁰⁵	Not RCT; no data
Feltner 2014 ¹⁰⁶	Not RCT; systematic review
Fenton 1984 ¹⁰⁷	Incorrect intervention- cost- effectiveness of home and hospital psychiatric treatment
Franklin 2012 ¹⁰⁸	Not relevant intervention- multifactorial cardiac rehabilitation programme for MI patients. Study to be considered for community rehab review
Gaspoz 1994 ¹¹¹	Not RCT; prospective cohort study
Ghanem 2010 ¹¹²	Not relevant intervention -home based pulmonary rehab programme for COPD. Study to be considered in community rehab review
GJELSVIK2014 ¹¹³	Study already included in the community rehab evidence review
Gladman 1994 ¹¹⁴	Not relevant intervention -follow-up of a controlled trial of domiciliary stroke rehabilitation (DOMINO Study). Study to be considered for community rehab review
Glasby 2008 ¹¹⁵	Not RCT; qualitative study
Glick 1998 ¹¹⁶	Not relevant – observing outcome of aneurysmal subarachnoid haemorrhage
Gobbi 2004 ¹¹⁷	Not RCT; and not relevant
Gracey 1992 ¹¹⁹	Not RCT; case studies
Graham 2013 ¹²⁰	Not RCT; description of organisation of rehabilitation services
Grande 2004 ¹²¹	RCT on bereavement. Not relevant.

Reference	Reason for exclusion
Graverholt 2014 ¹²²	Not RCT; review
Greer 2012 ¹²³	Intervention incorrect and no outcomes that match protocol
Gregory 2010 ¹²⁴	Not RCT; Cross-sectional study
Gregory 2009 ¹²⁵	Not RCT; retrospective study
Griffiths 2000 ¹²⁸	Not RCT; exploratory analyses
Griffiths 2005 ¹³¹	Not RCT; systematic review- screened for relevant references
Griffiths 2001 ¹²⁷	RCT but not relevant comparison; both arms in-patient care (nurse led versus consultant managed)
Griffiths 2006A ¹²⁶	Not RCT; review
Griffiths 2006 ¹³⁰	Not RCT; review
Griffiths 2000A ¹²⁹	RCT but not relevant comparison (in-patients only)
Gunnell 2000 ¹³²	Not relevant; majority of patients with trauma and elective surgery
Hackett 2002 ¹³³	Not relevant intervention -home based rehab for stroke patients. Study to be considered in community rehab review
Hamlet 2010 ¹³⁴	Not RCT; uses secondary data. Focus is telemedicine
Hannan 2003 ¹³⁵	Not RCT
Hansen 1992 ¹³⁶	Incorrect intervention. The study evaluated a model for follow-up by home visits after discharge from hospital of persons aged 75 years or more.
Hardy 2001 ¹³⁷	Not RCT; description of a service; and mainly trauma patients
Hansen 1992 ¹³⁶	Cochrane excluded list: Hospital at home early discharge (study did not evaluate hospital at home, but a model for follow-up visits at home after discharge from hospital)
Hauser 1991 ¹³⁹	Not RCT; retrospective study
Herr 2012 ¹⁴³	Not RCT; retrospective study
Heseltine 2001 ¹⁴⁴	Not RCT; review on cost
Hernandez 2015 ¹⁴²	Not relevant intervention -community-based integrated care in frail COPD patients. Study included in the Integrated care review
Hill 1978 ¹⁴⁶	RCT but not relevant to today's approach of managing MI as thrombolytic therapy made admission necessary (Cochrane)
Hill 2013 ¹⁴⁵	Incorrect intervention. The study aimed to evaluate the effect of providing tailored falls prevention education for older patients in hospital
Hofstad 2014 ¹⁴⁷	Not relevant intervention. Study included in early supported discharge review
Hudson 2013 ¹⁴⁸	Incorrect intervention; preparation of caregivers for home palliative acre with education and discussion
Hudson 2013 ¹⁴⁹	Incorrect intervention; preparation of caregivers for home palliative acre with education and discussion
Hughes 1990 ¹⁵⁰	RCT but has wrong comparison (not in hospital)
Hunger 2015 ¹⁵¹	Not relevant intervention- nurse based case management for aged myocardial infarction patients. Study to be considered in the nurse led review.
Huo 2014 ¹⁵²	Not RCT; retrospective study. No outcomes of interest
Hwang 2013 ¹⁵³	Not RCT; observational study. Large sample, but set in Taiwan
Indredavik 1999 ¹⁵⁵	Included in community rehab review
Indredavik 2008 ¹⁵⁶	RCT but no relevant outcomes
Jackson 2012 ¹⁵⁷	Not relevant intervention -in-home, tele-rehabilitation programme for

Reference	Reason for exclusion
	intensive care unit survivors. Study to be considered in community rehab review
Jakobsen 2013 ¹⁵⁸	Methodology of RCT only
Jolly 2005 ¹⁶¹	RCT but study aborted prematurely due to language barriers with participants. No data
Jones 1999 ¹⁶²	Costs only
Jones 2014 ¹⁶³	Not RCT; case study with little data
Kenny 2002 ¹⁶⁶	Not RCT and not relevant
Kinley 2014 ¹⁶⁷	Not RCT; retrospective observational study
Konrad 2012 ¹⁶⁸	Not RCT; retrospective study
Koopman1996 ¹⁶⁹	RCT but excluded as home care was self-administered
Kornowski 1995 ¹⁷⁰	Not RCT; observational study
Kortke 2006 ¹⁷¹	Not RCT; open clinical study (non-randomised)
Korzeniowska-Kubacka 2014 ¹⁷²	Not RCT; prospective observational study
Langhorne 2000 ¹⁷⁴	Cochrane systematic review withdrawn from publication and superseded by Shepperd 2008 ²⁷¹
Langhorne 2005 ¹⁷⁵	Not RCT; review
Lappegard 2012 ¹⁷⁶	Not RCT; retrospective study
Last 2000 ¹⁷⁷	Not RCT, service description
Langhorne 2000 ¹⁷⁴	Paper withdrawn from publication
Leon 2011 ¹⁷⁹	RCT, but patient group and outcomes not relevant (stable HIV patients)
Leppert 2014 ¹⁸⁰	Not RCT
Latour 2006 ¹⁷⁸	Not relevant intervention. Study evaluated the impact of post-discharge, nurse-led, home-based case management intervention. Study to be considered in community nurse review
Lewis 2007 ¹⁸²	Not RCT; commentary
Lewis 2011 ¹⁸³	Not RCT; research protocol only
Lewis 2012 ¹⁸⁵	Not RCT; commentary/conceptual paper
Lewis 2013 ¹⁸⁴	Not RCT; case studies without data
Lewis 2013 ¹⁸⁶	Not RCT; propensity matched controls study based on observational study data
Lim 2003 ¹⁸⁷	RCT but not relevant comparison
Linertova 2011 ¹⁸⁸	Not RCT; Systematic review- screened for relevant references
Leung 2015 ¹⁸¹	Incorrect study design- quasi experimental study (RCT evidence available)
Liu 2014 ¹⁸⁹	Not relevant intervention-home-based pulmonary rehabilitation for patients with chronic obstructive pulmonary disease. Study to be considered for community rehab review.
Martin 1994 ¹⁹⁰	Wrong comparison
Mason 2003 ¹⁹¹	Not RCT; description of a service
Mather 1976 ¹⁹²	No description of the type of service patients at home received (excluded by Cochrane too)
Matukaitis 2005 ¹⁹³	Not RCT. Pilot study and no comparison study
Mayhew 2006 ¹⁹⁴	Not RCT; health economics only
Mayo 1998 ¹⁹⁵	Conference abstract of study protocol only; duplicate of full paper Mayo 2000^{196}
McKegney 1981 ¹⁹⁷	No outcomes of interest

Reference	Reason for exclusion
McNamee 1998 ¹⁹⁸	Health economic evaluation
McWhinney 1994 ¹⁹⁹	No outcome data reported. Authors describe the challenges of conducting a trail in this area
Melin 1992 ²⁰⁰	Not relevant: patients with long-term care needs were recruited. Hospital at Home was substitute for long-term care and not necessarily in-hospital
Melin 1993 ²⁰¹	Cost evaluation
Meyer 2009 ²⁰³	Not RCT; case studies
Muijen 1992 ²⁰⁵	RCT but patients treated for acute, severe mental illness (psychiatric ward versus home); not relevant to AME guideline
Murphy 2005 ²⁰⁶	Not relevant intervention -home exercise programme immediately after hospitalisation for an exacerbation of COPD. Study to be considered in the community rehab review.
Mussi 2013 ²⁰⁷	Not relevant intervention-educative nursing intervention composed of home visits and phone calls. Study to be considered for inclusion in community nursing review
Nicholson 2001 ²¹⁵	Health economics only
Nissen 2007 ²¹⁷	Not in English (Danish)
Nordly 2014 ²¹⁸	Protocol only; no study data
Nyatanga2014 ²¹⁹	Not RCT; commentary/conceptual paper
Palmer Hill 2000 ²²⁴	Not relevant: patients recovering from knee replacement
Pandian2013 ²²⁶	Trial register only; no data
Pandian 2014 ²²⁷	Conference abstract
Patel 2004 ²²⁸	Health economic evaluation
Penque 1999 ²³⁰	Not RCT; retrospective study
Pittiglio 2011 ²³¹	Not RCT; not relevant
Plochg 2005 ²³²	Not RCT; process evaluation
Pozzilli 2002 ²³³	RCT BUT not relevant (Multiple Sclerosis patients)
Prior2012 ²³⁴	Not RCT
Puig-Junoy 2007 ²³⁵	Health economic evaluation
Qaddoura 2015 ²³⁶	Systematic review. Checked and ordered relevant references
Ram 2009 ²³⁷	Cochrane review- all 7 studies in the review have been included in our evidence review.
Raphael 2015 ²³⁸	Incorrect study design. Observational study (RCT evidence available)
Richards 1998 ²⁴⁴	Not relevant; majority of patients with trauma and elective surgery
Richards 1998A ²⁴³	Not relevant; correction to excluded trial with majority of patients with trauma and elective surgery
Richardson 2001 ²⁴⁵	Health economic evaluation
Robinson 2009 ²⁴⁶	Not RCT; description of new model of acute care
Rodriguez-Cerrillo 2010 ²⁴⁸	Not RCT; Non-randomised prospective study
Rodriguez-Cerrillo 2012A ²⁴⁷	Not RCT; no comparison group to home treatment
Round 2004 ²⁵⁰	Not RCT; prospective cohort study
Rosbotham-Williams 2002 ²⁴⁹	Not RCT; review
Rout 2011 ²⁵¹	Not RCT; review
Rowley 1984 ²⁵²	Not RCT. No comparison group
Ruckley 1978 ²⁵³	Not relevant: patients following elective surgery

Reference	Reason for exclusion
Rudkin 1997 ²⁵⁴	No service provided in community
Santana 2016 ²⁵⁵	Study considered for inclusion in the community rehab review
Sartain 2002 ²⁵⁶	Paediatric patient population
Saysell 2004 ²⁵⁷	Not RCT; pilot study of intermediate palliative care in care home
Schachter 2014 ²⁵⁸	Not RCT; study protocol only
Scheinberg 1986 ²⁵⁹	RCT but does not state what the control group intervention is
Schneller 2012 ²⁶⁰	Not RCT; case study
Schraibman 2001 ²⁶²	Incorrect intervention. Home versus in-patient treatment for deep vein thrombosis
Schou 2014 ²⁶¹	RCT; but no relevant outcomes
Scott 2010 ²⁶³	Not RCT; literature review
Senaratne 1999 ²⁶⁴	Cost evaluation
Shepperd 2005 ²⁷⁰	Cochrane review updated in 2008 (Shepperd 2008 which is included in our evidence review)
Shepperd2016 ²⁷⁴	Cochrane review- relevant references ordered
Subirana Serrate 2001 ²⁸³	Not RCT; health economics evaluation
Shepperd 1998 ²⁶⁹	Not RCT; systematic review
Shepperd 2005A ²⁶⁶	Not RCT; editorial
Shepperd 2009A ²⁷²	Not RCT; systematic review- screened for relevant references
Shepperd 1998A ²⁶⁷	Costs only; no clinical outcomes
Sidebottom 2015 ²⁷⁵	In-patient care only considered. No alternative.
Sinclair 2005 ²⁷⁶	Not relevant intervention - home-based nurse intervention after suspected myocardial infarction. Study to be considered for community nursing review
Stephenson 1984 ²⁷⁸	Not RCT; conceptual paper
Steventon 2012 ²⁷⁹	Not RCT; retrospective analysis
Stewart 1999 ²⁸⁰	RCT but control group not in hospital.
Stromberg 2003 ²⁸²	RCT but only nurse-led follow up appointments in hospital. No actual community care given
Suijker 2012 ²⁸⁴	Protocol only; incorrect intervention
Suwanwela 2002 ²⁸⁵	RCT but not comparable to UK setting as home treatment was managed by Red Cross Volunteers and family members (Thailand)
Teng 2003 ²⁸⁷	Health economic evaluation
Tibaldi 2004 ²⁹⁵	RCT but no relevant outcomes (carer stress data incomplete)
Tistad 2015 ²⁹⁷	Non-RCT; observational
Thomas 1999 ²⁹⁰	conference abstract
Thorne 2001 ²⁹¹	Not RCT; service description
Trappes-Lomax 2006 ²⁹⁸	RCT but comparison group not appropriate; did not receive 'usual' hospital care.
Upton 2014 ²⁹⁹	No RCT; not relevant
Utens 2010 ³⁰¹	Study protocol of RCT only
Walshe 2010 ³⁰⁸	Not RCT; review of qualitative papers
Wakefield 2008 ³⁰⁷	RCT but all self-care; wrong comparison
Widen Holmqvist 1996 ³¹⁰	Health economic evaluation
Widen Holmqvist 1995 ³⁰⁹	Not RCT; observational study

Reference	Reason for exclusion
Widen-Holmqvist 1998 ³¹¹	Superseded by Thorsen 2005 ²⁹³ , 2006 ²⁹⁴ and Von Koch 2000 ³⁰⁶ ,2001 ³⁰⁵
Winkel 2008 ³¹⁵	Not RCT; systematic review- screened for relevant references
Wolfe 2000 ³¹⁶	RCT but excluded from Cochrane because intervention does not substitute for inpatient care; not valid comparison
Woodend 2008 ³¹⁷	RCT but wrong control group; both at home with no actual care provided.
Woodhams 2012 ³¹⁸	Not RCT; literature review
Young 2003B ³²⁰	Not RCT; audit
Young 2005B ³²¹	Not RCT; quasi-experimental study
Young 2010B ³¹⁹	RCT but not relevant outcomes
Young 2010 ³²³	Incorrect intervention; not palliative
Ytterberg 2009 ³²⁴	conference abstract

Appendix H: Excluded economic studies

Table 14: Studies excluded from the economic review

Reference	Reason for exclusion	
Step-up/step-down		
Armstrong 2008 ¹⁷	This study was selectively excluded as it was a partial economic evaluation only looking at costs, based on non-randomised, non-UK evidence. Given that RCTs and UK evidence were included in the review it was felt more applicable evidence was available to inform the review.	
Kameshwar 2016 ¹⁶⁵	This study was selectively excluded as it was a partial economic evaluation only looking at costs, based on non-randomised non-UK evidence. Given that RCTs and UK evidence were included in the review it was felt more applicable evidence was available to inform the review.	
O'Reilly 2006 ²²¹	This study was assessed as partially applicable with minor limitations. However, given that a more applicable UK analysis by O'Reilly 2008 ²²⁰ was available, this study was selectively excluded.	
Palmieri2013 ²²⁵	This study was selectively excluded as it was a partial economic evaluation only looking at costs, based on non-randomised non-UK evidence. Given that RCTs and UK evidence were included in the review it was felt more applicable evidence was available to inform the review.	
Raphael 2005 ²³⁹	This study was assessed as partially applicable with very serious limitations. The study was a partial economic evaluation only looking at costs, based on non-randomised, observation evidence of a very small cohort of patients.	
Virtual wards		
Lewis 2013 ¹⁸⁶	This study was assessed as partially applicable with serious limitations. The study is a case-control comparative costing study. QALYs were not used as an outcome and the follow-up was very short (6 months) and does not capture all the difference in costs. The intervention as defined by the study protocol was virtual wards, however, the authors report that after the initial pilot, the service delivered was actually case management rather than virtual wards, so it was difficult to ascertain the nature of the intervention. The comparator used for the controls was not clearly specified.	