Slides for projector and public – contains noACIC

Committee presentation

Guselkumab for treating moderate to severe plaque psoriasis

1st Appraisal Committee meeting - FTA

Committee B

Chair: Sanjeev Patel

NICE technical team: Orsolya Balogh, Ian Watson

ERG: Warwick Evidence

1 February 2018

Key issues

- This topic is proposed as an FTA using cost comparison method
 - Considered if the technology provides similar/greater benefits at similar/lower cost vs a NICE-recommended comparator
- Does the committee agree that the clinical evidence shows that guselkumab provides similar or greater benefits vs the comparators?
 - Head-to-head: vs adalimumab
 - NMA: vs TNF-alpha inhibitors, ustekinumab, secukinumab, ixekizumab
- Which cost analysis is most relevant for decision-making?
 - Simple comparison of annual costs
 - Company analysis (assuming similar effectiveness) vs adalimumab and ustekinumab
 - ERG exploratory analysis (using NMA effectiveness estimates)
 - vs adalimumab and ustekinumab
 - vs other comparators (including ixekizumab)

Decision problem – population

Company focuses on narrower population than scope and MA - reflects likely position in clinical practice

MA*: "for the treatment of Company's decision moderate to severe problem: adults for whom plaque psoriasis in non-biologic systemic adults who are treatment or phototherapy candidates for is inadequately effective, systemic therapy" not tolerated or contraindicated **NICE scope**: "adults Proposed as an alternative to with moderate to biologicals severe plaque psoriasis"

- ERG comment: Company's decision problem is relevant to clinical practice
- Previous appraisals of psoriasis included broad patient populations in the scope, but recommendations were restricted based on the expected use of biologicals

1st

Topical therapy corticosteroid, vitamin D, vitamin D analogues, coal tar

2nd

3rd

4th

Phototherapy

ultraviolet B (narrow and broad band), psoralen + ultraviolet A [PUVA]

> Systemic non-biological therapy methotrexate, ciclosporin, acitretin

Company's positioning of guselkumab

Systemic biological therapy

Severe (PASI ≥10 & DLQI >10)

adalimumab (TA146)

etanercept (TA103)

ixekizumab (TA442)

secukinumab (TA350)

ustekinumab (TA180)

Very severe

(PASI ≥20 & DLQI >18)

infliximab (TA134)

May be used in sequence



Guselkumab for moderate to severe psoriasis?

Proposed as an alternative to systemic biologicals

Severe (PASI ≥10 & DLQI > 10apremilast (TA419) dimethyl fumarate (TA475)

IL-17 inhibitor IL-12/IL-23 inhibitor PDE-4 inhibitor Th1 and Th17 → Th2

Best supportive care

Intervention and comparators

	Intervention: Guselkumab	Comparators: Systemic biological therapies
Mechanism of action	Interleukin (IL)-23 inhibitor	TNF-alfa inhibitors (etanercept ¹ , infliximab ² , adalimumab ³) IL12/23 inhibitor (ustekinumab ⁴) IL-17 inhibitors (secukinumab ⁵ , ixekizumab ⁶)
Indication	MA: moderate to severe plaque, in candidates for systemic therapy	 MA: moderate to severe plaque psoriasis, if: other systemic therapies unsuitable (1,2,4) candidate for systemic therapy (3,4,6)
	Company proposal: patients for whom systemic biologic therapy is suitable	 NICE recommendation: severe disease* that has not responded to standard systemic therapies stop if insufficient response at 12–16 wks
Admin schedule	Induction: injections at wks 0 and 4 Maintenance: every 8 wks	Depending on drug: Induction: injection schedule over 12–16 wks Maintenance: every 1–12 wks

- Company presented *clinical comparison* vs all biologicals; and *cost comparison* vs adalimumab and ustekinumab
- *PASI ≥10, DLQI ≥10

Market share – subcutaneous biologicals 2014–2017



- Adalimumab has a falling market share
- Ustekinumab has a reasonably constant market share over the period
- Secukinumab has a strongly growing market share

Comparators: NICE technology appraisals

		<u> </u>	
Guidance	TA103: etanercept TA134: infliximab	TA146: adalimumab TA180: ustekinumab	TA350: secukinumab TA442: ixekizumab
Clinical effectiveness	 Key outcomes: PASI response rates (PASI75§), DLQI TA442: PASI75 rates for comparators were 41–82%⁺ Ixekizumab was more effective than adalimumab and ustekinumab; similar to infliximab and secukinumab 		
Economic modelling	 State transition models based on PASI response rates Patients with PASI75 response after induction continue to maintenance Utilities based on PASI responses 		

per year generally accepted by committee

• Long-term discontinuation during maintenance at fixed rate: 20%

Consideration given to sequences of biologicals – sequencing analyses were uncertain, decisions primarily based on comparison of pairwise ICERs
 Most plausible ICERs have not been precisely defined

effectiveness

ustekinumab and adalimumab"
 TA350 and TA442: ICERs likely to be in line with other recommendations

TA180: "no robust difference in cost effectiveness between

[§]PASI 75: proportion achieving ≥75% improvement in baseline PASI score ⁺Etanercept and secukinumab respectively; results 7 for ixekizumab were confidential

Clinical effectiveness evidence

3 Phase III randomised controlled trials – adults with psoriasis

VOYAGE-1VOYAGE-2

placebo and active controlled (<u>adalimumab</u>) trials + open-label extension

NAVIGATE

trial of switching to guselkumab vs ustekinumab after inadequate response to ustekinumab

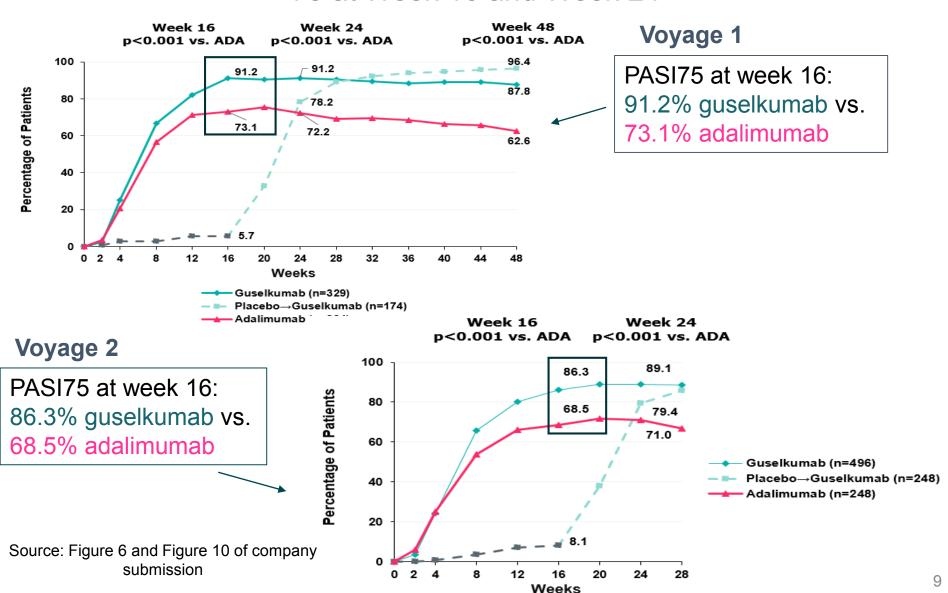
Trial populations:	VOYAGE-1 <i>n=836</i>	VOYAGE-2 <i>n</i> =992	NAVIGATE n=268
Mean age (yrs)	44	43	44
Sex (% men)	72%	70%	68%
Mean duration of psoriasis	18 yrs	18 yrs	17 yrs
Prior biological treatment	21%	21%	22%

Network meta-analysis (NMA) – 45 randomised controlled trials

- Random effect model, adjusted for placebo response rate
- 2 sets of analyses: Full (all possible biologicals, including unlicensed) and restricted (only comparators in the decision problem)
 - Presented efficacy and safety outcomes
 - ERG considered the 'restricted NMA' to be more appropriate than the 'full NMA' and consistent with the final scope

PASI75 results of VOYAGE 1, VOYAGE 2

Guselkumab is more effective than adalimumab measured by PASI 75 at Week 16 and Week 24



NMA results - Pairwise comparison, baseline risk-adjusted

Guselkumab is more effective than other systemic biological agents except ixekizumab

Guselkumab has similar safety profile compared with other biologicals

	PASI 75 response (%)	Risk Ratio* (95% Crl) Guselkumab vs. comparators
Guselkumab		
Adalimumab		1.24 (1.18–1.32)
Ustekinumab 45mg		1.27 (1.18–1.37)
Etanercept QW		2.40 (1.95–2.98)
Secukinumab		1.07 (1.01–1.13)
Ixekizumab		0.98 (0.93–1.02)
		* Values >1 favour guselkumab

- Efficacy NMAs show that guselkumab is more effective than anti-TNF, ustekinumab and secukinumab, and similar to ixekizumab
- Safety NMAs show that guselkumab has a similar safety profile to other biologicals, regardless of treatment class

ERG review Clinical effectiveness evidence

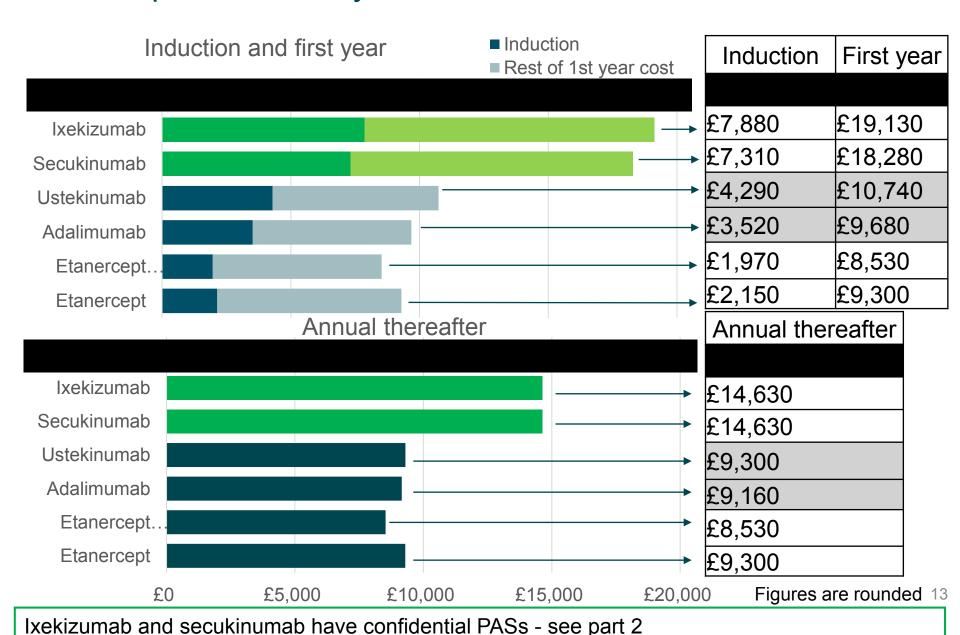
- Trials included a proportion of people (21%) who had previously received biological treatment
 - Adequately reflect the NHS population and the expected use of guselkumab
 - Comparator (adalimumab) appears to be less effective than anti-IL drugs
 - head-to-head comparisons of guselkumab with more effective biologicals not yet available
- NMA: ERG considered the analysis to be good quality, and the results were broadly consistent with previous NICE technology appraisals
 - Some queries were raised, but their impact on the results was expected to be minimal
- Longer term real-world data on effectiveness and safety is lacking for the newer anti-IL agents (guselkumab, ixekizumab, secukinumab)

Additional considerations Expert submissions

- 'Antagonism of the IL23 pathway represents a step-change in the management of...moderate-to-severe psoriasis'
- 'Newer biological agents have been welcomed, and provide people with more convenient therapy'
 - Highlighted that people who have lack of efficacy, drug resistance or failures have a particular need for new treatments
- 'Hoped that [guselkumab] would provide improved clearance... Patients want to see clearance of all signs and symptoms of psoriasis'
- 'Guselkumab is highly effective drug as shown by the clinical trial program. It is statistically superior to adalimumab and also works in patients better than ustekinumab'
- 'Given it is highly effective in clinical trials AND has the inherent advantage of infrequent dosing versus IL-17s and adalimumab it is likely, that once is safety is established in the real world, it will be used early in the biologicals treatment pathway'
- 'Adverse events are very low'
- 'It is likely that guselkumab, being dosed every 8 weeks, will also show the same beneficial persistence [as ustekinumab] in the medium- to long-term'
- 'This is why in my opinion guselkumab with its dosing advantage becomes an important drug for the coming years'

CONFIDENTIAL

Comparison of 1st year and maintenance annual costs



Cost comparison analysis

- Company presented a cost comparison analysis comparing guselkumab with adalimumab and ustekinumab
 - Adalimumab and ustekinumab are the most widely prescribed biologicals with and and of the market respectively
- Assumed that people stop treatment if their disease does not respond sufficiently (PASI75) at week 12 –16 (per NICE stopping rules)
- Assuming similar efficacy across treatments: of patients have PASI75 response and continue therapy after induction
- Long-term discontinuation rate: 20% for all treatments (consistent with previous STAs)
- <u>5-year</u> time horizon
- Company also presented a sequencing analysis, modelling costs for 3 sequences of biologicals
 - ERG highlighted significant limitations in the analysis
 - Full analysis of treatment sequences is not feasible within FTA cost comparison

Company's cost comparison analysis

- Total costs of treatment
 - Over 5 years
 - Taking into account discontinuation after induction treatment failure (assuming similar effectiveness) and long-term discontinuation



	Total cost	Difference vs guselkumab
Guselkumab		
Adalimumab	£25,790	
Ustekinumab	£27,930	

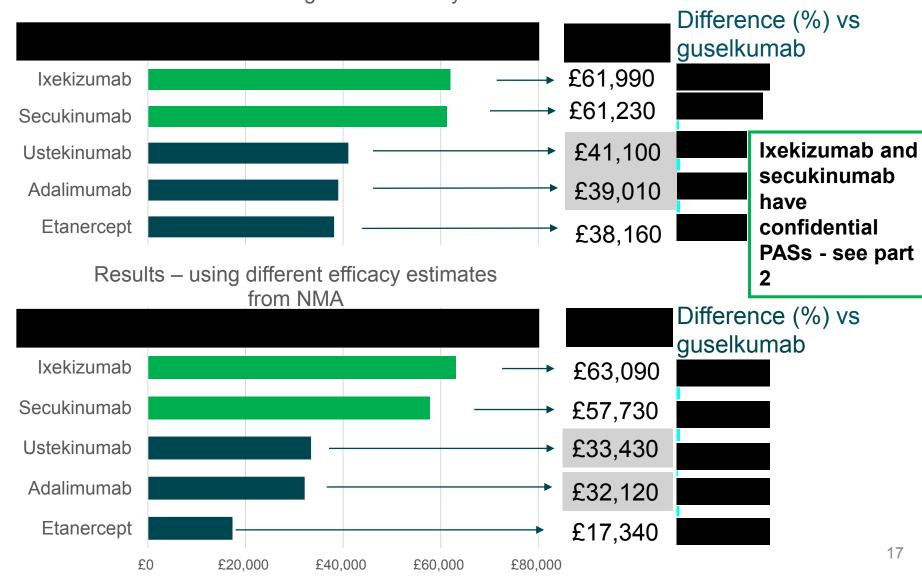
Figures are rounded 15

ERG's review Cost comparison analysis

- ERG commented that assuming similar efficacy (PASI75 response) is inappropriate
 - Statistically significant differences between treatments
 - Influences treatment duration and hence cost to NHS
- ERG therefore presented an exploratory analysis:
 - Based on PASI75 results from NMA
 - Including
 of biologicals
 - Including all sub-cut biologicals as comparators
 - Corrected errors in company modelling
 - Time horizon: <u>10 years</u>
 - ERG also presented scenario analyses (time horizon, long-term discontinuation); see ERG report section 4

ERG exploratory analysis, 10 year costs

Results – assuming similar efficacy



ERG review: additional comments

- Company analysis focuses on adalimumab and ustekinumab although most commonly prescribed, adalimumab market share is declining so may be less relevant
 - Applying the central NMA estimates → guselkumab is more effective and than adalimumab and ustekinumab
- Scenario analysis includes remaining comparators
 - Secukinumab has a reasonable and growing market share may be displaced by guselkumab
 - Ixekizumab appears to be the most effective biological, and guselkumab is similarly effective
 - Although market share is currently low, may be expected to increase supported by clinical expert submissions
 - In a full model, QALY gain would be expected to be similar for guselkumab vs ixekizumab – decision would likely come down to comparison of costs

Overview of technical team assessment

Decision problem: Adequate, potentially suitable for cost comparison FTA

- Population is narrower than the scope but consistent with previous appraisals
- Compared with relevant NICE-recommended comparators

Clinical evidence: Likely to provide similar or greater benefits vs comparators

 Head-to-head trial and NMA: greater effectiveness than most biologicals, similar to ixekizumab

Economic evidence: Simple comparison of annual costs or ERG cost comparison with ixekizumab may be sufficient for decision-making

- Simple comparison of annual costs may be sufficient for decision-making
- Company cost comparison (assuming similar efficacy): guselkumab is than ADAL,
 than USTE
- ERG highlights that greater effectiveness would influence cost
 - Guselkumab appears more effective and USTE (
 - Comparison with ixekizumab (to which guselkumab is similar in effectiveness)
 may be relevant (see confidential appendix)

Key issues and possible recommendations (1)

- This topic is proposed as an FTA using cost comparison methods
 - Considered if the technology provides similar/greater benefits at similar/lower cost vs a NICE-recommended comparator
- Does the committee agree that the clinical evidence shows that guselkumab provides similar or greater benefits vs the comparators?
 - Head-to-head: vs adalimumab
 - NMA: vs TNF-alpha inhibitors, ustekinumab, secukinumab, ixekizumab
- Which cost analysis is most relevant for decision-making?
 - Simple comparison of annual costs
 - Company analysis (assuming similar effectiveness) vs ADAL and USTE guselkumab is than ADAL and than USTE
 - ERG exploratory analysis (using NMA effectiveness estimates)
 - vs ADAL/USTE guselkumab is
 - vs other comparators (including IXEK) similarly effective, costs based on comparator PASs - costs including all PASs to be shown in Part 2

Key issues and possible recommendations (2)

- In light of the above, should guselkumab be recommended?
 - Consistently with previous NICE recommendations
 - Severe disease that has not responded to standard systemic therapies, stop if insufficient response at 12–16 wks
 - Including standard FTA statement
 - "If patients and their clinicians consider both <the technology and comparators> to be suitable treatments, the least costly should be used"

Lower benefits, higher costs:
do not recommend

Cost-utility analysis (STA)

Cost-utility analysis (STA)

Cost-utility analysis (STA)

Cost-utility analysis (STA)

Cost-utility analysis (STA)