Enzalutamide for non-metastatic hormonerelapsed prostate cancer [ID1359]

- 2nd appraisal committee meeting

Committee B, 19th February 2019 (previous meeting December 2018)

Chair: Amanda Adler

ERG: Aberdeen Health Technology Assessment Group

NICE technical team: Adam Brooke, Ahmed Elsada, Nicole Elliott Company: Astellas

© NICE 2019. All rights reserved. Subject to notice of rights. The content in this publication is owned by multiple parties and may not be re-used without the permission of the relevant copyright owner.

Recommendation in Appraisal Consultation Document (ACD)

'Enzalutamide is <u>not recommended</u>, within its marketing authorisation for treating high-risk hormone-relapsed non-metastatic prostate cancer in adults.'

Enzalutamide (XTANDI[®], Astellas)

Mechanism of action	 Androgen receptor signalling inhibitor
Marketing authorisation	 "Treatment of adult men with non-metastatic castration- resistant* cancer" (September 2018)
Administration and dose	 40mg taken orally 4 times daily (160mg)
List price	 £2,734.67 per pack of 112 capsules (annual cost of treatment approximately £35,670) A confidential discount to the list price has been agreed
Other indications	 "Treatment of adult men with metastatic castration resistant prostate cancer who are asymptomatic or mildly symptomatic after failure of androgen deprivation therapy in whom chemotherapy is not yet clinically indicated" "Treatment of adult men with metastatic castration resistant prostate cancer whose disease has progressed on or after docetaxel therapy"

*Note: hormone-relapsed is updated terminology

Treatment Pathway

NHS: Use abiraterone OR enzalutamide, not both, only once

	Hormone sensitive	Н	ormone relapse	ed
Non-metastatic	ADT	AD	Т	
	Radical therapy (surgery or radiotherapy)	E	nzalutamide + Al	OT?
Metastatic	ADT	Abiraterone	Docetaxel	Abiraterone
	Docetaxel + ADT	Enzalutamide		Enzalutamide
		Watchful waiting		Cabazitaxel
	Abiraterone + ADT (<i>ongoing</i> <i>appraisal</i>)	Chemotherapy not yet indicated	Chemotherapy indicated	Radium 223* Post-docetaxel *bone metastasis only

Decision Problem

Population	<u>High risk</u> non-metastatic hormone-relapsed prostate cancer	'High risk' of defined by the
Intervention	Enzalutamide + androgen deprivation therapy (ADT)	as: • an absol
Comparator	Androgen deprivation therapy	specific a (PSA) lev
Outcomes	 Metastasis-free survival*^ Time to prostate-specific antigen progression Overall survival* Time to stopping treatment* 	ng/mL or a PSA do of 10 mo less.
	 Adverse effects of treatment* Health-related quality of life* 	Committee: definition do match what considered b

*Used in the economic model

^ progression-free survival with metastasis as only measure of progression 'High risk' of metastasis defined by the company as:

- an absolute prostate specific antigen (PSA) level of 2 ng/mL or more
- a PSA doubling time of 10 months or less.

Committee: company's definition does not match what is considered high risk in clinical practice, but this is not expected to affect the generalisability of trial results

Professional group comments

Current treatment options

 Clinicians continue to offer ADT even after hormone-relapse because stopping would increase testosterone and decrease time to metastasis

Clinical need

- Unmet need for treatment that improves metastasis free survival, but very few patients now in this group because:
 - Fewer patients develop hormone-relapsed disease before metastasis because clinicians are starting fewer people on ADT
 - Fewer patients without metastatic disease and more patients with metastatic disease because improved imaging diagnoses metastatic disease earlier

Treatment benefit

- · Enzalutamide delays onset of metastasis but does not increase overall survival
- Does not show that enzalutamide delays decrease in quality of life
- No clear benefit from moving enzalutamide from metastatic to non-metastatic setting

Summary of clinical evidence

PROSPER

Randomised placebo-controlled trial

Population

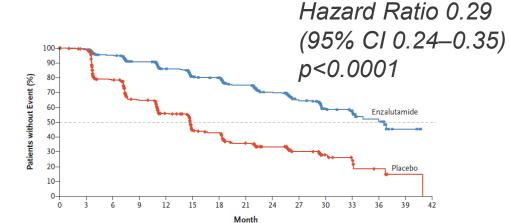
- High risk non-metastatic hormonerelapsed setting
- ECOG Performance Scores 0-1

Treatment arms

- Enzalutamide + ADT (n=933)
- Placebo + ADT (n=468)

Outcomes:

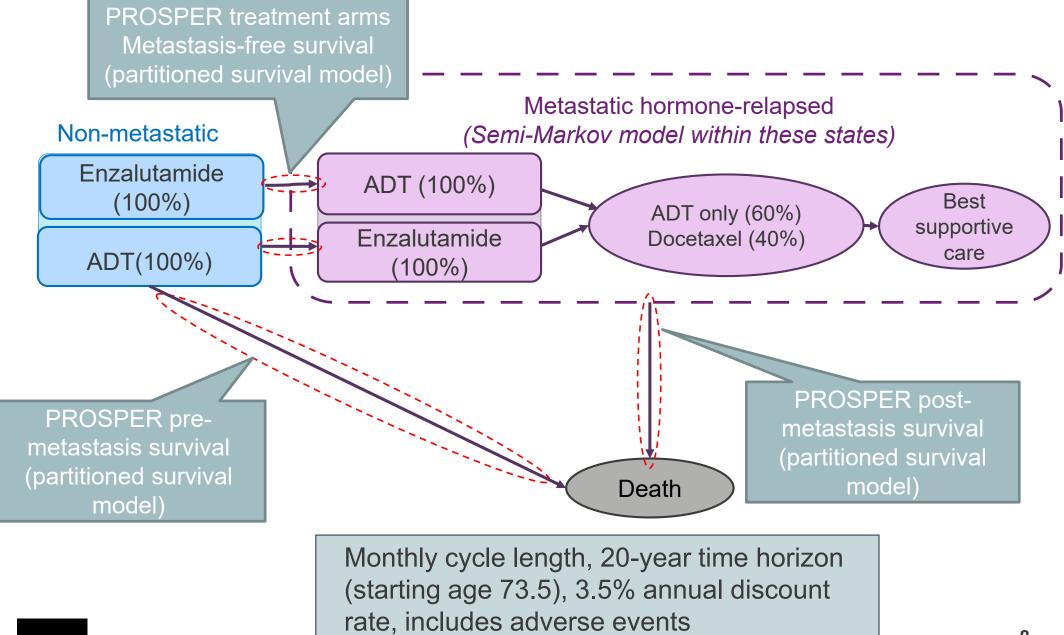
- Metastasis-free survival (primary)
- Overall survival
- Quality of Life
- Safety data



Metastasis-free survival: enzalutamide delays metastasis by <u>22 months</u> versus placebo

Overall survival: data immature, and no evidence that enzalutamide delays death versus placebo

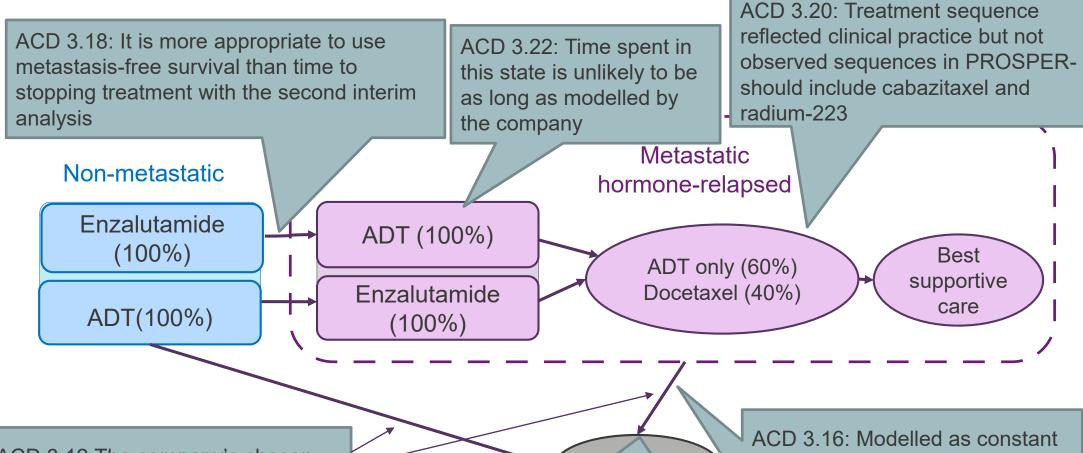
Company model: Semi-Markov partitioned survival model



Committee conclusions - clinical

Торіс	Committee conclusions	ACD
Treatment Pathway	New position in treatment pathway. Using enzalutamide at an earlier position in treatment pathway would mean it would not be an option later	3.1
Relevant comparators	Androgen Deprivation Therapy (ADT) is standard of care	3.3
Population	High risk. Company criteria do not match what is considered high risk in clinical practice – PSA doubling less than 6 months	3.4
Trial population	Generalisable to the UK population	3.6
Primary outcome	Enzalutamide increases metastasis-free survival	3.7
Overall survival	No evidence that enzalutamide confers benefit. Kaplan-Meier	3.8,
	data show divergence	3.9
	Enzalutamide may be less effective if used earlier in treatment pathway than if used later	
Subsequent treatments	Confound overall survival – company should have adjusted for effect of subsequent treatments	3.10
Quality of life	Not enough evidence to show enzalutamide has a benefit compared to placebo at 22 months	3.11

Committee conclusions - cost



ACD 3.12:The company's chosen structure meant that the company had to break down the already uncertain outcome of overall survival into death before or after metastasis – unnecessarily added uncertainty

ACD 3.15: Post-metastasis survival did not reflect randomised groups and was prone to selection bias because most patients in the ADT arm, but only half of those in the enzalutamide arm, developed metastasis ACD 3.16: Modelled as constant from any of these states – implausible and disproportionately affects the ADT arm (in which patients move faster to the metastatic state)

ACD Consultation

Contributing consultation comments

- Company (Astellas):
 - Do not present new analysis
 - No new patient access scheme
 - Respond to ACD comments
- Professional Groups:
 - National Cancer Research Institute Prostate Clinical Studies Group

Overall survival data maturity – company response to ACD

ACD committee conclusion:

 'overall survival data presented by the company were immature, and provided too few deaths to detect a statistically significant difference between treatment arms.'

Astellas:

- PROSPER was powered for its primary endpoint metastasis-free survival
- Elderly population may die from natural causes or unrelated comorbidities before their cancer – it is challenging to demonstrate a statistically significant benefit
- Strong scientific rationale for why delaying metastasis can only have a positive impact on patients' quality of life and the risk of cancer-related death
- A meta-analysis with apalutamide shows 'statistically significant overall survival benefit' - 'This supports the view that there have not yet been enough OS events in the individual studies'
- Has committee seen new evidence to change its view that data are immature and that enzalutamide prolongs life when offered in non-metastatic disease?

Enzalutamide relative efficacy – company response to ACD


- 'enzalutamide may be less effective with respect to overall survival when used earlier in the treatment pathway, both absolutely and relatively.'
 - Astellas: cites New England Journal of Medicine editorial-
 - "Despite the high rates of subsequent therapy, both trials showed improvements in all secondary end points"
 - N.B. overall survival was a secondary endpoint, but data did not show an increase in survival
 - "The benefit—risk evaluation suggests that treatment with either drug (enzalutamide or apalutamide) is better than waiting until the appearance of metastases"
 - Professional Group:
 - 'the absolute benefit of enzalutamide appears to be more, not less, if the drug is given later'
 - No evidence that suggests benefit of enzalutamide is greater if used earlier in the pathway. There is such evidence for Abiraterone and Docetaxel, so we may have said that for other similar drugs, earlier appears to be better.'

Subsequent treatments – company response

ACD committee conclusion:

- 'company should have adjusted for the effect of the subsequent treatments not available in the NHS and for which there is evidence of a survival benefit.'
 - Astellas: Insufficient evidence that sequential use of enzalutamide and abiraterone have additional survival benefit. "Limited to <7% of patients in enzalutamide arm at time of first interim analysis"
 - N.B. At second analysis of patients have sequential enzalutamide or abiraterone
 - For percentages of those that discontinue treatment, see graph below.
 - Therefore, we believe that it is unlikely that subsequent treatments had a meaningful impact on overall survival – should not be adjusted for

All subsequent treatments of patients who stop treatment



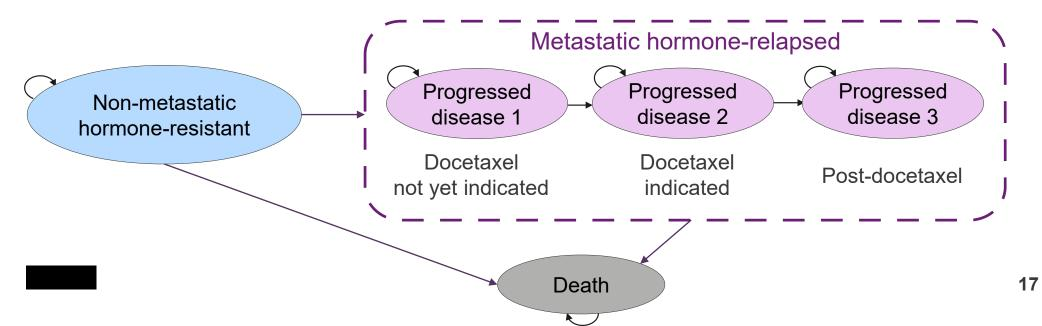
Health-related quality of life – company response

- 'there was not enough evidence from PROSPER to show that enzalutamide improved quality of life compared with placebo after 22 months' follow-up.'
 - Astellas: Patients are generally asymptomatic until metastasis, prolonging the period before metastases develop delays deterioration rather than improving quality of life.
 - 'Although enzalutamide was used as an add-on to ADT, it did not have a negative impact on overall quality of life'
 - 'It significantly delayed time to deterioration of several subscales of the patientreported outcome questionnaires' (shown below)
 - N.B. time to deterioration of quality of life not used in modelling model assumes utility increase

Instrument	Median time, months [95%CI]		Hazard Ratio [95% CI]
mstrument	Enzalutamide	Placebo	Enzalutamide vs placebo
EQ-VAS			0.75 [0.63, 0.90]

Model structure – company response

- 'model structure chosen by the company introduced additional uncertainty.'
- *'company should have at least validated the output against a 3-state partitioned model.'*
 - 3-state partition model is not useful for early-stage disease, Markov provides flexibility
 - TA377: 'survival in each state is likely to differ' same rationale for this point in the pathway. Markov approach allows modelling different survival rates for each state
 - Results of single overall survival curve scenario #7 are expected to produce similar results to a partitioned survival model (analysis not provided)
 - ERG comment on scenario #7: Likely to be true but remains problematic because it uses immature OS data with a sizeable extrapolated benefit in favour of enzalutamide



Data available from PROSPER – company response

- 'More appropriate to use metastasis-free survival than time to stopping treatment.'
- 'More appropriate to use data from the second interim analysis.'
 - Astellas: Individually, both statements are logical. However, they are not structurally independent so there are methodological problems to mixing data from two different data cuts.
 - Maintain that first interim analysis should be the base case

	Overall survival	Metastasis-free survival
Company base case	Interim analysis 1 (pre-/post- metastasis survival)	Final analysis 1 (data not available from time of second interim analysis)
Committee preference	Interim analysis 2 (pre-/post- stopping treatment survival)	Final analysis 1
Company alternative preference	Interim analysis 2 (pre-/post- stopping treatment survival)	Time to stopping treatment (proxy) from interim analysis 2

ERG comment – Data available from PROSPER

- 'More appropriate to use metastasis-free survival than time to stopping treatment.'
- 'More appropriate to use data from the second interim analysis.'
- Company are correct to note ERG were cautious about combining metastasis-free survival data from 1st interim analysis with survival data from second interim analysis.
- However, the ERG has a preference towards this analysis because:
 - It uses more robust measure of progression to metastasis
 - It generates a more modest survival benefit compared to the base case (appropriate given the lack of significant difference between the two treatment arms)
- Time to stopping treatment is only a proxy for metastasis which may be susceptible to bias, patients that are more likely to discontinue placebo then the curves will overestimate the rate of progression to metastasis in the placebo + ADT group.

Model output – predicted survival does not match overall survival

ACD committee conclusion:

- 'Disconnection between observed and modelled overall survival data.'
 - All parametric curves fitted to PROSPER patient-level data and extrapolated used NICE DSU guidance.
 - Placebo + ADT post-metastasis survival arm has been externally validated from overall survival data from PREVAIL trial
 - ERG comment : Not appropriate to use PREVAIL to guide extrapolation of placebo arm because PREVAIL represented an enzalutamide naïve cohort

Observed survival

Predicted survival by model