Public observer slides – ACIC information redacted

Cabozantinib for previously treated ACIC information of the contraction of the contractio

Technology appraisal committee D [11 May 2023]

Chair: Stephen Smith

External assessment group: ScHARR

Technical team: Rachel Ramsden, Caron Jones, Jasdeep Hayre

Company: Ipsen

© NICE 2023. All rights reserved. Subject to Notice of rights.

Background on thyroid cancer

Causes

Often unknown, but risk factors include age, genetics and exposure to risk factors

Epidemiology

~3,900 new thyroid cancer cases/year in UK; median age of diagnosis is 45-49 years

Diagnosis and classification

 Differentiated thyroid cancer is most common form, accounting for ~90-95% of all diagnosed cases

Treatment options

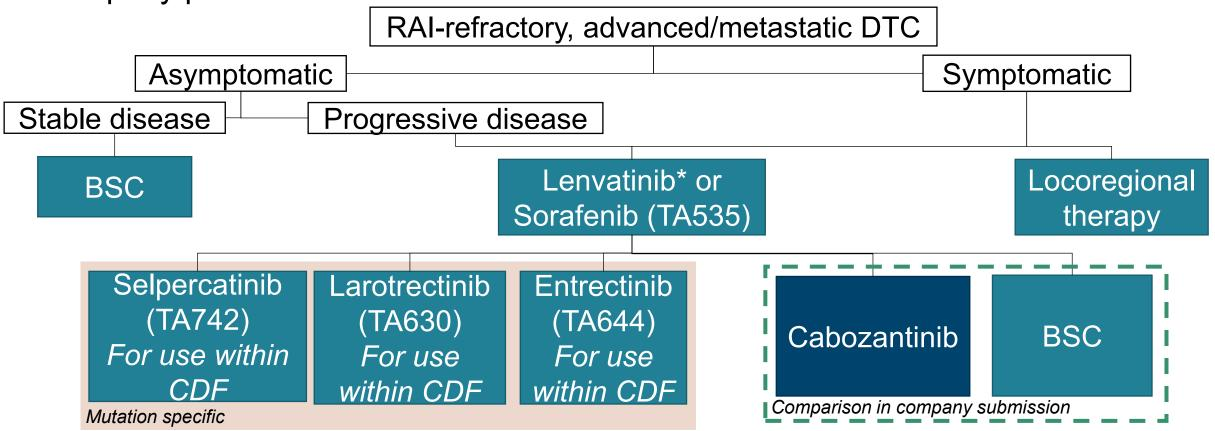
 No active treatment currently available for previously treated DTC unsuitable for or refractory to RAI





Treatment pathway

Company positions cabozantinib as 2L treatment

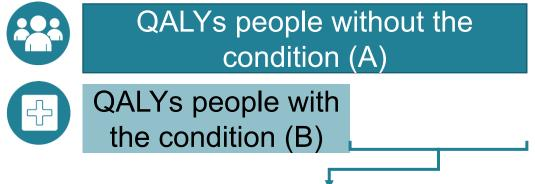


*Some clinicians offer continued lenvatinib after progression but comparison to cabozantinib not included in final NICE scope or original company submission. EAG considers there to be insufficient evidence to inform a reliable comparison



QALY weightings for severity

New severity modifier calculations and components:



Health lost by people with the condition:

- Absolute shortfall: total = A B
- Proportional shortfall: fraction = (A B) / A

QALY weight	Absolute shortfall	Proportional shortfall
1	Less than 12	Less than 0.85
X 1.2	12 to 18	0.85 to 0.95
X 1.7	At least 18	At least 0.95

•	*Note: The QALY weightings for severity are applied based on whichever of absolute or
	proportional shortfall implies the greater severity. If either the proportional or absolute
	QALY shortfall calculated falls on the cut-off between severity levels, the higher severity
	level will apply

Draft guidance 3.11: Committee concluded that the severity weight of 1.2 applied to the QALYs was appropriate

Draft guidance

Recommendation (routine use): Cabozantinib is not recommended, within its marketing authorisation, for treating locally advanced or metastatic DTC that is unsuitable for or refractory to RAI, and that has progressed after systemic treatment, in adults **Why the committee made this decision:**

- Effect of cabozantinib on OS is uncertain (DG 3.4)
- Uncertain if OS modelling extrapolations done by the company or EAG reflected the true long-term benefit of cabozantinib on OS (DG 3.7)
- ICER for committee's preferred assumptions was at higher end of range considered to be a cost-effective use of NHS resources. Committee preferred to see it towards lower end of the range, because of the uncertainty

Recommendation (managed access): Managed access could not be considered Why the committee made this decision:

 Company not planning further data collection from COSMIC 311 and so did not submit an application for managed access (DG 3.15)

Consultation responses received from Ipsen (company) and NCRI-ACP-RCP-RCP-RCR (professional group)

NICE

Summary of NCRI-ACP-RCP-RCR response

Theme	NCRI-ACP-RCP comments
Reduction in symptoms and healthcare resource use at 2L	 COSMIC-311 demonstrated significant PFS in 2L Patients who progress on 1L treatment are more likely to develop symptoms that will require courses of radiotherapy, admission to hospital, and input from supportive care clinics Treatment with cabozantinib after 1L treatment may therefore alleviate these symptoms and in turn reduce the burden on other healthcare services
CDF	 Understand it is very difficult to comment on any benefit in OS and, consequently, cost effectiveness due to discontinuation of COSMIC-311 follow up If NICE approved cabozantinib in the CDF, more data could be collected to help address this uncertainty



Addressing committee's preferred assumptions (DG 3.14)

Theme	Committee's preferred assumption	Company's DG response model	Aligned?
COSMIC-311 population	2L subgroup	2L subgroup	Yes
OS models	Exponential	Blended survival	No
Health state utility	PF: COSMIC-311 () PD: unadjusted Fordham et al. (0.50)	PF: COSMIC-311 () PD: COSMIC-311 ()	No
TTD model	Weibull	Weibull	Yes
Cabozantinib cost adjustment	Compliance	RDI	No

Committee's preferred deterministic ICER = £28,200/QALY gained (including 1.2 QALY weighting)

Summary of company DG response and EAG critique (1/4)

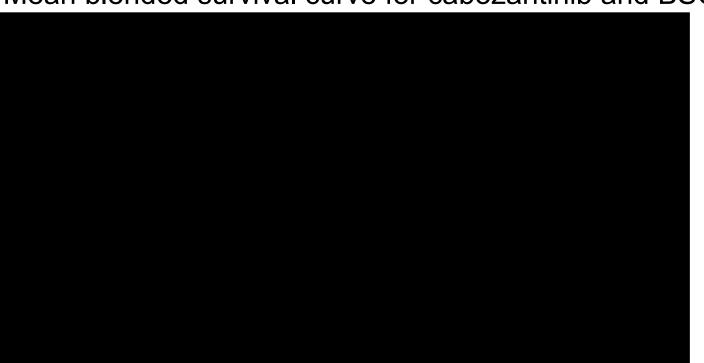
DG section	Company comments	EAG comments
3.2 - continued lenvatinib post- progression	 Explored the addition of a continued lenvatinib cost applied to the BSC arm for 4 cycles (TTD curve followed PFS curve) in scenario analysis 	 Analysis does not consider additional health gains that continued TKI therapy after progression may provide Analysis is likely biased in favour of cabozantinib and should be disregarded

Summary of company DG response and EAG critique (2/4)

DG section	Company comments	EAG comments		
3.7 – modelling OS	 Included blended survival analysis (2L) for both the cabozantinib and BSC arms in new base case Reduces uncertainty Closer to expert estimates for both cabozantinib and BSC, than exponential parametric curve (no blended analysis) 	 Blended model not a good fit to RPSFT-adjusted OS data Unsure if implemented correctly Blended model does not reduce uncertainty Substantial uncertainty around OS gains cannot be resolved without additional data collection Maintains none of the analyses presented by the company or EAG are ideal OS benefit for cabozantinib highly uncertain 		

Company's blended survival analysis for OS

Mean blended survival curve for cabozantinib and BSC (company base case)



EAG:

- Blended OS overestimated for cabozantinib after ~16 months and underestimated for BSC after ~6 months
- Blended OS and exponential appear optimistic, suggesting an increasing & prolonged separation of OS between treatment groups (appears inconsistent with what was observed in trial)

	Cabozantinib		BSC			
	2 years	5 years	10 years	2 years	5 years	10 years
Mean of all clinical experts' estimates*						
Company's base case (blended analysis)						
Exponential parametric curve						

Summary of company DG response and EAG critique (3/4)

DG section	Company comments	EAG comments			
3.8 – utility values	 Committee's preference to combine TTO vignette study data (Fordham et al.) and EQ-5D data not a clinically accurate reflection of the impact of cabozantinib New base case includes COSMIC-311 values for both PF and PD states Presented scenario analysis using utility values from DECISION 	 COSMIC-311 utilities suggest progression gives negligible loss in HRQoL (lacks clinical plausibility) Concerns with COSMIC-311 PD utility reported in company's original submission and advisory board: Potential presence of informative censoring, selection bias and likelihood not representative of mean utility over remaining survival time Most reasonable approach is to use Fordham et al. to inform PD utility 			
Fordham et al. (unadjusted) COSMIC-311 DECISION (TKI) DECISION (RSC)					

PD 0.50 0.64

Abbreviations: BSC, best supportive care: DG, draft guidance: EQ-5D, EuroQol -5-dimension: HRQol, health-related

Concerns cited in the company submission and advisory board meeting minutes

- 1. "...the limited impact on utility associated with progression does not appear to be consistent, given the difference between PFS and PD states observed in other models and appraisals in advanced thyroid cancer, this inconsistency was also validated by UK clinicians in a recent advisory board." (CS, Section 3.4.1, page 107)
- 2. "The limited impact of progression in the COSMIC-311 data was likely a result of limited follow-up in the PD state or missing data" (CS, Section B.3.4.1, page 106)
- 3. "...it is likely that the PD value from the COSMIC-311 trial is not fully reflective of the PD state as a whole..." (CS, Section B.3.4.1, page 107)
- 4. "Due to this lack of validity of the COSMIC-311 HRQoL data..." (CS, Section B.3.4.1, page 108).
- - (company's advisory board meeting minutes,13 page 15)
- - (company's advisory board meeting minutes, 13 page 15).

6.

Summary of company DG response and EAG critique (4/4)

DG section	Company comments	EAG comments
3.10 - cabozantinib drug cost adjustment	 RDI is most appropriate method due to: uncertainty around validity of the compliance figure consistency with past NICE appraisals (TA535 and TA849) Compliance in COSMIC-311 may overestimate cost, based on RDI of cabozantinib in a real world study < RDI in clinical trial in RCC 	 Given flat pricing structure for cabozantinib, adjusting by RDI underestimates cabozantinib costs but adjusting by compliance does not Compliance estimates reported in CSRs for CCO1 and CCO2 are similar (values differ slightly from value used in model) This issue not being fully pursued in past appraisals is not sufficient justification for inappropriate use of RDI adjustment in the current appraisal Real-world study in RCC refers to overestimation of RDI rather than compliance, and does not consider that taking less cabozantinib in practice may lead to lower comparative effectiveness than observed in a clinical trial setting

Summary of other company responses (1/2)

Theme	Company comments	EAG comments
Severity weighting	 Lack of transparency in new severity QALY weighting concept limits discussion from those without HEOR knowledge Cabozantinib would have met the previously adopted EoL criteria and thus qualified for a decision making threshold of £50,000 per QALY 	 Severity modifier applied in line with NICE Methods Manual by both the company and EAG and has been accounted for in the draft recommendation (DG 3.11) Unclear if cabozantinib would have satisfied the EoL criteria given the difficulty in robustly estimating the OS benefit of cabozantinib Company and EAG are aware that the 2022 NICE Methods Manual applies to this appraisal

Summary of other company responses (2/2)

Theme	Company comments
Decision making and transparency	 Considering NICE Methods Guide Section 6.2.7 and 6.2.8: Unclear from DG to what extent lack of alternative treatments was taken into account in committee decision making Concerned no patient submissions made, no patient organisation representation at committee meeting and unclear how company's SIP deployed Do not know if or how patient organisations or clinicians were engaged during technical engagement
Timing	 Company received EAG's critique on the company's technical engagement response <48 hours before ACM1 and the EAG updated model after ACM1 giving the company little/no time to prepare

Key issues

Key issues at ACM1		Resolved?	ICER impact
DTC population	included in model	Yes	N/A
Uncertainty aro overall survival	und the effect of cabozantinib on	No	Biggest 🖭
Uncertainty aro state utility valu	und the most appropriate health es	No	Small Q
Issues relating to resource	 Post-progression cabozantinib costs & TTD 	Yes	N/A
use and costs	 Drug wastage costs 	Yes	N/A
	 Drug cost adjustments using RDI 	No	Small Q
	 Monitoring cost assumptions 	Yes	N/A
	 Concomitant medication costs 	Yes	N/A

Preferred analysis results (1/2)

Committee's preferred analysis results at ACM1 (deterministic)

Technology	DM	Total costs (£)	Incremental costs (£)	ICER including QALY weighting (£/QALY)
BSC	1.2			
Cabozantinib				28,200

Company's base case results (probabilistic*)

Technology	DM	Total costs (£)	Incremental costs (£)	ICER including QALY weighting (£/QALY)
BSC	4.0			
Cabozantinib	1.2			20,126

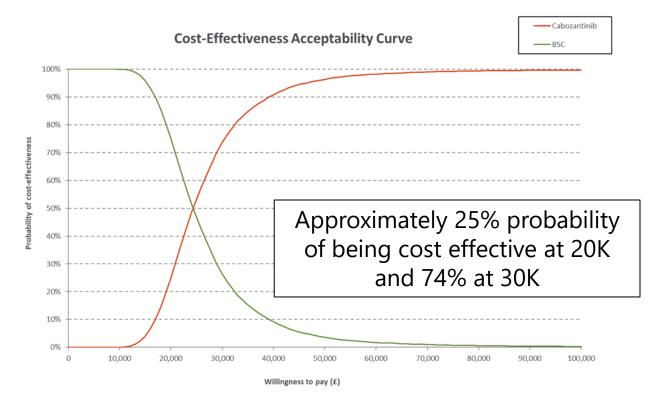
^{*}Results are probabilistic as the blended analysis produced 100 curves; probabilistic method runs through the 100 curves multiple times to show the impact of the blended analysis



Company base case results (2/2)



Results shown in incremental cost-effectiveness plane include QALY weighting



Results shown in cost-effectiveness acceptability curve exclude QALY weighting

Company probabilistic scenario analysis

No.	Scenario base cas	e)	Increncosts (versus BSC	(£)	Incrementa life years versus BSC	C E	ICER including QALY weighting (£/QALY)
1	Company	/ base case					20,126
2	Complian	Compliance					22,592
	OS: exponential parametric curves (no blended analysis)						23,776
4	Inclusion of lenvatinib cost						11,499
5	DECISION utilities						20,516
6		Blending interval (60 months)					20,233
	Blended survival	Parameter for weight function (rate: α =2, β =5)					20,036
8		High uncertainty					22,069
9		Low uncertainty					20,443

NICE

Additional analysis by EAG (probabilistic)

Re-applying each of committee's preferred assumptions increases the ICER

	· · · · · · · · · · · · · · · · · · ·	costs (£)	life years versus BSC	Incremental QALYs versus BSC (excluding weighting)	
1	Company base case				20,126
2	Company base case (run by EAG)*				20,217
3	Company's base case + compliance				22,651
	Company's base case + compliance + Fordham PD utility value				25,608
	Company's base case + compliance + Fordham PD utility value + exponential models for OS (no blended analysis) (Committee's preferred assumptions at ACM1)				29,016

^{*}Not equivalent to company's reported results because blended OS approach is probabilistic, and the company's model does not use a constant set of random numbers across analyses

NICE

Abbreviations: ACM1, first appraisal committee meeting: BSC, best supportive care: ICER, incremental cost

Managed access


Criteria for a managed access recommendation

The committee can make a recommendation with managed access if:

- the technology cannot be recommended for use because the evidence is too uncertain
- the technology has the plausible potential to be cost effective at the currently agreed price
- new evidence that could sufficiently support the case for recommendation is expected from ongoing or planned clinical trials, or could be collected from people having the technology in clinical practice
- data could feasibly be collected within a reasonable timeframe (up to a maximum of 5 years) without undue burden.

Company:

- No further data cuts from COSMIC-311 are planned
- Not proposing a managed access agreement
- A more pragmatic approach to a CDF consideration should be taken by NICE committees, especially given the unmet need and very small patient population



Thank you.

© NICE [2023]. All rights reserved. Subject to notice of rights.