

DEPRESSION IN ADULTS WITH A CHRONIC PHYSICAL HEALTH PROBLEM

THE NICE GUIDELINE ON TREATMENT AND MANAGEMENT

NATIONAL COLLABORATING CENTRE FOR MENTAL HEALTH

Update information

September 2020: We have linked to the NICE guideline on supporting adult carers in the recommendation on supporting families and carers. We have incorporated footnote text into the recommendations to meet accessibility requirements.

These changes can be seen in the short version of the guideline at www.nice.org.uk/guidance/cg91

DEPRESSION IN ADULTS WITH A CHRONIC PHYSICAL HEALTH PROBLEM

TREATMENT AND MANAGEMENT

National Clinical Practice Guideline 91

National Collaborating Centre for Mental Health *commissioned by the*

National Institute for Health & Clinical Excellence

published by

The British Psychological Society and The Royal College of Psychiatrists

© The British Psychological Society & The Royal College of Psychiatrists, 2010

The views presented in this book do not necessarily reflect those of the British Psychological Society, and the publishers are not responsible for any error of omission or fact. The British Psychological Society is a registered charity (no. 229642).

All rights reserved. No part of this book may be reprinted or reproduced or utilised in any form or by any electronic, mechanical, or other means, now known or hereafter invented, including photocopying and recording, or in any information storage or retrieval system, without permission in writing from the publishers. Enquiries in this regard should be directed to the British Psychological Society.

British Library Cataloguing-in-Publication Data

A catalogue record for this book is available from the British Library.

ISBN-: 978-1-904671-86-2

Printed in Great Britain by Stanley L. Hunt (Printers) Ltd.

Additional material: data CD-Rom created by Pix18 (www.pix18.co.uk)

developed by

National Collaborating Centre for Mental Health
The Royal College of Psychiatrists
4th Floor, Standon House
21 Mansell Street
London
E1 8AA
www.nccmh.org.uk

commissioned by

National Institute for Health and Clinical Excellence MidCity Place, 71 High Holborn London WCIV 6NA www.nice.org.uk

published by

The British Psychological Society St Andrews House 48 Princess Road East Leicester LE1 7DR www.bps.org.uk

an

The Royal College of Psychiatrists 17 Belgrave Square London SW1X 8PG www.rcpsych.ac.uk





CONTENTS

| GUIDELINE DEVELOPMENT GROUP MEMBERS | | 6 | |
|-------------------------------------|--|---|----|
| A (| CKNC | WLEDGEMENTS | 8 |
| 1 | PRE | FACE | 9 |
| | 1.1 | National guidelines | 9 |
| | 1.2 | The national guideline on depression in adults with a | |
| | | chronic physical health problem | 12 |
| 2 | DEP | PRESSION IN ADULTS WITH A CHRONIC | |
| | PHY | SICAL HEALTH PROBLEM | 15 |
| | 2.1 | Introduction | 15 |
| | 2.2 | Depression in adults with a chronic physical health problem | 15 |
| | 2.3 | The reciprocal relationship between depression and chronic | |
| | | physical health problems | 23 |
| | 2.4 | Consequences of depression in adults with a chronic physical | |
| | | health problem | 25 |
| | 2.5 | The economic cost of depression in adults with a chronic | |
| | | physical health problem | 27 |
| 3 | METHODS USED TO DEVELOP THIS GUIDELINE | | 29 |
| _ | 3.1 | Overview | 29 |
| | 3.2 | The scope | 29 |
| | 3.3 | The Guideline Development Group | 30 |
| | 3.4 | Clinical questions | 32 |
| | 3.5 | Systematic clinical literature review | 33 |
| | 3.6 | Health economics methods | 45 |
| | 3.7 | Methods for reviewing experience of care | 48 |
| | 3.8 | Stakeholder contributions | 49 |
| | 3.9 | Validation of the guideline | 49 |
| 4 | EXPERIENCE OF CARE | | 50 |
| - | 4.1 | Introduction | 50 |
| | 4.2 | Personal accounts | 50 |
| | 4.3 | Qualitative analysis of the experience of care for people | |
| | | with a chronic physical health problem | 55 |
| | 4.4 | A qualitative analysis of the experience of care for families | 33 |
| | | and carers of people with a chronic physical health problem | 65 |
| | 4.5 | Review of the qualitative literature | 67 |
| | 4.6 | Summary of themes | 74 |

Contents

| | 4.7 | From evidence to recommendations | 76 | |
|---|--|--|----------|--|
| | 4.8 | Recommendations | 76 | |
| 5 | THE IDENTIFICATION OF DEPRESSION IN PEOPLE | | | |
| | | H A CHRONIC PHYSICAL HEALTH PROBLEM | 78 | |
| | 5.1 | Introduction | 78 | |
| | 5.2 | Methods for detecting depression | 78 | |
| | 5.3 | Case identification in black and minority ethnic populations | 90 | |
| | 5.4 | Overall summary From evidence to recommendations | 96 | |
| | 5.5 5.6 | Recommendations | 96 97 | |
| , | | |) | |
| 6 | | SERVICE-LEVEL INTERVENTIONS FOR PEOPLE WITH DEPRESSION AND A CHRONIC PHYSICAL | | |
| | | LTH PROBLEM | 101 | |
| | 6.1 | Introduction | 101 | |
| | 6.2 | Current practice and aims of the review | 101 | |
| | 6.3 | Stepped care | 105 | |
| | 6.4 | Service-level interventions | 110 | |
| | 6.5 | Economic modelling: cost effectiveness of collaborative care | 110 | |
| | 0.0 | for people with depression and a chronic physical health problem | 130 | |
| | 6.6 | From evidence to recommendations | 153 | |
| | 6.7 | Recommendations | 154 | |
| | 6.8 | Research recommendations | 154 | |
| 7 | PSY | CHOLOGICAL AND PSYCHOSOCIAL INTERVENTIONS | | |
| | FOR | PEOPLE WITH DEPRESSION AND A CHRONIC | | |
| | PHY | SICAL HEALTH PROBLEM | 157 | |
| | 7.1 | Introduction | 157 | |
| | 7.2 | Review of clinical evidence for psychological and psychosocial | | |
| | | interventions | 163 | |
| | 7.3 | Health economic evidence for psychological and psychosocial | | |
| | | interventions | 200 | |
| | 7.4 | From evidence to recommendations | 206 | |
| | 7.5 | | 208 | |
| | 7.6 | Research recommendations | 212 | |
| 8 | | RMACOLOGICAL INTERVENTIONS IN THE | | |
| | TRE | ATMENT AND MANAGEMENT OF DEPRESSION | | |
| | | DULTS WITH A CHRONIC PHYSICAL | | |
| | | LTH PROBLEM | 215 | |
| | 8.1 | Introduction | 215 | |
| | 8.2 | Efficacy of pharmacological interventions | 215 | |
| | 8.3 | Adverse effects of pharmacological interventions | 241 | |
| | 8.4 | Interactions between medications for treating physical | 251 | |
| | 0.7 | health problems and antidepressants | 251 | |
| | 8.5 | Antidepressant discontinuation symptoms | 255 | |

| | | | Contents |
|----|------|---|----------|
| | 8.6 | Health economic evidence | 257 |
| | 8.7 | Overall summary on efficacy, safety, adverse effects and | |
| | | interactions, and economic evidence | 260 |
| | 8.8 | From evidence to recommendations | 260 |
| | 8.9 | Recommendations | 261 |
| | 8.10 | Research recommendations | 267 |
| 9 | SUM | MARY OF RECOMMENDATIONS | 269 |
| | 9.1 | Care of all people with depression | 269 |
| | 9.2 | Stepped care | 272 |
| | 9.3 | Step 1: recognition, assessment and initial management in | |
| | | primary care and general hospital settings | 272 |
| | 9.4 | Step 2: recognised depression in primary care and general | |
| | | hospital settings – persistent subthreshold depressive or mild | |
| | | to moderate depression | 274 |
| | 9.5 | Step 3: recognised depression in primary care and general | |
| | | hospital settings – persistent subthreshold depressive symptoms | |
| | | or mild to moderate depression with inadequate response to | |
| | | initial interventions, and moderate and severe depression | 277 |
| | 9.6 | Step 4: complex and severe depression | 284 |
| | 9.7 | Research recommendations | 284 |
| 10 | APPI | ENDICES | 289 |
| 11 | REF | ERENCES | 390 |
| 12 | ABB | REVIATIONS | 414 |

GUIDELINE DEVELOPMENT GROUP MEMBERS

Professor Sir David Goldberg (Chair, Guideline Development Group)

Professor Emeritus, Institute of Psychiatry, King's College London

Professor Stephen Pilling (Facilitator, Guideline Development Group)

Director, National Collaborating Centre for Mental Health

Director, Centre for Outcomes Research and Effectiveness, University College London

Dr Neil Andrews

Consultant Cardiologist and Electrophysiologist, Portsmouth NHS Hospital Trust

Ms Victoria Bird

Research Assistant, National Collaborating Centre for Mental Health

Professor Francis Creed

Professor of Psychological Medicine, University of Manchester

Professor Christopher Dowrick

Professor of Primary Medical Care, University of Liverpool

Mr Matthew Dyer

Health Economist, National Collaborating Centre for Mental Health

Dr Gwyneth Grout

Consultant Nurse (until May 2008), Mental Health Liaison (Older People), Hampshire Partnership NHS Trust

Dr Mark Haddad

Clinical Research Fellow, Health Service and Population Research Department, Institute of Psychiatry

Dr John Hindle

Consultant Physician Care of the Elderly, Clinical Director of Medicine, North West Wales NHS Trust

Dr David Kessler

Walport Clinical Lecturer – Primary Care, Bristol University

Ms Katherine Leggett

Project Manager (from 2008), National Collaborating Centre for Mental Health

Ms Angela Lewis

Research Assistant, National Collaborating Centre for Mental Health

Mr Ryan Li

Project Manager (until 2008), National Collaborating Centre for Mental Health

Professor James Lindesay

Professor of Psychiatry for the Elderly, University of Leicester

Dr Nicholas Meader

Systematic Reviewer, National Collaborating Centre for Mental Health

Ms Margaret Ogden

Service User Member

Dr Suffiya Omarjee

Health Economist, National Collaborating Centre for Mental Health

Dr Jonathan Packham

Consultant Rheumatologist, Haywood Hospital

Senior Lecturer, Primary Care Musculoskeletal Research Centre, Arthritis Research Campaign National Primary Care Centre, Keele University

Dr Catherine Pettinari

Project Manager (until 2008), National Collaborating Centre for Mental Health

Ms Maria Rizzo

Research Assistant, National Collaborating Centre for Mental Health

Mr Rob Saunders

Research Assistant (from 2008), National Collaborating Centre for Mental Health

Ms Sarah Stockton

Senior Information Scientist, National Collaborating Centre for Mental Health

Dr Clare Taylor

Editor, National Collaborating Centre for Mental Health

Professor David Taylor

Chief Pharmacist, South London and Maudsley NHS Trust Professor of Psychopharmacology, King's College London

Dr Veronica (Nicky) Thomas

Consultant Health Psychologist, Guy's and St. Thomas' NHS Foundation Trust Honorary Lecturer, Department of Psychology, Institute of Psychiatry, King's College London

Mr Steve Wilcox

Head of Occupational Therapy, Specialist Services Directorate, Leeds Partnership NHS Foundation Trust for Mental Health and Learning Disabilities Honorary Senior Lecturer, Academic Unit of Primary Care, University of Leeds

ACKNOWLEDGEMENTS

The Guideline Development Group would like to thank the following:

Service user and carer accounts

Healthtalkonline for allowing the use of material from their website.

Editorial assistance

Ms Nuala Ernest

Ms Marie Halton

1 PREFACE

This guideline provides the evidence for the management of depression in adults with a chronic physical health problem. Another guideline on depression was also developed at the same time, which was an update of the 2004 depression guideline (NICE, 2004a; NCCMH, 2004). Some of the work undertaken for this guideline on depression in adults with a chronic physical health problem was carried out jointly with the update of the depression guideline (NICE, 2009; NCCMH, 2010), therefore some of the evidence is reproduced in both guidelines.

1.1 NATIONAL GUIDELINES

1.1.1 What are clinical practice guidelines?

Clinical practice guidelines are 'systematically developed statements that assist clinicians and patients in making decisions about appropriate treatment for specific conditions' (Mann, 1996). They are derived from the best available research evidence, using predetermined and systematic methods to identify and evaluate the evidence relating to the specific condition in question. Where evidence is lacking, the guidelines incorporate statements and recommendations based upon the consensus statements developed by the Guideline Development Group (GDG).

Clinical guidelines are intended to improve the process and outcomes of health-care in a number of different ways. They can:

- provide up-to-date evidence-based recommendations for the management of conditions and disorders by healthcare professionals
- be used as the basis to set standards to assess the practice of healthcare professionals
- form the basis for education and training of healthcare professionals
- assist service users and their carers in making informed decisions about their treatment and care
- improve communication between healthcare professionals, service users and their carers
- help identify priority areas for further research.

1.1.2 Uses and limitations of clinical guidelines

Guidelines are not a substitute for professional knowledge and clinical judgement. They can be limited in their usefulness and applicability by a number of different factors: the availability of high-quality research evidence, the quality of the methodology used in the development of the guideline, the generalisability of research findings and the uniqueness of individuals with depression and a chronic physical health problem.

Although the quality of research in this field is variable, the methodology used here reflects current international understanding on the appropriate practice for guideline development (AGREE [Appraisal of Guidelines for Research and Evaluation Instrument], www.agreecollaboration.org; AGREE Collaboration [2003]), ensuring the collection and selection of the best research evidence available and the systematic generation of treatment recommendations applicable to the majority of people with depression and a chronic physical health problem. However, there will always be some people and situations for which clinical guideline recommendations are not readily applicable. This guideline does not, therefore, override the individual responsibility of healthcare professionals to make appropriate decisions relating to the circumstances of the individual, in consultation with the person with depression and a chronic physical health problem or their carer.

In addition to the clinical evidence, cost-effectiveness information, where available, is taken into account in the generation of statements and recommendations of the clinical guidelines. While national guidelines are concerned with clinical and cost effectiveness, issues of affordability and implementation costs are to be determined by the National Health Service (NHS).

In using guidelines, it is important to remember that the absence of empirical evidence for the effectiveness of a particular intervention is not the same as evidence for ineffectiveness. In addition, of particular relevance in mental health, evidence-based treatments are often delivered within the context of an overall treatment programme including a range of activities, the purpose of which may be to help engage the person and provide an appropriate context for the delivery of specific interventions. It is important to maintain and enhance the service context in which these interventions are delivered, otherwise the specific benefits of effective interventions will be lost. Indeed, the importance of organising care to support and encourage a good therapeutic relationship is at times as important as the specific treatments offered.

1.1.3 Why develop national guidelines?

The National Institute for Health and Clinical Excellence (NICE) was established as a Special Health Authority for England and Wales in 1999, with a remit to provide a single source of authoritative and reliable guidance for patients, professionals and the public. NICE guidance aims to improve standards of care, to diminish unacceptable variations in the provision and quality of care across the NHS, and to ensure that the health service is patient centred. All guidance is developed in a transparent and collaborative manner using the best available evidence and involving all relevant stakeholders.

NICE generates guidance in a number of different ways, three of which are relevant here. First, national guidance is produced by the Technology Appraisal Committee to give robust advice about a particular treatment, intervention, procedure or other health technology. Second, NICE commissions public health intervention

guidance focused on types of activity (interventions) that help to reduce people's risk of developing a disease or condition or help to promote or maintain a healthy lifestyle. Third, NICE commissions the production of national clinical practice guidelines focused upon the overall treatment and management of a specific condition. To enable this latter development, NICE originally established seven National Collaborating Centres in conjunction with a range of professional organisations involved in healthcare.

1.1.4 The National Collaborating Centre for Mental Health

This guideline has been commissioned by NICE and developed within the National Collaborating Centre for Mental Health (NCCMH). The NCCMH is a collaboration of the professional organisations involved in the field of mental health, national patient and carer organisations, a number of academic institutions and NICE. The NCCMH is funded by NICE and is led by a partnership between the Royal College of Psychiatrists and the British Psychological Society's Centre for Outcomes Research and Effectiveness.

1.1.5 From national guidelines to local protocols

Once a national guideline has been published and disseminated, local healthcare groups will be expected to produce a plan and identify resources for implementation, along with appropriate timetables. Subsequently, a multidisciplinary group involving commissioners of healthcare, primary care and specialist mental health professionals, people with depression and a chronic physical health problem and carers should undertake the translation of the implementation plan locally, taking into account both the recommendations set out in this guideline and the priorities set in the National Service Framework for Mental Health (Department of Health, 1999) and related documentation. The nature and pace of the local plan will reflect local healthcare needs and the nature of existing services; full implementation may take a considerable time, especially where substantial training needs are identified.

1.1.6 Auditing the implementation of guidelines

This guideline identifies key areas of clinical practice and service delivery for local and national audit. Although the generation of audit standards is an important and necessary step in the implementation of this guidance, a more broadly based implementation strategy will be developed. Nevertheless, it should be noted that the Care Quality Commission will monitor the extent to which Primary Care Trusts, trusts responsible for mental health and social care and Health Authorities have implemented these guidelines.

1.2 THE NATIONAL GUIDELINE ON DEPRESSION IN ADULTS WITH A CHRONIC PHYSICAL HEALTH PROBLEM

1.2.1 Who has developed this guideline?

The GDG was convened by the NCCMH and supported by funding from NICE. The GDG included a person with depression and a chronic physical health problem, and professionals from psychiatry, clinical psychology, general practice, nursing and psychiatric pharmacy.

Staff from the NCCMH provided leadership and support throughout the process of guideline development, undertaking systematic searches, information retrieval, appraisal and systematic review of the evidence. Members of the GDG received training in the process of guideline development from NCCMH staff, and the person with depression and a chronic physical health problem received training and support from the NICE Patient and Public Involvement Programme. The NICE Guidelines Technical Adviser provided advice and assistance regarding aspects of the guideline development process.

All GDG members made formal declarations of interest at the outset, which were updated at every GDG meeting. The GDG met a total of nine times throughout the process of guideline development. It met as a whole, but key topics were led by a national expert in the relevant topic. The GDG was supported by the NCCMH technical team, with additional expert advice from special advisers where needed. The group oversaw the production and synthesis of research evidence before presentation. All statements and recommendations in this guideline have been generated and agreed by the whole GDG.

1.2.2 For whom is this guideline intended?

This guideline is relevant for adults with depression and a chronic physical health problem and covers the care provided by primary, community, secondary, tertiary and other healthcare professionals who have direct contact with, and make decisions concerning the care of, adults with depression and a chronic physical health problem.

The guideline will also be relevant to the work, but will not cover the practice, of those in:

- occupational health services
- social services
- forensic services
- the independent sector.

The experience of depression and a chronic physical health problem can affect the whole family and often the community. The guideline recognises the role of both in the treatment and support of people with depression and a chronic physical health problem.

1.2.3 Specific aims of this guideline

The guideline makes recommendations for the treatment and management of depression in adults with a chronic physical health problem. It aims to:

- improve access and engagement with treatment and services for adults with depression and a chronic physical health problem
- evaluate the role of specific psychological and psychosocial interventions in the treatment of depression in adults with a chronic physical health problem
- evaluate the role of specific pharmacological interventions in the treatment of depression in adults with a chronic physical health problem
- evaluate the role of specific service-level interventions for adults with depression and a chronic physical health problem
- integrate the above to provide best-practice advice on the care of adults with depression and a chronic physical health problem, and their family and carers
- promote the implementation of best clinical practice through the development of recommendations tailored to the requirements of the NHS in England and Wales.

1.2.4 The structure of this guideline

The guideline is divided into chapters, each covering a set of related topics. The first three chapters provide an introduction to guidelines, the topic of depression in adults with a chronic physical health problem, and the methods used to develop this guideline. Chapters 5 to 8 provide the evidence that underpins the recommendations about the treatment and management of depression in adults with a chronic physical health problem, with Chapter 4 providing personal accounts from service users and carers, which offer an insight into their experience of depression and chronic physical health problem.

Each evidence chapter begins with a general introduction to the topic that sets the recommendations in context. Depending on the nature of the evidence, narrative reviews or meta-analyses were conducted, and the structure of the chapters varies accordingly. Where appropriate, details about current practice, the evidence base and any research limitations are provided. Where meta-analyses were conducted, information is given about the review protocol and studies included in the review. Clinical evidence summaries are used to summarise the data presented (full evidence profiles are provided in Appendix 21; forest plots can be found in Appendix 19). Health economic evidence is then presented (where appropriate), followed by a section (from evidence to recommendations) that draws together the clinical and health economic evidence and provides a rationale for the recommendations¹. On the CD-ROM, further details are provided about included/excluded studies (see Table 1 for details).

¹Due to the nature of pharmacological evidence, the evidence to recommendations section and recommendations can be found at the end of the chapter (rather than after each topic reviewed).

Table 1: Appendices on CD-ROM

| Evidence tables for economic studies | Appendix 17 |
|---|-------------|
| Clinical study characteristics tables | Appendix 18 |
| Clinical evidence forest plots | Appendix 19 |
| Case identification included and excluded studies | Appendix 20 |
| GRADE evidence profiles | Appendix 21 |

2 DEPRESSION IN ADULTS WITH A CHRONIC PHYSICAL HEALTH PROBLEM

2.1 INTRODUCTION

The management of depression for people with a chronic physical health problem was not specifically addressed in the 2004 NICE guideline on depression (NICE, 2004a; NCCMH, 2004). Given the size and the scope of that guideline, a decision was made that as part of the updating of the 2004 guideline a separate guideline on depression in adults with a chronic physical health problem should be developed. However, it is not the intention in developing this guideline to argue that depression in adults with a chronic physical health problem is a separate disorder requiring novel and different forms of treatment; rather, it is as much a recognition of the context (both in terms of the illness and the service settings) and the breadth of the field. Some of the work undertaken in this guideline (for example, on case identification) was carried out jointly with the depression guideline update (NCCMH, 2010), and in developing recommendations for depression in people with a chronic physical health problem the GDG both explicitly drew on this evidence and extrapolated from it where this was considered appropriate.

In this guideline, particular attention is paid to the following as chronic physical health problems: cancer, heart disease, musculoskeletal disorders, respiratory disorders, neurological disorders and diabetes. However, it must be appreciated that people with any chronic physical health problem have higher rates of depression and anxiety than physically healthy controls – depression is approximately two to three times more common in people with a chronic physical health problem than in people who are in good physical health. But it must also be emphasised that the majority of those with a chronic physical health problem do not have depressive or anxiety disorders (depression occurs in about 20% of those with a chronic physical health problem).

2.2 DEPRESSION IN ADULTS WITH A CHRONIC PHYSICAL HEALTH PROBLEM

2.2.1 Depressive disorders

The terminology and diagnostic criteria used for this heterogeneous group of related disorders has changed over the years, and previous guidance (NICE, 2004a) related only to those identified by the *International Classification of Diseases*, *10th edition* (ICD-10) *Classification of Mental and Behavioural Disorders* (WHO, 1992) as

having a depressive episode (classification category F32), recurrent depressive episode (F33) or mixed anxiety and depressive disorder (F41.2). In this guideline and in the depression guideline update (NICE, 2009; NCCMH, 2010) the scope has been widened to cover dysthymia (F34.1) and depression falling below the threshold for depression in recognition of the fact that a substantial proportion of people present with less severe forms of depression. Subthreshold depression does not have a coding in ICD-10, but is included in other mood (affective) disorders (F38).

It should, however, be noted that much of the research forming the evidence base from which this guideline is drawn has used a different classificatory system – the *Diagnostic and Statistical Manual of Mental Disorders* of the American Psychiatric Association, currently in its fourth edition (DSM-IV) (APA, 2000a). The two classificatory systems, while similar, are not identical especially with regard to definitions of severity. After considerable discussion, the GDG took the decision to base the guidelines on the DSM-IV and this covers major depressive disorder single episode (296.2) and recurrent (296.3), and also dysthymic disorder (300.4) and subthreshold depressive disorder (included in 311, depressive disorder not otherwise specified) (APA, 2000a). The guideline does not address the management of depression in bipolar disorder, postnatal depression or depression in children and adolescents, all of which are covered by separate guidelines.

Depression refers to a wide range of mental health problems characterised by the absence of a positive affect (a loss of interest and enjoyment in ordinary things and experiences), low mood and a range of associated emotional, cognitive, physical and behavioural symptoms. Distinguishing the mood changes between clinically significant degrees of depression (for example, major depression) and those occurring 'normally' remains problematic and it is preferable to consider the symptoms of depression as occurring on a continuum of severity (Lewinsohn et al., 2000). The identification of major depression is based not only on its severity but also on persistence, the presence of other symptoms and the degree of functional and social impairment. However there appears no hard-and-fast 'cut-off' between 'clinically significant' and 'normal' degrees of depression; the greater the severity of depression the greater the morbidity and adverse consequences (Lewinsohn et al., 2000; Kessing, 2007). In addition to assessing severity, considerable problems remain when attempting to classify depression into categories, such as duration, stage of illness and treatment history. Behavioural and physical symptoms often include tearfulness, irritability, social withdrawal, reduced sleep, an exacerbation of pre-existing pains, pains secondary to increased muscle tension and other pains (Gerber et al., 1992), lowered appetite (sometimes leading to significant weight loss), a lack of libido, fatigue and diminished activity, although agitation is common and marked anxiety frequent. Along with a loss of interest and enjoyment in everyday life, feelings of guilt, worthlessness and deserved punishment are common, as are lowered self-esteem, loss of confidence, feelings of helplessness, suicidal ideation and attempts at self-harm or suicide. Cognitive changes include poor concentration and reduced attention, pessimistic and recurrently negative thoughts about oneself, one's past and the future, mental slowing and rumination (Cassano & Fava, 2002).

Although it is generally thought that depression is usually a time-limited disorder lasting up to 6 months with complete recovery afterwards, in the World Health Organization's (WHO) study of mental disorders in 14 centres across the world, 66% of those with depression were still found to meet criteria for a mental disorder 1 year later and for 50% the diagnosis was depression (Simon *et al.*, 2002). In the case of depression accompanying a chronic physical health problem the prognosis is likely to be substantially worse because the physical health problem will still be present, but objective evidence on this point is not available.

Major depression is generally diagnosed when a persistent and unreactive low mood and an absence of positive affect are accompanied by a range of symptoms, the number and combination needed to make a diagnosis being operationally defined (ICD-10, WHO, 1992; DSM-IV, APA, 1994). Depression occurring in the absence of a chronic physical health problem is commonly accompanied by various somatic symptoms; when it accompanies a chronic physical health problem the difficulty of distinguishing the somatic symptoms of the physical health problem from those associated with the depression can be particularly challenging.

2.2.2 Presentations of depression in adults with a chronic physical health problem

People with depression and a chronic physical health problem are especially common in primary and general hospital care. But only a minority of patients attending primary care mention psychological problems as their presenting complaint. In WHO's Psychological Problems in Primary Care study (Ustun & Sartorius, 1995), only 9.4% did so in the UK centre, compared with just 5% from all the other 15 centres combined. The majority complained of pain and other somatic complaints (63% in the UK, 62.1% across the world), with the remainder mentioning sleep problems and fatigue. This study showed that 26.2% of attendees in the UK had a diagnosable mental disorder, of which depression, at 16.9%, was the most common disorder. It follows that people with depression usually present with non-psychological symptoms, and the healthcare professional's first task is to investigate the possible causes of these symptoms. When a chronic physical health problem is either found or is known to be present, attention may shift to it and the depression may then be overlooked (Thompson *et al.*, 2000; Tiemens *et al.*, 1999; Ustun & Sartorius, 1995).

2.2.3 Impairment and disability

Mental disorders account for as much of the total disability in the general population as physical disorders (Ormel *et al.*, 1995), and there is a clear dose–response relationship between illness severity and the extent of disability (Ormel *et al.*, 1995). Depression and disability show synchrony of change (Ormel *et al.*, 1993) and onsets of depression are associated with onsets of disability, with an approximate doubling

of both social and occupational disability (Ormel *et al.*, 1999). When both depression and physical health problems are present, disability is likely to be correspondingly greater.

Depression can also exacerbate the pain and distress associated with physical health problems, as well as adversely affecting outcomes. For example, death rates are significantly greater for those who are depressed following a myocardial infarction, not only in the immediate post-myocardial infarction period but also for the subsequent year (Lesperance *et al.*, 2000). In one community study, patients with cardiac disease who were depressed had an increased risk of death from cardiac problems compared with those without depression, and depressed people without cardiac disease also had a significantly increased risk of cardiac mortality (Penninx *et al.*, 2001). Similar findings for a range of physical illnesses also suggest an increased risk of death when comorbid depression is present (Cassano & Fava, 2002). Von Korff and colleagues (2005) also showed that depression predicts functional disability in diabetes better than the number of physical complications of diabetes, glycaemic control or the extent of chronic disease comorbidity.

An important distinction is that between social disability, which has a linear relationship with the number of depressive symptoms, and any functional disability due to physical health problems (for example, impaired mobility because of arthritis, or limitation of movements because of stroke). It is likely that such functional impairments or disabilities greatly increase the risk of depression among those with a chronic physical health problem.

2.2.4 Suicide risk in people with a chronic physical health problem

Large population-based epidemiological studies have reported higher suicide risk linked with various major physical health problems including cancer (Allebeck *et al.*, 1989), diabetes (Tsang, 2004), end-stage renal disease (Kurella *et al.*, 2005), epilepsy (Christensen *et al.*, 2007), multiple sclerosis (Brønnum-Hansen *et al.*, 2005), stroke (Teasdale & Engberg, 2001a) and traumatic brain injury (Teasdale & Engberg, 2001b). These findings indicate the importance of detecting and treating depression in people with a chronic physical health problem.

2.2.5 Diagnosis of depression in people with a chronic physical health problem

Although the advent of operational diagnostic criteria has improved the reliability of diagnosis, this does not circumvent the fundamental problem of attempting to classify a disorder that is heterogeneous and best considered on a number of dimensions. This is further complicated in patients with a chronic physical health problem because somatic criteria such as fatigue, appetite disturbance and sleep disturbance may be sequelae of physical health problems rather than depression. Zimmerman and

colleagues (2006) have suggested a simplified method of diagnosis using five non-somatic criteria as a response to the problems of overlapping symptoms. For a fuller discussion, see Appendix 12.

DSM-IV and ICD-10 have virtually the same diagnostic features for a 'clinically significant' severity of depression (termed a major depressive episode in DSM-IV or a depressive episode in ICD-10). Nevertheless their thresholds differ, with DSM-IV requiring a minimum of five out of nine symptoms (which must include depressed mood and/or anhedonia) and ICD-10 requiring four out of ten symptoms (including at least two of depressed mood, anhedonia and loss of energy). This may mean that more people may be identified as depressed using ICD-10 criteria compared with DSM-IV (Wittchen et al., 2001a), or at least that somewhat different populations are identified (Andrews et al., 2008), related to the need for only one of two core symptoms for DSM-IV but two out of three for ICD-10. These studies emphasise that, although similar, the two systems are not identical and that this is particularly apparent at the threshold taken to indicate clinical significance. In the depression guideline update (NICE, 2009; NCCMH, 2010) the GDG widened the range of depressive disorders to be considered and emphasised that the diagnostic 'groupings' it used should be viewed as pragmatic subdivisions of dimensions in the form of vignettes or exemplars rather than firm categories. The GDG considered it important to acknowledge the uncertainty inherent in our current understanding of depression and its classification, and that assuming a false categorical certainty is likely to be unhelpful and, even worst, damaging.

In contrast with the 2004 guideline, the GDG for both the depression guideline update and this guideline used DSM-IV rather than ICD-10 to define the diagnosis of depression because the evidence base for treatments nearly always uses DSM-IV. In addition, both GDGs have attempted to move away from focusing on one aspect such as severity, which can have the unwanted effect of leading to the categorisation of depression and influencing treatment choice based on a single factor such as symptom count.

The implication of the change in diagnostic system used in the depression guideline update and this guideline, combined with redefining the severity ranges, is that it is likely to raise the thresholds for some specific treatments such as antidepressants. An important motivation has been to provide a strong steer away from only using symptom counting to make the diagnosis of depression and, by extension, to emphasise that symptom severity rating scales should not be used by themselves to make the diagnosis, although they can be an aid in assessing severity and response to treatment.

It is important to emphasise that making a diagnosis of depression does not automatically imply a specific treatment. A diagnosis is a starting point in considering the most appropriate way of helping that individual in their particular circumstances. The evidence base for treatments considered in this guideline are based primarily on randomised controlled trials (RCTs), in which standardised criteria have been used to determine entry into the trial. Patients seen clinically are rarely assessed using standardised criteria, reinforcing the need to be circumspect about an over-rigid extrapolation from RCTs to clinical practice.

To make a diagnosis of a depression requires assessment of three linked but separate factors, (a) severity, (b) duration and (c) course, with four severity groupings:

- subthreshold depressive symptoms: fewer than five symptoms of depression
- mild depression: few, if any, symptoms in excess of the five required to make the diagnosis, and symptoms result in only minor functional impairment
- moderate depression: symptoms or functional impairment are between 'mild' and 'severe'
- severe depression: most symptoms, and the symptoms markedly interfere with functioning; can occur with or without psychotic symptoms.

However, diagnosis using the three factors listed above (severity, duration, course) only provides a partial description of the individual experience of depression. People with depression vary in the pattern of symptoms they experience, their family history, personalities, premorbid difficulties (for example, sexual abuse), psychological mindedness and current relational and social problems – all of which may significantly affect outcomes. It is also common for depressed people to have a comorbid psychiatric diagnosis, such as anxiety, social phobia, panic and various personality disorders (Brown et al., 2001), and physical comorbidity (the specific concern of this guideline). Gender and socioeconomic factors account for large variations in the population rates of depression, and few studies of pharmacological, psychological or indeed other treatments for depression either control for or examine these variations. This serves to emphasise that choice of treatment is a complex process and involves negotiation and discussion with patients, and, given the current limited knowledge about which factors are associated with better antidepressant or psychotherapy response, most decisions will rely upon clinical judgement and patient preference until there is further research evidence. Trials of treatment in unclear cases may be warranted, but the uncertainty needs to be discussed with the patient and benefits from treatment carefully monitored.

2.2.6 Incidence and prevalence

Egede (2007) studied the 1-year prevalence of depression in 10,500 patients with chronic disease with 19,460 age-matched healthy controls in the US and found that as a group they were almost three times more likely to be depressed (odds ratio [OR] was 2.6, confidence intervals [CIs] 2.31–2.94]). Rates for depression were double in diabetes, hypertension, coronary artery disease and heart failure, and three times in end-stage renal failure, chronic obstructive pulmonary disease (COPD) and cerebrovascular disease compared with healthy controls. Broadly similar results are reported by Moussavi and colleagues (2007) in a WHO study of the 1-year prevalence of depression among 245,400 patients in 60 countries: in this study, those with two or more chronic physical health problems experienced a prevalence of depression of 23%, whereas healthy controls only reported depression in 3.2%. Similar findings are reported in the WHO World Mental Health Survey where data is now complete in 29 countries (both developing and developed) (Von Korff *et al.*, 2009).

Patients with comorbid depression and anxiety disorders – who by definition have a greater number of symptoms than either depression or anxiety disorders on their own – have a stronger relationship with chronic physical health problems than people with either depression or anxiety (Scott *et al.*, 2007). Studies conducted in single countries are shown in Table 2.

Table 2: Difference in prevalence of depression in a range of physical health problems compared with controls

| Physical health problem | Main findings |
|---|--|
| Diabetes Egede (2007), US Das-Munshi and colleagues (2007), UK | Diabetes mellitus (n = 1794) versus no health problem (n = 19, 462) OR = 1.96 (1.59, 2.42) Diabetes mellitus versus no diabetes: adjusted OR = 1.50 (0.60, 4.10) Adjusted for demographic and comorbid health problems |
| Hypertension Egede (2007), US Kessler and colleagues (2003), US | Hypertension (n = 7371) versus no health problem (n = 19, 462) OR = $2.00 (1.74, 2.31)$ Hypertension versus no health problem OR = $1.80 (1.20, 2.90)$ |
| Heart problems Egede (2007), US Wilhelm and colleagues (2003), Australia Hebst and colleagues (2007), US | Coronary artery disease (n = 3491) versus no health problem (n = 19, 462) OR = 2.30 (1.94, 2.63) Coronary heart failure (n = 391) versus no health problem (n = 19, 462) OR = 1.96 (1.23, 3.11) Heart disease: present versus absent OR = 1.94 (1.13, 3.33) Past year: Adjusted OR = 2.49 (1.81, 3.43) Adjusted for demographic, health and substance misuse |
| Stroke Egede (2007), US | Stroke (n = 710) versus no health problem (n = 19, 462) OR = 3.15 (2.33, 4.35) |
| Cancer Wilhelm and colleagues (2003), Australia | Cancer: present versus absent OR = 2.19 (1.05, 4.56) |

Continued

Table 2: (Continued)

| Dhysical backh muchlan | Main Cu din ca |
|---|---|
| Physical health problem | Main findings |
| Arthritis Wilhelm and colleagues (2003), Australia Kessler and colleagues (2003), US | Arthritis: present versus absent OR = 1.58 (1.12, 2.22) Arthritis: present versus no physical health problem OR = 2.50 (1.80, 3.40) |
| COPD/bronchitis/ | |
| emphysema | |
| Egede (2007), US Wilhelm and colleagues (2003), Australia | COPD (n = 1681) versus no health problem (n = 19, 462) OR = 3.21 (2.72, 3.79) Bronchitis: present versus absent OR = 4.26 (2.47, 7.34) |
| Wagena and colleagues (2005), Netherlands | COPD (n = 93) versus no COPD (n = 4427) OR = 4.38 (2.35, 8.16) Adjusted for age, sex, smoking status, education |
| Asthma Wilhelm and colleagues (2003), Australia Katon and colleagues (2007), US Kessler and colleagues (2003), US | Asthma: present versus absent OR = 1.70 (1.17, 2.47) Asthma versus no asthma OR = 1.89 (1.15, 3.11) Asthma versus no asthma OR = 2.5 (1.80, 3.50) |
| Kidney disease Wilhelm and colleagues (2003), Australia | Kidney disease: present versus absent OR = 4.32 (2.06, 9.05) |
| Liver disease Wilhelm and colleagues (2003), Australia | Liver disease: present versus absent OR = 5.43 (2.74, 10.76) |
| End stage renal disease Egede (2007), US | End stage renal disease (n = 431) versus no health problem (n = 19, 462) OR = 3.56 (2.61, 4.87) |
| Multiple sclerosis Patten and colleagues (2003), US | Multiple sclerosis versus no multiple sclerosis OR = 2.3 (1.6, 3.3) |

2.3 THE RECIPROCAL RELATIONSHIP BETWEEN DEPRESSION AND CHRONIC PHYSICAL HEALTH PROBLEMS

Not only can chronic physical health problems both cause and exacerbate depression, but the reverse also occurs with depression antedating the onset of physical health problems that go on to become chronic. In a model of the relationship between major depression and chronic physical health problems, Katon (2003) points out a number of ways that major depression and physical health problems interact with one another. For example, major depression and childhood adversity are associated with risk factors such as obesity, sedentary lifestyle and smoking, which are also risk factors for physical health problems. In addition, major depression is linked with poorer self-management of chronic physical health problems, which increases the burden of the disease. Moreover, the functional impairment associated with physical illness, as well as indirect pathophysiological factors (for example, increased cytokine levels or other inflammatory factors) may increase the risk of developing and worsening depression. These interactions between mental and physical health disorders will be discussed in further detail below.

2.3.1 Chronic physical health problems causing depression

Two population-based prospective cohort studies found that physical illness was a risk factor for the later development of depression. Patten (2001) studied people who were free of depression at baseline in a large population-based cohort (n = 11,859). After 2 years 3.5% of this group had developed major depressive disorder, and physical illness was a risk factor (OR = 2.5, [95% CI: 1.3-4.6]). The risk was similar for a wide range of physical health problems, namely hypertension, asthma, arthritis and rheumatism, back pain, diabetes, heart disease and chronic bronchitis. In a Dutch cohort study of 4,664 participants who had never had depressive disorder, the presence of two out of three illnesses (migraine, respiratory problems or abdominal problems) predicted the later development of depressive disorder (incident relative risk [RR] 2.85) after adjusting for confounders. In this study, 2.7% of the population developed depression after 1 year (Smit *et al.*, 2004).

In clinical populations, the year after the diagnosis of cancer and after first hospitalisation with a heart attack are associated with a particularly high rate of new onset of depression or anxiety – approximately 20% (Burgess *et al.*, 2005; Dickens *et al.*, 2004). Prince and colleagues (2007) also argue that there is consistent evidence for depression being a consequence of coronary heart disease, stroke and human immunodeficiency virus/acquired immune deficiency syndrome (HIV/AIDS).

Causal pathways

There are at least three distinct ways in which a chronic physical health problem causes depression.

First, the number of different pains a person experiences is directly proportional to the prevalence of depression: Dworkin and colleagues (1990) showed that primary care patients with a single pain had no increased risk of depression, those with two pains had double the risk, but those with three or more had five times the risk. Pain,

in turn, causes emotional distress and poor sleep irrespective of whether pain has a known cause (Von Korff & Simon, 1996).

Second, chronic physical health problems carry the risk of disability and this can be very depressing for a person who has previously been healthy. For example, Prince and colleagues (1998) showed that the attributable fraction of disability or handicap for the prediction of onset of depression among the elderly was no less than 0.69, and Ormel and colleagues (1997) showed similar findings in Holland.

Third, there are physical changes in some diseases that may underlie the development of depression, such as changes in the allostatic load. Allostasis refers to the ability of the body to adapt to stressful conditions. It is a dynamic, adaptive process. Tissue damage, degenerative disease (like arthritis) and life stress all increase allostatic load and can induce inflammatory changes which produce substances such as bradykinin, prostaglandins, cytokines and chemokines. These substances mediate tissue repair and healing, but also act as irritants that result in peripheral sensitisation of sensory neurons, which in turn activate central pain pathways (Rittner *et al.*, 2003). In stroke (especially left-sided), cerebral ischaemia may favour development of depression, and in degenerative dementias the same processes may account for increased rates of depression. Other features of chronic physical health problems that may lead to depression include disfigurement, the necessity for undergoing stressful investigations and the fear of impending death.

2.3.2 Depression causing chronic physical health problems

A depressive illness can also precede a new episode of a physical health problem. Systematic reviews of 11 prospective cohort studies in healthy populations show that depression predicts later development of coronary heart disease in all of them (OR 1.18 to 5.4 median = 2.05, and for new coronary heart disease events after adjustment for traditional risk factors: OR = 1.90 [95% CI: 1.48–2.42]) (Hemingway & Marmot, 1999; Nicholson et al., 2006). The occurrence of a depressive episode before an episode of myocardial infarction has been reported by Nielsen and colleagues (1989). Three prospective studies have also shown that depression is an independent risk factor in stroke (Everson et al., 1998; Larson et al., 2001; Ohira et al., 2001). In prospective population-based cohort studies, depression has been shown to predict the later development of colorectal cancer (Kroenke et al., 2005), back pain (Larson et al., 2004), irritable bowel syndrome (Ruigómez et al., 2007) and multiple sclerosis (Grant et al., 1989), and there is some (inconsistent) evidence that depression may precede the onset of type 2 diabetes (Prince et al., 2007). Prince and colleagues (2007) argue that there is consistent evidence for depression leading to the development of chronic physical health problems such as coronary heart disease and stroke, and depression in pregnancy potentially leading to infant stunting and mortality.

Causal pathways

It has been hypothesised that increases in proinflammatory cytokines in depression and increased adrenocortical reactivity may also lead to atherosclerosis, and with it increased risk for both stroke and coronary artery disease (Wichers & Maes, 2002). In the latter, autonomic changes in depression may also cause electrocardiogram (ECG) changes, which favour the development of coronary disease. Another suggested way in which depression may increase the likelihood of a person developing a physical disease is by the immune changes that occur during depression: changes in immune cell classes with an increase in white cell counts and a relative increase in neutrophils, increases in measures of immune activation, and a suppression of mitogen-induced lymphocyte proliferation with a reduction in natural killer cells (Irwin, 1999). Changes in natural killer cells and T-lymphocytes in depression may also lead to lowered resistance to AIDS in HIV infections. Menkes and McDonald (2000) have argued that exogenous interferons may cause both depression and increased pain sensitivity in susceptible people, by suppressing tryptophan availability and therefore serotonin synthesis. More prosaic explanations include reduced physical activity in people with depression (Whooley *et al.*, 2008).

2.4 CONSEQUENCES OF DEPRESSION IN ADULTS WITH A CHRONIC PHYSICAL HEALTH PROBLEM

Prince and colleagues (2007) argue that there is consistent evidence for depression affecting the outcome of coronary heart disease, stroke and diabetes. The evidence in support of this is reviewed below.

2.4.1 Effects on length of survival

Depression may lead to a shorter life expectancy (Evans *et al.*, 2005), and therefore treatment might be expected to prolong life. However, the studies required to demonstrate this have not been carried out because they would require long follow-up periods accompanied by prolonged treatment of depression with a control group denied, or at least not in receipt of, such treatment. DiMatteo and colleagues (2000), in a meta-analysis of factors related to non-compliance, found that depressed patients were three times more likely to be non-compliant with treatment recommendations than non-depressed patients, suggesting that there may be real advantages to treating depression among the physically ill. In people with heart disease, Van Melle and colleagues (2004) report a more than double greater risk of death with comorbid depression.

2.4.2 Effects on quality of life

As the severity of depression increases, the subjective quality of life decreases. One of the reasons for persevering with active treatment for depression is that even if the outlook for survival is not improved, the quality of survival may be greatly enhanced. In the large study by Moussavi and colleagues (2007), particularly low health-status scores were found in those with depression comorbid with a chronic physical health problem.

2.4.3 Advantages of treating depression in adults with a chronic physical health problem

Effects on length of survival

Depressive disorder predicts increased mortality after a heart attack, but the risk may be confined to people who develop depression after their heart attack (Frasure-Smith *et al.*, 1993). Others such as Prince and colleagues (2007) argue that there is consistent evidence for depression being a consequence of coronary heart disease, stroke and HIV/AIDS and while Bogner and colleagues (2007) claim that effective treatment of depression may decrease mortality in diabetes.

Effects on disease management of the chronic physical health problem

While randomised trials on the treatment of depression often report beneficial effects on outcome measures of depression, they often fail to show much effect on heart disease (Berkmann *et al.*, 2003; Glassman *et al.*, 2002) or diabetes (Katon *et al.*, 2006; Williams *et al.*, 2004). More recently, trials of collaborative care for depression (which has its origins in the management of chronic disease) have focused on people with depression and a chronic physical health problem (for example, Katon *et al.*, 2004). However, Gilbody and colleagues (2008a) conclude on the basis of a meta-analysis that depression can be treated effectively by collaborative care, but there does not appear to be consistent evidence that such treatment improves physical outcomes.

Effects on quality of life and related measures

Treatment for depression does have other beneficial effects on outcomes other than measures of depression. Simon and colleagues (2005) showed improvements in social and emotional functioning, and disability, in a mixed group of people with chronic physical health problems in primary care; Mohr and colleagues (2007) demonstrated improvements in both disability and fatigue with cognitive behavioural therapy (CBT) for depression in patients with multiple sclerosis; Lin and colleagues (2003) showed that treatment of depression in patients with arthritis resulted in improved arthritis-related pain, functional outcomes, and better general health status and overall quality of life, in addition to having fewer depressive symptoms. Based on studies in this area, von Korff and colleagues (2009) argue that the weight of the evidence suggests that, in addition to reducing depressive symptoms, the treatment of depression is effective in reducing functional disability. Treatment for depression, as one might expect, is associated with a smaller beneficial effect for severe pain (Kroenke et al., 2008; Mavandadi et al., 2007; Thielke et al., 2007).

2.4.4 Disadvantages of treating depression in adults with a chronic physical health problem

The possibility of the iatrogenic effects of treatment, especially with reference to interactions and side effects of antidepressant medication, needs to be noted. Side

effects may add to a patient's discomfort from the physical health problem, while others may deleteriously affect the disease process; for example Broadley and colleagues (2002) argue that selective serotonin reuptake inhibitors (SSRIs) such as paroxetine can inhibit the function of vascular endothelial cells in arteries: these cells are crucial to the maintenance of arterial integrity and hence to the prevention of atherosclerosis.

2.5 THE ECONOMIC COST OF DEPRESSION IN ADULTS WITH A CHRONIC PHYSICAL HEALTH PROBLEM

There is widespread recognition of the significant burden that depression alone imposes on individuals, their carers, health services and communities, around the world. Within the UK, it is estimated that there are 1.24 million people with depression in England, and this is projected to rise by 17% to 1.45 million by 2026. Overall, the total cost of services for depression in England in 2007 was estimated to be £1.7 billion while lost employment increased this total to £7.5 billion. By 2026, these figures are projected to be £3 billion and £12.2 billion respectively (McCrone *et al.*, 2008). However, while there is plenty of published evidence on the economic burden of depression alone, there is less evidence on the combined economic impact of depression in patients with a chronic physical health problem, especially within the UK setting.

Two US studies assessed healthcare costs in relation to patients with a diagnosis of diabetes and depressive symptoms (Ciechanowski et al., 2000, Egede et al., 2002). The study by Ciechanowski and colleagues (2000) assessed direct healthcare costs over 6 months including primary care, specialty care, emergency department, inpatient services, mental healthcare and prescription medications. Overall, the results showed higher healthcare utilisation and costs among diabetic patients with severe comorbid depression. These increased healthcare costs were largely explained by increased medical, rather than mental health, utilisation. The study by Egede and colleagues (2002) compared depressed and non-depressed individuals from the 1996 Medical Expenditure Panel Survey to identify differences in healthcare use and expenditures in patients with diabetes (Egede et al., 2002). Healthcare resource-use categories included hospital inpatient days, outpatient visits, emergency department visits and medications. Overall, diabetic patients with depression had significantly higher total healthcare expenditures than non-depressed diabetic patients. These differences were largely due to higher numbers of outpatient visits and prescription medications among diabetic individuals with depression.

A Canadian-based study evaluated healthcare costs over 1 year among post-myocardial infarction patients with depressive symptoms (Beck Depression Inventory [BDI] scores of \geq 10) (Frasure-Smith *et al.*, 2000). Medicare billing records were used to collect resource-use data including: physician costs, inpatient stay, revascularisation procedures, re-admissions, emergency visits and outpatient visits. Overall, during the first year post-discharge, estimated costs were significantly higher for depressed patients than for non-depressed patients. Depressed post-myocardial

Depression in adults with a chronic physical health problem

infarction patients were more likely to be re-admitted and spent more days in hospital than non-depressed patients. The major reasons for the depression-related increase in costs were greater use of emergency rooms and outpatient visits to physicians, although psychiatric contacts were rare. Another Canadian-based study evaluated healthcare costs over 3 years in a retrospective cohort of patients with heart failure who were diagnosed with depression or receiving antidepressant medication (Sullivan *et al.*, 2002). After adjusting for confounding variables, in comparison with patients with heart failure and no depression, costs were 26% higher in the antidepressant prescription group and 29% higher in patients diagnosed with depression.

The limited non-UK based evidence presented here suggests that depression imposes a significant additional burden on patients with a chronic physical health problem and society in general, in terms of healthcare costs and lost productivity. It is also likely that these costs will continue to rise significantly in future years. Therefore, efficient use of available healthcare resources is necessary to treat depression in adults with a chronic physical health problem.

3 METHODS USED TO DEVELOP THIS GUIDELINE

3.1 OVERVIEW

The development of this guideline drew upon methods outlined by NICE (*The Guidelines Manual* [NICE, 2007b]). A team of healthcare professionals, lay representatives and technical experts known as the GDG, with support from NCCMH staff, undertook the development of a patient-centred, evidence-based guideline. There are six basic steps in the process of developing a guideline:

- define the scope, which sets the parameters of the guideline and provides a focus and steer for the development work
- define clinical questions considered important for practitioners and service users
- develop criteria for evidence searching and search for evidence
- design validated protocols for systematic review and apply to evidence recovered by search
- synthesise and (meta-) analyse data retrieved, guided by the clinical questions, and produce evidence profiles and summaries
- answer clinical questions with evidence-based recommendations for clinical practice.

The clinical practice recommendations made by the GDG are therefore derived from the most up-to-date and robust evidence base for the clinical and cost effectiveness of the treatments and services used in the treatment and management of depression in people with a chronic physical health problem. In addition, to ensure a service user and carer focus, the concerns of people with depression and a chronic physical health problem and their carers regarding health and social care have been highlighted and addressed by recommendations agreed by the whole GDG.

3.2 THE SCOPE

Guideline topics are selected by the Department of Health and the Welsh Assembly Government, which identify the main areas to be covered by the guideline in a specific remit (see NICE, 2007b). The NCCMH developed a scope for the guideline based on the remit.

The purpose of the scope is to:

- provide an overview of what the guideline will include and exclude
- identify the key aspects of care that must be included
- set the boundaries of the development work and provide a clear framework to enable work to stay within the priorities agreed by NICE and the NCC and the remit from the Department of Health/Welsh Assembly Government

- inform the development of the clinical questions and search strategy
- inform professionals and the public about expected content of the guideline
- keep the guideline to a reasonable size to ensure that its development can be carried out within the allocated period.

The draft scope was subject to consultation with registered stakeholders over a 4-week period. During the consultation period, the scope was posted on the NICE website (www.nice.org.uk). Comments were invited from stakeholder organisations and the Guideline Review Panel (GRP). Further information about the GRP can also be found on the NICE website. The NCCMH and NICE reviewed the scope in light of comments received, and the revised scope was signed off by the GRP.

3.3 THE GUIDELINE DEVELOPMENT GROUP

The GDG consisted of: professionals in psychiatry, clinical psychology, health psychology, nursing, general practice, occupational therapy, pharmacy, gerontology, cardiology, rheumatology; academic experts in psychiatry and psychology; and a person with depression and a chronic physical health problem. The GDG was recruited according to the specifications set out in the scope and in line with the process set out in the NICE guideline manual (NICE, 2007b). The guideline development process was supported by staff from the NCCMH, who undertook the clinical and health economics literature searches, reviewed and presented the evidence to the GDG, managed the process, and contributed to drafting the guideline.

3.3.1 Guideline Development Group meetings

GDG meetings were held between 22 January 2008, and 20 January 2009. During each day-long GDG meeting, in a plenary session, clinical questions and clinical and economic evidence were reviewed and assessed, and recommendations formulated. At each meeting, all GDG members declared any potential conflicts of interest, and the concerns of the person with depression and a chronic physical health problem were routinely discussed as part of a standing agenda.

3.3.2 Topic groups

The GDG divided its workload along clinically relevant lines to simplify the guideline development process, and GDG members formed smaller topic groups to undertake guideline work in that area of clinical practice. Three topic groups were formed to cover: (1) case identification and service configuration, (2) pharmacological interventions and (3) psychological and psychosocial interventions. These groups were designed to efficiently manage the large volume of evidence needing to be appraised prior to presenting it to the GDG as a whole. Each topic group was chaired by a GDG member with expert knowledge of the topic area (one of the healthcare professionals). Topic groups refined the clinical questions and the clinical definitions of treatment interventions, reviewed and prepared the evidence with the systematic reviewer before presenting it to the GDG as a whole and helped the GDG to identify further expertise in the topic. Topic group leaders reported the status of the group's work as part of the standing agenda. They also introduced and led the GDG discussion of the evidence review for that topic and assisted the GDG Chair in drafting the section of the guideline relevant to the work of each topic group. A group was also convened comprising the service user representative and members of the NCCMH review team to develop the chapter on experience of care (Chapter 4). The service user and NCCMH review team jointly ran the group and presented their findings at GDG meetings.

3.3.3 People with depression and a chronic physical health problem

A person with direct experience of services gave an integral service-user focus to the GDG and the guideline. They contributed as a full GDG member in writing the clinical questions, helping to ensure that the evidence addressed their views and preferences, highlighting sensitive issues and terminology relevant to the guideline, and bringing service user research to the attention of the GDG. In drafting the guideline they contributed to writing the guideline's introduction and Chapter 4, and identified recommendations from the service user perspective.

3.3.4 Special advisers

Special advisers, who had specific expertise in one or more aspects of treatment and management relevant to the guideline, assisted the GDG, commenting on specific aspects of the developing guideline and, where necessary, making presentations to the GDG. Appendix 3 lists those who agreed to act as special advisers.

3.3.5 National and international experts

National and international experts in the area under review were identified through the literature search and through the experience of the GDG members. These experts were contacted to recommend unpublished or soon-to-be-published studies to ensure that up-to-date evidence was included in the development of the guideline. They informed the group about completed trials at the pre-publication stage, systematic reviews in the process of being published, studies relating to the cost effectiveness of treatment, and trial data if the GDG could be provided with full access to the complete trial report. Appendix 6 lists researchers who were contacted.

3.4 CLINICAL QUESTIONS

Clinical questions were used to guide the identification and interrogation of the evidence base relevant to the topic of the guideline. Before the first GDG meeting, clinical questions were prepared by NCCMH staff based on the scope and an overview of existing guidelines, and discussed with the guideline Chair. The draft clinical questions were then discussed by the GDG at the first few meetings and amended as necessary. Where appropriate, the questions were refined once the evidence had been searched and, where necessary, subquestions were generated. Questions submitted by stakeholders were also discussed by the GDG and the rationale for not including questions was recorded in the minutes. The final list of clinical questions can be found in Appendix 7.

For questions about interventions, the PICO (patient, intervention, comparison and outcome) framework was used. This structured approach divides each question into four components: the patients (the population under study), the interventions (what is being done), the comparisons (other main treatment options) and the outcomes (the measures of how effective the interventions have been) (see Table 3).

Questions relating to diagnosis do not involve an intervention designed to treat a particular condition, therefore the PICO framework was not used. Rather, the questions were designed to pick up key issues specifically relevant to diagnostic tests – for example, their accuracy, reliability, safety and acceptability to the patient.

To help facilitate the literature review, a note was made of the best study design type to answer each question. There are four main types of clinical question of relevance to NICE guidelines. These are listed in Table 4. For each type of question, the

Table 3: Features of a well-formulated question on effectiveness intervention – the PICO guide

| Patients/population | Which patients or population of patients are we interested in? How can they be best described? Are there subgroups that need to be considered? |
|---------------------|--|
| Intervention | Which intervention, treatment or approach should be used? |
| Comparison | What is/are the main alternative/s to compare with the intervention? |
| Outcome | What is really important for the patient? Which outcomes should be considered: intermediate or short-term measures; mortality; morbidity and treatment complications; rates of relapse; late morbidity and readmission; return to work, physical and social functioning and other measures, such as quality of life; general health status; costs? |

| Type of question | Best primary study design |
|---|--|
| Effectiveness or other impact of an intervention | RCT; other studies that may be considered in the absence of an RCT are the following: internally/externally controlled before and after trial, interrupted time-series |
| Accuracy of information (for example, risk factor, test, prediction rule) | Comparing the information against a valid gold standard in a randomised trial or inception cohort study |
| Rates (of disease, patient experience, rare side effects) | Cohort, registry, cross-sectional study |

Table 4: Best study design to answer each type of question

best primary study design varies, where 'best' is interpreted as 'least likely to give misleading answers to the question'.

However, in all cases, a well-conducted systematic review of the appropriate type of study is likely to always yield a better answer than a single study.

Deciding on the best design type to answer a specific clinical or public health question does not mean that studies of different design types addressing the same question were discarded.

3.5 SYSTEMATIC CLINICAL LITERATURE REVIEW

The aim of the clinical literature review was to systematically identify and synthesise relevant evidence from the literature to answer the specific clinical questions developed by the GDG. Thus, clinical practice recommendations are evidence-based where possible and, if evidence is not available, informal consensus methods are used (see Section 3.5.12) and the need for future research is specified.

3.5.1 Methodology

A step-wise, hierarchical approach was taken to locating and presenting evidence to the GDG. The NCCMH developed this process based on methods set out in *The Guidelines Manual* (NICE, 2007b) and after considering recommendations from a range of other sources. These included:

- Clinical Policy and Practice Program of the New South Wales Department of Health (Australia)
- Clinical Evidence online
- The Cochrane Collaboration

- Grading of Recommendations: Assessment, Development and Evaluation (GRADE) Working Group.
- New Zealand Guidelines Group
- NHS Centre for Reviews and Dissemination
- Oxford Centre for Evidence-Based Medicine
- Oxford Systematic Review Development Programme
- Scottish Intercollegiate Guidelines Network (SIGN)
- United States Agency for Healthcare Research and Quality.

3.5.2 The review process

During the development of the scope, a more extensive search was undertaken for systematic reviews and guidelines published since the first NICE depression guideline. These were used to inform the development of review protocols for each topic group. Review protocols included the relevant clinical question(s), the search strategy, the criteria for assessing the eligibility of studies, and any additional assessments.

The initial approach taken to locating primary-level studies depended on the type of clinical question and potential availability of evidence. Based on the first NICE depression guideline and GDG knowledge of the literature, a decision was made about which questions were best addressed by good practice based on expert opinion, which questions were likely to have a good evidence base and which questions were likely to have little or no directly relevant evidence. Recommendations based on good practice were developed by informal consensus of the GDG. For questions with a good evidence base, the review process depended on the type of key question (see below). For questions that were unlikely to have a good evidence base, a brief descriptive review was initially undertaken by a member of the GDG.

Searches for evidence were updated between 6 and 8 weeks before the guideline consultation. After this point, studies were included only if they were judged by the GDG to be exceptional (for example, the evidence was likely to change a recommendation).

3.5.3 The search process for questions concerning interventions

For questions related to interventions, the initial evidence base was formed from well-conducted RCTs that addressed at least one of the clinical questions. Although there are a number of difficulties with the use of RCTs in the evaluation of interventions in mental health, the RCT remains the most important method for establishing treatment efficacy. For other clinical questions, searches were for the appropriate study design (see above).

The search was exhaustive, using several databases and other sources. For RCTs the search consisted of terms relating to the clinical condition (that is, depression and a chronic physical health problem) and study design only, thereby yielding the largest number of relevant papers that might otherwise be missed by more specific searches,

formed around additional elements of the question, including interventions and the outcomes of interest. The GDG did not limit the search to any particular therapeutic modality. Standard mental health related bibliographic databases (that is, CINAHL, Cochrane Library, EMBASE, MEDLINE, PsycINFO) were used for the initial search for all studies potentially relevant to the guideline. Where the evidence base was large, recent high-quality English-language systematic reviews were used primarily as a source of RCTs (see Appendix 11 for quality criteria used to assess systematic reviews). However, in some circumstances existing datasets were utilised. Where this was the case, data were cross-checked for accuracy before use. New RCTs meeting inclusion criteria set by the GDG were incorporated into the existing reviews and fresh analyses performed.

After the initial search, results were scanned liberally to exclude irrelevant papers, the review team used a purpose-built 'study information' database to manage both the included and the excluded studies (eligibility criteria were developed after consultation with the GDG). Double checking of all excluded studies was not done routinely, but a selection of abstracts was checked to ensure reliability of the sifting. For questions without good-quality evidence (after the initial search), a decision was made by the GDG about whether to (a) repeat the search using subject-specific databases (for example, AMED, ERIC, OpenSIGLE or Sociological Abstracts), (b) conduct a new search for lower levels of evidence or (c) adopt a consensus process (see Section 3.5.12). Future guidelines will be able to update and extend the usable evidence base starting from the evidence collected, synthesised and analysed for this guideline.

In addition, searches were made of the reference lists of all eligible systematic reviews and included studies, as well as the list of evidence submitted by stakeholders. Known experts in the field, based both on the references identified in early steps and on advice from GDG members, were sent letters requesting relevant studies that were in the process of being published (see Appendix 6)². In addition, the tables of contents of appropriate journals were periodically checked for relevant studies.

3.5.4 The search process for questions of diagnosis and prognosis

For questions related to diagnosis, case identification and prognosis, the search process was the same as described above, except that the initial evidence base was formed from studies with the most appropriate and reliable design to answer the particular question. That is, for questions about diagnosis, the initial search was for cross-sectional studies; for questions about prognosis, it was for cohort studies of representative patients. In situations where it was not possible to identify a substantial body of appropriately designed studies that directly addressed each clinical question, a consensus process was adopted (see Section 3.5.12).

²Unpublished full trial reports were also accepted where sufficient information was available to judge eligibility and quality (see Section 3.5.7).

3.5.5 Search filters

Search filters developed by the review team consisted of a combination of subject heading and free-text phrases. Specific filters were developed for the guideline topic and, where necessary, for each clinical question. In addition, the review team used filters developed for systematic reviews, RCTs and other appropriate research designs (Appendix 9).

3.5.6 Study selection

All primary-level studies included after the first scan of citations were acquired in full and re-evaluated for eligibility (based on the relevant review protocol) at the time they were being entered into the study database. Appendix 8 lists the standard inclusion and exclusion criteria. More specific eligibility criteria were developed for each clinical question and are described in the relevant clinical evidence chapters. Eligible systematic reviews and primary-level studies were critically appraised for methodological quality (see Appendix 11 for the quality checklists and Appendix 18 for characteristics of each study including quality assessment). The eligibility of each study was confirmed by at least one member of the appropriate topic group.

For some clinical questions, it was necessary to prioritise the evidence with respect to the UK context (that is, external validity). To make this process explicit, the topic groups took into account the following factors when assessing the evidence:

- participant factors (for example, gender, age and ethnicity)
- provider factors (for example, model fidelity, the conditions under which the intervention was performed and the availability of experienced staff to undertake the procedure)
- cultural factors (for example, differences in standard care and differences in the welfare system).

It was the responsibility of each topic group to decide which prioritisation factors were relevant to each clinical question in light of the UK context and then decide how they should modify their recommendations.

3.5.7 Unpublished evidence

The GDG used a number of criteria when deciding whether or not to accept unpublished data. First, the evidence must have been accompanied by a trial report containing sufficient detail to properly assess the quality of the research; second, where evidence was submitted directly to the GDG, it must have been done so with the understanding that details would be published in the full guideline. However, the GDG recognised that unpublished evidence submitted by investigators might later be retracted by those investigators if the inclusion of such data would jeopardise publication of their research.

3.5.8 Data extraction

Study characteristics and outcome data were extracted from all eligible studies, which met the minimum quality criteria, using the study database and Review Manager 4.2.7 (Cochrane Collaboration, 2004) for most outcomes. Study characteristics and outcome data on diagnostic accuracy (see Appendix 20) were extracted using Wordbased forms and Stata 10 (StataCorp, 2007).

In most circumstances, for a given outcome (continuous and dichotomous) where more than 50% of the number randomised to any group were lost to follow-up, the data were excluded from the analysis (except for the outcome 'leaving the study early', in which case the denominator was the number randomised). Where possible, dichotomous efficacy outcomes were calculated on an intention-to-treat basis (that is, a 'once-randomised-always-analyse' basis). Where there was good evidence that those participants who ceased to engage in the study were likely to have an unfavourable outcome, early withdrawals were included in both the numerator and denominator. Adverse effects were entered into Review Manager as reported by the study authors because it was usually not possible to determine whether early withdrawals had an unfavourable outcome. Where there was limited data for a particular review, the 50% rule was not applied. In these circumstances, the evidence was downgraded due to the risk of bias.

Where necessary, standard deviations were calculated from standard errors (SEs), confidence intervals (CIs) or p-values according to standard formulae (see the Cochrane Reviewers' Handbook 4.2.7 [Cochrane Collaboration, 2008]). Data were summarised using the generic inverse variance method using Review Manager 4.2.7 (Cochrane Collaboration, 2004).

Consultation with another reviewer or members of the GDG was used to overcome difficulties with coding. Data from studies included in existing systematic reviews were extracted independently by one reviewer and cross-checked with the existing dataset. Where possible, two independent reviewers extracted data from new studies. Where double data extraction was not possible, data extracted by one reviewer were checked by the second reviewer. Disagreements were resolved with discussion. Where consensus could not be reached, a third reviewer or GDG members resolved the disagreement. Masked assessment (that is, blind to the journal from which the article comes, the authors, the institution and the magnitude of the effect) was not used since it is unclear that doing so reduces bias (Berlin, 2001; Jadad *et al.*, 1996).

3.5.9 Synthesising the evidence

Analysis of efficacy studies

Where possible, meta-analysis was used to synthesise the evidence using Review Manager 4.2.7 (Cochrane Collaboration, 2004) for effectiveness data and Stata 10 for diagnostic accuracy. If necessary, reanalyses of the data or sub-analyses were used to answer clinical questions not addressed in the original studies or reviews. Studies

Review: NCCMH clinical guideline review (Example) Comparison: 01 Intervention A compared to a control group Outcome: 01 Number of people who did not show remission Study Intervention A Control RR (fixed) Weight RR (fixed) or sub-category 01 Intervention A vs. control 27/28 [0.41. 0.84] Griffiths1994 14/15 22.30 0.79 [0.56, 1.10] 0.84 [0.66, 1.09] Lee1986 11/15 Treasure 1994 21/28 24/27 45/66 100.00 Subtotal (95% CI) 65/70 0.73 [0.61, 0.88] Test for heterogeneity: Chi² = 2.83, df = 2 (P = 0.24), l² = 29.3% Test for overall effect: Z = 3.37 (P = 0.0007) 0.2

Favours intervention

Favours control

Figure 1: Example of a forest plot displaying dichotomous data

have been given a 'study ID' to make them easier to identify in the text, tables and appendices of this guideline. Study IDs are composed of the first author's surname followed by the year of publication. References to included and excluded studies can be found in Appendix 18.

Dichotomous outcomes were analysed as relative risks (RR) with the associated 95% CI (for an example, see Figure 1). A relative risk (also called a 'risk ratio') is the ratio of the treatment event rate to the control event rate. An RR of 1 indicates no difference between treatment and control. In Figure 1, the overall RR of 0.73 indicates that the event rate (that is, non-remission rate) associated with intervention A is about three quarters of that with the control intervention or, in other words, the RR reduction is 27%.

The CI shows that 95% of the time the true treatment effect will lie within this range and can be used to determine statistical significance. If the CI does not cross the 'line of no effect', the effect is statistically significant.

Continuous outcomes were analysed as weighted mean differences (WMD), or as a standardised mean difference (SMD) when different measures were used in different studies to estimate the same underlying effect (for an example, see Figure 2). If provided, intention-to-treat data, using a method such as 'last observation carried forward', were preferred over data from completers.

To check for consistency between studies, both the I^2 test of heterogeneity and a visual inspection of the forest plots were used. The I^2 statistic describes the

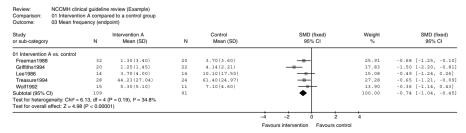


Figure 2: Example of a forest plot displaying continuous data

proportion of total variation in study estimates that is due to heterogeneity (Higgins & Thompson, 2002). The I^2 statistic was interpreted in the following way:

- ◆ >50%: notable heterogeneity (an attempt was made to explain the variation by conducting sub-analyses to examine potential moderators. In addition, studies with effect sizes greater than two standard deviations from the mean of the remaining studies were excluded using sensitivity analyses. If studies with heterogeneous results were found to be comparable with regard to study and participant characteristics, a random-effects model was used to summarise the results [DerSimonian & Laird, 1986]. In the random-effects analysis, heterogeneity is accounted for both in the width of CIs and in the estimate of the treatment effect. With decreasing heterogeneity the random-effects approach moves asymptotically towards a fixed-effects model).
- 30 to 50%: moderate heterogeneity (both the chi-squared test of heterogeneity and a visual inspection of the forest plot were used to decide between a fixed and random-effects model).
- <30%: mild heterogeneity (a fixed-effects model was used to synthesise the results).

To explore the possibility that the results entered into each meta-analysis suffered from publication bias, data from included studies were entered, where there was sufficient data, into a funnel plot. Asymmetry of the plot was taken to indicate possible publication bias and investigated further.

An estimate of the proportion of eligible data that were missing (because some studies did not include all relevant outcomes) was calculated for each analysis.

Included/excluded studies tables, generated automatically from the study database, were used to summarise general information about each study (see Appendix 18). Where meta-analysis was not appropriate and/or possible, the reported results from each primary-level study were also presented in the included studies table (and included, where appropriate, in a narrative review).

Analysis of diagnostic accuracy studies

The main outcomes extracted for diagnostic accuracy studies were sensitivity, specificity, positive predictive validity and negative predictive validity. These are discussed in detail below. In addition, negative likelihood ratios, positive likelihood ratios, and area under the curve (AUC) are briefly described.

The sensitivity of an instrument refers to the proportion of those with the condition who test positive. An instrument that detects a low percentage of cases will not be very helpful in determining the numbers of patients who should receive a known effective treatment, as many individuals who should receive the treatment will not do so. This would make for poor planning and underestimating the prevalence of the disorder and the costs of treatments to the community. As the sensitivity of an instrument increases, the number of false negatives it detects will decrease.

The specificity of an instrument refers to the proportion of those without the condition who test negative. This is important so that healthy individuals are not given treatments they do not need. As the specificity of an instrument increases, the number of false positives will decrease.

To illustrate this: from a population in which the point prevalence rate of depression is 10% (that is, 10% of the population has depression at any one time), 1000 people are given a test which has 90% sensitivity and 85% specificity. It is known that 100 people in this population have depression, but the test detects only 90 (true positives), leaving 10 undetected (false negatives). It is also known that 900 people do not have depression, and the test correctly identifies 765 of these (true negatives), but classifies 135 incorrectly as having depression (false positives). The positive predictive value of the test (the number correctly identified as having depression as a proportion of positive tests) is 40% (90/90 + 135), and the negative predictive value (the number correctly identified as not having depression as a proportion of negative tests) is 98% (765/765 + 10). Therefore, in this example a positive test result is correct in only 40% of cases, whilst a negative result can be relied upon in 98% of cases.

The example above illustrates some of the main differences between positive predictive values and negative predictive values in comparison with sensitivity and specificity. For both positive predictive values and negative predictive values prevalence explicitly forms part of their calculation (see Altman & Bland, 1994a). When the prevalence of a disorder is low in a population this is generally associated with a higher negative predictive value and a lower positive predictive value. Therefore, although these statistics are concerned with issues probably more directly applicable to clinical practice (for example, the probability that a person with a positive test result actually has depression), they are largely dependent on the characteristics of the populations sampled and cannot be universally applied (Altman & Bland, 1994a).

In contrast, sensitivity and specificity do not theoretically depend on prevalence (Altman & Bland, 1994b). For example, sensitivity is concerned with the performance of an identification test conditional on a person having depression. Therefore the higher false positives often associated with samples of low prevalence will not affect such estimates. The advantage of this approach is that sensitivity and specificity can be applied across populations (Altman & Bland, 1994b). However, the main disadvantage is that clinicians tend to find such estimates more difficult to interpret.

When describing the sensitivity and specificity of the different instruments, the GDG defined 'excellent' as values above 0.9, 'good' as 0.8 to 0.9, 'moderate' as 0.5 to 0.7, 'low' as 0.3 to 0.5, and 'poor' as less than 0.3.

Receiver operating curves

The qualities of a particular tool are summarised in a receiver operator characteristic (ROC) curve, which plots sensitivity (expressed as %) against (100-specificity) (see Figure 3).

A test with perfect discrimination would have an ROC curve that passed through the top left hand corner; that is, it would have 100% specificity and pick up all true positives with no false positives. Whilst this is never achieved in practice, the AUC measures how close the tool gets to the theoretical ideal. A perfect test would have an AUC of 1, and a test with AUC above 0.5 is better than chance. As discussed above, because these measures are based on sensitivity and 100-specificity, theoretically these estimates are not affected by prevalence.

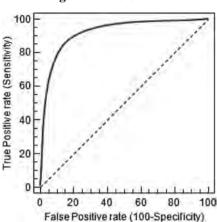


Figure 3: ROC curve

Negative and positive likelihood ratios

Negative (LR $^-$) and positive (LR $^+$) likelihood ratios examine similar outcomes to negative and positive predictive values, for example, whether a person with a positive test actually has the disorder. The main difference is that likelihood ratios are thought not to be dependent on prevalence. LR $^-$ is calculated by sensitivity/1-specificity and LR $^+$ is 1-sensitivity/specificity. A value of LR $^+$ >5 and LR $^-$ <0.3 suggests the test is relatively accurate (Fischer *et al.*, 2003).

Diagnostic odds ratios

The diagnostic odds ratio is calculated as (sensitivity x specificity)/[(1-sensitivity) x (1-specificity)] and is relatively independent of changes in prevalence. Tools with diagnostic odds ratios greater than 20 are likely to be useful for clinical practice.

3.5.10 Presenting the data to the Guideline Development Group

Study characteristics tables and, where appropriate, forest plots generated with Review Manager 4.2.7 (Cochrane Collection, 2004) were presented to the GDG to prepare a GRADE evidence profile table for each review and to develop recommendations.

Evidence profile tables

A GRADE evidence profile was used to summarise, with the exception of diagnostic studies (methods for these studies are at present not sufficiently developed), both the quality of the evidence and the results of the evidence synthesis (see Table 5 for an example of an evidence profile). For each outcome, quality may be reduced depending on the following factors:

• study design (randomised trial, observational study, or any other evidence)

Table 5: Example of GRADE evidence profile

| Quality a | Quality assessment | | | | | | Summary of findings | ndings | | | |
|----------------|---------------------|---------------------------|-----------------------------|----------------------------|---------------------------|------------------------------|---------------------|---------|-------------------------------------|---|------------------|
| | | | | | | | No. of patients | | Effect | | |
| No. of studies | Design | Limitations | Inconsistency | Indirectness | Imprecision | Other consider- ations | Intervention | Control | Relative (95% CI) | Absolute | Quality |
| Outcome 1 | 11 | | | | | | | | | | |
| 9 | Randomised | No serious limitations | No serious inconsistency | No serious indirectness | Serious ¹ | None | 8/191 | 7/150 | RR 0.94 (0.39 to 2.23) | 0 fewer per 100 (from 3 fewer to 6 more) | ⊕⊕⊕O MODERATE |
| Outcome 2 | 2.5 | | | | | | | | | | |
| 9 | Randomised | No serious limitations | No serious inconsistency | No serious indirectness | Serious ² | None | 55/236 | 63/196 | RR 0.44 (0.21 to 0.94) ³ | 18 fewer per 100 (from 2 fewer to 25 fewer) | ⊕⊕⊕O MODERATE |
| Outcome 3 | 33 | | | | | | | | | | |
| ε | Randomised | No serious limitations | No serious inconsistency | No serious indirectness | No serious imprecision | None | 83 | 81 | ı | MD -1.51 (-3.81 to 0.8) | НЗІН |
| Outcome 4 | 4. | | | | | | | | | | |
| 3 | Randomised | No serious limitations | No serious inconsistency | No serious indirectness | Serious ⁴ | None | 88 | 93 | ı | SMD -0.26 (-0.56 to 0.03) | ⊕⊕⊕O MODERATE |
| Outcome | | | | | | | | | | | |
| 4 | Randomised trial | No serious limitations | No serious inconsistency | No serious indirectness | Serious ⁴ | None | 109 | 114 | - | SMD -0.13 (-0.6 to 0.34) | ⊕⊕⊕O MODERATE |

¹The upper confidence limit includes an effect that, if it were real, would represent a benefit that, given the downsides, would still be worth it.

²The lower confidence limit crosses a threshold below which, given the downsides of the intervention, one would not recommend the intervention.

 $^{^3\}mathrm{Random}\text{-effects}$ model. $^{495\%}$ CI crosses the minimal importance difference threshold.

- limitations (based on the quality of individual studies; see Appendix 11 for the quality checklists)
- inconsistency (see section 3.5.9 for how consistency was measured)
- indirectness (that is, how closely the outcome measures, interventions and participants match those of interest)
- imprecision (based on the CI around the effect size).

For observational studies, the quality may be increased if there is a large effect, if plausible confounding would have changed the effect, or there is evidence of a dose–response gradient (details would be provided under the other considerations column). Each evidence profile also included a summary of the findings: number of patients included in each group, an estimate of the magnitude of the effect, and the overall quality of the evidence for each outcome.

The quality of the evidence was based on the quality assessment components (study design, limitations to study quality, consistency, directness and any other considerations) and graded using the following definitions:

- **High** = further research is very unlikely to change our confidence in the estimate of the effect
- **Moderate** = further research is likely to have an important impact on our confidence in the estimate of the effect and may change the estimate
- Low = further research is very likely to have an important impact on our confidence in the estimate of the effect and is likely to change the estimate
- **Very low** = any estimate of effect is very uncertain. For further information about the process and the rationale of producing an evidence profile table, see GRADE (2004).

3.5.11 Forming the clinical summaries and recommendations

Once the GRADE profile tables relating to a particular clinical question were completed, summary tables incorporating important information from the GRADE profiles were developed (these tables are presented in the evidence chapters; the full profiles are in Appendix 21).

The evidence base for depression in adults with a chronic physical health problem was much more limited than the literature for depression in the general population. In the judgement of the GDG, the nature of depression in the physically ill is not fundamentally different from the broader population who do not experience additional physical illness. Therefore, the GDG decided to draw upon the evidence for depression more generally when forming recommendations. In doing so the GDG for this guideline worked closely with the GDG updating the depression guideline (NICE, 2009; NCCMH, 2010) and discussed the clinical questions and the outcome of the reviews with them.

Extrapolating evidence from other populations is a complex process, therefore it is important to have transparent and clear principles guiding these judgements. Table 6 summarises the main principles used by the GDG and examples of these in the guideline. Where there was evidence regarding people with a chronic physical health

Table 6: Principles for extrapolating from general depression population

| Evidence from depression in the general population | Evidence from depression in adults with a chronic physical health problem | Decision whether to extrapolate | Example in the guideline |
|---|---|--|---|
| Positive | Positive | Yes | Pharmacological interventions, see Chapter 8; Physical activity and guided self-help, see Chapter 7 |
| Negative | Positive | No | Collaborative care, see Chapter 6 |
| Positive | Limited/no robust evidence | Judgement of the GDG: If considered important then extrapolate | Delivery of psychological interventions, see Chapter 7 |
| Positive | Negative/ contradictory | No | Interpersonal psychotherapy (IPT), see Chapter 7 |
| Contradictory | Negative/ contradictory | No | Counselling |

problem that contradicted that found in the general population, then extrapolation did not take place. When there were congruent findings (positive or negative evidence) in both the general population and the physically ill population, then evidence from both populations was considered. When there was positive evidence in the general population but no clear or robust evidence in the physically ill, then decisions on extrapolation were determined by the GDG.

Finally, the systematic reviewer in conjunction with the topic group lead produced a clinical evidence summary. Once the GRADE profiles and clinical summaries were finalised and agreed by the GDG and the evidence from depression in the general populations was taken into account, the associated recommendations were drafted, taking into account the trade-off between the benefits and downsides of treatment as well as other important factors. These included economic considerations, values of the GDG and society and the GDG's awareness of practical issues (Eccles *et al.*, 1998). The confidence surrounding the evidence in the depression update guideline (NCCMH, 2010) also influenced the GDG's decision to extrapolate.

3.5.12 Method used to answer a clinical question in the absence of appropriately designed, high-quality research

In the absence of appropriately designed, high-quality research, or where the GDG was of the opinion (on the basis of previous searches or their knowledge of the literature) that there were unlikely to be such evidence, either an informal or formal consensus process was adopted. This process focused on those questions that the GDG considered a priority.

Informal consensus

The starting point for the process of informal consensus was that a member of the topic group identified, with help from the systematic reviewer, a narrative review that most directly addressed the clinical question. Where this was not possible, a brief review of the recent literature was initiated.

This existing narrative review or new review was used as a basis for beginning an iterative process to identify lower levels of evidence relevant to the clinical question and to lead to written statements for the guideline. The process involved a number of steps:

- A description of what is known about the issues concerning the clinical question was written by one of the topic group members.
- Evidence from the existing review or new review was then presented in narrative form to the GDG and further comments were sought about the evidence and its perceived relevance to the clinical question.
- Based on the feedback from the GDG, additional information was sought and added to the information collected. This may include studies that did not directly address the clinical question but were thought to contain relevant data.
- If, during the course of preparing the report, a significant body of primary-level studies (of appropriate design to answer the question) was identified, a full systematic review was done.
- At this time, subject possibly to further reviews of the evidence, a series of statements that directly addressed the clinical question were developed.
- Following this, on occasions and as deemed appropriate by the GDG, the report
 was then sent to appointed experts outside the GDG for peer review and comment.
 The information from this process was then fed back to the GDG for further
 discussion of the statements.
- Recommendations were then developed and could also be sent for further external peer review.
- After this final stage of comment, the statements and recommendations were again reviewed and agreed upon by the GDG.

3.6 HEALTH ECONOMICS METHODS

The aim of the health economics was to contribute to the guideline's development by providing evidence on the cost effectiveness of interventions for people with depression and a chronic physical health problem covered in the guideline. This was achieved by:

- a systematic literature review of existing economic evidence
- economic modelling, where economic evidence was lacking or was considered inadequate to inform decisions; areas for further economic analysis were prioritised based on anticipated resource implications of the respective recommendations as well as on the quality and availability of respective clinical data.

Systematic search of the economic literature was undertaken on all areas covered in this guideline. Moreover, literature on health-related quality of life (HRQoL) of people with depression was systematically searched to identify studies reporting utility weights appropriate for people with a comorbid chronic physical health problem that could be utilised in a cost-utility analysis.

In addition to the systematic review of economic literature, the following economic issues were identified by the GDG in collaboration with the health economist as key priorities for economic modelling in this guideline:

- cost effectiveness of collaborative care versus usual care in the care of those with moderate and severe depression and a chronic physical health problem
- cost analysis of low-intensity psychological interventions.

These topics were selected after considering potential resource implications of the respective recommendations.

The rest of this section describes the methods adopted in the systematic literature review of economic studies undertaken for this guideline. Methods employed in *de novo* economic modelling carried out for this guideline are described in the respective sections of the guideline.

3.6.1 Search strategy

For the systematic review of economic evidence the standard mental-health-related bibliographic databases (EMBASE, MEDLINE, CINAHL and PsycINFO) were searched. For these databases, a health economics search filter adapted from the Centre for Reviews and Dissemination at the University of York was used in combination with a general search strategy for depression. Additional searches were performed in specific health economics databases (NHS Office of Health Economics Health Economic Evaluation Database [OHE HEED]), as well as in the Health Technology Assessment (HTA) database. For the HTA and NHS EED databases, the general strategy for depression was used. OHE HEED was searched using a shorter, database-specific strategy. Initial searches were performed in early 2008. The searches were updated regularly, with the final search performed in January 2009. Details of the search strategy for economic studies on interventions for people with depression and a chronic physical health problem are provided in Appendix 13.

In parallel to searches of electronic databases, reference lists of eligible studies and relevant reviews were searched by hand. Studies included in the clinical evidence review were also screened for economic evidence.

The systematic search of the literature identified approximately 35,000 references (stage 1). Publications that were clearly not relevant were excluded (stage 2). The abstracts of all potentially relevant publications were then assessed against a set of selection criteria by the health economist (stage 3). Full texts of the studies potentially meeting the selection criteria (including those for which eligibility was not clear from the abstract) were obtained (stage 4). Studies that did not meet the inclusion criteria, were duplicates, were secondary publications to a previous study, or had been updated in more recent publications were subsequently excluded (stage 5). Finally, all papers eligible for inclusion were assessed for internal validity and critically appraised (stage 6). The quality assessment was based on the checklists used by the *British Medical Journal* to assist referees in appraising full and partial economic analyses (Drummond & Jefferson, 1996) (see Appendix 14).

3.6.2 Selection criteria

The following inclusion criteria were applied to select studies identified by the economic searches for further analysis:

- Only papers published in English language were considered.
- Studies published from 1998 onwards were included. This date restriction was imposed in order to obtain data relevant to current healthcare settings and costs.
- Only studies from Organisation for Economic Co-operation and Development countries were included, as the aim of the review was to identify economic information transferable to the UK context.
- Selection criteria based on types of clinical conditions and patients were identical to the clinical literature review.
- Studies were included provided that sufficient details regarding methods and results were available to enable the methodological quality of the study to be assessed, and provided that the study's data and results were extractable. Poster presentations and abstracts were excluded from the review.
- Full economic evaluations that compared two or more relevant options and considered both costs and consequences (that is, cost-consequence analysis, costeffectiveness analysis, cost-utility analysis or cost-benefit analysis) were included in the review.
- Studies were included if they used clinical effectiveness data from an RCT, a prospective cohort study, or a systematic review and meta-analysis of clinical studies. Studies were excluded if they had a mirror-image or other retrospective design, or if they utilised efficacy data that were based mainly on assumptions.

3.6.3 Data extraction

Data were extracted by the health economist using a standard economic data extraction form (Appendix 15).

3.6.4 Presentation of economic evidence

The economic evidence identified by the health economics systematic review is summarised in the respective chapters of the guideline, following presentation of the clinical evidence. The references to included studies, as well as the evidence tables with the characteristics and results of economic studies included in the review, are provided in Appendix 17. Methods and results of economic modelling are reported in the economic sections of the respective evidence chapters.

3.7 METHODS FOR REVIEWING EXPERIENCE OF CARE

3.7.1 Introduction

The chapter on experience of care (Chapter 4) presents two different types of evidence: interviews from the Healthtalkonline website (www.healthtalkonline.org) and a review of the qualitative literature.

3.7.2 Interviews from Healthtalkonline

Using the interviews of people with depression and a chronic physical health problem available from healthtalkonline.org, the review team analysed the available data and identified emergent themes. Each transcript was read and re-read, and sections of the text were collected under different headings using a qualitative software program (NVivo). Two reviewers independently coded the data and all themes were discussed to generate a list of the main themes. The evidence is presented in the form of these themes, with selected quotations from the interviews. The methods used to synthesise the qualitative data are in line with good practice (Braun & Clarke, 2006).

3.7.3 Review of the qualitative literature

A systematic search for published reviews of relevant qualitative studies of people with depression and a chronic physical health problem was undertaken using standard NCCMH procedures as described in the other evidence chapters. Reviews were sought of qualitative studies that used relevant first-hand experiences of people with depression and a chronic physical health problem and their families or carers. The GDG did not specify a particular outcome. Instead, the review was concerned with any narrative data that highlighted the experience of care. The evidence is presented in the form of themes, which were again developed and reviewed by the topic group.

3.7.4 From evidence to recommendations

The themes emerging from the qualitative analysis of the Healthtalkonline transcripts and the literature review were reviewed by the topic group. They are summarised in Chapter 4 and this summary provides the evidence for the recommendations that appear in that chapter.

3.8 STAKEHOLDER CONTRIBUTIONS

Professionals, people with depression and a chronic physical health problem and companies have contributed to and commented on the guideline at key stages in its development. Stakeholders for this guideline include:

- people with depression and a chronic physical health problem/carer stakeholders: the national organisations for people with depression and a chronic physical health problem and carers that represent people whose care is described in this guideline
- professional stakeholders: the national organisations that represent healthcare professionals who are providing services to people with depression and a chronic physical health problem
- commercial stakeholders: the companies that manufacture medicines used in the treatment of depression in people with a chronic physical health problem
- Primary Care Trusts
- Department of Health and Welsh Assembly Government.
 Stakeholders have been involved in the guideline's development at the following points:
- commenting on the initial scope of the guideline and attending a briefing meeting held by NICE
- contributing possible clinical questions and lists of evidence to the GDG
- commenting on the draft of the guideline (see Appendices 4 and 5)
- highlighting factual errors in the pre-publication check.

3.9 VALIDATION OF THE GUIDELINE

Registered stakeholders had an opportunity to comment on the draft guideline, which was posted on the NICE website during the consultation period. Following the consultation, all comments from stakeholders and others were responded to, and the guideline updated as appropriate. The GRP also reviewed the guideline and checked that stakeholders' comments had been addressed.

Following the consultation period, the GDG finalised the recommendations and the NCCMH produced the final documents. These were then submitted to NICE for the pre-publication check where stakeholders were given the opportunity to highlight factual errors. Any errors were corrected by the NCCMH, then the guideline was formally approved by NICE and issued as guidance to the NHS in England and Wales.

4 EXPERIENCE OF CARE

4.1 INTRODUCTION

The chapter provides an overview of the experience of people with depression and a chronic physical health problem and their families/carers and healthcare professionals.

In the first section are first-hand personal accounts written by patients, which provide some experience of having depression and a chronic physical health problem. The next two sections comprise a qualitative analysis of the data provided by Healthtalkonline (http://www.healthtalkonline.org/). The interviews include both the experience of patients and of families/carers, and cover topics such as the psychosocial impact of a chronic physical health problem, the causal pathways to depression and the experience of depression and/or low mood. This is followed by a narrative review of primary qualitative studies identified by the GDG.

A summary of all themes across the different types of evidence is given, which provides a basis for the clinical recommendations. The GDG felt that it was important to take into account patients' perspectives when making recommendations for their provision of care.

4.2 PERSONAL ACCOUNTS

4.2.1 Introduction

This section comprises two first-hand personal accounts written by people with depression and a chronic physical health problem. Each author signed a consent form allowing the account to be reproduced in this guideline. It should be noted that these accounts are for illustration purposes only, and offer very different perspectives on having depression and a chronic physical health problem. The first explores the experience of having long-standing depression and a chronic autoimmune disease, and the effect that each condition had on the other; the second account chronicles the way that a diagnosis of depression was a barrier to identification of renal cancer. Despite their differences, a common theme was the way the symptoms of existing depression can mimic and mask symptoms of a chronic physical health problem.

4.2.2 Personal account A

My first experience of depression occurred at 16 on the death of my father from angina. I imagined I was suffering a heart attack which seemed very real. I now know this disorder to be somatisation, but at the time I believed I had a physical illness. Even at that age I was aware of the stigma associated with depression. It was 'hushed up'

in the family, which may largely have been because of my family's medical history: my mother suffered from severe postnatal depression. Whatever the reason, my family never discussed it. I felt that depression was something to be ashamed of and embarrassed about. This was compounded over the years when some friends would tell me to 'pull myself together'. If only it were as simple as that.

It may be that having this initial episode at such a young age is the reason I have relapsed. A pattern had been set and depression has always been just around the corner. Without doubt this first bout was the worst. I had little insight into what was happening. At times I wasn't even lucid.

My experience of depression has always been about loss: bereavement, break-up of relationships and redundancy. A hysterectomy at 36 caused a major depressive episode because I had always wanted children. I had counselling at various points in my life. Though helpful, I felt that it only scratched the surface and did not get to the root of my depression.

When I became ill with a chronic physical illness (Wegener's granulomatosis), which was diagnosed when I was 47, it was the loss of good physical health, a way of life, even my looks. I seemed to have aged overnight – others noticed. It would take time to manage the emotional impact of having this illness.

At onset of Wegener's, the only symptom was a general feeling of malaise. My GP thought I was depressed though I did not respond to medication (lofepramine). It was an understandable conclusion, given my medical history and subtlety of symptoms. But as the illness developed, the symptoms were more dramatic: breathlessness, nose bleeds, vomiting, persistent cough, rigor, profuse sweating, and a skin lesion.

A locum GP promised referral in a fortnight, and that promise was kept. Several invasive investigations lay ahead but confidence in the specialist allayed my fears. As I took the journey through biopsies and scans, this confidence grew. But on diagnosis (3 months after presentation), I reacted with flippancy and asked if I had only 6 months to live. (I smile at that, now after 7 years have elapsed!)

It was apparent that two of the specialists I saw, a consultant physician in respiratory medicine and an ear, nose and throat surgeon, had completely different styles of imparting information. The physician used more scientific explanations – I had no experience of inflammatory disease and certainly had never heard of auto-antibodies, immunosuppressants or knew what an ANCA [anti-neutrophil cytoplasmic antibody] reading was. My lack of comprehension may be attributed to the severity of the Wegener's attack and how ill I felt at this time but the terminology was well beyond my grasp. However, in contrast, the surgeon preferred to use layman's terms in his explanations – basically I had too much immunity, the opposite of a patient suffering from HIV. This was much easier to digest and understand.

Anxieties over my life expectancy stirred up emotions that I had not experienced in quite the same way before – frustration, anger, fear, uselessness, vulnerability and an element of grieving for myself, for the healthy person I used to be. Feelings of shame and even guilt because I could no longer be my mother's carer contributed to depression, often accompanied by anxiety attacks. In hindsight I perhaps should have expressed my fears to the clinicians; support may have been available, especially in respect to my mother's care. But we struggled on. I was attending regular hospital

appointments, though actual admittance was confined to biopsy procedures, which usually involved an overnight stay.

To friends I found myself repeating the same story of how the illness emerged and was diagnosed. Many found Wegener's hard to understand because the illness is rare and the symptoms well hidden. This left me feeling isolated. Until I contacted a support group, the only one who really understood was the specialist.

When it came to intervention, there was a choice and the specialist took time to explain the options. With limited Wegener's, spontaneous remission was a possibility. But I opted for treatment, believing it would have long-term benefits. While he had not influenced my decision, I could see the specialist's relief. Medication was complex and included cyclophosphamide (a chemotherapy drug), co-trimoxazole (an antibiotic) and Fosamax (a bisphosphonate) to counteract effects of prednisolone (a steroid). Initially I was taking 17 tablets a day, which was overwhelming. While I was reassured that treatment may prove effective, the drugs were associated with significant side effects: hair loss, massive weight gain and mooning of the face. Other possibilities were thinning of the skin, weakening of the bones, cataracts, diabetes, stomach ulcers, cancer of the bladder, cystitis and the risk of being unable to fight off infections.

A support group was a tremendous help from this point onwards. There was always someone available on the other end of a phone who had had similar experiences and could empathise. They encouraged me to educate myself so that I would be prepared for possible complications. The group has also put me in touch with a leading specialist in rhinology. From reading her research, I discovered there may be more I can do for myself – nasal sprays, creams and douches may be helpful for treating localised inflammation. With the agreement of my specialist and GP, I have begun a course of treatment.

Thankfully the specialist has always taken a holistic approach to my healthcare, not hesitating to suggest referral to a clinical psychologist as I approached the end of the treatment when my mother died. Just as the physical illness had peaked previously, so depression peaked very suddenly.

Symptoms of depression were frequent: periods of tearfulness, irritability, insomnia, diminished libido, over-sensitivity and total apathy. Perhaps more worryingly, I withdrew from friends who would have been only too willing to help. It was also the time when I began experiencing hypnagogic and hypnopompic hallucinations – they could be visual or auditory but were always dream-like and yet sudden, loud and vivid. It was unclear what was the cause – the physical illness or depression or both. As I become more involved in healthcare, I have come to realise that it is sometimes more than one factor which comes in to play. I have not experienced them often, but they were unpleasant, alarming and disturbed my sleep patterns.

My emotions had plummeted from relief at remission, to sadness over the death of my mother. It had all been too much. I had fought hard but it felt that I was left with nothing. I was alone, desperate and afraid of what the future might hold. An anti-depressant (amitriptyline) was prescribed by the GP. I was comfortable with this arrangement; however, had it been necessary in the midst of treatment, I would have preferred the specialist to prescribe. I tolerated the drug well. The only troublesome

side effect was dry mouth. It suited me better than the lofepramine, which had caused insomnia and constipation. In collaboration with the clinicians it was decided that medication alone was unlikely to be the solution. I must acknowledge that communication between primary and secondary care seemed very effective – the professionals were always up to speed with my treatment. There was an atmosphere of trust and support.

Though I was referred to the psychologist because of bereavement, she happened to specialise in working with the chronically ill. This was a bonus – I could come to terms with the illness as well as the loss of my mother. The psychologist stressed that it was OK to take the time I needed. Working through my feelings I began to realise that I am the same 'me' that I was before, even though physically my body doesn't get me around as efficiently. What I was lacking in energy and stamina, I would compensate for by developing my mind. I began to understand the triggers and warning signs of a depressive episode and the sorts of distractions that were going to make me well again. Relaxation tapes were of great benefit. Aromatherapy was also on offer, which was suggested by the Macmillan nurse; as well as providing reassurance throughout, she played a vital role as a linkage between the care of my physical health and the treatment of depression (this spanned across hospitals on different sites). I had started back at work on a phased return and while aromatherapy sessions appealed, they would place a large demand on my working week and I could not justify taking time out. Besides, both my employer and colleagues had been supportive throughout and I wanted to return to normal as soon as possible.

I feel that seeing a clinical psychologist took me a stage further than counselling had done previously. I had a tendency to relate every ailment to the Wegener's. In time I discovered that this is not always the case. Another recurring theme had been that I seemed to cope with a crisis as it occurred, when a numbness or hollow feeling prevailed. But I was only to suffer badly, perhaps 6 months down the line (when safe to do so). I explored fresh avenues and coping strategies on which I could focus whenever necessary. There were ideas for self-help: pacing, taking time out for myself (not easy for someone who had been a carer), gentle exercise such as walking and gardening and developing the ability to switch trains of negative thoughts to more positive ones. This tool has assisted me in dealing with the hallucinations. I also learnt a further tool relating to the application of verification. I had made assumptions surrounding both the illness and my mother's death – ones that I could not possibly know. I had been deceiving myself. This had been an almost constant inner commentary and it took practice to look at both events from different perspectives. The process was illuminating.

I believe I had a poor self image at this time, due to weight gain and thinning of hair. I offloaded all my concerns and worries when I saw the psychologist – it was a relief and brought some clarity to my thinking. One appointment stands out as a defining moment. We talked of serendipity and something struck a chord in my mind. I decided to put my experiences to good use. It was a sudden revelation and I was serious about it. By the next session, I had planned some fundraising, modest in aspiration but it would present opportunities. The answer had been within me all along but it took many therapy sessions for it to surface. My life changed direction.

I am convinced that the illness has been a blessing in disguise. I have tackled depression head on and subsequently moved on with my life. Entering the realm of patient involvement has changed my life into something quite extraordinary. Connecting with other patients has made me feel fulfilled and happy. The experience of illness had brought out the best in me. It has been a slow process but I have got through it. I am in a safe place. Perhaps the most significant indicator of my well-being is the ability to challenge myself, even taking a few risks. A career change beckons. I look to the future with optimism.

4.2.3 Personal account B

In spring 2006 I started getting unwell with tummy problems and noticeably lost weight. I had three bouts of tummy problems but was working long hours as I had been for a number of years. I was referred by my GP to the local acute hospital for tests on my bowels and stomach. I was also having bouts of severe pain on my left side and this had caused me to faint on two occasions in public. I was usually a person with a very strong stomach and had never had problems in that area before. I had had depression and had been living with dysthymia for years; it was just part of my life that I successfully coped with and worked around.

The tests between June and September 2006 showed nothing, but I had a CT scan in early October 2006. When I returned to the gastroenterology department for my CT results neither the registrar nor his staff could find them. The registrar was flippant and told me that my weight loss and abdominal pain were caused by my depression, and that there was nothing further the NHS could do for me. I tried to argue with him that I had not been ill with a depressive episode, but he did not listen to me.

When I got home, I felt guilty that I may have been wasting NHS time – perhaps I didn't know my own mind. But good sense prevailed and I rang the complaints department of the hospital and told them I would go away as long as the CT results confirmed nothing was wrong. I saw the same registrar 5 days later and he told me, without apologising, that my CT results showed a renal carcinoma in my right kidney.

If I had listened to that doctor, I would be well into the later stages of kidney cancer, if not dead now, all because on my hospital file it read 'history of depression'. Within 6 weeks I was on the operating table having my right kidney removed, which showed a stage 2 kidney cancer. It had grown 4 centimetres between October and December.

Since my operation I have looked up the symptoms for kidney cancer (weight loss, abdominal pain, tiredness, nausea) and while I accept it is an unusual cancer for a person of my age, I have since refused to return to that hospital for check ups. The doctors' assumptions about what a depressed patient looks like, and whether physical symptoms are taken seriously if you have a history of depression, don't leave me with confidence that I would be best treated there.

Also, it leaves me cold that a less articulate, less confident patient would be sitting at home having been told by the NHS that they couldn't do anything further – who looks out for the more vulnerable depressed patient?

4.3 QUALITATIVE ANALYSIS OF THE EXPERIENCE OF CARE FOR PEOPLE WITH A CHRONIC PHYSICAL HEALTH PROBLEM

4.3.1 Introduction

The following section consists of a qualitative analysis of personal accounts of people with a chronic physical health problem using Healthtalkonline. Healthtalkonline provides interviews with people with various disorders covering both physical and mental health. As yet, Healthtalkonline has not specifically looked at the experience of care for people with both depression and a chronic physical health problem. Therefore, the review team undertook a thematic analysis for this guideline using the interviews posted on the website to explore themes that are relevant to depression, including the experience of depression and/or low mood, the depressogenic effects of pharmacology and the psychosocial impact of a chronic physical health problem.

4.3.2 Methods

Using the interviews available from Healthtalkonline, the review team analysed the experience of 489 patients from across the UK. The chronic physical health problems covered in the analysis, which met the GDG's definition of a chronic condition, were: diabetes (type II), Parkinson's disease, epilepsy, heart attack, heart failure, stroke, HIV, breast cancer, lymphoma, arthritis and rheumatoid arthritis. Not all the conditions available on Healthtalkonline could be analysed because of feasibility issues. The review team also browsed the interviews on Healthtalkonline from people with depression to see if any interviewees also met criteria for a chronic physical health problem. Three further transcripts were identified.

The methods adopted by Healthtalkonline to collect interviews were two-fold. First, the participants were asked to describe everything that had happened to them since they first suspected a problem. The researchers tried not to interrupt the interviewees in order to have a relatively unstructured, narrative dataset. The second part was a semi-structured interview in which the researcher asked about particular issues that were not mentioned in the unstructured narrative but were of interest to the research team.

The review team for this guideline identified emergent themes relevant to the experience of people with depression and a chronic physical health problem. All themes were discussed with the GDG, who also generated a list of anticipated themes. The anticipated headings included: 'the experience of depression and/or low mood', 'psychosocial interventions', 'pharmacology' and 'pain'. Each transcript was read and re-read and sections of the text were collected under different headings. The headings that emerged from the data were: 'psychosocial impact of a chronic physical health problem', 'the causal pathways to depression', 'the experience of depression and/or low mood', 'the interaction between physical health problems and mental

health problems', 'psychosocial and psychological interventions' and 'pharmacological interventions'.

There are some limitations to the qualitative analysis of the experience of chronic physical health problems undertaken for this guideline. As the review team relied on transcripts collected by other researchers with their own aims and purposes for a population with a chronic physical health problem, information on issues that are particularly pertinent for people with depression and a chronic physical health problem may not be available. Moreover, the review team did not have access to the full interview transcripts and therefore had a selective snapshot of patients' experience. However using Healthtalkonline did highlight issues regarding depression in people with a chronic physical health problem that can be reflected upon for the purpose of this guideline.

4.3.3 The psychosocial impact of a chronic physical health problem

The experience of the psychosocial impact of a chronic physical health problem was an important area often ignored in provision of care. Patients advocated for a shift in care that was currently focused on the medical aspect of the physical health problem to a holistic approach that took into account the psychosocial impact of physical illness:

We ought to go really towards having more talk about the psychosocial side of epilepsy, how it affects people on a day to day basis rather than just clinical diagnosis and talking about the stigma effects.

Patients also wanted more information on the psychosocial impact of a chronic physical health problem:

I find it strange that for something that's so common it's [rheumatoid arthritis] so misunderstood... there's all the information on websites and things about the medical aspects but there's not an awful lot of information about the social model of disability and how it impinges on other aspects of... of life.

Employment

A lot of patients discussed the impact of a chronic physical health problem on retaining employment. Some people felt pressure from their employers to hand in their notice or take early medical retirement; others were advised by their doctors to stop working; and some made the decision on their own. Once unemployed, many patients described the difficulty of finding a job that equalled their position before being ill. Some people described how their illness affected their employment status and how the psychosocial impact led to negative thoughts or feelings of depression:

Following my enforced medical retirement some thirteen years ago, I found it difficult, very difficult to come to terms with that ... partly related to the job that

I had, I was used to being in a position of authority and I found it quite difficult to find a reason for being. I got quite depressed following medical retirement . . .

Finance

Patients noted that having a chronic physical health problem had a negative impact on finances, which affected their well-being. People mainly attributed financial difficulties to changes in employment caused by having a physical health problem. A minority also attributed the financial difficulties to adapting their lifestyle to meet the needs of their condition. The financial implications caused by a change in employment as a result of a chronic physical health problem are described by a patient with epilepsy:

I was on probably £16–17,000 when I suddenly found I'd got this condition and then went to be paid about £5,000 when I was given an alternative administrative job ... the financial constraints were very, very difficult ...

Daily living

The effect of a chronic physical health problem on daily living was a constant reminder for patients of their disability and added to their frustrations regarding having an illness. The associated physical restrictions had a psychosocial impact on mood, which was often described as an element of their condition that was not taken into account by others. A patient who had had heart failure described the impact of the physical restrictions on daily living:

I can't dance like we [the patient and his wife] used to do ... Once round the floor and I'd be a bit fatigued, feel a bit of pressure across the chest in some cases. I miss being active and not playing my golf like I used to, and that really hurt because I used to be a good golfer ...

Body image

Several patients described the psychosocial impact of the chronic physical health problem caused by a change in body image. Many who underwent chemotherapy discussed losing their hair while others who underwent operations spoke about having visible scars. A patient with rheumatoid arthritis described the psychological impact of the change in body image caused by their illness:

Apart from the way I look, and feel self-conscious ... the doctor says: 'you shouldn't feel like that' but I do. The fact is I do, I had a normal strong fit OK body and if I catch sight of myself in a mirror or a shop window and see the stooped shuffling individual I think 'Oh God. Do I really look that?' It's demoralising, it really is and it's some, an aspect of the disease, the psychological effect of it that isn't given any space at all.

Interpersonal relationships

Patients reported an impact of the chronic physical health problem on interpersonal relationships for various reasons. Some patients lost friends because of their illness

while others found it difficult to form new ones, particularly sexual relationships. A patient with breast cancer described losing friends as a result of her illness:

An issue that needs to be raised because friends who I would've expected support from shunned me and that hurts. That really, that's really difficult to come to terms with that, you know what I've done, is it my fault I've got cancer?

For patients in long-term relationships at the time of the onset of their illness, some expressed difficulties because of changes in lifestyle or because of personality changes brought on by their illness:

I turned from a sort of happy, outgoing kind of person to a sort of introspective, unhappy, certainly very angry ... and this had a detrimental effect on my marriage and all the people around me ...

Stigma

The stigma associated with having depression or a chronic physical health problem can have a psychosocial impact upon patients, which makes it harder to live with the condition. One person with diabetes discussed the stigma associated with depression:

[Diabetes] make me feel really low but ... I don't want to go down the route where I go to the doctors and, you know, to say, 'oh, I'm feeling depressed'. So I just feel then, you know, you get labelled with depression and I don't want to be labelled with that.

Regarding stigma associated with the physical health problem, patients objected to negative portrayals in the media and negative assumptions being made by society. This made living with the physical health problem harder:

I look at those adverts on the television, the old ladies' showers ... I think people see it as on old person's disease and I go oh no, no, no. It is rheumatoid, it is not osteo, it is rheumatoid. And I have a problem with that. I find it's labelled as on old person's disease and people don't understand as they don't unless they have exposure to it ...

4.3.4 The causal pathways to depression

The scientific literature points to several distinct ways in which a chronic physical health problem causes depression, one of which is pain. The different kinds of pain an individual experiences is directly proportional to the prevalence of depression (see Chapter 2). The following section is concerned with the causal pathways to depression where an anticipated theme was pain. All other causal pathways that emerged from the qualitative data are summarised below.

Pain

Several patients commented on the effect of pain on their overall functioning, and some found pain unmanageable rather than the chronic physical health problem in general, which could lead to feelings of depression:

I talked about depression. There was one occasion when I was so, in so much pain, I, my wife came home and I was crying on, over the, I'd been doing the washing-up and you know you have to, I'm left handed, you have to hold a plate, this arm's absolutely giving me excruciating pain and I was really, I was really at a low and I just burst out crying.

And occasionally, I still hit depressions because I know I'm not capable of doing what I used to do. When I wake up in the mornings I'm still aching. My back aches, my joint aches. It takes me a good hour in the mornings to get going.

Depressogenic effects of pharmacology

Some patients described how their medication for their physical health problem caused immediate feelings of depression and how these experiences were distressing:

The one thing he [doctor] warned me about there are side effects with a number of the drugs ... that I'm taking, can cause depression. And I could see on occasions like this black fog coming down and I knew it was depression

For some the feelings of depression were so severe that they became suicidal:

The medication reached my nervous system. And I became suicidal overnight. So the anxiety the panic attacks... So I went to the clinic and said, 'You need to see me.' Spoke to the doctor. I said... 'I'm going to kill myself, I don't... I cannot handle it'... So when the doctor saw me he said, 'I'm sorry. You are having a reaction that happens to one out of 10,000 people... You must go to the counsellor straightaway.

One patient with epilepsy described how he stopped his medication because of its depressogenic effects but there were longer-term consequences, such as lack of confidence, from which it was more difficult to recover:

I seemed to lose all my feeling, my senses, I was unable to taste things, to hear like I used to, to see like I used to. I used to cry all the time. I got terribly, terribly depressed. I still had seizures ... so after three years, I gave them a good try and after three years I'm off now ... it's a year exactly since I last took my last pill, anti-convulsant drug. And I do feel so much better. It's taken a year really to recover completely and to regain my confidence ...

Depressogenic effects of other treatments

In addition to the depressogenic effects of medication, some patients described the similar effects of chemotherapy and radiotherapy:

I realised it [chemotherapy] made me depressed, which I never, that experience I never had in my life, that depression, I didn't know what depression was. And when I had depression it was really frightening. I was thinking of all sorts of things, bad things...

After about three weeks [of radiotherapy] I started to get depressed, really depressed, and I said to the girls: 'Does this make you depressed?' And they said: 'Well it does some patients, would you like us to make an appointment with the counsellor?' So I said: 'Yes'.

4.3.5 The experience of depression and/or low mood

Patients described their presentation and subjective experience of having depression and/or low mood. Some of the behavioural and physical symptoms of depression described by patients included tearfulness, social withdrawal, irritability, a lack of libido and diminished pleasurable activity. A patient with lymphoma described a lack of interest in activities that were once pleasant associated with having depression:

... it's a weird thing, depression's like you can't ... like now I can sit and watch the television and be quite happy about watching the television ... But when you're depressed these things don't do anything for you, they don't, they just, there's nothing, it's just everything's, I don't want to be a cliché and say everything's black, but nothing does ... there's no stimulation from anything ...

Symptoms of irritability and inability to sleep are described by a patient with breast cancer:

I'm taking antidepressants now. I was really, I got really depressed. I was just really flat and irritable and not sleeping... everything was just too much effort... just being confronted with your own mortality I think is a scary business.

4.3.6 The interaction between physical health problems and mental health problems

Some patients described an association between chronic physical health problems and depression:

There is one thing that I would associate with epilepsy is depression. It comes alongside because basically the restrictions, the stigma etc., emotionally is damaging. Some patients described a 'vicious circle' of periods of low mood intensifying the symptoms of their physical health problem. This in turn negatively affected their mood:

I find that when I'm happier I have fewer fits. When I'm unhappy I have more fits . . . it's a vicious circle . . .

4.3.7 Psychosocial and psychological interventions

This section explores patients' experience of psychosocial interventions designed to reduce depression and other mental health problems or psychosocial stressors. Of the patients who had received some form of psychosocial intervention, the majority had counselling or peer (self-help) support, and most of these had positive experiences of the interventions and found them largely beneficial. One patient discussed CBT. A minority also talked about other psychosocial interventions such as self-help materials for relaxation and physical activity.

Counselling

Patients described how counselling (this may have included a range of psychological interventions beyond those traditionally referred to as counselling [see Chapter 7]) helped them deal with issues of having a chronic physical health problem and to develop strategies to help them cope with the condition:

I had counselling from the January until I decided that I didn't want to do it anymore. And so I did it for about 6 months and it was fantastic. It was, I think I hadn't really ever accepted that I had cancer in that way, and I don't think I'd really ever admitted to myself how ill I was because that was too scary and too dangerous a place to go ... it [lymphoma] changed me as a person, it has changed me as a person definitely. And I think counselling made me accept those changes and continue to develop myself ...

Not all patients who were offered counselling took part in the intervention. One person with rheumatoid arthritis said that counselling was not right for her:

If you are very down or very low and you are at home most of the time, it is worth going to your GP and talking to them about it. I did have counselling, to start with, and that didn't really work, so my GP said, 'Well, perhaps something else will.' ... it is worth talking to your GP if you're really not coping, mentally ...

Peer (self-help) support

Although counselling was frequently reported, not everyone received the intervention. However, the majority of patients had experienced peer (self-help) support, for whom it was a popular and beneficial treatment. The most common reasons patients

gave for the intervention being helpful were that they felt that they were not alone and that there were others who had been through the same experiences as them:

In a support group we are all kind, sort of, all have the same problem [HIV]. And you realise that the pains you are having, others are having it too you know. Physical pains, emotional pains, you know. And you tend to share you problems, you know. You feel well, I'm not alone. And that some are even worse off than you, you know – physically and mentally too . . .

Participants also cited the social aspects of meeting in groups as another common reason for the beneficial effects of peer (self-help) support. Others attributed the beneficial effects to the healthcare professionals who assisted and who were invited as guest speakers to give talks and to answer any questions. A minority said that the intervention was helpful because it allowed for information gathering and seeking of advice from other patients. One person said that the intervention instilled hope for their recovery from heart failure:

I got a letter through saying they had these meetings so I went and sat in one. They were quite good really, actually, there were a lot of people, well eight or nine of us there who'd had heart attacks in different stages of it, you know what I mean? Some of them had already had the operation to cure it but I never saw anybody who hadn't had something done about it ... it gave me a bit of hope ...

Some patients from black and minority ethnic groups described some cultural benefits of peer (self-help) support groups, including meeting and sharing experiences with people with a similar background and a similar illness. One person described the perceived added benefit for black African men with HIV attending peer (self-help) support groups:

... one funny thing I've found, men tend to, to sort of look to their peers. So that's where the, the likes of a support group plays a very magical role basically ... it can be a religion. You know peer support, some kind of ... so that's where they get strength ... I mean, when you are a man or a boy in African setting, you know the, the men's club is really a cultural thing ... that's where men get their own power, their, their inspiration, from their own groups.

Another person described how the peer (self-help) support group had replaced his blood-related community:

All of us have got some communities which are like blood related who are living here in the UK. But because of the situation [of having HIV], you find some of us are really rejected in those communities. So the only way to console yourself is

to attend this new [support] group and this ... becomes your community. And when you are in it, you feel happy.

Other participants advocated for people of a similar age to meet and share their experiences because it was perceived that they have common concerns regarding their physical health that may differ from others in a different age group:

I liked the idea of young stroke survivors, because it's very different to, with respect to older people, it's very different when you're 41 and disabled to when you're 75 and disabled. You've got a whole range of issues to be dealing with because you're younger...

However, not all patients were positive about peer (self-help) support; a minority described the intervention as not being right for them because listening to other people's problems made them feel worse. This was an issue for patients who were quite positive and who wanted to get on with their lives and not dwell on their physical health condition:

I was getting enough support at work and at home. I didn't really need to join a group ... I didn't particularly want to dwell on having cancer. I wanted, it was part of my life, but I wanted to go on living the way I had before ...

Cognitive and behavioural interventions

One patient who had had a stroke described her experience with a cognitive and behavioural therapist as not beneficial, but had a positive experience with a psychologist:

I was beginning to feel a bit depressed and she [a GP] suggested a cognitive behavioural therapist and I did go to that a few times but I didn't think it would help very much ... since then, my GP has arranged for me to see a psychologist via the NHS ... I've seen him a couple of times ... he did some diagnostic tests first of all which I never got with the CBT specialist and he said it wasn't so much depression it was anxiety more than depression ...

Other psychosocial interventions

Some patients described physical activity as a psychosocial intervention with benefits in addition to its effect on improving physical health outcomes. These benefits included the social aspect of physical activity and the feeling of being in control of their physical illness:

I do think that swimming has helped and I know that if I don't go, I miss, I miss not only the social side, but the fact that I've had an hour or an hour and half's exercise, that's you know done me sort of good overall, not just my, my joints

[because of rheumatoid arthritis]. 'Cos swimming keeps the muscles strong and of course the muscles support the joints, so it has to be good.

Of the patients who discussed physical activity, some commented on being frightened to undertake exercise alone and others noted considerations that needed to be taken into account when exercising because of the complications of their conditions. These considerations included the difficulty of attending a general swimming pool because of not having enough space to swim:

We can still do the swimming but I have to go to a sheltered disabled session, I can't go to a normal swimming session because people in a normal general swimming session don't give each other space I needed to go to a sheltered session where people give each other plenty of room...

A few patients described using self-help materials such as relaxation tapes to help manage any psychosocial stresses associated with having a chronic physical health problem:

It is not an easy pain to live with because it's not constant, it's here all the time but then it come, come in a quick sudden surge ... I'll just ... have to wait for it to subside ... I found that relaxation tapes help enormously that I, I'll do a set of physio and then I'll put a tape on and I do find that very, very positive and very therapeutic.

4.3.8 Pharmacological interventions

The majority of patients who reported taking antidepressants to treat their depression recounted their beneficial effects, but were reluctant to take the medication in the long term:

I wanted a lift from this awful feeling, total body feeling, quite apart from the aches, which were one, which were a major thing, it was all the other attendant feeling in the body and mind and all I wanted was a little lift and once I got that I was starting to get away ... they [antidepressant drugs] were very beneficial, taken at that point. I wouldn't want to keep on with those because they are, they probably could be addictive. I don't know.

A few participants said that medication did not help their depression at all, while another person explained how it helped the depression but still left unresolved psychosocial issues such as lack of confidence:

I was still on Prozac which stopped sheer depression. But my confidence you know I'd, I'd built up enough confidence to go back to work, but then that again started to drain away and I felt inadequate, I couldn't cope ...

4.4 A QUALITATIVE ANALYSIS OF THE EXPERIENCE OF CARE FOR FAMILIES AND CARERS OF PEOPLE WITH A CHRONIC PHYSICAL HEALTH PROBLEM

4.4.1 Introduction

In addition to undertaking a qualitative analysis of the experience of care for people with a chronic physical health problem for this guideline using Healthtalkonline, the experience of families and carers was also analysed.

4.4.2 Methods

The same methods for analysing the data for patients' experience were used as detailed above. Nineteen interviews with carers were found covering five chronic physical health problems: rheumatoid arthritis, Parkinson's disease, heart failure, stroke and epilepsy. The themes explored were care for families and carers, families' and carers' concerns, psychological changes, the role of families and carers, and the psychosocial impact.

4.4.3 Care for families and carers

Some families and carers commented on the current lack of support and care for families and carers of people with a chronic physical health problem. They highlighted the need for care and support and information on where families and carers can access these services:

[The social worker] told us about what was available for [my husband] but it was only really through the stroke club that I found what was available for me as a carer and the, the carers set up where we were. So I think it would have been helpful if, right from the outset, they could have said what was available for me as well as what was available for him ...

One family member/carer detailed how not having any support or acknowledgement of his difficulties in caring for his wife with heart failure left him feeling isolated:

... nobody in the hospital or anywhere like that except for one sister and the nurses, ever came to me and spoke to me about it, 'how are you coping? How are you getting on?' Nobody offered any sort of back-up or any sort of help to get you through it, you know, they just accepted that you were somebody who just came to see as a visitor you know ... so you do feel a bit alone ...

4.4.4 Families' and carers' concerns

Many families and carers described their worries and concerns about looking after someone with a chronic physical health problem. Some worried about leaving patients on their own; others were concerned about the progressive deterioration of the physical health problem and what that meant in the future; and one carer described her financial worries. When families and carers described these concerns, some also detailed how these led to feelings of anxiety:

I was always concerned about going out of the house and leaving her – you never quite knew whether you were going to come back to her being alive, being walking about or being collapsed in a big heap somewhere. And that in fact still happens today I mean even, today I'll wake up in the middle of the night to see if she's still breathing, which is silly.

4.4.5 Psychological changes

Many families and carers described how, in their experience, a chronic physical health problem impacted on the patient's personality. Many stated that the patient was 'not the same' person since they had become ill. The person was often described as having outbursts of anger and frustration that were not apparent before their illness. Some described how this can have an emotional impact on families/carers:

... as long as he's okay and it's just when he takes these, I call them 'maddies', when he, he gets frustrated and he starts shouting and ... that upsets me ... well, you're, we've got you on tablets. The doctor gave you tablets ... but it's horrible. I mean, the nurse tell me just to go out when he does it. Go out for a few hours but I'm always frightening [sic] in case he hurts himself because he bangs and you know ...

4.4.6 The role of families and carers

Some families and carers described the difficulties in their role, particularly finding a balance between being too restrictive and allowing the patient some independence. Some families and carers initially did too much for the patient, but then gradually learned to enable them to be more independent. One carer (a wife) spoke of the difficulty of not knowing when it was appropriate to help:

It's really difficult for carers and family to get the hang of how much to offer help. On the one hand you're trying to allow somebody to be independent, on the other hand they want to do something faster. There are different answers at different times . . .

4.4.7 The psychosocial impact

Some families and carers described the different areas in which caring for someone with a chronic physical health problem had a psychosocial impact on different areas of their life, including their daily/home life, their work and their social life:

I was a very spoiled person, [husband] has always allowed me to do my own thing, I've gone to work, I've gone and done, socially I've always gone line-dancing on my own and swimming with my friends, now I can't, that's completely gone, he has to come with me.

The husband/carer of someone with rheumatoid arthritis described the impact of the illness and the need to balance his work and home life:

It's been juggling that work/life balance and needing to be around at home for [wife's name] ... the system we developed to help. She'd cope with our daughter during the day ... then I'd come home and I would take over for the evening, sort of bath, bed, sort of routine before getting her to bed. And I used to do the early morning, get up, give her first bottle and get her up and before going off to work. And that's really how we coped ... it's been quite difficult to juggle work and home life and that's been probably the biggest strain on me ... so yes, I have good days and I have bad days ...

4.5 REVIEW OF THE QUALITATIVE LITERATURE

4.5.1 Introduction

To capture the experience of care for people with depression and a chronic physical health problem, a systematic search was undertaken to address the question: what is the experience of care for people with depression and a chronic physical health problem, and, where possible, families/carers and healthcare professionals?

4.5.2 Evidence search

The inclusion/exclusion criteria adopted in the review were systematic reviews of qualitative studies that used first-hand experiences of patients, families/carers and healthcare professionals of their experience of care for people with depression and a chronic physical health problem. The GDG did not specify a particular outcome. Instead the review was concerned with any narrative data that highlighted the experience of care. For more information about the databases searched see Table 7.

Table 7: Databases searched and inclusion/exclusion criteria for clinical evidence

| Electronic databases | CINAHL, EMBASE, MEDLINE, PsycINFO, Health Management Information Consortium (HMIC), PsycEXTRA, PsycBOOKS |
|----------------------|--|
| Date searched | Database inception to November 2008 |
| Study design | Systematic reviews of qualitative studies, surveys, observational studies |
| Population | People with depression and a chronic physical health problem; families/carers and healthcare professionals |
| Outcomes | None specified |

The search did not find any systematic reviews that explored the experience of care for people with depression and a chronic physical health problem that met the inclusion/exclusion criteria. The review team then looked at primary qualitative studies identified by the GDG. A limitation of this review is that there was no systematic search for primary studies.

4.5.3 Patients' experience

There were four studies exploring the experience of care for people with a chronic physical health problem (Conrad *et al.*, 2006; Gruffydd-Jones *et al.*, 2007; Thomas & John, 2007; Thomas & Taylor, 2002). The chronic physical health problems covered were sickle-cell disease (SCD) (Thomas & Taylor, 2002), end-stage renal disease (Thomas & John, 2007), COPD (Gruffydd-Jones *et al.*, 2007) and hepatitis C (Conrad *et al.*, 2006). Thomas and John (2007) also provided information on the experience of care for families/carers and healthcare professionals. Three studies were conducted in the UK (Gruffydd-Jones *et al.*, 2007; Thomas & John, 2007; Thomas & Taylor, 2002) and one in Australia (Conrad *et al.*, 2006).

Thomas and Taylor (2002) used non-directive focus groups to explore the psychosocial impact of living with SCD. Twenty-five people were recruited from seven hospitals in London. To be included in the study, the participants needed to have a diagnosis of SCD, be aged between 15 and 35 years with three or more hospital admissions for a painful crisis in the previous year, and be without any history of psychological or psychiatric treatment. The focus groups were tape-recorded and transcribed. Researchers read and re-read the transcripts and jointly agreed on a set of recurring themes; all themes were reported to have emerged from the data.

Participants discussed the impact of physical health problems on families/carers. They recalled different reactions from their parents, including guilt of passing on the disease to their offspring. This resulted in some parents coping with it through denial:

I mean my mum, she totally denied the fact that I was sick. She would tell people something else. I don't think she fully understands it. She's very bad at coping with me being sick.

Other participants recalled parents being over-protective and restrictive. Some participants highlighted the importance of educating families/carers on how to make children aware of their limitations without restricting their childhood activities. Participants also reported that they were very aware of the impact that the disease had on families/carers.

Patients described the impact of SCD on their children; one discussed having to seek support from social services and psychologists to help her son cope with her illness:

They need more of a support package, more emotional rather than your physical... my blood pressure is sky high so unless they sort out my little boy's anger towards my illness, that is going to be affecting my illness... he said to the counsellor the other day 'I want to go to a children's home because I make my mummy sick'.

Patients also discussed how acute painful episodes made it difficult to cope with the disease and exacerbated feelings of helplessness and lack of control, leading to suicidal ideas during painful crises. One patient described the intensity of the pain and feeling relief from the idea of death:

It's a horrible thing to think about, but death can't have as much pain as what I go through, you know what I mean. Death can't be this painful, I'm telling you ... I'll flick this death switch anytime, because when I'm alive and in that sickle pain I'm telling you, you give me death, I'll have that, no trouble ...

Participants described SCD having a psychosocial impact on daily living, interpersonal relationships, education and employment. They described how the unremitting nature of the disease affected their quality of life because they felt that they could not undertake normal activities of daily living. Participants found it difficult to have relationships with peers when they were growing up and also reported difficulties forming intimate relationships. Securing and maintaining employment was a major challenge for people with SCD because of absenteeism and rejection by employers. Many participants discussed the difficulty of having a job with high levels of responsibility and balancing a heavy workload with absences.

The study by Thomas and John (2007) comprised 118 patients with end-stage renal disease, nine carers and 45 healthcare professionals. The participants were aged 16 years and above receiving treatment from a specialised renal service in a London hospital. The study excluded participants with a known mental illness or mental health problems or those receiving psychiatric treatment. In addition, participants in the terminal stage of their illness were also excluded. Forty per cent of the patient sample was from black and minority ethnic groups. Data were collected using semi-structured interviews and via focus groups specific to patients, families/carers and healthcare professionals.

The semi-structured interview for patients was designed to explore the use of support services and their perceived benefits and patients' perceived psychological needs. A content analysis approach was undertaken and qualitative software was used to analyse the transcriptions of the interviews. Many patients said that they felt depressed and anxious because of their illness particularly due to the progressive nature of their disease and its impact on quality of life. Participants discussed being emotionally overwhelmed, thinking 'why me?', and feeling unable to cope with or to adjust to their illness. This all had an impact on patients' mental health and well-being:

You can't help feeling this way. I do feel depressed and feel unhappy about the whole situation at times. What really depresses me is when I think of other things I probably would have been doing now that I'm unable to do because I'm hooked on the machine. Yes, at times like that I do feel very depressed ...

Patients also described the psychosocial impact of having end-stage renal disease because of the physical restrictions imposed by the condition, including the need for dialysis and the inability to consume liquids, and the impact that fatigue has on activity levels:

Well, I can't do what I used to do. For example, my leisure time, I don't have any social life because I don't have the energy anymore and I get really tired as well. Like before I used to, for example, meet up with my friend and maybe we'd go and visit other people, come in quite late... But I don't have that energy to stay out that late or to get engaged in any conversations that exert my energy.

The psychosocial impact of the chronic physical health problem on body image was also reported. Although, overall, the study found that most patients adjusted well to the physical changes in their body, some mentioned increased weight gain:

... well I suppose that I do notice is that if my weight happens to go up more above a certain level, then I actually feel uncomfortable. It's easy for you but you get to a stage where in fact it's actually quite hard to prevent the pounds from going on ... I just feel awful about it and I have to do something ...

Gruffydd-Jones and colleagues (2007) explored the needs of 25 patients with COPD who were discharged from hospital. Semi-structured questionnaires

containing open-ended questions were conducted in focus groups and individually at the participant's home. The themes that emerged from the data were summarised for the participants so that they could provide feedback on their credibility. Participants expressed feeling fear and anxiety because of having acute attacks of breathlessness.

Conrad and colleagues (2006) analysed interview transcripts from 70 people who had self-reported hepatitis C for at least 12 months before the interview. The interviews were semi-structured with 13 guided questions that were designed to elicit open-ended discussions and were conducted in groups and individually. Coding and analytical interpretations were discussed with researchers familiar with the data.

Many people with hepatitis C described experiencing debilitating episodes that were characterised by extreme fatigue, nausea and vomiting, sweating and headaches, causing many people to withdraw from daily functioning. One participant described the effect that these debilitating episodes had on mood, including depression:

The depression I think comes from just not being able to do anything about it ... yeah, just having to ride it out until it's done ... gets me down.

Stigma was associated with having hepatitis C because of the negative associations of injecting drug use and the perception that the illness is highly contagious. People with the condition had significant anxiety when deciding with whom to disclose their medical status, particularly when informing sexual partners.

Another psychosocial impact reported by people with hepatitis C centred on transmitting the disease to others. For one participant this concern affected his quality of life far greater than the physical health symptoms associated with the disease:

I've got something that's not okay, I've got something ... that might repulse people ... I've got something that ... people might potentially ... decide they want to not be friends with me ...

4.5.4 Families' and carers' experiences

There was one study (Thomas & John, 2007) that illuminated the experience of caring for someone with a chronic physical health problem (this is described above). This study used a semi-structured interview specific to families/carers. They reported the psychological impact of caring for someone with end-stage renal disease. Some families/carers were happy to be labelled as carers, while others felt that the label was unnecessary. Some discussed the impact of the disease on the marital dynamic because of the change in roles when becoming a carer:

You still love but its different love; it's more of a care love ... I feel more of a carer than a wife to be honest or mother even to some degree. It's very difficult. You just fall into a role ...

4.5.5 Healthcare professionals' experiences

Three studies explored healthcare professionals' experience of care: Chew-Graham and Hogg (2002), Cocksedge and May (2005) and Thomas and John (2007). The healthcare professionals included in these studies were those working with people with renal disease (Thomas & John, 2007) and GPs (Chew-Graham & Hogg, 2002; Cocksedge & May, 2005). All studies were conducted in the UK.

Thomas and John (2007) used a semi-structured interview specific to healthcare professionals that addressed the following: what they considered to be the psychological needs of patients and families/carers; how they were supported in their roles; what skills and training they received to support patients; and how they were affected by their work. Healthcare professionals were aware of the psychosocial impact associated with the disease. They highlighted training needs such as how to sensitively break bad news to patients, communication skills and basic counselling skills. Healthcare professionals also said that there was a need for more support for staff, with many favouring the idea of a mandatory session with a psychologist perhaps once a year.

The study by Chew-Graham and Hogg (2002) explored the attitudes and belief systems of GPs and offered explanations for practitioners' behaviour and suggestions to improve the management of depression in people with a chronic physical health problem. The study had a purposed sample of 25 GPs. Interviews were collected until category saturation was achieved. The final sample included 13 GP interviews. The interviews were semi-structured consisting of open-ended questions and the use of prompts when necessary. Interviews were modified in light of emerging themes. Interviews were transcribed and themes were collected.

Healthcare professionals had good insight into the association between depression and chronic physical health problems and understood the psychosocial impact associated with having a chronic health problem. Depression was not seen as being distinct from the physical health problem but part of it. They felt that the likelihood of getting depressed was affected by the duration of the illness and the severity of the symptoms.

Some healthcare professionals acknowledged that they did not routinely screen for depression nor did they favour the use of formal screening tools. However, they did express that screening tools were more reliable than clinical judgement alone in detecting depression and that they would be helpful in increasing the detection of depression in primary care. (Although the term 'screening tools' was used in this study, the GDG preferred the use of the term 'case identification' to refer to the recognition of cases of depression – see Chapter 5.)

Healthcare professionals discussed reasons why depression could go undetected in primary care. Reasons listed were: lack of time, patients' reluctance to talk about their depression and their resistance to taking antidepressants. Some healthcare professionals acknowledged their lack of confidence in detecting depression and their reluctance to give the patients another label. In addition, GPs felt reluctant to add to their already hectic treatment regime:

You can sometimes think that you do not want to, as it were, act as a burden or if they are already on a list of medication, add something to that ...

Intervening to treat the depression was viewed as an important aspect of care for people with a chronic physical health problem in order to improve their quality of life and help them cope with the physical illness. Healthcare professionals' first choice of treatment for people with depression and a chronic physical health problem was a psychosocial intervention, depending on available resources. Healthcare professionals described the relative ease of prescribing antidepressants; however these were often not taken up by patients.

Healthcare professionals said that they had limited training in managing people with depression and a chronic physical health problem and that they acquired their skills through experience. They stressed the need for ongoing professional learning.

Cocksedge and May (2005) used a semi-structured interview to explore GPs' experience regarding how they conceptualised their role and relationships with their patients. Twenty-three GPs were interviewed. They perceived that they had a role that went beyond treating the physical health problem to also provide a supportive role to diffuse psychosocial problems often connected with chronic physical illness, depression and anxiety. However some GPs viewed engaging in this role as 'not the best use' of their time. Some expressed uncertainty and a lack of confidence regarding playing the supportive role.

4.5.6 Provision of care

The review found one study, conducted in the US, that observed the interactions between nurses and patients with diabetes and depression who were enrolled in a collaborative care study (Gask *et al.*, 2006). The authors undertook a content analysis of transcribed audio-taped recordings of consultation sessions between nurses and patients. There were 25 patients with a total of 30 audio-taped sessions. Category saturation was achieved after 12 sessions. All emergent themes were fed back to the research team and nurses and their views were incorporated in the analysis.

The study found that the needs of patients with diabetes and depression were complex in that they experienced multiple problems associated with both conditions. These included additional physical health problems such as weight gain, heart disease, mobility problems and visual impairment. Patients also experienced additional psychosocial problems such as financial, housing, relationship and employment difficulties. Many patients linked their difficulties to the struggle of managing their chronic condition and the restrictions that it had imposed on daily living.

The nurses' duties as outlined in the study's protocol were not to directly intervene to improve the provision of diabetes care, except when issues arose in the context of treating the depression. However in some instances, the nurses were not able to draw upon the connections between the experiences of diabetes and depression that were raised by patients in their sessions. Therefore the interaction between depression and diabetes was ignored by nurses.

Issues regarding depression were raised by patients in various stages in their care, such as assessing problems, discussing treatment and problem solving sessions. The main issues emerging from the latter were in relation to weight, eating, appearance

and alcohol intake and in behavioural activation in relation to the patients' lack of mobility.

In the consultation sessions, the study found that a range of interventions were employed by the nurses some of which, such as problem solving, were consistent with the study's protocol. However, from previous experience, the nurses also delivered other interventions such as counselling or psychotherapy. Therefore, in some instances, nurses offered advice rather than adhered to the problem solving model, which encourages patients to take responsibility and manage their own problems.

4.6 SUMMARY OF THEMES

The two personal accounts had one common theme, which was the way symptoms of depression in people with a previous history of depression can mimic and mask some symptoms of physical illness making it difficult to diagnose physical illness, or creating a barrier for healthcare professionals, which can lead to depression being seen as the 'dominant' health problem. The implication from the literature and qualitative analysis is that the opposite might also be the case: that the physical illness can be the main problem leading to a marginalisation or misrecognition of features of depression. Whichever the case, what emerges from the personal accounts and the evidence is that there needs to be a holistic approach to the treatment of adults with depression and a chronic physical health problem, in which the effect of each on the other is recognised and the care of both is finely balanced. What is striking about the differences between the two personal accounts is the relationship with the healthcare professionals involved. In account A, the relationship is built on trust, respect and careful consideration of the patient's preferences. Good communication both with the patient and other professionals is a keynote of this personal account. In account B, the healthcare professional could only see the illness, and in this particular instance it was the wrong illness.

Themes from the literature and the qualitative analysis also echo in the personal accounts. In terms of causal pathways to depression, personal account A speaks of 'loss' as the defining feature of her depression, which resurfaced after the onset of the physical illness when she experienced loss of good physical health, previous way of life and positive body image. In terms of the relationship between depression and a chronic physical illness, the physical illness in personal account A exacerbated the feelings of depression that had been with the person at points in their adult life. However, as a result of having the physical illness the person had effective psychological treatment and came to terms with both conditions.

The literature and qualitative analysis provide important information on the relationship between a chronic physical health problem and depression. The qualitative analysis points to some causal pathways that may lead to depression such as distressing levels of pain. Patients also described the depressogenic effects of treatments for their physical health problems including pharmacological interventions, chemotherapy and radiotherapy. When prescribing medication for the chronic physical

health problem it is therefore important to consider the depressogenic effects of the medication.

Across the different types of evidence it was clear that a chronic physical health problem had a psychosocial impact on patients; the impact on employment status was a consistent theme reported by patients leading to feelings of depression and low mood, and having an effect on patients' confidence and self-esteem. Having a chronic physical health problem also had an effect on personal finances, daily living, physical activities (including driving), confidence, body image and interpersonal relationships, all of which are also adversely affected in depression. Stigma also added to the psychosocial impact of having a chronic physical health problem. People with depression and a chronic physical health problem advocated a shift in care from the current focus on the medical aspect of the physical health condition to a holistic approach that takes into account the psychosocial effects. The literature revealed that healthcare professionals, including both primary care staff and specialist staff working with people with end-stage renal disease, were aware of the psychosocial impact of chronic physical health problems on patients and how these could lead to depressive feelings. However, it is the experience of patients that this information is not communicated to them by healthcare professionals, and that it is important that it should be done sensitively at the start of care.

Similar themes emerged from the experience of families/carers. Both patients and families/carers reported how a patient's personality might change as a consequence of their physical health problem and commented on the impact of this change on families/carers. Families/carers detailed the need for support for themselves for caring for someone with a chronic physical health problem and information on where they could receive support.

Healthcare professionals highlighted the need for training and continuing professional development in order to care for people with depression and a chronic physical health problem. In addition, healthcare professionals also discussed the need for more support when working with this client group.

Patients described their experience of psychosocial and pharmacological interventions. The majority had counselling or peer (self-help) support and reported these interventions to be largely beneficial. The majority of patients who reported taking medication to treat their depression recounted beneficial effects of the antidepressants, but a reluctance to continue to take the medication in the long term. Healthcare professionals said that their preferred treatment choice for people with depression and a chronic physical health problem was a psychosocial intervention, but that this was not often possible because of limited resources.

In an observational study on the provision of care for patients with diabetes and depression, the authors found that these patients' needs were complex as they had additional problems associated with depression and diabetes. Nurses providing mainly problem solving did not link issues regarding the patients' diabetes to their depression and only focused on the patients' depression. Issues associated with diabetes were raised by patients in various stages of their care, particularly when carrying out problem solving, and they noted the difficulties in partaking in behavioural activation because of their decreased mobility.

4.7 FROM EVIDENCE TO RECOMMENDATIONS

The recommendations set out in Section 4.8 emerged from a discussion of the reviews of patient experience described in this chapter. These were discussed with both the patient representative for this guideline, and the service user and carer representatives of the depression guideline update GDG. However, key aspects of the evidence reviewed in this chapter also influenced other recommendations, in particular on assessment and case identification and on providing information on the likely impact of treatment. These can be found in the relevant chapters.

4.8 RECOMMENDATIONS

Providing information and support, and obtaining informed consent

- 4.8.1.1 When working with patients with depression and a chronic physical health problem and their families or carers:
 - build a trusting relationship and work in an open, engaging and non-judgemental manner
 - explore treatment options for depression in an atmosphere of hope and optimism, explaining the different courses of depression and that recovery is possible
 - be aware that stigma and discrimination can be associated with a diagnosis of depression and take into account how this may affect the patient with a chronic physical health problem
 - ensure that discussions take place in settings in which confidentiality, privacy and dignity are respected³.
- 4.8.1.2 When working with patients with depression and a chronic physical health problem and their families or carers:
 - provide information appropriate to their level of understanding about the nature of depression and the range of treatments available
 - avoid clinical language without adequate explanation
 - ensure that comprehensive written information is available in the appropriate language and in audio format if possible
 - provide and work proficiently with independent interpreters (that is, someone who is not known to the patient) if needed⁴.
- 4.8.1.3 Inform patients with depression and a chronic physical health problem about self-help groups, support groups and other local and national resources for people with depression⁵.

³This recommendation also appears in NICE (2009).

⁴This recommendation also appears in NICE (2009), and has been taken from the previous NICE clinical guideline (NICE, 2004a). The evidence for this recommendation has not been updated and any wording changes have been made for clarification only.

⁵This recommendation also appears in NICE (2009), and has been taken from the previous NICE clinical guideline (NICE, 2004a). The evidence for this recommendation has not been updated and any wording changes have been made for clarification only.

- 4.8.1.4 Make all efforts necessary to ensure that a patient with depression and a chronic physical health problem can give meaningful and informed consent before treatment starts. This is especially important when a patient has severe depression or is subject to the Mental Health Act⁶.
- 4.8.1.5 Ensure that consent to treatment is based on the provision of clear information (which should also be available in written form) about the intervention, covering:
 - what it comprises
 - what is expected of the patient while having it
 - likely outcomes (including any side effects)⁷.

Supporting families and carers

- 4.8.1.6 When families or carers are involved in supporting a patient with severe or chronic⁸ depression and a chronic physical health problem, consider:
 - providing written and verbal information on depression and its management, including how families or carers can support the patient
 - offering a carer's assessment of their caring, physical and mental heath needs if necessary
 - providing information about local family or carer support groups and voluntary organisations, and helping families or carers to access these
 - negotiating between the patient and their family or carer about confidentiality and the sharing of information⁹.

⁶This recommendation also appears in NICE (2009), and has been taken from the previous NICE clinical guideline (NICE, 2004a). The evidence for this recommendation has not been updated and any wording changes have been made for clarification only.

⁷This recommendation also appears NICE (2009).

⁸Depression is described as 'chronic' if symptoms have been present more or less continuously for 2 years or more.

⁹This recommendation also appears in NICE (2009).

5 THE IDENTIFICATION OF DEPRESSION IN PEOPLE WITH A CHRONIC PHYSICAL HEALTH PROBLEM

5.1 INTRODUCTION

The accurate identification of depression is an essential first step in the treatment and care of people with depression, and is particularly important for people with a chronic physical health problem who appear to have a higher prevalence of depression than the general population (for example, Moussavi *et al.*, 2007). Moreover, having depression and a chronic physical health problem may have greater adverse consequences than having a physical illness alone (Stein *et al.*, 2006).

There are likely to be greater problems in detecting depression in people with a chronic physical health problem. For example, Bridges and Goldberg (1985) reported a detection rate by GPs of 23% for people with a chronic physical health problem compared with 94% for people with depression alone. In addition, Zimmerman and colleagues (2006) suggest the current DSM-IV definition of depression may present difficulties when diagnosing depression in this population as somatic criteria such as fatigue, appetite disturbance and sleep disturbance may be caused by the physical illness rather than depression.

Older people and people from black and minority ethnic groups are of interest to this guideline because of an increased prevalence of chronic physical health problems. Conditions such as arthritis and diabetes are more common in older adults. An increased rate of physical health problems has also been established in some black and minority ethnic groups. South Asians have a higher prevalence of diabetes compared with white populations (Chowdhury *et al.*, 2003) and some conditions such as sickle cell disease are almost exclusively found in people of Black African and African—Caribbean origin. Physical health problems have been shown to be a risk factor for persistent depression in people of Pakistani origin living in the UK (Grater *et al.*, 2008).

5.2 METHODS FOR DETECTING DEPRESSION

5.2.1 Introduction

Healthcare professionals have reported that they find the various case identification tools for depression confusing and time consuming for routine practice (Andersen & Harthorn, 1989). This confusion is perhaps intensified by the vast number of primary studies claiming the validity of different tools combined with a lack of systematic reviews to synthesise this considerable literature.

Williams and colleagues (2002) have probably produced the most comprehensive review of the literature assessing a range of instruments mainly in primary care settings and their work formed the basis for the US Preventive Services Task Force review on screening (Pignone *et al.*, 2002). This review consisted of 38 studies; however, pooled data on specific instruments were only available for the Centre of Epidemiology Studies-Depression scale (CES-D), General Health Questionnaire (GHQ), Medical Outcomes Study Depression Screen, and the Symptom Driven Diagnostic System-Primary Care. In addition, it appears that more robust hierarchical summary receiver operating curve (HSROC) or bivariate meta-analytic approaches were not used in the analysis (Gilbody *et al.*, 2007). Therefore the validity of sensitivities and specificities reported in the paper may be compromised (see for example, Cochrane Collaboration, 2008).

A more recent review by Gilbody and colleagues (2007) consisted of a bivariate meta-analysis of Patient Health Questionnaire-9 item (PHQ-9) and 2 item (PHQ-2) instruments. They argue their study is the first to conduct a diagnostic accuracy meta-analysis on depression (and in the whole field of psychometrics) using the most updated and robust techniques. However, the limitation to this review is the focus on just the PHQ-9 and PHQ-2 scales. It is not possible to assess how these scales compare with many other depression identification tools in widespread use in clinical practice.

To address the limitations in the literature, a meta-analysis was conducted to assess the most widely validated case identification instruments for depression using a bivariate approach recommended by the Cochrane Collaboration (2008). Furthermore, little is known concerning the validity of these instruments in different populations. Therefore subgroup analyses and meta-regressions were conducted to assess if there are differences in the psychometric properties of these scales when assessing people in consultation (such as primary care or general hospital settings), those with a chronic physical health problem, and community or older adult samples.

Current practice

The first NICE guideline on depression (NICE, 2004a) recommended the use of the Whooley questions (Whooley *et al.*, 1997) as a case identification tool to be used with specific groups thought to be at higher risk of depression including people with dementia, diabetes and other chronic physical health problems with an associated functional impairment. These recommendations have been integrated into the primary care system in the UK through the Quality and Outcomes Framework providing GPs with incentives for asking case identification questions to those groups thought to be at risk of depression (Department of Health, 2004).

Definition and aim of topic of review

Case identification instruments were defined in the review as validated psychometric scales used to identify people with depression. The review was limited to identification tools likely to be used in UK clinical practice, that is, the BDI, PHQ, GHQ, CES-D, Geriatric Depression Scale (GDS), Hospital Anxiety and Depression Scale (HADS), Zung Self-Rating Depression Scale, and any 1- or 2-item measures of depression in primary care, hospital and community settings. 'Gold standard' diagnoses were defined as DSM-IV or ICD-10 diagnosis of depression. Studies were

The identification of depression in people with a chronic physical health problem

Table 8: Databases searched and inclusion/exclusion criteria for the accuracy of case identification tools aimed at detecting depression

| Electronic databases | MEDLINE, EMBASE, PsycINFO, Cochrane Library |
|----------------------|---|
| Date searched | Database inception to February 2009 |
| Study design | Cross-sectional studies |
| Patient population | People in primary care, community, and general hospital settings |
| Instruments | BDI, PHQ, GHQ, CES-D, GDS, HADS, Zung Self Rated Depression Scale, and any 1 or 2 item measures of depression |
| Outcomes | Sensitivity, specificity, AUC, diagnostic odds ratio, positive likelihood, negative likelihood |

excluded if they did not clearly state that the comparator was DSM-IV or ICD-10, used a scale with more than 28 items, or did not provide sufficient data to be extracted in the meta-analysis.

5.2.2 Databases searched and inclusion/exclusion criteria

Information about the databases searched and the inclusion/exclusion criteria used for this section of the guideline can be found in Table 8.

5.2.3 Studies considered¹⁰

The review team conducted a new systematic search for cross-sectional studies to assess tools for identifying depression (see Appendix 9).

A total of 129 studies met the eligibility criteria of the review. Seventy-seven studies were conducted in consultation samples (primary care and general medical settings), 52 were on people with a chronic physical health problem. Of these studies, 60 were on older people (over 65 years of age).

In terms of scales: 16 were on the PHQ-9, five on the PHQ-2, seven on the Whooley, 18 on the BDI, five on the BDI short form, five on the BDI fast screen, 28 on the GHQ-12, 17 on the CES-D, 27 on the GDS, 26 on the GDS-15, 24 on the HADS-D, ten on 1-item measures (see Appendix 20 for further details of the included studies).

¹⁰Here and elsewhere in the guideline, each study considered for review is referred to by a study ID in capital letters (primary author and date of study publication, except where a study is in press or only submitted for publication, then a date is not used).

In addition, 251 studies were excluded from the analysis. The most common reason for exclusion was a lack of a gold standard (DSM/ICD) comparator (see Appendix 20 for further details).

5.2.4 Evaluating identification tools for depression in people with a chronic physical health problem, people in primary care, and older people

A bivariate diagnostic accuracy meta-analysis was conducted using Stata 10 with the Module for Meta-analytical Integration of Diagnostic Test Accuracy Studies (MIDAS) (Dwamena, 2007) commands in order to obtain pooled estimates of sensitivity, specificity, likelihood ratios and diagnostic odds ratio (for further details, see Chapter 3). To maximise the available data, the most consistently reported and recommended cut-off points for each of the scales were extracted (see Table 9). However, the limitations of taking a fixed cut-off approach should be acknowledged as there is some evidence that the optimal cut-off of a scale may differ according to the prevalence of depression in the population investigated (see Furukawa *et al.*, 2001).

Table 10 summarises the results of the meta-analysis in terms of pooled sensitivity, specificity, positive likelihood ratios, negative likelihood ratios, diagnostic odds ratios

Table 9: Cut-off points used (if available) for each of the identification tools (adapted from Gilbody et al., 2007; Pignone et al., 2002)

| Scale | Cut-off points |
|---------------------------|---------------------------------------|
| BDI | |
| 21 items | 13 |
| Short form (13 items) | 10 |
| Fast screen (7 items) | 4 |
| PHQ | |
| 9 items | 10 |
| 2 items | 3 |
| 2 items (Whooley version) | 1 |
| GHQ* | |
| 28 items | 5 |
| 12 items | 3 |
| HADS-D | 8–10 mild, 11–14 moderate, 15+ severe |
| CES-D | 16 |
| GDS | |
| 30 items | 10 |
| 15 items | 5 |
| Zung | 50 mild, 60 moderate, 70 severe |

^{*}See below for further discussion on cut-offs for GHO.

Table 10: Evidence summary of depression identification instruments in primary care, chronic physical health problems, and older populations

| | | | and order populations | | | |
|--|-------------------|-------------------|-----------------------|----------------------|--------------------------|-------------------|
| Population and instrument | Sensitivity | Specificity | Likelihood ratio+ | Likelihood ratio– | Diagnostic odds ratio | AUC |
| PHQ-9 Physical health problem samples: 5 studies | 0.79 (0.65, 0.89) | 0.89 (0.84, 0.93) | 7.27 (4.91, 10.77) | 0.23 (0.13, 0.42) | 31.13 (14.41, 67.71) | 0.92 (0.89, 0.94) |
| Consultation samples: | 0.82 (0.77, 0.86) | 0.83 (0.76, 0.88) | 4.70 (3.29, 6.72) | 0.22 (0.17, 0.29) | 21.38 (11.87, 38.52) | 0.88 (0.85, 0.91) |
| Whooley*: all populations: 7 studies | 0.95 (0.91, 0.97) | 0.66 (0.55, 0.76) | 2.82 (2.01, 3.96) | 0.08 (0.04, 0.15) | 36.25 (14.89, 88.24) | 0.94 (0.92, 0.96) |
| BDI Consultation samples: 4 studies | 0.85 (0.79, 0.90) | 0.83 (0.70, 0.91) | 5.14 (2.83, 9.32) | 0.18 (0.12, 0.24) | 29.29 (15.10, 56.79) | 0.90 (0.87, 0.92) |
| Physical health problem samples: 14 studies | 0.85 (0.80, 0.89) | 0.73 (0.65, 0.79) | 3.09 (2.40, 3.98) | 0.21 (0.15, 0.29) | 14.71 (8.94, 24.21) | 0.87 (0.84, 0.90) |
| BDI non-somatic items consultation sample: | 0.82 (0.57, 0.94) | 0.73 (0.61, 0.83) | 3.02 (1.86, 4.90) | 0.25 (0.09, 0.69) | 11.92 (3.02, 47.04) | 0.83 (0.79, 0.86) |
| Physical health sample: 5 studies | 0.87 (0.62, 0.97) | 0.74 (0.65, 0.82) | 3.39 (2.22, 5.17) | 0.17 (0.05, 0.63) | 19.71 (3.89, 99.78) | 0.83 (0.79, 0.86) |
| BDI fast screen (all populations): 4 studies | 0.81 (0.68, 0.90) | 0.75 (0.66, 0.82) | 3.21 (2.47, 4.17) | 0.25 (0.15, 0.43) | 12.86 (6.97, 23.72) | 0.85 (0.81, 0.88) |
| BDI short form (all populations): 4 studies | 0.76 (0.36, 0.95) | 0.86 (0.79, 0.91) | 5.32 (3.16, 8.95) | 0.28 (0.08, 1.04) | 19.13 (3.45, 106.05) | 0.88 (0.85, 0.91) |

| CES-D Physical health | 0.79 (0.73, 0.83) | 0.84 (0.77, 0.89) 4.81 (3.23, 7.16) | 4.81 (3.23, 7.16) | 0.26 (0.19, 0.34) | 0.26 (0.19, 0.34) 18.72 (9.86, 35.57) | 0.86 (0.82, 0.88) |
|--|-------------------|-------------------------------------|-------------------|-------------------|--|-------------------|
| Sample: 0 studies Consultation sample: | 0.84 (0.78, 0.89) | 0.74 (0.65, 0.81) | 3.19 (2.41, 4.22) | 0.21 (0.15, 0.29) | 15.02 (9.38, 24.05) | 0.87 (0.84, 0.90) |
| Older adults: 5 studies | 0.81 (0.74, 0.87) | 0.79 (0.67, 0.88) | 3.82 (2.35, 6.22) | 0.24 (0.17, 0.33) | 15.95 (8.05, 31.60) | 0.83 (0.80, 0.86) |
| GDS Physical health sample: 6 studies | 0.79 (0.71, 0.85) | 0.74 (0.67, 0.80) | 3.02 (2.33, 3.93) | 0.29 (0.21, 0.39) | 10.61 (6.53, 17.26) | 0.82 (0.78, 0.85) |
| GDS-15 Physical health sample: 4 studies | 0.83 (0.77, 0.88) | 0.80 (0.75, 0.84) 4.12 (3.30, 5.16) | 4.12 (3.30, 5.16) | 0.21 (0.15, 0.29) | 19.85 (12.51, 31.51) 0.86 (0.83, 0.89) | 0.86 (0.83, 0.89) |
| Consultation sample: | 0.87 (0.80, 0.91) | 0.75 (0.69, 0.80) | 3.40 (2.73, 4.24) | 0.18 (0.12, 0.27) | 18.98 (10.85, 33.20) 0.86 (0.83, 0.89) | 0.86 (0.83, 0.89) |
| Nursing home sample: 6 studies | 0.86 (0.76, 0.93) | 0.76 (0.66, 0.83) | 3.54 (2.52, 4.95) | 0.18 (0.10, 0.32) | 19.53 (9.43, 40.43) | 0.87 (0.84, 0.90) |
| 1-item Primary care: 6 studies | 0.84 (0.78, 0.89) | 0.65 (0.55, 0.73) | 2.38 (1.81, 3.13) | 0.25 (0.17, 0.36) | 9.67 (5.35, 17.46) | 0.85 (0.82, 0.88) |
| GHQ-12 Physical health: 28 studies | 0.84 (0.59, 0.95) | 0.75 (0.70, 0.79) | 3.32 (2.48, 4.44) | 0.21 (0.07, 0.65) | 0.21 (0.07, 0.65) 15.66 (4.00, 61.34) | 0.68 (0.64, 0.72) |

*It was not possible to conduct separate subgroup analyses for consultation and chronic physical health problem samples due to lack of studies for the Zung and Whooley questions.

and area under the curve. There was very high heterogeneity when the scales were combined across different samples. Therefore tools were analysed separately for people in consultation samples (primary care or general medical settings), people with a chronic physical health problem and older people (defined as over 65 years of age).

Patient Health Ouestionnaire

The PHQ developed out of the more detailed Primary Care Evaluation of Mental Disorders (PRIME-MD) (Spitzer *et al.*, 1994). There are three main instruments that have been developed from this scale; the PHQ-9 (Spitzer *et al.*, 1999), PHQ-2 (Kroenke *et al.*, 2003) and the 'Whooley questions' (Whooley *et al.*, 1997).

The PHQ-9 has nine items and has a cut-off of 10. Although the PHQ-2 and the Whooley questions use the same two items, the difference is that while the PHQ-2 follows the scoring format of the PHQ-9 (Likert scales), the Whooley version dichotomises the questions (yes/no) and has a cut-off of 1 compared with 3 for the PHQ-2.

In total, 16 trials were conducted on the PHQ-9, five trials on the PHQ-2 and six trials on the Whooley questions. Studies of the PHQ-9 were analysed by population because there was very high heterogeneity in a combined analysis. McManus and colleagues (2005) had to be removed from the meta-analysis of the PHQ-9 for people with a chronic physical health problem because this appeared to be an outlier resulting in a reduction in heterogeneity (I^2 = 84.81%). There was slightly less heterogeneity in the consultation sample (people in primary care or general medical settings) analysis (I^2 = 74.04%).

In both consultation and chronic physical health problem populations, the PHQ-9 was found to have good sensitivity (physical health: 0.79, 95% CI, 0.65, 0.89; consultation: 0.82, 95% CI, 0.77, 0.86) and specificity (physical health: 0.89, 95% CI, 0.84, 0.93; primary care: 0.83, 95% CI, 0.76, 0.88).

The PHQ-2 could not be meta-analysed as there was very high heterogeneity. However, it was possible to analyse the Whooley questions as there was less heterogeneity ($I^2 = 63.25\%$). The Whooley questions were found to have high sensitivity (0.95, 95% CI, 0.91, 0.97) but lower specificity (0.66, 95% CI, 0.55, 0.76). A single study by Arroll and colleagues (2005) added a further question to the two in the PHQ-2, asking the patient if they wanted help with their depression. This increased specificity and the GDG considered the findings of the study and the adoption of the third question, but as there was only a single study showing the effect of this approach the GDG decided not to adopt it.

It was not possible to a conduct meta-analysis on the effects of any of the PHQ scales or the Whooley questions on older adults because of a lack of data (one study each on the PHQ-9, PHQ-2 and Whooley questions).

Beck Depression Inventory

Beck originally developed the BDI in the 1960s (Beck *et al.*, 1961) and subsequently updated the original 21-item version (Beck *et al.*, 1979; Beck *et al.*, 1996). This scale has been used widely as a depression outcome measure and is also used to provide

data on the severity of depression; commonly, 13 is used as a cut-off in identification studies.

In addition, the cognitive–affective subscale of the BDI has often been used to identify depression (Beck *et al.*, 1979; Beck *et al.*, 1996). Furthermore, the BDI-fast screen has been specifically developed for use in primary care (Beck, *et al.*, 1997). Both of these scales have a cut-off of 4 points.

There were a large number of studies on the BDI, 19 on the 21-item BDI and nine BDI versions just containing non-somatic items (7-item BDI-fast screen, 13-item BDI-short form).

For the 21-item BDI there was high heterogeneity for consultation samples ($I^2 = 88.61\%$). The BDI appeared to perform relatively well in terms of sensitivity (0.85, 95% CI, 0.79, 0.90) and specificity (0.83, 95% CI, 0.70, 0.91). This was also consistent with the diagnostic odds ratio (29.29, 95% CI, 15.103, 56.79). However, this is based on only four studies so it is difficult to draw firm conclusions. Subgroup analyses on older adults were also not possible as there were only two studies for this population.

Comparable sensitivity (0.85, 95% CI, 0.79, 0.89) but lower specificity (0.73, 95% CI, 0.65, 0.79) was found for this scale in people with a chronic physical health problem.

Beck Depression Inventory – non-somatic items

The BDI-fast screen was relatively consistent across populations ($I^2 = 67.69\%$), suggesting the possible benefit of removing somatic items from the full BDI; however, the meta-analysis was based on only four studies. There was evidence of good sensitivity (0.81, 95% CI, 0.68, 0.90) but less specificity (0.75, 95% CI, 0.66, 0.82).

When analysed, studies looking at the BDI-short form were too heterogeneous, therefore Whooley and colleagues (1997) was removed because it appeared to be an outlier and only four studies were included in the meta-analysis. This resulted in reduced sensitivity (0.76, 95% CI, 0.36, 0.95) but higher specificity (0.86, 95% CI, 0.79, 0.91) and slightly reduced, but still high, heterogeneity ($I^2 = 86.17\%$).

Data from the BDI-fast screen (Beck *et al.*, 2000) and BDI-short form (Beck *et al.*, 1974, 1996) were combined to assess the impact of removing somatic items since data from both scales were relatively sparse. There was sufficient, although relatively low, consistency between studies to assess these scales (BDI: non-somatic) in consultation ($I^2 = 75.71\%$) populations and those with a chronic physical health problem ($I^2 = 85.6\%$). A meta-analysis was not possible for older adults as there were only two studies.

In consultation populations there was high sensitivity (0.82, 95% CI, 0.57, 0.94) but less specificity (0.73, 95% CI, 0.61, 0.83). In populations with a chronic physical health problem, the BDI non-somatic scales performed relatively similarly. The instruments were associated with relatively high sensitivity (0.87, 95% CI, 0.62, 0.97) and reduced specificity (0.74, 95% CI, 0.65, 0.82).

General Health Questionnaire

The GHQ (Goldberg & Williams, 1991) was developed as a general measure of psychiatric distress and measures a variety of constructs such as depression and

anxiety. The main versions used for identification purposes are the GHQ-28 (cut-off of 5) and GHQ-12 (cut-off of 3). Furukawa and colleagues (2001) have shown that the optimal cut-offs for the above versions of GHQ differ according to the prevalence of depression in the sample. However, most included studies in this review did not provide sufficient data to calculate the optimal cut-offs as recommended by Furukawa and colleagues (2001).

There were only two trials of the GHQ-28, therefore meta-analysis was not conducted. In addition, while there were more studies on the GHQ-12 there was very high heterogeneity ($I^2 > 90\%$) for studies on consultation populations, therefore these studies were also not meta-analysed. Moreover, a meta-analysis specifically for older adults was not possible due to there being only two studies. When Reuter and Härter (2000) was removed as an outlier the heterogeneity was high but acceptable also in chronic physical health problem samples ($I^2 = 87.65\%$).

There was relatively high sensitivity (0.84, 95% CI, 0.59, 0.95) but less specificity (0.75, 95% CI, 0.70, 0.79) found for this scale in people with a chronic physical health problem.

Hospital Anxiety and Depression Scale

The HADS (Zigmund & Snaith, 1983) is a measure of depression and anxiety developed for people with physical health problems. The depression subscale has seven items and the cut-off is 8 to 10 points.

A total of 21 studies were included in the review, however meta-analysis could not be conducted due to very high heterogeneity ($I^2 > 90\%$) for all subgroups including consultation populations and older adults. Although sensitivity analyses were conducted removing outliers, there continued to be very high heterogeneity.

Centre of Epidemiology Studies-Depression scale

The CES-D (Radloff, 1977) has 20 items and the cut-off is 16. This measure is also sometimes used as an outcome measure. There are various short forms of the CES-D including an 8-, 10- and 11-item scale.

There were a total of 17 trials on the CES-D; meta-analyses were conducted on consultation populations, people with a chronic physical health problem and older adult populations. There was high but acceptable heterogeneity in the consultation ($I^2 = 84.63\%$) sample. There was an outlier (McQuillan *et al.*, 2003) in the chronic physical health meta-analysis, but once this study was removed heterogeneity completely disappeared ($I^2 = 0\%$). For the older adult population, Harringsma and colleagues (2004) was removed from the analysis resulting in acceptable heterogeneity ($I^2 = 61.09\%$).

For people with a chronic physical health problem, the instrument was approaching acceptable sensitivity (0.79, 95% CI, 0.73, 0.83) and had relatively good specificity (0.84, 95% CI, 0.77, 0.89). The diagnostic odds ratio was below 20 (18.72, 95% CI, 9.86, 35.57).

For consultation samples sensitivity was high (0.84, 95% CI, 0.78, 0.89) but specificity was lower (0.74, 95% CI, 0.65, 0.81). For older adults, there was relatively low sensitivity (0.81, 95% CI, 0.74, 0.87) and higher specificity (0.79, 95% CI, 0.67, 0.87).

Geriatric Depression Scale

The GDS was developed to assess depression in older people. The original 30-item scale (cut-off of 10 points) was developed by Yesavage and colleagues (1983) and more recently a 15-item (cut-off of 5 points) version has been validated.

The largest number of studies in the review was identified for the GDS: 20 on the full scale GDS and 17 on the GDS-15. There was very high heterogeneity for the GDS for the consultation sample, therefore no meta-analyses could be conducted. For the chronic physical health problem population, there was low sensitivity (0.78, 95% CI, 0.71, 0.84) and specificity (0.76, 95% CI, 0.69, 0.82). There was no heterogeneity $(I^2 = 0\%)$.

For the GDS-15, there was both acceptable sensitivity (0.83, CI, 0.77, 0.88) and specificity (0.80, CI, 0.75, 0.84) in chronic physical health problem populations. There was very low heterogeneity ($I^2 = 0\%$). In the consultation population there was higher sensitivity (0.87, CI, 0.80, 0.91), but specificity (0.75, CI, 0.69, 0.80) was relatively low. Heterogeneity was relatively acceptable ($I^2 = 70.96\%$).

1-item measures

Five studies were found to assess a 1-item measure in consultation samples. There was a relatively good sensitivity (0.84, CI, 0.78, 0.89) but very low specificity (0.65, CI, 0.55, 0.73). There was significant heterogeneity between studies in chronic physical health problem populations, therefore a meta-analysis was not conducted.

Distress Thermometer

The Distress Thermometer is also a 1-item instrument, specifically designed for people with a physical health problem, and is measured on a visual analogue scale (VAS) so is particularly helpful for people with language and communication difficulties. There was evidence of good sensitivity (0.80) and less specificity (0.61) for this measure (Akizuki *et al.*, 2003), although the specificity was comparable with other 1- or 2-item measures. Similar findings were reported in a follow-up study (Akizuki *et al.*, 2005) when an impact thermometer was added to the Distress Thermometer suggesting good sensitivity (0.89) and less specificity (0.70).

5.2.5 Comparing validity coefficients between populations

There was high heterogeneity for most scales when investigating different populations, therefore it was only possible to combine data between populations for the GDS-15, Whooley, BDI-fast screen and BDI short form (see Table 11). This consistency across populations may be explained to some extent by each of these scales focusing on non-somatic items.

The impact of physical illness, old age and residing in a nursing home on the validity coefficients of the case identification tools reviewed above were assessed through meta-regression (see Table 11). Because of a lack of data the PHQ-2, Whooley, Zung, and 1-item measures were not included in the analysis.

Table 11: Meta-regressions assessing the impact of differences within populations of studies

| Population and instrument | Beta-coefficient | <i>I</i> ² (%) | p-value |
|---|--|---------------------------|----------------------|
| PHQ-9 Comparing depression in adults with a chronic physical health problem with primary care and community | Sensitivity = 1.13 Specificity = 2.08 | Joint $I^2 = 0$ | 0.32 0.71 0.59 |
| Comparing over 65s with under 65s | Sensitivity = 1.23 Specificity = 1.84 | Joint $I^2 = 0$ | 0.65 0.73 0.83 |
| BDI Comparing depression in adults with a chronic physical health problem with primary care and community | Sensitivity = 1.66 Specificity = 0.96 | | 0.07 0.08 0.10 |
| Comparing over 65s and under 65s | Sensitivity = 1.58 Specificity = 0.74 | Joint $I^2 = 0$ | 0.34 0.79 0.65 |
| BDI non-somatic items Comparing depression in adults with a chronic physical health problem with primary care and community | Sensitivity = 1.87 Specificity = 1.24 | Joint $I^2 = 0$ | 0.32 0.82 0.60 |
| Comparing over 65s and under 65s | Sensitivity = 1.58 Specificity = 2.12 | Joint $I^2 = 58.64$ | 0.80 0.02 0.09 |
| CES-D Comparing depression in adults with a chronic physical health problem with consultation and community | Sensitivity = 1.40 Specificity = 1.21 | Joint $I^2 = 39.65$ | 0.06 0.98 0.19 |
| Comparing over 65s with under 65s | Sensitivity = 1.23 Specificity = 1.61 | Joint $I^2 = 43.30$ | 0.09 0.18 0.17 |
| GDS Comparing depression in adults with a chronic physical health problem with consultation and community | Sensitivity = 1.10 Specificity = 1.35 | Joint $I^2 = 0\%$ | 0.23 0.25 0.40 |

Continued

Table 11: (Continued)

| Population and instrument | Beta-coefficient | <i>I</i> ² (%) | p-value |
|--|--|---|--|
| Comparing nursing home and non-nursing home | Sensitivity = 1.54 Specificity = 1.13 | Joint $I^2 = 0\%$ | 0.85 0.65 0.80 |
| GDS-15 Comparing depression in adults with a chronic physical health problem with consultation and community Comparing nursing home and non-nursing home | Sensitivity = 1.63 Specificity = 1.46 Sensitivity = 2.14 Specificity = 0.91 | Joint $I^2 = 53.01\%$ Joint $I^2 = 0\%$ | 0.53 0.04 0.12 0.36 0.34 0.44 |
| HADS Comparing depression in adults with a chronic physical health problem with consultation and community | Sensitivity = 1.14 Specificity = 1.53 | Joint $I^2 = 89.26\%$ | 0.60 0.49 0.01 |
| GHQ-12 Comparing depression in adults with a chronic physical health problem with consultation and community Comparing over 65s to under 65s | Sensitivity = 1.56 Specificity = 0.89 Sensitivity = 0.43 Specificity = 1.45 | Joint $I^2 = 0\%$ Joint $I^2 = 11.28\%$ | 0.26 0.48 0.50 0.14 0.33 0.32 |

People with chronic physical illness

There was a trend for reduction in sensitivity (p=0.07) and specificity (p=0.08) on the BDI for people with a chronic physical health problem. For the CES-D there was a trend for reduction in sensitivity (p=0.06) but not specificity. For the GDS-15 there was an improvement in specificity (p=0.04) for people with a chronic physical health problem. For all other scales there was limited evidence of differences in validity coefficients between people with a chronic physical health problem and those in consultation and community populations.

Older adults

There was some evidence that the BDI versions with no somatic items (p = 0.02) and the GDS-15 (p = 0.04) were associated with improved specificity in older adults compared with people under 65 years. There was a trend towards reduction in

sensitivity for the CES-D (p = 0.09) in older adults compared with people under 65 years. For all other scales there were no statistically significant differences. However, there was often a lack of power in most studies because only a small number of studies on older adults were found for most scales.

People in nursing homes

Only the GDS and GDS-15 provided sufficient data on people in nursing homes. There appeared to be limited differences in validity when assessing people either in nursing homes or in the community for both scales.

5.3 CASE IDENTIFICATION IN BLACK AND MINORITY ETHNIC POPULATIONS

5.3.1 Introduction

Culture and ethnicity are known to influence both the prevalence and incidence of mental illnesses, including common mental health disorders such as depression (Bhui et al., 2001). For example, Shaw and colleagues (1999b) indicated that women from black and minority ethnic groups had an increased incidence of common mental health disorders including both depression and anxiety. Such findings cannot wholly be explained by differences in factors such as urbanicity, socioeconomic status, reduced social support and perceptions of disadvantage (Bhugra & Cochrane, 2001; Grater et al., 2008; Weich et al., 2004). Furthermore, culture is known to exert an influence on the presentation and subjective experience of illness. What a person perceives as an illness and whom they seek for treatment are all affected by their culture and ethnicity. With regard to depression, a number of findings have indicated both ethnic and cultural variations in the subjective experience and initial presentation of the illness. For example, Commander and colleagues (1997) are among researchers who suggest that 'Asians', including Indian, Bangladeshi and Pakistani people, are more likely to present to their GP with physical manifestations, and do so more frequently than their white counterparts (Grater et al., 2008). However, both Wilson and MacCarthy (1994) and Williams and Hunt (1997) have indicated that despite this increased GP contact, and even when a psychological problem is present, GPs are less likely to detect depression and more likely to diagnose 'Asians' with a physical disorder.

It has been shown that, in general, people with a chronic physical health problem are more likely to somatisise their symptoms of depression. Therefore, in addition to the impact of an increased prevalence of some physical disorders in people from black and minority ethnic groups, the above research suggests that additional cultural and ethnic factors may further exacerbate differences in the presentation and subjective experience of depression in people from black and minority ethnic groups.

There is an increasing evidence base to suggest that the reduced identification of depression in different ethnic and cultural groups may be one barrier to receiving appropriate treatment, including both psychological and pharmacological interventions. For example, research has suggested that across mental disorders particular

ethnic groups are often underrepresented in primary care services (Bhui *et al.* 2003; Department of Health, 2008a), whereas a Healthcare Commission survey highlighted that both Asian and black/black British people were less likely to be offered 'talking therapies' (Department of Health, 2008b).

Despite an increased awareness that different cultural and ethnic factors may influence the presentation of depression, the majority of case identification tools used in routine clinical practice were originally created and validated in white populations (Husain *et al.*, 2007). Owing to the above evidence indicating ethnic and cultural variations in the presentation and subjective experience of illness, one proposed method to improve the identification of depression in black and minority ethnic participants is to assess the validity of ethnic-specific screening tools. Such tools, most of which are still early in their development, aim to incorporate specific cultural idioms and descriptions commonly reported by people from a particular ethnic or cultural group.

5.3.2 Definition and aim of topic of review

The GDG were aware of a number of important issues associated with the access and engagement of people from black and minority ethnic populations. However, for the purposes of the guideline this review was specifically focused on case identification. The review considered any ethnic-specific case identification instruments aimed at detecting depression in black and minority ethnic populations. This included new identification tools designed for different cultural and ethnic groups, and also existing scales modified and tailored towards the specific needs of particular black and minority ethnic groups. Although the GDG were aware of studies from outside the UK (most notably from the US), the decision was made to only include UK studies. As discussed above, the presentation and subjective experience of depression is known to be influenced by cultural and ethnic factors; therefore, it was felt that findings from non-UK ethnic minority populations would not be generalisable because of the ethnic and cultural differences among the populations studied. The review also assessed the validity of established depression case identification tools for different ethnic minority populations within the UK¹¹.

5.3.3 Databases searched and inclusion/exclusion criteria

The review team conducted a new systematic search for cross-sectional studies aiming to assess tools for identifying depression. This was undertaken as a joint review for this guideline and the depression guideline update (NCCMH, 2010). Information about the databases searched and the inclusion/exclusion criteria used are presented in Table 12. Details of the search strings used are in Appendix 9.

¹¹Papers assessing the validity of established scales in UK black and minority ethnic populations were required to have a 'gold standard' diagnosis defined as DSM-IV or ICD-10 diagnosis of depression.

Table 12: Databases searched and inclusion/exclusion criteria for clinical effectiveness for the accuracy of case identification tools aimed at detecting depression in black and minority ethnic participants

| Electronic databases | MEDLINE, EMBASE, PsycINFO, Cochrane Library |
|----------------------|--|
| Date searched | Database inception to February 2009 |
| Study design | Cross-sectional studies |
| Patient population | People in primary care, community, and general hospital settings from black and minority ethnic groups |
| Instruments | 1. Any ethnic-specific depression case identification instrument 2. Any cultural or ethnically adapted version of the following validated case identification instruments: BDI, PHQ, GHQ, CES-D, GDS, HADS, Zung Self Rating Depression Scale, and any 1- or 2-item measures of depression 3. Any of the above validated identification tools, assessed in a UK black and minority ethnic population |
| Outcomes | Sensitivity, specificity, AUC, diagnostic odds ratio, positive likelihood, negative likelihood |

5.3.4 Studies considered

A total of four studies met the eligibility criteria of the review. All four papers were conducted within the community or primary care. One included study compared the Amritsar Depression Inventory (ADI) with the GHQ-12, and two studies compared the Caribbean Culture-Specific Screen for emotional disorders (CCSS) with the GDS. Only one study assessed the validity of an established scale, the Personal Health Questionnaire, in a UK black and minority ethnic population, namely people of Pakistani family origin.

In addition, ten studies were excluded from the analysis. The most common reason for exclusion was that the paper was a non-UK based study/population or that the paper presented no usable evaluation of a screening tool.

5.3.5 Evaluating identification tools for depression in black and minority ethnic populations

Because of both the paucity of data on ethnic-specific scales in the UK and differences in the populations and instruments investigated, it was not possible to conduct

a meta-analysis of the included studies. Instead the findings from these studies are summarised in a narrative review. In addition, it should be noted these studies were not conducted in people with a chronic physical health problem, which is an important limitation of this review.

Amritsar Depression Inventory

The ADI is a culturally specific instrument developed in the Punjab in India and is aimed at detecting depression in the Punjabi population of the Indian subcontinent (Singh *et al.*, 1974). The 30-item dichotomous (yes/no) questionnaire was developed on the basis of 50 statements commonly used by Punjabi people with depression. The screen development process also utilised frequently used 'illness statements' and common descriptions of signs and symptoms of depression prevalent in the psychiatric literature.

Using the ADI and the GHQ-12, Bhui and colleagues (2000) screened both Punjabi and white English attendees of five primary care practices in South London. Throughout the study, a cultural screen assessing self-affirmed cultural origin was applied to detect both Punjabi and white English participants. To overcome any additional barriers because of language, the screening tools were administered in English, Punjabi or a combination of the two, depending on the preference of the participant. A two-phase screening protocol was applied in which all 'probable cases', for example those scoring ≥ 2 on the GHQ or ≥ 5 on the ADI, and one third of 'probable noncases' proceeded to a second interview in which the Clinical Interview Schedule-Revised (CIS-R) was administered by a bilingual psychiatrist.

Results of the validity coefficient and ROC curve analysis using the standard CIS-R thresholds for depression indicated that while the GHQ-12 performed well across both groups, culture had an impact on the validity coefficient of the ADI. In particular, although performing in line with the GHQ-12 for the white English participants, the ADI performed worse in detecting depression in the Punjabi participants. Results indicated that the ADI was no better than chance in identifying cases of depression, particularly for Punjabis who had been resident in the UK for more than 30 years. One additional finding of interest was that the optimal cut-off for the ADI was higher for the Punjabi participants compared with their white English counterparts, although this finding was not sustained for the GHQ-12 in which the same cut-off was optimal for both groups. Analysis of the individual items of both the GHQ-12 and the ADI failed to indicate any specific items that were strongly predictive of depression caseness in either cultural group.

Caribbean Culture-Specific Screen for emotional distress

The CCSS (Abas *et al.*, 1998) is a 13-item dichotomous (yes/no) culture-specific screen which was developed through a process of generating locally-derived classifications of mental disorders in Caribbean people and gathering commonly used terms for emotional distress. The majority of participants interviewed in the piloting stages of the screen were from Jamaica with a number of participants identifying themselves as from other Caribbean countries including Guyana, Barbados, Trinidad and Grenada.

Two papers assessed the validity of the CCSS screen in older African–Caribbean participants living in two different locations in the UK, namely South London and Manchester. Both papers compared the validity of the CCSS with the GDS and utilised the Geriatric Mental State – Automated Geriatric Examination for Computer Assisted Taxonomy (GMS-AGECAT) as a gold standard for case identification.

The sample in Abas and colleagues (1998) consisted of consecutive African–Caribbean primary care users aged over 60, and included both clinic attendees and those receiving home visits from primary care teams. Participants were firstly administered the CCSS, GDS-15 and the Mini-Mental State Examination (MMSE). Responders were categorised as high scorers if they scored ≥4 on either measure, and low scorers if they attained less than 4 on both screens. A random sample of 80% of the high scorers and 20% of the low scorers were selected to attend a further interview. During this second stage interview, the GMS-AGECAT and a culturally-specific diagnostic interview, which was informed through a process of consultation with African–Caribbean religious healers/ministers, were administered to the selected participants.

Rait and colleagues (1999) included a community sample of African–Caribbean people aged 60 years and over. Registers for general practices with a high-proportion of African–Caribbeans were used to identify members of the community. In stage one, letters were sent to potential participants, with those who consented to take part in the study subsequently interviewed in their homes. All included participants were interviewed by one of two interviewers of similar cultural background. During this stage, three depression screens were applied, namely the GDS-15, CCSS and the Brief Assessment Schedule depression cards (BASDEC). The second stage of the study involved the home administration of the GMS-AGECAT, used as a diagnostic 'gold standard' for the detection of depression.

The ROC curve analyses for the papers indicated that both the GDS and the CCSS performed well in the populations, with a high level of sensitivity and specificity when using the GMS-AGECAT as a gold standard for diagnosis. In both papers, the culturally specific CCSS did not outperform the GDS. In the Abas and colleagues' (1998) paper it was demonstrated that at a certain cut-off the GDS appeared to perform better than the CCSS, although the authors noted that the small sample size prevents any meaningful test of statistical significance. Because it was noted that considerable variation may exist among people of Caribbean origin from different islands, for example, Jamaica, Trinidad and so on, the results of the Rait and colleagues' (1999) paper were presented for the sample as a whole and for a subgroup of Jamaican people who constituted the majority of participants. Although slight variation existed between the two analyses, the results were similar, with the same optimal cut-off occurring in both analyses.

One important feature of the Rait and colleagues' (1999) study was that the authors sought advice from a panel of community resident African–Caribbeans regarding the acceptability of the GDS. The content of the screens was deemed acceptable, and no suggestions for changes were made. Rait and colleagues (1999) argue that the success of case identification measures may be more dependent on the way in which the screen is delivered, for example, the cultural competence of staff

and delivering the screen in a culturally sensitive way, rather than the content *per se*. This conclusion was supported by Abas and colleagues (1998) who found that a proportion of participants were more likely to discuss and disclose information during the culturally sensitive diagnostic interview, when compared with the standard GMS-AGECAT. Consequently, both papers have suggested that routine clinical screens may be appropriate for black and minority ethnic participants, particularly when delivered in a culturally sensitive way.

Personal Health Ouestionnaire

Husain and colleagues (2007) assessed the validity of the Personal Health Questionnaire in Pakistani people who were resident in the UK. The authors noted that, unlike many screening instruments, the Personal Health Questionnaire contains no 'difficult culture specific idioms', thus making translations into other languages possible. In the present study, the Personal Health Questionnaire was translated and back-translated into Urdu, the main language of immigrants from Pakistan, with group discussion utilised to reach a single consensus.

Consecutive primary care attendees of Pakistani family origin aged 16 to 64 years were included in the sample. Eligible participants were identified through either their name and/or language or via direct questioning. As with the other screening studies, a two stage process was employed. All eligible participants first completed the Personal Health Questionnaire in either English or Urdu, depending on patient preference, with a research psychiatrist administering the screen in the case of illiteracy. In the second stage of the study, all participants were interviewed in either their home or within the primary care practice. A psychiatrist administered the Psychiatric Assessment Schedule, a semi-structured interview resulting in an ICD-10 diagnosis, in either Urdu or English dependent on preference.

Results of the ROC curve analysis indicated that the recommended cut-off score of \geq 7 produced a sensitivity of 70.4% and a specificity of 89.3%, with a positive predictive value of 82.6 and a negative predictive value of 80.6. The high sensitivity and specificity at the recommended cut-off suggested that the Personal Health Questionnaire is able to detect depression in people of Pakistani family origin when administered in either English or Urdu. Furthermore, the authors noted that participants in this study and in a study conducted in Pakistan (Husain *et al.*, 2007) did not experience any difficulties in understanding and answering the screening questions.

Limitations with the evidence base

It must be noted that a number of potential limitations exist in relation to the above studies. One caveat is the lack of an established gold standard for the diagnosis of depression in people from black and minority ethnic groups. Only one paper (Abas *et al.*, 1998) used a culturally sensitive diagnostic tool as a measure of caseness. The remaining three papers compared the screens with long-standing measures, predominantly based on the DSM and ICD-10 classification systems. It is argued that these measures may not be culturally specific and sensitive to cultural differences, but are instead based on ethnocentric ideas of mental illness (Bhui *et al.*, 2000). Consequently, any culturally sensitive measure may not be expected to have a high

sensitivity and specificity for caseness when compared with these diagnostic measures. Further research into this area is required to answer such questions.

A further caveat to consider is that three of the four studies that were included assessed consecutive primary care attendees, who may or may not be wholly representative of ethnic minorities, particularly whose who experience barriers to accessing and engaging with primary care services. However, the findings of one paper in which a community sample was recruited were consistent with the results of the primary care studies, suggesting the findings may be robust for each particular ethnic group under investigation.

5.4 OVERALL SUMMARY

There was limited evidence of differences between scales on validity coefficients. Some of the shorter item scales had very high levels of sensitivity (for example, the Whooley) but lower levels of specificity. Scales with more items (such as the PHQ-9 and GDS-15) were slightly less sensitive but still had acceptable sensitivity and specificity.

There was insufficient evidence to suggest that using a scale tailored to people with a chronic physical health problem improved identification in this population. The more limited data on older adults suggests the GDS-15 maybe preferred in this population.

There was a paucity of data concerning ethnic-specific identification tools, with limited data suggesting that the scales, which may be in their developmental infancy, failed to detect depression in different ethnic and cultural groups. In all studies, validated and well researched measures such as the GHQ-12 outperformed the ethnic-specific scales in terms of both sensitivity and specificity. Furthermore, in the case of the Personal Health Questionnaire, this was validated in a particular black and minority ethnic group, namely Pakistani people resident in the UK.

No evidence on the cost effectiveness of case identification tools for depression in primary care and community settings was identified by the systematic search of the economic literature. Details on the methods used for the systematic search of the economic literature are described in Chapter 3, Section 3.6.1.

5.5 FROM EVIDENCE TO RECOMMENDATIONS

The GDG noted the different nature of the scales contained in the review and their psychometric properties, as well as the possible benefit of a two stage process of identification and diagnosis.

The first stage of case identification would require using a highly sensitive instrument that could be used in routine clinical practice with limited training and implementation difficulties. The data supported the use of the Whooley questions and, given that this measure is already in current use in primary care, the GDG concluded that in the first stage of case identification the Whooley questions remained an appropriate tool for depression. The GDG also considered that because the diagnosis of

depression in both DSM-IV (APA, 1994) and ICD-10 (WHO, 1992) includes cognitive, mood *and* somatic symptoms (significant weight change, sleep disturbance, fatigue or loss of energy and psychomotor retardation or agitation), somatic symptoms may arise not because of depression but because of the comorbid physical health problem. The GDG proposed that the five questions proposed by Zimmerman and colleagues (2006) (which contain two of the Whooley questions) would improve detection of depression and reduce false positives in people with a chronic physical health problem.

Zimmerman and colleagues (2006) and Andrews and colleagues (2008) demonstrated that removing the somatic symptoms of depression does not significantly reduce the concordance with a formal DSM-IV diagnosis. Excluding the somatic symptoms and using five mood/cognitive symptoms produces a 93.7% agreement in Zimmerman and colleagues' (2006) study. This has been replicated by Andrews and colleagues (2008). The five symptoms are: low mood, lack of interest, worthlessness, poor concentration and thoughts of death and/or suicide. In light of this, and the known problem of identifying depression in people with a chronic physical health problem, the GDG decided to advise clinicians to focus on the five cognition and mood symptoms when arriving at a diagnosis of depression in a person with a chronic physical health problem.

The data on case-finding instruments in black and minority ethnic groups did not identify any specific measures that in the opinion of the GDG improved upon the results obtained with the Whooley questions, and therefore no specific black and minority ethnic recommendations on case finding tools are made. However, the need for cultural competence of staff in assessments was noted in the review of case-finding instruments in black and minority ethnic groups, and this is reflected in the recommendations.

This guideline also makes recommendations for people with learning disabilities or acquired cognitive impairments because it is likely that depression, which is 'relatively common' (Prasher, 1999) in this population, will be under-diagnosed, particularly if they have autism, a learning disability, established aggressive, self-harming or over-active behaviours or chronic physical health problems such as epilepsy, diabetes or heart disease (Mind, 2007; Prasher, 1999). The GDG also reviewed the recommendations on risk assessment from the first NICE depression guideline, and they are incorporated here.

5.6 RECOMMENDATIONS

Case identification and recognition

- 5.6.1.1 Be alert to possible depression (particularly in patients with a past history of depression or a chronic physical health problem with associated functional impairment) and consider asking patients who may have depression two questions, specifically:
 - During the last month, have you often been bothered by feeling down, depressed or hopeless?
 - During the last month, have you often been bothered by having little interest or pleasure in doing things¹²?

¹²This recommendation also appears in NICE (2009).

- 5.6.1.2 If a patient with a chronic physical health problem answers 'yes' to either of the depression identification questions (see 5.6.1.7) but the practitioner is not competent to perform a mental health assessment, they should refer the patient to an appropriate professional. If this professional is not the patient's GP, inform the GP of the referral.
- 5.6.1.3 If a patient with a chronic physical health problem answers 'yes' to either of the depression identification questions (see 5.6.1.7), a practitioner who is competent to perform a mental health assessment should:
 - ask three further questions to improve the accuracy of the assessment of depression, specifically:
 - during the last month, have you often been bothered by feelings of worthlessness?
 - during the last month, have you often been bothered by poor concentration?
 - during the last month, have you often been bothered by thoughts of death?
 - review the patient's mental state and associated functional, interpersonal and social difficulties
 - consider the role of both the chronic physical health problem and any prescribed medication in the development or maintenance of the depression
 - ascertain that the optimal treatment for the physical health problem is being provided and adhered to, seeking specialist advice if necessary.
- 5.6.1.4 When assessing a patient with suspected depression, consider using a validated measure (for example, for symptoms, functions and/or disability) to inform and evaluate treatment¹³.
- 5.6.1.5 For patients with significant language or communication difficulties, for example patients with sensory impairments or a learning disability, consider using the Distress Thermometer¹⁴ and/or asking a family member or carer about the patient's symptoms to identify possible depression. If a significant level of distress is identified, investigate further¹⁵.

Principles for assessment, coordination of care and choosing treatments

5.6.1.6 When assessing a patient with a chronic physical health problem who may have depression, conduct a comprehensive assessment that does not rely simply on a symptom count. Take into account both the degree of functional impairment and/or disability associated with the possible depression and the duration of the episode¹⁶.

¹³This recommendation also appears in NICE (2009).

¹⁴The Distress Thermometer is a single-item question screen that will identify distress coming from any source. The patient places a mark on the scale answering: 'How distressed have you been during the past week on a scale of 0 to 10?' Scores of 4 or more indicate a significant level of distress that should be investigated further (Roth *et al.*, 1998).

¹⁵This recommendation also appears in NICE (2009).

¹⁶This recommendation also appears in NICE (2009).

- 5.6.1.7 In addition to assessing symptoms and associated functional impairment, consider how the following factors may have affected the development, course and severity of a patient's depression:
 - any history of depression and comorbid mental health or physical disorders
 - any past history of mood elevation (to determine if the depression may be part of bipolar disorder¹⁷)
 - any past experience of, and response to, treatments
 - the quality of interpersonal relationships
 - living conditions and social isolation 18.
- 5.6.1.8 Be respectful of, and sensitive to, diverse cultural, ethnic and religious backgrounds when working with patients with depression and a chronic physical health problem, and be aware of the possible variations in the presentation of depression. Ensure competence in:
 - culturally sensitive assessment
 - using different explanatory models of depression
 - addressing cultural and ethnic differences when developing and implementing treatment plans
 - working with families from diverse ethnic and cultural backgrounds¹⁹.
- 5.6.1.9 When assessing a patient with a chronic physical health problem and suspected depression, be aware of any learning disabilities or acquired cognitive impairments, and if necessary consider consulting with a relevant specialist when developing treatment plans and strategies²⁰.
- 5.6.1.10 When providing interventions for patients with a learning disability or acquired cognitive impairment who have a chronic physical health problem and a diagnosis of depression:
 - where possible, provide the same interventions as for other patients with depression
 - if necessary, adjust the method of delivery or duration of the intervention to take account of the disability or impairment²¹.
- 5.6.1.11 Always ask patients with depression and a chronic physical health problem directly about suicidal ideation and intent. If there is a risk of self-harm or suicide:
 - assess whether the patient has adequate social support and is aware of sources of help
 - arrange help appropriate to the level of risk (see recommendations 5.6.1.12 to 5.6.1.15)
 - advise the patient to seek further help if the situation deteriorates²².

¹⁷Refer if necessary to NICE (2006b).

¹⁸This recommendation also appears in NICE (2009).

¹⁹This recommendation also appears in NICE (2009).

²⁰This recommendation also appears in NICE (2009).

²¹This recommendation also appears in NICE (2009).

²²This recommendation also appears in NICE (2009) and has been taken from the previous NICE clinical guideline (NICE, 2004a). The evidence for this recommendation has not been updated and any wording changes have been made for clarification only.

The identification of depression in people with a chronic physical health problem

Risk assessment and monitoring

- 5.6.1.12 If a patient with depression and a chronic physical health problem presents considerable immediate risk to themselves or others, refer them urgently to specialist mental health services²³.
- 5.6.1.13 Advise patients with depression and a chronic physical health problem of the potential for increased agitation, anxiety and suicidal ideation in the initial stages of treatment for depression; actively seek out these symptoms and:
 - ensure that the patient knows how to seek help promptly
 - review the patient's treatment if they develop marked and/or prolonged agitation²⁴.
- 5.6.1.14 Advise a patient with depression and a chronic physical health problem, and their family or carer, to be vigilant for mood changes, negativity and hopelessness, and suicidal ideation, and to contact their practitioner if concerned. This is particularly important during high-risk periods, such as starting or changing treatment and at times of increased personal stress²⁵.
- 5.6.1.15 If a patient with depression and a chronic physical health problem is assessed to be at risk of suicide:
 - take into account toxicity in overdose if an antidepressant is prescribed or the patient is taking other medication; if necessary, limit the amount of drug(s) available
 - consider increasing the level of support, such as more frequent direct or telephone contacts
 - consider referral to specialist mental health services²⁶.

Depression with anxiety

5.6.1.16 When depression is accompanied by symptoms of anxiety, the first priority should usually be to treat the depression. When the patient has an anxiety disorder and comorbid depression or depressive symptoms, consult the NICE guideline for the relevant anxiety disorder and consider treating the anxiety disorder first (since effective treatment of the anxiety disorder will often improve the depression or the depressive symptoms)²⁷.

²³This recommendation also appears in NICE (2009) and has been taken from the previous NICE clinical guideline (NICE, 2004a). The evidence for this recommendation has not been updated and any wording changes have been made for clarification only.

²⁴This recommendation also appears in NICE (2009).

²⁵This recommendation also appears in NICE (2009) and has been taken from the previous NICE clinical guideline (NICE, 2004a). The evidence for this recommendation has not been updated and any wording changes have been made for clarification only.

²⁶This recommendation also appears in NICE (2009) and has been taken from the previous NICE clinical guideline (NICE, 2004a). The evidence for this recommendation has not been updated and any wording changes have been made for clarification only.

²⁷This recommendation also appears in NICE (2009) and has been taken from the previous NICE clinical guideline (NICE, 2004a). The evidence for this recommendation has not been updated and any wording changes have been made for clarification only.

6 SERVICE-LEVEL INTERVENTIONS FOR PEOPLE WITH DEPRESSION AND A CHRONIC PHYSICAL HEALTH PROBLEM

6.1 INTRODUCTION

There have been a number of responses over the past 20 years or so to address the problem of suboptimal treatment of depression, including depression in people with a chronic physical health problem. These responses have included developments in the treatment of depression in primary and secondary care; advances in the organisational and professional structures of primary and secondary care mental health services; and the development and adaptation of models for the management of chronic physical health problems, for example diabetes (von Korff & Goldberg, 2001; von Korff et al., 1997). Since the publication of the first NICE guideline on depression in 2004, these developments have included the introduction of graduate mental health workers in the UK (Department of Health, 2003), which has contributed to increased access to low-intensity psychosocial interventions including computerised cognitive behavioural therapy (CCBT) (NICE, 2002; NICE, 2005). The concept of 'stepped care' advocated in the first depression guideline has been embraced by many commissioners and providers in the NHS and is now being taken forward by the Improving Access to Psychological Therapies (IAPT) programme (Department of Health, 2007). It is this later development, with £340 million of funding over 6 years along with 3,400 new psychological therapists, which will bring the single biggest change to the provision of effective treatments for depression in primary and secondary care.

Within the IAPT framework, the presence of a chronic physical health problem has been recognised as an additional barrier to receiving psychological treatments for depression (Department of Health, 2008b). For example, many of the physical symptoms of depression may be common in those with a chronic physical health problem and, equally, depression may exacerbate existing physical symptoms, both of which may have a detrimental impact upon the recognition of depression by medical and mental health staff. Within the IAPT framework, it is suggested that specialist medical staff working in both primary and secondary care may be best placed to detect depression in people with a chronic physical health problem and could provide an important referral route in helping people to access psychological services (Department of Health, 2008b).

Initiatives similar to IAPT are found within secondary care and specialist physical health settings. In particular, National Service Frameworks for chronic conditions such as, for example, renal diseases (Department of Health, 2005), have suggested that clinical and health psychologists should form part of the multidisciplinary team managing the chronic condition. Additionally, many secondary services, for example

for cancer and sickle cell disease, now include a dedicated psychological team offering support and services for people with depression and a chronic physical health problem. However, within this context the physical health problem may still be seen as primary, where the additional aims of treating any psychological condition are to increase the efficacy of and adherence to any physical treatment, and to improve the physical health condition.

This chapter focuses on the range of different service-delivery mechanisms that have emerged in recent years. These approaches to service delivery fall under a number of broad headings including: systematic approaches for organising care and making available appropriate treatment choices, the development of new and existing staff roles in primary care and the introduction of mental health specialists into primary care. Most of the developments in service delivery discussed below have occurred in the context of the care of depression in general, rather than being designed specifically for those who have a chronic physical health problem and depression. However there is reason to believe that a systematic approach to the management of depression in those with complex physical health problems is of clinical importance. It is also the case that the management of other chronic disorders is becoming increasingly systematised in primary care (for example, Department of Health, 2001).

As indicated above, there has been a considerable number of service-focused developments since the publication of the first NICE guideline on depression. In this guideline and in the depression guideline update (NICE, 2009; NCCMH, 2010), the over-arching term 'enhanced care' has been used to refer to them all. This includes a number of interventions or models that often have some degree of overlap or where individual interventions are contained within larger models. For example, collaborative care interventions (Gilbody *et al.*, 2006b) may include a stepped-care component (Bower & Gilbody, 2005; Katon *et al.*, 1999; Unutzer *et al.*, 2002). Some of the more prominent models are outlined below.

Graduated access

One way of changing access is to modify service provision at the point at which people want to access services (Rogers *et al.*, 1999). This may involve 'graduated access' to services, including the use of 'direct health services', which people can access without having face-to-face contact with professionals and which maximise the use of technologies such as the internet.

The consultation-liaison model

This model (for example, Creed & Marks, 1989; Darling & Tyler, 1990; Gask *et al.*, 1997) is a variant of the training and education model (which is outside of the scope of the guideline), in that it seeks to improve the skills of primary care professionals and improve quality of care through improvements in their skills. However, rather than providing training interventions that teach skills in dealing with patients with depression in general, in this model specialists enter into an ongoing educational relationship with the primary care team, in order to support them in caring for specific patients who are currently undergoing care. Referral to specialist care is only expected to be required in a small proportion of cases. A common implementation of

this model involves a psychiatrist visiting practices regularly and discussing patients with primary care professionals.

The attached professional model

In this model (for example, Bower & Sibbald, 2000), a mental health professional has direct responsibility for the care of a patient (usually in primary care) focusing on the primary treatment of the problem/disorder, be it pharmacological or psychological. The co-ordination of care remains with the GP/primary care team. Contact is usually limited to treatment and involves little or no follow-up beyond that determined by the specific intervention offered (for example, booster sessions in CBT).

Stepped care

Stepped care (for example, Bower & Gilbody, 2005) is a system for delivering and monitoring treatment with the explicit aim of providing the most effective yet least burdensome treatment to the patient first, and which has a self-correcting mechanism built in (that is, if a person does not benefit from an initial intervention they are 'stepped up' to a more complex intervention). Typically, stepped care starts by providing low-intensity interventions. In some stepped-care systems, low-intensity care is received by all individuals, although in other systems patients are stepped up to a higher-intensity intervention on immediate contact with the service, for example if they are acutely suicidal (this later model is the one adapted in this guideline).

Stratified (or matched care)

This is a hierarchical model of care (for example, van Straten *et al.*, 2006), moving from low- to high-intensity interventions, where at the patient's point of first contact with services they are matched to the level of need, and the consequent treatment is determined by the assessing professional in consultation with the patient.

Case management

This describes a system where an individual healthcare professional takes responsibility for the co-ordination of care of an individual patient (for example, Gensichen *et al.*, 2006), but is not necessarily directly involved in providing intervention; it may also involve the co-ordination of follow-up.

Collaborative care

The collaborative care model (for example, Katon *et al.*, 2001; Wagner, 1997) emerged from the chronic disease model and has four essential elements, which are:

- the collaborative definition of problems, in which patient-defined problems are identified alongside medical problems diagnosed by healthcare professionals
- a focus on specific problems where targets, goals and plans are jointly developed by the patient and professional to achieve a reasonable set of objectives, in the context of patient preference and readiness
- the creation of a range of self-management training and support services in which patients have access to services that teach the necessary skills to carry out treatment plans, guide behaviour change and promote emotional support

• the provision of active and sustained follow-up in which patients are contacted at specific intervals to monitor health status, identify possible complications and check and reinforce progress in implementing the care plan.

In mental health services, collaborative care also typically includes a consultation liaison role with a specialist mental health professional and generic primary care staff. It may also include elements of many of the other interventions described above. In this guideline it is assumed that collaborative care, focused on the treatment and care of depression, is provided as part of a well-developed stepped-care programme, and coordinated at either the primary or secondary care level. All sectors of care should be involved in order to ensure a comprehensive and integrated approach to mental and physical healthcare. Typically the programme of care is coordinated by a dedicated case manager supported by a multi-professional team. There will be joint determination with the service user regarding the care plan along with long-term coordination and follow-up. It can be summarised as follows:

- the provision of case management, which is supervised and supported by a senior mental health professional
- the development of a close collaboration between primary and secondary care services
- the provision of a range of interventions consistent with those recommended in this guideline, including patient education, psychological and pharmacological interventions, and medication management
- the provision of long-term coordination of care and follow-up.

6.2 CURRENT PRACTICE AND AIMS OF THE REVIEW

Over the past 20 years, there has been growing interest in the development of systems of care for managing depression, including managing depression in people with a chronic physical health problem. This work has been influenced by organisational developments in healthcare in the US, such as managed care and Health Maintenance Organisations (Katon *et al.*, 1999), developments in the treatment of depression, the development of stepped care (Davison, 2000), and innovations in physical healthcare (for example, chronic disease management [Wagner & Groves, 2002]). A significant factor in driving these developments has been the recognition that for many people depression is a chronic and disabling disorder.

Furthermore, comorbid depression has detrimental effects on the prognosis and experience of physical health problems. In particular, comorbid depression has been linked to an increase in healthcare utilisation, disability and work absenteeism in people with a chronic physical health problem, even after controlling for the varying burden of the physical health problem (Stein *et al.*, 2006).

The implementation in the NHS of the various developments described in the introduction has been variable. Perhaps the model most widely adopted has been the stepped-care model within the IAPT programme (Department of Health, 2007), but outside of demonstration sites and experimental studies (Layard, 2006; van Straten *et al.*, 2006) there has not been a consistent adoption of any particular model of

stepped care. Resource constraints have often been a significant limitation of these developments, but there have also been changes in mental healthcare policy that have influenced implementation, for example the varying developments of the attached professional role over the past 20 years (Bower & Sibbald, 2000).

The aim of the review was to assess the efficacy of any service-level intervention or configuration aimed at treating depression in people with a chronic physical health problem. Interventions where the primary aim was to manage the chronic physical health problem or to prevent depression in non-depressed participants were not eligible for the review. One consistent factor is the limited evidence base for most, if not all, of these interventions. The most notable exception is the evidence base for collaborative care, which has grown considerably in the past 10 years and has led some (such as Simon, 2006) to call for the widespread implementation of collaborative care. However it should be noted that the evidence base is largely from the US and, as it is a complex intervention, care must be taken when considering its adoption in different healthcare systems (Campbell, 2003).

6.3 STEPPED CARE

6.3.1 Introduction

As outlined above, stepped care seeks to identify the least restrictive and least costly intervention that will be effective for a person's presenting problems (Davison, 2000). In establishing a stepped-care approach, consideration should given to not only the degree of restrictiveness associated with a treatment and its costs and effectiveness, but also the likelihood of its uptake by a patient and the likely impact that an unsuccessful intervention will have on the probability of other interventions being taken up. This consideration may be particularly important for those with a chronic physical health problem, who may face additional barriers to accessing treatments.

These may include self-help materials such as books (Cuijpers, 1997) and computer programmes (Proudfoot *et al.*, 2004). The use of these materials may be entirely patient managed, which is often referred to as pure self-help, or it may involve some limited input from a professional or paraprofessional, which is often referred to as guided self-help (Gellatly *et al.*, 2007). Escalating levels of response to the complexity or severity of the disorder are often implicit in the organisation and delivery of many healthcare interventions, but a stepped-care system is an explicit attempt to formalise the delivery and monitoring of patient flows through the system.

6.3.2 Databases searched and the inclusion and exclusion criteria

The review team conducted a new systematic search for studies of stepped care for people with depression, including those with a chronic physical health problem. This was undertaken as a joint review for this guideline and the depression guideline update (NCCMH, 2010). Information about the databases searched and the

Table 13: Databases searched and inclusion/exclusion criteria for clinical effectiveness of stepped care

| Electronic databases | MEDLINE, EMBASE, PsycINFO, CINAHL |
|----------------------|---|
| Date searched | Database inception to January 2008 |
| Update searches | July 2008; January 2009 |
| Study design | RCT |
| Population | People with a diagnosis of depression according to DSM, ICD or similar criteria |
| Treatments | Stepped care |

inclusion/exclusion criteria used are presented in Table 13. Details of the search strategies used are in Appendix 9.

6.3.3 Studies considered

The systematic review identified no high-quality studies of stepped care in people with depression and a chronic physical health problem, and only one high-quality study (van Straten *et al.*, 2006) was identified for the depression guideline update (NCCMH, 2010). However, this study included a sample of mixed depression and anxiety disorders and it was therefore decided to conduct a narrative review, which is set out below.

6.3.4 Narrative review

In the field of mental health in the UK, stepped-care models are increasingly common and underpin the organisation and delivery of care in a number of recent NICE mental health guidelines (see, for example, the first NICE guidelines on depression [NICE, 2004a] and anxiety [NICE, 2004b]). However, despite its widespread adoption, there is a limited evidence base of studies designed specifically to evaluate stepped care. Bower and Gilbody (2005a) reviewed the evidence for the use of stepped care in the provision of psychological therapies and were unable to identify a significant body of evidence. They set out three assumptions on which they argue a stepped-care framework should be built and which need to be considered in any evaluation of stepped care. These assumptions concern the equivalence of clinical outcomes (between minimal and more intensive interventions, at least for some patients), the efficient use of resources (including healthcare resources outside the immediate provision of stepped care) and the acceptability of low-intensity interventions (to both patients and professionals). They reviewed the existing evidence for stepped care against these three

assumptions and found some evidence to suggest that stepped care may be a clinically- and cost-effective system for the delivery of psychological therapies, but no evidence that strongly supported the overall effectiveness of the model. For further details of this review see Chapter 5 in the depression guideline update (NCCMH, 2010). Bower and Gilbody (2005) suggest that some of the problems highlighted in their evaluation could be addressed by taking into account patient choice (possibly by offering a choice from a range of low-intensity interventions) and also by adjusting the entry level into the stepped-care system to take account of the severity of the disorder. Past experience of treatment or treatment failure may also be a useful indicator of the level at which a patient should be entered into the stepped-care model.

Since the publication of the Bower and Gilbody (2005) review, a study of stepped care for over 720 patients by van Straten and colleagues (2006) has been published; this compared two forms of stepped care with a 'matched care' control. Both forms of stepped care involved assignment to a psychological therapy, brief behaviour therapy with a strong self-help component and therapist-delivered CBT. The matched care control involved patients being allocated to an appropriate psychological treatment as determined by the responsible clinician, unlike the other two arms of the trial where the type and duration of treatment was determined by the trial protocol. Patients in the matched control received more treatment sessions but outcomes were no better than for those patients in the other two arms. Although the study lacked power to determine whether the difference was statistically significant (despite including over 700 patients), it is possible that the two stepped-care models were more cost effective (Hakkaart-van Roijen *et al.*, 2006). However, both stepped-care arms had higher attrition rates and there was some diversion, especially in the behaviour therapy group, into additional treatments other than those delivered in the study.

Outside the area of stepped care for psychological therapies for depression, treatment of many physical illnesses within primary and secondary care services employ a stepped-care approach. For example, the triage system for dealing with acute illness within the NHS is built upon a stepped-care process whereby the level of staff expertise increases at each stage of care. With regards to chronic physical health problems such as asthma, diabetes and congestive heart failure, Katon and colleagues (2001) have described a stepped-care approach that advocates the use of primary care physicians and nurses for less complex cases and specialist services for those with complex problems or whose symptoms show an inadequate response to the lower-intensity steps. The authors based this model on the evidence that in the US system, simply increasing access to stand-alone and ambulatory specialist services, particularly when people presented with multiple problems, did not always increase patient satisfaction and improve outcomes. Instead, patients valued the input from primary care physicians and acknowledged the importance of the primary care physician in integrating their medical care (Katon et al., 2001). This was supported by von Korff (2001) who concluded that stepped care provided 'a framework for achieving professional support of chronic illness that is cost-effective and is based on patients' observed response to treatment'.

Although UK data is more limited, a number of US-based studies have provided empirical support for the efficacy of stepped-care programmes in physical and behavioural health conditions. For example, Carels and colleagues (2005) demonstrated in

their RCT that a stepped-care approach, including behavioural management techniques, improved weight loss and physical activity in participants with obesity and increased motivation when compared with behavioural management alone. Furthermore, Zatzick and colleagues (2004) increased the support for a stepped-care approach when dealing with acutely injured trauma survivors. Compared with usual medical care, their randomised effectiveness trial indicated that patients undergoing a stepped-care approach were less likely to go on to develop psychological problems including post-traumatic stress disorder and alcohol dependence (Zatzick, *et al.*, 2004).

Considerable use has been made of stepped-care programmes in many collaborative care interventions, including those specifically aiming to treat depression in chronically ill populations²⁸. Specifically, a number of the studies of collaborative care for depression in people with a chronic physical health problem have been built on a stepped-care model with all individuals receiving a lower-intensity intervention at the first point of contact (Ell et al., 2007 & 2008; Fortney, et al., 2007; Hunkeler et al., 2000; Oslin et al., 2003). In many of these studies participants were offered the choice of either antidepressant medication or low-intensity psychosocial interventions as first-line treatments (Ell et al., 2007 & 2008; Katon et al., 2004). The decision whether to 'step up' to another intervention was then based on lack of, or suboptimal, response to treatment. A limited number of studies have offered only psychological interventions or only antidepressant medication as the first point of contact in a collaborative care programme (Fortney, et al., 2007; Katzelnick et al., 2000), and where benefit has not been obtained have stepped up either to more intensive pharmacological or psychological treatments or a combination of both. It must be noted, however, that in addition to a stepped-care approach, a number of other factors including the role of case management may have had an influence on the outcome. It is also the case that more complex interventions that typify collaborative care for people with depression and a chronic physical health problem (for example, longer duration of intervention and follow-up, and integration of primary and secondary care) tend to be associated with better outcomes. Whether this reflects the specific contribution of a stepped-care framework is uncertain. In addition, meta-regression studies, such as those by Bower and colleagues (2006) and Gilbody and colleagues (2006b), did not identify the presence of stepped care or specific algorithms of care (which may be taken as a rough equivalent or proxy for stepped care) as being associated with a more positive outcome.

Finally, a report on the two IAPT demonstration sites (Clark *et al.*, 2008), which provided a stepped psychological care programme, examined the effectiveness of the model. In the demonstration projects there was good evidence for increased patient flows through the system, while at the same time the outcomes obtained were broadly in line with those reported in RCTs for depression and anxiety.

In summary, there is limited evidence from direct studies in the support of a stepped-care model. Bower and Gilbody (2005) provide some limited evidence in favour of the model in psychological therapies, but with the single exception of van Straten and colleagues' (2006) study no formal trials of the relative efficiency or

²⁸A full review of the collaborative care literature is contained in Section 6.4.

effectiveness of a pure stepped-care model for depression were identified. Beyond the area of depression, in fields such as addiction (Davison, 2000) and physical health-care (Carels *et al.*, 2005), there is more evidence, including RCT trials, for the effectiveness of this model. There is some suggestion that the integration of stepped care into a more complex model of collaborative care may be associated with better outcomes. The evidence for this is discussed below.

6.3.5 Clinical evidence summary

The first NICE guideline on depression recommended the adoption of a stepped-care model for the provision of psychological and pharmacological interventions for depression (the model was also used in the NICE guideline on anxiety [NICE, 2004b]). Since that time there has been further but limited evidence providing direct support for the model (Clark et al., 2008; Hakkaart-van Rooijen et al., 2006; van Straten et al., 2006) along with its increasing use in a number of collaborative care interventions particularly for people with physical health problems. Further evidence, albeit predominantly US-based, has indicated the efficacy of stepped-care approaches in improving outcomes in the management of a range of chronic physical health problems. Within the UK, stepped care has also been adopted by the IAPT programme (Department of Health, 2007) as the framework for the delivery of the service. In the view of the GDG, the stepped-care model remains the best developed system for ensuring access to cost-effective interventions for a wide range of people with depression and a chronic physical health problem, particularly if supported by systems for routine outcome monitoring, which ensure that there are systems in place that enable prompt stepping up for those who have not benefited from a low-intensity intervention. It is important that the treatments offered at each step is cost effective for the individual patient entering at a particular level. Furthermore, the identification and referral of people to each step plays an important role on the overall cost effectiveness. As an incorrectly identified patient may go on to consume healthcare that is not suitable for their condition, an intervention is only considered to be cost effective if it is prescribed to the relevant correctly identified patient.

Current models are in development (for example, Richards & Suckling, 2008) that will allow service delivery systems to monitor and review the effectiveness of stepped-care models. Further research however is clearly needed to address the issues of efficacy, efficiency and acceptability of stepped care for depression.

In light of this, the GDG in collaboration and consultation with the Depression update GDG adopted the stepped-care model for this guideline as set out in Figure 4.

6.3.6 Health economic evidence and considerations

No evidence on the cost effectiveness of the stepped care approach was identified by the systematic search of the economic literature. Details on the methods used for the systematic search of the economic literature are described in Chapter 3, Section 3.6.1.

Figure 4: Stepped-care model

STEP 4: Severe and complex^a depression; risk to life; severe self-neglect

Medication, high-intensity psychological interventions, electroconvulsive therapy, crisis service, combined treatments, multiprofessional and inpatient care

STEP 3: Persistent subthreshold depressive symptoms or mild to moderate depression with inadequate response to initial interventions; moderate and severe depression Medication, high-intensity psychological interventions, combined treatments, collaborative care^b and referral for further assessment and interventions

STEP 2: Persistent subthreshold depressive symptoms; mild to moderate depression

Low-intensity psychosocial interventions, psychological interventions, medication and referral for further assessment and interventions

 $\boldsymbol{STEP~1}\!:$ All known and suspected presentations of depression

Assessment, support, psychoeducation, active monitoring and referral for further assessment and interventions

6.4 SERVICE-LEVEL INTERVENTIONS

6.4.1 Introduction

The origins of collaborative care for depression lie in concerns about the inadequacy of much current treatment for the condition and developments in the field of chronic physical health problems. In many of the earlier studies, mental health professionals provided the enhanced staff input to primary care settings and undertook a care coordinator role (Katon *et al.*, 1995; Katon *et al.*, 1996; Unutzer *et al.*, 2002). However, more recently, others, including primary care nurses (Hunkeler *et al.*, 2000; Mann *et al.*, 1998; Rost *et al.*, 2000) or graduates without core mental health professional training (Katzelnick *et al.*, 2000; Simon, 2006), have taken on this role. Most studies have been from the US. In the UK, one study used practice nurses in the care coordinator role and this did not improve either patient antidepressant uptake or outcomes compared with usual GP care (Mann *et al.*, 1998); more recent studies have used mental health professionals or paraprofessionals (Chew-Graham *et al.*, 2007; Richards & Suckling, 2008; Pilling *et al.*, 2010).

In the UK, there is a concern that there are not sufficient mental health professionals to provide enhanced input and care co-ordination for all primary care patients with depression. Primary care nurses have multiple and increasing demands on their time, and many are also uninterested in working with patients with psychological problems (Nolan *et al.*, 1999). Therefore, it seems unlikely that practice nurses will take on a significant role in the routine care of patients with depression. A major NHS staffing initiative for primary care mental health was the appointment of new graduate primary

^a Complex depression includes depression that shows an inadequate response to multiple treatments, is complicated by psychotic symptoms, and/or is associated with significant psychiatric comorbidity or psychosocial factors.

^b Only for depression where the patient also has a chronic physical health problem and associated functional impairment.

care mental health workers (Department of Health, 2000; Department of Health, 2003) who may potentially affect this situation. The advent of these posts has recently been superseded by the development of the IAPT programme, where the role of low-intensity staff (in many cases a development of the primary care mental health worker role) has elements that are common to a number of collaborative care interventions.

A number of recent meta-analyses of collaborative care have supported the statistical and clinical effectiveness of the model for depression (Badamgarav *et al.*, 2003; Neumeyer-Gromen *et al.*, 2004; Gilbody *et al.*, 2006b; Whittington *et al.*, 2009), but not necessarily the cost effectiveness (Ofman *et al.*, 2004; Gilbody *et al.*, 2006). Other related reviews have focused on the use of case management in depression (Gensichen *et al.*, 2006), which they defined as 'an intervention for continuity of care including at least the systematic monitoring of symptoms. Further elements were possible such as coordination and assessment of treatment and arrangement of referrals'. Given this rather broad definition, the GDG did not consider that a separate analysis of case management from collaborative care was meaningful, particularly in light of the considerable variation in the duration and complexity of the interventions covered in the meta-analyses described above.

The effect sizes on depressive and related symptoms described in the reviews by Badamgarav and colleagues (2003), Neumeyer-Gromen and colleagues (2004), Gilbody and colleagues (2006b) and Whittington and colleagues (2009) were generally modest, ranging between 0.25 (95% CI, 0.18, 0.32) (Gilbody *et al.*, 2006b) and 0.75 (95% CI, 0.70, 0.81) (Neumeyer-Gromen *et al.*, 2004), with most reviews reporting effect sizes at the lower end of the range indicated. The review by Whittington and colleagues (2009) is the only review that attempts to compare the effectiveness of collaborative care with the effectiveness of the attached professional model (Bower & Sibbald, 2000).

6.4.2 Databases searched and the inclusion/exclusion criteria

The review team conducted a new systematic search for RCTs that assessed the efficacy of other service-level interventions and related health economic evidence. Information about the databases searched and the inclusion/exclusion criteria used for this section of the guideline can be found in Table 14. Details of the search strings used are in Appendix 9. Further information about the search for health economic evidence can be found in Appendix 13.

6.4.3 Studies considered²⁹

Seventeen trials relating to clinical evidence met the eligibility criteria set by the GDG, providing data on 4,997 participants. Of these, all were published in

²⁹Here and elsewhere in the guideline, each study considered for review is referred to by a study ID in capital letters (primary author and date of study publication, except where a study is in press or only submitted for publication, then a date is not used).

Table 14: Databases searched and inclusion/exclusion criteria for clinical evidence

| Electronic databases | CINAHL, CENTRAL, EMBASE, MEDLINE, PsycINFO |
|----------------------|--|
| Date searched | Database inception to March 2008 |
| Study design | RCT |
| Population | People with depression and a chronic physical health problem (sample either recruited for depression or had a mean baseline score above clinical cut-off on a recognised depression scale) |
| Interventions | Any service-level intervention aimed at reducing depression |
| Outcomes | Depression, treatment acceptability, mortality, quality of life, physical health outcomes, process of care |

peer-reviewed journals between 1996 and 2008. In addition, 19 studies were excluded from the analysis. The most common reason for exclusion was that the population did not meet criteria for depression, or the paper failed to provide any usable data for the analysis.

Of the 17 included trials, 15 assessed the efficacy of collaborative care; one assessed psychiatric liaison and one assessed a case management intervention (conducted within a secondary mental health service). The review did not identify any trials meeting the inclusion criteria for the other service interventions. All trials were compared with some form of standard care (either standard or enhanced by additional features³⁰).

6.4.4 Collaborative care

Summary study characteristics of the included studies are in Table 15 with full details in Appendix 18, which also includes details of excluded studies.

³⁰Although the term 'enhanced care' has been used as an over-arching term to refer to all service-level interventions, 'enhanced standard care' refers to standard care or usual care that has been enhanced by supplementary elements such as patient education, for example.

Table 15: Summary study characteristics of collaborative care

| | Collaborative care versus any control | Collaborative care versus standard care | Collaborative care versus enhanced standard care |
|------------------------------------|--|--|---|
| No. trials (total participants) | 15 (n = 4,256) | 10 (n = 2,813) | 5 (n = 1,443) |
| Study ID | (1) BOGNER2008 (2) COLE2006 (3) CULLUM2007 (4) DWIGHT JOHNSON2005 (5) ELL2008 (7) FORTNEY2007 (8) KATON2004 (9) KATZELNICK2000 (10) LANDIS2007 (11) LIN2003** (12) OSLIN2003** (13) STRONG2008 (14) WILLIAMS2007 (15) WILLIAMS2007 | (1) BOGNER2008 (2) COLE2006 (3) CULLUM2007 (4) DWIGHT JOHNSON2005 (5) KATON2004 (6) KATZELNICK2000 (7) LANDIS2007 (8) LIN2003* (9) STRONG2008 (10) WILLIAMS2004* | (1) ELL2007 (2) ELL2008 (3) FORTNEY2007 (4) OSLIN2003*** (5) WILLIAMS2007 |

Table 15: (Continued)

| | Collaborative care versus any control | Collaborative care versus standard care | Collaborative care versus enhanced standard care |
|-------------------------|--|--|---|
| Diagnostic tool | (1) Clinical diagnosis (not clearly stated as DSM/ICD) (2) DSM-IV (3) Depression scale (4) DSM-IV (5)–(8) Depression scale (9) DSM-IV (10) Clinical diagnosis (not clearly stated as DSM/ICD) (11) DSM-IV (12) Depression scale (13)–(14) DSM-IV (15) DSM-IV | (1) Clinical diagnosis (not clearly stated as DSM/ICD) (2) DSM-IV (3) Depression scale (4) DSM-IV (5) Depression scale (6) DSM-IV (7) Clinical diagnosis (not clearly stated as DSM/ICD) (8)—(10) DSM-IV | (5) DSM-IV |
| Physical health problem | (1) Hypertension (2)–(3) General medical illness (4) Cancer (5) General medical illness (6) Cancer (7) General medical illness (8) Diabetes (9) General medical illness (10) Asthma or diabetes (11) Arthritis (12) General medical illness (13) Cancer | (1) Hypertension (2)–(3) General medical illness (4) Cancer (5) Diabetes (6) General medical illness (7) Asthma or diabetes (8) Arthritis (9) Cancer (10) Diabetes | (1) General medical illness (2) Cancer (3)–(4) General medical illness (5) Stroke |

| ~ |
|--------|
| ~ |
| 0) |
| - 3 |
| -2 |
| 2 |
| .5 |
| _ |
| = |
| z |
| ~ |
| |
| () |
| \sim |
| |

| | (14) Diabetes (15) Stroke | | |
|--------------------------------|--|--|--|
| Baseline severity: mean (SD) | (1) CES-D ~19 (14) (2) HDRS mean ~21 (6) (3) GDS-15 mean ~10 (2) (4) PHQ-9 mean ~13 (7) (6) HDRS mean ~13 (3) (7) HDRS mean ~16 (3) (8) Hopkins Symptom Checklist 20-items (HSCL-20) (depression score) mean ~1.7 (0.5) (9) HDRS mean ~19 (no SD reported) (10) HDRS mean 16 (5) (11) Not reported (12) HDRS mean ~15 (5) (13) HSCL-20 (depression score) mean ~2 (2) (14) HSCL-20 (depression score) mean ~2 (2) mean ~1 (16) | (1) CES-D ~19 (14) (2) HDRS mean ~21 (6) (3) GDS-15 mean ~10 (2) (4) PHQ-9 mean ~13 (7) (5) HSCL-20 (depression score) mean ~1.7 (0.5) (6) HDRS mean ~19 (7) PHQ-9 mean 16 (5) (8) Not reported (9) HSCL-20 (depression score) mean ~2 (2) (10) HSCL-20 (depression score) mean ~1.7 (0.6) | (1) Not reported (2) PHQ-9 mean ~13 (3) (3) PHQ-9 mean ~16 (3) (4) HDRS mean ~16 (5) (5) HDRS mean ~19 (5) |
| Previous history of depression | Range: 12–71% Mean across papers: ~50% | Range: 15–71% Mean across papers: ~51% | Range: 12–66% Mean across papers: ~47% |
| Mean age (years) | 45–80 | 45–80 | 59–62 |

Table 15: (Continued)

| | Collaborative care versus any control | Collaborative care versus standard care | Collaborative care versus enhanced standard care |
|---------|--|---|---|
| Setting | (1) Primary care (2)–(3) Secondary care ^{††} (4) Specialist physical health service (5)–(6) Secondary care ^{††} (7)–(10) Primary care (11) Primary care and specialist physical health service (13) Specialist physical health service (14) Primary care (15) Specialist physical health service (16) Specialist physical health service (17) Specialist physical health service | (1)–(2) Primary care (3) Secondary care††/specialist physical health service (4)–(8) Primary care (9) Secondary care††/specialist physical health service (10) Primary care | (1) Secondary care ^{††} / specialist physical health service (2)–(3) Primary care (4) Primary care and secondary care/specialist physical health service (5) Secondary care ^{††} / specialist physical health service |
| Country | (1) US (2) Canada (3) UK (4)–(12) US (13) UK (14)–(15) US | (1) US (2) Canada (3) UK (4)–(8) US (9) UK (10) US | (1)–(5) US |

| Level of intervention complexity—collaborative care component score (out of 26)** | (1)-(2) 15 (3) 11 (4) 18 (5) 19 (6) 20 (7) 15 (8) 18 (9) 14 (10)-(12) 15 (13) 16 (14) 15 (15) 12 | (1)-(2) 15 (3) 11 (4)-(5) 18 (6) 14 (7)-(8) 15 (9) 16 (10) 15 | (1) 19 (2) 20 (3)–(4) 15 (5) 12 |
|---|---|---|---|
| Length of treatment (maximum length of planned intervention [†]) | (1) Up to 3 months (2) >3-6 months (3) Up to 3 months (4)-(9) >6-12 months (10) >3-6 months (11) >6-12 months (12)-(13) >3-6 months (14) >6-12 months (15) Up to 3 months | (1) Up to 3 months (2) >3–6 months (3) Up to 3 months (4)–(6) >6–12 months (7) >3–6 months (8) >6–12 months (9) >3–6 months (10) >6–12 months | (1)-(3) >6-12 months (4) >3-6 months (5) Up to 3 months |

*Subgroup analysis of larger IMPACT study.

^{**}Higher score indicates greater intervention complexity.

^{***}Conducted in a Veterans Affairs Medical Centre and in specialist cardiology and rheumatology clinics.

^{†*}Secondary care includes general medical services such as general non-specialist hospitals used for treating a range of conditions. Theludes any planned follow-up that was part of the intervention protocol.

The included studies covered a range of chronic physical health problems (see Table 15 for further details). The severity of depression as measured on a range of recognised scales varied across studies from mild to severe, with indications that the depression was chronic in nature. In papers reporting the percentage of participants with a history of depression, the mean across studies was approximately 50% (COLE2006, CULLUM2007, ELL2007, ELL2008, FORTNEY2007, KATON2004, LANDIS2008, LIN2003), with the majority of participants having a history of at least two to three previous depressive episodes. The proportion of participants receiving current treatment for depression ranged from 6% (DWIGHTJOHNSON2005) to 66% (FORTNEY2007) with KATZELNICK2000 including 20% of participants whose symptoms had failed to respond adequately to recent treatment.

Two of the included studies (CULLUM2007, STRONG2008) were conducted in the UK, with the majority of the non-UK studies conducted in the US. Although the setting of the collaborative care intervention varied across trials, over half were conducted within primary care (BOGNER2008, FORTNEY2007, KATON2004, KATZELNICK2000, LANDIS2008, LIN2003, and OSLIN2003 WILLIAMS2004). The remaining seven trials were based either in secondary care, including general hospitals and home healthcare settings (COLE2006, CULLUM2007, ELL2007), or in a specialist physical health setting such as an oncology clinic (DWIGHT-JOHNSON2005, ELL2008 OSLIN2003, STRONG2008, WILLIAMS2007).

There was considerable variation among the different collaborative care interventions, with the complexity of the intervention and treatment components differing among studies. However, there were a number of common features shared by the majority of trials. All but two (COLE2006, STRONG2008) had an identified case manager, who may or may not have been responsible for the delivery of treatment. The professions of the case managers varied, with GPs (KATZELNICK2000), specialist medical staff (LANDIS2000), psychologists WILLIAMS2004), social workers (DWIGHTJOHNSON2005, ELL2008) and (CULLUM2007, FORTNEY2007, LIN2003, WILLIAMS2004. WILLIAMS2007) all evident in the trials. Many of the interventions followed a stepped-care approach (ELL2007, ELL2008, FORTNEY2007, KATON2004, LIN2003, OSLIN2003, WILLIAMS2004) with both WILLIAMS2007 and KATZELNICK2000 employing a structured medication algorithm. In stepped-care approaches, participants were usually given the option of either antidepressant medication or a psychological intervention as first-line treatment. Although there was some variation, the most common psychological intervention was problemsolving therapy (DWIGHTJOHNSON2005, ELL2007, ELL2008, KATON2004, LIN2003, WILLIAMS2004) with two trials (COLE2006, FORTNEY2007) offering supportive psychotherapy and OSLIN2003 offering low-intensity psychosocial support. Other common features of the trials included patient and physician education, monitoring of progress, supervision of staff by a psychiatrist and a focus on medication adherence. The length of planned follow-up conducted by the case manager or equivalent varied among trials. In some studies, participants entered a maintenance or continuation phase for up to 6 to 12 months (ELL2007, ELL2008, FORTNEY2007, KATON2004, LIN2003, WILLIAMS2004), while others were only followed-up briefly after the end of an active psychological or acute pharmacological intervention (BOGNER2008, CULLUM2007, WILLIAMS2007).

The control condition in all of the studies was standard care. It is noteworthy, however, that the level of standard care differed among trials. In addition to the usual care provided, supplementary elements were added to enhance the care received by the control group in five studies (ELL2007, ELL2008, FORTNEY2007, OSLIN2003, WILLIAMS2005). In four of the trials (ELL2007, ELL2008, FORTNEY2007, OSLIN2003) standard care was enhanced by a combination of the following components: structured depression-screening protocols that included prompting for initial screening and reminders regarding follow-up screens; GP notification if the participant screened positive for depression; treatment decision aids; progress checklists; and patient and physician education. In these trials, collaborative care usually differed from the enhanced standard care condition in that the intervention was more structured and often implemented a specific treatment algorithm for depression. In the other enhanced standard care trial (WILLIAMS2007), usual care was supplemented with an increased follow-up of the physical health problem with the aim of controlling for any nonspecific effects of the collaborative care intervention such as physician time. The differences in standard and enhanced standard care were explored in a subgroup comparison.

Clinical evidence for collaborative care

The summary evidence profile is presented in Table 16. The full evidence profiles and associated forest plots can be found in Appendix 21 and Appendix 19, respectively.

Data were reported on a wide range of outcomes including depression, treatment acceptability, satisfaction with care and process of care. All data were reported for end of treatment, with a paucity of post-intervention follow-up data available.

There was consistent evidence that collaborative care had benefits on a range of depression outcomes including response (RR = 0.82, CI, 0.76, 0.89) and remission (RR = 0.84, CI, 0.73, 0.96) when compared with any form of standard care. When a sensitivity analysis removed trials in which more than 50% of the participants had dropped out of the study and had not been included in the trial's data analysis, there was an increase in effect size and a reduction in heterogeneity (response RR = 0.79, 95% CI, 0.73, 0.85 and remission RR = 0.81, 95% CI, 0.73, 0.90). Similar modest findings were also demonstrated for change scores on continuous scale-based measures of depression (SMD = -0.31, 95% CI, -0.40, -0.22).

There was no conclusive evidence that collaborative care reduced the numbers leaving the study for any reason (RR = 0.96, 95% CI, 0.85, 1.08). However, more participants receiving collaborative care were satisfied with the treatment and care received (RR = 0.78, 95% CI, 0.67, 0.91). Consistent evidence was also demonstrated for process of care variables, which indicated that collaborative care was more likely to increase the number of participants receiving some form of psychological and/or pharmacological treatment (RR = 0.50, 95% CI, 0.37, 0.69). However, the results for the process of care outcomes are hard to interpret because of high levels of heterogeneity ($I^2 = 85.3\%$). Removal of a potential outlier (KATZELNICK2000) reduced the heterogeneity to an acceptable level ($I^2 = 18.5\%$), but also slightly attenuated the effect size (RR = 0.59, 95% CI, 0.51, 0.68).

Table 16: GRADE evidence profile for collaborative care versus any standard care

| Outcomes | Relative effect (95% CI) | No. of participants (studies) | Quality of the evidence (GRADE) |
|---|-------------------------------|-------------------------------|---------------------------------------|
| Mortality | RR 0.94 (0.74 to 1.19) | 2999 (9) | ⊕⊕⊕O moderate ^{1,2} |
| Depression: non-response (<50% improvement) | RR 0.82 (0.76 to 0.89) | 3592 (11) | ⊕⊕OO low ^{3,4,5} |
| Depression: non-response – removing papers with >50% dropout | RR 0.79 (0.73 to 0.85) | 2652 (8) | ⊕⊕⊕ high |
| Depression: non-remission (scoring above cut-off) | RR 0.84 (0.73 to 0.96) | 2348 (6) | ⊕⊕OO low ^{4,5,6} |
| Depression outcome 2: non-remission (scoring above cut-off) - >50% dropout removed | RR 0.81 (0.73 to 0.9) | 2191 (5) | ⊕⊕⊕O moderate ⁴ |
| Depression diagnosis | RR 0.77 (0.54 to 1.1) | 321 (2) | ⊕⊕OO low ^{4,7} |
| Depression: change score | SMD -0.31 (-0.4 to -0.22) | 1969 (10) | ⊕⊕⊕⊕ high |
| Pain intensity | SMD -0.15 (-0.25 to -0.04) | 1418 (3) | ⊕⊕⊕O moderate ⁷ |
| General physical well- being/functioning (SF-12 physical subscale) | SMD -0.26 (-0.35 to -0.17) | 1856 (5) | ⊕⊕⊕O moderate ¹ |
| General physical well- being/functioning (change scores) | SMD -0.12 (-0.24 to -0.01) | 1150 (6) | ⊕⊕⊕ O moderate ⁶ |
| General quality of life scales (EuroQOL) | SMD -0.14 (-0.27 to -0.01) | 964 (1) | ⊕⊕⊕ O moderate ⁷ |
| General quality of life scales (EuroQOL – change score) | SMD -0.08 (-0.29 to 0.14) | 335 (1) | ⊕⊕⊕ O moderate ^{2,7} |

Continued

Table 16: (Continued)

| Outcomes | Relative effect (95% CI) | No. of participants (studies) | Quality of the evidence (GRADE) |
|---|-----------------------------|-------------------------------|---------------------------------------|
| Process of care: did not receive a consultation | RR 0.83 (0.67 to 1.02) | 833 (3) | ⊕⊕OO low ^{4,5} |
| Process of care: did not receive any psychosocial or pharmacological intervention | RR 0.5 (0.37 to 0.69) | 1807 (5) | ⊕⊕⊕O moderate ⁴ |
| Leaving the study early for any reason | RR 0.96 (0.85 to 1.08) | 3742 (11) | ⊕⊕OO low ^{1,2} |
| Not satisfied with treatment/care | RR 0.78 (0.67 to 0.91) | 845 (3) | ⊕⊕⊕O moderate ⁸ |

¹Two trials are pre-planned subgroup analyses of a larger RCT.

Few conclusions can be drawn regarding the efficacy of collaborative care on improving physical health outcomes. With the exception of pain intensity and general physical functioning, there was a lack of comparable data on physical health outcomes. Trials differed in their physical health problems, both within and between studies, and the reporting of physical health outcomes was sparse, with different papers reporting a diverse range of outcomes. The limited evidence for pain intensity indicated that collaborative care had a significant but small effect on pain reduction (SMD = -0.15, 95% CI, -0.24, -0.04). Similar findings were demonstrated for physical well-being, where small effect sizes were evident for both endpoint data (SMD = -0.26, 95% CI, -0.35, -0.17) and mean change scores (SMD = -0.12, 95% CI, -0.24, -0.01). There was some limited data indicating that collaborative care improved adherence to medication for the physical health problem (RR = 0.33, 95% CI, 0.18, 0.60). However, data for this outcome comprised only two small studies.

In order to reduce the possible confounding crossover effects in which the implementation of collaborative care changes the standard care for all patients in the practice, a number of trials employed a cluster randomised design. In these trials, the unit

²Compatible with benefit and no benefit.

 $^{^{3}}$ Three trials with >50% dropout not accounted for in the analysis.

 $^{^{4}}$ I-squared >50%.

⁵Two trials did not recruit specifically for comorbid chronic physical health problems.

⁶One trial with >50% dropout not accounted for in the analysis.

⁷Sparse data.

⁸One trial did not recruit specifically for comorbid chronic physical health problems.

of randomisation was either the individual physician or clinic (FORTNEY2007, KATZELNICK2000, OSLIN2003). The design effect³¹ was applied to the analysis of studies that had not accounted for the clustering in their analysis. Where papers reported the intracluster correlation coefficient (ICC) this was used in the calculations, with the empirically derived value of 0.02 used where the ICC was not reported. A sensitivity analysis was conducted to compare the results of the meta-analysis with and without the application of the design effect. The results indicated that applying the transformation had little to no impact on any of the results reported, thus strengthening the robustness of the original analysis.

Sensitivity and subgroup analyses on collaborative care versus any standard care While there was reasonable consistency among studies assessing collaborative care versus any form of standard care, there were a number of differences in terms of the level of complexity of standard care and the way in which participants were recruited for the trials, for example whether or not they were recruited specifically for a comorbid physical health problem. The impact of these differences needs to be examined to test whether the results of the meta-analyses above are robust.

For all depression outcomes, there was a demonstrable increase in benefits when collaborative care was compared with standard care as opposed to enhanced standard care. Both response and remission rates increased in the standard care condition (standard care response: RR = 0.76, 95% CI, 0.71, 0.81; enhanced standard care response: RR = 0.86, 95% CI, 0.81, 0.92; standard care remission: RR = 0.75, 95% CI, 0.68, 0.83; enhanced standard care remission: RR = 0.87, 95% CI, 0.80, 0.95) with the heterogeneity within each subgroup reducing to a low level. These findings were consistent with the scale-based data, which also indicated larger effects when collaborative care was compared with standard care (standard care: SMD = -0.33, 95% CI, -0.43, -0.22; enhanced standard care: SMD = -0.24, 95% CI, -0.42, -0.07). The findings regarding other outcomes such as general physical functioning and treatment acceptability were less conclusive, with effect sizes varying across different outcomes.

Although all participants had a chronic physical health problem, three trials (ELL2007, FORTNEY2007, OSLIN2003) did not specifically recruit for this comorbidity. A sensitivity analysis was therefore conducted to test the effect of removing these three trials from the analysis. Removing them increased the effect sizes for both remission (RR = 0.78, 95% CI, 0.71, 0.86) and response (RR = 0.76, 95% CI, 0.71, 0.80), but failed to have any impact on continuous scale-based measures when compared with any form of standard care (SMD = -0.30, 95% CI, -0.39, -0.21). Further to this, a separate exploratory subgroup comparison was conducted on three cancer trials in which the intervention was specifically targeted and tailored towards the physical health problem (DWIGHTJOHNSON2005, ELL2008, STRONG2008). Although there were no differences in the depression outcomes, with modest findings

 $^{^{31}}$ N (effective) = (k x m) / (1+ (m - 1)) * ICC, where k indicates the number of clusters, m the number of observations per cluster and ICC the intracluster correlation coefficient.

for remission and response rates, significant reductions in both mortality (RR = 0.6795% CI, 0.46, 0.98) and leaving the study early for any reason (RR = 0.80, 95% CI, 0.67, 0.96) were evident. However, it should be noted that the dataset is very limited and further confounded by the population and setting as two of the three trials were targeted at low-income Latino participants in the US.

6.4.5 Other service-level interventions

Summary study characteristics of the included studies are in Table 17 with full details in Appendix 18, which also includes details of excluded studies.

There was sparse data for other service-level interventions, with only two studies meeting the inclusion criteria. Both trials were conducted in secondary care with

Table 17: Summary study characteristics of other service-level interventions

| | Psychiatric liaison versus standard care | Case management versus standard care |
|--|--|--------------------------------------|
| No. trials (total participants) | 1 (n = 669) | 1 (n = 69) |
| Study ID | SCHRADER2005 | BANERJEE1996 |
| Diagnostic tool | DSM-IV | GMS-AGECAT |
| Physical health problem | Cardiovascular disease | General medical illness |
| Baseline severity | CES-D: Mild depression: 55% Moderate to severe depression: 45% | MADRS: Mean (SD) ~26 (6) |
| Previous history of depression | Not reported | 33% |
| Age | Not reported | Mean (SD) ~81 (7) |
| Setting | Secondary care – cardiology unit | Secondary care |
| Country | Australia | UK |
| Length of treatment (maximum length of planned intervention) | Unclear: initial consultation with last follow-up data collection at 12 months | Unclear: last follow-up at 6 months |

participants with a diagnosis of major depression. Participants in the SCHRADER2005 trial all had cardiovascular disease, whereas in BANERJEE1996, participants were described as 'frail elderly' all requiring home healthcare. In both trials, control participants continued to receive standard care for their depression and physical health problem(s).

Clinical evidence for other service-level interventions

Evidence from the GRADE profiles are summarised in Table 18 and Table 19. The full evidence profiles and associated forest plots can be found in Appendix 21 and Appendix 19, respectively.

There was no consistent evidence to suggest that psychiatric liaison when compared with standard care had any robust effect on depression or physical well-being. In both cases the small effect sizes in the study were not statistically significant.

There was some limited evidence that case management conducted in secondary mental healthcare had a positive impact on measures of depression. The number of participants with a diagnosis of major depression was significantly reduced by the intervention (RR = 0.61, 95% CI, 0.39, 0.96). This finding was consistent with the mean change in depression, with a large and significant effect demonstrated on the Montgomery-Åsberg Depression Rating Scale (MADRS) (SMD = -1.03, 95% CI, -1.53, -0.52; WMD = -6.70, 95% CI, -9.75, -3.65). Despite these large effect sizes, however, the data was sparse and comprised only one small UK-based study.

Table 18: GRADE evidence profile for psychiatric liaison versus standard care

| Outcomes | Relative effect (95% CI) | No. of participants (studies) | Quality of the evidence (GRADE) |
|---|------------------------------|-------------------------------|---------------------------------------|
| Mortality | RR 1.18 (0.65 to 2.14) | 669 (1) | ⊕⊕⊕O moderate ^{1,2} |
| Depression: diagnosis | RR 1.02 (0.93 to 1.12) | 669 (1) | ⊕⊕⊕O moderate ^{1,2} |
| General physical well-being/ functioning: SF-36 physical subscale | SMD -0.06 (-0.25 to 0.12) | 450 (1) | ⊕⊕⊕O moderate ^{1,2} |
| Leaving the study early for any reason | RR 1.46 (1.00 to 2.12) | 669 (1) | ⊕⊕⊕O moderate ^{1,2} |

¹Sparse data.

²Compatible with benefit and no benefit.

Table 19: GRADE evidence profile for case management versus standard care

| Outcomes | Relative effect (95% CI) | No. of participants (studies) | Quality of the evidence (GRADE) |
|--|-------------------------------|-------------------------------|---------------------------------------|
| Mortality | RR 1.45 (0.35 to 6.02) | 69 (1) | ⊕⊕OO low ^{1,2,3} |
| Depression diagnosis (at follow-up) | RR 0.61 (0.39 to 0.96) | 69 (1) | ⊕⊕OO low ^{1,2} |
| Depression (change score): MADRS | SMD -1.03 (-1.53 to -0.52) | 69 (1) | ⊕⊕OO low ^{1,2} |
| Leaving the study early for any reason | RR 1.09 (0.3 to 4.01) | 69 (1) | ⊕⊕OO low ^{1,2,3} |

¹Participants were not specifically recruited for a comorbid physical health problem.

Furthermore, although all participants had a chronic physical health problem requiring home healthcare, the participants were not specifically recruited for this comorbidity, thus the generalisability of these results is likely to be confounded.

6.4.6 Clinical evidence summary for collaborative care and other service-level interventions

The review of collaborative care provided consistent and robust evidence for the efficacy of the intervention on improving a range of depression outcomes, particularly response and remission. The effect sizes for both response and remission were greater still when collaborative care was compared with standard care as opposed to enhanced standard care. There was only limited data for the efficacy of collaborative care on other outcomes, including physical health outcomes such as pain and general well-being. Although statistically significant, the effect sizes for these outcomes were small. The paucity of data and inconsistent reporting across collaborative care trials prevented the analysis of other physical health outcomes, including weight gain and blood-glucose measures. Overall, the analysis indicated that where collaborative care interventions recruited participants specifically for a comorbid physical health problem, effect sizes for all outcomes were more robust with reduced heterogeneity. Furthermore, where the collaborative care intervention was tailored to a particular condition, limited evidence was demonstrated for other outcomes including mortality and treatment acceptability. However, the data for tailoring interventions to specific conditions is very limited and predominantly comprises US-based studies.

²Sparse data.

³Compatible with benefit and no benefit.

There was no clear evidence for any other service-level intervention, including psychiatric liaison and case management, in treating depression in people with a chronic physical health problem. This was primarily due to a lack of available data, with only one included study for each of the interventions.

6.4.7 Health economic evidence

Systematic review of the economic literature

The systematic literature search identified three studies that dealt with the cost effectiveness of service configurations in people with depression and a chronic physical health problem (Katon *et al.*, 2006; Simon *et al.*, 2001; Simon *et al.*, 2007). Full details of these studies are in Appendix 17.

Simon and colleagues (2001) looked at depression treatment for high utilisers of general medical care. This study compared the costs and effects of a depression management programme with those of usual care delivered in primary care in the US. The programme delivered education and telephonic care management, antidepressant pharmacotherapy (sertraline 50 mg per day as first-line therapy and nortriptyline 25 mg per day as second-line therapy) if deemed appropriate by the physician, and psychiatric consultation for those whose symptoms failed to respond. Treatment coordinators monitored all patients and scheduled phone contacts for the monitoring of treatment response, treatment adherence and adverse effects of medication at regular intervals; additional contacts occurred depending on clinical need. Treating physicians received written reports following each telephone monitoring call, as well as notification of any apparent treatment dropout. The usual care group did not receive any additional services other than those normally available (for example, antidepressant medication or a referral to specialist mental healthcare). The usual care physicians received no information regarding patients' participation. The study population comprised adult patients with outpatient medical visit rates above the 85th percentile for 2 consecutive years. A two-step screening process was undertaken to identify those patients with current depressive disorder (17-item Hamilton Depression Rating Scale [17-HDRS] = > 15) and not in active treatment. The RCT (n = 407), provided the effectiveness data. Clinical outcomes were reported using the HDRS. These were converted to measures of 'depression-free days'. The evaluation adopted the thirdparty payer perspective and costs and resource use were calculated using health-plan standardised claims. Total health service costs included screening costs, treatment coordinator costs, outpatient costs and inpatient costs.

Over the 12-month study period, the depression management programme led to an increase of 47.72 depression-free days in 12 months (95% CI, 28.2–67.8 days). Estimated cost increases were \$1974 per year for total health services costs (95% CI, \$848–\$3171) and the estimated incremental cost per depression-free day was \$41.34 (\$16.04–\$81.03). The study concluded that in the treatment of depression in a population of high utilisers of general medical care, an organised depression management programme produced gains in time free of depression as well as increases in estimated health services costs.

When interpreting these results it should be considered that they may not generalise to other populations (for example, people with depression who are not high utilisers of medical services) or to other healthcare systems (for example, usual care in the UK's NHS is different from that provided in the US). However, it must be noted that usual care patients were themselves notified of the diagnoses of depression, and this may have led to them receiving depression treatment if they notified their physicians, which may have reduced the differences between groups in clinical effectiveness and cost.

The cost effectiveness of enhanced treatment of depression for older adults with diabetes and depression compared with usual care was assessed by Katon and colleagues (2006). This study was based on the Improving Mood – Promoting Access to Collaborative Treatment (IMPACT) RCT set in the US. The population included in the study had to meet the following criteria: people with diabetes aged over 60 years, meeting criteria for major depression and/or dysthymia on the Structured Clinical Interview for DSM-IV (SCID) (17), and with a plan to continue to use the same primary care clinic over the next year. The IMPACT intervention consisted of a stepped collaborative care programme delivered by a depression care manager who was usually a nurse. They provided behavioural activation (that is, structured activities such as exercise) and an initial choice of problem-solving treatment developed for primary care or enhanced treatment with antidepressants prescribed by a primary care physician. In the usual care arm, primary care physicians were made aware of the diagnosis of depression and they could provide antidepressants and/or refer to specialist mental healthcare. The primary health outcome was the Hopkins Symptom Checklist 20-item Depression Scale (HSCL-20). The authors adapted the method developed by Lave and colleagues (1998) to estimate the number of depression-free days during the 24-month follow-up period using the HSCL-20 depression scores from baseline and follow-up assessments. Quality-adjusted life years (QALYs) were estimated using data from a range of published sources. The data showed that going from fully symptomatic to full remission of depression was associated with an increase in quality of life from 0.2 to 0.4 on a scale of 0 (no quality) to 1 (full quality). To determine the incremental QALYs associated with the intervention, they divided the 2-year difference in depression-free days by 365 and then multiplied by the lower (0.2) and upper (0.4) bound increases in QALYs associated with full remission of depression. The resulting range of QALYs was then divided into the point estimate for incremental total outpatient costs to estimate costs per QALY associated with the intervention versus usual care. Direct healthcare costs were calculated from the third-party payer perspective. The costs evaluated were the total outpatient costs that were incurred, that is, both mental and medical healthcare related resource use.

Relative to usual care, patients receiving an intervention experienced 115 (95% CI, 72–159) more depression-free days over 24 months. The mean number of additional depression-free days associated with the intervention in the first 12 months was 59.4 (95% CI, 37.3–81.4) and in the second 12 months was 56.1 (31.8–80.4). Total outpatient costs were \$25 higher during the 2-year period. The incremental cost per QALY ranged from \$198 (\$144–\$316) to \$397 (\$287–\$641). Increased mental healthcare costs in the intervention group were balanced by lower ambulatory

medical costs. Healthcare plan investments of \$665 in outpatient costs in the first year were balanced by cost savings of a similar amount in the second year.

The study concluded that for adults with diabetes, systematic depression treatment significantly increased time free of depression and appeared to have some economic benefits from the health-plan perspective. It also recommended that depression screening and systematic depression treatment should become routine components of diabetes care.

This trial was conducted in 18 primary care clinics belonging to eight diverse healthcare organisations in five US states. Data from these diverse healthcare organisations were combined. Each used somewhat different methods to capture such data for the analysis. Detailed information on the trial methodology was not described. A final limitation was that the estimate of QALYs from HSCL-20-based depression-free days has not been independently validated against other measures of QALYs (that is, time trade-off [TTO] or standard gamble).

Finally, Simon and colleagues (2007) looked at the cost effectiveness of systematic depression treatment among people with diabetes mellitus in the US. The study aimed to evaluate the incremental cost and effectiveness of a systematic depression treatment programme among outpatients with diabetes from a third-party payer perspective. Specialised nurses delivered a 12-month stepped-care depression treatment programme beginning with either problem-solving treatment, psychotherapy or a structured antidepressant pharmacotherapy programme. This was compared with usual care in the Pathways RCT (Katon *et al.*, 2004), alongside which this economic evaluation was conducted. A two-stage screening process identified 329 adults with diabetes and current depressive disorder (PHQ-9 => 10 at the first screening and HSCL-20 depression score of => 1.1 at the second screening) in primary care clinics of a US health-plan. The measure of benefit used was the number of depression-free days. Health service costs were assessed using health-plan accounting records and included all outpatient services.

Over 24 months, patients assigned to the intervention accumulated a mean of 61 additional days free of depression (95% CI, 11–82 days) and had outpatient health services costs that averaged \$314 less (95% CI, \$1007 less to \$379 more) compared with patients continuing in usual care. The depression treatment programme dominated usual care.

As with Lave and colleagues (1998), the conclusion reached by Simon and colleagues (2007) was that systematic depression treatment significantly increased time free of depression for adults with diabetes and appeared to have some economic benefits from the health-plan perspective. The authors recommended that depression screening and systematic depression treatment should become routine components of diabetes care.

While the study estimated that the intervention programme led to lower outpatient health services costs over 2 years, the sample was not large enough to exclude the possibility of the costs increasing. Replication of these findings in other patient samples and other healthcare systems is clearly needed. Also the healthcare use patterns in this sample might differ from those in a healthcare system with different financing mechanisms and financial incentives such as the UK.

Summary

The economic studies on service configurations were limited to settings outside the UK healthcare setting. Some of these interventions assessed for cost effectiveness were not considered to be purely collaborative care in terms of the definition adopted by the GDG. However, the evidence presented supports intervention in adults with depression and diabetes and in high utilisers of general medical care. The GDG were of the opinion that in the UK healthcare setting, diabetes may prove to be a suitable proxy condition in the spectrum of chronic physical health problems considered. This is because diabetes requires ongoing treatment that can be quite costly; it can also result in serious complications in the long-term and is associated with significant impact on quality of life. Moreover, if collaborative care is considered to be a primary care-level intervention, diabetes can be considered an appropriate choice as it is now predominantly treated in the primary care setting.

The economic evidence presented is all conducted in the US healthcare setting and adopts the perspective of the third-party payer. Healthcare in the US is provided predominantly by separate private entities such as health maintenance organisations, and to receive care patients often require private health insurance. This is very different from the UK where healthcare is predominantly publicly funded and there is free universal coverage. Therefore, this results in differences in access to healthcare and the resultant healthcare use patterns may differ too. The treatments received and cost of the treatments may also be dissimilar as healthcare providers may face different financial incentives. Cost estimates used in the studies also vary greatly, not only across different countries but also across different healthcare providers in the US alone; this is because prices for larger institutional purchasers may be lower than average wholesale prices due to their ability to negotiate lower prices. For the reasons stated above, the results of the economic studies reviewed have limited generalisability to the UK setting.

The clinical review aimed to assess the efficacy of any service-level intervention directed at treating depression in people with a chronic physical health problem. There was a lack of evidence for most of the interventions considered. However, the evidence for collaborative care has grown considerably and was the exception. This growth in evidence has led some experts to call for the widespread implementation of collaborative care. For many people depression is a chronic and disabling disorder and has been linked to an increase in healthcare utilisation, disability and work absenteeism in people with a chronic physical health problem. Therefore, there has been growing interest in the development of systems of care for managing depression in people with a chronic physical health problem.

The clinical evidence review supported that intervention in the form of collaborative care in this population would be clinically worthwhile. The review showed that a collaborative care intervention is effective when compared with usual care, unlike the review conducted in the depression-alone population, which showed a smaller clinical effect

It was considered important to assess whether this intervention was cost effective in the UK setting when compared with usual care in this population, therefore economic modelling was conducted, as set out below.

6.5 ECONOMIC MODELLING: COST EFFECTIVENESS OF COLLABORATIVE CARE FOR PEOPLE WITH DEPRESSION AND A CHRONIC PHYSICAL HEALTH PROBLEM

6.5.1 Rationale for economic modelling – objectives

The systematic search of economic literature failed to identify any studies on the cost effectiveness of the collaborative care service configuration in the management of depression in the UK setting. The clinical evidence suggests that collaborative care may be associated with improved depression outcomes in people with depression and a chronic physical health problem. The limited economic data from UK-based studies pointed to the need for economic modelling for this guideline. The objective of economic modelling is to explore the relative cost effectiveness between collaborative care and usual care for people with depression and a chronic physical health problem in the current UK clinical setting, using up-to-date information on costs and clinical outcomes. Details on the guideline systematic review of economic literature on service-level interventions for people with depression and a chronic physical health problem are provided in Section 6.4.7.

6.5.2 Economic modelling methods

Interventions assessed

Collaborative care was compared with usual care and was considered to include usual care as delivered in the UK healthcare setting with the addition of the services of a case manager.

Model structure

A pragmatic decision analytical model was constructed using Microsoft Excel 2007. Within the model, patients entered collaborative care and either continued or discontinued treatment. People that remained in collaborative care responded or did not respond. Patients who responded to initial treatment received 6 months' maintenance therapy and then were assumed to either relapse or not. People who discontinued from collaborative care treatment were assumed to receive various levels of care for their depression, including no care. Some of these people were assumed to clinically improve, and then either relapse or enter remission. The time horizon of the analysis was 18 months; this consisted of 6 months' treatment, reflecting the time point at which the clinical efficacy parameters reported in the studies included in the guideline meta-analysis were measured, plus 12 months' follow-up, for which relapse data was available. Maintenance therapy was considered to occur for 6 months into the 12-month period. A schematic diagram of the economic model is presented in Figure 5.

Costs and outcomes considered in the analysis

The analysis adopted the NHS and Personal Social Services (PSS) perspective. The measure of outcome was the QALY.

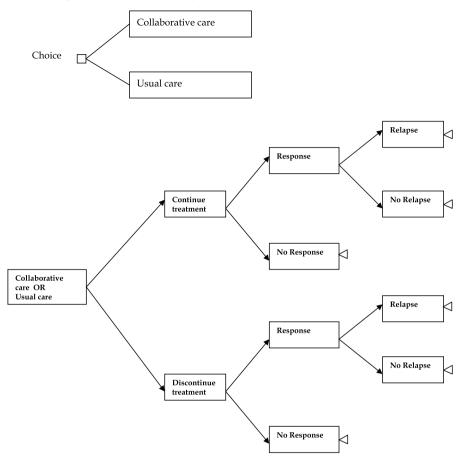


Figure 5: Schematic diagram of the economic model structure

Clinical outcomes and event probabilities

To populate the model, the baseline absolute rates of non-response and treatment discontinuation associated with usual care, as well as the respective relative risk estimates for treatment discontinuation and non-response of collaborative care versus usual care, were derived from the relevant guideline systematic review and meta-analysis.

'No response' was defined as the proportion of patients who had a less than 50% improvement from the baseline score. Treatment discontinuation was defined as the number of patients who terminated treatment early for any reason.

The guideline meta-analysis of non-response rates was based on intention-to-treat analysis, with non-completers being considered as an 'unfavourable' outcome (that is, as non-responders). This meant that non-response rates included people who completed treatment but did not respond to it plus people who did not complete treatment. For the

economic analysis, the rate proportion of non-responders out of completers was estimated from the available data, and was subsequently incorporated in the respective branch of the decision tree.

The relative risk of non-response of collaborative care versus standard care was taken from the collaborative care meta-analysis. The baseline rate of response over 6 months was taken from the studies included in the meta-analysis that reported this outcome at 6 months. The absolute rate at baseline was taken from the control arm of the meta-analysis. The relative risk shown in Table 20 was multiplied by the baseline absolute response rate. The resultant figure shows that the value for non-response in collaborative care is much lower than the baseline rate in usual care.

Table 20: Data incorporated into the model

| Data | | Range (95% CI) | Reference |
|--|----------------------------|---------------------------|----------------------------|
| RR of not completing treatn | nent/discontin | uation (leaving study | early for any reason) |
| Collaborative care versus usual care (a) | 0.98 | 0.84 to 1.15 | Guideline meta-analysis |
| Baseline rate: usual care (b) | 0.18 | | based on ITT analysis |
| Value applied in the model | = a*b | 0.18 | |
| RR of non-response follow included in review) | ing treatmen | t (<50% improveme | nt on outcome scales |
| Collaborative care versus usual care (c) | 0.76 | 0.71 to 0.80 | Guideline meta-analysis |
| Baseline rate: usual care (d) | 0.77 | | based on ITT analysis |
| Value applied in the model | = c*d 0.58 | | |
| Probability of relapse during follow-up | | | |
| Both arms | 0.34 (absolute rate) | 0.14 to 0.54 (assumption) | Lustman, 2006 |
| Probability of spontaneous remission for patients who discontinue initial treatment: | | | |
| | | | GDG expert opinion |
| Probability of relapse for premission: | patients who | discontinue initial tr | eatment and in |
| Both arms | 0.52 | 0.22 to 0.72 | Lustman, 2006 |

For patients who responded to the collaborative care intervention after 6 months, it was assumed that they would either relapse or not. The rate of relapse for these patients was taken from a 12-month pharmacological continuation study by Lustman and colleagues (2006), which was conducted in a population of people with depression and a chronic physical health problem and looked at the clinical effects of SSRIs. This estimate was conservatively used in both arms.

For patients who discontinued collaborative care it was assumed that rather than remaining depressed, a proportion (20%) would improve from their baseline health state, either spontaneously or following treatment. Of those patients who improved following discontinuation, again it was assumed that a proportion would relapse and the remaining patients would enter remission. The rate of relapse for these patients was assumed to be 0.52 based on the placebo arm of the pharmacological continuation study by Lustman and colleagues (2006). Again, these rates were applied to both arms.

Utility data and estimation of quality-adjusted life years

To express outcomes in the form of QALYs, the health states of the economic model needed to be linked to appropriate utility scores. Utility scores represent the health-related quality of life associated with specific health states on a scale from 0 (death) to 1 (perfect health); they are estimated using preference-based measures that capture people's preferences on, and perceptions of, health-related quality of life in the health states under consideration.

Systematic review of published utility scores for adults with depression

Eight publications were identified that reported utility scores relating to specific health states and events associated with depression (Bennett *et al.*, 2000; King *et al.*, 2000; Lenert *et al.*, 2000; Peveler *et al.*, 2005; Pyne *et al.*, 2003; Revicki & Wood, 1998; Sapin *et al.*, 2004; Schaffer *et al.*, 2002). Seven of these studies were solely depression-focused with the study by Lenert and colleagues (2000) being the only paper distinguishing between different levels of physical impairment.

Three studies used the European Quality of Life-5 Dimensions (EQ-5D) Index instrument, currently recommended by NICE as a measure of patient health-related quality of life for use in cost-utility analyses (King *et al.*, 2000; Peveler *et al.*, 2005; Sapin *et al.*, 2004). In all three studies, preference values elicited from the UK population sample were used (Dolan & Williams, 1995). King and colleagues (2000) collected patient EQ-5D utility data over 12 months' follow-up in an RCT comparing usual GP care with two types of brief psychological therapy (non-directive counselling and CBT) among patients with depressive or mixed anxiety/depressive symptoms (BDI >14). Patient utility, reported as median scores, improved from baseline in all three treatment groups at 4 and 12 months. However, no differences in median scores were detected between the three patient groups. The study by Peveler and colleagues (2000) was based on an RCT comparing the cost-utility of tricylic antidepressants (TCAs), SSRIs and lofepramine among UK patients with a new episode of depressive illness (based on GP diagnosis). Patients completed the EQ-5D questionnaire on a monthly basis over 12 months. Again, utility scores improved from

baseline at 12 months in all three treatment groups with no differences detected between groups.

The study by Sapin and colleagues (2004) was based on a multicentre, prospective cohort of patients with a new episode of major depressive disorder recruited in the French primary care setting assessed at 8 weeks' follow-up. EQ-5D utility scores were stratified according to depression severity, defined by Clinical Global Impressions (CGI) scores, and by clinical response, defined by MADRS scores, at follow-up. At 8 weeks, patients with MADRS scores lower than or equal to 12 were considered as 'remitters' and others considered as 'non-remitters'. Patients with a decrease of at least 50% in relation to baseline score were considered as 'responders' and others as 'non-responders'. These two patient groupings also led to the creation of three mutually exclusive groups: 'responder remitters', 'responder non-remitters' and 'non-responders'.

The other five studies (Bennett *et al.*, 2000; Lenert *et al.*, 2000; Pyne *et al.*, 2003; Revicki & Wood, 1998; Schaffer *et al.*, 2002) used a variety of instruments to measure patient utility. The study by Bennett and colleagues (2000) used a disease-specific measure, the McSad instrument, to estimate utility scores for a cross-sectional sample of patients who had experienced at least one episode of major, unipolar depression in the previous 2 years. McSad is a direct utility measure in which rating scale (RS) and standard gamble (SG) techniques were used to obtain utilities for specific health states. The health state classification system contains six dimensions (emotion, self-appraisal, cognition, physiology, behaviour, role-function) each with four levels of dysfunction (none, mild, moderate, severe). Utility scores were generated for three temporary clinical marker states of 6 months' duration (mild/moderate/severe depression) and chronic states of lifetime duration (self-reported and severe depression).

Lenert and colleagues (2000) estimated utility scores among depressed US primary care patients based on six health states according to depression severity (mild/severe) and physical impairment (mild/moderate/severe). Cluster analysis was applied to the 12-item Short Form Health Survey (SF-12) health-related quality of life instrument to generate the six health states. Utilities applied to the six health states were elicited through the use of VAS and SG methods. The resulting six-state health index model was then applied to health-related quality of life data taken from a longitudinal cohort study of patients with current major depression or dysthymia.

Pyne and colleagues (2003) used the self-administered Quality of Well-Being Scale – Self Administered (QWB-SA) in a prospective cohort of US patients treated with antidepressants to measure change in patient health-related quality of life scores over 4 months' follow-up. The scoring function of the QWB-SA was based on rating scale measurements taken from a random sample of the US population. QWB-SA scores improved during follow-up for treatment responders (defined by a 50% reduction in HRSD-17 scores), but did not improve for non-responders.

Revicki and Wood (1998) used SG techniques in US and Canadian patients with major depressive disorder to generate utility scores for 11 hypothetical depression-related and current health states according to depression severity and antidepressant treatment. The depression-related health states varied depression severity (mild/moderate/severe) and medication (nefazodone/fluoxetine/imipramine), were framed

in terms of 1 month's duration, and described symptom severity, functioning and well-being, and medication therapy including side effects.

Similarly, the study by Schaffer and colleagues (2002) used SG techniques to elicit utility scores for ten individual symptom profiles of major depression plus three 'clinical marker' depression profiles (mild/moderate/severe) amongst patients with current or past depression. The individual symptom profiles each consisted of five statements describing a particular aspect of a symptom of depression, incorporating the content of several depression scales and interviews (HDRS, BDI, MADRS, DSM-IV and SCID).

Summary

Table 21 summarises the methods used to derive health states and estimate utility scores associated with various levels of depression severity and treatments for depression as well as utility scores from each study. Overall, the studies reviewed here reported significant impact of depression on the health-related quality of life of patients with depression. A number of studies indicated that patients valued the state of severe depression as being close to zero or death (Bennett *et al.*, 2000; Revicki & Wood, 1998). There was some limited evidence to suggest that generic utility measures such as the EQ-5D may be less sensitive than disease-specific measures such as the McSad health state classification system.

NICE currently recommends the EQ-5D as the preferred measure of health-related quality of life in adults for use in cost-utility analyses. The institute also suggests that the measurement of changes in health-related quality of life should be reported directly from people with the condition examined, and the valuation of health states be based on public preferences elicited using a choice-based method such as TTO or SG, in a representative sample of the UK population (NICE, 2008a). Therefore, based on these recommendations, the EQ-5D utility scores estimated by Sapin and colleagues (2004) were deemed to be the most suitable for use in calculating QALYs in the guideline economic models. Despite being based on a cohort of French patients, which may limit their generalisability to the UK setting, preference values assigned to health states were elicited from the UK population sample. Furthermore, utility scores were stratified according to disease severity and clinical response, which is useful when modelling health states in economic analysis.

The data by Sapin and colleagues (2004) was selected for the base case analysis for a number of reasons: they covered a range of health states of varying severity of depression; the methodology was described in detail; the valuations were made by members of the UK general population using TTO; utility data for health states associated with treatment were also reported; and the study provided sufficient data for linking specific health states to EQ-5D scores and subsequently to utility scores, thereby proving suitable for modelling exercises. Although the people examined in the study were not reported to have a chronic physical health problem, it was still deemed appropriate to use in the economic analysis given that just one of the studies (Lenert *et al.*, 2000) included in the utility review included or mentioned the presence of chronic physical health problems comorbid with depression in the populations described. Full details of the utility scores are presented in Table 21 and Table 22.

Table 21: Summary of studies reporting utility scores relating to specific health states and events associated with depression

| Study | Definition of health states | Valuation method | Population valuing | Results (95% CI/SD) |
|------------------------------|---|---------------------|---|---|
| Bennett <i>et al.</i> , 2000 | Utility values were elicited using the McSad health state classification system. The health state descriptions referred to untreated depression. | SG | 105 patients with history of major, unipolar depression in the previous 2 years | Temporary states (6-month) 0.59 (0.55 to 0.62) - Mild depression 0.32 (0.29 to 0.34) - Moderate depression 0.09 (0.05 to 0.34) - Severe depression 0.09 (0.05 to 0.13) - Clinical states (lifetime) 0.79 (0.74 to 0.83) - Severe depression 0.04 (0.01 to 0.07) |
| King et al., 2000 | RCT comparing three treatments: usual GP care and two types of brief psychological therapy (non-directive counselling and CBT) over 12 months' follow-up | EQ-5D (TTO) | 464 eligible patients with depressive symptoms | CBT Non-directive GP care counselling 0.73 0.73 4 months 0.85 0.85 12 months 0.85 0.85 |
| Lenert et al., 2000 | Cluster analysis used to obtain six health states from SF-12. The utility change scores over the longitudinal study period were calculated using estimated health-state utilities for remitters, responder-non-remitters and non-responders | VAS, SG | primary care patients | Near-normal health (no depression) 0.94 (0.21) Mild mental with mild physical 0.87 (0.18) impairment Severe physical health impairment 0.83 (0.20) Severe mental health impairment 0.81 (0.21) (severe depression) Severe mental and moderate 0.78 (0.22) physical impairment Severe mental and physical 0.66 (0.27) |

| Peveler <i>et al.</i> , 2005 | Pragmatic RCT of three classes of antidepressant: TCAs, SSRIs and lofepramine (LOF) over 12 months' follow-up | EQ-5D (TTO) | 261 UK primary care patients with new episode of depression | TCA SSRI LOF Baseline 0.58 (0.27) 0.61 (0.28) 0.57 (0.27) 12 months 0.78 (0.19) 0.78 (0.19) 0.77 (0.21) |
|------------------------------|---|---------------------------|---|--|
| Pyne et al., 2003 | Prospective observational study conducted over 16 weeks. Treatment with antidepressant and/or mood stabiliser. Depression response data (50% reduction in HRSD-17) collected at baseline, 4 weeks and 4 months. | QWB-SA (category scaling) | 58 US patients treated for major depressive disorder (MDD) | Baseline (HRSD-17: 20.7–21.0) QWB-SA: 0.41–0.43 **Responders Non-responders 0.54 0.46 4-month 0.63 0.43 |
| Revicki & Wood, 1998 | 11 hypothetical depression related states, varying depression severity and antidepressant treatment, and the patient's current health status. | SS | 70 patients with MDD from primary care practices in US and Canada | Severe depression, untreated: 0.30 (0.22) Moderate depression Nefazodone No.63 (0.19) Imipramine No.55 (0.03) Mild depression Nefazodone No.73 (0.21) Fluoxetine 0.74 (0.20) Imipramine 0.64 (0.20) Depression remission, maintenance treatment No.83 (0.13) Fluoxetine 0.80 (0.15) Imipramine 0.80 (0.15) Imipramine 0.80 (0.15) |

Table 21: (Continued)

| Study | Definition of health states | Valuation method | Population valuing | Results (95% CI/SD) |
|-------------------------------|---|---------------------|--|---|
| Sapin <i>et al.</i> , 2004 | Multicentre, prospective, non- comparative cohort study, 8 weeks' follow-up. Impact on quality of life measured with EQ-5D instrument clinical response, defined by MADRS scores. Remitters: MADRS <= 12 Responders: at least 50% decrease in baseline score | EQ-5D (TTO) | 250 patients with new episode of MDD not treated with antidepressants before inclusion, from French primary care | Baseline 0.45 (0.22) Mild depression 0.33 (0.24) Severe depression 0.15 (0.21) 8 weeks 0.86 (0.13) No depression 0.74 (0.19) Mild depression 0.44 (0.27) Severe depression 0.30 (0.27) |
| | | | | itter |
| Schaffer et al., 2002 | Utility scores for 10 individual symptoms of depression, and three depression severity profiles (mild/moderate/severe) | SS | 75 Canadian subjects (19 current depression, 21 past depression, 35 healthy controls) | Mild Moderate Severe Current 0.59 (0.33) 0.51 (0.34) 0.31 (0.31) Past 0.79 (0.28) 0.67 (0.36) 0.47 (0.34) Controls 0.80 (0.21) 0.69 (0.29) 0.46 (0.28) Psychological symptoms (low mood, anhedonia, poor concentration, guilt, suicidal ideation): 0.72 (0.24) Somatic (decreased appetite, energy, sleep, psychomotor agitation, retardation): 0.82 (0.19) |

| Quality of life weights | Base case value (mean) | Range (95% CI) | Reference |
|-------------------------|------------------------|----------------|-------------------|
| At baseline | 0.33 | · ' | Sapin and |
| Response – no relapse | 0.85 | (0.83 to 0.87) | colleagues (2004) |
| Response – with relapse | 0.72 | (0.65 to 0.79) | |
| Non-response | 0.58 | (0.50 to 0.66) | |

Table 22: Health-related quality of life data

The paper by Lenert and colleagues (2000) proved difficult to use in the model. The outcome measure in the clinical review was response, which referred to depression only. Studies used did not report combined outcomes, that is, changes in depression and physical improvement or deterioration. The values reported in the above mentioned utility paper were linked to combined physical health and depression-related states. Nevertheless, the values reported in the paper by Lenert and colleagues (2000) were adapted for sensitivity analysis (see Box 1). The physical improvements were assumed due to the lack of combined effectiveness evidence for depression and physical health problems.

It was assumed that a linear increase in QALYs occurred, for example, from initiation of treatment until response was achieved over the 6-month treatment period. Furthermore, it was also assumed that a linear deterioration in QALYs occurred when, for example, relapse occurred over 12 months after a response was achieved.

For those who dropped out and spontaneously improved, it was assumed that their utility improved from baseline to that of response over 6 months. If a relapse was avoided, the utility value increased linearly to that of response with no relapse over the ensuing 12 months while those who did not spontaneously improve remained at baseline. QALYs were not discounted.

| At baseline | 0.781 (severe mental and moderate physical impairment) |
|----------------------------|--|
| Response | 0.944 (near normal health) |
| Relapse following response | 0.871 (mild mental with mild physical impairment) |
| Non-response | 0.781 (severe mental and moderate physical impairment) |
| At baseline | 0.781 (severe mental and moderate physical impairment) |

Box 1: Quality of life weights (Lenert et al., 2000)

Cost data

An NHS and PSS perspective was taken for the analysis based on current NICE guidance (NICE, 2008b). Therefore, only direct health and social care costs were considered in the model. Costs included drug acquisition costs, monitoring costs relating to consultations with a case manger, psychologists and GP visits, as well as other health and social care costs associated with the care of people with depression who discontinued treatment, or did not respond to treatment, or responded to treatment but relapsed at a later stage. Resource utilisation data were collected as part of the literature review or from GDG expert opinion. Unit costs were obtained from a variety of sources including the British Medical Association and the Royal Pharmaceutical Society of Great Britain (2008) and the PSS Research Unit (Netten & Curtis 2007; Netten & Curtis, 2009). All costs were reported in UK pounds sterling and based on 2007/08 prices. They were inflated where necessary using Hospital and Community Health Service indices (Netten & Curtis, 2009). As in the case of outcomes, no discounting was applied. Specifically, those costs and benefits incurred between 12 and 18 months were not discounted as it was assumed that this omission would have no significant impact on the results because of the relatively short time period.

Drug acquisition costs

Drug acquisition costs were taken from British National Formulary (BNF) 56 (British Medical Association & the Royal Pharmaceutical Society of Great Britain, 2008). The choice of antidepressant was based on the guideline recommendations for pharmacological interventions. Citalopram, an SSRI, was chosen as the representative antidepressant and, according to prescribing data, it is currently one of the most widely prescribed antidepressants in the NHS (NHS, The Information Centre, 2008). Citalopram would be administered over the maintenance period as well. See Table 23 for the acquisition costs for citalopram.

Usual care costs

Estimates on resource use associated with usual care were based on GDG expert opinion. No up-to-date data that were appropriate to inform the economic analysis were identified in the literature.

The RCTs included in the clinical effectiveness review were looked at to provide resource use estimates, however they failed to describe usual-care resource-use

Table 23: Acquisition costs of antidepressant medication included in the economic model

| Drug | Dosage | Unit cost (BNF 56, September 2008) |
|------------|---------------|------------------------------------|
| Citalopram | 40 mg per day | £0.07 per day 28 -tab = £1.87 |

adequately, if at all. Therefore usual care, on advice from the GDG, was described as follows:

- All patients receive antidepressant treatment (as described above).
- The GP co-ordinates care; over the 6-month treatment period a patient visits the GP six times, and a further two times over the 6-month maintenance period.
- 6% of all patients are referred to a clinical psychologist; they receive 12 sessions of CBT over the treatment period and two booster sessions over the maintenance period.
- Costs associated with specialist psychiatric care were omitted from the analysis as
 they were deemed to be very low in both arms because only a small number of
 patients would be referred on to specialist services.
- The resource use related to chronic physical health problems was also excluded because it was estimated to be the same for both usual care and collaborative care. The costs are likely to differ widely across different chronic physical health problems. This analysis focuses on the intervention for depression in a population of varied chronic physical health problems.

Collaborative care costs

Estimates on resource use associated with collaborative care were based on resource use patterns described in the studies included in the clinical effectiveness review, as well as on GDG expert opinion.

It was assumed that collaborative care in a UK setting would entail elements of usual care (described above) and the addition of a case manager, and, therefore, consist of the following resource use:

- All patients receive antidepressant treatment (as described above).
- The GP works in collaboration with the case manager. Patients make the same number of visits to the GP as in usual care.
- 8% of all patients are referred to a clinical psychologist, where they receive 12 sessions of CBT over the treatment period and two booster sessions over the maintenance period. (This estimate was higher than usual care because it was assumed that the referral rate would be expected to increase following the intervention of a case manager.)
- The case manager in the collaborative-care approach co-ordinates care of the
 person with depression and a chronic physical health problem. The case manager
 is in face-to face and telephonic contact with the service user ten times over the
 treatment period and has three contacts over the maintenance period.
- Costing a case manager posed a challenge because this role does not exist in this context in the NHS. The GDG assisted in describing the expected salary per annum, time in patient contact and qualification requirements of a case manager. Comparisons were drawn between low-intensity IAPT workers and a case manager because in the opinion of the GDG, the expected unit costs of both were considered to be similar. The NHS IAPT workforce capacity tool (Department of Health, 2008c) described the annual salary (£29,000 per annum) and the number of contacts expected of a low-intensity IAPT worker the GDG considered these to be similar to what a case manager would provide. The

| Case r | nanager | Unit cost | References |
|-------------------------------|---|---|------------------------|
| Face-to-face contact | One 60-minute session One 30-minute session | £33 per hour of client contact | Netten & Curtis (2008) |
| Telephonic contact | Eight 20-minute sessions | £28 per hour of other client contact and activity | |
| Liaison with GP | Average 8 minutes over 3 months | £0.47 per minute | Netten & Curtis (2007) |
| Supervision by a psychiatrist | Fortnightly 2 minutes per patient | £0.47 per minute | |

Table 24: Resource use related to case management

reported salary and patient contacts were then matched to an existing position in the NHS (Netten & Curtis, 2009) to provide the unit cost of a case manager. See Table 24.

The case manager was estimated to have face-to-face contacts with the service user as well as telephone them. They were also expected to liaise with the GP involved in delivering care. The liaison time for both GP and case manager was costed. An assumption about the time spent in liaison was made in collaboration with the GDG. Case managers were also expected to undergo supervision by a senior mental health professional. In the RCTs included in the clinical review, a psychiatrist fulfilled the supervision needs either weekly or fortnightly. Supervision was assumed to occur fortnightly in the economic model. The time spent in supervision was costed for the psychiatrist as well. The duration of 2 minutes per patient is dependent on the assumption that a case manager has a 30 to 35 patient caseload. If 1 hour is spent in supervision, then that results in 2 minutes of discussion time per patient.

Costs associated with discontinuation of treatment, non-response to treatment and relapse following response

Patients who discontinued initial treatment did not incur the full costs of treatment. To revise costs downwards, it was assumed that patients who discontinued initial treatment would drop out after 4 weeks of treatment, irrespective of the intervention group (Rush *et al.*, 2006; GDG expert opinion). For patients who responded and did not relapse during follow-up, it was assumed that no further additional treatment or mental healthcare resources beyond the 6-month maintenance period were required.

However, for those with unsuccessful treatment outcomes, that is patients who either (a) discontinued their initial intervention, (b) did not respond to their initial intervention, or (c) responded to therapy but relapsed at a later stage, it was assumed

that they would continue to consume additional mental healthcare resources over the 18-month time horizon. Cost data for subsequent mental healthcare were taken from a study published by the King's Fund (McCrone et al., 2008), which estimated annual mental healthcare costs for people with mild, moderate and severe depression based on data reported in the UK psychiatric morbidity survey (McManus et al., 2009). As such, these annual mental healthcare costs may be an underestimate of the actual costs incurred by patients with moderate and severe depression, as one would expect respondents with mild depression to use less mental healthcare on average. These mental healthcare costs included hospital and outpatient care, social services, residential care, GP visits and medication costs. These annual costs were divided into monthly cost estimates and then projected for the periods during which unsuccessfully treated patients would consume subsequent mental healthcare estimated in the model. According to the survey, only 65% of people with depression were in contact or receipt of mental health services. Therefore, these subsequent mental healthcare costs were weighted downwards based on the assumption that 35% of patients would not incur any further healthcare costs. These costs were also inflated to the current financial year (2008).

Patients who did not respond following therapy incurred full 6-month treatment costs followed by subsequent mental healthcare thereafter. For patients who relapsed over the 12 months following response, it was assumed that they relapsed in the middle of this period, that is, at 6 months (GDG expert opinion). Therefore, they were assumed to incur these mental health and social care costs for 6 months, that is, right after the end of the maintenance therapy period. More unit cost parameters are presented in Table 25.

Table 25: Unit costs incorporated into the model

| Unit costs (2007/2008) | | Reference |
|--|------------------|---|
| GP surgery consultation | £36 | Curtis (2009) |
| GP telephonic liaison with case manager | £3.10 per minute | Curtis (2009) |
| Psychiatrist supervision | £3.98 per minute | Curtis (2009) |
| CBT session | £58 | Curtis (2009) |
| Subsequent care costs per month | £180 | McCrone and colleagues (2008) Hospital and Community Health Service indices (Curtis, 2009) |
| Percentage of people receiving mental health treatment after discontinuation | 65% | McCrone et al., 2008 |

The full cost of 6 months of collaborative care in the treatment phase and 6 months in the maintenance phase was £782. The full cost of 6 months of usual care in the treatment phase and 6 months in the maintenance phase was £361 (see Table 26). The expected healthcare costs over 18 months for patients who dropped out of collaborative care and did not go on to complete the initial treatment intervention was £2177. The expected healthcare costs over 18 months for patients who did not respond to the 6-month collaborative care intervention was £1976, while the expected cost of healthcare following relapse was £1480.

Data analysis and presentation of the results

An incremental cost-effectiveness ratio (ICER) was calculated for collaborative care versus usual care. ICERs express the additional cost per additional unit of benefit associated with one treatment option relative to its comparator. Estimation of such a ratio allows consideration of whether the additional benefit is worth the additional cost when choosing one treatment option over another.

One-way sensitivity analysis was undertaken to explore the impact of the uncertainty characterising model input parameters on the base case results. This involved varying a single parameter between its plausible minimum and maximum values or upper and lower confidence interval estimates in some instances, while maintaining all remaining parameters in the model at their base case value. Uncertainty around the various transition probabilities, quality of life weights, as well as the cost implications of different levels of resource use involved in patient clinical management were all explored.

To demonstrate the joint uncertainty between the different parameters, probabilistic analysis was attempted. This analysis utilised the mean point estimates and the 95% confidence intervals around them; appropriate distributions were assigned for each parameter estimate, that is, lognormal distributions were applied to relative risk estimates, gamma distributions to cost estimates, and beta distributions to utility estimates and absolute rates. For cost estimates that did not have 95% confidence intervals, a standard error based on 30% of the mean estimate was applied to reflect any potential uncertainty around these estimates. Effectiveness and cost estimates were then recalculated 10,000 times using Monte Carlo simulation. Whether an intervention is cost effective or not is dependent on how decision makers value the additional health gain achieved by the intervention. The probability that collaborative care is cost effective compared with usual care as a function of the decision makers' maximum willingness-to-pay for an additional successfully treated patient or QALY was illustrated by cost-effectiveness acceptability curves (CEACs) (Briggs, 2000).

6.5.3 Results of economic analysis

The decision model resulted in an average of 0.83 QALYs per patient in the collaborative care pathway and 0.80 QALYs per patient in the usual care pathway. Therefore, the average gain in QALYs over the 15-month time horizon in collaborative care was 0.03 per patient.

Table 26: Resource use and cost estimates applied in the economic model

| Resource use estimate | Cost (£) | Source of unit costs | | |
|--|-----------------|------------------------------|--|--|
| Collaborative care complete treatment costs including maintenance | | | | |
| Case manager | 331 | Table 23, Table 24, Table 25 | | |
| GP care including cost of liaison with case manager | 362 | | | |
| Psychological therapy (8%) | 65 | | | |
| Citalopram (40 mg per day): 3 months plus 6 months' maintenance | 24 | | | |
| Total | 782 | | | |
| Usual care complete treatment | costs including | g maintenance | | |
| GP care | 288 | Table 23, Table 25 | | |
| Psychological therapy (6%) | 49 | | | |
| Citalopram (40 mg per day): 3 months plus 6 months' maintenance | 24 | | | |
| Total | 361 | | | |
| Patients who discontinue treatm | nent | | | |
| Collaborative care | | | | |
| 1 month treatment costs including all components of collaborative care | 188 | Table 23, Table 24, Table 25 | | |
| Subsequent mental healthcare: 17 months | 1989 | | | |
| Total | 2177 | | | |
| Usual care | | | | |
| 1 months' treatment costs including all components of usual care | 88 | Table 23, Table 24, Table 25 | | |
| Subsequent mental healthcare: 17 months | 1989 | | | |
| Total | 2077 | | | |

Continued

Table 26: (Continued)

| Resource use estimate | Cost (£) | Source of unit costs | |
|---|----------|------------------------------|--|
| Patients whose symptoms fail to | respond | | |
| Collaborative care | | | |
| 6 months' treatment costs including all components of collaborative care | 572 | Table 23, Table 24, Table 25 | |
| Subsequent mental healthcare: 12 months | 1404 | | |
| Total | 1976 | | |
| Usual care | | | |
| 6 months' treatment costs including all components of usual care | 270 | Table 23, Table 24, Table 25 | |
| Subsequent mental healthcare: 12 months | 1404 | | |
| Total | 1674 | | |
| Patients who relapse | | | |
| Collaborative care | | | |
| 12 months' treatment costs including all components of collaborative care | 778 | Table 23, Table 24, Table 25 | |
| Subsequent mental healthcare: 6 months | 702 | | |
| Total | 1480 | | |
| Usual care | | | |
| 12 months' treatment costs including all components of usual care | 361 | Table 23, Table 25 | |
| Subsequent mental healthcare: 6 months | 702 | | |
| Total | 1063 | | |

| | Cost per patient | QALYs per patient | ICER |
|--------------------|------------------|-------------------|--------|
| Collaborative care | £1614 | 0.83 | £4043/ |
| Usual care | £1498 | 0.80 | QALY |
| Difference | £116 | 0.03 | |

Table 27: Base case results

Overall, collaborative care was estimated to be more effective and more costly than usual care for people with moderate or severe depression and a chronic physical health problem. On average, collaborative care was £116 more expensive per patient than usual care. The resulting base case ICER was £4,043 per QALY gained (see Table 27). This is below the NICE threshold of £20,000 per QALY gained and therefore collaborative care is a cost-effective intervention.

Sensitivity analyses

One-way sensitivity analysis

The parameter values used in the sensitivity analyses and the relevant ICERs are presented in Table 28. Resource use estimates, quality of life weights and effectiveness data inputs were subject to sensitivity analysis. For the sensitivity analyses, 95% confidence intervals around the relevant inputs of collaborative care versus usual care were used. If these were not available, a high and low estimate was chosen in consultation with the GDG.

The results of the deterministic sensitivity analysis indicate that the results are fairly robust when single parameters are varied over their uncertainty ranges. None of the parameters that were varied had a significant impact on the results as collaborative care remained more cost effective than usual care.

When the relative risk of discontinuation and non-response were varied, the ICERs achieved were well below the NICE threshold. The results were similarly well below the threshold when the absolute rate of relapse and probability of spontaneous remission following discontinuation were tested.

The utility values were also subject to sensitivity analysis. At both high and low utility estimates as determined from Sapin and colleagues (2004), collaborative care remained more cost effective than usual care. Collaborative care remained more cost effective than usual care when the utility values from the paper by Lenert and colleagues (2000) paper were used. The physical improvements were assumed due to the lack of combined effectiveness evidence for depression and physical health problems.

Resource use and cost sensitivity analysis mainly focused on the case manager costs and those related to psychological therapy. If the cost of the case manger was increased to £ 35,000 per annum, the ICER increased to £8,220 per QALY gained. Combined increases in case manager contacts, increased supervision time with a senior mental health professional and increased liaison time with the GP resulted in an ICER of £11,628 per QALY gained.

Table 28: Results of one-way sensitivity analysis

| Analysis | Uncert | | nty range | ICER per QALY (£) |
|---|--|--|--------------|-------------------|
| Base case analysis | | _ | | 4043 |
| Clinical efficacy (c | ollaborative | care versus | s usual care |) |
| Relative risk of disc | continuation | 0.84–1.15 | | 3225–5617 |
| Relative risk of non | -response | 0.71–0.8 | | 2299–6045 |
| Absolute rate of rel | apse | 0.14-0.54 | | 2535–7364 |
| Probability of spont remission following discontinuation | | 0.10-0.50 | | 4023–4107 |
| Probability of relap spontaneous remiss following discontin | ion | 0.22-0.72 | | 4051–4038 |
| Quality of life weig | ghts | | | |
| At baseline | | (0.29–0.3 | 7) | 4206–3893 |
| Response | | (0.83–0.87) | | 6091–3026 |
| Relapse following response | | (0.65–0.79) | | 4221–3880 |
| Non-response | | (0.50-0.60 | 6) | 2480–10938 |
| Quality of life weights (Lenert et al., | | et al., 2000 |) | |
| At baseline | | 0.781 (severe mental and moderate physical impairment) | | |
| Response | 0.944 (near i | normal heal | th) | |
| Relapse following response | | 0.871 (mild mental and mild physical impairment) | | |
| Non-response | 0.781 (severe mental and moderate physical impairment) | | 5210 | |
| Resource use and costs | | | | |
| % receiving psychosocial interventions | | Collaborative care versus usual care | | |
| 50% versus 6% | 50% versus 6% | | 13,619 | |
| 50% versus 10% | | 12,728 | | |

Continued

Table 28: (Continued)

| % receiving psychosocial interventions | Collaborat usual care | ive care versus |
|--|--------------------------|-----------------|
| 50% versus 25% | 9385 | |
| 100% versus 50% | 15,214 | |
| Cost of case manager (Curtis, 2009) | | |
| Salary of £35,000 per annum £50 per hour of patient-related activity £62 per hour of face-to-face contact | 8220 | |
| Subsequent monthly healthcare $costs = 0$ | 11,599 | |
| No. of CBT sessions | 8–16 | 4000–4087 |
| Increased case manager contact, increased GP – case manager liaison time and increased supervision time: 5 minutes per patient | 11628 | |

When the number of psychological contacts was increased to 16 sessions, collaborative care remained more cost effective than usual care. However, if all patients in collaborative care receive psychological interventions and half of those in usual care receive psychological interventions, the ICER is £15,214 per QALY gained.

Probabilistic sensitivity analysis

To present the results of the probabilistic sensitivity analysis, CEACs were constructed (Figure 6). The CEAC indicates the probability of collaborative care being cost effective for a range of threshold values. The threshold value represents the maximum a decision maker would be willing to pay for a unit of effect, in this case a QALY. Current NICE guidance sets a threshold range of £20,000 to £30,000 per QALY (NICE, 2008a). Within this threshold range, the probability of collaborative care being cost effective for patients with moderate to severe depression is 74 to 83%.

Discussion

The results of the economic analysis suggest that collaborative care is more cost effective than usual care in the delivery of services to people with depression and a chronic physical health problem.

The cost results for patients receiving collaborative care suggest that although the initial treatment cost of collaborative care is higher than usual care, this were partially

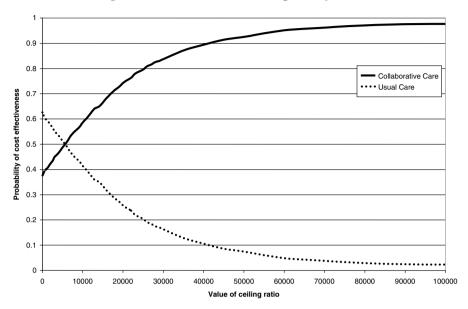


Figure 6: Cost-effectiveness acceptability curves

offset by savings due to lower subsequent treatment costs. The main driver for this is the difference in the response rate between interventions. The higher response rate for collaborative care compared with usual care results in future cost savings.

Data on relapse rates were limited, and utility data were sourced from a population with possibly no chronic physical health problems (comorbidities were not reported). However, when subject to one-way sensitivity analysis, collaborative care remained cost effective. This highlights the robustness of the results. Furthermore, probabilistic sensitivity analysis showed that within the current NICE threshold range, the probability of collaborative care being cost effective for patients with depression and a chronic physical health problem was 76 to 85%.

Three studies on service-level interventions were identified for the guideline economic evidence review. The study by Simon and colleagues (2007) supported that intervention in adults with diabetes significantly increases time free of depression and appears to have some economic benefits from the health-plan perspective. Katon and colleagues (2006) reported that the incremental cost per depression-free day was 25 cents (-\$14 to \$15) and the incremental cost per QALY ranged from \$198 (\$144 to \$316) to \$397 (\$287 to \$641). This ICER is quite low and may well fall below the NICE cost-effectiveness thresholds. This study supports the results attained in this evaluation. However, this is a single study conducted in a non-UK healthcare setting. Furthermore, this study alone reported results in terms of cost per QALY. The majority of the studies reviewed predominantly reported results in depression-specific terms, that is cost effectiveness was reported in terms of 'cost per depression-free

day'. This proves difficult when making comparisons with economic studies reporting OALYs.

The clinical evidence on service configurations potentially had several limitations (see Appendix 18). Only two studies included were conducted in the UK, with the majority of the non-UK studies conducted in the US. This raises questions about the degree to which effectiveness estimates of collaborative care can be translated to the UK healthcare system. A reason to be cautious about this is the fact that the collaborative care interventions evaluated within the clinical review have been designed within a private US managed-care system (Gilbody et al., 2006b). As discussed earlier, the UK healthcare setting is significantly different from that in the US; healthcare in the US is predominantly privatised, while in the UK it is predominantly publicly funded and offers universal coverage. It is expected there may be differences in access to healthcare and the resultant healthcare use patterns. The treatments offered and their costs may also differ as healthcare providers may face different financial incentives. Usual care in the UK may be more intensive and possibly more effective than usual care offered in a US healthcare setting. Therefore, the use of such efficacy data may result in a possible over-estimation of successful outcomes for the intervention. However, even when compared with an 'enhanced' form of standard care, collaborative care was still found to be clinically effective.

There was also marked variation between the different collaborative care interventions, with the complexity of the intervention and treatment components differing among studies. However, there were a number of common features shared by the majority of trials: all but two had an identified case manager; many of the interventions followed a stepped-care approach; and participants were given the option of either antidepressant medication or a psychological intervention as first-line treatment. Other common features of the trials included monitoring of progress and supervision of staff by a psychiatrist. These features were shared in the components of collaborative care costed in the economic evaluation.

Gilbody and colleagues (2006b) point to an emergence of evidence that shows the clinical benefits of this method of organising care in European healthcare systems and in less well-financed systems. They also point out the usefulness of decision modelling in allowing examination of the cost effectiveness of this intervention between different healthcare systems, that is by combining clinical effectiveness estimates from these US-based trials with routine service use and cost data from other healthcare settings. This was the aim of the cost-effectiveness analysis in this guideline.

Another limitation of this evaluation is the narrow focus on the outcomes of depression – only utility gains related to improvements in mood were evaluated; furthermore this was conducted in a depression-only population. The utility values used in this analysis may not reflect, for example, the negative effects of limited mobility that may occur in certain chronic health problems. Improved depression care is thought to produce other health benefits such as improved functioning and physical outcomes (Katon *et al.*, 2006); there was also some indication from the clinical evidence review that interventions for depression ultimately improved

physical outcomes as well – this may be particularly significant for people with depression and a chronic physical health problem. The paper by Lenert and colleagues (2000) showed that depression with associated severe physical impairment had very low utility values at baseline. This means that interventions that also improve physical health should result in substantial increases in utility and subsequently result in QALY gains. Therefore, the utilities for response used in this analysis may actually be an underestimate for this population. Furthermore, the potential to achieve such health gains can potentially reduce the population burden of illness and morbidity within healthcare budgets. There is an association between depression and increased use of medical services; therefore, it follows that improved depression treatment could reduce medical expenditure, partially or fully offsetting costs of depression treatment (Simon *et al.*, 2001). This evaluation may have been more comprehensive if suitable data was available to link the utility gains or losses related to improvements/deterioration in physical outcomes following treatment of depression.

Another issue concerns the time horizon used for the analysis. An 18-month time horizon was used, with response rates applied at the end of the initial 6-month treatment and relapse rates applied during the 12-month follow-up period. This short time horizon does not allow for estimation of long-term costs which may be significant. Only one study in the clinical evidence review of interventions in this population provided relapse data at 12 months. It would have been preferable to evaluate the interventions over a longer follow-up period, for example over a lifetime, but the lack of direct clinical evidence beyond 18 months precluded this.

Emerging RCT evidence has been cited that points to reductions in unemployment and increases in economic productivity as a consequence of case management approaches (Gilbody *et al.*, 2006a). Therefore, it is likely that including such costs would have further supported the conclusion that collaborative care is more cost effective than usual care.

Conclusion

The economic analysis undertaken for this guideline showed that collaborative care is more cost effective than usual care for people with depression and a chronic physical health problem. Results were characterised by an ICER well below the NICE cost-effectiveness threshold of £20,000 per QALY and deterministic sensitivity analysis showed that collaborative care remained more cost effective when compared with usual care under all the scenarios explored. Probabilistic sensitivity analysis showed that within the NICE threshold range it is quite probable that collaborative care is more cost effective than usual care for patients with moderate to severe depression and a chronic physical problem.

Taking account of the limitations of this evaluation, economic and clinical evidence supports the recommendation of this intervention in people with depression and a chronic physical health problem.

Further UK-based research is needed on the benefits and patterns of service use of collaborative care versus usual care in people with depression alone and in those with depression and comorbidities. Moreover, clinical data in the area of relapse prevention

is also needed to enable a more comprehensive assessment of the relative cost effectiveness of collaborative care versus usual care.

6.6 FROM EVIDENCE TO RECOMMENDATIONS

The systematic review of clinical evidence demonstrated the efficacy of collaborative care when compared with standard care alone in improving depression outcomes in people with depression and a chronic physical health problem. There was robust evidence across a number of depression outcomes including response, remission and continuous scale-based data. The clinical evidence was further supported by the health economic evaluation, which indicated that collaborative care for people with depression and a chronic physical health problem is a cost-effective intervention within UK settings. The results of sensitivity analyses, which varied the parameters in the health economic evaluation, continued to indicate that collaborative care was cost effective. Although the GDG noted that one limitation of the evidence base is that a significant number of studies have been conducted outside the UK (predominantly within the US), it was concluded that the health economic evidence coupled with the clinical evidence warranted the inclusion of a specific recommendation.

It was the consensus of the GDG that collaborative care should form part of a well-developed stepped-care approach for people with depression and a chronic physical health problem. In particular, it was the view of the GDG that collaborative care should be implemented where there is evidence of a relationship between a patient's depression and physical health problem and/or where a patient's depression has not adequately responded to initial treatment(s).

Although there were robust findings for the efficacy of collaborative care in improving depression outcomes, there was a paucity of data concerning the effects on the physical health problem. In particular, very few studies reported measures of physical health outcomes, and where studies did report outcomes, the data were sparse. Given the interaction between depression and chronic physical health problems, the GDG considered this to be an important area for further research.

6.7 RECOMMENDATIONS

Effective delivery of interventions for depression

6.7.1.1 Where a patient's management is shared between primary and secondary care, there should be clear agreement between practitioners (especially the patient's GP) on the responsibility for the monitoring and treatment of that patient. The treatment plan should be shared with the patient and, where appropriate, with their family or carer³².

³²This recommendation has been taken from the first NICE clinical guideline (NICE, 2004a). The evidence for this recommendation has not been updated and any wording changes have been made for clarification only.

6.7.1.2 If a patient's chronic physical health problem restricts their ability to engage with a preferred psychosocial or psychological treatment for depression (see recommendations 7.5.1.5 to 7.5.1.9), consider alternatives in discussion with the patient, such as antidepressants (see recommendations 8.9.1.6 to 8.9.1.36) or delivery of psychosocial or psychological interventions by telephone if mobility or other difficulties prevent face-to-face contact.

Collaborative care

- 6.7.1.3 Consider collaborative care for patients with moderate to severe depression and a chronic physical health problem with associated functional impairment whose depression has not responded to initial high-intensity psychological interventions, pharmacological treatment or a combination of psychological and pharmacological interventions.
- 6.7.1.4 Collaborative care for patients with depression and a chronic physical health problem should normally include:
 - case management which is supervised and has support from a senior mental health professional
 - close collaboration between primary and secondary physical health services and specialist mental health services
 - a range of interventions consistent with those recommended in this guideline, including patient education, psychological and pharmacological interventions, and medication management
 - long-term co-ordination of care and follow-up.

Complex and severe depression

- 6.7.1.5 Practitioners providing treatment in specialist mental health services for patients with complex and severe depression and a chronic physical health problem should:
 - refer to the NICE guideline on the treatment of depression³³
 - be aware of the additional drug interactions associated with the treatment of patients with both depression and a chronic physical health problem (see recommendations 8.9.1.11 to 8.9.1.21)
 - work closely and collaboratively with the physical health services.

6.8 RESEARCH RECOMMENDATIONS

The Guideline Development Group has made the following recommendations for research, based on its review of evidence, to improve NICE guidance and patient care in the future.

³³NICE (2009).

6.8.1 The effects of collaborative care on physical health outcomes for patients with moderate to severe depression and a chronic physical health problem

What is the clinical and cost effectiveness of collaborative care with regard to physical health outcomes for people with moderate to severe depression and a chronic physical health problem?

Why this is important

There is a reasonable evidence base to support the use of collaborative care in people with moderate to severe depression and a chronic physical health problem. However, the evidence base regarding the effects of collaborative care on physical health outcomes is more limited. Improved depression care is thought to produce other health benefits, such as improved functioning and physical outcomes³⁴; this may be particularly significant for people with depression and a chronic physical health problem. This means that interventions that also improve physical health should result in substantial increases in utility and subsequently result in QALY gains. Furthermore, the ability to achieve such health gains can potentially reduce the population burden of illness and morbidity within healthcare budgets. There is an association between depression and increased use of medical services, and so it follows that improved treatment of depression could reduce medical expenditure, partially or fully offsetting the costs of treating the depression³⁵. The answer to this question has important practical implications for service delivery and resource allocation within the NHS.

This question should be answered using an RCT design that includes people with moderate to severe depression and a chronic physical health problem. In addition to depression-related outcomes, physical health outcomes such as general physical functioning and pain, as well as outcomes specifically related to the condition (such as haemoglobin A1c [HbA1c] for diabetes), should be assessed. These outcomes should reflect both observer-rated and patient-rated assessments of medium-term and long-term outcomes for at least 18 months. The study should also include an assessment of the acceptability and burden of treatment options and the impact of the intervention on the overall care system. It should be large enough to determine the presence or absence of clinically important effects using a non-inferiority design together with robust health outcome measures.

6.8.2 The effectiveness of physical rehabilitation programmes for patients with depression and a chronic physical health problem

What is the effectiveness of rehabilitation programmes for patients with depression and a chronic physical health problem in terms of improved mood?

³⁴Katon and colleagues (2006).

³⁵Simon and colleagues (2001).

Why this is important

Many patients with a chronic physical health problem undergo rehabilitation programmes. There is some suggestion in the literature that these have a beneficial effect on mental health. Understanding and/or enhancing the psychological benefits of these interventions has potentially important cost and service-design implications for the NHS. Given the large dataset that already exists, it is important to determine the potential effects of these programmes to date before embarking on any individual studies. The answer to this question has important practical implications for service delivery and resource allocation within the NHS.

This question should be answered by an individual patient meta-analysis. There is an existing evidence base showing that programmes specifically designed to treat depression (for example, psychosocial and pharmacological interventions in patients with a chronic physical health problem) are effective. However, many patients with a chronic physical health problem are also undertaking specifically designed rehabilitation programmes (for example, cardiac rehabilitation programmes after myocardial infarction). These interventions are multi-modal and reports indicate that they can have an impact on mental health outcomes, in particular depression. However, it is unclear what the size of this effect may be, which components of the intervention are effective and which specific patient populations may benefit. Therefore an individual patient meta-analysis to examine the impact of rehabilitation programmes on symptoms of depression in patients with a chronic physical health problem should be undertaken before any further research is conducted.

7 PSYCHOLOGICAL AND PSYCHOSOCIAL INTERVENTIONS FOR PEOPLE WITH DEPRESSION AND A CHRONIC PHYSICAL HEALTH PROBLEM

7.1 INTRODUCTION

Depression is one of several problems faced by people with a chronic physical health problem. The other problems include the symptoms of the physical illness itself (for example, pain and weakness), the consequent impairment of social and occupational functioning (for example, restricted mobility and prevention of valued activities), the changes in lifestyle necessitated by the illness or its treatment (for example, dietary restrictions and renal dialysis) and the side effects of medication. Depression in this context is significant because it can exacerbate the symptoms and disabling effects of the physical illness, but it is also potentially treatable. Successful treatment of depression may offer one of the few ways in which the health-related quality of life of people with a chronic physical health problem can be improved.

Non-pharmacological interventions are important for several reasons. Many people who are already taking medication for their physical illness are reluctant to take further drugs for depression. Some people are averse to the idea of taking anti-depressant drugs in any case and would prefer to be offered a treatment that helps them cope better with the effects of their illness and in which they can actively participate. This chapter reviews the efficacy for psychological and psychosocial interventions to treat depression in people with a chronic physical health problem. In addition, combination treatments (that is, psychological and pharmacological interventions) are also reviewed.

A range of psychological and psychosocial treatments for depression (including depression with a chronic physical health problem) have been shown to relieve the symptoms of depression and there is growing evidence that psychological and psychosocial therapies can help people recover from depression in the longer-term (NICE, 2009). People with depression often prefer psychological and psychosocial treatments to medication (Prins *et al.*, 2008) and value outcomes beyond symptom reduction that include positive mental health and a return to usual functioning (Zimmerman *et al.*, 2006). This chapter sets out how these therapies have emerged as evidence-based approaches and some of the contextual issues that are important in translating recommendations based on clinical research on groups of people to particular care plans for individuals presenting to the health service with depression and a chronic physical health problem. It is important to note the limitations of this available data for making recommendations about treatments, particularly when many

have been developed for people with depression but not with an accompanying physical health problem (see Pilling, 2008, for a fuller discussion of these issues).

Recommendations are made where there is robust evidence to support the effectiveness of an intervention. While a broad array of psychological and psychosocial therapies may be accessed by people seeking help with depression, for many established therapies and promising new developments there will be insufficient data to recommend them. However, absence of evidence does not mean evidence of absence. Just because an approach is not recommended here does not mean that it is not effective or that it should never be provided, rather that the question of efficacy has not yet been satisfactorily addressed to warrant a specific recommendation. In other cases a weak or limited evidence base may lead to a qualified or restricted recommendation. Where established therapies are not recommended, this does not necessarily mean that the withdrawal of provision from the NHS is endorsed but may suggest the need for further research to establish their effectiveness or otherwise.

The majority of available trials of psychological and psychosocial interventions have focused on the acute treatment of depression, usually of mild to moderate severity and usually of relatively recent onset. Several of the approaches considered below have shown greater efficacy than control conditions in such trials. However, with even the most effective treatments for depression, a substantial minority of patients do not respond adequately to treatment (both pharmacological and psychological), and of those who do, a substantial proportion relapse. This means that less than half of treated patients will achieve full remission and sustain it over a period of 2 years following treatment (for example, Hollon *et al.*, 2005). Unfortunately, there is a paucity of data on treatment interventions for this large proportion of patients with depressive symptoms that have persisted despite first-line treatments. The GDG therefore advises that therapists monitor therapy outcomes carefully so that alternative treatments can be offered where patients' depression does not respond or responds only partially to initial treatments.

It is also important to note that such patients with relapsing and persistent problems constitute a significant proportion of the work of psychological treatment services. In the research recommendations (see Section 7.6), priorities for further research are set out to establish more definitively which therapies work for which people, especially in enabling people's longer-term recovery, a pressing concern for many people who experience recurrent depression.

7.1.1 Increasing the availability of psychological and psychosocial therapies in healthcare settings

The first NICE guideline on depression (NICE, 2004a) has been influential in reshaping the types of psychological and psychosocial treatments available for people with depression, but it did not focus specifically on the needs of people with depression and a chronic physical health problem. Most notably there has been a recent increase in the accessibility of evidence-based therapies, in particular for people with common mental health disorders (Department of Health, 2007). Alongside the NICE guideline and

evidence base, a number of factors determine whether a psychological or psychosocial therapy becomes accessible in the NHS. First, public demand and expectation influence service commissioners. User groups have long advocated the need for psychological and psychosocial approaches and this has influenced commissioning at a national and regional level. The high direct and indirect costs associated with depression, and the suffering experienced by people with depression and their families and carers, have also been drivers. Psychological and psychosocial interventions, particularly high-intensity therapies that involve one-to-one therapy over longer periods of time, are resource intensive. The NHS, like all healthcare systems, has a finite limit on its resources and there is therefore an impetus to find therapies that are as cost effective as possible. This has been one of the drivers for the development of less intensive therapies as well as innovative delivery formats such as group-based work. Finally, there is greater understanding of how depression presents in the NHS and models of care and service delivery have been shaped accordingly (see Chapter 5).

7.1.2 Improving Access to Psychological Therapies initiative as an example of increasing the accessibility of established evidence-based therapies

The IAPT programme (Department of Health, 2007) seeks to support Primary Care Trusts in England in implementing NICE guidelines for people with depression and anxiety disorders (similar programmes are underway in Scotland and Northern Ireland). The goal is to alleviate depression and anxiety using NICE-recommended treatments and help people return to full social and occupational functioning. The development of IAPT was driven by an acknowledgement that the treatments NICE recommended were not as accessible as they should be and sought to redress this imbalance through a large investment of new training and service monies in the NHS.

The IAPT programme began in 2006 with demonstration sites in Doncaster and Newham focusing on improving access to psychological therapies services for adults of working age. In 2007, 11 further IAPT pathfinders began to explore the specific benefits of services to vulnerable groups. A national rollout of IAPT delivery sites is now underway and is scheduled to complete in 2013. It is expected that it will lead to large increases in the accessibility of evidence-based psychosocial and psychological treatments. The intention is to provide £340 million of additional funding to train 3,600 therapists and treat a further 45,000 patients per year. The initial focus of the programme is on high- and low-intensity psychological CBT-based interventions focused on new presentations to services and including the opportunity for self-referral. Many of those presenting to services will of course have chronic disorders and will, in the case of depression, require not just the treatment of the acute problems but also help with the prevention of relapse. It is expected that other interventions such as IPT will form part of the treatments offered by IAPT.

Another development from the first NICE guideline on depression (NICE, 2004a) is the stepped-care framework (see Chapter 5 for further details), which became the

organising principle for the provision of IAPT services. A related element of the organisation of psychological therapies in the IAPT programme is the distinction between high-intensity psychological interventions (that is, formal psychological therapies such as CBT, IPT or couples therapy provided by trained therapists) and low-intensity interventions such as, CCBT, physical activity and guided self-help, where a paraprofessional acts to facilitate or support the use of self-help materials and not to provide the therapy *per se*. This distinction between high- and low-intensity is adopted in this guideline and is the basis on which the sections of this chapter are organised.

7.1.3 Contextual factors that impact on clinical practice

Recommendations in this guideline are largely based on syntheses of trial data from groups of patients with depression; inevitably they make recommendations about the average patient. This approach is consistent with the approach taken in all clinical guidelines and set out in Chapter 1 of this guideline; that is, clinical guidelines are a guide for clinicians and not a substitute for clinical judgement, which often involves tailoring the recommendation to the needs of the individual. Unfortunately the relationship of factors that may guide the tailoring of clinical practice recommendations to individual needs, including the impact of such tailoring on outcomes, is poorly understood both for psychological interventions and pharmacological interventions (see Chapter 8). In the same way that RCTs can be critiqued, so too can some of the assumptions typically made in clinical practice (Kazdin, 2008). There is an increasing research literature addressing factors that can affect treatment choices and outcomes but the research has as yet produced little that directly relates to the outcome of psychosocial and psychological treatments for depression. It is beyond the scope of this chapter to review these in depth, but some of the key factors that may influence treatment decisions are discussed below. Interested readers can refer to several texts for a more detailed review, for example, Lambert and Ogles (2004) and Roth and Pilling (2009).

Patient factors

A broad array of patient factors that could potentially affect treatment choices have been considered, including demographics, marital status, social factors and culture, nature of depression, stage of change, expectations and preferences and experiences of previous treatment. In the main, few factors consistently predict treatment outcomes except chronicity and severity of depression, which point to reduced treatment effectiveness across treatment modalities (for example, Sotsky *et al.*, 1991).

Therapist factors

Several therapist factors that could potentially affect treatment have been considered, including demographics, professional background, training, use of supervision and competence. Two related aspects are dealt with below, namely the therapeutic alliance and therapist competence.

The therapeutic alliance

There are various definitions of the therapeutic alliance, but in general terms it is viewed as a constructive relationship between therapist and client, characterised by a positive and mutually respectful stance in which both parties work on the joint enterprise of change. Bordin (1979) conceptualised the alliance as having three elements comprising the relationship between therapist and patient: agreement on the relevance of the tasks (or techniques) employed in therapy, agreement about the goals or outcomes the therapy aims to achieve, and the quality of the bond between therapist and patient.

There has been considerable debate over the importance of the alliance as a factor in promoting change, with some commentators arguing that technique is inappropriately privileged over the alliance, a position reflected in many humanistic models where the therapeutic relationship itself is seen as integral to the change process, with technique relegated to a secondary role (for example, Rogers, 1951). The failure of some comparative trials to demonstrate differences in outcome between active psychological therapies (for example, Elkin, 1994) is often cited in support of this argument and is usually referred to as the 'dodo-bird hypothesis' (Luborsky *et al.*, 1975). However, apart from the fact that dodo-bird findings may not be as ubiquitous as is sometimes claimed this does not logically imply that therapy technique is irrelevant to outcome. Identifying and interpreting equivalence of benefit across therapies remains a live debate (for example, Ahn & Wampold, 2001; Stiles *et al.*, 2006) but should also include a consideration of cost effectiveness as well as clinical efficacy (NICE, 2008a).

Meta-analytic reviews report consistent evidence of a positive association of the alliance with better outcomes with a correlation of around 0.25 (for example, Horvath & Symonds, 1991; Martin *et al.*, 2000), a finding that applies across a heterogeneous group of trials (in terms of variables such as type of therapy, patient presentation, type of measures applied and the stage of therapy at which measures are applied). However, it is the consistency, rather than the size of this correlation, which is most striking, since a correlation of 0.25 would suggest it could account for only 6% of the variance in the outcome. Therefore it seems reasonable to debate the extent to which a good alliance is necessary for a positive outcome of an intervention, but clearly it is unlikely to be sufficient to account for the majority of the variance in the outcome.

Therapist competence

Studies of the relationship between therapist competence and outcome suggest that all therapists have variable outcomes, although some therapists produce consistently better outcomes (for example, Okiishi *et al.*, 2003). There is evidence that more competent therapists produce better outcomes (Barber *et al.*, 1996; Barber *et al.*, 2006; Kuyken & Tsivrikos, 2009). A number of studies have also sought to examine more precisely therapist competence and its relation to outcomes – that is, what is it that therapists do in order to achieve good outcomes? A number of studies are briefly reviewed here.

This section, which focuses mainly on CBT and depression, draws on a more extensive review of the area by Roth and Pilling (2009). In an early study, Shaw and

colleagues (1999a) examined competence in the treatment of 36 patients treated by eight therapists offering CBT as part of the National Institute of Mental Health in England trial of depression (Elkin *et al.*, 1989). Ratings of competence were made on the Cognitive Therapy Scale (CTS). Although the simple correlation of the CTS with outcome suggested that it contributed little to outcome variance, regression analyses indicated a more specific set of associations; specifically, when controlling for pretherapy depression scores, adherence and the alliance, the overall CTS score accounted for 15% of the variance in outcome. However, a subset of items on the CTS account for most of this association.

Some understanding of what may account for this association emerges from three studies by DeRubeis's research group (Brotman *et al.*, 2009; DeRubeis & Feeley, 1990; Feeley *et al.*, 1999). All of the studies made use of the Collaborative Study Psychotherapy Rating Scale (CSPRS; Hollon *et al.*, 1988), subscales of which contained items specific to CBT. On the basis of factor analysis the CBT items were separated into two subscales labelled 'cognitive therapy – concrete' and 'cognitive therapy – abstract'. Concrete techniques can be thought of as pragmatic aspects of therapy (such as establishing the session agenda, setting homework tasks or helping clients identify and modify negative automatic thoughts). Both DeRubeis and Feeley (1990) and Feeley and colleagues (1999) found some evidence for a significant association between the use of 'concrete' CBT techniques and better outcomes. (Further details can be found in the depression update guideline [NCCMH, 2010].)

Trepka and colleagues (2004) examined the impact of competence by analysing outcomes in Cahill and colleagues' (2003) study. Six clinical psychologists (with between 1 and 6 years' post-qualification experience) treated 30 patients with depression using CBT, with ratings of competence made on the CTS. In a completer sample (N=21) better outcomes were associated with overall competence on the CTS (r=0.47); in the full sample this association was only found with the 'specific CBT skills' subscale of the CTS. Using a stringent measure of recovery (a BDI score no more than one SD from the non-distressed mean), nine of the ten completer patients treated by the more competent therapists recovered, compared with four of the 11 clients treated by the less competent therapists. These results remained robust even when analysis controlled for levels of the therapeutic alliance.

Agreeing and monitoring homework is one of the set of 'concrete' CBT skills identified above. All forms of CBT place an emphasis on the role of homework because it provides a powerful opportunity for patients to test their expectations. A small number of studies have explored whether compliance with homework is related to better outcomes, although rather fewer have examined the therapist behaviours associated with better patient 'compliance' with homework itself. Kazantzis and colleagues (2000) report a meta-analysis of 27 trials of cognitive or behavioural interventions that contain data relevant to the link between homework assignment, compliance and outcome. In 19 trials patients were being treated for depression or anxiety; the remainder were seen for a range of other problems. Of these, 11 reported on the effects of assigning homework in therapy and 16 on the impact of compliance. The type of homework varied, as did the way in which compliance was monitored, though this was usually by therapist report. Overall there was a significant, although modest,

association between outcome and assigning homework tasks (r=0.36), and between outcome and homework compliance (r=0.22). While Kazantzis and colleagues (2000) indicate that homework has greater impact for patients with depression than anxiety disorders, the number of trials on which this comparison is made is small and any conclusions must therefore be tentative.

Bryant and colleagues (1999) examined factors leading to homework compliance in 26 depressed patients receiving CBT from four therapists. As in other studies, greater compliance with homework was associated with better outcome. In terms of therapist behaviours, it was not so much therapists' CBT-specific skills (such as skilfully assigning homework or providing a rationale for homework) that were associated with compliance, but ratings of their general therapeutic skills, and particularly whether they explicitly reviewed the homework assigned in the previous session. There was also some evidence that compliance was increased if therapists checked how the patient felt about the task being set and identified potential difficulties in carrying it out.

The focus of the research on both the alliance and therapist competence has been on high-intensity interventions, but it is reasonable to expect that they are potentially of equal importance in the effective delivery of low-intensity interventions.

7.2 REVIEW OF CLINICAL EVIDENCE FOR PSYCHOLOGICAL AND PSYCHOSOCIAL INTERVENTIONS

7.2.1 Introduction

This review includes all RCTs identified by a systematic search pertaining to the non-pharmacological treatment of depression in people with a chronic physical health problem. What distinguishes it from other, apparently similar, reviews is that its focus is solely on people with depression and, in most cases, an intervention that aims to relieve depression. Other systematic reviews have included RCTs of psychosocial interventions that aimed to prevent onset or complications of physical illness, improve adherence to medication and improve health-related quality of life (for example, Fekete *et al.*, 2007).

Current practice

At present there are several limitations to the treatment of depression in people with a chronic physical problem. First, depression is not sufficiently recognised in such people and therefore no treatment is offered. This may be a particular problem in a number of physical health settings and is described in Chapter 2 and addressed more fully in Chapter 5. Second, specialist treatment, such as that used in the treatments reviewed in this section, may not be available in some primary and secondary care, particularly acute, settings, although even here the position is changing (Royal College of Physicians & Royal College of Psychiatrists, 2003). Third, some people are unwilling to agree to specific treatment for depression because they do not believe that it will be effective.

Definition and aim of review

This review considered any psychological or psychosocial intervention (either alone or in combination with pharmacotherapy) aimed at treating depression in people with a chronic physical health problem. The review also considered interventions aimed at treating psychosocial stressors to ensure that all interventions aimed at treating people with depression and a chronic physical health problem were covered. The effects of focusing the intervention on depression, modifying the intervention to account for the chronic physical health problem and broadly targeting psychosocial stressors were explored *a priori* in a subgroup analysis. The review did not consider interventions with a primary aim of managing the chronic physical health problem as this is outside the scope of this guideline.

Studies met criteria for depression if participants had a diagnosis of depression or if they screened positive for depression on a recognised depression scale. Studies that did not report a diagnosis of depression or did not screen for depression but the treatment and control groups had a mean baseline depression score above the clinical cutoff on a recognised depression scale were also considered (see Table 29 for cut-offs used for each scale). However, studies were also included if they scored just below the cut-off criteria for mild depression because the GDG considered that these represented the category of subthreshold depressive symptoms associated with impaired health-related quality of life and increased healthcare costs in people with a chronic physical health problem (this is set out in Appendix 12). Previous reviews highlight

Table 29: Cut-off points for depression scales (adapted from Gilbody *et al.*, 2007; Pignone *et al.*, 2002)

| Scale | Cut-off points |
|-----------------------------|-----------------------|
| BDI 21 items | 13 |
| PHQ-9 9 items | 10 |
| GHQ 28 items 12 items | 5 3 |
| HADS-D | 8–10 |
| CES-D | 16 |
| GDS 30 item 15 items | 10 5 |
| Zung | 50 |

that the majority of studies of psychological and psychosocial interventions for people with a chronic physical health problem do not use a sample with an established diagnosis of depression and focus on other factors such as quality of life (for example, Fekete *et al.*, 2007). In order to include this potentially important evidence (and because of the evidence of increased poor functioning in people with subthreshold depressive symptoms and a chronic physical health problem), studies of interventions for subthreshold depressive symptoms and a chronic physical health problem were also considered. A sensitivity analysis was performed removing the studies that did not recruit participants for depression.

This review considered all comparisons, including other psychological, psychosocial or pharmacological interventions and control conditions such as standard care and waitlist. The outcomes of interest were depression, quality of life and physical health outcomes.

Definition of interventions

The following definitions of psychological and psychosocial interventions were adopted for the guideline.

Guided self-help

Guided self-help is defined as a self-administered intervention designed to treat depression, which makes use of a range of books or other self-help manuals based on an evidence-based intervention and designed specifically for the purpose. A health-care professional (or paraprofessional, for example, graduate or low-intensity workers in mental health) facilitates the use of this material by introducing, monitoring and reviewing the outcome of such treatment. This intervention would have no other therapeutic goal and would be limited in nature, usually no less than three contacts and no more than six.

Peer (self-help) support

Peer (self-help) support is defined as any intervention where a person (in groups or pairs) with a common condition (for example, a mental or physical disorder) or the families or carers of people with a common condition meet to provide emotional or practical support to each other. Typically there is no direct professional input to the group although there may be some limited psychoeducational input. Support can be individual or group based, although most interventions fall into the later category. Meetings can be open ended or time limited and generally follow a structure provided by a professional or patient support organisation.

Computerised cognitive behavioural therapy

CCBT is a form of CBT, which is delivered using a computer either via a CD-ROM, DVD or the internet. It can be used as the primary treatment intervention with minimal therapist involvement or as augmentation to a therapist-delivered programme where the introduction of CCBT supplements the work of the therapist. In the review for this guideline the focus is on CCBT as a primary intervention and not as a means of augmenting therapist-delivered treatment.

Physical activity

For the purposes of the guideline, physical activity is defined as a structured physical activity with a recommended frequency, intensity and duration when used as a treatment for depression. It can be undertaken individually or in a group. Physical activity may be divided into aerobic forms (training of cardio-respiratory capacity) and anaerobic forms (training of muscular strength/endurance and flexibility/co-ordination/relaxation) (American College of Sports Medicine, 1980). The aerobic forms of physical activity, especially jogging or running, have been most frequently investigated. In addition to the type of physical activity, the frequency, duration and intensity should be described.

Cognitive behavioural therapies

For the purpose of this review, cognitive behavioural therapies are defined as discrete, time-limited, structured psychological interventions, derived from the cognitive behavioural model of affective disorders and where the patient:

- works collaboratively with the therapist to identify the types and effects of thoughts, beliefs and interpretations on current symptoms, feelings states and/or problem areas
- develops skills to identify, monitor and then counteract problematic thoughts, beliefs and interpretations related to the target symptoms/problems
- learns a repertoire of coping skills appropriate to the target thoughts, beliefs and/or problem areas

This review also includes trials looking at group CBT, which emerged from the 'Coping With Depression' model (Lewinsohn *et al.*, 1984). This approach often has a strong psychoeducational component focused on teaching people techniques and strategies to cope with the problems that are assumed to be related to their depression.

Problem solving

Problem solving is a discrete, time-limited, structured psychological intervention, which focuses on learning to cope with specific problem areas and where therapist and patient work collaboratively to identify and prioritise key problem areas, to break problems down into specific, manageable tasks, problem solve, and develop appropriate coping behaviours for problems.

Interpersonal therapy

IPT is defined as a discrete, time-limited, structured psychological intervention, derived from the interpersonal model of affective disorders that focuses on interpersonal issues and where the therapist and patient:

- work collaboratively to identify the effects of key problematic areas related to interpersonal conflicts, role transitions, grief and loss, and social skills, and their effects on current symptoms, feelings states and/or problems
- seek to reduce symptoms by learning to cope with or resolve these interpersonal problem areas

Counselling

The British Association for Counselling and Psychotherapy (BACP) defines counselling as 'a systematic process which gives individuals an opportunity to explore, discover and clarify ways of living more resourcefully, with a greater sense of well-being'.

Psychodynamic psychotherapy

Psychodynamic psychotherapy is defined as a psychological intervention derived from a psychodynamic/psychoanalytic model, and where:

- Therapist and patient explore and gain insight into conflicts and how these are represented in current situations and relationships including the therapeutic relationship (for example, transference and counter-transference). This leads to patients being given an opportunity to explore feelings and conscious and unconscious conflicts, originating in the past, with a technical focus on interpreting and working through conflicts.
- Therapy is non-directive and recipients are not taught specific skills (for example, thought monitoring, re-evaluating, or problem-solving).

Group existential therapy

Group existential therapy is a model of group therapy that draws on both supportive-expressive and existential theory. It is a fixed term or open-ended form of therapy, usually for six to eight people. Groups tend to be disorder specific (for example, cancer) and focus on the development of a supportive network, grief, improving problem solving, coping, enhancing a sense of mastery over life and re-evaluating priorities for the future

Health education

This is defined as the provision of education and information regarding a physical health condition.

Relaxation training

This is defined as the provision of training in relaxation techniques such as progressive muscle relaxation (focusing attention on particular muscle groups and understanding the differences between tensing and relaxing the muscles).

Social support

This is defined as the provision of support and training to improve leisure experience with a focus on self-awareness and competency development.

7.2.2 Databases searched and inclusion/exclusion criteria

Study information for the databases searched and the inclusion/exclusion criteria can be found in Table 30. The search took a very inclusive approach, setting filters only for RCTs and the depression population. Therefore, to minimise the risk of missing

Table 30: Databases searched and inclusion/exclusion criteria for clinical evidence

| Electronic databases | CINAHL, CENTRAL, EMBASE, MEDLINE, PsycINFO |
|----------------------|---|
| Date searched | Database inception to March 2008 |
| Study design | RCT |
| Patient population | People with a chronic physical health problem and depression (sample either recruited for depression or the sample had a mean baseline score above clinical cut-off on a recognised depression scale) |
| Interventions | Any psychosocial intervention aimed at depression or psychosocial stressors |
| Outcomes | Depression, quality of life, physical health outcomes |

relevant references, no limits were contained in the search strategy concerning psychological and psychosocial interventions.

7.2.3 Studies considered³⁶

Forty-two trials met the eligibility criteria set by the GDG, providing data on 3,636 participants. Of these, all were published in peer-reviewed journals between 1984 and 2008. Fifty-three studies were excluded from the analysis. The most common reason for exclusion was that the population did not meet criteria for depression (further information about both included and excluded studies can be found in Appendix 18).

Of the 42 included trials, 24 recruited participants for depression and a chronic physical health problem; 18 did not recruit for depression but the treatment and control arms had a mean baseline depression score above the clinical cut-off on a recognised scale.

Regarding low-intensity psychosocial interventions, there were four trials on physical activity that met the eligibility criteria of the review and were compared with standard care. Three trials were found on peer (self-help) support and were all compared with standard care; of these three trials, two were also compared with group-based cognitive and behavioural interventions. There were three trials on self-help interventions that used cognitive and behavioural principles (two were individual-based and one was group-based). In addition, there was a self-help intervention based

³⁶Here and elsewhere in the guideline, each study considered for review is referred to by a study ID in capital letters (primary author and date of study publication, except where a study is in press or only submitted for publication, then a date is not used).

on a McMaster model of family functioning. There were three trials on health education versus standard care. Of these, two studies had additional psychosocial components added to the health education intervention. The review also found one trial on social support and one trial on relaxation training. These interventions were compared with standard care. The review did not find any included studies on CCBT. A full review of CCBT in the treatment of depression can be found in Chapter 7 of the depression guideline update (NCCMH, 2010), which updated the NICE Technology Appraisal 51 (2002).

For high-intensity interventions, there were eight trials in total on individual-based cognitive and behavioural therapies. Of these, five were compared with standard care, three were compared with counselling and one was compared with supportive psychotherapy. In total there were 11 trials on group-based cognitive and behavioural interventions. Of these trials, ten were compared with standard care and five were compared with other psychosocial interventions. Of the 11 trials, three were compared with health education and two were compared with peer (self-help) support. Four trials on IPT were included: two comparing IPT with standard care and one comparing IPT with enhanced standard care. One further study compared IPT with individual-based cognitive and behavioural interventions and supportive psychotherapy. One trial looked at counselling versus standard care. There was one trial on problem solving, one trial on supportive psychotherapy and there were three trials on group existential therapy.

In addition, the review found a total of four studies that looked at psychological and psychosocial interventions in combination with pharmacological treatment compared with psychological and psychosocial interventions alone. Of these studies one also looked at psychological and psychosocial interventions in combination with pharmacological treatment compared with medication alone. The same study also explored psychological interventions alone versus medication alone.

7.2.4 Clinical evidence for physical activity

Summary study characteristics of the included studies for physical activity are in Table 31 with full details in Appendix 18, which also includes details of excluded studies.

One study in the review recruited participants for depression and a chronic physical health problem (SIMS2009). The treatment and comparison arm in one study met minimal clinical cut-off for depression on a recognised scale at baseline (KOUKOUVOU2004). Two studies were just below the clinical cut-off for depression (COURNEYA2007, LAI2006).

Three of the interventions were primarily aimed at reducing depression (COUR-NEYA2007, LAI2006, SIMS2009) and one focused on reducing psychosocial stressors and improving quality of life (KOUKOUVOU2004). All interventions included supervised physical activity; two involved both aerobic physical activity and resistance training (KOUKOUVOU2004, SIMS2009) and one involved aerobic physical activity only (LAI2006). In COURNEYA2007 there were two physical activity

Table 31: Summary study characteristics of trials of physical activity

| | Physical activity versus standard care |
|---------------------------------|---|
| No. trials (total participants) | 4 RCTs (N = 167) |
| Study ID | (1) COURNEYA2007* (2) KOUKOUVOU2004 (3) LAI2006* (4) SIMS2009 |
| Physical health problem | (1) Cancer(2) Cardiovascular disease(3)–(4) Stroke |
| Baseline severity (mean) | (1) CES-D mean ~13.50; SD ~9.87 (2) BDI mean ~18.4; SD ~4.88 (3) GDS mean ~3.6; SD ~2.75 (4) CES-D mean ~19.35; SD ~8.18 CES-D: overall mean ~16.43; SD ~9.03 |
| Average age | 53 years |
| Length of treatment | (1) 12 weeks (2) 6 months (3) 12 weeks (4) 10 weeks |
| Frequency of sessions | Two to four sessions per week (all studies) |
| Duration of sessions | (1)–(2) Up to 1 hour (3)–(4) No information |
| Length of follow-up | (1) 6 months (2)–(3) End of treatment (4) 6 months |

^{*}Below clinical cut-off on a depression scale.

intervention arms, one of which involved aerobic training alone and the other involved resistance training alone; in this review the two groups were combined. The intervention in SIMS2009 involved group-based physical activity and in KOUKOU-VOU2004 the intervention involved other individual- and group-based physical activity. In LAI2006 individual-based physical activity was delivered, but it was not clear what the mode of delivery was in COURNEYA2007.

The three physical activity interventions were compared with standard care for the physical health problem where there was potential for referral to, or treatment by,

a mental health service (LAI2006, COURNEYA2007, SIMS2009). For KOUKOU-VOU2004, no further information was provided other than the study used a control condition.

The outcomes included were self-report outcomes on depression (including BDI [KOUKOUVOU2004], CES-D [COURNEYA2007, SIMS2009] and GDS [LAI2006]), quality of life (COURNEYA2007, LAI2006, KOUKOUVOU2004) and physical health outcomes (KOUKOUVOU2004).

The summary evidence profile is presented in Table 32. The full evidence profiles and associated forest plots can be found in Appendix 21 and Appendix 19, respectively.

The review found physical activity to have a moderate effect compared with standard care (SMD = -0.58; -1.20 to 0.05) on depression at end of treatment. There was also a moderate effect on quality of life at end of treatment (SMD = -0.62; -1.28 to 0.03). The effect estimates for both outcomes were of borderline statistical significance.

Table 32: GRADE evidence profile for physical activity versus standard care

| Outcomes | No. of participants (studies) | Quality of the evidence (GRADE) | Effect estimate |
|--|-------------------------------|---------------------------------------|------------------------------|
| Depression (end of treatment) | 361 | ⊕⊕OO | SMD -0.58 |
| | (3) | low ^{1,2} | (-1.2 to 0.05) |
| Depression (end of treatment: change score) | 164 | ⊕⊕OO | SMD -0.29 |
| | (3) | low ^{1,2} | (-0.6 to 0.03) |
| Non-remission (below cut-off) | 139 | ⊕⊕OO | RR 0.64 |
| | (2) | low ^{1,2} | (0.31 to 1.3) |
| Non-remission (below cut-off: 6-month follow-up) | 125 | ⊕⊕⊕O | RR 0.4 |
| | (2) | moderate ² | (0.23 to 0.69) |
| Quality of life (end of treatment) | 361 | ⊕⊕OO | SMD -0.62 |
| | (3) | low ^{1,2} | (-1.28 to 0.03) |
| Physical health outcomes (end of treatment) – Resting heart rate (beats per minute) | 26 (1) | ⊕⊕⊕O moderate ³ | SMD -0.58 (-1.39 to 0.23) |

 $^{^{1}}I^{2} > 50\%$.

²Population just below clinical cut-off for depression (for some studies).

³Sparse data.

7.2.5 Clinical evidence for peer (self-help) support

Summary study characteristics of the included studies for peer (self-help) support are in Table 33 with full details in Appendix 18, which also includes details of excluded studies.

Two trials recruited participants for depression and a chronic physical health problem (KELLY1993, EVANS1995). One trial did not recruit participants for depression,

Table 33: Summary study characteristics of trials of peer (self-help) support

| | Peer (self-help) support versus standard care | Peer (self-help) support versus group-based CBT |
|---------------------------------|---|--|
| No. trials (total participants) | 3 RCTs (N = 191) | 2 RCTs (N = 89) |
| Study IDs | (1) EVANS1995 (2) KELLY1993 (3) SIMONI2007 | (1) EVANS1995 (2) KELLY1993 |
| Physical health problem | (1) Cancer (2)–(3) HIV | (1) Cancer (2) HIV |
| Baseline severity: mean (SD) | (1) CES-D mean ~28.45; SD ~7.70 (2) CES-D mean ~29.55; SD ~7.55 (3) CES-D mean ~19.75; SD ~11.80 CES-D overall mean ~25.92; SD ~9.02 | (1) CES-D mean ~28.10; SD ~7.90 (2) CES-D mean ~27.55; SD ~7.90 CES-D overall mean ~27.83; SD ~7.90 |
| Average age | 43.7 years | 44.0 years |
| Length of treatment | (1)–(2) 8 weeks (3) 12 weeks | (1)–(2) 8 weeks |
| Frequency of sessions | (1)–(2) 1 session per week (3) 1 session every 2 weeks | (1)–(2) 1 session per week |
| Duration of sessions | (1)–(2) 1 hour (3) 1.5 hours | (1) 1 hour (2) 1.5 hours |
| Longest length of follow-up | (1) 6 months (2)–(3) 3 months | (1) 6 months (2) 3 months |

but the treatment and comparison arms met minimum criteria for depression at baseline on a recognised scale (SIMONI2007).

The peer (self-help) support interventions included in this review were primarily aimed at reducing the psychosocial stressors associated with the chronic physical health problem. Participants were encouraged to share their feelings associated with having a chronic physical health problem, and members chose different topics to be discussed at group meetings. While KELLY1993 and EVANS1995 focused on the experience of sharing among the group as a whole, SIMONI2007 placed emphasis on assigning members to one peer.

All of the studies compared peer (self-help) support with standard care. In standard care there was potential for participants to be referred to, or be treated by, a mental health service (EVANS1995, KELLY1993, SIMONI2007). EVANS1995 and KELLY1993 also compared peer (self-help) support with group-based cognitive and behavioural interventions.

All studies used the CES-D self-report outcome as a measure of depression. Only one study reported physical health outcomes (SIMONI2007) and no studies reported health-related quality of life measures.

The summary evidence profile is presented in Table 34 and Table 35. The full evidence profiles and associated forest plots can be found in Appendix 21 and Appendix 19, respectively.

The review found peer (self-help) support to have a small and statistically significant effect on depression at end of treatment compared with standard care for people

Table 34: GRADE evidence profile for peer (self-help) support versus standard care

| Outcomes | No. of participants (studies) | Quality of the evidence (GRADE) | Effect estimate |
|--|-------------------------------|---------------------------------------|-------------------------------|
| CES-D (end of treatment) | 191 (3) | ⊕⊕⊕O moderate ¹ | SMD -0.32 (-0.62 to -0.03) |
| CES-D (6-month follow-up) | 202 (3) | ⊕⊕⊕O moderate ¹ | SMD -0.19 (-0.74 to 0.37) |
| Physical health outcomes: HIV-1 RNA viral load (end of treatment) | 123 (1) | ⊕⊕⊕O moderate ^{2,3} | SMD 0.26 (-0.09 to 0.62) |
| Physical health outcomes: HIV-1 RNA viral load (3-month follow-up) | 118 (1) | ⊕⊕⊕ O moderate ^{2,3} | SMD 0.17 (-0.2 to 0.53) |

 $^{^{1}}I^{2} > 50\%$.

²Compatible with benefit and no benefit.

³Sparse data.

Outcomes No. of **Quality of** Effect estimate participants the evidence (studies) (GRADE) Depression (end of 89 $\Theta \oplus \Theta O$ SMD - 0.23moderate¹ treatment) (2) (-0.66 to 0.20) $\oplus\oplus\oplus$ Depression (6-month 92 SMD - 0.34moderate1 follow-up) (2) (-0.76 to 0.08)

Table 35: GRADE evidence profile for peer (self-help) support versus groupbased cognitive and behavioural intervention

with depression and a chronic physical health problem as measured by the CES-D (SMD = -0.32; -0.62 to -0.03; WMD = -4.50; -7.30 to -1.30).

A sensitivity analysis was performed removing one study (SIMONI2007) that did not recruit participants for depression and a chronic physical health problem, but the treatment and comparison groups of which had a mean baseline depression score above the clinical cut-off on a recognised depression scale. The review found that for participants recruited for depression and a chronic physical health problem, peer (self-help) support had a large effect on depression (as measured by the CES-D) at end of treatment (SMD = -0.93; -1.39 to -0.48; WMD =-8.33; -11.94 to -4.78).

In the comparison of peer (self-help) support with group based cognitive and behavioural intervention there was a small effect on depression at end of treatment in favour of peer (self-help) support (SMD = -0.23; -0.66 to 0.20; WMD = -2.47; -6.46 to 1.53). However, this effect was statistically non-significant. The results at follow-up were consistent with the results at end of treatment (SMD = -0.34; -0.76 to 0.08; WMD = -4.48; -10.11 to 1.14).

7.2.6 Clinical evidence for guided self-help based on cognitive and behavioural principles

Summary study characteristics of the included studies for guided self-help based on cognitive and behavioural principles are in Table 36 with full details in Appendix 18, which also includes details of excluded studies.

Three self-help interventions based on cognitive and behavioural principles were included in the review (BARTH2005, BRODY2006, LANDREVILLE1997); two were individual-based self-help (BARTH2005, LANDREVILLE1997) and one was group-based self-help (BRODY2006). Two were compared with standard care (BARTH2005, LANDREVILLE1997). The standard care arm provided the potential for participants to receive treatment from mental health services. BRODY2006 collapsed standard care and an audiotape health education group as there were no differences between the groups.

¹Compatible with benefit and no benefit.

Table 36: Summary study characteristics of trials of guided self-help based on cognitive and behavioural principles

| | Guided self-help based on cognitive and behavioural principles versus standard care |
|---------------------------------|---|
| No. trials (total participants) | 3 RCTS (N =103) |
| Study IDs | (1) BARTH2005 (2) BRODY2006 (3) LANDREVILLE1997 |
| Physical health problem | (1) Cardiovascular disease(2) Older adults with macular degeneration(3) Older adults with functional impairment |
| Baseline severity: mean (SD) | (1) BDI mean ~20.14; SD ~5.91 (2) GDS-15 mean ~7.65, SD ~2.27 (3) BDI mean ~20.73; SD ~9.30 BDI overall mean ~20.43; SD ~7.61 |
| Average age | 57 years |
| Length of treatment | (1) 4 weeks (2) 6 weeks (3) 4 weeks |
| Frequency of session | (1)–(2) Not reported (3) 1 session per week |
| Duration of sessions | (1) 50 minutes (2) Not reported (3) 15 minutes |
| Length of follow-up | (1)–(3) None |

In two of the studies participants were recruited for depression (BARTH2005, LANDREVILLE1997). In BRODY2006 a subset of participants who completed treatment and who had depression at baseline were analysed. The outcome of depression reported in the study was the self-report measures of the BDI (BARTH2005, LANDREVILLE1997) and the GDS (LANDREVILLE1997). The observer-rated HDRS was also reported (BARTH2005). LANDREVILLE1997 also reported physical health outcomes.

In addition to the three self-help interventions based on cognitive and behavioural principles, the review found one self-help intervention based on the McMaster model of family functioning (STEIN2007) that was compared with no further treatment for

Table 37: GRADE evidence profile for guided self-help based on cognitive and behavioural principles versus standard care

| Outcomes | No. of participants (studies) | Quality of the evidence (GRADE) | Effect estimate |
|--|-------------------------------|---------------------------------------|------------------------------|
| Depression (end of treatment) | 103 (3) | ⊕⊕⊕O moderate¹ | SMD -0.40 (-0.79 to 0.00) |
| Physical health outcome – Visual Functioning Questionnaire | 32 (1) | ⊕⊕OO low ^{1,2, 3} | SMD -0.44 (-1.16 to 0.29) |

¹Only looked at subgroup of depression (in one study); original sample not stratified for depression.

depression. This study recruited participants for depression who also had HIV. The outcomes of depression reported in the study were the dichotomous outcomes of non-remission and non-response as assessed by the BDI.

The summary evidence profile is presented in Table 37. The full evidence profiles and associated forest plots can be found in Appendix 21 and Appendix 19, respectively.

Guided self-help based on cognitive and behavioural principles compared with control had a moderate and marginally statistically non-significant effect on depression at end of treatment (SMD = -0.40; -0.79 to 0.00).

A self-help intervention based on the McMaster model of family functioning found no effect on depression as measured by non-response (RR = 1.03; 0.84 to 1.26) and non-remission (RR = 0.97; 0.79 to 1.19).

7.2.7 Clinical evidence for health education

Summary study characteristics of the included studies for health education are in Table 38 with full details in Appendix 18, which also includes details of excluded studies.

The review found three trials on health education. One trial compared health education with standard care for the physical health problem (HECKMAN2007) and two trials compared health education plus additional psychosocial components with standard care (BALFOUR2006, CLARK2003). HECKMAN2007 did not recruit participants for depression, but the treatment and standard care arm had a mean baseline depression score that met clinical cut-off. BALFOUR2006 did not recruit participants for depression but reported outcomes for a subgroup with depression.

²Sparse data.

³Effect compatible with benefit and no benefit.

Table 38: Summary study characteristics of trials of health education

| | Health education versus standard care | Health education plus additional psychosocial components versus standard care |
|---------------------------------|---------------------------------------|--|
| No. trials (total participants) | 1 RCT (N = 160) | 2 RCTs (N = 89) |
| Study IDs | HECKMAN2007 | (1) BALFOUR2006 (2) CLARK2003* |
| Physical health problem | HIV | (1) HIV (2) Stroke |
| Baseline severity: mean (SD) | BDI mean ~22.10; SD 1.10 | (1) CES-D mean ~29.75; SD 7.90 (2) GDS mean ~3.85; SD ~2.75 |
| Average age | 43 years | 56 years |
| Length of treatment | 8 weeks | (1) 4 weeks (2) 20 weeks |
| Frequency of sessions | 1 session per week | (1) 1 session per week (2) 3 sessions over 5 months |
| Duration of sessions | 1.5 hours | (1)–(2) Up to 1.5 hours |
| Longest length of follow-up | 8 months | None |

^{*}Below clinical cut-off for depression.

The treatment and comparison arm in CLARK2003 scored just below the minimal cut-off for depression. The outcomes reported and extracted were self-report measures of depression including the BDI (CLARK2003, HECKMAN2007) and CES-D (BALFOUR2006); one study reported quality of life (CLARK2003).

Health education compared with standard care (see Table 39) had a small but statistically non-significant effect on depression at end of treatment as measured by the BD1-21 item (SMD = -0.26; -0.58 to 0.06; WMD = -1.64; -3.60 to 0.32); this is based on one study. This effect was diminished at 8-month follow-up (SMD = 0.00; -0.34 to 0.35; WMD = 0.03; -2.34 to 2.40). Similarly, health education with additional psychosocial components had a small and statistically non-significant effect on depression at end of treatment (SMD = -0.24; -0.66 to 0.18).

Table 39: GRADE evidence profile for health education versus standard care

| Outcomes | No. of participants (studies) | Quality of the evidence (GRADE) | Effect estimate |
|--------------------------------|-------------------------------|---------------------------------------|-----------------|
| Depression (end of treatment) | 160 | ⊕⊕OO | SMD -0.26 |
| | (1) | low ^{1,2} | (-0.58 to 0.06) |
| Depression (8-month follow-up) | 130 | ⊕⊕OO | SMD 0.00 |
| | (1) | low ^{1,2} | (-0.34 to 0.35) |

¹Data from only one study.

7.2.8 Clinical evidence for relaxation training

The review found one study on relaxation training, delivered over 12 weeks and compared with an active control (YU2006). The participants, who had cardiovascular disease, were not recruited for depression, but the treatment and control groups had mean baseline depression scores above clinical cut-off on the HADS (M ~12.18; SD ~3.61). Depression was measured using the HADS and quality of life was measured using the Chronic Heart Failure Questionnaire. No other relevant outcomes were reported. Full details of this study can be found in Appendix 18.

The study found relaxation training to have a small and statistically significant effect on depression (see Table 40) at end of treatment compared with an active control (SMD -0.37; -0.73 to -0.01). There was a similar effect for quality of life, but this was not statistically significant (SMD -0.24; -0.56 to 0.08). The full evidence profiles and associated forest plots can be found in Appendix 21 and Appendix 19, respectively.

Table 40: GRADE evidence profile for relaxation training versus active control

| Outcomes | No. of participants (studies) | Quality of the evidence (GRADE) | Effect estimate |
|------------------------------------|-------------------------------|---------------------------------------|------------------|
| Depression (end of treatment) | 121 | ⊕⊕OO | SMD -0.37 |
| | (1) | low ¹² | (-0.73 to -0.01) |
| Quality of life (end of treatment) | 121 | ⊕⊕OO | SMD -0.24 |
| | (1) | low ^{1,2} | (-0.56 to 0.08) |

¹Data from only one study.

²Confidence intervals compatible with benefit and no benefit.

²Confidence intervals compatible with benefit and no benefit.

| Outcomes | No. of participants (studies) | Quality of the evidence (GRADE) | Effect estimate |
|------------------------------------|-------------------------------|---------------------------------------|------------------|
| Quality of life (end of treatment) | 56 | ⊕⊕OO | SMD -0.67 |
| | (1) | low¹ | (-1.21 to -0.13) |

Table 41: GRADE evidence profile for social support versus standard care

7.2.9 Clinical evidence for social support

The review found one study on social support (DESR0SIERS2007). The intervention was compared with standard care for the physical health problem (stroke) where participants were visited at home by a researcher for a similar number of visits as the treatment group. The participants were not recruited for depression, but the treatment and standard care group had a mean baseline depression score that met clinical cutoff on the CES-D (M ~17.40). The outcomes reviewed were the CES-D and quality of life. Full details of this study can be found in Appendix 18.

Social support compared with standard care had a moderate and statistically significant effect (see Table 41) on depression at end of treatment as measured by the CES-D (SMD = -0.67; -1.21 to -0.13; WMD = -4.90; -8.71 to -1.09). The full evidence profiles and associated forest plots can be found in Appendix 21 and Appendix 19, respectively.

7.2.10 Clinical evidence for high-intensity cognitive and behavioural interventions

Individual-based high-intensity cognitive and behavioural interventions Summary study characteristics of the included studies for individual-based cognitive behavioural interventions are in Table 42 with full details in Appendix 18, which also includes details of excluded studies.

Of the seven trials on individual-based cognitive and behavioural interventions, five recruited participants for depression and a chronic physical health problem (ADDOLORATO2004, BROWN1993, MOHR2000, MOHR2005, SAVARD2006); two did not recruit participants for depression, but the treatment and comparison arm had a mean baseline score that met clinical cut-off for depression on a recognised scale (FOLEY1987, MANNE2007).

Two of the interventions included in the review were aimed at treating depression (BROWN1993, MOHR2005), three were aimed at treating depression and were modified for the chronic physical health problem (ADDOLORATO2004, MOHR2000, SAVARD2006), and the remaining two were aimed at reducing the impairment of psychosocial stressors (FOLEY1987, MANNE2007).

¹One study with a small sample size.

Table 42: Summary study characteristics of trials of individual-based cognitive and behavioural interventions

| | Individual-based cognitive and behavioural interventions versus standard care | Individual-based cognitive and behavioural interventions versus counselling |
|---------------------------------|--|---|
| No. trials (total participants) | 5 RCTs (N = 404) | 3 RCTs (404) |
| Study IDs | (1) ADDOLORATO2004(2) FOLEY1987(3) MANNE2007(4) MOHR2000(5) SAVARD2006 | (1) BROWN1993 (2) MANNE2007 (3) MOHR2005 |
| Baseline severity: mean (SD) | (1) POMS-D did not report baseline Zung scores (2) BDI mean ~23.05; SD ~14.00 (3) BDI mean ~13.01; SD ~8.46 (4) POMS-D mean ~30.50; SD ~12.25 (5) BDI mean ~20.62; SD ~6.27 BDI overall mean ~18.89; SD ~9.58 POMS-D overall mean ~30.5; SD ~12.25 | (1) BDI mean ~14.66; SD ~6.55 (2) BDI mean ~13.99; SD ~8.46 (3) BDI mean ~27.66; SD 7.85 BDI overall mean ~14.33; SD ~7.70 |
| Physical health problem | (1) Coeliac disease(2) Multiple sclerosis(3) Cancer(4) Multiple sclerosis(5) Cancer | (1) Cardiovascular disease(2) Cancer(3) Multiple sclerosis |
| Average age | 42.6 years | 50 years |
| Length of treatment | 7 weeks (average) | 12 weeks (average) |
| Frequency of sessions | (1) 1 session per fortnight(2) 1 session per week(3) Not reported(4)–(5) 1 session per week | (1)–(3) 1 session per week |

Continued

Table 42: (Continued)

| | Individual-based cognitive and behavioural interventions versus standard care | Individual-based cognitive and behavioural interventions versus counselling |
|----------------------|--|--|
| Duration of sessions | (1)–(2) Not reported (3)–(4) Up to 1 hour (5) Up to 1.5 hours | (1)–(3) Up to 1 hour |
| Length of follow-up | (1) End of treatment (2) End of treatment (3) 6 months (4) End of treatment (5) End of treatment | (1) 3, 9 and 15 months (2) 3 and 6 months (3) 12 months |

For individual-based cognitive and behavioural interventions, five studies compared the treatment with standard care where participants could potentially be referred to mental health services and receive treatment for depression (ADDO-LORATO2004, FOLEY1987, MANNE2007, MOHR2000, SAVARD2006). For example, the comparison group in MANNE2007 received standard psychosocial care, which could have involved a referral to a psychiatrist or psychologist by their physician. In MOHR2000, the comparison group involved standard care through their patient's health maintenance organisation; one patient was on antidepressant medication and another was attending ongoing weekly psychotherapy.

Three studies compared individual-based cognitive and behavioural interventions with counselling (BROWN1993, MANNE2007, MOHR2005).

Two studies reported depression outcomes using the HAM-D (SAVARD2006, MOHR2005). The remaining studies reported depression using self-report measures: five used the BDI (FOLEY1987, MANNE2007, SAVARD2006, BROWN1993, MOHR2005) and one used the Profile of Mood States – Depression Subscale (POMS-D) (MOHR2000). One study reported physical health outcomes (SAVARD2006) and one study reported quality of life (SAVARD2006).

The summary evidence profile for individual-based cognitive behavioural interventions versus standard care is presented in Table 43 and versus counselling in Table 44. The full evidence profiles and associated forest plots can be found in Appendix 21 and Appendix 19, respectively.

The review found that for people with depression and a chronic physical health problem, individual-based cognitive and behavioural interventions had a moderate and statistically significant effect on depression (ranging from subthreshold depressive symptoms to mild depression) at end of treatment when compared with standard care (SMD = -0.55; -0.97 to -0.13). Similar results were found for non-remission, but the results were not statistically significant and were based on one study (RR = 0.63; 0.23 to 1.71). The quality of evidence was moderate as the heterogeneity for the main

Table 43: GRADE evidence profile for individual-based cognitive and behavioural interventions versus standard care

| Outcomes | No. of participants (studies) | Quality of the evidence (GRADE) | Effect estimate |
|--|-------------------------------|---------------------------------------|--------------------------|
| Depression (end of treatment) | 338 | ⊕⊕⊕O | SMD -0.55 |
| | (4) | moderate ¹ | (-0.97 to -0.13) |
| Non-remission | 66 | ⊕⊕⊕O | RR 0.63 |
| (below cut-off) | (1) | moderate ² | (0.23 to 1.71) |
| Depression | 233 | ⊕⊕⊕O | SMD -0.07 |
| (6-month follow-up) | (1) | moderate ² | (-0.33 to 0.18) |
| Quality of life (end of treatment) | 37 | ⊕⊕⊕O | SMD 0.00 |
| | (1) | moderate ^{2,3} | (-0.65 to 0.65) |
| Physical health outcome – cluster of differentiation 4 (CD4) cell count | 37 (1) | ⊕⊕O moderate ^{2,3} | -0.09 (-0.74 to 0.56) |

 $^{^{1}}I^{2} = 56.4\%.$

Table 44: GRADE evidence profile for individual-based cognitive and behavioural interventions versus counselling

| Outcomes | No. of participants (studies) | Quality of the evidence (GRADE) | Effect estimate |
|---|-------------------------------|---------------------------------------|-----------------|
| Depression (end of treatment) | 364 | ⊕⊕⊕O | SMD -0.23 |
| | (2) | moderate ¹ | (-0.62 to 0.17) |
| Depression (change score: end of treatment) | 40 | ⊕⊕⊕O | SMD 0.30 |
| | (1) | moderate² | (-0.32 to 0.92) |
| Physical health – CD4 cell count | 26 | ⊕⊕⊕O | SMD 0.34 |
| | (1) | moderate² | (-0.44 to 1.11) |

¹Compatible with benefit and no benefit.

²Sparse data.

³Compatible with benefit and no benefit.

²Sparse data.

outcome measure of depression was just above 50%. A sensitivity analysis was performed, removing those studies that did not recruit participants for depression. This increased the effect size for depression at end of treatment from a moderate to large effect (SMD = -0.84; -1.34 to -0.34).

There was a small difference in effect size between individual-based cognitive and behavioural interventions and counselling for depression at end of treatment (SMD = -0.23; -0.62 to 0.17) in favour of individual-based cognitive and behavioural interventions; however, this difference was statistically non-significant. At a follow-up of up to 6 months, this difference was reduced (SMD = -0.01; 0.23 to 0.22); however, it still remained statistically non-significant.

In one study (BROWN1994), only a change score could be calculated because there were statistically significant differences in depression scores at baseline between the two intervention groups. This study was therefore analysed separately, and there was a small but statistically non-significant difference in effect size between the two interventions in favour of counselling (SMD = 0.34; -0.44 to 1.11; WMD = 2.70; -2.79 to 8.19).

In addition, there was one trial on individual-based cognitive and behavioural interventions versus supportive psychotherapy (MARKOWITZ1998). This study found no statistically significant differences between the two treatments. However, the direction of benefit was slightly in favour of supportive psychotherapy for depression at end of treatment (SMD = 0.16; -0.39 to 0.71)

Group-based cognitive and behavioural interventions

Summary study characteristics of the included studies for group-based cognitive and behavioural interventions are in Table 45 with full details in Appendix 18, which also includes details of excluded studies.

Of the 11 studies of group-based cognitive and behavioural interventions, eight recruited participants for depression and a chronic physical health problem (CHES-NEY2003, DAVIS1984, EVANS1995, HECKMAN2007, KUNIK2008, LARCOMBE1984, LUSTMAN1998, KELLY1993); the other three studies did not. However, the treatment and control arms in LII2007 had a mean baseline depression score that met clinical cut-off on a recognised scale and in ANTONI2006 and HENRY2007 the groups scored just below the minimal cut-off for caseness on the BDI.

Six of the studies included an intervention that was aimed at treating depression (DAVIS1984, EVANS1995, KELLY1993, KUNIK2008, LARCOMBE1984, LUST-MAN1998). In one study the intervention was aimed at treating depression and was modified for the chronic physical health problem (LII2007). The remaining four studies included an intervention aimed more broadly at reducing psychosocial stressors (ANTONI2006, CHESNEY2003, HECKMAN2007, HENRY2007).

In eight studies, group-based cognitive and behavioural interventions were compared with standard care (CHESNEY2003, DAVIS1984, EVANS1995, HENRY1997, HECKMAN2007, KELLY1993, LARCOMBE1984, LII2007). One trial delivered medication adherence training to both the treatment and control condition (ANTONI2006) and another delivered a diabetes education programme for both

Table 45: Summary study characteristics of trials of group-based cognitive and behavioural interventions

| | and benavioural interventions | | | |
|---------------------------------|---|--|--|--|
| | Group-based cognitive and behavioural interventions versus standard care | Group-based cognitive and behavioural interventions versus other psychosocial interventions | | |
| No. trials (total participants) | 10 RCTs (N = 632) | 5 RCTs (N = 465) | | |
| Study IDs | (1) ANTONI2006* (2) CHESNEY2003 (3) DAVIS1984 (4) EVANS1995 (5) HECKMAN2007 (6) HENRY1997* (7) KELLY1993 (8) LARCOMBE1984 (9) LII2007 (10) LUSTMAN1998 | (1) CHESNEY2003 (2) EVANS1995 (3) HECKMAN2007 (4) KELLY1993 (5) KUNIK2008 | | |
| Comparator | (1)–(10) Standard care | (1) Health education (2) Peer (self-help) support (3) Health education (4) Peer (self-help) support (5) Health education | | |
| Baseline severity | (1) BDI mean ~12.00; SD ~8.60 (2) CES-D mean ~17.40; SD ~9.40 (3) BDI DAVIS1984: M ~20.75; SDs not reported (4) CES-D mean ~28.10; SD ~7.90 (5) BDI mean ~22.51; SD ~10.30 (6) BDI* mean ~12.22; SD ~3.69 (7) CES-D mean ~29.20; SD ~7.75 (8) BDI mean ~28.22; SD ~7.16 | (1) CES-D overall mean ~16.80; SD ~9.55 (2) CES-D overall mean ~28.10; SD ~7.90 (3) BDI overall mean~ 22.94; SD ~ 10.81 (4) CES-D overall mean ~27.55; SD ~7.90 (5) BDI overall mean ~22.28; SD ~12.29 BDI overall mean ~22.61; SD ~11.51 CES-D overall mean ~24.15; SD ~8.45 | | |

Continued

Table 45: (Continued)

| | Group-based cognitive and behavioural interventions versus standard care | Group-based cognitive and behavioural interventions versus other psychosocial interventions |
|----------------------|---|--|
| | (9) BDI mean ~14.04; SD ~9.41 (10) BDI mean ~23.00; SD ~8.50 | |
| | BDI overall mean ~18.96; SD ~7.94 CES-D overall mean ~24.90; SD ~8.35 | |
| Physical health | (1) HIV (2) HIV (3) Epilepsy (4) Cancer (5) HIV (6) Diabetes (7) HIV (8) Multiple sclerosis (9) Renal disease (10) Diabetes | (1) HIV (2) Cancer (3)–(4) HIV (5) Cardiovascular disease |
| Average age | (1)–(9) 43.5 years (10) Not reported at baseline | (1)–(5) 42.5 years |
| Length of treatment | 8 weeks (average all studies) | 8 weeks (average all studies) |
| Frequency of session | 1 session per week (all studies) | 1 session per week (all studies) |
| Duration of sessions | (1) 1.5 to 2 hours (2)–(3) 1.5 to 2 hours (4) 1 hour (5) 1.5 to 2 hours (6) 1.5 to 2 hours (7)–(9) 1.5 to 2 hours (10) 1 hour | (1) 1.5 to 2 hours (2) 1 hour (3)–(4) 1.5 to 2 hours (5) 1 hour |

Continued

| | Group-based cognitive and behavioural interventions versus standard care | Group-based cognitive and behavioural interventions versus other psychosocial interventions |
|---------------------|--|--|
| Length of follow-up | (1) 12 months (2) End of treatment (3) End of treatment (4) 6 months (5) 8 months (6) End of treatment (7) 3 months (8) End of treatment (9)–(10) 6 months | (1) End of treatment (2) 6 months (3) 8 months (4) 3 months (5) 12 months |

Table 45: (Continued)

conditions (LUSTMAN1998). In standard care, participants had the potential to be referred to mental health services and to receive treatment from mental health services. In addition, three studies compared group-based cognitive and behavioural interventions with health education (CHESNEY2003, HECKMAN2007, KUNIK2008) and two with peer (self-help) support (EVANS1995, KELLY1993).

The majority of outcomes reported for group-based cognitive and behavioural interventions were self-report measures of depression at end of treatment such as the BDI (HECKMAN2007, DAVIS1984, KUNIK2008, LARCOMBE1984, HENRY1997, LII2007) and CES-D (CHESNEY2003, KELLY1993, EVANS1995). One study reported depression at end of treatment using the observer-rated HAM-D (LARCOME1984), and one study reported non-remission and non-response using the BDI (LUSTMAN1998). Two studies reported quality of life (KUNIK2008, LII2007). No studies reported usable data on physical health outcomes.

The summary evidence profile for group-based cognitive behavioural interventions versus standard care is presented in Table 46 and versus other psychosocial interventions in Table 47. The full evidence profiles and associated forest plots can be found in Appendix 21 and Appendix 19, respectively.

For people with depression and a chronic physical health problem, group-based cognitive and behavioural interventions had a moderate and statistically significant effect on mild to moderate depression at end of treatment in comparison with standard care (SMD = -0.54; -0.86 to -0.21). Similar results were found for non-remission (RR = 0.41; 0.22 to 0.75) and non-response (RR = 0.51; 0.29 to 0.91). The quality of evidence was moderate for depression at end of treatment because there was possible publication bias as indicated by the Egger's test (-3.89, -5.90 to -1.89; p < 0.05).

^{*}Below clinical cut-off for depression.

Table 46: GRADE evidence profile for group-based cognitive and behavioural interventions versus standard care

| Outcomes | No. of participants (studies) | Quality of the evidence (GRADE) | Effect estimate |
|---|-------------------------------|---------------------------------------|------------------|
| Depression (end of treatment) | 580 | ⊕⊕⊕O | SMD -0.54 |
| | (9) | moderate¹ | (-0.86 to -0.21) |
| Depression (follow-up) | 262 | ⊕⊕⊕O | SMD -0.17 |
| | (2) | moderate ³ | (-0.42 to 0.07) |
| Non-remission | 52 | ⊕⊕⊕O | RR 0.41 |
| (below cut-off) | (1) | moderate ² | (0.22 to 0.75) |
| Non-response (<50% reduction from baseline) | 52 | ⊕⊕⊕O | RR 0.51 |
| | (1) | moderate ² | (0.29 to 0.91) |
| Quality of life (end of treatment) | 48 | ⊕⊕⊕O | SMD -0.28 |
| | (1) | moderate ^{2,3} | (-0.86 to 0.29) |

¹ Possible publication bias.

Due to the high heterogeneity found for depression at end of treatment ($I^2 = 65.75\%$), a sensitivity analysis was performed, removing an outlier (LARCOMBE1984) that had a large effect on depression at end of treatment (SMD = -3.07; -4.49 to -1.65). Removing this study reduced the effect of the intervention on depression from a moderate to a small effect at end of treatment (SMD -0.30; -0.47 to -0.13). Even after removing this study, and looking only at the

Table 47: GRADE evidence profile for group-based cognitive and behavioural interventions versus other psychosocial interventions

| Outcomes | No. of participants (studies) | Quality of the evidence (GRADE) | Effect estimate |
|-------------------------------|-------------------------------------|---------------------------------------|-----------------|
| Depression (end of treatment) | 465 | ⊕⊕⊕O | SMD 0.09 |
| | (5) | moderate ¹ | (-0.09 to 0.28) |
| Depression (follow-up) | 320 | ⊕⊕⊕O | SMD 0.15 |
| | (4) | moderate ¹ | (-0.08 to 0.37) |

¹ Compatible with benefit and no benefit.

² Sparse data.

³ Compatible with benefit and no benefit.

standard delivery of the intervention (one study delivered the intervention entirely via teleconference), the review still found group-based cognitive and behavioural interventions to have a moderate and statistically significant effect on depression at end of treatment (SMD = -0.42; -0.63 to -0.21). LARCOMBE1984 was removed from all further analyses.

A second sensitivity analysis was performed removing those studies that did not recruit for depression and a chronic physical health problem. This sensitivity analysis found a similar effect for group-based cognitive and behavioural interventions on depression at end of treatment compared with standard care for only those studies that recruited for depression and a chronic physical health problem (SMD = -0.40; -0.68 to -0.12).

A subgroup analysis was performed to observe the effect of treatment for interventions targeted specifically at depression and for those targeted more broadly at reducing the psychosocial stressors experienced by people with a chronic physical health problem. The review found a larger and statistically significant effect on depression at end of treatment for the interventions aimed at depression (SMD = -0.58; -0.95 to -0.21), and a smaller effect on depression that was not statistically significant at end of treatment for interventions that broadly targeted psychosocial stressors (SMD = -0.18; -0.40 to 0.03).

Overall, there was no difference between group-based cognitive and behavioural interventions and other psychosocial interventions for depression at end of treatment (SMD = 0.09; 95% CI -0.09 to 0.28). In the comparison with peer (self-help), the direction of effect was towards peer (self-help) support but the difference was not statistically significant (SMD = 0.23; -0.20 to 0.66).

Problem solving

This review found one eligible study on problem solving (Gellis $et\ al.$, 2008). The population (N = 62) included older adults with a range of medical conditions living in a care home. All participants met DSM-IV criteria for subthreshold depressive symptoms and scored 11 or higher on the HAM-D. The intervention comprised six sessions of home-based problem solving adapted to meet the needs of older adults with a medical illness, which included making it briefer and relevant to the specific life circumstances of each individual. The comparison used in this study was treatment as usual provided by the care home. Outcomes measured were depression (HAM-D, GDS-15) and quality of life (Quality of Life Index [QoLI]). For the purpose of this review the results were narratively reviewed.

Problem solving has a large effect on depression at end of treatment in comparison with treatment as usual for both the HAM-D (SMD = -2.78; -3.49 to -2.07; WMD -10.78; -12.68 to -8.88) and GDS-15 (SMD -1.09; -1.63 to -0.55; WMD -5.33; -8.01 to -3.05). The results were maintained at 6-month follow-up using the HAM-D (SMD = -2.52; -3.20 to -1.84; WMD = -10.32; -12.35 to -8.29) and GDS-15 (SMD = -0.97; -1.50 to -0.44; WMD = -5.05; -7.60 to -2.50). There was no effect of problem solving on quality of life in comparison with treatment as usual at end of treatment (SMD -0.01; -0.51 to 0.48) or at 6-month follow-up (SMD = 0.12; -0.81 to 1.05).

7.2.11 Clinical evidence for interpersonal therapy

Summary study characteristics of the trials for IPT are in Table 48. A meta-analysis was not possible, therefore these studies do not appear as study IDs in Appendix 18.

Of the three trials on IPT (Lesperance *et al.*, 2007; Markowitz *et al.*, 1998; Mossey *et al.*, 1996), all participants were recruited for depression. Mossey and colleagues (1996) included a population with subthreshold depressive symptoms and actively excluded major depression. Lesperance and colleagues (2007) and Markowitz and colleagues (1998) included a population with major depression, and Ransom and colleagues (2008) included participants with major depressive disorder or dysthymic disorder.

In all of the studies, IPT was aimed at treating the depression. Three studies modified the intervention for the chronic physical health problem (Lesperance *et al.*,

Table 48: Summary study characteristics of trials of IPT

| | IPT versus standard care | IPT versus supportive psychotherapy |
|---------------------------------|--|-------------------------------------|
| No. trials (total participants) | 3 RCTs (N = 288) | 1 RCT (N = 75) |
| References | (1) Lesperance and colleagues (2007)(2) Mossey and colleagues (1996)(3) Ransom and colleagues (2008) | Markowitz and colleagues (1998) |
| Physical health problem | (1) Cardiovascular disease (2) General medical illness in older adults (3) HIV | HIV |
| Baseline severity: mean (SD) | (1) HAM-D mean ~30.02; SD ~7.04 (2) GDS mean ~ 15.6; SD ~ 3.7 (3) BDI mean ~27.4; SD ~ 11.0 | HAM-D mean ~20.72; SD ~4.90 |
| Average age | (1) 37 years (2) 71 years (3) 44 years | 55 years |
| Length of treatment | (1) 12 weeks(2) 10 weeks(3) Did not provide details | 12 weeks |
| Frequency of sessions | (1)–(2) 1 session per week (3) Did not provide details | 1 session per week |
| Duration of sessions | (1) Did not provide details (2)–(3) Up to 1 hour | 50 minutes |
| Longest length of follow-up | (2) 12 months | No follow-up |

2007; Markowitz *et al.*, 1998; Mossey *et al.*, 1996). Mossey and colleagues (1996) adapted the therapy by increasing the number of sessions from a range of six to eight sessions to ten sessions and the duration from 30 to 60 minutes. Lesperance and colleagues (2007) adapted the therapy by taking into account the possible constraints of attending intensive therapy for people with depression and a chronic physical health problem by allowing up to four sessions to be conducted over the telephone. Markowitz and colleagues (1998) adapted the content of the therapy to include psychosocial concerns that may be experienced by patients with depression and HIV. The IPT delivered by Ransom and colleagues (2008) was telephone-administered.

Two of the studies compared IPT with standard care (Mossey *et al.*, 1996; Ransom *et al.*, 2008) or enhanced standard care. Clinical management that was given to both the treatment and control group (Lesperance *et al.*, 2007). One study compared IPT with supportive psychotherapy and an individual-based cognitive and behavioural intervention (Markowitz *et al.*, 1998).

The outcomes included in the review were the observer-rated depression scale, HAM-D (Lesperance *et al.*, 2007), the self-rated depression scales, GDS (Mossey *et al.*, 1996) and BDI (Ransom *et al.*, 2008), and non-response (Lesperance *et al.*, 2007; Mossey *et al.*, 1996). Physical health outcomes (Lesperance *et al.*, 2007) were also reported.

A meta-analysis was not possible in the comparison of IPT with standard care because of the heterogeneity between the studies ($I^2 = 76.5\%$). Mossey and colleagues (1996) found for the treatment of mild depression in older adults hospitalised for general medical illness that IPT showed an improvement in remission rates compared with standard care (RR = 0.80; 0.50 to 1.10). Ransom and colleagues (2008) found a small but statistically non-significant effect for IPT in comparison with standard care (SMD = -0.27; -0.72 to 0.17). Lesperance and colleagues (2007) did not find IPT to be superior to clinical management for the treatment of major depression in participants with cardiovascular disease (SMD = 0.21; -0.12 to 0.54).

One study (Markowitz *et al.*, 1998) compared IPT with two other psychosocial interventions (supportive psychotherapy and individual-based cognitive behavioural interventions) and found IPT to have a moderate and statistically non-significant effect on depression at end of treatment compared with supportive psychotherapy (SMD = -0.54; -1.11 to 0.04), and a moderate and statistically significant effect on depression at end of treatment compared with an individual-based cognitive and behavioural intervention (SMD = -0.66; -1.23 to -0.10).

7.2.12 Clinical evidence for counselling

Summary study characteristics of the included studies for counselling are in Table 49 with full details in Appendix 18, which also includes details of excluded studies. Forest plots can be found in Appendix 19.

There was one trial on counselling versus standard care (MANNE2007). This study did not recruit participants for depression, but the treatment and standard care

Table 49: Summary study characteristics of trials of counselling

| | Counselling versus standard care |
|---------------------------------|----------------------------------|
| No. trials (total participants) | 1 RCT (N = 231) |
| Study ID | MANNE2007 |
| Physical health problem | HIV |
| Baseline severity | BDI = 13.49 |
| Average age | 50 years |
| Length of treatment | 6 weeks |
| Frequency of sessions | Details not provided |
| Duration of sessions | 1 hour |
| Length of follow-up | 6 months |

group met clinical cut-off for depression at baseline. There were additional trials on individual-based cognitive and behavioural interventions versus counselling (see Section 7.2.10).

Counselling versus standard care (see Table 50) did not have an effect on depression as measured by the BDI at end of treatment (SMD = 0.14; -0.40 to 0.12; WMD = -1.09; -3.08 to 0.90); this is based on one study.

7.2.13 Clinical evidence for group existential therapy

Summary study characteristics of the included studies for group existential therapy are in Table 51 with full details in Appendix 18, which also includes details of excluded studies.

Table 50: GRADE evidence profile for counselling versus standard care

| Outcomes | No. of participants (studies) | Quality of the evidence (GRADE) | Effect estimate |
|--|-------------------------------|---------------------------------------|-----------------|
| Depression – BDI-21 (end of treatment) | 231 | ⊕⊕⊕O | SMD 0.14 |
| | (1) | moderate ¹ | (-0.40 to 0.12) |

¹Confidence intervals compatible with benefit and no benefit.

Table 51: Summary study characteristics of trials of group existential therapy

| | Group existential therapy versus standard care or enhanced standard care |
|---------------------------------|--|
| No. trials (total participants) | 3 RCTs (N =157) |
| Study IDs | (1) KISSANE2007 (2) SIMSON2008 (3) WEISS2003* |
| Physical health problem | (1) Cancer (2) Diabetes (3) HIV |
| Baseline severity: mean (SD) | (1) Diagnosis of depression (2) HADS mean ~11.15; SD ~2.8 (3) BDI ~10.65 |
| Average age | 45 years |
| Length of treatment | (1) 12 weeks (2) 5 weeks (3) 17 weeks |
| Frequency of sessions | 1 session per week (all studies) |
| Duration of sessions | (1) 1.5 hours (2) 30 minutes (3) 2.5 hours |
| Length of follow-up | None |

^{*}Below clinical cut-off for depression.

The included trials on group existential therapy compared the intervention with standard care for the physical health problem where participants could have been referred to, or received, treatment from mental health services (SIMSON2008) or enhanced standard care (KISSANE2007, WEISS2003). Enhanced standard care comprised standard care with additional relaxation training for both the treatment and comparison arms (KISSANE2007) and with additional written health education material for both arms (WEISS2003). KISSANE2007 reports outcomes for a subgroup with depression at baseline. The treatment and comparison group in WEISS2003 was below clinical cut-off for depression as measured by the BDI. All participants in SIMSON2008 were screened for depression according to the depression scale, HADS-D. The depression outcomes that were reported were non-remission (KISSANE2003), self-report BDI (WEISS2003), POMS-D (WEISS2003) and HADS-D (SIMSON2008). No other outcomes were reported.

Outcomes No. of **Quality of** Effect estimate participants the evidence (studies) (GRADE) Depression – BDI-21 73 \bigcirc SMD 0.03 $10w^{1,2,3}$ (end of treatment) (-0.43 to 0.49)(1) Depression – HADS 30 $\Theta \oplus \Theta \Theta$ SMD - 0.42moderate^{2,3} (change score – end of (-1.14 to 0.31)(1) treatment) 54 \bigcirc Non-remission (still RR 0.64 $10w^{2,3,4}$ meeting diagnosis of (1) (0.37 to 1.11) depression) (end of treatment)

Table 52: GRADE evidence profile for group existential therapy

The evidence profile is presented in Table 52. The associated forest plots can be found in Appendix 19.

The review found no effect on depression (as measured by the BDI) at end of treatment for group existential therapy compared with enhanced standard care (SMD = 0.03; -0.43 to 0.49; WMD = 0.20; 3.01 to 3.41); this was based on one study (WEISS2003). Another study reported a change score using the HADS and showed similar results (SMD = -0.42; -1.14 to 0.31; WMD -1.90; -5.05 to 1.25) (SIMSON2008). In addition there was a moderate effect for non-remission, but this effect was statistically non-significant and based on low quality evidence (RR = 0.64; 0.37 to 1.11).

7.2.14 Clinical evidence from effectiveness trials of cognitive and behavioural interventions

There was one study that met criteria for an effectiveness trial of cognitive and behavioural interventions: Enhancing Recovery in Coronary Heart Disease (ENRICHD; Berkmann *et al.*, 2003). This study used a different methodological approach from the efficacy studies reviewed above and therefore was not included in the meta-analysis.

Participants were included in the ENRICHD study if they had had a myocardial infarction within 28 days prior to enrolment in the study. Participants were also selected if they had received a DSM-IV diagnosis of 'current depressive episode'

¹Subthreshold depressive symptoms.

²Sparse data.

³Effect compatible with benefit and no benefit.

⁴Outcomes reported for a subgroup.

measured using a semi-structured interview developed for ENRICHD. The sample also consisted of participants who had low perceived social support in addition to their depression or on its own. Of the 2,481 participants who were randomised, 39% were depressed, 26% had low perceived social support and 34% had both. The results of the narrative review focuses only on the subgroup of participants with depression.

For participants with depression, individual CBT was delivered according to Beck and colleagues (1979) and Beck (1995), and, where feasible, was also delivered in a group format. For participants with low perceived social support, CBT was adapted to meet their needs and was supplemented with techniques based on social learning theory. For these participants, detailed assessments were provided to tailor the intervention to the individual. The primary focus of this intervention was on strengthening network ties. Participants with both depression and low perceived social support received an intervention with elements from both treatments; therefore they did not receive a purely cognitive and behavioural intervention, but had elements that encouraged developing social relationships.

The maximum duration of individual CBT was 6 months. Group CBT could extend to an additional 12 weeks. Group CBT was only delivered if practical after the participant completed at least three sessions of individual therapy. Some participants receiving group CBT discontinued individual therapy, perhaps demonstrating their preference for group-based CBT.

Participants who scored more than 24 on the HAM-D or showed a less than 50% reduction in BDI scores after 5 weeks were also referred for pharmacotherapy. Participants received sertraline that was initiated at 50 mg per day and adjusted to a maximum of 200 mg per day if needed. Other SSRIs or nortriptyline were considered for participants where sertraline was not appropriate. Adjunctive pharmacotherapy was delivered for 12 months.

Individual- and/or group-based CBT was compared with treatment as usual, which consisted of the standard care provided by the participant's physician. However, physicians were notified in writing if their patients were enrolled in the study with either depression or low perceived social support or both and were contacted immediately if their patients were suicidal or severely depressed. Informing physicians that patients in the usual care arm were depressed may have biased the results. With the physicians aware of their patient's depression status, they may have been more likely to treat their patient for depression, which would provide more of an enhanced care comparison.

Outcomes were collected by researchers who were blinded to the participants' treatment group. Depression was measured 6 months after randomisation using the observer-rated measure, HAM-D, and the self-report measure, BDI.

At 6 months after randomisation, CBT had a modest and statistically significant effect on depression at end of treatment compared with treatment as usual for a subgroup of participants with depression only (SMD = -0.35, -0.46 to -0.24). These results were similar for depression as measured by the HAM-D (SMD = -0.26, -0.37 to -0.16). These results are only slightly smaller than those found in the efficacy studies for both group-based and individual-based cognitive and behavioural

interventions, even when taking into consideration that the efficacy study was compared with enhanced care because physicians were informed if their patients were depressed. A limitation of the study is that the intervention was not purely cognitive and behavioural but also included aspects of social networking and interacting.

7.2.15 Clinical evidence for psychological and psychosocial interventions in combination with pharmacological interventions

Summary study characteristics of the included studies for psychological and psychosocial interventions in combination with pharmacological interventions are presented in Table 53 with full details in Appendix 18, which also includes details of excluded studies.

All trials recruited participants for depression and chronic physical health problems. The population ranged from moderate to severe depression as measured by the HAM-D.

The psychological and psychosocial interventions included in the review were IPT (LESPERANCE2007, MARKOWITZ1998), a group-based cognitive and behavioural intervention (TARG1994) and peer (self-help) support (ZISOOK1998). The pharmacological interventions included in the analysis were SSRIs: citalopram (LESPERANCE2007) and fluoxetine (TARG1994, ZISOOK1998). One study looked at the TCA imipramine (MARKOWITZ1998).

All studies compared a psychosocial intervention in combination with medication with a psychosocial intervention alone (LESPERANCE2007, MARKOWITZ1998, TARG1994, ZISOOK1998). One also compared a psychosocial intervention in combination with medication with medication alone (LESPERANCE2007).

The outcomes extracted for the review were observer-rated depression scales including the HAM-D (TARG1994, MARKOWITZ1998, LESPERANCE2007, ZISOOK1998) and self-report depression scales including the BDI (MARKOWITZ1998, LESPERANCE2007, ZISOOK1998). Two studies reported physical health outcomes (TARG1994, MARKOWITZ1998). No study reported health-related quality of life.

The evidence profile is presented in Table 54. The associated forest plots can be found in Appendix 19.

There was a modest and statistically significant benefit on depression at end of treatment (as measured by the HAM-D) when SSRIs were offered in combination with a psychosocial intervention, compared with a psychosocial intervention alone (SMD = -0.39; -0.67 to -0.11; WMD = -3.73; -6.19 to -1.27). The results were similar when depression was measured at end of treatment using the BDI (SMD = -0.44; -0.73 to -0.15; WMD = -4.26; -6.86 to -1.67).

The supplementary benefit of adding TCAs to a psychosocial intervention for people with depression and a chronic physical health problem was less conclusive. The review only included one study, which had conflicting results depending on the measure of depression. When a TCA was added to IPT in comparison with IPT alone,

Table 53: Summary study characteristics of trials of psychological and psychosocial interventions in combination with pharmacological interventions

| | SSRI + psychological/ psychosocial intervention versus psychological/psychosocial intervention alone | SSRI + psychological/ TCA + psychological/ SSRI + psychological/ psychological/psychosocial intervention alone TCA + psychological/ SSRI + psychological/ psychological/psychosocial intervention alone psychological/psychosocial intervention alone intervention alone psychological/psychosocial intervention alone psychological/psychosocial intervention alone psychological/psychosocial psycho | SSR1 + psychological/ psychosocial intervention versus SSR1 |
|---------------------------------|--|--|---|
| No. trials (total participants) | $\frac{3}{(N = 207)}$ | $\frac{1}{(N=50)}$ | $\frac{1}{(N=142)}$ |
| Study IDs | (1) LESPERANCE2007 (2) TARG1994 (3) ZISOOK1998 | MARKOWITZ1998 | LESPERANCE2007 |
| Physical health problem | (1) Cardiovascular disease (2)–(3) HIV | HIV | Cardiovascular disease |
| Baseline severity: mean (SD) | HAM-D overall mean ~23.32; SD ~5.34 (1) HAM-D overall mean ~29.40; SD ~6.41 (2) HAM-D overall mean ~20.25; SD ~4.65 (3) HAM-D overall mean ~20.30; SD ~4.95 | HAM-D mean ~20.45; SD ~5.05 | HAM-D mean ~29.20; SD ~6.41 |

| Age (mean) | 42 years | 37 years | 58 years |
|-----------------------------|--|---|---|
| Length of treatment | (1)–(2) 12 weeks (3) 7 weeks | 17 weeks | 12 weeks |
| Frequency of sessions | (1)–(2) I session per week (3) Details not provided | 16 sessions within 17 weeks | 1 session per week |
| Duration of sessions | Details not provided | 50 minutes | Details not provided |
| Longest length of follow-up | None | None | None |
| Effect estimates | Depression (HAM-D): WMD = -3.73 (-6.19 to -1.27) | Depression (HAM-D): WMD = 0.20 (-3.63 to 4.03) | Depression (HAM-D): WMD 2.40 (-0.89 to 5.69) |
| | Depression (BDI): WMD -4.26 (-6.86 to -1.67) | Depression (BDI): WMD = -2.30 (-8.14 to 3.54) | Depression (BDI): WMD -1.40 (-4.92 to 2.12) |
| | CD4 cell count: WMD -132.4 (-354.39 to 89.59) | CD4 cell count: WMD = 77 (-16.62 to 170.62) | |

Table 54: GRADE evidence profile of psychosocial/psychological combined with pharmacological interventions versus psychosocial/psychological interventions alone

| Outcomes | No. of participants (studies) | Quality of the evidence (GRADE) | Effect estimate |
|--|-------------------------------|---------------------------------------|------------------------------|
| Depression – HAM-D (SSRI + psychosocial/ psychological versus psychosocial/psychological) (end of treatment) | 207 (3) | ⊕⊕⊕ high | SMD 0.39 (-0.67 to -0.11) |
| Depression – HAM-D (TCA + psychosocial/ psychological versus psychosocial/psychological) (end of treatment) | 50 (1) | ⊕⊕OO low ^{1,2} | SMD 0.03 (-0.53 to 0.58) |

¹One small study.

there was no difference for depression at end of treatment as measured by the HAM-D (SMD = 0.03; -0.53 to 0.58; WMD = 0.20; -3.63 to 4.03). When depression was measured with the BDI, the study found a small but statistically non-significant effect at end of treatment (SMD = -0.22; -0.77 to 0.34; WMD = -2.30; -8.14 to 3.54).

There was a small but statistically non-significant effect on depression at end of treatment when IPT was offered in addition to an SSRI compared with an SSRI alone as measured by the BDI (SMD = -0.13; -0.46, 0.20; WMD -1.40; -4.92 to 2.12). There was no added benefit when depression was measured with the HAM-D (SMD = 0.24; -0.09 to 0.57; WMD = 2.40; -0.89 to 5.69). This study (LESPER-ANCE 2007) did not find IPT to be more effective than clinical management.

7.2.16 Clinical evidence for psychological and psychosocial interventions compared with pharmacological interventions

Summary study characteristics of the included studies for psychological and psychosocial interventions compared with pharmacological interventions are presented in Table 55 with full details in Appendix 18, which also includes details of excluded studies. Forest plots can be found in Appendix 19.

There was one study directly comparing a psychological intervention with medication that met the inclusion criteria for the review (LESPERANCE2007). The participants were recruited for depression and a chronic physical health problem

²Confidence intervals compatible with benefit and no benefit.

Table 55: Summary study characteristics of trials of psychosocial intervention versus SSRI

| | IPT versus SSRI |
|---------------------------------|---|
| No. trials (total participants) | 1 (N = 150) |
| Study ID | LESPERANCE2007 |
| Physical health problem | Cardiovascular disease |
| Baseline severity: mean (SD) | HAM-D overall: mean ~29.80; SD ~6.43 |
| Age (mean) | 58 years |
| Length of treatment | 12 weeks |
| Frequency of sessions | 1 session per week |
| Duration of sessions | Details not provided |
| Longest length of follow-up | None |
| Effect estimates | Depression (BDI): WMD 2.50 (-0.92 to 5.92) Depression (HAM-D): WMD 0.51 (0.19 to 0.84) |

(cardiovascular disease). The study compared IPT with citalopram and looked at depression at end of treatment as measured by the HAM-D and BDI.

Citalopram had a moderate and statistically significant effect on depression as measured by the HAM-D at the end of treatment (SMD = 0.51; 0.19 to 0.84; WMD = 3.90; 1.47 to 6.33) as compared with IPT. There was a small but statistically non-significant effect on depression in favour of IPT for depression as measured by the BDI at end of treatment (see Table 56) compared with citalopram (SMD = 0.23; -0.09 to 0.55; WMD = 2.50; -0.92 to 5.92). The study did not find IPT alone to be more effective than clinical management.

7.2.17 Overall clinical evidence summary

There are a number of significant limitations to the studies included in this review. First, most of the studies are small and do not present data to show whether the participants are representative of patients with the physical health problem in question. Second, many of the studies included in this review used standard care. This means that the superiority of the intervention over the control group could, in theory, be because of the increased attention given to the participants in the active treatment groups compared with the control groups. Where the interventions have been compared with active comparison groups (that is, another psychosocial intervention or education), most have shown a marked reduction in the difference between the intervention and the comparator groups. Third, most of the studies have tested relatively short periods of treatment – often one session per week for 6 to 8 weeks – which

Table 56: GRADE evidence profile for psychosocial intervention versus SSRI

| Outcomes | No. of participants (studies) | Quality of the evidence (GRADE) | Effect estimate |
|-------------------------------------|-------------------------------|---------------------------------------|-----------------|
| Depression – HAM-D | 142 | ⊕⊕⊕O | SMD 0.51 |
| (end of treatment) | (1) | moderate ¹ | (0.19 to 0.84) |
| Depression – BDI (end of treatment) | 142 | ⊕⊕OO | SMD 0.23 |
| | (1) | low ^{1,2} | (-0.09 to 0.55) |

¹Data only from one study.

is in contrast to a number of interventions covered in the depression guideline update (NICE, 2009; NCCMH, 2010) where the duration of group CBT usually runs to 12 weeks and individual CBT lasts for 16 to 20 weeks. (It should also be noted that relatively little evidence for brief high-intensity interventions was found in the NICE depression guideline update [NICE, 2009].)

Despite the limitations of the evidence, the pattern of response to various interventions is broadly in line with that identified for depression in people without a chronic physical health problem (NICE, 2009). In particular, the review found that for lowintensity psychosocial interventions, physical activity, peer (self-help) support and individual guided self-help (based on cognitive and behavioural principles) were more effective than standard care. The evidence was of weaker quality for physical activity. For high-intensity interventions, individual- and group-based cognitive and behavioural interventions were more effective than standard care. In the relatively few studies available, no clinically important differences were identified between these interventions and other psychological and psychosocial interventions. However the evidence base for the effectiveness of counselling and health education when compared with standard care failed to demonstrate a difference, in contrast to that for individual- or group-based cognitive and behavioural interventions. There was some evidence for the benefit of combining medication with psychological and psychosocial interventions for people with moderate to severe depression. There was inconclusive evidence regarding IPT.

7.3 HEALTH ECONOMIC EVIDENCE FOR PSYCHOLOGICAL AND PSYCHOSOCIAL INTERVENTIONS

7.3.1 Introduction

The guideline systematic literature search identified no economic evidence on psychosocial interventions in this population. Cost analyses were performed to assist in decision making. The clinical review includes 11 different interventions. The

²Confidence intervals compatible with benefit and no benefit.

economic analyses did not focus on all of the interventions – only those interventions for which evidence was sufficient to conduct a cost analysis and/or indicate a recommendation were examined. However, the GDG did consider resource implications for all possible interventions.

7.3.2 Cognitive behavioural therapy

It was anticipated that an economic model would be constructed to estimate the cost effectiveness of CBT and antidepressant treatment (combination therapy) versus antidepressant treatment alone for people with depression and a chronic physical health problem. However, there was insufficient evidence from the guideline systematic review comparing the two treatment strategies in this patient population. Therefore, a brief summary of the results of the economic model of combination therapy versus antidepressant treatment in the depression guideline update (NCCMH, 2010) is presented here.

In summary, a short-term decision analytic model was constructed to compare the cost effectiveness of combination therapy versus antidepressant treatment for people with moderate and severe depression. The clinical evidence showed no overall superiority for CBT alone versus antidepressant treatment. Therefore, this treatment option was not considered in the analysis. The key clinical parameters taken from the guideline meta-analyses included rates of discontinuation, remission and relapse for the two treatments. Resource use and cost parameters included the two treatment protocols plus any subsequent mental healthcare while utility estimates taken from the study by Sapin and colleagues (2004) were used to calculate QALYs. Over the 15-month analysis period, combination therapy resulted in slightly higher costs (£620 to £650) and slightly higher QALY gains (0.09 to 0.11) in comparison with antidepressant treatment. The resulting ICERs were £7,000 for people with moderate depression and £5,500 for people with severe depression, both well below the current NICE cost-effectiveness threshold range (NICE, 2008a).

Given that combination therapy is a cost-effective treatment for patients with moderate and severe depression, it is possible that it will also be a cost-effective treatment option for people with depression and a chronic physical health problem. The guideline systematic review showed some limited evidence of the clinical benefit of combining psychological/psychosocial interventions (including CBT) with antidepressant medication for people with moderate to severe depression and a chronic physical health problem. Furthermore, the results presented here may well be conservative when applied to people with depression and a chronic physical health problem if the interventions can improve physical health in addition to mental health. The QALY improvements may be underestimated when applied to people with depression and a chronic physical health problem because any possible physical improvements have not been considered in the QALY estimates undertaken for the guideline economic analysis. Clearly such physical improvements are also dependent on the chronic physical health problem in question. Further research is necessary to establish whether combined CBT and antidepressant treatment is cost effective for patients with depression across a range of chronic physical health problems.

7.3.3 Low-intensity psychosocial interventions

Physical activity

The RCTs included in the guideline systematic review of physical activity described interventions delivered either individually or in structured groups of five to six people under the supervision of a competent practitioner or physical activity facilitator (an NHS professional or paraprofessional with expertise in the area, who would be a recent graduate from an undergraduate or masters' level course). The programme would usually involve two to three sessions per week of 45 minutes to 1 hour's duration over a 10- to 14-week period.

The unit cost of a physical activity facilitator is not currently available. It was therefore estimated that such workers would be on Agenda for Change (AfC) salary scales Band 4 or Band 5, which would likely to be comparable with the salary scales of a community mental health nurse. The unit cost of an AfC Band 5 community mental health nurse is £51 per hour of patient contact in 2007/08 prices (Curtis, 2009). This cost includes salary, salary on-costs, overheads and capital overheads plus any qualification costs.

Based on the estimated staff-time associated with delivering and supervising a physical activity programme as described above and the cost of a community mental health nurse, the average cost of a physical activity programme when delivered at an individual level would range between £765 and £2,142 per person in 2007/08 prices. If a physical activity programme were delivered on a structured group basis, it is assumed that the resources required to deliver the programme would be identical. Based on the assumption of five to six people per group, the average costs of the programme would fall to between £128 and £428 per person in 2007/08 prices.

The clinical evidence suggests that a combination of both individual and structured group physical activity interventions is effective in reducing depression symptoms when compared with a control of no physical activity. It is difficult to assess how these clinical improvements can be translated into overall improvements in patient health-related quality of life, and the relative cost effectiveness of an individual- or group-based physical activity programme also depends on the impact on downstream resource use and not just the service costs of delivering the interventions. However, given the lower costs of delivering a structured group-based physical activity programme, it is possible that this will be more cost effective than an individual programme for patients with subthreshold depressive symptoms or mild to moderate depression. Furthermore, although no formal cost-effectiveness analysis was conducted, the GDG judged that the clinical benefit achieved justified the intervention cost.

Peer (self-help) support

The clinical evidence in the guideline systematic review described interventions consisting of one session per week over an 8-week period. The intervention would be delivered by a mental health professional with each session lasting 1 to 1.5 hours.

Peer (self-help) support can be delivered in the NHS or in a private healthcare setting. Furthermore, these groups could be facilitated by paid staff or by volunteers.

The availability and costs of such groups is expected to vary significantly across the NHS in England and Wales, therefore a costing analysis was not attempted. Referral to such services would depend on the costs in a specific setting and availability.

Guided self-help

The clinical evidence in the guideline systematic review described interventions consisting of three to ten sessions over a 9- to 12-week period. The intervention would be delivered by a mental health professional with each session lasting 15 to 30 minutes.

Individual guided self-help is likely to be delivered by a low-intensity therapy worker on the AfC Band 5 salary scale. The unit cost of a low-intensity therapy worker is not currently available. However, the salary scale is likely to be comparable with the salary level of a community mental health nurse. The unit cost of an AfC Band 5 community mental health nurse is £51 per hour of patient contact in 2007/08 prices (Curtis, 2009). This cost includes salary, salary oncosts, overheads and capital overheads plus any qualification costs. In addition, as part of their treatment each person receives a written self-help manual (Lovell & Richards, 2008) which currently costs £4.

Based on the estimated staff time associated with delivering an individual guided self-help programme as described above and the cost of a community mental health nurse, estimated average cost of the programme ranges between £42 and £259 per person in 2007/08 prices.

Computerised cognitive behavioural therapy

The systematic search of economic literature undertaken for this guideline identified no studies on CCBT. Evidence on this intervention was extrapolated from the depression guideline update (NCCMH, 2010). The review from the depression guideline update is presented below.

The systematic search of economic literature undertaken for the depression guideline update identified two studies on CCBT for people with depression set in the UK (McCrone *et al.*, 2004; Kaltenthaler *et al.*, 2006).

The paper by McCrone and colleagues (2004) compared the Beating the Blues software package versus standard care in people with a diagnosis of depression, mixed depression and anxiety or anxiety disorders treated in the UK primary care setting.

The study was based on an RCT (PROUDFOOT2004). It should be pointed out that this study was of a population of mixed depression and anxiety, anxiety only, and depression only. Costing was conducted prospectively on a subsample of the patients included in the RCT. The benefit measures used in the economic analysis were improvements in BDI scores, depression-free days, and QALYs; these were estimated using the method described by Lave and colleagues (1998). The study adopted a societal perspective. Costs included: contacts with mental healthcare staff (psychiatrists, psychologists, community mental health nurses, counsellors and other therapists); contacts with primary care staff (GPs, practice nurses, district nurses and health visitors); contacts with hospital services (inpatient care for psychiatric and physical

health reasons, outpatient care, day surgery, and accident and emergency attendance); contacts with home helps; contacts with other services (chiropodists, physiotherapists and dieticians); and medication (antidepressants, anxiolytics and sedatives). The cost of buying the licence to use Beating the Blues (plus overheads) was also considered. The price of the computer programme licence was obtained from the manufacturer. The time horizon of the analysis was 8 months.

Results were presented in the form of CEACs, which demonstrate the probability of an intervention being cost effective at different levels of willingness-to-pay per unit of effectiveness (that is, at different cost effectiveness thresholds the decision maker may set). The CEAC showed that the probability of Beating the Blues being cost effective over standard care was greater than 80% at a value of £40 per unit reduction in BDI score. In terms of depression-free days, the CEAC suggested that if society placed a value of £5 on a depression-free day then there would be an 80% chance of the intervention being cost effective. At a cost effectiveness of £15,000 per QALY, the probability of Beating the Blues being cost effective was found to be 99%. At a willingness-to-pay of £5,000 per QALY, the probability of the intervention being cost effective was 85%.

The authors concluded that Beating the Blues had a high probability of being cost effective. The following limitations of the study were noted: sensitivity analysis was conducted only on the cost of the CCBT programme, as this was deemed to be the most uncertain factor. This cost was determined using the throughput levels that were based on assumptions about the number of patients likely to be picked up from a general practice. These throughput levels were highly uncertain because of the novel nature of CCBT in the NHS. The study may benefit from more scrutiny of this uncertainty by use of sensitivity analysis. In addition, the societal perspective was adopted, which is not recommended by NICE (2007b), and the time horizon spanned 8 months, which may have led to an underestimation of the potential costs and benefits of the intervention. The indirect method in which QALYs were estimated was also problematic; in particular, the utility value was selected from a study that combined the values from a number of different published studies using a range of sources and methods.

The economic analysis for the health technology appraisal by Kaltenthaler and colleagues (2006) aimed to evaluate a range of CCBT packages for the treatment of depression. The software packages considered included Beating the Blues, Overcoming Depression and Cope. These packages were compared with treatment as usual in primary care over an 18-month time horizon. The study population consisted of patients with mild to moderate, moderate to severe or severe depression. Variation in cost effectiveness by severity of depression was also explored with a subgroup analysis.

The same model structure was used to evaluate the three depression programmes. The decision tree model compared two arms (CCBT and standard care). CCBT was one of the depression products and this was compared with care usually received in primary care. Patients were given either CCBT or standard care over a 2-month period. A proportion of these were assumed to complete the treatment. Patients who complied with treatment were then assumed to be distributed across the four depression severity categories depending on the success of the intervention: minimal,

mild to moderate, moderate to severe and severe. Those who did not complete CCBT were assumed to be offered standard care and this resulted in a set of transition probabilities between disease severity categories. Patients were assumed to spend 6 months in their new severity state following treatment. At the end of the 6-month period, which was 8 months after treatment began, patients improved, stayed the same or relapsed. If they relapsed, then at 10 months after initiating treatment they were offered either another course of CCBT or treatment as usual in the CCBT arm. At the second cycle, patients were assumed to move between severity categories as stated previously over the next 2 months and then stabilised for the remaining 6 months of the model. If they did not relapse they stayed in the post-retreatment severity category. If they did not improve in the first place (they were in moderate or severe categories), they also stayed in the same severity category.

Effectiveness estimates in terms of transition probabilities were sourced from published and unpublished trials for each of the products and further assumptions. Beating the Blues was the only product based on an RCT. The authors aimed to find utility values for depression linked to the BDI, the primary outcome in the CCBT studies. Utility values were obtained from a dataset from a recently published UK-based RCT of supervised self-help CBT in primary care by Richards and colleagues (2003). This study incorporated the EQ-5D and CORE (Evans *et al.*, 2000). CORE is a self-report questionnaire of psychological distress that has also been mapped onto the BDI. The mapping function was fitted to these data to provide BDI data on each case. Based on the estimated BDI scores, Kaltenthaler and colleagues (2006) categorised patients in this dataset as having minimal (BDI score of \leq 9), mild (BDI score 10 to 18), moderate (BDI score 19 to 29) and severe (BDI score 30 to 63) depression and then linked each category with an average EQ-5D score, based on people's responses in each category. The ranges of scores were reported to be comparable to those found in other studies.

The study adopted the perspective of the health service. Costs included intervention costs as well as other service costs depending on the level of severity of depression. The estimated costs of each intervention included licence fees, computer hardware, screening of patients, clinical support, capital overheads and training of support staff. Each product has a licence fee tariff, with all products offering a fixed fee for purchase at the level of general practice. The licence fee is fixed, so the cost per patient depends on the number of patients likely to use each copy. The authors made assumptions about the throughput levels used to estimate the cost per patient using the programme and about the number of patients likely to be picked up from a general practice. For example, for Beating the Blues it was estimated that 100 patients would come forward each year in practices of one to five GPs. This was based on the following assumptions: there are 10,000 patients per practice; 1000 of these have depression, and 10% of these will be treated each year. There is considerable uncertainty surrounding these assumptions and this is one of the main drivers of cost.

Beating the Blues was found to be more effective and more costly than treatment as usual. The incremental cost per QALY of Beating the Blues over treatment as usual was £1,801, for Cope it was £7,139 and for Overcoming Depression it was £5,391. The probability of accepting Beating the Blues over treatment as usual at £30,000 was

86.8%, 62.6% for Cope and 54.4% for Overcoming Depression. The subgroup analysis found no differences across the severity groupings.

All three packages for depression demonstrated an ICER well below the cost-effectiveness threshold of £20,000 per QALY. However, Beating the Blues was the sole package to be evaluated in the context of an RCT with a control group; it was also the package that demonstrated the highest probability of being cost effective at £30,000 per QALY. Subsequently, Beating the Blues was the only package recommended in the technology appraisal.

One of the limitations of the economic model was that a number of parameters such as compliance and relapse rates were based on assumptions because of lack of relevant data. For example, therapist-led CBT relapse rates were used as an estimate for CCBT relapse rates. The authors highlighted this as a strong assumption that needs validation and requires some caution when reviewing the findings of the Kaltenthaler and colleagues' report (2006). Moreover, although the model assumed more realistic throughput levels, there remains a large amount of uncertainty regarding the costs of the licence per patient. This is due to uncertainty regarding the throughput of people receiving CCBT. There remains scant evidence on the likely take-up in practice.

QALYs were estimated from a population of patients receiving CBT. This study was based in the UK and therefore would be representative of those patients utilising the NHS. However, primary data using generic preference-based measures in the relevant population would have been ideal.

7.4 FROM EVIDENCE TO RECOMMENDATIONS

As has been noted in the clinical evidence reviews above, the evidence base on psychological and psychosocial interventions for people with depression and a chronic physical health problem is more limited than that identified for depression in the absence of a chronic physical health problem. However, the broad pattern of evidence is similar with evidence for low-intensity interventions in subthreshold depressive symptoms and mild depression and evidence for high-intensity interventions for moderate to severe depression. Given that the GDG's view was that the nature of depression in people with a chronic physical health problem is not fundamentally different from depression in the absence of such a problem, the GDG considered it appropriate to draw on the evidence base for depression more generally in drawing up its recommendations.

The GDG drew on a number of principles when extrapolating from the general depression evidence base. These included: (1) supplementing the evidence in this guideline where indications from the depression guideline update supported it (for example, guided self-help and physical activity); (2) not supplementing the evidence base when studies reviewed for this guideline demonstrated no evidence of effect (for example, IPT); (3) extrapolating from the other depression guideline update where there was no available evidence but the GDG considered the recommendation to be of importance (for example, the recommendation for the delivery of psychological

interventions, CCBT and couples therapy); and (4) where there was inconsistent evidence in the depression guideline update and in this guideline no extrapolation took place (for example, counselling). For further details concerning the methods used for extrapolating from the depression guideline update, see Chapter 3.

One difference the GDG noted was the increased proportion of evidence for various group-based psychological and psychosocial interventions, including group-based cognitive and behavioural interventions and peer (self-help) support for people with depression and a chronic physical health problem; in some instances, physical activity was also delivered in group-based settings. The evidence on group existential therapy was, however, inconclusive and did not support the development of a recommendation. The GDG took into account that interventions delivered in groups were not only more cost effective than individual-based interventions but they also may have further non-specific benefits, such as instilling hope and providing an informal forum for psychoeducation about the disorder (when sharing the same physical health problem).

For low-intensity interventions, the GDG concluded from the review on people with a chronic physical health problem that the evidence supported the development of recommendations for physical activity and group-based peer (self-help) support. In addition, the GDG extrapolated from the evidence from the depression guideline update and made recommendations for individual guided self-help and CCBT. Factors influencing this extrapolation included the increased accessibility associated with both guided self-help (deliverable over the telephone) and CCBT (deliverable in the home over the internet), which was considered important in populations where mobility may often be limited.

For high-intensity interventions, the evidence base was strongest for group and individual cognitive and behavioural interventions. On cost-effectiveness grounds, the GDG concluded that group-based cognitive and behavioural interventions should be the first option in moderate depression. This is because group-based interventions will be more cost effective in these patients if both individual and group-based interventions are similarly effective, but group-based interventions require less intensive resource use.

Following the principles of extrapolation summarised above (that is, no evidence identified for people with depression and a chronic physical health problem but supportive evidence in people with depression in general), the GDG recommended CBT in people with severe depression (because of the strong evidence base for CBT in the depression guideline update) and couples therapy in people with moderate depression (for couples therapy, the recommendation was influenced by the knowledge that a chronic physical illness may also have a significant impact on a partner [see Chapter 4]). However, the GDG did not extrapolate³⁷ from the depression guideline update concerning counselling because there was no evidence of benefit reported in trials comparing counselling with treatment as usual in the this guideline. When considering the evidence in people with a chronic physical health problem in addition to the limited evidence found in the depression guideline update, the GDG did not consider it reasonable to make recommendations concerning counselling in this guideline.

³⁷Following the principles of extrapolation summarised above and in Chapter 3.

7.5 RECOMMENDATIONS

Effective delivery of interventions for depression

- 7.5.1.1 All interventions for depression should be delivered by competent practitioners. Psychological and psychosocial interventions should be based on the relevant treatment manual(s)³⁸, which should guide the structure and duration of the intervention. Practitioners should consider using competence frameworks developed from the relevant treatment manual(s) and for all interventions should:
 - receive regular high-quality supervision
 - use routine outcome measures and ensure that the patient with depression is involved in reviewing the efficacy of the treatment
 - engage in monitoring and evaluation of treatment adherence and practitioner competence for example, by using video and audio tapes, and external audit and scrutiny where appropriate³⁹.
- 7.5.1.2 Consider providing all interventions in the preferred language of the patient with depression and a chronic physical health problem where possible⁴⁰.

Sleep hygiene

- 7.5.1.3 Offer patients with depression and a chronic physical health problem advice on sleep hygiene if needed, including:
 - establishing regular sleep and wake times
 - avoiding excess eating, smoking or drinking alcohol before sleep
 - creating a proper environment for sleep
 - taking regular physical exercise where this is possible for the patient.

Active monitoring

- 7.5.1.4 For patients who, in the judgement of the practitioner, may recover with no formal intervention, or patients with mild depression who do not want an intervention, or patients with subthreshold depressive symptoms who request an intervention:
 - discuss the presenting problem(s) and any concerns that the patient may have about them
 - provide information about the nature and course of depression
 - arrange a further assessment, normally within 2 weeks
 - make contact if the patient does not attend follow-up appointments⁴¹.

³⁸A treatment manual describes how an intervention should be delivered. Typically it contains an account of the disorder and/or problem to be treated, and the specific population for which the intervention was developed. It sets out the theoretical rationale for the intervention and specifies the knowledge and skills required to deliver the intervention competently. In many cases manuals also specify the frequency, intensity and duration of the intervention. Manuals usually contain a mix of indicative as well as prescriptive elements, because effective implementation of most intervention involves an element of clinical judgement.

³⁹This recommendation also appears in NICE (2009).

⁴⁰This recommendation also appears in NICE (2009) and has been taken from the previous NICE clinical guideline (NICE, 2004a). The evidence for this recommendation has not been updated and any wording changes have been made for clarification only.

⁴¹This recommendation also appears in NICE (2009).

Low-intensity psychosocial interventions

- 7.5.1.5 For patients with persistent subthreshold depressive symptoms or mild to moderate depression and a chronic physical health problem, and for patients with subthreshold depressive symptoms that complicate the care of the chronic physical health problem, consider offering one or more of the following interventions, guided by the patient's preference:
 - a structured group physical activity programme
 - a group-based peer support (self-help) programme
 - individual guided self-help based on the principles of cognitive behavioural therapy (CBT)
 - computerised cognitive behavioural therapy (CCBT)⁴².

Delivery of low-intensity psychosocial interventions

- 7.5.1.6 Physical activity programmes for patients with persistent subthreshold depressive symptoms or mild to moderate depression and a chronic physical health problem, and for patients with subthreshold depressive symptoms that complicate the care of the chronic physical health problem, should:
 - be modified (in terms of the duration of the programme and frequency and length of the sessions) for different levels of physical ability as a result of the particular chronic physical health problem, in liaison with the team providing care for the physical health problem
 - be delivered in groups with support from a competent practitioner
 - consist typically of two or three sessions per week of moderate duration (45 minutes to 1 hour) over 10 to 14 weeks (average 12 weeks)
 - be coordinated or integrated with any rehabilitation programme for the chronic physical health problem.
- 7.5.1.7 Group-based peer support (self-help) programmes for patients with persistent subthreshold depressive symptoms or mild to moderate depression and a chronic physical health problem, and for patients with subthreshold depressive symptoms that complicate the care of the chronic physical health problem, should:
 - be delivered to groups of patients with a shared chronic physical health problem
 - focus on sharing experiences and feelings associated with having a chronic physical health problem
 - be supported by practitioners who should:
 - facilitate attendance at the meetings
 - have knowledge of the patients' chronic physical health problem and its relationship to depression
 - review the outcomes of the intervention with the individual patients
 - consist typically of one session per week delivered over a period of 8 to 12 weeks.

 $^{^{42}}$ This recommendation (and recommendation 1.4.2.1 in NICE, 2009) updates the recommendations on depression only in NICE (2006).

- 7.5.1.8 Individual guided self-help programmes based on the principles of CBT (and including behavioural activation and problem-solving techniques) for patients with persistent subthreshold depressive symptoms or mild to moderate depression and a chronic physical health problem, and for patients with subthreshold depressive symptoms that complicate the care of the chronic physical health problem, should:
 - include the provision of written materials of an appropriate reading age (or alternative media to support access)
 - be supported by a trained practitioner, who typically facilitates the self-help programme and reviews progress and outcome
 - consist of up to six to eight sessions (face-to-face and via telephone) normally taking place over 9 to 12 weeks, including follow-up.
- 7.5.1.9 CCBT for patients with persistent subthreshold depressive symptoms or mild to moderate depression and a chronic physical health problem, and for patients with subthreshold depressive symptoms that complicate the care of the chronic physical health problem, should:
 - be provided via a stand-alone computer-based or web-based programme
 - include an explanation of the CBT model, encourage tasks between sessions, and use thought-challenging and active monitoring of behaviour, thought patterns and outcomes
 - be supported by a trained practitioner, who typically provides limited facilitation of the programme and reviews progress and outcome
 - typically take place over 9 to 12 weeks, including follow-up.

Treatment options for persistent subthreshold depressive symptoms or mild to moderate depression with inadequate response to initial interventions, and moderate and severe depression

- 7.5.1.10 For patients with persistent subthreshold depressive symptoms or mild to moderate depression and a chronic physical health problem who have not benefited from a low-intensity psychosocial intervention, discuss the relative merits of different interventions with the patient and provide:
 - an antidepressant (normally a selective serotonin reuptake inhibitor [SSRI]) or
 - one of the following high-intensity psychological interventions:
 - group-based CBT or
 - individual CBT for patients who decline group-based CBT or for whom it is not appropriate, or where a group is not available or
 - behavioural couples therapy for people who have a regular partner and where the relationship may contribute to the development or maintenance of depression, or where involving the partner is considered to be of potential therapeutic benefit⁴³.

⁴³This recommendation also appears in Section 8.5.2 where the pharmacological data is presented.

- 7.5.1.11 For patients with initial presentation of moderate depression and a chronic physical health problem, offer the following choice of high-intensity psychological interventions:
 - group-based CBT or
 - individual CBT for patients who decline group-based CBT or for whom it is not appropriate, or where a group is not available or
 - behavioural couples therapy for people who have a regular partner and where the relationship may contribute to the development or maintenance of depression, or where involving the partner is considered to be of potential therapeutic benefit.
- 7.5.1.12 For patients with initial presentation of severe depression and a chronic physical health problem, consider offering a combination of individual CBT and an antidepressant⁴⁴.
- 7.5.1.13 The choice of intervention should be influenced by the:
 - duration of the episode of depression and the trajectory of symptoms
 - previous course of depression and response to treatment
 - likelihood of adherence to treatment and any potential adverse effects
 - course and treatment of the chronic physical health problem patient's treatment preference and priorities⁴⁵.

Delivering high-intensity psychological interventions

- 7.5.1.14 For all high-intensity psychological interventions, the duration of treatment should normally be within the limits indicated in this guideline.

 As the aim of treatment is to obtain significant improvement or remission the duration of treatment may be:
 - reduced if remission has been achieved
 - increased if progress is being made, and there is agreement between the practitioner and the patient with depression that further sessions would be beneficial (for example, if there is a comorbid personality disorder or psychosocial factors that impact on the patient's ability to benefit from treatment)⁴⁶.
- 7.5.1.15 Group-based CBT for patients with depression and a chronic physical health problem should be:
 - delivered in groups (typically of between six and eight patients) with a common chronic physical health problem
 - typically delivered over a period of 6 to 8 weeks.
- 7.5.1.16 Individual CBT for patients with moderate depression and a chronic physical health problem should be:
 - delivered until the symptoms of depression have remitted (over a period that is typically 6 to 8 weeks and should not normally exceed 16 to 18 weeks)

⁴⁴This recommendation also appears in Section 8.5.2 of this guideline where the pharmacological data is presented. This recommendation also appears in NICE (2009).

⁴⁵This recommendation also appears in Section 8.5.2 where the pharmacological data is presented.

⁴⁶This recommendation also appears in NICE (2009).

- followed up by two further sessions in the 6 months after the end of treatment, especially if treatment was extended.
- 7.5.1.17 Individual CBT for patients with severe depression and a chronic physical health problem should be:
 - delivered until the symptoms of depression have remitted (over a period that is typically 16 to 18 weeks)
 - focused in the initial sessions (which typically should take place twice weekly for the first 2 to 3 weeks) on behavioural activation
 - followed up by two or three further sessions in the 12 months after the end of treatment.
- 7.5.1.18 Behavioural couples therapy for depression should normally be based on behavioural principles, and an adequate course of therapy should be 15 to 20 sessions over 5 to 6 months⁴⁷.

7.6 RESEARCH RECOMMENDATIONS

The GDG has made the following recommendations for research, based on its review of evidence, to improve NICE guidance and patient care in the future.

7.6.1 Combined medication and cognitive behavioural therapy for patients with moderate to severe depression and a chronic physical health problem

What is the clinical and cost effectiveness of combined medication and CBT compared with antidepressants or CBT alone for patients with moderate to severe depression and a chronic physical health problem?

Why this is important

There is limited evidence for the effectiveness of combined antidepressant treatment and CBT for patients with moderate to severe depression and a chronic physical health problem. Data from studies in patients with depression in the absence of a chronic physical health problem suggest that combined treatment may bring real benefit. However, uncertainty about medium-term outcomes for these patients remains. In addition to uncertainty about the effectiveness of the interventions, the potential for interactions between medication prescribed for depression and for chronic physical health problems is a concern. This needs to be considered in terms of both the difficulties that may arise from drug interactions and the anxieties of individual patients about this, which may reduce the likelihood of them complying with antidepressant medication. The answer to this question has practical implications for service delivery and resource allocation in the NHS.

The outcomes for this proposed study should involve both observer-rated and patient-rated assessments of acute and medium-term outcomes for at least 6 months,

⁴⁷This recommendation also appears in NICE (2009).

and an assessment of the acceptability and potential burden of the various treatment options. The study should be large enough to determine the presence or absence of any clinically important effects using a non-inferiority design together with robust health economic measures.

7.6.2 Peer support interventions compared with group-based exercise and treatment as usual for patients with mild to moderate depression and a chronic physical health problem

What is the clinical and cost effectiveness of group peer support and group-based exercise when compared with treatment as usual for patients with mild to moderate depression and a chronic physical health problem?

Why this is important

There is limited evidence for the effectiveness of peer support and exercise in the treatment of patients with depression and a chronic physical health problem. Although the available data suggest that both are practical and potentially acceptable treatments that may bring real benefit, uncertainty remains about medium-term outcomes. The answer to this question has practical implications for service delivery and resource allocation in the NHS.

This question should be answered in an adequately powered three-arm RCT that examines medium-term outcomes including cost effectiveness. The outcomes should reflect both observer-rated and patient-rated assessments for acute and medium-term outcomes for 12 months, and an assessment of the acceptability and potential burden of treatment options. The study should be large enough to determine the presence or absence of clinically important effects using a non-inferiority design with robust health economic measures.

7.6.3 Behavioural activation compared with antidepressant medication for patients with moderate to severe depression and a chronic physical health problem

What is the clinical and cost effectiveness of behavioural activation compared with antidepressant medication in the treatment of moderate to severe depression in patients with a chronic physical health problem?

Why this is important

There is limited evidence for the effectiveness of high-intensity psychological interventions in the treatment of moderate to severe depression in patients with a chronic physical health problem; the most substantial evidence base is for CBT. Recent developments suggest that behavioural activation may be an effective intervention for depression. In principle, this may be a more feasible treatment to deliver in routine care than CBT and could potentially contribute to increased treatment choice for

patients. The answer to this question would have practical implications for service delivery and resource allocation within the NHS.

This question should be answered using an RCT in which patients with moderate to severe depression and a chronic physical health problem receive either behavioural activation or antidepressant medication. The outcomes should be chosen to reflect both observer-rated and patient-rated assessments for acute and medium-term outcomes for at least 12 months and also assessment of the acceptability and burden of the treatment options. The study needs to be large enough to determine the presence or absence of clinically important effects using a non-inferiority design and robust health economic measures.

7.6.4 The efficacy of counselling compared with low-intensity cognitive and behavioural interventions and treatment as usual in the treatment of depression in patients with a chronic physical health problem

What is the relative efficacy of counselling compared with low-intensity cognitive and behavioural interventions and treatment as usual in patients with depression and a chronic physical health problem?

Why this is important

There is a limited evidence base for counselling compared with treatment as usual in the treatment of patients with depression and a chronic physical health problem. High-intensity cognitive and behavioural interventions have the best evidence base for efficacy, but there is limited evidence on the efficacy of low-intensity cognitive and behavioural interventions in patients with depression and a chronic physical health problem. The evidence on low-intensity cognitive and behavioural interventions for this guideline was largely supplemented by the evidence base in the depression guideline update (NICE, 2009). It is therefore important to establish whether either counselling or low-intensity cognitive and behavioural interventions are effective alternatives to treatment as usual for patients with a chronic physical health problem and should be provided in the NHS. The answer to this question will have important implications for the provision of psychological treatment in the NHS.

This question should be answered using an RCT design that reports short-term and medium-term outcomes (including cost-effectiveness outcomes) of at least 18 months' duration. Particular attention should be paid to the reproducibility of the treatment model and the training and supervision of the practitioners providing interventions to ensure that the treatments are both robust and generalisable. The outcomes chosen should reflect both observer-rated and patient-rated assessments of improvement and an assessment of the acceptability of the treatment options. Particular attention should be given to physical health and quality-of-life outcomes in addition to depression outcomes. The study needs to be large enough to determine the presence or absence of clinically important effects using a non-inferiority design, and mediators and moderators of response should be investigated.

8 PHARMACOLOGICAL INTERVENTIONS IN THE TREATMENT AND MANAGEMENT OF DEPRESSION IN ADULTS WITH A CHRONIC PHYSICAL HEALTH PROBLEM

8.1 INTRODUCTION

Since the introduction of monoamine oxidase inhibitors (MAOIs) and the first TCA, imipramine, in the late 1950s, many new antidepressants have been introduced and approximately 35 different antidepressants in a number of classes are currently available worldwide. There has been intensive research on the effects of drug therapy on depression and how drugs might alter the natural history of the disorder. A large number of reviews and meta-analyses have been conducted that sought to synthesise this vast literature, which includes those conducted for the first NICE depression guideline (NCCMH, 2004a) and the update (NCCMH, 2010).

There have been rather fewer studies of antidepressants for people with depression and a chronic physical health problem. Many of the meta-analyses of antidepressants exclude people with a physical health problem (for example, NCCMH, 2004a) and therefore it is difficult to assess the safety and efficacy of these medications in people with a physical health problem.

However, it should also be noted that treating depression in people with a chronic physical health problem is potentially more challenging in terms of the adverse effects of medication (because physical adverse effects are of much greater consequence in people with a chronic physical health problem). In addition, this population is likely to be taking a number of different medications related to their physical health problem and so there is a greater likelihood of potential interactions with antidepressants.

8.2 EFFICACY OF PHARMACOLOGICAL INTERVENTIONS

8.2.1 Introduction

There have been systematic reviews assessing the efficacy of antidepressants in various populations of people with a chronic physical health problem including stroke (for example, Hackett *et al.*, 2004), heart disease (for example, Dowlati *et al.*, 2010), cancer (for example, Rodin *et al.*, 2007) and HIV (Himelhoch & Medoff, 2005). It appears from these reviews that antidepressants are effective in a range of physically ill populations.

Pharmacological interventions

Definition and aim of review

The purpose of this review was to assess the efficacy of antidepressants for the treatment of depression in people with a chronic physical health problem. The search took the most inclusive approach setting filters only for RCTs and depression. Therefore, to minimise the risk of missing relevant references, no limits were placed on pharmacological interventions. The inclusion criteria of the review were limited to RCTs of the most commonly used antidepressants in clinical practice including SSRIs, TCAs, MAOIs, duloxetine, venlafaxine, bupropion, reboxetine, mirtazapine, trazodone, mianserin and psychostimulants (see Table 57 for further details). Outcomes were focused on depression, physical health and quality of life.

8.2.2 Databases searched and inclusion/exclusion criteria

Information about the databases searched and the inclusion/exclusion criteria used for this section of the guideline can be found in Table 57 (further information about the search for health economic evidence can be found in Section 8.6).

8.2.3 Studies considered⁴⁸

The review team conducted a new systematic search for RCTs that assessed the efficacy and safety of antidepressants (and related health economic evidence, see Section 8.6).

Table 57: Databases searched and inclusion/exclusion criteria for clinical evidence

| Electronic databases | MEDLINE, EMBASE, CINAHL, PsycINFO, Cochrane Library |
|----------------------|--|
| Date searched | Database inception to January 2009 |
| Study design | RCT |
| Patient population | People with depression and a chronic physical health problem |
| Interventions | SSRIs, TCAs, MAOIs, third generation antidepressants, trazodone, psychostimulants |
| Outcomes | Mean depression score, non-remission, non-response, physical health outcomes, tolerability |

⁴⁸Here and elsewhere in the guideline, each study considered for review is referred to by a study ID in capital letters (primary author and date of study publication, except where a study is in press or only submitted for publication, then a date is not used).

216

Sixty-one trials relating to clinical evidence met the eligibility criteria set by the GDG, providing data on 5,794 participants. Of these, one (SCT-MD-24) was unpublished and 60 were published in peer-reviewed journals between 1984 and 2008. In addition, 80 studies were excluded from the analysis. The most common reason for exclusion was insufficient evidence of depression in participants (further information about both included and excluded studies can be found in Appendix 18).

Of the 61 included trials, 49 compared antidepressants with placebo: 35 trials compared SSRIs with placebo, nine compared TCAs, two compared third generation antidepressants, two compared mianserin and one compared trazodone. In addition, trials were head-to-head comparisons of antidepressants: 14 compared SSRIs with TCAs, one compared an SSRI with another SSRI, one compared a tetracyclic with mianserin and one compared a TCA with nomifensine.

No studies were identified concerning switching and sequencing of antidepressants in patients with a chronic physical health problem. However, when forming recommendations the GDG considered evidence reviewed in Chapters 10 and 11 of the depression guideline update (see NCCMH, 2010).

8.2.4 Clinical evidence on antidepressants versus placebo

Summary study characteristics of the included studies are in Table 58 with full details in Appendix 18, which also includes details of excluded studies.

SSRIs

The majority of research in this area has investigated the use of SSRIs. A total of 36 RCTs compared SSRIs with placebo in people with depression and a chronic physical health problem. The summary evidence profiles are presented in Table 59 and Table 60. The full evidence profiles and associated forest plots can be found in Appendix 21 and Appendix 19, respectively.

There were mixed data concerning tolerability of SSRIs. No differences were found with placebo for leaving the study for any reason (RR = 1.11; 95% CI, 0.96, 1.27). However participants receiving SSRIs were more likely to leave the study due to adverse events (RR = 1.89; 95% CI, 1.23, 2.89).

There was consistent evidence that SSRIs had a small-to-medium benefit on depression outcomes in comparison with placebo. SSRIs were associated with lower levels of non-remission (all studies: RR = 0.81; 95% CI, 0.74, 0.88; double blind only: RR = 0.86; 95% CI, 0.78, 0.94) and non-response (all studies: RR = 0.83; 95% CI, 0.71, 0.97; double blind only: RR = 0.85; 95% CI, 0.76, 0.94) compared with placebo.

A robust positive effect was also found for mean change in depression rating scale score (see Table 60) although there were differences in the size of the effect depending on whether patient-rated (all studies: SMD = -0.17, 95% CI, -0.30, -0.04; double blind only: SMD = -0.17, 95% CI, -0.30, -0.04) or observer-rated (all studies SMD = -0.33, 95% CI, -0.47, -0.19; double blind only: SMD = -0.29, 95% CI, -0.41, -0.29) scales were used.

Table 58: Summary study characteristics of included studies of antidepressants versus placebo

| | SSRIs versus placebo | TCAs versus placebo* | Duloxetine versus placebo | Mianserin versus placebo | Trazodone versus placebo | Mirtazapine versus placebo |
|---------------------------------|---|--|---------------------------------|-------------------------------------|--------------------------------|----------------------------------|
| No. trials (total participants) | 35 RCTs (N = 3758) | 10 RCTs $(N = 497)$ | 1 RCT (N = 311) | $ 2 \text{ RCTs} \\ (N = 128) $ | 1 RCT $(N = 22)$ | 1 RCT $(N = 94)$ |
| Study IDs | (1) ANDERSEN1994 (2) BLUMENFIELD1997 (3) BROWN2005A (4) CHEN2002 (5) DEVOS2008 (6) EHDE2008 (7) EISER2005 (8) EVANS1997 (9) FISCH2003 (10) FRUEHWALD2003 (11) GLASSMAN2002 (12) GOTTLIEB2007 (13) LACASSE2004 (14) LEENTJENS2003 (15) LESPERANCE2007 (16) LUSTMAN2000 (17) LUSTMAN2000 (17) LUSTMAN2000 (17) LUSTMAN2000 (17) LUSTMAN2000 (19) MCFARLANE2001 (20) MENZA2008 (21) MORROW2003 | (1) ANDERSEN 1980 (2) BORSON 1992 (3) KIMURA 2000 (4) LAKSHMANAN 1986 (5) LIPSEY 1984 (6) LUSTMAN 1997A (7) MENZA 2008 (8) RABKIN 1994 (9) ROBINSON 2000 (10) TAN 1994 | WISE2007 | (1) COSTA1985 (2) VANHEERIN-GEN1996 | RAFFAELE1996 | VANDENBRINK 2002 |

| | DSM-III-R/ DSM-IV |
|--|---|
| | DSM-III-R |
| | (1) Clinical diagnosis (not clearly stated as DSM/ICD) (2) DSM-II-R/ DSM-IV |
| | DSM-IV |
| | (1) Clinical diagnosis (not clearly stated as DSM/ICD) (2) DSM-III-R/DSM-IV (3) Depression scale (4) HDRS (5) Clinical diagnosis (not clearly stated as DSM/ICD) (6)-(9) DSM-III-R/DSM-IV (10) GDS and BASDEC |
| (22) MURRAY2005A (23) MUSSELMAN2006 (24) PAILEHYVARINEN 2003 (25) PAILEHYVARINEN 2007 (26) RABKIN1999 (27) RABKIN2004 (28) RAZAVI1996 (29) ROBINSON2000 (30) SCT-MD-24 (31) STRIK2000 (32) TOLLEFSON1993 (33) WERMUTH1998 (34) WIART2000 | (1) HDRS (2)-(3) DSM-III-R/DSM-IV (4) Clinical diagnosis (not clearly stated as DSM/ICD) (5)-(7) DSM-III-R/DSM-IV (8) GMS-AGECAT (9) DSM-III-R/DSM-IV (10) HDRS (11) DSM-III-R/DSM-IV (12) BDI (13)-(15) DSM-III-R/DSM-IV (16) BDI (17)-(18) DSM-III-R/DSM-IV |
| | Diagnostic tool |

Table 58: (Continued)

| | SSRIs versus placebo | TCAs versus placebo* | Duloxetine versus placebo | Mianserin versus placebo | Trazodone versus placebo | Mirtazapine versus placebo |
|-------------------------|---|---|---------------------------------|--------------------------------|--------------------------------|----------------------------------|
| | (19) Inventory to Diagnose Depression (20) DSM–III–R/DSM–IV (21) CES-D (22)–(33) DSM–III–R/DSM–IV (34) DSM–III–R/DSM–IV and ICD–10 (35) HDRS | | | | | |
| Physical health problem | (1) Stroke (2) Renal disease (3) Asthma (4) Stroke (6)-(7) COPD (8) General medical illness (9) Cancer (10) Stroke (11)-(12) Cardiovascular disease (13) COPD (14) Parkinson's disease (15) Cardiovascular disease (15) Cardiovascular disease (17) Cardiovascular disease (18) HIV | (1) Parkinson's disease (2) COPD (3) Stroke (4) General medical illness (5) Stroke (6) Diabetes (7) Parkinson's disease (8) HIV (9) Stroke (10) General medical illness | General medical illness | (1)–(2) Cancer | Stroke | Cardiovascular disease |

| | Moderate depression: HDRS ~18 (SD not reported) |
|--|--|
| | Moderate depression: Zung depression rating scale ~61 (11) |
| | (1) Moderate depression: HDRS ~20 (4) (2) Moderate depression: HDRS ~21 (4) |
| | Moderate depression: HDRS ~22 (3) |
| | (1) Not reported (2) Severe depression: HDRS ~29 (6.5) (3) Mild depression: HDRS ~17.5 (4) (4) Severe depression: HDRS ~30 (9) (5) Not reported (6) Subthreshold depressive symptoms: BDI ~18.5 (7) (7) Moderate depression: HDRS ~20 (6) (8) Mild depression: HDRS ~17 (4) (9) Moderate depression: |
| (19) Cardiovascular disease (20) Parkinson's disease (21) Cancer (22) Stroke (23) Cancer (24)–(25) Diabetes (26)–(27) HIV (28) Cancer (29) Stroke (30) Diabetes (31) Cardiovascular disease (32) General medical illness (33) Parkinson's disease (34)–(35) Stroke | (1) Moderate depression: HDRS ~19 (3) (2) Not reported (3) Moderate depression: HDRS ~24 (SD not reported) (4) Moderate depression: HDRS ~19 (3) (5) Moderate depression: MADRS ~27 (4) (6) Mild depression: BDI ~23 (8) (8) Moderate depression: HDRS median ~20 |
| | Baseline severity: mean (SD) |

Table 58: (Continued)

| placebo | SSRIs versus placebo | TCAs versus placebo* | Duloxetine versus placebo | Mianserin versus placebo | Trazodone versus placebo | Mirtazapine versus placebo |
|--|---|---|---------------------------------|--------------------------------|--------------------------------|----------------------------------|
| (9) Subthreshol symptoms: Bris scale ~ 24 (6) (10) Severe depn ~31 (13) (11) Moderate c HDRS ~19.6 (12) Mild depre median = 21.5 (13) Subthresh (SD not reporte (14) Not reporte (15) Severe dep HDRS ~30 (15) Severe dep HDRS ~3 (17) Subthresh symptoms: BDI (18) Severe dep HDRS ~3 (4) (20) Moderate c HDRS ~19 (6) (21) Subthresh depressive symi | (9) Subthreshold depressive symptoms: Brief Zung rating scale ~ 24 (6) (10) Severe depression: HDRS ~31 (13) (11) Moderate depression: HDRS ~19.6 (12) Mild depression: BDI median = 21.5 (13) Subthreshold GDS ~ 18 (SD not reported) (14) Not reported (15) Severe depression: HDRS ~30 (16) Moderate depression: HDRS ~23 (8) (17) Subthreshold depressive symptoms: BDI ~4 (3)** (18) Severe depression: HDRS ~30 (4) (20) Moderate depression: HDRS ~30 (6) (21) Subthreshold depressive symptoms: | HDRS ~19 (5) (10) Subthreshold depressive symptoms: MADRS ~17.5 (3.5) | | | | |

| | | | G |
|---|--|--|---|
| CES-D ~15 (11) (22) Mild depression MADRS ~19 (6) (23) Moderate depression: HDRS ~22 (5.5) (24) Subthreshold depressive symptoms: BDI ~13 (8) | (25) Moderate depression: HADS ~14 (5) (26) Moderate depression: HDRS ~19 (5) (27) Mild depression: HDRS ~17.5 (4) | (28) Moderate depression: MADRS ~25.5 (7) (29) Moderate depression: HDRS ~19 (5) (30) Moderate depression: MADRS ~30 (4) (31) Moderate depression: | HDRS ~21.0 (SD not reported) (32) Moderate depression: HDRS ~24 (4) (33) Mild depression: HDRS ~17 (3) (34) Severe depression: HDRS ~28 (7) (35) Not reported |
| | | | |

Table 58: (Continued)

| | SSRIs versus placebo | TCAs versus placebo* | Duloxetine versus placebo | Mianserin versus placebo | Trazodone versus placebo | Mirtazapine versus placebo |
|---------------------|--|---|---------------------------------|--------------------------------|--------------------------------|----------------------------------|
| Length of treatment | (1)-(2) Up to 3 months (3) 3 to 6 months (4)-(5) Up to 3 months (6) 3 to 6 months (7)-(8) Up to 3 months (9)-(10) 3 to 6 months (11) 6 to 12 months (12)-(13) 3 to 6 months (14) Up to 3 months (15) 3 to 6 months (15) 3 to 6 months (16) Up to 3 months (17) 6 to 12 months (18) Up to 3 months (19) 6 to 12 months (20) Up to 3 months (21) Unclear: up to four cycles of chemotherapy (22) 6 to 12 months (23)-(24) Up to 3 months (25) 6 to 12 months (26) (27) Unclear: up to four cycles of chemotherapy (27) 6 to 12 months (28) Up to 3 months (29) 3 to 6 months | (1) Up to 3 months (2)–(3) 3 to 6 months (4)–(8) Up to 3 months (9) 3 to 6 months (10) Up to 3 months | Up to 3 months | Up to 3 months | Up to 3 months | Up to 6 months |

| | d Not reported | : Range: day 15 to 45 mg per day | Mean age in years: Mean age in years: Mean age in 52 years: 58 |
|---|--|---|--|
| | Not reported | Mean dose: 300 mg per day | Mean age i 70 |
| | Not reported | Range in mean dose: 45 to 60 mg per day | Mean age in years: 52 |
| | Not reported | Mean dose: 60 mg per day | Mean age in years: 58 |
| | Not reported | Range: Doxepin: 10 to 20 mg per day Imipramine: maxmium 200 mg per day Lofepramine: 70 mg per day Nortriptyline: 48 to 100 mg per day per day | Range of mean age in years: 38 to 80 |
| (30) Up to 3 months and 3 to 6 months (31)–(34) Up to 3 months (35) 3 to 6 months | (23) Up to 6 months' follow-up Not reported (31) Up to 4 months' continuation phase (33) Up to 12 months' continuation phase | Range: Range: Citalopram: 10 to 40 mg per day Doxepin: 10 to 20 mg per day Fluvoxamine: 100 to Imipramine: maxmium 150 mg per day 200 mg per day Paroxetine: 10 to 40 mg per day Lofepramine: 70 mg per day Setraline: 50 to 200 mg per day Per day | Range of mean age in years: 35 to 81.5 |
| | Length of follow-up/ continuation phase (where reported) | Dose | Age |

*Trials comparing desipramine to placebo were not included in the analysis.
**Study (LUSTMAN2006) looks at relapse prevention. Baseline figures reported are for the start of maintenance phase.

Table 59: GRADE evidence profile for SSRIs versus placebo

| Outcomes | No. of participants (studies) | Quality of the evidence (GRADE) | Risk ratios (95% Cls) |
|---|-------------------------------|---------------------------------------|--------------------------|
| Leaving the study early: any reason | 3137 (25) | ⊕⊕⊕O moderate¹ | RR 1.11 (0.96 to 1.27) |
| Leaving the study early: lack of efficacy | 358 | ⊕⊕⊕O | RR 0.43 |
| | (5) | moderate² | (0.16 to 1.16) |
| Leaving the study early: | 1661 | ⊕⊕⊕O | RR 1.89 |
| due to adverse events | (13) | moderate¹ | (1.23 to 2.89) |
| Depression: 1. Not achieving success/remission – patient rated | 60 | ⊕⊕⊕O | RR 0.74 |
| | (1) | moderate ³ | (0.46 to 1.18) |
| Depression: 1. Not achieving success/remission – observer rated | 1197 | ⊕⊕⊕O | RR 0.81 |
| | (14) | moderate ¹ | (0.74 to 0.88) |
| Depression: 2. Non- | 279 | ⊕⊕OO | RR 0.73 |
| response – patient rated | (3) | low ^{2,4} | (0.44 to 1.22) |
| Depression: 2. Non- | 1267 | ⊕⊕OO | RR 0.83 |
| response – observer rated | (19) | low ^{1,4} | (0.71 to 0.97) |

¹Some studies did not clearly report whether they were double blinded.

There were many fewer data on both quality of life and physical health outcomes. In addition, where these were reported, measures differed substantially between studies. In total there were seven studies that provided data on quality of life indicating a small benefit in favour of SSRIs (SMD = -0.27; 95% CI, -0.44, -0.10). However, there were a further five studies reporting the physical subscale of the SF-36 that showed no difference between groups (SMD = 0.02; 95% CI, -0.19, 0.23).

It was problematic to pool data on physical health outcomes because of differences between physical health conditions and because of varied reporting of outcomes. Few conclusions can be drawn on the impact of SSRIs on such outcomes.

TCAs

Nine trials compared TCAs with placebo in people with depression and a chronic physical health problem. The summary evidence profile is presented in Table 61. The

²CIs compatible with benefit and no benefit.

³Sparse data-only one study.

 $^{^{4}}I^{2} > 50\%$.

Table 60: GRADE evidence profile for SSRIs versus placebo (continuous data)

| Outcomes | No. of participants (studies) | Quality of the evidence (GRADE) | Effect size (95% Cls) |
|---|-------------------------------|---------------------------------------|-------------------------------|
| Depression: 3. Patient-rated continuous measures | 992 (13) | ⊕⊕⊕O moderate ¹ | SMD -0.17 (-0.30 to -0.04) |
| Depression: 4. Observer- rated continuous measures | 2116 (25) | ⊕⊕OO low ^{1,3} | SMD -0.33 (-0.47 to -0.19) |
| Quality of life: 1. Continuous measures for example, SQOLI, FACT-G | 524 (7) | ⊕⊕⊕O moderate ¹ | SMD -0.27 (-0.44 to -0.1) |
| Physical outcome/quality of life – general physical functioning/well-being (SF-36 physical component) | 338 (5) | ⊕⊕O moderate ² | SMD 0.02 (-0.19 to 0.23) |

¹Some studies did not clearly report whether they were double blinded.

full evidence profiles and associated forest plots can be found in Appendix 21 and Appendix 19, respectively.

There were only nine RCTs that compared TCAs with placebo and these were mostly conducted in the 1980s and 1990s. There was consistent evidence that TCAs were less well tolerated compared with placebo (see Table 61). People on TCAs were more likely to leave the study for any reason (RR = 1.33; 95% CI 0.88, 2.01) and because of adverse events (RR = 2.00; 95% CI, 1.06, 3.78).

There appeared to be evidence of medium-to-large benefits on most depression outcomes. Participants receiving TCAs were more likely to respond to treatment (RR = 0.53; 95% CI 0.41, 0.68). However, including only double-blinded studies reduced the size of the effect, resulted in very high heterogeneity ($I^2 = 85.4\%$) and the difference was no longer statistically significant (RR = 0.64; 95% CI, 0.34, 1.21).

There was no statistically significant effect on non-remission (RR = 0.71; 95% CI, 0.40, 1.29), but this may be due to a lack of power as only two small studies reported this outcome. Mean differences on observer-rated depression scales were also of a medium-to-large magnitude (all studies: SMD = -0.69; 95% CI, -0.92, -0.47; just double blinded: SMD = -0.55; 95% CI, -0.95, -0.15). Similar effects were found on patient-rated scales (all studies double blinded: SMD = -0.58; 95% CI, -1.14, -0.02), but only two studies reported such data.

There were very limited data on quality of life and physical health outcomes, therefore a meta-analysis of these outcomes was not prudent.

²CIs compatible with benefit and no benefit.

 $^{^{3}}I^{2} > 50\%$.

Table 61: GRADE evidence profile for TCAs versus placebo

| Outcomes | No. of participants (studies) | Quality of the evidence (GRADE) | Effect size |
|--|-------------------------------|---------------------------------------|-------------------------------|
| Leaving the study early: any reason | 302 (6) | ⊕⊕⊕O moderate ¹ | RR 1.33 (0.88 to 2.01) |
| Leaving due to adverse events | 239 (5) | ⊕⊕⊕⊕ high | RR 2.00 (1.06 to 3.78) |
| Depression: 1. Non- response (<50% improvement) – observer rated | 224 (5) | ⊕⊕⊕O moderate ³ | RR 0.53 (0.41 to 0.68) |
| Depression: 2. Not achieving success/ remission (reaching a specified cut-off) – patient rated | 75 (2) | ⊕⊕OO low ^{1,2} | RR 0.71 (0.40 to 1.29) |
| Depression: 4. Observer- rated continuous measures | 324 (8) | ⊕⊕⊕O moderate ³ | SMD -0.69 (-0.92 to -0.47) |

¹CIs compatible with benefit and no benefit.

Other drugs

There was only one study on trazodone (RAFFAELE1996), which indicated large benefits in comparison with placebo for mean depression rating scale score (SMD = -1.03; 95% CI, -1.93, -0.13). However, this study was not double blinded therefore it is difficult to draw conclusions.

There was also one study on mirtazapine (VANDENBRINK2002). Participants in the mirtazapine group were less likely to leave the study for any reason compared with placebo (RR = 0.57; 95% CI, 0.35, 0.94). There were small benefits in favour of mirtazapine in terms of non-remission (RR = 0.87; 95% CI 0.63, 1.21), non-response (RR = 0.83; 95% CI, 0.58, 1.20), and mean difference (SMD = -0.21; 95% CI, -0.62, 0.20) in depression scale data. None of these effects was statistically significant.

WISE2007 conducted a trial on duloxetine, which was found to be associated with a small-to-medium benefit in terms of mean difference on depression scale score (patient rated: SMD = -0.37; 95% CI, -0.67, -0.14; observer rated: SMD = -0.43; 95% CI, -0.71, -0.16).

²Two small studies.

³Some studies did not clearly report whether they were double blinded.

There were two studies examining mianserin versus placebo (COSTA1985, VANHEERINGEN1996), which found strong benefits favouring mianserin on leaving the study for any reason (RR = 0.43; 95% CI, 0.25, 0.75), non-response (RR = -0.47; 95% CI, 0.30, 0.74) and mean difference for depression score as measured on the HDRS (WMD = -5.97; 95% CI, -9.14. -2.80, SMD = -0.64; 95% CI, -1.00, -0.29).

There was only one trial on psychostimulants (WAGNER2000) for people with HIV, which lasted 2 weeks. There was a small, but not statistically significant, effect on depression (SMD = -0.36; 95% CI, -1.20, 0.49). There was a large effect on fatigue (SMD = -1.64; 95% CI, -2.64, -0.65).

8.2.5 Examining possible confounding effects on antidepressants versus placebo analyses

While there was reasonable consistency in the findings comparing antidepressants and placebo, the impact of different physical health problems, diagnosis of depression, baseline severity of depression and funding of the trial were considered important potential confounding factors. The impact of the type of physical health problem was assessed by subgroup analysis. All other outcomes were assessed with metaregression using double-blinded trials on clinician-rated mean depression score (as this outcome had the largest number of trials). Given the lack of data for all other drug classes, sensitivity analyses were limited to SSRIs and TCAs.

SSRIs

Assessing the impact of differences in the type of chronic physical health problem targeted by studies on depression outcome was limited by the dearth of studies for each physical illness. There was considerable overlap in CIs for most physical health problems including the illnesses that had the largest number of studies: stroke (SMD = -0.28; 95% CI, -0.70, 0.13), cardiovascular disease (SMD = -0.22; 95% CI, -0.39, -0.05) and diabetes (SMD = -0.24; 95% CI, -0.51, 0.03). This suggests that the type of physical health problem had little impact on antidepressant effect.

Whether or not a trial was sponsored by a drug company was not associated with treatment effect ($\beta = -0.03$; -0.34, 0.27, p = 0.82). Furthermore, mean baseline depression score was not associated with effect size ($\beta = -0.01$; -0.05, 0.01, p = 0.27). The effect of studies recruiting for people with a DSM/ICD diagnosis of depression had a slightly greater impact, but this was also not statistically significant ($\beta = -0.21$; -0.63, 0.20, p = 0.30).

TCAs

For TCAs, only the impact of mean baseline depression score and DSM/ICD diagnosis of depression could be assessed due to lack of data. Mean baseline depression score did not appear to predict mean change in depression ($\beta = -0.02$; -0.12, 0.08, p = 0.63). But having a DSM/ICD diagnosis was associated with an increase in effect ($\beta = -0.41$; -1.18, 0.37, p = 0.23), although this was not statistically significant.

8.2.6 Clinical evidence for head-to-head trials of antidepressants

Summary study characteristics of the included studies are in Table 62 with full details in Appendix 18, which also includes details of excluded studies.

SSRIs versus TCAs

Table 63 and Table 64 summarises the main outcomes of the analysis comparing SSRIs and TCAs. The full evidence profiles and associated forest plots can be found in Appendix 21 and Appendix 19, respectively.

There is consistent evidence that SSRIs were associated with better tolerability. For example, people who received SSRIs were less likely (although this was not statistically significant) to leave the study early for any reason (RR = 0.77; 95% CI, 0.58, 1.01) and less likely (although this was not statistically significant) to leave the study due to adverse events (RR = 0.81; 95% CI, 0.52, 1.27).

Efficacy did not differ between these two classes of drug with no statistically significant differences on non-remission (RR = 1.22; 95% CI, 0.88, 1.67), non-response (RR = 0.97; 95% CI, 0.83, 1.14) or mean differences (SMD = 0.04; 95% CI, -0.14, 0.22).

Other comparisons

There was a paucity of data comparing other drug classes. Only five head-to-head trials included comparisons besides SSRIs versus TCAs; all trials indicated little benefit of one drug class over another. The trials covered a range of physical health problems including diabetes (GULSEREN2005), epilepsy (ROBERTSON1985), stroke (ZHAO2005) and general medical illness (SCHIFANO1990), and included participants with both mild and moderate depression.

One study comparing two different SSRIs (GULSEREN2005) did not indicate any benefit for either drug (fluoxetine and paroxetine) in terms of efficacy and tolerability, with no statistically significant differences on leaving the study early (RR = 0.46; 95% CI, 0.05, 4.38), non-remission (RR = 0.76; 95% CI, 0.32, 1.80),non-response (RR = 1.15; 95% CI, 0.41, 3.21) or mean differences (SMD = 0.00; 95% CI, -0.88, 0.88). One study comparing citalogram and venlafaxine (ZHAO2005) did not indicate any benefit for either drug. The results for leaving the study early (RR = 0.69; 95% CI, 0.31, 1.55), non-remission (RR = 0.90; 95% CI, 0.71, 1.13)and non-response (RR = 0.81; 95% CI, 0.50, 1.13) were not statistically significant. Based on one small study (ROBERTSON1985), there was no benefit in terms of efficacy for TCAs when compared with nomifensine, with non-response data indicating no statistically significant differences (RR = 3.50 (0.89, 13.78). SCHIFANO1990 compared maprotiline and mianserin but failed to indicate any statistically significant differences between the two. For example, results for leaving the study early (RR = 0.58; 95% CI, 0.22, 1.51), non-response (RR = 0.75, (0.47, 1.19)) and mean differences (SMD = -0.47, 95% CI, -1.15, 0.21) did not indicate that one drug was more efficacious than the other.

Table 62: Summary study characteristics of included studies of head-to-head trials of antidepressants

| | SSRIs versus TCAs | Paroxetine versus fluoxetine | Citalopram versus venlafaxine | TCA versus nomifensine | Tetracyclic versus mianserin |
|------------------------------------|---|---------------------------------|-------------------------------------|---------------------------|------------------------------------|
| No. trials (total participants) | 14 RCTs (N = 2,487) | 1 RCT (N = 23) | 1 RCT (N = 82) | 1 RCT (N = 42) | 1 RCT (N = 48) |
| Study IDs | (1) ANTONINI2006 (2) BARONE2006 (3) BIRD2000 (4) CHEN2002 (5) DEVOS2008 (6) HOLLAND1998 (7) HUANG2005 (8) LI2005 (9) MENZA2008 (10) MUSSELMAN2006 (11) NELSON1999 (12) PEZELLA2001 (13) POLLOCK2000 (14) ROBINSON2000 (15) SCHWARTZ1999 | GULSEREN2005 | ZHAO2005 | ROBERTSON 1985 | SCHIFANO 1990 |

Table 62: (Continued)

| | SSRIs versus TCAs | Paroxetine versus fluoxetine | Citalopram versus venlafaxine | TCA versus nomifensine | Tetracyclic versus mianserin |
|----------------------------|---|------------------------------|-------------------------------------|---------------------------|------------------------------------|
| Diagnostic tool | (1)–(2) DSM–III–R/ DSM–IV (3) ICD–10 (4) Clinical diagnosis (not DSM/ICD) (5)–(6) DSM–III–R/ DSM–IV (7)–(8) Clinical diagnosis (not DSM/ICD) (9)–(11) DSM–III–R/ DSM–IV (12) ICD–10 (13)–(15) DSM–III–R/ DSM–IV | DSM-IV | Clinical diagnosis (not DSM/ICD) | DSM-III | |
| Physical health problem | (1)–(2) Parkinson's disease (3) Arthritis (4) Stroke (5) Parkinson's disease | Diabetes | Stroke | Epilepsy | General medical illness |

| | GDS ~19 (5) |
|--|--|
| | Moderate depression: HDRS ~23 (5) |
| | Not reported |
| | Mild depression: HDRS ~18 (3) |
| (6) Cancer (7) Heart disease (8) Epilepsy (9) Parkinson's disease (10) Cancer (11) Heart disease (12) Cancer (13) Heart disease (14) Stroke (15) HIV | (1) Moderate depression: HDRS ~20 (3) (2) Moderate depression: HDRS ~20 (4) (3) Mild depression: MADRS ~24 (5) (4) Moderate depression: HDRS ~23 (SD not reported) (5) Moderate depression: MADRS ~27 (4) (6) Moderate depression: HDRS ~23 (SD not reported) (7) Moderate depression: HDRS ~23 (7) Moderate depression: |
| | Baseline severity: mean (SD) |

Table 62: (Continued)

| SSRIs versus TCAs | s Paroxetine versus fluoxetine | Citalopram versus venlafaxine | TCA versus nomifensine | Tetracyclic versus mianserin |
|---|--------------------------------|-------------------------------------|---------------------------|------------------------------------|
| (8) Moderate depression: HDRS ~23 (SD not reported) (9) Moderate depression: HDRS ~20 (6) (10) Moderate depression: HDRS ~22 (6) (11) Moderate depression: HDRS ~23 (SD not reported) (12) Moderate depression: HDRS ~20 (SD not reported) (13) Moderate depression: HDRS ~20 (SD not reported) (14) Moderate depression: HDRS ~20 (SD not reported) (15) Moderate depression: HDRS ~19 (5) | ssion: ~23 ~20 ~es- es- | | | |

| Length of treatment | (1)-(2) 3 to 6 months (3)-(13) Up to 3 months (14) 3 to 6 months (15) Up to 3 months | 3 to 6 months | Up to 3 months | Up to 3 months | Up to 3 months |
|---|---|--|---|--|---|
| Length of follow-up/continuation phase (where reported) | (10) Up to 6 months' follow-up | No follow-up data reported | No follow-up data reported | No follow-up data reported | No follow-up data reported |
| Dose | (1) Sertraline: mean 50 mg per day; amitriptyline: mean 25 mg per day (2) Sertraline: mean 48.1 mg per day; pramipexole: mean 3.24 mg per day (3) Paroxetine: range 20–40 mg per day; amitriptyline: range 74–150 mg per day (4) Paroxetine: 200 mg per day; doxepin: 25 mg per day (5) Citalopram: 20 mg per day; doxepin: 25 mg per day | Fluoxetine: mean 20 mg per day; paroxetine: mean 20 mg per day | Citalopram: range 20–40 mg per day; venlafaxine: up to maximum 200 mg per day | Nomifensine: range 25–50 mg t.i.d.; amitripty- line: range 25–50 mg t.i.d. | Mianserin: up to maximum 90 mg per day; maprotiline: up to maximum 150 mg per day |

Table 62: (Continued)

| SSRIs versus TCAs | Paroxetine versus fluoxetine | Citalopram versus venlafaxine | TCA versus nomifensine | Tetracyclic versus mianserin |
|--|------------------------------|-------------------------------------|---------------------------|------------------------------------|
| 75 mg per day (6) Fluoxetine: range | | | | |
| 20–60 mg per day; desipramine: range | | | | |
| 100–150 mg per day (7) Fluoxetine: 20 mg | | | | |
| per day; clomipramine: | | | | |
| range 50–250 mg t.1.d. (8) Paroxetine: range | | | | |
| 20–40 mg per day; | | | | |
| doxepin: range | | | | |
| (9) Paroxetine: range | | | | |
| 12.5–37.5 mg per day; | | | | |
| nortriptyline: blood level | | | | |
| (10) Paroxetine: mean | | | | |
| 31 mg per day; | | | | |
| desipramine: mean | | | | |
| 113 mg per day | | | | |
| (11) Paroxetine: range | | | | |
| 20–40 mg per day; | | | | |

Table 63: GRADE evidence profile for SSRIs versus TCAs

| Outcomes | No. of participants (studies) | Quality of the evidence (GRADE) | Effect size |
|--|-------------------------------|---------------------------------------|---------------------------|
| Leaving the study early – any reason | 699 | ⊕⊕⊕⊕ | RR 0.77 |
| | (10) | high | (0.58 to 1.01) |
| Leaving study early due to adverse events | 441 | ⊕⊕⊕O | RR 0.81 |
| | (8) | moderate ¹ | (0.52 to 1.27) |
| Leaving study early due to adverse cardiac events | 81 | ⊕⊕⊕O | RR 0.14 |
| | (1) | moderate ² | (0.02 to 1.08) |
| Leaving the study early: due to lack of efficacy – at end of treatment | 24 (1) | ⊕⊕⊕O moderate² | RR 0.85 (0.14 to 5.06) |
| Depression: 1. Remission (below cut-off) | 170 | ⊕⊕⊕O | RR 1.22 |
| | (5) | moderate ¹ | (0.88 to 1.67) |
| Depression: 2. Non- response (<50% reduction) | 625 (8) | ⊕⊕⊕O moderate ¹ | RR 0.97 (0.83 to 1.14) |

¹CIs compatible with benefit and no benefit.

Table 64: GRADE evidence profile for SSRIs versus TCAs – continuous data

| Outcomes | No. of participants (studies) | Quality of the evidence (GRADE) | Effect size |
|--|-------------------------------|---------------------------------------|-----------------|
| Depression: 3. Continuous measures – observer rated scales | 471 | ⊕⊕⊕O | SMD 0.04 |
| | (9) | moderate ^{1,2} | (-0.14 to 0.22) |

¹CIs compatible with benefit and no benefit.

²Just one study.

³Visual inspection suggests important heterogeneity.

²Visual inspection suggests important heterogeneity.

8.2.7 Effectiveness studies on antidepressants

There were two studies that met the eligibility criteria of the review on the use of antidepressants in effectiveness trials (Myocardial Infarction and Depression-Intervention Trial [MIND-IT] and ENRICHD). These studies used a slightly different methodological approach to the efficacy studies reviewed above and therefore were not included in the meta-analysis but are discussed narratively in this section.

The advantages of effectiveness trials are, first, that sample sizes tend to be larger and provide longer follow-up than efficacy studies in this area, and second, that they seek to minimise differences between study conditions and routine clinical practice so such findings are more readily applicable to clinical practice. Therefore, it is important to compare the results found in these trials with the efficacy trials reviewed above to assess whether they confirm conclusions of the efficacy studies and/or provide additional data not usually reported in other trials. However, it should also be noted that there are clear disadvantages—given the complexity and the reduced level of control usually associated with these studies, it is difficult to draw firm conclusions on causality.

Myocardial Infarction and Depression-Intervention Trial

The MIND-IT is the largest European trial of interventions for people with depression and a chronic physical health problem. This study focused on the safety of anti-depressants in people who had a myocardial infarction; within this study a nested RCT was conducted comparing mirtazapine and placebo, which is included in the meta-analysis above (VANDENBRINK2002).

In total, 209 participants were randomised to receive an intervention and 122 to receive care as usual. Of those assigned to treatment, however, 115 were subsequently excluded (87 broke with the protocol and 28 did not have a depressive disorder). Of the remaining 94 in the treatment group, three dropped out, 47 received double-blind mirtazapine (in addition, 15 of these did not respond and then received open-label citalopram after 8 weeks), 23 received double-blind placebo followed by citalopram after 8 weeks and 21 only received placebo. Of those who received care as usual, 20 also received antidepressants. Given the large dropout after randomisation and the many differences within groups regarding their treatment, it is difficult to draw firm conclusions. However, this is a large study with relatively long follow-up data (18 months) and given the general paucity of data it is still of some importance in assessing the effectiveness of antidepressants.

It was observed (van Melle *et al.*, 2007) that non-remission (according to ICD–10 depression diagnosis) of 30.5% in the intervention group and 32.1% in the control group occurred, which was not statistically significant (OR = 0.93; 0.53, 1.63). For intention-to-treat analyses a similar lack of difference was found (OR = 1.09; 0.70, 1.70). This lack of effect may partly be explained by the often short-lived nature of depression after an myocardial infarction.

There were also no differences in the incidence of cardiac events (14% in the intervention group and 13% in the control group). Specifically comparing those receiving pharmacological treatment with those who did not in the usual care arm similarly found little difference (OR = 0.84; 95% CI 0.38, 1.84). This effect is reduced further when using an intention-to-treat (ITT) analysis (OR = 0.95; 0.41, 2.19). This suggests the use of mirtazapine is safe in people who have had a myocardial infarction but does not indicate a protective effect on further cardiac events.

Enhancing Recovery in Coronary Heart Disease

ENRICHD is a US study (Berkmann *et al.*, 2003) mainly consisting of participants who had a relatively recent myocardial infarction (median 6 days; compared with a minimum period of 3 months' post-myocardial infarction for the MIND-IT trial). This section will focus on the antidepressant treatment aspect of the trial (for further details on the results of this trial, see Chapter 7).

Berkmann and colleagues (2003) reported the main findings of this trial. The sample size was very large, with a total of 1238 patients randomised to receive an intervention and 1243 to receive usual care. There was high usage of antidepressants (mainly SSRIs) in both the treatment group (baseline 9.1%, at 6 months 20.5%, at end of follow-up 28%) and usual care group (baseline 3.8%, at 6 months 9.4%, at end of follow-up 20.6%). Although this study does not provide randomised data on antidepressant use versus control, it is still a large dataset that may be informative on evaluating the effectiveness of antidepressants.

For the primary outcome of the study, death or non-fatal myocardial infarction, there was a reduced risk for those taking antidepressants (adjusted hazard ratio = 0.63; 0.46, 0.87). Specifically for SSRI use, there was a further reduction in risk (adjusted hazard ratio = 0.57; 0.36, 0.85).

8.2.8 Clinical evidence summary

Antidepressants were associated with a reduction in depression outcomes of a small-to-medium magnitude. Most of the studies compared SSRIs with placebo and these reductions in depression were consistent across a range of physical health problems including cancer, diabetes, stroke and heart disease. There was also some evidence for benefit for TCAs compared with placebo. There was limited evidence for all other drugs. A number of trials compared SSRIs with TCAs and there appeared to be little difference in efficacy, but SSRIs appeared to be better tolerated and safer than TCAs.

Data on physical health outcomes and quality of life were limited and this was further hampered by inconsistent reporting in the efficacy trials. There was better reporting of cardiac outcomes in the two effectiveness trials. MIND-IT found no difference between people using antidepressants and those who did not on cardiac events. However, ENRICHD found a relatively large reduction in hazard ratio for fatal or non-fatal myocardial infarction particularly for participants receiving SSRIs (Berkmann *et al.*, 2003). Therefore, there is some evidence that SSRIs and

mirtazapine are safe for people who have had a myocardial infarction, and that SSRIs may actually be protective of further cardiovascular events.

8.3 ADVERSE EFFECTS OF PHARMACOLOGICAL INTERVENTIONS

8.3.1 Introduction

At the time of writing there are few reviews that seek to evaluate comprehensively antidepressants for people with depression and a chronic physical health problem in terms of effectiveness, adverse effects and interactions with other medications. This is particularly important given that treating depression in people with a physical health problem is potentially more challenging in terms of the adverse effects of medication (as the physical illness may make people more vulnerable to effects such as gastrointestinal bleeding and cognitive deficits). In addition, such people are likely to be taking a number of different medications related to their physical condition and there is, therefore, a greater likelihood of potential interactions with antidepressants. This issue of interactions is dealt with in detail in Section 8.4.

Definition and aim of review

The purpose of this review was to assess the adverse effects and adverse-effect burden of antidepressants for the treatment of depression in people with a chronic physical health problem. Following discussion with the GDG, the search was limited to systematic reviews assessing adverse effects related to weight (gain/loss), sexual functioning, cognition, gastrointestinal symptoms, cardiotoxicity and mortality. In addition, antidepressants were limited to those most commonly used in clinical practice including SSRIs, third-generation antidepressants, TCAs and MAOIs.

8.3.2 Databases searched and inclusion/exclusion criteria

Information about the databases searched and the inclusion/exclusion criteria used for this section of the guideline can be found in Table 65 (further information about the search for health economic evidence can be found in Section 8.4).

8.3.3 Studies considered⁴⁹

The review team conducted a new systematic search for RCTs that assessed the efficacy and safety of antidepressants and related health economic evidence (see Section 8.4).

⁴⁹Here and elsewhere in the guideline, each study considered for review is referred to by a study ID in capital letters (primary author and date of study publication, except where a study is in press or only submitted for publication, then a date is not used).

Table 65: Databases searched and inclusion/exclusion criteria for clinical evidence

| Electronic databases | MEDLINE, EMBASE, CINAHL, PsycINFO, Cochrane Library |
|----------------------|---|
| Date searched | Database inception to January 2009 |
| Study design | Systematic reviews |
| Patient population | People with depression and a chronic physical health problem |
| Interventions | SSRIs, third-generation antidepressants, TCAs, MAOIs, trazodone |
| Outcomes | Adverse effects of pharmacological interventions: weight gain/loss, sexual functioning, cognition, gastro-intestinal symptoms, cardiotoxicity and mortality |

Nineteen systematic reviews relating to clinical evidence met the eligibility criteria set by the GDG. All were published in peer-reviewed journals between 1999 and 2008. In addition, 58 studies were excluded from the analysis. The most common reason for exclusion was that no relevant outcomes were reported in the review (further information about both included and excluded studies can be found in Appendix 18).

8.3.4 Clinical evidence on adverse effects of antidepressants

The key characteristics of the included systematic reviews are summarised in Table 66.

Cardiovascular symptoms

Cardiovascular symptoms have received the most extensive attention in the literature in comparison with other adverse effects.

There is broad consensus that SSRIs are well tolerated in people with cardiovascular and cerebrovascular diseases (for example, Swenson *et al.*, 2006; Taylor, 2008). In addition, SSRIs do not appear to be associated with an increase in risk of cardiovascular adverse effects (Ramasubbu, 2004; Swenson *et al.*, 2006; Taylor, 2008). For example, in a meta-analysis assessing cardiovascular adverse effects in a variety of physical health problems, Swenson and colleagues (2006) found that the SSRI group had reduced risk of cardiovascular adverse events compared with placebo (OR = 0.69; 95% CI, 0.39, 1.21) and TCAs (OR = 0.46; 95% CI, 0.24, 0.86). This is also supported by a relatively low Fatal Toxicity Index (FTI; number of poisoning deaths per million prescriptions) for SSRIs of 2 (Taylor, 2008), suggesting a low risk of arrhythmia.

Continued

Table 66: Summary characteristics of included systematic reviews on adverse effects

| Study ID | Focus of review | Method of synthesis | Inclusion criteria | Kesuits |
|-------------------------------|-------------------------|---------------------|---|---|
| Taylor (2008) | Cardiovascular symptoms | Narrative | Design: no restriction (focus on meta-analyses) Population: people with cardiovascular diseases Intervention: most antidepressants | TCAs: highly cardiotoxic in overdose and may induce cardiovascular disease Reboxetine, duloxetine and venlafaxine increase blood pressure Other antidepressants: neutral or beneficial in various cardiovascular diseases |
| Swenson and colleagues (2006) | Cardiovascular | Meta-analysis | Design: RCT Population: people with a chronic physical health problem, people who misuse substances, and older adults Interventions: SSRIs and TCAs | SSRIs versus placebo: reduced risk of serious adverse events (not statistically significant) SSRIs versus TCAs: reduced risk of non-serious adverse events |

Table 66: (Continued)

| Study ID | Focus of review | Method of synthesis | Inclusion criteria | Results |
|--------------------------------|--------------------------|---------------------|--|---|
| Ramasubbu (2004) | Cerebrovascular symptoms | Narrative | Design: RCTs, controlled studies, WHO data monitoring programme, case studies Interventions: SSRIs | Controlled studies: no association between SSRIs and increased adverse cerebrovascular effects WHO data on SSRI induced cardiovascular effects: fluoxetine (122 cases), paroxetine (51), sertraline (47), citalopram (13), fluvoxamine (7) Case studies: 4 cases of vasoconstrictive stroke related to SSRIs |
| Weinreib and colleagues (2003) | Bleeding | Narrative | Design: controlled studies, national prescribing databases, case studies Intervention: SSRIs | Increased risk of bleeding associated with SSRIs and SSRI/non-steroidal anti- inflammatory drug (NSAID) use |
| Yuan and colleagues (2006) | Bleeding | Narrative | Design: controlled studies, national prescribing databases, case studies Intervention: SSRIs | Increased risk of bleeding associated with SSRIs and SSRI/NSAID use |

| colleagues (2006) | Sexual dysfunction | Narrative | Design: primarily RCTs, meta-analyses, supple- | SSRIs: paroxetine highest prevalence |
|-------------------|--------------------|---------------|--|---|
| | | | mented with controlled studies, case studies where data were limited | Third generation: venlafaxine highest prevalence; reboxetine, |
| | | | Intervention: SSRIs, third- | bupropion less risk |
| | | | generation antidepressants, TCAs, MAOIs | TCAs: clomipramine highest prevalence; amitryptyline, doxepin |
| | | | | lowest prevalence |
| | | | | MAOIs: high prevalence but less in moclobemide |
| Gregorian and | Sexual dysfunction | Narrative | Design: no limitations | SSRIs: consistent evidence of high |
| colleagues (2002) | | | Interventions: SSRIs | prevalence of sexual adverse effects compared with placeho: burnonion |
| | | | third generation | less adverse effects, nefazodone also |
| | | | | compared with SSRIs |
| Beasley (2000) | Fluoxetine | Meta-analysis | Design: RCTs | Increased risk of gastrointestinal |
| | | | 1.1.2 | symptoms, sexual dysfunction |
| | | | Intervention: Huoxetine | compared with placebo |
| | | | | Increased risk of gastrointestinal |
| | | | | symptoms (exception: constipation), but less risk of postural hypotension |
| | | | | compared with TCAs |

Table 66: (Continued)

| Study ID | Focus of review | Method of synthesis | Inclusion criteria | Results |
|---------------------------------|-----------------|---------------------|--|--|
| Wernicke and colleagues (2007) | Fluoxetine | Narrative | Design: no limitations Intervention: fluoxetine | Acceptable tolerability in a range of populations (diabetes, stroke, cancer and cardiovascular disease) |
| | | | | Increased risk of gastrointestinal symptoms One case report of loss of hypoglycaemic awareness in diabetes |
| Brambilla and colleagues (2005) | Fluoxetine | Meta-analysis | Design: RCT Intervention: fluoxetine | Gastrointestinal symptoms (nausea, vomiting and diarrhoea) higher prevalence in fluoxetine Weight: loss greater in fluoxetine compared with TCAs and other SSRIs |
| Dhillon (2008) | Bupropion | Narrative | Design: no limitation Intervention: bupropion | Risk of seizures with an incidence ~0.4% but increases 10-fold with higher doses (450 to 600 mg) Less risk of sexual dysfunction compared with SSRIs |
| | | | | Risk of weight loss compared with placebo Risk of increase in blood pressure |

| Demyttenaere & Jaspers (2008) | Bupropion and SSRIs | Narrative | Design: no limitation | Reduced risk of risk of adverse sexual effects in bupropion compared with SSRIs |
|----------------------------------|----------------------------------|-----------|---|---|
| | | | | Risk of weight loss for bupropion |
| | | | | Risk of weight loss for some SSRIs early on in treatment, but risk of weight gain later on in treatment |
| Duggan & Fuller (2004) | Duloxetine | Narrative | Design: no limitation | Increase in blood pressure |
| | | | Intervention: duloxetine | Possible risk of weight loss |
| | | | | Higher risk of sexual dysfunction compared with placebo |
| Wernicke and colleagues (2007) | Duloxetine | Narrative | Design: no limitation Intervention: duloxetine | Increase in palpitations, tachycardia, orthostatic hypotension, cholesterol compared with placebo |
| | | | | Sexual dysfunction higher than placebo |
| Hansen and colleagues (2005) | Second- and third- generation | Narrative | Design: no limitation | Venlafaxine higher risk of nausea and vomiting than SSRIs |
| | annachressanns | | med venton, danoacane | Mirtazapine associated with weight gain |

Table 66: (Continued)

| Study ID | Focus of review | Method of synthesis | Inclusion criteria | Results |
|-------------------------------|-----------------|--------------------------------|---|--|
| Machado and colleagues (2006) | Antidepressants | Meta-analysis | Design: RCTs | TCAs the highest overall adverse event profile, followed by SNRIs |
| | | | Intervention: most antidepressants | |
| Wade & Rosenberg (2001) | Citalopram | Narrative | Design: no limitations | Fewer adverse events than TCAs (constipation, tachycardia) |
| | | | Intervention: citalopram | No differences found between citalopram and other SSRIs |
| Keller (2000) | Citalopram | Narrative | Design: no limitations | Greater risk of nausea than placebo, but less than fluvoxamine. Risk of small increase in heartbeat |
| Edwards & Anderson (1999) | SSRIs | Meta-analysis and narrative | Design: minor limitation – a number of included studies also included a percentage of patients with psychosis | Committee on Safety of Medicines and prescription-event monitoring data: greater risk of adverse events, including discontinuation reaction to paroxetine and greater risk of gastrointestinal adverse events to fluvoxamine and paroxetine compared with other SSRIs Controlled studies: more patients discontinued fluvoxamine because of adverse events. Fewer patients discontinued sertraline. |

TCAs have been found to be associated with a greater risk of cardiovascular-related adverse effects in comparison with SSRIs, as discussed above. As a consequence of their Na⁺ channel blocking properties (Class I anti-arrhythmic effect), TCAs are likely to be pro-arrhythmic in patients with recent myocardial infarction and their use is contraindicated (BNF; British Medical Association & the Royal Pharmaceutical Society of Great Britain, 2008). Following the Cardiac Arrhythmia Suppression Trial (CAST) I study (Echt *et al.*, 1991), all Class I anti-arrhythmics are used extremely cautiously in all patients with significant structural heart disease hence the same should apply to TCAs. In addition, they have been found to be highly cardiotoxic in overdose and may induce cardiovascular disease (Taylor, 2008). The FTIs for TCAs range from 12 to 43. However, lofepramine is an exception with a low FTI of between 1.3 and 2.7. In TCA overdose, cardiac arrhythmia and seizures probably account for the majority of deaths (Taylor, 2008).

Other antidepressants were associated with possible risk of cardiovascular problems, although further data is required to confirm this. Duloxetine appears to be associated with small increases in diastolic blood pressure, tachycardia and cholesterol compared with placebo (Duggan & Fuller, 2004; Wernicke *et al.*, 2007). In addition, bupropion was found to increase blood pressure in two case reports (Dhillon *et al.*, 2008). The FTI for venlafaxine is estimated at between 13 and 18, which indicates moderate acute toxicity. However, it appears not to effect changes in ECG in standard doses or be associated with arrhythmia in overdose (Taylor, 2008). In contrast, for mirtazapine, reboxetine and mianserin the FTIs are of a similar magnitude to those of the SSRIs (Taylor, 2008), suggesting that they are relatively safe with regards to proarrhythmic effects.

Bleeding

Two systematic reviews were identified concerning the association between SSRIs and bleeding (Weinrieb *et al.*, 2003; Yuan *et al.*, 2006). Evidence on this association is provided from several observational studies often using data from national prescribing databases. A study utilising data from the General Practice Research Database in the UK (De Abajo *et al.*, 1999) found an increased risk of bleeding for people on SSRIs (adjusted rate ratio = 3.0; 95% CI, 2.1, 4.4); this risk was magnified with concurrent SSRI and NSAID use (rate ratio of 15.6). Similar findings were also identified when using a Danish prescribing database (Dalton *et al.*, 2003); SSRI use (RR = 3.6; 95% CI, 2.7, 4.7), and particularly concurrent NSAID and SSRI use (RR = 12; 95% CI, 7.1, 19.5), were associated with gastrointestinal bleeding. Both systematic reviews concluded that extreme caution was required when prescribing SSRIs in populations at risk of bleeding disorders.

Gastrointestinal symptoms

There was some evidence that SSRIs were associated with a greater risk of gastrointestinal symptoms such as nausea, vomiting and diarrhoea. This was slightly higher in fluoxetine than other SSRIs, TCAs and placebo (Beasley *et al.*, 2000; Brambilla et al., 2005). Citalopram was associated with a lower risk of nausea compared with fluvoxamine (Keller, 2000). TCAs were associated with higher risk of constipation when compared with fluoxetine (Beasley et al., 2000)

Sexual dysfunction

The association between antidepressants and sexual dysfunction was considered specifically in two of the included systematic reviews (Gregorian *et al.*, 2002; Werneke *et al.*, 2006) but also as an outcome in a number of other included reviews.

There was consistent evidence of sexual adverse effects in association with SSRI use (Beasley *et al.*, 2000; Gregorian *et al.*, 2002; Keller, 2000; Werneke *et al.*, 2006). The prevalence of sexual adverse effects appeared to be particularly high in paroxetine (Werneke *et al.*, 2006). There was also evidence of increased risk of sexual adverse effects in citalopram (Werneke *et al.*, 2006), fluoxetine (Beasley *et al.*, 2000) and most other SSRIs in comparison with placebo. Comparisons between SSRIs and other antidepressants show lower risk of sexual adverse effects in bupropion compared with both sertraline and fluoxetine. There was more sparse evidence showing amitryptiline and nefazodone were also associated with lower risk of sexual dysfunction compared with SSRIs.

TCAs as a class had the highest risk with up to 90% of participants reporting adverse effects, although there were marked differences between TCAs with clomipramine associated with the highest risk and amitriptyline and doxepin the lowest.

Venlafaxine (Werneke *et al.*, 2006) and duloxetine (Duggan & Fuller, 2004) also appeared to increase risk of sexual adverse effects compared with placebo. Although duloxetine (50.2%) was associated with a slightly lower prevalence of sexual dysfunction than paroxetine (61.5%), the risk was much higher than with placebo. As discussed above, bupropion seems to have a low risk of sexual adverse effects; this was also found for reboxetine (Werneke *et al.*, 2006).

Weight

There was consistent evidence that fluoxetine was associated with greater loss in weight compared with placebo (Beasley *et al.*, 2000), TCAs and other SSRIs (Brambilla *et al.*, 2005). However, as noted by Demyttenaere and Jaspers (2008), these effects are reported early on in treatment. When assessing continuation studies there is a possibility that paroxetine and fluoxetine may actually be associated with weight gain but this needs further research to establish this finding.

There was evidence that some other antidepressants have an impact on weight. People taking bupropion were twice as likely to experience greater than 2 kg reduction in weight than people on placebo (Dhillon *et al.*, 2008). Duloxetine was also associated with weight loss with a mean reduction of 2.2 kg compared with 1 kg for placebo (Duggan & Fuller, 2004). In contrast, mirtazapine was associated with weight gain of approximately 2 kg over 8 to 13 weeks (Hansen *et al.*, 2005). There is also some evidence from early studies that TCAs were also associated with weight gain (Berken *et al.*, 1984; Fava, 2000).

8.4 INTERACTIONS BETWEEN MEDICATIONS FOR TREATING PHYSICAL HEALTH PROBLEMS AND ANTIDEPRESSANTS

8.4.1 Introduction

Drug interactions are classified as pharmacokinetic or pharmacodynamic in nature. In pharmacokinetic interactions, one drug affects the absorption, distribution, metabolism or elimination of other co-administered drugs. In pharmacodynamic interactions, one drug opposes or enhances the pharmacological action of another through, for example, competition for receptor sites or by affecting the same physiological process in different ways. Antidepressant drugs are associated with both pharmacokinetic and pharmacodynamic interactions, the former being more clinically relevant with SSRIs and lithium, and the latter with TCAs.

The BNF includes a summary appendix dedicated to drug interactions. More detailed information can be found in *Stockley's Drug Interactions* (Baxter, 2008). These sources should be checked before adding new drugs to a prescription, particularly if: (1) any of the drugs prescribed have a narrow therapeutic index, that is are ineffective at low doses/plasma levels and potentially toxic at higher doses/plasma levels; or (2) are known to affect cardiac or renal function. The narrative summary below is illustrative only; it is not a comprehensive account of all drug interactions with antidepressants. For further details see Appendix 16.

8.4.2 Pharmacokinetic interactions

The most significant pharmacokinetic interactions involving antidepressants are mediated through inhibition of hepatic cytochrome P450 (CYP) metabolising enzymes. Some SSRIs are potent inhibitors of individual or multiple CYP pathways. It should be noted that the clinical consequences of pharmacokinetic interactions in an individual patient can be difficult to predict – the degree of enzyme inhibition, the relationship between plasma level and pharmacodynamic effect for each affected drug, and patient-specific factors such as variability in the role of primary and secondary metabolic pathways and the presence of comorbid physical health problems will all influence outcome.

In general, inhibition of a specific CYP enzyme will lead to increased plasma levels and enhanced effect (possibly frank toxicity) from other co-administered drugs that are metabolised by the same CYP enzyme. Examples of antidepressant mediated interactions can be seen in Table 67.

Inducers of CYP have the potential to reduce plasma levels of co-prescribed drugs leading to treatment failure. Known inducers include cigarette smoke (CYP1A2), carbamazepine (CYP1A2, 2D6 and 3A4) and rifampicin (CYP3A4). A patient, for example, who is prescribed a TCA and who stops smoking may experience increased side effects or even toxicity from the TCA. While no licensed antidepressants are known inducers of CYP, the herbal preparation St John's wort can precipitate a number of significant interactions in this way.

Table 67: Pharmacokinetic interactions (Greenblatt *et al.*, 1998; HIV InSite, 2008; Lin & Lu, 1998; Mitchell, 1997; Richelson, 1998; Taylor, 1997)

| CYP4501A2 | CYP4502C9/19 | CYP4502D6 | CYP4503A4 | |
|---------------|---------------|----------------|------------------|--|
| Inhibited by: | Inhibited by: | Inhibited by: | Inhibited by: | |
| Cimetidine | Cimetidine | Chlorpromazine | Amprenavir | |
| Ciprofloxacin | Delavirdine | Duloxetine | Delavirdine | |
| Erythromycin | Fluoxetine | Fluoxetine | Erythromycin | |
| Fluvoxamine | Fluvoxamine | Fluphenazine | Fluoxetine | |
| Paroxetine | Sertraline | Haloperidol | Fluvoxamine | |
| | | Paroxetine | Ketoconazole | |
| | | Ritonavir | Nelfinavir | |
| | | Sertraline | Paroxetine | |
| | | TCAs | Saquinavir | |
| | | | Sertraline | |
| | | | TCAs | |
| Metabolises: | Metabolises: | Metabolises: | Metabolises: | |
| Caffeine | Diazepam | Cimetidine | Benzodiazepines | |
| Clozapine | Flecainide | Clozapine | Calcium blockers | |
| Duloxetine | Omeprazole | Codeine | Carbamazepine | |
| Mirtazapine | Phenytoin | Donepezil | Clozapine | |
| Propranolol | Metoprolol | Haloperidol | Donepezil | |
| TCAs | TCAs | Codeine | Olanzapine | |
| Theophylline | | Mirtazapine | Erythromycin | |
| Tolbutamide | | Phenothiazines | Galantamine | |
| Warfarin | | Pimozide | Haloperidol | |
| | | Propafenone | Methadone | |
| | | Risperidone | Mirtazapine | |
| | | TCAs | Reboxetine | |
| | | Tramadol | Risperidone | |
| | | Trazodone | Steroids | |
| | | Venlafaxine | TCAs | |
| | | | Terfenadine | |
| | | | Trazodone | |
| | | | Valproate | |
| | | | Venlafaxine | |
| | | | Z-hypnotics | |

Note: SSRIS and SNRIs are in bold type.

Most SSRIs are CYP inhibitors and the magnitude of the effect is dose related. Notable examples are: (1) fluvoxamine, a potent inhibitor of CYP1A2 that results in a significant interaction potential with a variety of other drugs, for example increased bleeding risk with warfarin, and increased seizure risk with clozapine; (2) fluoxetine and paroxetine, potent inhibitors of CYP2D6 and CYP3A4; (3) citalopram, escitalopram, sertraline and duloxetine, moderate inhibitors of CYP2D6.

TCAs are thought to have minimal effects on CYP enzymes, but there are few clinical studies to support this assumption. The metabolism of TCAs is inhibited (TCA levels increased with an associated increased risk of side effects) by drugs that inhibit CYP1A2, CYP2C9/19, CYP2D6 and CYP3A4. For example, the addition of fluoxetine to imipramine or nortriptyline can result in an up to four-fold increase in serum levels of the TCA. Other commonly prescribed drugs that can raise TCA levels include ciprofloxacin, erythromycin and cimetidine.

St John's wort is a herbal preparation that can be bought without a prescription. It is a known potent inducer of several CYP enzymes, an effect that can lead to increased metabolism of co-prescribed drugs and consequent treatment failure. Clinically significant interactions with St John's wort include anticonvulsant drugs, digoxin, protease inhibitors, theophylline, ciclosporin, oral contraceptives and warfarin (Committee on Safety of Medicines, 2000). In addition, being a serotonergic drug, St John's wort can precipitate serotonin syndrome when used in combination with SSRIs or other serotonergic drugs.

Pharmacokinetic interactions involving lithium

Unlike antidepressants, lithium is not metabolised by the liver. It is primarily excreted unchanged in urine; to the kidney, lithium is indistinguishable from sodium. Lithium has a narrow therapeutic index; the differences between a sub-therapeutic, therapeutic and toxic plasma level are small. It therefore follows that other drugs that alter the way in which the kidney handles sodium, or reduce the glomerular filtration rate, can precipitate clinically significant interactions with lithium. In addition, lithium is often prescribed for older patients many of whom also require treatment with drugs that have the potential to decrease renal elimination of lithium (Juurlink *et al.*, 2004). These drugs include angiotensin-converting enzyme (ACE) inhibitors, diuretics (used to treat cardiovascular disease) and NSAIDs (used to treat pain and inflammation). Such drugs can be co-prescribed safely with lithium if the interacting drug is taken regularly and lithium levels are checked (and the dose altered as necessary) after the interacting drug is initiated or the dose is changed.

ACE inhibitors can increase lithium serum levels. The magnitude of this effect is unpredictable and ranges from no increase to four-fold. The full effect can take several weeks to develop. ACE inhibitors can also precipitate renal failure, so extra care is needed in monitoring both serum creatinine and lithium, if these drugs are prescribed together. Care is also required with angiotensin-2 antagonists.

Diuretics can increase serum lithium levels, any effect usually being apparent within 10 days of a thiazide diuretic being prescribed; again, the magnitude of the rise is unpredictable and can vary from 25 to 400%. Loop diuretics are somewhat safer. Patients taking diuretics may have been advised to restrict their salt intake and this

may contribute to the risk of lithium toxicity in these individuals. The addition of diuretic therapy to ongoing lithium treatment can cause severe lithium toxicity.

NSAIDs can increase serum lithium levels. Both the onset (from a few days to several months) and magnitude of the rise (10% to over 400%) are unpredictable for any given patient. Ibuprofen can be obtained without a prescription and so patients should be aware of the potential interaction. Lithium toxicity has also been reported with cyclooxygenase-2 inhibitors.

8.4.3 Pharmacodynamic interactions

TCAs are involved in a number of pharmacodynamic interactions (Watsky & Salzman, 1991). They are antagonists at histamine, H1, receptors and show additive effects with other sedative drugs and alcohol. TCAs also possess anticholinergic properties that exacerbate dry mouth, constipation, blurred vision and problems with cognition associated with other anticholinergic drugs. They cause postural hypotension by antagonising adrenergic alpha-1 receptors and may show additive effects with other alpha blockers and hypotensive drugs in general; this may, for example, increase the risk of falls. All TCAs are cardiac sodium channel antagonists and are associated with arrhythmogenic activity and QRS prolongation. Their use should be avoided in patients taking drugs that affect cardiac conduction (for example, antiarrhythmics and moxifloxacin) and caution is required with drugs likely to lead to electrolyte disturbance (for example, diuretics). TCAs also lower seizure threshold; caution is required when prescribing other proconvulsive drugs and in epilepsy. Some TCAs (amitriptyline, clomipramine) are serotonergic and may have additive effects (risk of serotonin syndrome) with other serotonergic drugs (for example, SSRIs, selegiline, tramadol, triptans, St John's wort).

SSRIs (Edwards & Anderson, 1999; Mitchell, 1997) increase serotonergic transmission and show additive effects with other serotonergic drugs (for example, tramadol, selegiline, triptans and St John's wort), increasing the risk of serotonin syndrome. SSRIs also inhibit platelet aggregation and are associated with an increased risk of bleeding. Upper gastrointestinal bleeding is a particular concern in older patients receiving SSRIs in combination with aspirin or NSAIDs (Loke *et al.*, 2008). SSRIs may also lower seizure threshold, which can complicate the management of osteoporosis). They seem to be more likely than other antidepressants to cause hyponatraemia, particularly in older people; the risk may be increased by other drugs that increase sodium loss, such as diuretics. Duloxetine and venlafaxine have a similar profile.

MAOIs (Livingston & Livingston, 1996) are involved in potentially serious pharmacodynamic interactions with sympathomimetic drugs, pressor agents and serotonergic or noradrenergic drugs. Hypertensive crisis and serotonin syndrome can result.

Mirtazapine causes additional drowsiness and cognitive impairment when taken with other sedatives. It should not be used at the same time as MAOIs and should be used with caution with other serotonergic or noradrenergic drugs.

Reboxetine should not be given at the same time as MAOIs or ergot derivatives.

8.5 ANTIDEPRESSANT DISCONTINUATION SYMPTOMS

8.5.1 Introduction

There can be confusion over the use of the terms 'addiction', 'psychological dependence' and 'physical dependence' when referring to drugs. This has been associated with concern in the mind of the public about whether antidepressants (and indeed other psychotropic drugs) may be addictive. The DSM–IV (APA, 1994) definition of 'substance dependence' consists of a combination of psychological, physiological and behavioural effects that together comprise what is commonly called addiction. The diagnosis of substance dependence/addiction requires at least three of the following:

- (1) tolerance (marked increase in amount; marked decrease in effect)
- (2) characteristic 'withdrawal' symptoms or substance taken to relieve withdrawal
- (3) substance taken in larger amount and for longer period than intended
- (4) persistent desire or repeated unsuccessful attempt to quit
- (5) much time/activity to obtain, use, recover from the substance
- (6) important social, occupational or recreational activities given up or reduced
- (7) use continues despite knowledge of adverse consequences (for example, failure to fulfil role obligation, using when physically hazardous).

Physical dependence refers to the first two features (tolerance to the effect and 'withdrawal' symptoms) and substance dependence/addiction can be with or without physical dependence. There is no evidence that antidepressants cause psychological dependence or adverse behavioural and functional effects in the sense defined by criteria 3 to 7 above, and therefore antidepressants are not 'addictive' in the accepted sense of the word used to describe dependence on drugs like alcohol or opioids. There is also no good evidence to support tolerance to the therapeutic effect of antidepressants (Zimmerman & Thongy, 2007) and therefore the debate about whether or not antidepressants cause physical dependence centres on the symptoms some people experience when stopping antidepressants. It is important is to understand the nature of the phenomenon and its implications for people with depression who have antidepressant treatment. In this guideline these are described as 'discontinuation symptoms', which is a term that makes no assumption about their status.

Discontinuation symptoms can be broadly divided into six groups; affective (for example, irritability), gastrointestinal (for example, nausea), neuromotor (for example, ataxia), vasomotor (for example, sweating), neurosensory (for example, paraesthesia), and other neurological (for example, dreaming; Delgrado, 2006). They may be new or hard to distinguish from some of the original symptoms of the underlying illness. By definition they must not be attributable to other causes. They are experienced by at least a third of patients (Lejoyeux *et al.*, 1996; Medicine and Healthcare products Regulatory Agency [MHRA], 2004) and are seen to some extent with all antidepressants (Taylor *et al.*, 2006). Of the commonly used antidepressants, the risk of discontinuation symptoms seems to be greatest with paroxetine, venlafaxine and amitriptyline (Taylor *et al.*, 2006). There have been prospective studies, including

some RCTs and quasi-randomised trials, which have examined the effect of discontinuation in people taking paroxetine and other antidepressants. These studies suggest an increase in discontinuation symptoms in those taking paroxetine compared with escitalopram (Baldwin *et al.*, 2006), fluoxetine (Bogetto *et al.*, 2002; Judge *et al.*, 2002; Hindmarch *et al.*, 2000; Michelson *et al.*, 2000; Rosenbaum *et al.*, 1998), sertraline (Hindmarch *et al.*, 2000; Michelson *et al.*, 2000), and citalopram (Hindmarch *et al.*, 2000). In addition, two RCTs measuring discontinuation symptoms when stopping antidepressants after 8 weeks of treatment found that these were more common with venlafaxine than escitalopram (Montgomery *et al.*, 2004), and moderate and severe symptoms were more common on venlafaxine compared with sertraline (Sir *et al.*, 2005).

The onset is usually within 5 days of stopping treatment, or occasionally during taper or after missed doses (Michelson *et al.*, 2000; Rosenbaum *et al.*, 1998). This is influenced by a number of factors, which may include a drug's half-life. Symptoms can vary in form and intensity, and can occur in any combination. They are usually mild and self-limiting, but can be severe and prolonged, particularly if withdrawal is abrupt. Some symptoms are more likely with individual drugs, for example dizziness and electric shock-like sensations with SSRIs, and sweating and headache with TCAs (Haddad, 2001; Lejoyeux *et al.*, 1996).

8.5.2 Factors affecting the development of discontinuation symptoms

Although anyone can experience discontinuation symptoms, the risk is increased in those prescribed short half-life drugs (Rosenbaum *et al.*, 1998), such as paroxetine and venlafaxine (Fava *et al.*, 1997; Hindmarch *et al.*, 2000; MHRA, 2004). They can also occur in patients who do not take their medication regularly. Two-thirds of patients prescribed antidepressants skip a few doses from time to time (Meijer *et al.*, 2001). The risk is also increased in those who have been taking antidepressants for 8 weeks or longer (Haddad, 2001); those who developed anxiety symptoms at the start of antidepressant treatment (particularly with SSRIs); those receiving other centrally acting medication (for example, antihypertensives, antihistamines, antipsychotics); children and adolescents; and those who have experienced discontinuation symptoms before (Haddad, 2001; Lejoyeux & Ades, 1997).

Discontinuation symptoms may also be more common in those who relapse on stopping antidepressants (Zajecka *et al.*, 1998; Markowitz *et al.*, 2000).

8.5.3 Clinical relevance

The symptoms of a discontinuation reaction may be mistaken for a relapse of illness or the emergence of a new physical illness (Haddad, 2001) leading to unnecessary investigations or reintroduction of the antidepressant. Symptoms may be severe enough to interfere with daily functioning. Another point of clinical relevance is that patients who experience discontinuation symptoms may assume that this means that

antidepressants are addictive and not wish to accept further treatment. It is very important to counsel patients before, during and after antidepressant treatment about the nature of this syndrome.

8.5.4 How to avoid discontinuation symptoms

Although it is generally advised that antidepressants (except fluoxetine) should be discontinued over a period of at least 4 weeks, preliminary data suggest that it may be the half-life of the antidepressant rather than the rate of taper that ultimately influences the risk of discontinuation symptoms (Tint *et al.*, 2008).

When switching from one antidepressant to another with a similar pharmacological profile, the risk of discontinuation symptoms may be reduced by completing the switch as quickly as possible (a few days at most). A different approach may be required at the end of treatment where a slower taper is likely to be beneficial.

The half-life of the drug should be taken into account. The end of the taper may need to be slower as symptoms may not appear until the reduction in the total daily dosage of the antidepressant is substantial. Patients receiving MAOIs may need dosage to be tapered over a longer period. Tranylcypromine may be particularly difficult to stop. It is not clear if the need for slow discontinuation of MAOIs, and particularly tranylcypromine, is due to the discontinuation syndrome or the loss of other neurochemical effects of these drugs. Since it is not possible to disentangle these phenomena, the clinical advice is that patients on MAOIs and those at-risk patients need a slower taper (Haddad, 2001).

Many patients experience discontinuation symptoms despite a slow taper. For these patients, the option of abrupt withdrawal should be discussed. Some may prefer a short period of intense symptoms over a prolonged period of milder symptoms.

8.5.5 How to treat

There are no systematic randomised studies in this area. Treatment is pragmatic. If symptoms are mild, reassure the patient that these symptoms are not uncommon after discontinuing an antidepressant and that they will pass in a few days. If symptoms are severe, reintroduce the original antidepressant (or another with a longer half-life from the same class) and taper gradually while monitoring for symptoms (Haddad, 2001; Lejoyeux & Ades, 1997).

8.6 HEALTH ECONOMIC EVIDENCE

8.6.1 Literature review

The guideline systematic literature search identified one economic study on pharmacological interventions in people with depression and a chronic physical health problem. The study by O'Connor and colleagues (2005) compared the costs and benefits of sertraline versus placebo.

The study, conducted in the US, evaluated the potential economic and clinical implications associated with sertraline in the treatment of patients with major depressive disorder (DSM–IV) hospitalised for acute coronary syndrome. The effectiveness evidence was derived from the Sertraline Antidepressant Heart Attack Randomised Trial (SADHART), a randomised, double-blind, 24-week trial. Patients were given a 50 mg per day dosage of sertraline for the first 6 weeks and, depending on response and tolerability, it was increased to a maximum of 200 mg per day at week 12. A minimum daily dose of 50 mg was maintained.

Direct costs relating strictly to inpatient services were estimated from the perspective of the third-party payer using Medicare fee schedules and average wholesale prices. Resource use data were collected prospectively on the same sample of patients as that used in the clinical trial.

The clinical study highlighted that fewer adverse events, that is psychiatric and/or cardiovascular hospitalisations, were observed in the intervention group than in the placebo group, although the difference was not statistically significant. The mean cost per patient in the intervention group was \$2,733 (+/-\$6,764) and \$3,326 (+/-\$7,195) in the placebo group (p = 0.32); these costs excluded the cost of medication. The costs for the intervention group increased to \$3,093 after inclusion of the cost of medication compared with \$3,326 for the placebo group.

The authors concluded that sertraline appeared to be a cost-effective strategy in the treatment of major depressive disorder following hospitalisation for a recent myocardial infarction or unstable angina. They also noted that their results were likely to have underestimated real cost differences because some potential cost savings associated with sertraline, such as reduced outpatient use, were not considered. This trial was conducted in multiple sites including Europe, thereby suggesting that the results are generalisable to many patient populations.

Summary

The pharmacoeconomic evidence identified was limited to one study. The evidence is on patients with acute coronary syndrome and may not be representative of all patients with depression and a chronic physical health problem. This limits the use of the economic evidence in making any solid conclusions about a pharmacological intervention in this population.

When making treatment decisions regarding the use of an antidepressant, many factors should be taken into consideration (that is, patient choice, clinical history, current medication, side-effect profiles and the cost of the drug) (see Table 68). In this population, a special emphasis is placed on the side-effect profile and potential drug interactions, because many service users may already be on other treatments for their physical condition and this increases the potential for such events to occur. People with comorbidities tend to be high utilisers of services and incur many costs over the course of their treatment. Therefore, when selecting an antidepressant, explore the potential of any adverse events because it may reduce further costs being incurred. This may result in cost savings, because the potential costs of treating such events are preventable.

Table 68: Drug acquisition costs

| Drug | ADQ Unit | Unit cost (BNF 56, September 2008) | Weekly cost |
|-------------------|-------------|--|----------------|
| Sertraline | 50 mg | 50 mg, net price 28-tab pack = £1.31 | £0.33 |
| Citalopram | 20 mg | 20 mg, 28-tab pack = £1.24 | £0.31 |
| Mianserin | 30 mg | 30 mg, 28-tab pack = £11.23 | £2.81 |
| Mirtazapine | 30 mg | 30 mg, 28-tab pack = £3.14 | £0.79 |
| Reboxetine | 8 mg | 4 mg, net price 60-tab pack = £18.91 | £4.41 |
| Trazodone | 150 mg | Trazodone hydrochloride 150 mg, net price 28-tab pack = £7.07 | £1.77 |
| Moclobemide | 300 mg | 300 mg, 30-tab pack = £3.96 | £0.92 |
| Escitalopram | 10 mg | Cipralex® (Lundbeck) 10 mg (scored), 28-tab pack = £14.91 | £3.73 |
| Venlafaxine XR | 100 mg | Efexor® XL (Wyeth) 75 mg 28-cap pack = £23.41; Non-proprietary 75 mg, 56-tab = £31.61* | £7.80 £5.26 |

^{*}Based on the Electronic Drug Tariff as of 23 May 2009 (NHS, Business Services Authority, 2009).

8.6.2 Network meta-analysis of newer antidepressants

A network meta-analysis conducted by Cipriani and colleagues (2009) was published at the end of the guideline development process and was briefly considered by the GDG in view of its methodology and importance. A full discussion of the study and a preliminary *de novo* economic analysis based on its findings are presented in the depression guideline update (NCCMH, 2010).

In summary, a multiple-treatments meta-analysis, using both direct and indirect comparisons, assessed the effects of 12 new-generation antidepressants on major depression in terms of efficacy (response) and tolerability (dropouts). The results showed that mirtazapine, escitalopram, venlafaxine and sertraline were ranked as the four most efficacious treatments whilst escitalopram, sertraline, bupropion and citalopram were ranked as the four most tolerated antidepressants. The results of the economic analysis ranked mirtazapine, sertraline, escitalopram and citalopram as the four most cost-effective treatments. Mirtazapine dominated (cheaper and more

effective) all other antidepressants considered in the analysis. Overall, given the considerable uncertainty surrounding both the results of the original meta-analysis and the *de novo* economic analysis, it was decided that any recommendations on specific pharmacological treatments in the depression guideline update (NICE, 2009) would not be influenced by the findings of Cipriani and colleagues (2009). In addition, as the study was not based on participants with a chronic physical health problem, the findings may be of limited relevance to this guideline.

8.7 OVERALL SUMMARY ON EFFICACY, SAFETY, ADVERSE EFFECTS AND INTERACTIONS, AND ECONOMIC EVIDENCE

Antidepressants are effective in the treatment of depression in people with a chronic physical health problem. Effect sizes are small to moderate, similar to those seen in depression not associated with physical illness. There is a clear distinction between the acute effects of antidepressants and placebo, but there is very little information on the longer-term therapeutic effects of antidepressants in people with a chronic physical health problem.

With regard to therapeutic effects, there appears to be little to choose between individual antidepressants or antidepressant groups. SSRIs tend to be better tolerated than TCAs. Newer non-SSRI antidepressants are also effective and appear to be reasonably well tolerated.

Interaction potential differs somewhat between individual antidepressants, but, generally speaking, no particular drug can be recommended for all clinical conditions. TCAs are involved in a wide range of interactions and are contra-indicated in some physical health problems particularly those involving in cardiac disease. SSRIs, particularly fluoxetine and paroxetine, are potent enzyme inhibitors involved in a wide range of interactions. SSRIs in general are linked to anti-platelet effects, which precludes their use in a number of cardiovascular and other conditions. In some cases, the use of alternatives to SSRIs and TCAs may be necessary. These alternatives may include widely used drugs such as mirtazapine and trazodone, but may also include rarely used drugs such as mianserin and moclobemide.

8.8 FROM EVIDENCE TO RECOMMENDATIONS

As has been noted in this chapter, the clinical and economic evidence base for pharmacological interventions for people with depression and a chronic physical health problem is more limited than that identified for depression in the absence of a chronic physical health problem. However, the broad pattern of evidence is similar. Given that the GDG's view was that the nature of depression in people with a chronic physical health problem is not fundamentally different from depression in the absence of such a problem, the group considered it appropriate to draw on the evidence base for depression more generally in developing its recommendations. In doing so, the GDG employed a number of principles when extrapolating from the general depression evidence base. First, when there were data on people with a chronic physical health problem that were largely consistent with the depression guideline update (for example, the use of sertraline due to lower propensity for interactions), evidence from the latter guideline was taken into account when forming recommendations. Second, when there was uncertainty as to whether evidence concerning people with a chronic physical health problem was consistent with that found in the depression guideline update then extrapolation was not attempted. Third, when there was no evidence available concerning the population for this guideline and the GDG considered the recommendation to be important (for example, switching antidepressants), extrapolation was made from evidence in the depression guideline update.

Generally, SSRIs should be first-line treatment for depression in people with a chronic physical health problem. Of the SSRIs, sertraline and citalopram probably have the lowest interaction potential, appear to be safe and possibly protective of further cardiac events so generally should be the drugs of first choice. These are generic drugs and are available relatively cheaply. Their low interaction potential and protective properties make it potentially worthwhile from a cost-effectiveness perspective, as it may result in cost savings due to potential adverse events that are prevented and offer a potential for additional QALY gains. The economic study conducted by O'Connor and colleagues (2005) evaluated sertraline versus placebo in a hospitalised population with acute coronary syndrome and found it to be cost effective. This evidence, although limited to one study, supports recommending sertraline in this population.

TCAs, despite evidence supporting their therapeutic activity, should generally be avoided as there is evidence of cardiotoxicity and poor tolerability. Where SSRIs are contra-indicated, suitable alternatives include mirtazapine, trazodone, mianserin and moclobemide. The choice of drug can be expected to be largely dependent upon relevant contra-indications related to the physical health problem and potential for interaction with co-administered drugs. It is on these latter issues that many of the recommendations focus.

For the pharmacological treatment of patients who have responded poorly to initial pharmacological interventions and have more complex depression, the NICE depression guideline update (NICE, 2009) should be consulted.

8.9 **RECOMMENDATIONS**

Drug treatment in step 2

- 8.9.1.1 Do not use antidepressants routinely to treat subthreshold depressive symptoms or mild depression in patients with a chronic physical health problem (because the risk–benefit ratio is poor), but consider them for patients with:
 - a past history of moderate or severe depression or
 - mild depression that complicates the care of the physical health problem **or**
 - initial presentation of subthreshold depressive symptoms that have been present for a long period (typically at least 2 years) **or**

- subthreshold depressive symptoms or mild depression that persist(s) after other interventions.
- 8.9.1.2 Although there is evidence that St John's wort may be of benefit in mild or moderate depression, practitioners should:
 - not prescribe or advise its use by patients with depression and a chronic physical health problem because of uncertainty about appropriate doses, persistence of effect, variation in the nature of preparations and potential serious interactions with other drugs (including oral contraceptives, anticoagulants and anticonvulsants)
 - advise patients with depression of the different potencies of the preparations available and of the potential serious interactions of St John's wort with other drugs⁵⁰.

Treatment options in step 3

- 8.9.1.3 For patients with persistent subthreshold depressive symptoms or mild to moderate depression and a chronic physical health problem who have not benefited from a low-intensity psychosocial intervention, discuss the relative merits of different interventions with the patient and provide:
 - an antidepressant (normally a selective serotonin reuptake inhibitor [SSRI]) **or**
 - one of the following high-intensity psychological interventions:
 - group-based CBT or
 - individual CBT for patients who decline group-based CBT or for whom it is not appropriate, or where a group is not available or
 - behavioural couples therapy for people who have a regular partner and where the relationship may contribute to the development or maintenance of depression, or where involving the partner is considered to be of potential therapeutic benefit⁵¹.
- 8.9.1.4 For patients with initial presentation of severe depression and a chronic physical health problem, consider offering a combination of individual CBT and an antidepressant⁵².
- 8.9.1.5 The choice of intervention should be influenced by the:
 - duration of the episode of depression and the trajectory of symptoms
 - previous course of depression and response to treatment
 - likelihood of adherence to treatment and any potential adverse effects
 - course and treatment of the chronic physical health problem
 - patient's treatment preference and priorities⁵³.

⁵⁰This recommendation also appears in NICE (2009) and has been taken from the previous NICE guideline (NICE, 2004a, 2007a). The evidence for this recommendation has not been updated and any wording changes have been made for clarification only.

⁵¹This recommendation also appears in Section 7.4.1 where the psychosocial data is presented.

⁵²This recommendation also appears in Section 7.4.1 where the psychosocial data is presented.

⁵³This recommendation also appears in Section 7.4.1 where the psychosocial data is presented.

Choice of antidepressants⁵⁴

- 8.9.1.6 When an antidepressant is to be prescribed for a patient with depression and a chronic physical health problem, take into account the following:
 - the presence of additional physical health disorders
 - the side effects of antidepressants, which may impact on the underlying physical disease (in particular, SSRIs may result in or exacerbate hyponatraemia, especially in older people)
 - that there is no evidence as yet supporting the use of specific antidepressants for patients with particular chronic physical health problems
 - interactions with other medications.
- 8.9.1.7 When an antidepressant is to be prescribed, be aware of drug interactions and:
 - refer to appendix 1 of the BNF⁵⁵ and the table of interactions in Appendix 16 [of this guideline] for information
 - seek specialist advice if there is uncertainty
 - if necessary, refer the patient to specialist mental health services for continued prescribing.
- 8.9.1.8 First prescribe an SSRI in generic form unless there are interactions with other drugs; consider using citalopram or sertraline because they have less propensity for interactions.
- 8.9.1.9 When prescribing antidepressants, be aware that:
 - dosulepin should not be prescribed
 - non-reversible monoamine oxidase inhibitors (MAOIs; for example, phenelzine), combined antidepressants and lithium augmentation of antidepressants should normally be prescribed only by specialist mental health professionals.
- 8.9.1.10 Take into account toxicity in overdose when choosing an antidepressant for patients at significant risk of suicide. Be aware that:
 - compared with other equally effective antidepressants recommended for routine use in primary care, venlafaxine is associated with a greater risk of death from overdose
 - tricyclic antidepressants (TCAs), except for lofepramine, are associated with the greatest risk in overdose⁵⁶.

Interactions of SSRIs with other medication

8.9.1.11 Do not normally offer SSRIs to patients taking non-steroidal anti-inflammatory drugs (NSAIDs) because of the increased risk of gastrointestinal

⁵⁴For additional considerations on the use of antidepressants and other medications (including the assessment of the relative risks and benefits) for women who may become pregnant, please refer to the BNF and individual drug SPCs. For women in the antenatal and postnatal periods, see also NICE (2007d).

⁵⁵ Available from: www.bnf.org.

⁵⁶This recommendation also appears in NICE (2009).

- bleeding. Consider offering an antidepressant with a lower propensity for, or a different range of, interactions, such as mianserin, mirtazapine, moclobemide or trazodone.
- 8.9.1.12 If no suitable alternative antidepressant can be identified, SSRIs may be prescribed at the same time as NSAIDs if gastroprotective medicines (for example, proton-pump inhibitors) are also offered.
- 8.9.1.13 Do not normally offer SSRIs to patients taking warfarin or heparin because of their anti-platelet effect.
- 8.9.1.14 Use SSRIs with caution in patients taking aspirin. When aspirin is used as a single agent, consider alternatives that may be safer, such as trazodone or mianserin.
- 8.9.1.15 If no suitable alternative antidepressant can be identified, SSRIs may be prescribed at the same time as aspirin if gastroprotective medicines (for example, proton-pump inhibitors) are also offered.
- 8.9.1.16 Consider offering mirtazapine to patients taking heparin, aspirin or warfarin (but note that when taken with warfarin, the international normalised ratio [INR] may increase slightly).
- 8.9.1.17 Do not offer SSRIs to patients receiving 'triptan' drugs for migraine. Offer a safer alternative such as mirtazapine, trazodone or mianserin.
- 8.9.1.18 Do not normally offer SSRIs at the same time as monoamine oxidase B (MAO-B) inhibitors such as selegiline and rasagiline. Offer a safer alternative such as mirtazapine, trazodone or mianserin.
- 8.9.1.19 Do not normally offer fluvoxamine to patients taking theophylline, clozapine, methadone or tizanidine. Offer a safer alternative such as sertraline or citalopram.
- 8.9.1.20 Offer sertraline as the preferred antidepressant for patients taking flecainide or propafenone, although mirtazapine and moclobemide may also be used.
- 8.9.1.21 Do not offer fluoxetine or paroxetine to patients taking atomoxetine. Offer a different SSRI.

Starting treatment

- 8.9.1.22 When prescribing antidepressants, explore any concerns the patient with depression and a chronic physical health problem has about taking medication, explain fully the reasons for prescribing, and provide information about taking antidepressants, including:
 - the gradual development of the full antidepressant effect
 - the importance of taking medication as prescribed and the need to continue treatment after remission
 - potential side effects
 - the potential for interactions with other medications
 - the risk and nature of discontinuation symptoms with all antidepressants, particularly with drugs with a shorter half-life (such as paroxetine and venlafaxine), and how these symptoms can be minimised
 - the fact that addiction does not occur with antidepressants.

Offer written information appropriate to the patient's needs⁵⁷.

- 8.9.1.23 Prescribe antidepressant medication at a recognised therapeutic dose for patients with depression and a chronic physical health problem (that is, avoid the tendency to prescribe at subtherapeutic doses in these patients).
- 8.9.1.24 For patients started on antidepressants who are not considered to be at increased risk of suicide, normally see them after 2 weeks. See them regularly thereafter, for example at intervals of 2 to 4 weeks in the first 3 months, and then at longer intervals if response is good⁵⁸.
- 8.9.1.25 A patient with depression started on antidepressants who is considered to present an increased suicide risk or is younger than 30 years (because of the potential increased prevalence of suicidal thoughts in the early stages of antidepressant treatment for this group) should normally be seen after 1 week and frequently thereafter as appropriate until the risk is no longer considered clinically important⁵⁹.
- 8.9.1.26 If a patient with depression and a chronic physical health problem develops side effects early in antidepressant treatment, provide appropriate information and consider one of the following strategies:
 - monitor symptoms closely where side effects are mild and acceptable to the patient **or**
 - stop the antidepressant or change to a different antidepressant if the patient prefers **or**
 - in discussion with the patient, consider short-term concomitant treatment with a benzodiazepine if anxiety, agitation and/or insomnia are problematic, but:
 - do not offer benzodiazepines to patients with chronic symptoms of anxiety
 - use benzodiazepines with caution in patients at risk of falls
 - in order to prevent the development of dependence, do not use benzodiazepines for longer than 2 weeks.

Continuing treatment

- 8.9.1.27 Support and encourage a patient with a chronic physical health problem who has benefited from taking an antidepressant to continue medication for at least 6 months after remission of an episode of depression. Discuss with the patient that:
 - this greatly reduces the risk of relapse
 - antidepressants are not associated with addiction⁶⁰.

⁵⁷This recommendation also appears in NICE (2009).

⁵⁸This recommendation also appears in NICE (2009) and has been taken from the previous NICE guideline (NICE, 2004a, 2007a). The evidence for this recommendation has not been updated and any wording changes have been made for clarification only.

⁵⁹This recommendation also appears in NICE (2009) and has been taken from the previous NICE guideline (NICE, 2004a, 2007a). The evidence for this recommendation has not been updated and any wording changes have been made for clarification only.

⁶⁰This recommendation also appears in NICE (2009).

- 8.9.1.28 Review with the patient with depression and a chronic physical health problem the need for continued antidepressant treatment beyond 6 months after remission, taking into account:
 - the number of previous episodes of depression
 - the presence of residual symptoms
 - concurrent physical health problems and psychosocial difficulties⁶¹.

Failure of treatment to provide benefit

- 8.9.1.29 If the patient's depression shows no improvement after 2 to 4 weeks with the first antidepressant, check that the drug has been taken regularly and in the prescribed dose⁶².
- 8.9.1.30 If response is absent or minimal after 3 to 4 weeks of treatment with a therapeutic dose of an antidepressant, increase the level of support (for example, by weekly face-to-face or telephone contact) and consider:
 - increasing the dose in line with the SPC if there are no significant side effects **or**
 - switching to another antidepressant as described in Section 1.8 of the Depression guideline (CG90)⁶³ if there are side effects or if the patient prefers⁶⁴.
- 8.9.1.31 If the patient's depression shows some improvement by 4 weeks, continue treatment for another 2 to 4 weeks. Consider switching to another antidepressant as described in Section 1.8 of the Depression guideline (CG90)⁶⁵ if:
 - response is still not adequate **or**
 - there are side effects or
 - the patient prefers to change treatment⁶⁶.
- 8.9.1.32 When switching from one antidepressant to another, be aware of:
 - the need for gradual and modest incremental increases in dose
 - interactions between antidepressants
 - the risk of serotonin syndrome when combinations of serotonergic antidepressants are prescribed⁶⁷.
- 8.9.1.33 If an antidepressant has not been effective or is poorly tolerated:
 - consider offering other treatment options, including high-intensity psychological treatments
 - prescribe another single antidepressant (which can be from the same class) if the decision is made to offer a further course of antidepressants.

⁶¹This recommendation also appears in NICE (2009).

⁶²This recommendation also appears in NICE (2009).

⁶³NICE (2009).

⁶⁴This recommendation also appears in NICE (2009).

⁶⁵NICE (2009).

⁶⁶This recommendation also appears in NICE (2009).

⁶⁷Features of serotonin syndrome include confusion, delirium, shivering, sweating, changes in blood pressure and myoclonus.

Stopping or reducing antidepressants

- 8.9.1.34 Advise people with depression and a chronic physical health problem who are taking antidepressants that discontinuation symptoms⁶⁸ may occur on stopping, missing doses or, occasionally, on reducing the dose of the drug. Explain that symptoms are usually mild and self-limiting over about 1 week, but can be severe, particularly if the drug is stopped abruptly⁶⁹.
- 8.9.1.35 When stopping an antidepressant, gradually reduce the dose, normally over a 4-week period, although some patients may require longer periods particularly with drugs with a shorter half-life (such as paroxetine and venlafaxine). This is not required with fluoxetine because of its long half-life⁷⁰.
- 8.9.1.36 Inform the patient that they should seek advice from their practitioner if they experience significant discontinuation symptoms. If discontinuation symptoms occur:
 - monitor symptoms and reassure the patient if symptoms are mild
 - consider reintroducing the original antidepressant at the dose that was effective (or another antidepressant with a longer half-life from the same class) if symptoms are severe, and reduce the dose gradually while monitoring symptoms⁷¹.

8.10 RESEARCH RECOMMENDATIONS

The GDG has made the following recommendations for research, based on its review of evidence, to improve NICE guidance and patient care in the future.

8.10.1 Antidepressant medication compared with placebo in patients with depression and chronic obstructive pulmonary disease

What is the clinical and cost effectiveness of antidepressant medication compared with placebo in patients with depression and COPD?

Why this is important

There is limited evidence for the effectiveness of antidepressant treatment in patients with depression and a chronic physical health problem. Of particular concern to the GDG was the high incidence of depression in patients with COPD (which is also known to be associated with a high incidence of anxiety disorders). The GDG considered it important to measure the effectiveness of antidepressant medication in the

⁶⁸Discontinuation symptoms include increased mood change, restlessness, difficulty sleeping, unsteadiness, sweating, abdominal symptoms and altered sensations.

⁶⁹This recommendation also appears in NICE (2009).

⁷⁰This recommendation also appears in NICE (2009).

⁷¹This recommendation also appears in NICE (2009).

Pharmacological interventions

treatment of COPD. The answer to this question has important practical implications for service delivery, particularly for a patient group with mental health needs that are traditionally under-treated within the NHS.

The question should be answered using a randomised controlled trial in which patients with moderate depression and COPD receive either placebo or antidepressant medication. The outcomes chosen should reflect both observer-rated and patient-rated assessments for acute and medium-term outcomes for at least 6 months, and an assessment of the acceptability and burden of treatment. In addition to the assessment of symptoms of depression, the study should also assess the impact of antidepressant medication on symptoms of anxiety. The study should be large enough to determine the presence or absence of clinically important effects using a non-inferiority design together with robust health economic measures.

9 SUMMARY OF RECOMMENDATIONS

9.1 CARE OF ALL PEOPLE WITH DEPRESSION

9.1.1 Providing information and support, and obtaining informed consent

- 9.1.1.1 When working with patients with depression and a chronic physical health problem and their families or carers:
 - build a trusting relationship and work in an open, engaging and nonjudgemental manner
 - explore treatment options for depression in an atmosphere of hope and optimism, explaining the different courses of depression and that recovery is possible
 - be aware that stigma and discrimination can be associated with a diagnosis of depression and take into account how this may affect the patient with a chronic physical health problem
 - ensure that discussions take place in settings in which confidentiality, privacy and dignity are respected.
- 9.1.1.2 When working with patients with depression and a chronic physical health problem and their families or carers:
 - provide information appropriate to their level of understanding about the nature of depression and the range of treatments available
 - avoid clinical language without adequate explanation
 - ensure that comprehensive written information is available in the appropriate language and in audio format if possible
 - provide and work proficiently with independent interpreters (that is, someone who is not known to the patient) if needed.
- 9.1.1.3 Inform patients with depression and a chronic physical health problem about self-help groups, support groups and other local and national resources for people with depression.
- 9.1.1.4 Make all efforts necessary to ensure that a patient with depression and a chronic physical health problem can give meaningful and informed consent before treatment starts. This is especially important when a patient has severe depression or is subject to the Mental Health Act.
- 9.1.1.5 Ensure that consent to treatment is based on the provision of clear information (which should also be available in written form) about the intervention, covering:
 - what it comprises
 - what is expected of the patient while having it
 - likely outcomes (including any side effects).

9.1.2 Supporting families and carers

- 9.1.2.1 When families or carers are involved in supporting a patient with severe or chronic⁷² depression and a chronic physical health problem, consider:
 - providing written and verbal information on depression and its management, including how families or carers can support the patient
 - offering a carer's assessment of their caring, physical and mental health needs if necessary
 - providing information about local family or carer support groups and voluntary organisations, and helping families or carers to access these
 - negotiating between the patient and their family or carer about confidentiality and the sharing of information.

9.1.3 Principles for assessment, coordination of care and choosing treatments

- 9.1.3.1 When assessing a patient with a chronic physical health problem who may have depression, conduct a comprehensive assessment that does not rely simply on a symptom count. Take into account both the degree of functional impairment and/or disability associated with the possible depression and the duration of the episode.
- 9.1.3.2 In addition to assessing symptoms and associated functional impairment, consider how the following factors may have affected the development, course and severity of a patient's depression:
 - any history of depression and comorbid mental health or physical disorders
 - any past history of mood elevation (to determine if the depression may be part of bipolar disorder⁷³)
 - any past experience of, and response to, treatments
 - the quality of interpersonal relationships
 - living conditions and social isolation.
- 9.1.3.3 Be respectful of, and sensitive to, diverse cultural, ethnic and religious backgrounds when working with patients with depression and a chronic physical health problem, and be aware of the possible variations in the presentation of depression. Ensure competence in:
 - culturally sensitive assessment
 - using different explanatory models of depression
 - addressing cultural and ethnic differences when developing and implementing treatment plans
 - working with families from diverse ethnic and cultural backgrounds.

 $^{^{72}}$ Depression is described as 'chronic' if symptoms have been present more or less continuously for 2 years or more.

⁷³Refer if necessary to NICE (2006b).

- 9.1.3.4 When assessing a patient with a chronic physical health problem and suspected depression, be aware of any learning disabilities or acquired cognitive impairments, and if necessary consider consulting with a relevant specialist when developing treatment plans and strategies.
- 9.1.3.5 When providing interventions for patients with a learning disability or acquired cognitive impairment who have a chronic physical health problem and a diagnosis of depression:
 - where possible, provide the same interventions as for other patients with depression
 - if necessary, adjust the method of delivery or duration of the intervention to take account of the disability or impairment.
- 9.1.3.6 Always ask patients with depression and a chronic physical health problem directly about suicidal ideation and intent. If there is a risk of self-harm or suicide:
 - assess whether the patient has adequate social support and is aware of sources of help
 - arrange help appropriate to the level of risk (see Section 9.3.2)
 - advise the patient to seek further help if the situation deteriorates.

9.1.4 Effective delivery of interventions for depression

- 9.1.4.1 All interventions for depression should be delivered by competent practitioners. Psychological and psychosocial interventions should be based on the relevant treatment manual(s), which should guide the structure and duration of the intervention. Practitioners should consider using competence frameworks developed from the relevant treatment manual(s) and for all interventions should:
 - receive regular high-quality supervision
 - use routine outcome measures and ensure that the patient with depression is involved in reviewing the efficacy of the treatment
 - engage in monitoring and evaluation of treatment adherence and practitioner competence for example, by using video and audio tapes, and external audit and scrutiny where appropriate.
- 9.1.4.2 Consider providing all interventions in the preferred language of the patient with depression and a chronic physical health problem where possible.
- 9.1.4.3 Where a patient's management is shared between primary and secondary care, there should be clear agreement between practitioners (especially the patient's GP) on the responsibility for the monitoring and treatment of that patient. The treatment plan should be shared with the patient and, where appropriate, with their family or carer.
- 9.1.4.4 If a patient's chronic physical health problem restricts their ability to engage with a preferred psychosocial or psychological treatment for depression (see Sections 9.4.2, 9.5.1 and 9.5.3), consider alternatives in

discussion with the patient, such as antidepressants (see Section 9.5.2) or delivery of psychosocial or psychological interventions by telephone if mobility or other difficulties prevent face-to face contact.

9.2 STEPPED CARE

The stepped-care model

Focus of the intervention

Nature of the intervention

STEP 4: Severe and complex¹ depression; risk to life; severe self-neglect

Medication, high-intensity psychological interventions, electroconvulsive therapy, crisis service, combined treatments, multiprofessional and inpatient care

STEP 3: Persistent subthreshold depressive symptoms or mild to moderate depression with inadequate response to initial interventions; moderate and severe depression

Medication, high-intensity psychological interventions, combined treatments, collaborative care² and referral for further assessment and interventions

STEP 2: Persistent subthreshold depressive symptoms; mild to moderate depression

Low-intensity psychosocial interventions, psychological interventions, medication and referral for further assessment and interventions

 $\ensuremath{\mathbf{STEP~1}}\xspace$: All known and suspected presentations of depression

Assessment, support, psychoeducation, active monitoring and referral for further assessment and interventions

9.3 STEP 1: RECOGNITION, ASSESSMENT AND INITIAL MANAGEMENT IN PRIMARY CARE AND GENERAL HOSPITAL SETTINGS

9.3.1 Case identification and recognition

- 9.3.1.1 Be alert to possible depression (particularly in patients with a past history of depression or a chronic physical health problem with associated functional impairment) and consider asking patients who may have depression two questions, specifically:
 - During the last month, have you often been bothered by feeling down, depressed or hopeless?
 - During the last month, have you often been bothered by having little interest or pleasure in doing things?

¹Complex depression includes depression that shows an inadequate response to multiple treatments, is complicated by psychotic symptoms, and/or is associated with significant psychiatric comorbidity or psychosocial factors.

²Only for depression where the patient also has a chronic physical health problem and associated functional impairment.

- 9.3.1.2 If a patient with a chronic physical health problem answers 'yes' to either of the depression identification questions (see Section 9.3.1.1) but the practitioner is not competent to perform a mental health assessment, they should refer the patient to an appropriate professional. If this professional is not the patient's GP, inform the GP of the referral.
- 9.3.1.3 If a patient with a chronic physical health problem answers 'yes' to either of the depression identification questions (see Section 9.3.1.1), a practitioner who is competent to perform a mental health assessment should:
 - ask three further questions to improve the accuracy of the assessment of depression, specifically:
 - during the last month, have you often been bothered by feelings of worthlessness?
 - during the last month, have you often been bothered by poor concentration?
 - during the last month, have you often been bothered by thoughts of death?
 - review the patient's mental state and associated functional, interpersonal and social difficulties
 - consider the role of both the chronic physical health problem and any prescribed medication in the development or maintenance of the depression
 - ascertain that the optimal treatment for the physical health problem is being provided and adhered to, seeking specialist advice if necessary.
- 9.3.1.4 When assessing a patient with suspected depression, consider using a validated measure (for example, for symptoms, functions and/or disability) to inform and evaluate treatment.
- 9.3.1.5 For patients with significant language or communication difficulties, for example patients with sensory impairments or a learning disability, consider using the Distress Thermometer⁷⁴ and/or asking a family member or carer about the patient's symptoms to identify possible depression. If a significant level of distress is identified, investigate further.

9.3.2 Risk assessment and monitoring

9.3.2.1 If a patient with depression and a chronic physical health problem presents considerable immediate risk to themselves or others, refer them urgently to specialist mental health services.

⁷⁴The Distress Thermometer is a single-item question screen that will identify distress coming from any source. The patient places a mark on the scale answering: 'How distressed have you been during the past week on a scale of 0 to 10?' Scores of 4 or more indicate a significant level of distress that should be investigated further (Roth *et al.*, 1998).

- 9.3.2.2 Advise patients with depression and a chronic physical health problem of the potential for increased agitation, anxiety and suicidal ideation in the initial stages of treatment for depression; actively seek out these symptoms and:
 - ensure that the patient knows how to seek help promptly
 - review the patient's treatment if they develop marked and/or prolonged agitation.
- 9.3.2.3 Advise a patient with depression and a chronic physical health problem, and their family or carer, to be vigilant for mood changes, negativity and hopelessness, and suicidal ideation, and to contact their practitioner if concerned. This is particularly important during high-risk periods, such as starting or changing treatment and at times of increased personal stress.
- 9.3.2.4 If a patient with depression and a chronic physical health problem is assessed to be at risk of suicide:
 - take into account toxicity in overdose if an antidepressant is prescribed or the patient is taking other medication; if necessary, limit the amount of drug(s) available
 - consider increasing the level of support, such as more frequent direct or telephone contacts
 - consider referral to specialist mental health services.

9.4 STEP 2: RECOGNISED DEPRESSION IN PRIMARY CARE AND GENERAL HOSPITAL SETTINGS – PERSISTENT SUBTHRESHOLD DEPRESSIVE SYMPTOMS OR MILD TO MODERATE DEPRESSION

9.4.1 General measures

Depression with anxiety

9.4.1.1 When depression is accompanied by symptoms of anxiety, the first priority should usually be to treat the depression. When the patient has an anxiety disorder and comorbid depression or depressive symptoms, consult the NICE guideline for the relevant anxiety disorder (see Section 6) and consider treating the anxiety disorder first (since effective treatment of the anxiety disorder will often improve the depression or the depressive symptoms).

Sleep hygiene

- 9.4.1.2 Offer patients with depression and a chronic physical health problem advice on sleep hygiene if needed, including:
 - establishing regular sleep and wake times
 - avoiding excess eating, smoking or drinking alcohol before sleep
 - creating a proper environment for sleep
 - taking regular physical exercise where this is possible for the patient.

Active monitoring

- 9.4.1.3 For patients who, in the judgement of the practitioner, may recover with no formal intervention, or patients with mild depression who do not want an intervention, or patients with subthreshold depressive symptoms who request an intervention:
 - discuss the presenting problem(s) and any concerns that the patient may have about them
 - provide information about the nature and course of depression
 - arrange a further assessment, normally within 2 weeks
 - make contact if the patient does not attend follow-up appointments.

9.4.2 Low-intensity psychosocial interventions

- 9.4.2.1 For patients with persistent subthreshold depressive symptoms or mild to moderate depression and a chronic physical health problem, and for patients with subthreshold depressive symptoms that complicate the care of the chronic physical health problem, consider offering one or more of the following interventions, guided by the patient's preference:
 - a structured group physical activity programme
 - a group-based peer support (self-help) programme
 - individual guided self-help based on the principles of cognitive behavioural therapy (CBT)
 - computerised cognitive behavioural therapy (CCBT)⁷⁵.

Delivery of low-intensity psychosocial interventions

- 9.4.2.2 Physical activity programmes for patients with persistent subthreshold depressive symptoms or mild to moderate depression and a chronic physical health problem, and for patients with subthreshold depressive symptoms that complicate the care of the chronic physical health problem, should:
 - be modified (in terms of the duration of the programme and frequency and length of the sessions) for different levels of physical ability as a result of the particular chronic physical health problem, in liaison with the team providing care for the physical health problem
 - be delivered in groups with support from a competent practitioner
 - consist typically of two or three sessions per week of moderate duration (45 minutes to 1 hour) over 10 to 14 weeks (average 12 weeks)
 - be coordinated or integrated with any rehabilitation programme for the chronic physical health problem.
- 9.4.2.3 Group-based peer support (self-help) programmes for patients with persistent subthreshold depressive symptoms or mild to moderate depression and

 $^{^{75}}$ This recommendation (and recommendation 1.4.2.1 in NICE [2009]) updates the recommendations on depression only in NICE (2006a).

- a chronic physical health problem, and for patients with subthreshold depressive symptoms that complicate the care of the chronic physical health problem, should:
- be delivered to groups of patients with a shared chronic physical health problem
- focus on sharing experiences and feelings associated with having a chronic physical health problem
- be supported by practitioners who should:
 - facilitate attendance at the meetings
 - have knowledge of the patients' chronic physical health problem and its relationship to depression
 - review the outcomes of the intervention with the individual patients
- consist typically of one session per week delivered over a period of 8 to 12 weeks.
- 9.4.2.4 Individual guided self-help programmes based on the principles of CBT (and including behavioural activation and problem-solving techniques) for patients with persistent subthreshold depressive symptoms or mild to moderate depression and a chronic physical health problem, and for patients with subthreshold depressive symptoms that complicate the care of the chronic physical health problem, should:
 - include the provision of written materials of an appropriate reading age (or alternative media to support access)
 - be supported by a trained practitioner, who typically facilitates the self-help programme and reviews progress and outcome
 - consist of up to six to eight sessions (face-to-face and via telephone) normally taking place over 9 to 12 weeks, including follow-up.
- 9.4.2.5 CCBT for patients with persistent subthreshold depressive symptoms or mild to moderate depression and a chronic physical health problem, and for patients with subthreshold depressive symptoms that complicate the care of the chronic physical health problem, should:
 - be provided via a stand-alone computer-based or web-based programme
 - include an explanation of the CBT model, encourage tasks between sessions, and use thought-challenging and active monitoring of behaviour, thought patterns and outcomes
 - be supported by a trained practitioner, who typically provides limited facilitation of the programme and reviews progress and outcome
 - typically take place over 9 to 12 weeks, including follow-up.

9.4.3 Drug treatment

9.4.3.1 Do not use antidepressants routinely to treat subthreshold depressive symptoms or mild depression in patients with a chronic physical health

problem (because the risk-benefit ratio is poor), but consider them for patients with:

- a past history of moderate or severe depression or
- mild depression that complicates the care of the physical health problem or
- initial presentation of subthreshold depressive symptoms that have been present for a long period (typically at least 2 years) or
- subthreshold depressive symptoms or mild depression that persist(s) after other interventions.
- 9.4.3.2 Although there is evidence that St John's wort may be of benefit in mild or moderate depression, practitioners should:
 - not prescribe or advise its use by patients with depression and a chronic physical health problem because of uncertainty about appropriate doses, persistence of effect, variation in the nature of preparations and potential serious interactions with other drugs (including oral contraceptives, anticoagulants and anticonvulsants)
 - advise patients with depression of the different potencies of the preparations available and of the potential serious interactions of St John's wort with other drugs.
- 9.5 STEP 3: RECOGNISED DEPRESSION IN PRIMARY CARE AND GENERAL HOSPITAL SETTINGS PERSISTENT SUBTHRESHOLD DEPRESSIVE SYMPTOMS OR MILD TO MODERATE DEPRESSION WITH INADEQUATE RESPONSE TO INITIAL INTERVENTIONS, AND MODERATE AND SEVERE DEPRESSION

9.5.1 Treatment options

- 9.5.1.1 For patients with persistent subthreshold depressive symptoms or mild to moderate depression and a chronic physical health problem who have not benefited from a low-intensity psychosocial intervention, discuss the relative merits of different interventions with the patient and provide:
 - an antidepressant (normally a selective serotonin reuptake inhibitor [SSRI]) or
 - one of the following high-intensity psychological interventions:
 - group-based CBT or
 - individual CBT for patients who decline group-based CBT or for whom it is not appropriate, or where a group is not available or
 - behavioural couples therapy for people who have a regular partner and where the relationship may contribute to the development or maintenance of depression, or where involving the partner is considered to be of potential therapeutic benefit.

- 9.5.1.2 For patients with initial presentation of moderate depression and a chronic physical health problem, offer the following choice of high-intensity psychological interventions:
 - group-based CBT or
 - individual CBT for patients who decline group-based CBT or for whom it is not appropriate, or where a group is not available or
 - behavioural couples therapy for people who have a regular partner and where the relationship may contribute to the development or maintenance of depression, or where involving the partner is considered to be of potential therapeutic benefit.
- 9.5.1.3 For patients with initial presentation of severe depression and a chronic physical health problem, consider offering a combination of individual CBT and an antidepressant.
- 9.5.1.4 The choice of intervention should be influenced by the:
 - duration of the episode of depression and the trajectory of symptoms
 - previous course of depression and response to treatment
 - likelihood of adherence to treatment and any potential adverse effects
 - course and treatment of the chronic physical health problem
 - patient's treatment preference and priorities.

9.5.2 Antidepressant drugs

Choice of antidepressants⁷⁶

- 9.5.2.1 When an antidepressant is to be prescribed for a patient with depression and a chronic physical health problem, take into account the following:
 - the presence of additional physical health disorders
 - the side effects of antidepressants, which may impact on the underlying physical disease (in particular, SSRIs may result in or exacerbate hyponatraemia, especially in older people)
 - that there is no evidence as yet supporting the use of specific antidepressants for patients with particular chronic physical health problems
 - interactions with other medications.
- 9.5.2.2 When an antidepressant is to be prescribed, be aware of drug interactions and:
 - refer to appendix 1 of the BNF⁷⁷ and the table of interactions in appendix 16 of the full guideline for information
 - seek specialist advice if there is uncertainty
 - if necessary, refer the patient to specialist mental health services for continued prescribing.

⁷⁶For additional considerations on the use of antidepressants and other medications (including the assessment of the relative risks and benefits) for women who may become pregnant, please refer to the BNF and individual drug SPCs. For women in the antenatal and postnatal periods, see also NICE clinical guideline 45 'Antenatal and postnatal mental health'.

⁷⁷Available at www.bnf.org.

- 9.5.2.3 First prescribe an SSRI in generic form unless there are interactions with other drugs; consider using citalopram or sertraline because they have less propensity for interactions.
- 9.5.2.4 When prescribing antidepressants, be aware that:
 - dosulepin should not be prescribed
 - non-reversible monoamine oxidase inhibitors (MAOIs; for example, phenelzine), combined antidepressants and lithium augmentation of antidepressants should normally be prescribed only by specialist mental health professionals.
- 9.5.2.5 Take into account toxicity in overdose when choosing an antidepressant for patients at significant risk of suicide. Be aware that:
 - compared with other equally effective antidepressants recommended for routine use in primary care, venlafaxine is associated with a greater risk of death from overdose
 - tricyclic antidepressants (TCAs), except for lofepramine, are associated with the greatest risk in overdose.

Interactions of SSRIs with other medication

- 9.5.2.6 Do not normally offer SSRIs to patients taking non-steroidal antiinflammatory drugs (NSAIDs) because of the increased risk of gastrointestinal bleeding. Consider offering an antidepressant with a lower propensity for, or a different range of, interactions, such as mianserin, mirtazapine, moclobemide or trazodone.
- 9.5.2.7 If no suitable alternative antidepressant can be identified, SSRIs may be prescribed at the same time as NSAIDs if gastroprotective medicines (for example, proton-pump inhibitors) are also offered.
- 9.5.2.8 Do not normally offer SSRIs to patients taking warfarin or heparin because of their anti-platelet effect.
- 9.5.2.9 Use SSRIs with caution in patients taking aspirin. When aspirin is used as a single agent, consider alternatives that may be safer, such as trazodone or mianserin.
- 9.5.2.10 If no suitable alternative antidepressant can be identified, SSRIs may be prescribed at the same time as aspirin if gastroprotective medicines (for example, proton-pump inhibitors) are also offered.
- 9.5.2.11 Consider offering mirtazapine to patients taking heparin, aspirin or warfarin (but note that when taken with warfarin, the international normalised ratio [INR] may increase slightly).
- 9.5.2.12 Do not offer SSRIs to patients receiving 'triptan' drugs for migraine. Offer a safer alternative such as mirtazapine, trazodone or mianserin.
- 9.5.2.13 Do not normally offer SSRIs at the same time as monoamine oxidase B (MAO-B) inhibitors such as selegiline and rasagiline. Offer a safer alternative such as mirtazapine, trazodone or mianserin.
- 9.5.2.14 Do not normally offer fluvoxamine to patients taking theophylline, clozapine, methadone or tizanidine. Offer a safer alternative such as sertraline or citalopram.

- 9.5.2.15 Offer sertraline as the preferred antidepressant for patients taking flecainide or propafenone, although mirtazapine and moclobemide may also be used.
- 9.5.2.16 Do not offer fluoxetine or paroxetine to patients taking atomoxetine. Offer a different SSRI.

Starting treatment

- 9.5.2.17 When prescribing antidepressants, explore any concerns the patient with depression and a chronic physical health problem has about taking medication, explain fully the reasons for prescribing, and provide information about taking antidepressants, including:
 - the gradual development of the full antidepressant effect
 - the importance of taking medication as prescribed and the need to continue treatment after remission
 - potential side effects
 - the potential for interactions with other medications
 - the risk and nature of discontinuation symptoms with all antidepressants, particularly with drugs with a shorter half-life (such as paroxetine and venlafaxine), and how these symptoms can be minimised
 - the fact that addiction does not occur with antidepressants.
 - Offer written information appropriate to the patient's needs.
- 9.5.2.18 Prescribe antidepressant medication at a recognised therapeutic dose for patients with depression and a chronic physical health problem (that is, avoid the tendency to prescribe at subtherapeutic doses in these patients).
- 9.5.2.19 For patients started on antidepressants who are not considered to be at increased risk of suicide, normally see them after 2 weeks. See them regularly thereafter, for example at intervals of 2 to 4 weeks in the first 3 months, and then at longer intervals if response is good.
- 9.5.2.20 A patient with depression started on antidepressants who is considered to present an increased suicide risk or is younger than 30 years (because of the potential increased prevalence of suicidal thoughts in the early stages of antidepressant treatment for this group) should normally be seen after 1 week and frequently thereafter as appropriate until the risk is no longer considered clinically important.
- 9.5.2.21 If a patient with depression and a chronic physical health problem develops side effects early in antidepressant treatment, provide appropriate information and consider one of the following strategies:
 - monitor symptoms closely where side effects are mild and acceptable to the patient **or**
 - stop the antidepressant or change to a different antidepressant if the patient prefers **or**
 - in discussion with the patient, consider short-term concomitant treatment with a benzodiazepine if anxiety, agitation and/or insomnia are problematic, but:
 - do not offer benzodiazepines to patients with chronic symptoms of anxiety

- use benzodiazepines with caution in patients at risk of falls
- in order to prevent the development of dependence, do not use benzodiazepines for longer than 2 weeks.

Continuing treatment

- 9.5.2.22 Support and encourage a patient with a chronic physical health problem who has benefited from taking an antidepressant to continue medication for at least 6 months after remission of an episode of depression. Discuss with the patient that:
 - this greatly reduces the risk of relapse
 - antidepressants are not associated with addiction.
- 9.5.2.23 Review with the patient with depression and a chronic physical health problem the need for continued antidepressant treatment beyond 6 months after remission, taking into account:
 - the number of previous episodes of depression
 - the presence of residual symptoms
 - concurrent physical health problems and psychosocial difficulties.
 - Failure of treatment to provide benefit
 - More detailed advice on switching, sequencing, augmenting and combining antidepressants can be found in Section 1.8 of 'Depression: the treatment and management of depression in adults (update)' (CG90). The recommendations below should be considered alongside recommendations 9.5.2.6 to 9.5.2.16 in the section 'Interactions of SSRIs with other medication' in the current guideline.
- 9.5.2.24 If the patient's depression shows no improvement after 2 to 4 weeks with the first antidepressant, check that the drug has been taken regularly and in the prescribed dose.
- 9.5.2.25 If response is absent or minimal after 3 to 4 weeks of treatment with a therapeutic dose of an antidepressant, increase the level of support (for example, by weekly face-to-face or telephone contact) and consider:
 - increasing the dose in line with the SPC if there are no significant side effects **or**
 - switching to another antidepressant as described in Section 1.8 of the Depression guideline (CG90)⁷⁸ if there are side effects or if the patient prefers.
- 9.5.2.26 If the patient's depression shows some improvement by 4 weeks, continue treatment for another 2 to 4 weeks. Consider switching to another antidepressant as described in Section 1.8 of the Depression guideline (CG90)⁷⁹ if:
 - response is still not adequate **or**
 - there are side effects or
 - the patient prefers to change treatment.

⁷⁸NICE (2009).

⁷⁹Ibid.

- 9.5.2.27 When switching from one antidepressant to another, be aware of:
 - the need for gradual and modest incremental increases in dose
 - interactions between antidepressants
 - the risk of serotonin syndrome when combinations of serotonergic antidepressants are prescribed⁸⁰.
- 9.5.2.28 If an antidepressant has not been effective or is poorly tolerated:
 - consider offering other treatment options, including high-intensity psychological treatments (see Section 9.5.3)
 - prescribe another single antidepressant (which can be from the same class) if the decision is made to offer a further course of antidepressants.

Stopping or reducing antidepressants

- 9.5.2.29 Advise patients with depression and a chronic physical health problem who are taking antidepressants that discontinuation symptoms⁸¹ may occur on stopping, missing doses or, occasionally, on reducing the dose of the drug. Explain that symptoms are usually mild and self-limiting over about 1 week, but can be severe, particularly if the drug is stopped abruptly.
- 9.5.2.30 When stopping an antidepressant, gradually reduce the dose, normally over a 4-week period, although some patients may require longer periods, particularly with drugs with a shorter half-life (such as paroxetine and venlafaxine). This is not required with fluoxetine because of its long half-life.
- 9.5.2.31 Inform the patient that they should seek advice from their practitioner if they experience significant discontinuation symptoms. If discontinuation symptoms occur:
 - monitor symptoms and reassure the patient if symptoms are mild
 - consider reintroducing the original antidepressant at the dose that was
 effective (or another antidepressant with a longer half-life from the
 same class) if symptoms are severe, and reduce the dose gradually
 while monitoring symptoms.

9.5.3 Psychological interventions

Delivering high-intensity psychological interventions

- 9.5.3.1 For all high-intensity psychological interventions, the duration of treatment should normally be within the limits indicated in this guideline. As the aim of treatment is to obtain significant improvement or remission the duration of treatment may be:
 - reduced if remission has been achieved
 - increased if progress is being made, and there is agreement between the practitioner and the patient with depression that further sessions

⁸⁰Features of serotonin syndrome include confusion, delirium, shivering, sweating, changes in blood pressure and myoclonus.

⁸¹Discontinuation symptoms include increased mood change, restlessness, difficulty sleeping, unsteadiness, sweating, abdominal symptoms and altered sensations.

would be beneficial (for example, if there is a comorbid personality disorder or psychosocial factors that impact on the patient's ability to benefit from treatment).

- 9.5.3.2 Group-based CBT for patients with depression and a chronic physical health problem should be:
 - delivered in groups (typically of between six and eight patients) with a common chronic physical health problem
 - typically delivered over a period of 6 to 8 weeks.
- 9.5.3.3 Individual CBT for patients with moderate depression and a chronic physical health problem should be:
 - delivered until the symptoms of depression have remitted (over a period that is typically 6 to 8 weeks and should not normally exceed 16 to 18 weeks)
 - followed up by two further sessions in the 6 months after the end of treatment, especially if treatment was extended.
- 9.5.3.4 Individual CBT for patients with severe depression and a chronic physical health problem should be:
 - delivered until the symptoms of depression have remitted (over a period that is typically 16 to 18 weeks)
 - focused in the initial sessions (which typically should take place twice weekly for the first 2 to 3 weeks) on behavioural activation
 - followed up by two or three further sessions in the 12 months after the end of treatment.
- 9.5.3.5 Behavioural couples therapy for depression should normally be based on behavioural principles, and an adequate course of therapy should be 15 to 20 sessions over 5 to 6 months.

9.5.4 Collaborative care

- 9.5.4.1 Consider collaborative care for patients with moderate to severe depression and a chronic physical health problem with associated functional impairment whose depression has not responded to initial high-intensity psychological interventions, pharmacological treatment or a combination of psychological and pharmacological interventions.
- 9.5.4.2 Collaborative care for patients with depression and a chronic physical health problem should normally include:
 - case management which is supervised and has support from a senior mental health professional
 - close collaboration between primary and secondary physical health services and specialist mental health services
 - a range of interventions consistent with those recommended in this guideline, including patient education, psychological and pharmacological interventions, and medication management
 - long-term coordination of care and follow-up.

9.6 STEP 4: COMPLEX AND SEVERE DEPRESSION

- 9.6.1.1 Practitioners providing treatment in specialist mental health services for patients with complex and severe depression and a chronic physical health problem should:
 - refer to the NICE guideline on the treatment of depression⁸²
 - be aware of the additional drug interactions associated with the treatment of patients with both depression and a chronic physical health problem (see recommendations 9.5.2.6 to 9.5.2.16)
 - work closely and collaboratively with the physical health services.

9.7 RESEARCH RECOMMENDATIONS

The GDG has made the following recommendations for research, based on its review of evidence, to improve NICE guidance and patient care in the future.

9.7.1 Combined medication and cognitive behavioural therapy for patients with moderate to severe depression and a chronic physical health problem

What is the clinical and cost effectiveness of combined medication and CBT compared with antidepressants or CBT alone for patients with moderate to severe depression and a chronic physical health problem?

Why this is important

There is limited evidence for the effectiveness of combined antidepressant treatment and CBT for patients with moderate to severe depression and a chronic physical health problem. Data from studies in patients with depression in the absence of a chronic physical health problem suggest that combined treatment may bring real benefit. However, uncertainty about medium-term outcomes for these patients remains. In addition to uncertainty about the effectiveness of the interventions, the potential for interactions between medication prescribed for depression and for chronic physical health problems is a concern. This needs to be considered in terms of both the difficulties that may arise from drug interactions and the anxieties of individual patients about this, which may reduce the likelihood of them complying with antidepressant medication. The answer to this question has practical implications for service delivery and resource allocation in the NHS.

The outcomes for this proposed study should involve both observer-rated and patient-rated assessments of acute and medium-term outcomes for at least 6 months, and an assessment of the acceptability and potential burden of the various treatment options. The study should be large enough to determine the presence or absence of any clinically important effects using a non-inferiority design together with robust health economic measures.

⁸²NICE (2009).

9.7.2 Peer support interventions compared with group-based exercise and treatment as usual for patients with mild to moderate depression and a chronic physical health problem

What is the clinical and cost effectiveness of group peer-support and group-based exercise when compared with treatment as usual for patients with mild to moderate depression and a chronic physical health problem?

Why this is important

There is limited evidence for the effectiveness of peer support and exercise in the treatment of patients with depression and a chronic physical health problem. Although the available data suggest that both are practical and potentially acceptable treatments that may bring real benefit, uncertainty remains about medium-term outcomes. The answer to this question has practical implications for service delivery and resource allocation in the NHS.

This question should be answered in an adequately powered three-arm randomised controlled trial that examines medium-term outcomes, including cost effectiveness. The outcomes should reflect both observer-rated and patient-rated assessments for acute and medium-term outcomes for 12 months, and an assessment of the acceptability and potential burden of treatment options. The study should be large enough to determine the presence or absence of clinically important effects using a non-inferiority design with robust health economic measures.

9.7.3 Antidepressant medication compared with placebo in patients with depression and chronic obstructive pulmonary disease

What is the clinical and cost effectiveness of antidepressant medication compared with placebo in patients with depression and COPD?

Why this is important

There is limited evidence for the effectiveness of antidepressant treatment in patients with depression and a chronic physical health problem. Of particular concern to the GDG was the high incidence of depression in patients with COPD (which is also known to be associated with a high incidence of anxiety disorders). The GDG considered it important to measure the effectiveness of antidepressant medication in the treatment of COPD. The answer to this question has important practical implications for service delivery, particularly for a patient group with mental health needs that are traditionally under-treated within the NHS.

The question should be answered using a randomised controlled trial in which patients with moderate depression and COPD receive either placebo or antidepressant medication. The outcomes chosen should reflect both observer-rated and patient-rated assessments for acute and medium-term outcomes for at least 6 months and an assessment of the acceptability and burden of treatment. In addition to the assessment of symptoms of depression, the study should also assess the impact of antidepressant

medication on symptoms of anxiety. The study should be large enough to determine the presence or absence of clinically important effects using a non-inferiority design together with robust health economic measures.

9.7.4 Behavioural activation compared with antidepressant medication for patients with moderate to severe depression and a chronic physical health problem

What is the clinical and cost effectiveness of behavioural activation compared with antidepressant medication in the treatment of moderate to severe depression in patients with a chronic physical health problem?

Why this is important

There is limited evidence for the effectiveness of high-intensity psychological interventions in the treatment of moderate to severe depression in patients with a chronic physical health problem; the most substantial evidence base is for CBT. Recent developments suggest that behavioural activation may be an effective intervention for depression. In principle, this may be a more feasible treatment to deliver in routine care than CBT and could potentially contribute to increased treatment choice for patients. The answer to this question would have practical implications for service delivery and resource allocation within the NHS.

This question should be answered using a randomised controlled trial in which patients with moderate to severe depression and a chronic physical health problem receive either behavioural activation or antidepressant medication. The outcomes should be chosen to reflect both observer-rated and patient-rated assessments for acute and medium-term outcomes for at least 12 months, and also assessment of the acceptability and burden of the treatment options. The study needs to be large enough to determine the presence or absence of clinically important effects using a non-inferiority design and robust health economic measures.

9.7.5 The effects of collaborative care on physical health outcomes for patients with moderate to severe depression and a chronic physical health problem

What is the clinical and cost effectiveness of collaborative care with regard to physical health outcomes for people with moderate to severe depression and a chronic physical health problem?

Why this is important

There is a reasonable evidence base to support the use of collaborative care in people with moderate to severe depression and a chronic physical health problem. However, the evidence base regarding the effects of collaborative care on physical health outcomes is more limited. Improved depression care is thought to produce other

health benefits, such as improved functioning and physical outcomes (Katon *et al.*, 2006); this may be particularly significant for people with depression and a chronic physical health problem. This means that interventions that also improve physical health should result in substantial increases in utility and subsequently result in quality adjusted life year (QALY) gains. Furthermore, the ability to achieve such health gains can potentially reduce the population burden of illness and morbidity within healthcare budgets. There is an association between depression and increased use of medical services, and so it follows that improved treatment of depression could reduce medical expenditure, partially or fully offsetting the costs of treating the depression (Simon *et al.*, 2001). The answer to this question has important practical implications for service delivery and resource allocation within the NHS.

This question should be answered using a randomised controlled trial design that includes people with moderate to severe depression and a chronic physical health problem. In addition to depression-related outcomes, physical health outcomes such as general physical functioning and pain, as well as outcomes specifically related to the condition (such as HbA1c for diabetes), should be assessed. These outcomes should reflect both observer-rated and patient-rated assessments of medium-term and long-term outcomes for at least 18 months. The study should also include an assessment of the acceptability and burden of treatment options and the impact of the intervention on the overall care system. It should be large enough to determine the presence or absence of clinically important effects using a non-inferiority design together with robust health outcome measures.

9.7.6 The effectiveness of physical rehabilitation programmes for patients with a chronic physical health problem and depression

What is the effectiveness of rehabilitation programmes for patients with depression and a chronic physical health problem in terms of improved mood?

Why this is important

Many patients with a chronic physical health problem undergo rehabilitation programmes. There is some suggestion in the literature that these have a beneficial effect on mental health. Understanding and/or enhancing the psychological benefits of these interventions has potentially important cost and service-design implications for the NHS. Given the large data set that already exists, it is important to determine the potential effects of these programmes to date before embarking on any individual studies. The answer to this question has important practical implications for service delivery and resource allocation within the NHS.

This question should be answered by an individual patient meta-analysis. There is an existing evidence base showing that programmes specifically designed to treat depression (for example, psychosocial and pharmacological interventions in patients with a chronic physical health problem) are effective. However, many patients with a chronic physical health problem are also undertaking specifically designed rehabilitation programmes (for example, cardiac rehabilitation programmes after myocardial

infarction). These interventions are multi-modal and reports indicate that they can have an impact on mental health outcomes, in particular depression. However, it is unclear what the size of this effect may be, which components of the intervention are effective and which specific patient populations may benefit. Therefore an individual patient meta-analysis to examine the impact of rehabilitation programmes on symptoms of depression in patients with a chronic physical health problem should be undertaken before any further research is conducted.

9.7.7 The efficacy of counselling compared with low-intensity cognitive and behavioural interventions and treatment as usual in the treatment of depression in patients with a chronic physical health problem

What is the relative efficacy of counselling compared with low-intensity cognitive and behavioural interventions and treatment as usual in patients with depression and a chronic physical health problem?

Why this is important

There is a limited evidence base for counselling compared with treatment as usual in the treatment of patients with depression and a chronic physical health problem. High-intensity cognitive and behavioural interventions have the best evidence base for efficacy but there is limited evidence on the efficacy of low-intensity cognitive and behavioural interventions in patients with depression and a chronic physical health problem. The evidence on low-intensity cognitive and behavioural interventions for this guideline was largely supplemented by the evidence base in the depression guideline (NCCMH, 2010). It is therefore important to establish whether either counselling or low-intensity cognitive and behavioural interventions are effective alternatives to treatment as usual for patients with a chronic physical health problem and should be provided in the NHS. The answer to this question will have important implications for the provision of psychological treatment in the NHS.

This question should be answered using a randomised controlled trial design that reports short-term and medium-term outcomes (including cost-effectiveness outcomes) of at least 18 months' duration. Particular attention should be paid to the reproducibility of the treatment model and the training and supervision of the practitioners providing interventions in order to ensure that the treatments are both robust and generalisable. The outcomes chosen should reflect both observer-rated and patient-rated assessments of improvement and an assessment of the acceptability of the treatment options. Particular attention should be given to physical health and quality-of-life outcomes in addition to depression outcomes. The study needs to be large enough to determine the presence or absence of clinically important effects using a non-inferiority design, and mediators and moderators of response should be investigated.

10 APPENDICES

| Appendix 1: Scope for the development of the clinical guideline | 291 |
|--|-----|
| Appendix 2: Declarations of interest by Guideline Development Group members | 297 |
| Appendix 3: Special advisers to the Guideline Development Group | 307 |
| Appendix 4: Stakeholders and experts who submitted comments in response to the consultation draft of the guideline | 308 |
| Appendix 5: Stakeholders and experts who submitted comments in response to the pre-publication check | 310 |
| Appendix 6: Researchers contacted to request information about unpublished or soon-to-be published studies | 311 |
| Appendix 7: Clinical questions | 312 |
| Appendix 8: Clinical review protocol template | 315 |
| Appendix 9: Search strategies for the identification of clinical studies | 332 |
| Appendix 10: Clinical study data extraction form | 335 |
| Appendix 11: Quality checklists for clinical studies and reviews | 337 |
| Appendix 12: The classification of depression and depression rating scales/questionnaires | 341 |
| Appendix 13: Search strategies for the identification of health economic evidence | 353 |
| Appendix 14: Quality checklist for economic studies | 355 |
| Appendix 15: Data extraction form for economic studies | 357 |
| Appendix 16: Table of drug interactions | 360 |

Appendices

| Appendix 17: Evidence tables for economic studies | on CD |
|--|-------|
| Appendix 18: Clinical study characteristics tables | on CD |
| Appendix 19: Clinical evidence forest plots | on CD |
| Appendix 20: Case identification included and excluded studies | on CD |
| Appendix 21: GRADE evidence profiles | on CD |

APPENDIX 1: SCOPE FOR THE DEVELOPMENT OF THE CLINICAL GUIDELINE

FINAL VERSION

26 October 2007

GUIDELINE TITLE

The treatment and management of depression in adults with chronic physical health problems⁸³

Short title

Depression - chronic health problems

BACKGROUND

The National Institute for Health and Clinical Excellence ('NICE' or 'the Institute') has commissioned the National Collaborating Centre for Mental Health to develop a clinical guideline on the treatment of depression in people with chronic physical health problems for use in the NHS in England and Wales. This is a partial update of the existing guideline 'Depression: management of depression in primary and secondary care' (NICE, 2007a). The guideline will provide recommendations for good practice that are based on the best available evidence of clinical and cost effectiveness.

The Institute's clinical guidelines will support the implementation of National Service Frameworks (NSFs) in those aspects of care where a Framework has been published. The statements in each NSF reflect the evidence that was used at the time the Framework was prepared. The clinical guidelines and technology appraisals published by the Institute after an NSF has been issued will have the effect of updating the Framework.

NICE clinical guidelines support the role of healthcare professionals in providing care in partnership with service users, taking account of their individual needs and

⁸³ The title changed to 'Depression in adults with a chronic physical health problem: treatment and management' during the course of development.

preferences, and ensuring that service users (and their carers and families, where appropriate) can make informed decisions about their care and treatment.

CLINICAL NEED FOR THE GUIDELINE

Depression refers to a range of mental health disorders characterised by the absence of a positive affect (a loss of interest and enjoyment in ordinary things and experiences), low mood and a range of associated emotional, cognitive, physical and behavioural symptoms. It is often accompanied by anxiety, and can be chronic even in milder presentations. People with more severe depression may also develop psychotic symptoms (hallucinations and/or delusions).

The symptoms of depression can be disabling and the effects of the illness pervasive. Depression can have a major detrimental effect on people's personal, social and occupational functioning, placing a heavy burden on individuals and their carers and dependents, as well as placing large demands on the healthcare system. Among all diseases, depression is currently the fourth leading cause of burden to society. World Health Organization projections indicate that it will be the highest ranking cause of disease burden in developed countries by the year 2020.

There is a greater prevalence of depression in patients with chronic physical health problems than in the general population. Approximately 15 to 25% of people with chronic physical health problems such as coronary heart disease, diabetes, cancer, stroke, rheumatoid arthritis and multiple sclerosis also meet diagnostic criteria for depression.

Depression is also associated with worse physical health outcomes for people with chronic health problems. For example, people with depression are more likely to die within 4 months of a myocardial infarction than those without depression, and have an increased risk for future cardiac events. Similarly, people with diabetes mellitus and depression often have more severe symptoms, increased functional impairment and more diabetes complications than those without depression.

People with depression are less likely to adhere to physical health treatment as well as adapt to and self manage their condition effectively. For example, people with both depression and diabetes are less likely to adhere to diet, exercise and medication treatment than people who have diabetes without depression.

Identification and recognition of depression in people with chronic physical health problems can be challenging. For example, physical symptoms, such as weight loss, sleep disturbances and low energy are part of the diagnostic criteria for depression. However, medical disorders may also cause these symptoms. Therefore it can be difficult to determine whether such physical symptoms or low mood are due to a depressive disorder or a reaction to the physical illness.

The NICE clinical guideline 'Depression: management of depression in primary and secondary care' (clinical guideline 23) was published in December 2004 and was amended in 2007 to take into account new prescribing advice for venlafaxine. The guideline did not specifically address the management of depression for patients with chronic physical health problems. For that reason it was decided by NICE that this should be included in the update of the original clinical guideline.

THE GUIDELINE

The guideline development process is described in detail in two publications that are available from the NICE website (see 'Further information'). 'The guideline development process: an overview for stakeholders, the public and the NHS' (NICE, 2007c) describes how organisations can become involved in the development of a guideline. 'The guidelines manual' (NICE, 2007b) provides advice on the technical aspects of guideline development.

This document is the scope. It defines exactly what this guideline will (and will not) examine, and what the guideline developers will consider. The areas that will be addressed by the guideline are described in the following sections.

POPULATION

Groups that will be covered:

- Adults (18 years and older) with a clinical working diagnosis of a depressive disorder and a chronic physical health problem with associated impact on function. This could include, for example, people with cancer, heart disease, neurological disorders or diabetes, and depression.
- The guideline will cover the necessary variations to the assessment of depression, and the systems for accessing and delivering treatment required to take account of the needs of individuals with learning difficulties, acquired cognitive impairments, or language difficulties.

Groups that will not be covered:

- People with other psychiatric disorders, such as schizophrenia, dementia or substance misuse.
- People with comorbid physical health problems unexplained by physical pathology.
- People with depressive disorders that primarily occur as a side effect of the treatment of a physical disorder.

HEALTHCARE SETTING

Settings that will be covered:

 Primary, secondary and tertiary care. The guideline will be relevant to all healthcare professionals who provide care for people with depression irrespective of residential setting.

Settings that will not be covered:

- Palliative care.
- Clinical management.

Topics that will be covered:

- a) Identification, recognition and assessment of depression in patients with chronic physical health problems.
- b) The treatment of depressive episodes of differing severity, including the appropriate use of psychosocial interventions (such as guided self-help, formal psychological interventions, support groups and programmes aimed at facilitating employment), pharmacological interventions (including antidepressants and other medication), and physical interventions (such as exercise, electroconvulsive therapy).
- c) The use of interventions to reduce the risk of relapse after an acute depressive episode.
- d) The assessment and management of the known side effects and other disbenefits of psychotropic medication, physical interventions and psychosocial interventions, including long-term side effects and risks concerning suicide.
- e) The use of combined psychosocial and pharmacological treatments, the use of combined pharmacological treatments and the sequencing of both pharmacological and psychosocial interventions.
- f) The safe discontinuation of psychotropic medication.
- g) Interactions between psychotropic medication and prescription and over-thecounter drugs commonly used for the relevant comorbid physical disorder.
- h) The varying approaches of different races and cultures and issues of internal and external social exclusion.
- i) Ensuring that people with depression and chronic physical health problems have the information they need and the opportunities to discuss with their clinicians the advantages, disadvantages and potential side effects of treatment so that they can make informed choices about the options for their care.
- j) The role of families and carers in the treatment and support of people with depression and chronic physical health problems.
- k) How services are delivered, including models of care such as case management and collaborative care, and the structured delivery of care in primary and secondary care services.
- 1) Advice on treatment options will be based on the best evidence available to the guideline development group. The recommendations will be based on effectiveness, safety and cost effectiveness. Note that guideline recommendations for pharmacological interventions will normally fall within licensed indications; exceptionally, and only where clearly supported by evidence, use outside a licensed indication may be recommended. The guideline will assume that prescribers will use a drug's summary of product characteristics to support joint clinical decision making between service users and prescribers.

m) The guideline development group will take reasonable steps to identify ineffective interventions and approaches to care. If robust and credible recommendations for re-positioning the intervention for optimal use, or changing the approach to care to make more efficient use of resources can be made, they will be clearly stated. If the resources released are substantial, consideration will be given to listing such recommendations in the 'Key priorities for implementation' section of the [NICE] guideline.

Topics that will not be covered:

- Diagnosis of depression or comorbid disorders.
- Primary prevention of depression or comorbid disorders.

STATUS

Scope

This is the final version of the scope for NICE sign off.

The guideline will update, in part, the following guidance.

- Depression (amended): management of depression in primary and secondary care. NICE clinical guideline 23 (amended) (2007). Available from: http://guidance.nice.org.uk/CG23.
 - The guideline will incorporate/update the following NICE guidance.
- Computerised cognitive behaviour therapy for depression and anxiety. NICE technology appraisal guidance 97 (2006). Available from: www.nice.org.uk/TA097.
- Guidance on the use of electroconvulsive therapy. NICE technology appraisal guidance 59 (2003). Available from: www.nice.org.uk/TA059.

GUIDELINE

The development of the guideline recommendations will begin in January 2008. Its development will be closely coordinated with the update of the 'Depression (amended): management of depression in primary and secondary care', NICE clinical guideline 23 (amended) (2007), and where appropriate will draw on the evidence base and recommendations from that guideline.

FURTHER INFORMATION

Information on the guideline development process is provided in:

• 'The guideline development process: an overview for stakeholders, the public and the NHS' (NICE, 2007c).

Appendix 1

• 'The guidelines manual' (NICE, 2007b).

These booklets are available as PDFs files from the NICE website (www. nice.org.uk/guidelinesmanual). Information on the progress of the guideline will also be available from the website.

REFERRAL FROM THE DEPARTMENT OF HEALTH

'Depression: the treatment and management of depression in adults with chronic physical health problems' is a partial update of the existing guideline, 'Depression: management of depression in primary and secondary care', NICE clinical guideline 23 (amended) (2007). The guideline will be developed in conjunction with 'Depression: the treatment and management of depression in adults (update)'.

The original remit from the Department of Health for NICE CG23 is enclosed below:

'We would like the guideline to cover adult patients with moderate to severe depression who have failed to respond to two adequate treatment trials. We would like there to be clear guidance on the role of ECT and other treatment choices.'

APPENDIX 2:

DECLARATIONS OF INTEREST BY GUIDELINE DEVELOPMENT GROUP MEMBERS

With a range of practical experience relevant to depression in adults with a chronic physical health problem in the GDG, members were appointed because of their understanding and expertise in healthcare for people with depression and a chronic physical health problem and support for their families and carers, including: scientific issues; health research; the delivery and receipt of healthcare, along with the work of the healthcare industry; and the role of professional organisations and organisations for people with depression and a chronic physical health problem, and their families and carers.

To minimise and manage any potential conflicts of interest, and to avoid any public concern that commercial or other financial interests have affected the work of the GDG and influenced guidance, members of the GDG must declare as a matter of public record any interests held by themselves or their families which fall under specified categories (see below). These categories include any relationships they have with the healthcare industries, professional organisations and organisations for people with depression and a chronic physical health problem, and their families and carers.

Individuals invited to join the GDG were asked to declare their interests before being appointed. To allow the management of any potential conflicts of interest that might arise during the development of the guideline, GDG members were also asked to declare their interests at each GDG meeting throughout the guideline development process. The interests of all the members of the GDG are listed below, including interests declared prior to appointment and during the guideline development process.

Categories of interest

- Paid employment.
- Personal pecuniary interest: financial payments or other benefits from either the manufacturer or the owner of the product or service under consideration in this guideline, or the industry or sector from which the product or service comes. This includes holding a directorship, or other paid position; carrying out consultancy or fee paid work; having shareholdings or other beneficial interests; receiving expenses and hospitality over and above what would be reasonably expected to attend meetings and conferences.
- Personal family interest: financial payments or other benefits from the healthcare industry that were received by a member of your family.

Appendix 2

- Non-personal pecuniary interest: financial payments or other benefits received by the GDG member's organisation or department, but where the GDG member has not personally received payment, including fellowships and other support provided by the healthcare industry. This includes a grant or fellowship or other payment to sponsor a post, or contribute to the running costs of the department; commissioning of research or other work; contracts with, or grants from, NICE.
- Personal non-pecuniary interest: these include, but are not limited to, clear opinions or public statements you have made about depression in adults with a chronic physical health problem, holding office in a professional organisation or advocacy group with a direct interest in adults with depression and a chronic physical health problem, other reputational risks relevant to depression in adults with a chronic physical health problem.

| Declarations of interest – GDG members | | |
|--|---|--|
| Professor Sir David Goldberg - | Chair, Guideline Development Group | |
| Employment | Professor Emeritus, Institute of Psychiatry, King's College London | |
| Personal pecuniary interest | Consultant to Ultrasys, providing advice on CCBT | |
| Personal family interest | None | |
| Non-personal pecuniary interest | None | |
| Personal non-pecuniary interest | None | |
| Dr Neil Andrews | | |
| Employment | Consultant Cardiologist and Electro- physiologist, Portsmouth NHS Hospital Trust | |
| Personal pecuniary interest | None | |
| Personal family interest | None | |
| Non-personal pecuniary interest | None | |
| Personal non-pecuniary interest | None | |
| Professor Francis Creed | | |
| Employment | Professor of Psychological Medicine, University of Manchester | |
| Personal pecuniary interest | Given talks sponsored by an educational grant from Eli Lilly | |
| Personal family interest | None | |

| Declarations of interest – GDG members (Continued) | | |
|--|---|--|
| Non-personal pecuniary interest | A member of research group has received a grant fund | |
| Personal non-pecuniary interest | Results of research projects in this area have all been published and publicised in talks and so on | |
| Professor Christopher Dowrick | | |
| Employment | Professor of Primary Medical Care, University of Liverpool | |
| Personal pecuniary interest | None | |
| Personal family interest | None | |
| Non-personal pecuniary interest | None | |
| Personal non-pecuniary interest | My opinions on the complex inter-relationships between physical and psychological problems have been expressed in a variety of publications, and are best summarised in (a) 'Disputed diagnoses', Chapter 3 of my book <i>Beyond Depression</i> (OUP, 2005), and (b) my editorial 'Chickens and eggs', <i>International Journal of Psychiatric Medicine</i> (2006), 36, 263–267 | |
| Dr Gwyneth Grout | | |
| Employment | Consultant Nurse, Mental Health Liaison (Older People), Hampshire Partnership NHS Trust | |
| Personal pecuniary interest | None | |
| Personal family interest | None | |
| Non-personal pecuniary interest | None | |
| Personal non-pecuniary interest | None | |
| Dr Mark Haddad | | |
| Employment | Clinical Research Fellow, Health Service and Population Research Department, Institute of Psychiatry | |
| Personal pecuniary interest | None | |
| Personal family interest | None | |
| Non-personal pecuniary interest | None | |

| Declarations of interest – GDG members (Continued) | |
|--|--|
| Personal non-pecuniary interest | Committee member – Royal College of Nursing Mental Health Forum |
| | Board member – American Psychiatric Nurses Association (president elect) |
| | Collaborating with mental health charity Rethink on 3-year study of mental health problems in secondary school pupils funded by Health Foundation Improving Quality in Primary Care. |
| Dr John Hindle | |
| Employment | Consultant Physician Care of the Elderly, Clinical Director of Medicine, North West Wales NHS Trust |
| Personal pecuniary interest | None |
| Personal family interest | None |
| Non-personal pecuniary interest | Research project on the use of inhaled apomorphine for Parkinson's disease – A clinic-based, phase 11a, randomised, double-blind, placebo-controlled, ascending-dose, multicentre study investigating the safety, tolerability, efficacy and pharmacokinetics of VR040 in patients with established idiopathic Parkinson's disease. Sponsored by Vectura group PLC. Fees received and paid into North West Wales NHS Trust drug trials account to cover the costs of the study and staff time. This company makes no treatments for depression |
| | Study on depression in Parkinson's disease using Pramipexole-248.596. A randomised double-blind, placebo-controlled, parallel group efficacy study of pramipexole and placebo administered over a 12-week treatment phase in patients with Parkinson's disease with stable motor function and depressive symptoms. No patients recruited (in fact, no UK centre managed to recruit a patient and the study was withdrawn). Sponsored by Boehringer. £500 set-up |

| Declarations of interest – GDG members (Continued) | | |
|--|---|--|
| | payment paid into the North West Wales NHS Trust drug trials account – used for screened patient travel expenses | |
| Personal non-pecuniary interest | None | |
| Dr David Kessler | | |
| Employment | Walport Clinical Lecturer - Primary Care, Bristol University | |
| Personal pecuniary interest | None | |
| Personal family interest | None | |
| Non-personal pecuniary interest | Principal investigator in RCT of Cognitive Behavioural Therapy delivered over the internet. This is funded by a grant from the BUPA Foundation | |
| Personal non-pecuniary interest | None | |
| Professor James Lindesay | | |
| Employment | Professor of Psychiatry for the Elderly, University of Leicester | |
| Personal pecuniary interest | None | |
| Personal family interest | None | |
| Non-personal pecuniary interest | None | |
| Personal non-pecuniary interest | Provided witness statement for the recent Judicial Review of NICE guidelines for cholinesterase inhibitors Member of the Alzheimer's Society | |
| Ms Margaret Ogden | | |
| Employment | Service user and carer representative | |
| Personal pecuniary interest | None | |
| Personal family interest | None | |
| Non-personal pecuniary interest | None | |
| Personal non-pecuniary interest | None | |

| Declarations of interest – GDG members (Continued) | |
|--|---|
| Dr Jonathan Packham | |
| Employment | Consultant Rheumatologist, Haywood Hospital |
| | Senior Lecturer, Primary Care Musculoskeletal Research Centre, Arthritis Research Campaign National Primary Care Centre, Keele University |
| Personal pecuniary interest | Wife runs a consultancy business predominantly training pharmaceutical companies and doing medical writing. She is not closely linked to any one pharmaceutical company and would normally train professionals from all the top 20 pharmaceutical companies during the course of a year |
| Personal family interest | None |
| Non-personal pecuniary interest | Grants received by Rheumatology Department, Haywoods Hospital for: (a) independent investigators grants from Wyeth and Roche UK; (b) sponsoring a research fellow post from Wyeth; and (c) commis- sioning research as part of multi-centred drug trials – Roche, Wyeth, Celgene, Bristol Myers Squibb, Amgen, Genmab |
| Personal non-pecuniary interest | None |
| Professor David Taylor | |
| Employment | Chief Pharmacist, South London and Maudsley NHS Trust Professor of Psychopharmacology, King's |
| | College, London |
| Personal pecuniary interest | Consultancy (occasional) for Lundbeck, Eli Lilly, Servier, Wyeth |
| | Fee-paid work for Lundbeck, Wyeth, Eli Lilly |
| Personal family interest | Wife is an employee of Novartis; share- holder of Novartis and GlaxoSmithKline stock (non-specific) |
| Non-personal pecuniary interest | None |

| Declarations of interest – GDG members (Continued) | |
|--|--|
| Personal non-pecuniary interest | None |
| Dr Veronica (Nicky) Thomas | |
| Employment | Consultant Health Psychologist, Guy's and St Thomas' NHS Foundation Trust, |
| | Honorary Lecturer Department of Psychology, Institute of Psychiatry, King's College London |
| Personal pecuniary interest | None |
| Personal family interest | None |
| Non-personal pecuniary interest | None |
| Personal non-pecuniary interest | None |
| Mr Steve Wilcox | |
| Employment | Head of Occupational Therapy, Specialist Services Directorate, Leeds Partnership NHS Foundation Trust for Mental Health and Learning Disabilities Honorary Senior Lecturer, Academic Unit of |
| | Primary Care, University of Leeds |
| Personal pecuniary interest | None |
| Personal family interest | None |
| Non-personal pecuniary interest | None |
| Personal non-pecuniary interest | None |

| Declarations of interest – NCCMH staff | |
|--|--|
| Professor Steve Pilling – Facilitator, Guideline Development Group | |
| Employment | Joint Director, NCCMH |
| | Director, Centre for Outcomes Research and Effectiveness, University College London |
| Personal pecuniary interest | In receipt of funding from NICE to develop clinical guidelines |
| Personal family interest | None |

| Declarations of interest – NCCMH staff (Continued) | | |
|--|---|--|
| Non-personal pecuniary interest | RCT to evaluate multi-systemic therapy. Principal Chief Investigator is Professor Peter Fonagy. Department of Health funding of £1,000,000 (2008 to 2012) | |
| Personal non-pecuniary interest | None | |
| Ms Victoria Bird | | |
| Employment | Research Assistant, NCCMH | |
| Personal pecuniary interest | None | |
| Personal family interest | None | |
| Non-personal pecuniary interest | None | |
| Personal non-pecuniary interest | None | |
| Mr Matthew Dyer (2008 to 2009) | | |
| Employment | Health Economist, NCCMH | |
| Personal pecuniary interest | None | |
| Personal family interest | None | |
| Non-personal pecuniary interest | None | |
| Personal non-pecuniary interest | None | |
| Ms Katherine Leggett (2008 to 2 | 2009) | |
| Employment | Project Manager, NCCMH | |
| Personal pecuniary interest | None | |
| Personal family interest | None | |
| Non-personal pecuniary interest | None | |
| Personal non-pecuniary interest | None | |
| Ms Angela Lewis | | |
| Employment | Research Assistant, NCCMH | |
| Personal pecuniary interest | None | |
| Personal family interest | None | |
| Non-personal pecuniary interest | None | |
| Personal non-pecuniary interest | None | |

| Declarations of interest – NCCMH staff (Continued) | | |
|--|----------------------------|--|
| Mr Ryan Li (2008) | | |
| Employment | Project Manager, NCCMH | |
| Personal pecuniary interest | None | |
| Personal family interest | None | |
| Non-personal pecuniary interest | None | |
| Personal non-pecuniary interest | None | |
| Dr Nicholas Meader | | |
| Employment | Systematic Reviewer, NCCMH | |
| Personal pecuniary interest | None | |
| Personal family interest | None | |
| Non-personal pecuniary interest | None | |
| Personal non-pecuniary interest | None | |
| Dr Suffiya Omarjee (2008 to 200 | 09) | |
| Employment | Health Economist, NCCMH | |
| Personal pecuniary interest | None | |
| Personal family interest | None | |
| Non-personal pecuniary interest | None | |
| Personal non-pecuniary interest | None | |
| Dr Catherine Pettinari (2008) | | |
| Employment | Project Manager, NCCMH | |
| Personal pecuniary interest | None | |
| Personal family interest | None | |
| Non-personal pecuniary interest | None | |
| Personal non-pecuniary interest | None | |
| Ms Maria Rizzo | | |
| Employment | Research Assistant, NCCMH | |
| Personal pecuniary interest | None | |
| Personal family interest | None | |

Appendix 2

| Declarations of interest – NCCMH staff (Continued) | | |
|--|-------------------------------------|--|
| Non-personal pecuniary interest | None | |
| Personal non-pecuniary interest | None | |
| Mr Rob Saunders (2008 to 2009) | | |
| Employment | Research Assistant, NCCMH | |
| Personal pecuniary interest | None | |
| Personal family interest | None | |
| Non-personal pecuniary interest | None | |
| Personal non-pecuniary interest | None | |
| Ms Sarah Stockton | | |
| Employment | Senior Information Scientist, NCCMH | |
| Personal pecuniary interest | None | |
| Personal family interest | None | |
| Non-personal pecuniary interest | None | |
| Personal non-pecuniary interest | None | |
| Dr Clare Taylor | | |
| Employment | Editor, NCCMH | |
| Personal pecuniary interest | None | |
| Personal family interest | None | |
| Non-personal pecuniary interest | None | |
| Personal non-pecuniary interest | None | |

APPENDIX 3: SPECIAL ADVISERS TO THE GUIDELINE DEVELOPMENT GROUP

Dr Cliff Bucknall Cardiologist, Guy's and St Thomas' NHS Foundation Trust

Dr Dominic Bray Consultant Clinical Health Psychologist, Aintree University Hospitals NHS Foundation Trust

APPENDIX 4:

STAKEHOLDERS AND EXPERTS WHO SUBMITTED COMMENTS IN RESPONSE TO THE CONSULTATION DRAFT OF THE GUIDELINE

STAKEHOLDERS

Association for Family Therapy and Systemic Practice in the UK (AFT)

Association of Professional Music Therapists

Boehringer Ingelheim Ltd

British Association for Counselling and Psychotherapy

British Association for Psychopharmacology

British Association of Art Therapists

British Association of Drama Therapists

British Pain Society

British Psychological Society

British Thoracic Society

Department of Health

Diabetes UK

Eli Lilly and Company Limited

GlaxoSmithKline UK

Guide Dogs for the Blind Association

Headway – The Brain Injury Association

Herpes Viruses Association

Lundbeck Ltd

Mental Health Nurses Association

Mental Health Providers Forum

Mind

NHS Direct

Oxfordshire and Buckinghamshire Mental Health Partnership NHS Foundation Trust

Pernicious Anaemia Society

Royal College of Nursing

Royal College of Physicians

Royal College of Psychiatrists

Social Care Institute for Excellence (SCIE)

South West London & St George's NHS Trust

St Mungos

Tees Esk & Wear Valleys NHS Foundation Trust

UK Psychiatric Pharmacy Group (UKPPG)

EXPERTS

Professor Elspeth Guthrie

Professor of Psychological Medicine & Medical Psychotherapy, Manchester Royal Infirmary

Dr Peter Trigwell, MB ChB MRCPsych Consultant in Liaison Psychiatry, Leeds Teaching Hospitals NHS Trust

Professor Linda Gask, MB ChB MSc PhD FRCPsych Professor of Primary Care Psychiatry, University of Manchester

Professor Robert Peveler

Professor of Psychiatry, University of Southampton, Royal South Hants Hospital

Professor Debbie Sharp

Head of Academic Unit and Professor of Primary Healthcare, University of Bristol

APPENDIX 5: STAKEHOLDERS AND EXPERTS WHO SUBMITTED COMMENTS IN RESPONSE TO THE PRE-PUBLICATION CHECK

STAKEHOLDERS

Association of British Neurologists Department of Health

EXPERTS

None

APPENDIX 6: RESEARCHERS CONTACTED TO REQUEST INFORMATION ABOUT UNPUBLISHED OR SOON-TO-BE PUBLISHED STUDIES

Professor Kathleen Ell

APPENDIX 7:

CLINICAL QUESTIONS

Note: 'depression' is used in the clinical questions to refer to major depressive disorder, dysthymia, minor depression and subthreshold depression. These are terms used in the literature that forms the evidence base for the guideline but they are not necessarily the terms that will be used in the guideline nor are they assumed to form one homogenous population. Similarly, terms relating to phases of depressive illness, such as treatment-resistant, are intended to help with identifying relevant literature, rather than necessarily reflecting the terms that will be used in the guideline.

Case identification

1) What methods are effective in identifying people with depression who have a physical health problem in primary care, hospital (including general medical), and residential settings and/or nursing homes?

In which populations should identification methods be used?

Service configuration

- 2) In the treatment of depression for people with a chronic physical health problem, which service-level interventions improve outcomes compared with standard care?
 - collaborative care
 - stepped care
 - case management
 - stratified (matched) care
 - attached professional model
 - chronic disease (disease management) model.

Are different models appropriate to the care of people in different phases of the illness, such as treatment resistant depression and relapse prevention?

3) In the treatment of depression for people with a chronic physical health problem, what systems promote more effective access to care, for example for black and minority ethnic groups, people with learning difficulties, people in care homes and people experiencing social deprivation?

Psychological/psychosocial interventions

- 4) In the treatment of depression for people with a chronic physical health problem, do any of the following (either alone or in combination with pharmacotherapy) improve outcomes compared with other interventions (including treatment as usual):
 - cognitive and behavioural interventions (including problem solving therapy, acceptance and commitment therapy, self-help/guided self-help, CCBT)
 - counselling/person-centred therapy
 - IPT

- psychodynamic psychotherapy
- family, couples and systemic interventions
- psychoeducation
- solution-focused therapy
- occupational therapy
- support (including groups, befriending and non-statutory provision)
- programmes to facilitate employment
- physical activity.

Does mode of delivery (group-based or individual) impact on outcomes?

Does setting impact on outcomes?

Are brief interventions (for example, 6–8 weeks) effective?

Are psychological interventions harmful?

5) In people with a chronic physical health problem whose depression has responded to treatment, what psychological, psychosocial and pharmacological strategies are effective in preventing relapse (including maintenance treatment, continued support)?

Pharmacological interventions

- 6) In the treatment of depression for people with a chronic physical health problem, which drugs improve outcomes compared with placebo:
 - SSRIs (for example, escitalopram)
 - 'Third generation' antidepressants (for example, venlafaxine, desvenlafaxine, agomelatine, duloxetine, mirtazapine, reboxetine)
 - MAOIs
 - TCAs
 - antipsychotics (for example, quetiapine)
 - trazodone
 - maprotiline.
- 7) In the treatment of depression for people with a chronic physical health problem, to what extent do the following factors affect the choice of drug:
 - interactions with physical health medications
 - adverse events (in particular, cardiotoxicity), including long-term adverse events
 - discontinuation problems
 - physical health medications that have depressive effects (for example tetrabenazine, reserpine, beta blockers [such as propranolol], calcium antagonists [verapamil], interferon, retinoids [such as isotretinoin]).
- 8) In the pharmacological treatment of depression for people with a chronic physical health problem, what are the most effective strategies for treating patients experiencing side effects, for example sexual dysfunction and weight gain?
- 9) In people with a chronic physical health problem whose depression does not respond, or responds inadequately, to treatment, which
 - strategies for switching antidepressants are effective?
 - strategies for sequencing antidepressants are effective?
 - strategies for switching between pharmacological treatment and psychological treatment are most effective and minimise adverse reactions?
 - augmentation strategies are safe and effective?

Appendix 7

10) What are appropriate ways to promote adherence for depression and physical health medication?

General

11) Does the treatment of depression for people with a chronic physical health problem have an impact on physical health outcomes?

APPENDIX 8:

CLINICAL REVIEW PROTOCOL TEMPLATE

Case identification protocol

| Clinical question(s) | What methods are effective in identifying people with depression who have a physical health problem in primary care, hospital (including general medical), and residential settings and/or nursing homes? |
|---|---|
| Sub-question(s) | |
| Chapter | |
| Sub-section | |
| Topic group | Service identification |
| Sub-section lead | David Kessler |
| Criteria for considering studies for the review | |
| Intervention | GDS (Yesavage <i>et al.</i> , 1983): a 30-item self-report tool to assess depression in the elderly. A short form containing 15 items also exists. For the 30-item tool, a score of 10 to 19 indicates mild depression and 20 to 30 severe depression. A cut-off score of 5 is generally used for the 15-item GDS. |
| | BDI: a 21-item questionnaire administrated by an interviewer or by self that measures the severity of depression in adults and adolescents. The BDI was first published in 1961 by Beck and colleagues. Two revisions have been published: the BDI-IA (Beck <i>et al.</i> , 1979) and the BDI-II (Beck <i>et al.</i> , 1996). There is also a 13-item version (Guy, 1976). Interpretation of severity scores for the BDI-21 is: 0 to 9 (minimal), 10 to 16 (mild), 17 to 29 (moderate) and 30 to 63 (severe). For the BDI-13, a cut-off score of 4 is used to indicate depression. |

PHQ: a self-administered version of the PRIME-MD instrument which was designed to diagnose specific disorders in primary care settings using DSM criteria (Spitzer *et al.*, 1994). The depression module comprises nine questions (PHQ-9). Interpretation of the PHQ-9 is as follows: 0 to 4 (none), 5 to 9 (mild depression), 10 to 14 (moderate depression), 15 to 19 (moderately severe depression) and 20 to 27 (severe depression). The first two questions (known as the PHQ-2), can be administered separately as a screening tool and exist in two variations: as a Likert-scale where a cut-off of 3 is commonly used, and as a 'yes' or 'no' response item scale where answering 'yes' to at least one item is used as a cut-off score for depression.

HADS (Zigmond & Snaith, 1983): a 14-item, self-administrated tool to assess anxiety and depression on a 4-point Likert-type scale. Two subscales assess depression and anxiety. The seven-item depression subscale yields a score of 0 to 21 that has the following cut-off points: 0 to 7 (normal), 8 to 10 (mild mood disturbance), 11 to 14 (moderate mood disturbance) and 12 to 21 (severe mood disturbance).

GHQ (Goldberg & Williams, 1991): a self-administered questionnaire designed to assess for the presence of psychiatric distress related to general medical illness. Four variations exist: a 60-, 30-, 28- and 12-item. A cut-off score of 12 for the GHQ-60, 5 for the GHQ-30, 5 for GHQ-28 and 3 for the GHQ-12 are advised in the manual.

CES-D: a 20-item self-administered tool that assesses the frequency and severity with which symptoms of depression are experienced in the general population. A score of 16 or higher was identified in early studies as identifying subjects with depressive illness (APA, 2000b).

HDRS: a 21-item clinician-completed scale, although usually only the first 17 items are scored. There is also a 24-item version. For the 17-item

| | report, the following cut-offs have been reported: >23 (very severe), 19 to 22 (severe), 14 to 18 |
|--|--|
| | (moderate), 8 to 13 (mild) and \leq 7 (normal). |
| | Single item screen for depression Zung Self-Rating Depression Scale: a 20-item self-report questionnaire. Each item is scored on a Likert scale ranging from 1 to 4. A total score ranges from 20 to 80. A cut-off score of 50 is widely used to indicate mild depression, while a score of 70 and above indicates severe depression. |
| Comparator | Gold standard: DSM or ICD diagnosis of depression |
| Population (including age, gender and so on) | General adult population ≥18 years of age and also includes those with a chronic physical health problem and/or the elderly. |
| Outcomes | Sensitivity: the proportion of true positives of all people with diseases in the population Specificity: the proportion of true negatives of all people without diseases in the population Positive predictive value: the proportion of patients with positive test results who are correctly diagnosed Negative predictive value: the proportion of patients with negative test results who are correctly diagnosed AUC: constructed by plotting the true positive rate as a function of the false positive rate for each threshold |
| Study design | No limitations |
| Publication status | Published studies |
| Year of study | No limitations |
| Dosage | N/A |
| Minimum sample size | No limitations |
| Study setting | Primary care, hospital (including general medical), and residential settings and/or nursing homes |
| Search strategy | Databases [searched 13.04.08]: MEDLINE, EMBASE, CINAHL, PsycINFO |
| Existing reviews | Gilbody and colleagues (2008b) |

Appendix 8

| Updated | |
|--|----------------------------|
| Not updated | |
| General search filter used | |
| Question specific search filter | |
| Amendments to filter/ search strategy | |
| The review strategy | Meta-analysis will be used |
| Additional assessments | |

Service review protocol

| Clinical question(s) | In the treatment of depression for people with a chronic physical health problem, which service-level interventions improve outcomes compared with standard care? |
|----------------------|---|
| Sub-questions | Which service level interventions improve outcomes when compared with alternative service interventions, psychological and pharmacological management strategies? |
| Chapter | |
| Sub-section | |
| Topic group | Service |
| Sub-section lead | David Kessler |
| Search strategy | Databases: CINAHL, CENTRAL, EMBASE, MEDLINE, PsycINFO Additional sources: Reference lists of included studies, systematic reviews |
| Existing reviews | |
| Updated | |
| Not updated | |
| Search filters used | Depression guideline update [RCT, mainstream]; depression guideline update-dysthymia, mild depression, subthreshold depression [mainstream, |

| | systematic review]; depression update [systematic |
|--|---|
| | review, mainstream]; depression in adults with a chronic physical health problem [RCT, CENTRAL] Mar08; depression in adults with a chronic physical health [RCT, mainstream] Mar08; depression in adults with a chronic physical health [systematic review, mainstream] Mar08 |
| Question specific search filter | N/A |
| Amendments to filter/ search strategy | N/A |
| Eligibility criteria | |
| Intervention | Graduated access: one way of changing access is to modify service provision at the point at which people want to access services (Rogers <i>et al.</i> , 1999). This may involve 'graduated access' to services, including the use of 'direct health services', which people can access without having face-to-face contact with professionals and which maximise the use of technologies such as the internet. |
| | The consultation-liaison model: this model (for example, Gask <i>et al.</i> , 1997; Darling & Tyler, 1990; Creed & Marks, 1989) is a variant of the training and education model (which is outside of the scope of the guideline), in that it seeks to improve the skills of primary care professionals and improve quality of care through improvements in their skills. However, rather than the provision of training interventions that teach skills in dealing with patients with depression in general, in this model, specialists enter into an ongoing educational relationship with the primary care team so as to support them in caring for specific patients who are currently undergoing care. Referral to specialist care is again only expected to be required in a small proportion of cases. A common implementation of this model involves a psychiatrist visiting practices regularly and discussing patients with primary care professionals. |

The attached professional model: In this model (for example, Bower & Sibbald, 2000) a mental health professional takes on direct responsibility for the care of a person (usually in primary care), focusing on the primary treatment of the problem/disorder, be it pharmacological or psychological. The coordination of care remains with the GP/primary care team. Contact is usually limited to treatment and involves little or no follow-up beyond that determined by the specific intervention offered (for example, booster sessions in CBT).

Stepped care: Stepped care (for example, Bower & Gilbody, 2005) is a system for delivering and monitoring treatment with the explicit aim of providing the most effective yet least burdensome treatment first to the patient. Stepped care usually starts by providing low- intensity, minimal interventions. In some stepped-care systems low-intensity care is received by all individuals, although in some systems patients are stepped up to a higher-intensity intervention on immediate contact with the service, for example if they are acutely suicidal.

Stratified (or matched care): is a hierarchical model of care (for example, van Straten *et al.*, 2006), moving from low- to high-intensity interventions, where at the patient's point of first contact, services are matched to the level of need and the consequent treatment is determined by the assessing professional in consultation with the patient.

Case management: describes a system where an individual healthcare professional takes responsibility for the coordination of the care of an individual patient (for example, Gensichen *et al.*, 2006), but is not necessarily directly involved in the provision of any intervention; this may also involve the coordination of follow-up.

Collaborative care: the collaborative care model (for example, Katon *et al.*, 2001) emerged from the

chronic disease model and has four essential elements: the collaborative definition of problems, in which patient-defined problems are identified alongside medical problems diagnosed by healthcare professionals a focus on specific problems where targets, goals and plans are jointly developed by the patient and professional to achieve a reasonable set of objectives, in the context of patient preference and readiness the creation of a range of self-management training and support services in which patients have access to services that teach the necessary skills to carry out treatment plans, guide behaviour change and promote emotional support the provision of active and sustained follow-up in which patients are contacted at specific intervals to monitor health status, identify possible complications, and check and reinforce progress in implementing the care plan. In addition, most collaborative care models include a 'case manager' who often has particular responsibility for delivering the care plan. In mental health services collaborative care also usually includes a consultation liaison role with a specialist mental health professional and generic primary care staff. It may also include elements of many of the other interventions described above. Comparator Standard care: Sub-question: Alternative servicelevel interventions, pharmacological or psychological interventions **Population (including** Adults aged >18 years with a chronic physical age, gender and so on) health problem and a diagnosis of depression (including those scoring above cut-off on recognised depression identification tools) Populations excluded: end-stage diseases and palliative care chronic pain and fibromyalgia alcohol dependence antenatal and postnatal mental health dementia

Appendix 8

| | all psychiatric diagnosesobesityheadache and migraine |
|------------------------|---|
| Outcomes | Mortality (suicide and natural causes) Depression dichotomous outcomes including response, remission and relapse Depression continuous outcomes (HAM-D; BDI; MADRS and so on) Physical health outcomes Psychosocial functioning Quality of life Satisfaction with treatment/subjective well-being Adherence to medication Process of care including access to treatment |
| Study design | RCT |
| Publication status | (Published and unpublished [if criteria met]) |
| Year of study | Inception to date (9 March 2008) |
| Minimum sample size | All sample sizes considered at present Sensitivity analysis to remove studies with >50% attrition from either arm of trial (unless adequate statistical methodology has been applied to account for missing data). |
| Study setting | Primary care, hospital, residential and nursing, tertiary care, and so on. |
| Additional assessments | Studies were categorised based on the collaborative care component score, which assessed the complexity of the intervention delivered. |

Psychology review protocol

| Clinical question | In the treatment of depression for people with a chronic physical health problem, which psychosocial/psychological interventions improve outcomes compared with other interventions (including treatment as usual)? |
|-------------------|---|
| Sub-questions | Which psychosocial/psychological interventions improve outcomes when compared with alternative psychosocial/pharmacological management strategies? |

| Chapter | |
|--|---|
| | |
| Sub-section | |
| Topic group | Psychosocial/psychological |
| Sub-section lead | Francis Creed |
| Search strategy | Databases: CINAHL, CENTRAL, EMBASE, MEDLINE, PsycINFO Additional sources: Reference lists of included studies, systematic reviews |
| Existing reviews | |
| Updated | |
| Not updated | |
| Search filters used | Depression guideline update [RCT, mainstream]; depression guideline update-dysthymia, mild depression, subthreshold depression [mainstream, systematic review]; depression guideline update [systematic review, mainstream]; depression in adults with a chronic physical health problem [RCT, CENTRAL] Mar08; depression in adults with a chronic physical health problem [RCT, mainstream] Mar08; depression in adults with a chronic physical health problem [systematic review, mainstream] Mar08 |
| Question specific search filter | N/A |
| Amendments to filter/ search strategy | N/A |
| Eligibility criteria | |
| Intervention | Cognitive behavioural interventions |
| | CBT: Discrete, time-limited, structured psychological intervention, derived from the cognitive behavioural model of affective disorders and where the patient: works collaboratively with the therapist to identify the types and effects of thoughts, beliefs and interpretations on current symptoms, feelings states and/or problem areas |

- develops skills to identify, monitor and then counteract problematic thoughts, beliefs and interpretations related to the target symptoms/problems
- learns a repertoire of coping skills appropriate to the target thoughts, beliefs and/or problem areas.

Problem solving: a psychological intervention, that focuses on learning to cope with specific problems areas and where:

 therapist and patient work collaboratively to identify and prioritise key problem areas, to break problems down into specific, manageable tasks, problem solve and develop appropriate coping behaviours for problems.

Guided self-help: a self-administered intervention designed to treat depression, which makes use of a range of books or a self-help manual that is based on an evidence-based intervention and designed specifically for the purpose. A healthcare professional (or paraprofessional) would facilitate the use of this material by introducing, monitoring and reviewing the outcome of such treatment. This intervention would have no other therapeutic goal, and would be limited in nature — usually no more than three contacts.

CCBT: a form of CBT delivered using a computer (including CD-ROM and the internet). It can be used as the primary treatment intervention, with minimal therapist involvement or as augmentation to a therapist-delivered programme where the introduction of CCBT supplements the work of the therapist.

IPT: a discrete, time-limited, structured psychological intervention, derived from the interpersonal model of affective disorders that focuses on interpersonal issues and where therapist and patient:

 work collaboratively to identify the effects of key problematic areas related to interpersonal conflicts, role transitions, grief and loss, and

- social skills, and their effects on current symptoms, feelings states and/or problems
- seek to reduce symptoms by learning to cope with or resolve these interpersonal problem areas.

Counselling: counselling was defined as a discrete, usually time-limited, psychological intervention where:

 the intervention may have a facilitative approach often with a strong focus on the therapeutic relationship, but may also be structured and, at times, directive.

An intervention was classified as counselling if the intervention(s) offered in the study did not fulfil all the criteria for any other psychological intervention. If a study using counsellors identified a single approach, such as cognitive behavioural or interpersonal, it has been analysed in that category.

Psychodynamic psychotherapy: psychological interventions, derived from a psychodynamic/ psychoanalytic model, and where therapist and patient explore and gain insight into conflicts and how these are represented in current situations and relationships including the therapy relationship (for example, transference and counter-transference). This leads to patients being given an opportunity to explore feelings, and conscious and unconscious conflicts, originating in the past, with a technical focus on interpreting and working though conflicts. Therapy is non-directive and recipients are not taught specific skills (for example, thought monitoring, re-evaluating, or problem-solving).

Behavioural couples therapy: time-limited, psychological interventions derived from a model of the interactional processes in relationships where:

 interventions are aimed to help participants understand the effects of their interactions on each other as factors in the development and/or maintenance of symptoms and problems the aim is to change the nature of the interactions so that they may develop more supportive and less conflictual relationships.
 The style of the therapy can vary and reflect different approaches, for example, cognitive behavioural or psychodynamic.

Family intervention: family sessions with a specific supportive or treatment function based on systemic, cognitive behavioural or psychoanalytic principles, which must contain at least one of the following:

- psychoeducational intervention, and/or
- problem solving/crisis management work, and/or
- intervention with the identified patient. Studies included were also required to use an intervention that was at least 6 weeks in duration.

Psychoeducation: psychoeducation (or 'patient teaching', 'patient instruction' and 'patient education') was defined as:

- any group or individual programme involving an explicitly described educational interaction between the information provider and the patient/carer as the prime focus of the study
- programmes had to address the illness from a multidimensional viewpoint, including familial, social, biological and pharmacological perspectives
- studies in which patients/carers are provided with information, support and different management strategies (characteristic of most programmes) were included
- programmes of ten or fewer sessions were classified as 'brief', and 11 or more as 'standard' for this review
- interventions including elements of behavioural training, such as social skills or life skills training were excluded
- educational programmes performed by service user peers, and staff education studies were excluded.

Physical activity: for the purposes of the guideline, this was defined as a structured, achievable physical activity characterised by frequency, intensity and duration and used as a treatment for depression. It can be undertaken individually or in a group.

Physical activity may be divided into aerobic forms (training of cardio-respiratory capacity) and anaerobic forms (training of muscular strength/endurance and flexibility/ coordination/relaxation) (American College of Sports Medicine, 1980).

The aerobic forms of physical activity, especially jogging or running, have been most frequently investigated. In addition to the type of activity, the frequency, duration and intensity should be described.

Occupational therapy: occupational therapy enables people to achieve health, well-being and life satisfaction through participation in occupation, that is, daily activities that reflect cultural values, provide structure to living and meaning to individuals. These activities meet human needs for self-care, enjoyment and participation in society.

Non-statutory support: a range of community-based interventions often not provided by health-care professionals, which provide support, activities and social contact in order to improve the outcome of depression.

Programmes to facilitate employment:

Pre-vocational training: any approach to vocational rehabilitation in which participants are expected to undergo a period of preparation before being encouraged to seek competitive employment. This preparation phase could involve either work in a sheltered environment (such as a workshop or work unit), or some form of pre-employment training or transitional employment. This included both

| | traditional (sheltered workshop) and clubhouse approaches. | | |
|--|---|--|--|
| | Supported employment: any approach to vocational rehabilitation that attempted to place clients immediately in competitive employment. It was acceptable for supported employment to begin with a short period of preparation, but this had to be of less than 1-month's duration and not involve work placement in a sheltered setting, or training, or transitional employment. | | |
| | Modifications of vocational rehabilitation programs: either pre-vocational training or supported employment that had been enhanced by some technique to increase participants' motivation. Typically, such techniques consist of payment for participation in the programme, or some form of psychological intervention. | | |
| Comparator | Treatment as usual Sub-question: alternative psychosocial/pharmacological management strategies | | |
| Population (including age, gender and so on) | Adults >18 years with a chronic physical health problem and a diagnosis of depression (including those scoring above cut-off on recognised depression identification tools) | | |
| | Populations excluded: end-stage diseases and palliative care chronic pain and fibromyalgia alcohol dependence antenatal and postnatal mental health dementia obesity headache and migraine | | |
| Outcomes | Mortality (suicide and natural causes) Global state (including remission and relapse) Depression (HAM-D, BDI, MADRS and so on) Physical health outcomes Psychosocial functioning Quality of life Satisfaction with treatment/subjective well-being | | |

| Study design | RCT | |
|------------------------|---|--|
| Publication status | [Published and unpublished (if criteria met)] | |
| Year of study | Inception to date (9 March 2008) | |
| Duration | All durations considered at present | |
| Minimum sample size | All sample sizes considered at present | |
| | Exclude studies with >50% attrition from either arm of trial (unless adequate statistical methodology has been applied to account for missing data) | |
| Study setting | Primary care, hospital, residential and nursing, tertiary care and so on | |
| Additional assessments | Studies were categorised as short term (<12 weeks), medium term (12 to 51 weeks) and long term (>52 weeks) | |

Pharmacology review protocol

| Clinical question | In the treatment of depression for people with a chronic physical health problem, which drugs improve outcomes compared with placebo? |
|-------------------|---|
| Sub-questions | Which drugs improve outcomes when compared with alternative pharmacological management strategies? |
| Chapter | |
| Sub-section | |
| Topic group | Pharmacology |
| Sub-section lead | David Taylor |
| Search strategy | Databases: CINAHL, CENTRAL, EMBASE, MEDLINE, PsycINFO Additional sources: Reference lists of included studies, systematic reviews |
| Existing reviews | |
| Updated | |
| Not updated | |

| Search filters used | Depression guideline update [RCT, mainstream]; depression guideline update-dysthymia, mild depression, subthreshold depression [mainstream, systematic review]; depression guideline update [systematic review, mainstream]; depression in adults with a chronic physical health problem [RCT, CENTRAL] Mar08; depression in adults with a chronic physical health problem [RCT, mainstream] Mar08; depression in adults with a chronic physical health problem [SR, mainstream] Mar08 | |
|--|--|--|
| Question specific search filter | N/A | |
| Amendments to filter/ search strategy | N/A | |
| Eligibility criteria | | |
| Intervention | SSRIs 'Third generation' antidepressants (for example, venlafaxine, desvenlafaxine, agomelatine, duloxetine, mirtazapine, reboxetine) MAOIs TCAs Antipsychotics Trazodone Maprotiline | |
| Comparator | Placebo Sub-question: Alternative pharmacological management strategies | |
| Population (including age, gender and so on) | Adults >18 years with a chronic physical health problem and a diagnosis of depression (including those scoring above cut-off on recognised depression identification tools) Populations excluded: end-stage diseases and palliative care chronic pain and fibromyalgia alcohol dependence antenatal and postnatal mental health dementia all psychiatric diagnoses | |

| | • obesity | |
|------------------------|--|--|
| | headache and migraine | |
| Outcomes | Mortality (suicide and natural causes) Global state (including remission and relapse) Depression (HAM-D, BDI, MADRS and so on) Physical health outcomes Psychosocial functioning Quality of life Satisfaction with treatment/subjective wellbeing Adherence to medication/study protocol Adverse events (sexual dysfunction, weight gain, cardiovascular, gastrointestinal bleeding) | |
| Study design | RCT | |
| Publication status | (Published and unpublished [if criteria met]) | |
| Year of study | Inception to date (9 March 2008) | |
| Dosage | All dosage considered at present | |
| Minimum sample size | All sample sizes considered at present Exclude studies with >50% attrition from either arm of trial (unless adequate statistical methodology has been applied to account for missing data). | |
| Study setting | Primary care, hospital, residential and nursing, tertiary care and so on | |
| Additional assessments | Studies were categorised as short term (<12 weeks), medium term (12 to 51 weeks) and long term (>52 weeks) | |

APPENDIX 9: SEARCH STRATEGIES FOR THE IDENTIFICATION OF CLINICAL STUDIES

1. General search strategies

- a. MEDLINE, EMBASE, PsycINFO, CINAHL Ovid interface
- 1 (depression or depressive disorder or depression, postpartum or depressive disorder, major or dysthymic disorder or mood disorders or seasonal affective disorder).sh,id.
- 2 (affective disorders or depression or depression, postpartum or depression, reactive or dysthymic disorder or seasonal affective disorder).sh.id.
- 3 (depression or agitated depression or atypical depression or depressive psychosis or dysphoria or dysthymia or endogenous depression or involutional depression or major depression or masked depression or melancholia or mood disorder or mourning syndrome or organic depression or postoperative depression or premenstrual dysphoric disorder or pseudodementia or puerperal depression or reactive depression or recurrent brief depression or seasonal affective disorder).sh,id. or "mixed anxiety and depression"/ or "mixed depression and dementia"/
- 4 (affective disorders or anaclitic depression or dysthymic disorder or endogenous depression or major depression or postpartum depression or reactive depression or recurrent depression or treatment resistant depression or atypical depression or pseudodementia or sadness or seasonal affective disorder).sh,id. or "depression (emotion)"/
- 5 (depress\$ or dysphori\$ or dysthym\$ or melanchol\$ or seasonal affective disorder\$).tw.
- 6 or/1-5
 - b. Cochrane Database of Systematic Reviews, Database of Abstracts of Reviews of Effects, Cochrane Central Register of Controlled Trials – Wiley Interscience interface
- #1 MeSH descriptor Depression, this term only
- #2 MeSH descriptor Depressive Disorder explode all trees
- #3 MeSH descriptor Mood Disorders, this term only

- #4 (depress* or dysphori* or dysthym* or seasonal affective disorder* or melanchol*):ti or (depress* or dysphori* or dysthym* or seasonal affective disorder* or melanchol*):ab
- #5 (#1 OR #2 OR #3 OR #4)
- 2. Systematic review search filters

a. MEDLINE, EMBASE, PsycINFO, CINAHL - Ovid interface

- 1 (literature searching or (systematic review\$ or metaanal\$ or meta anal\$)).sh,id.
- 2 ((analy\$ or assessment\$ or evidence\$ or methodol\$ or qualitativ\$ or quantativ\$ or systematic\$) adj5 (overview\$ or review\$)).tw. or ((analy\$ or assessment\$ or evidence\$ or methodol\$ or quantativ\$ or qualitativ\$ or systematic\$).ti. and review\$.ti,pt.) or (systematic\$ adj5 search\$).ti,ab.
- 3 ((electronic database\$ or bibliographic database\$ or computeri?ed database\$ or online database\$).tw,sh. or (bids or cochrane or index medicus or isi citation or psyclit or psychlit or scisearch or science citation or (web adj2 science)).tw. or (cochrane\$.sh.) and (review\$.ti,ab,sh,pt. or systematic\$.ti,ab.)
- 4 (metaanal\$ or meta anal\$ or metasynthes\$ or meta synethes\$).ti,ab.
- 5 (research adj (review\$ or integration)).ti,ab.
- 6 reference list\$.ab.
- 7 bibliograph\$.ab.
- 8 published studies.ab.
- 9 relevant journals.ab.
- 10 selection criteria.ab.
- 11 (data adj (extraction or synthesis)).ab.
- 12 (handsearch\$ or ((hand or manual) adj search\$)).ti,ab.
- 13 (mantel haenszel or peto or dersimonian or der simonian).ti,ab.
- 14 (fixed effect\$ or random effect\$).ti,ab.
- 15 (systematic\$ or meta\$).pt. or (literature review or meta analysis or systematic review).md.
- 16 ((pool\$ or combined or combining) adj2 (data or trials or studies or results)).ti,ab. or/1–16
- 3. Randomised controlled trial search filters

a. MEDLINE, EMBASE, PsycINFO, CINAHL – Ovid interface

- 1 exp clinical trial/ or exp clinical trials/ or exp clinical trials as topic/ or exp controlled clinical trials/
- 2 (placebo\$1 or random allocation or random assignment or random sample or random sampling or randomization).sh,id.
- 3 (double blind\$ or single blind\$ or triple blind\$).sh,id.
- 4 (crossover procedure or crossover design or cross over studies).sh,id.
- 5 (clinical adj2 trial\$).tw.

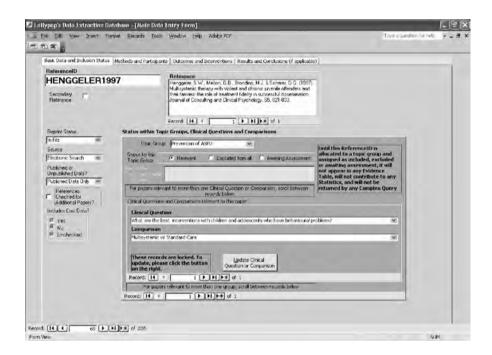
- 6 (crossover or cross over).tw.
- 7 (((single\$ or doubl\$ or trebl\$ or tripl\$) adj5 (blind\$ or mask\$ or dummy)) or singleblind\$ or doubleblind\$ or trebleblind\$)).tw.
- 8 (placebo\$ or random\$).mp.
- 9 (clinical trial\$ or controlled clinical trial\$ or random\$).pt. or treatment outcome\$.md.
- 10 animals/ not (animals/ and human\$.mp.)
- 11 animal\$/ not (animal\$/ and human\$/)
- 12 (animal not (animal and human)).po.
- 13 (or/1–9) not (or/10–12)

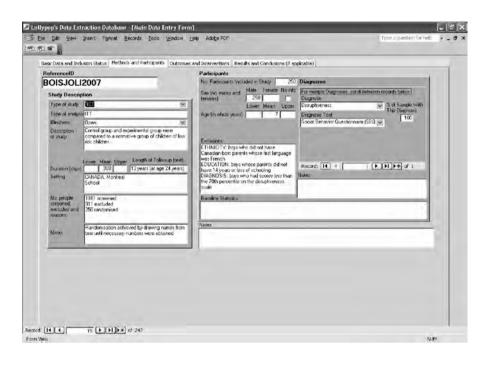
Details of additional searches undertaken to support the development of this guideline are available on request.

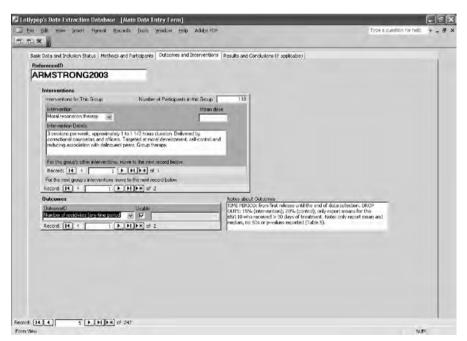
APPENDIX 10:

CLINICAL STUDY DATA EXTRACTION FORM

Screenshots of bespoke database for extraction of study characteristics.







APPENDIX 11: QUALITY CHECKLISTS FOR CLINICAL STUDIES AND REVIEWS

Methodology checklist: diagnostic studies

| Criterion | Meaning |
|-----------------------------|---|
| (1) Well covered | Clear description of good methodology. |
| (2) Adequately addressed | Description OK and methodology meets minimum criteria. |
| (3) Poorly addressed | Description OK, but methodology does not meet minimum criteria. |
| (4) Not addressed | No description of methodology. |
| (5) Not reported adequately | Description is insufficient to allow assessment to be made. |
| (6) Not applicable | |

| Study | ID: | | | |
|--------|--|--|---|--|
| Check | list completed by: | | | |
| SECT | ION 1: INTERNAL VALIDITY | | | |
| In a w | In a well-conducted diagnostic study In this study this criterion is: (circle one option for each question) | | | |
| 1.1 | The nature of the test being studied is clearly specified. | (1) Well covered(2) Adequately addressed(3) Poorly addressed | (4) Not addressed(5) Not reported adequately | |
| 1.2 | The test is compared with an appropriate gold standard. | (1) Well covered(2) Adequately addressed(3) Poorly addressed | (4) Not addressed(5) Not reportedadequately | |
| 1.3 | Where no gold standard exists, a validated reference standard is used as a comparator. | (1) Well covered (2) Adequately addressed (3) Poorly addressed | (4) Not addressed (5) Not reported adequately | |

| 1.4 | Patients for testing are selected either as a consecutive series or randomly, from a clearly defined population. | (1) Well covered (2) Adequately addressed (3) Poorly addressed | (4) Not addressed (5) Not reported adequately |
|------|--|--|---|
| 1.5 | The test and gold standard are measured independently (blind) of each other. | (1) Well covered(2) Adequately addressed(3) Poorly addressed | (4) Not addressed(5) Not reportedadequately |
| 1.6 | The test and gold standard are applied as close together in time as possible. | (1) Well covered(2) Adequately addressed(3) Poorly addressed | (4) Not addressed(5) Not reported adequately |
| 1.7 | Results are reported for all patients that are entered into the study. | (1) Well covered(2) Adequately addressed(3) Poorly addressed | (4) Not addressed(5) Not reported adequately |
| ASSE | SSMENT | | |
| 1.8 | A pre-diagnosis is made and reported. | (1) Well covered (2) Adequately addressed (3) Poorly addressed | (4) Not addressed(5) Not reported adequately |

| SECT | SECTION 2: OVERALL ASSESSMENT OF THE STUDY | | |
|------|---|--|--|
| 2.1 | How reliable are the conclusions of this study? Code ++ , + or - | | |
| 2.2 | Is the spectrum of patients assessed in this study comparable with the patient group targeted by this guideline in terms of the proportion with the disease, or the proportion with severe versus mild disease? | | |

Methodology checklist: randomised controlled trials

| Study | ID: | | | |
|--------|--|--|--|---|
| Check | list completed by: | | | |
| SECT | SECTION 1: INTERNAL VALIDITY | | | |
| In a w | n a well-conducted RCT study: In this study this criterion is: (circle one optio for each question) | | s: (circle one option | |
| 1.1 | The study address appropriate and cl focused question. | | (1) Well covered(2) Adequately addressed(3) Poorly addressed | (4) Not addressed(5) Not reported adequately |

| 1.2 | The assignment of subjects to treatment groups is randomised. Adequate = computer generated. Poor = alternation; by date. | (1) Well covered (2) Adequately addressed (3) Poorly addressed | (4) Not addressed (5) Not reported adequately |
|-----|--|--|---|
| 1.3 | An adequate concealment method is used. Adequate = sequentially numbered opaque sealed envelopes. Poor = allocation done by person who assesses eligibility using non-concealed randomisation sequence. | (1) Well covered(2) Adequately addressed(3) Poorly addressed | (4) Not addressed (5) Not reported adequately |
| 1.4 | Subjects and investigators are kept 'blind' about treatment allocation. Adequate = single-blind. Poor = no blinding used. | (1) Well covered(2) Adequately addressed(3) Poorly addressed | (4) Not addressed (5) Not reported adequately |
| 1.5 | The treatment and control groups are similar at the start of the trial. Adequate = no major differences at baseline (may be OK due to inclusion/exclusion criteria). Poor = major differences not corrected statistically. | (1) Well covered(2) Adequately addressed(3) Poorly addressed | (4) Not addressed (5) Not reported adequately |
| 1.6 | The only difference between groups is the treatment under investigation. Poor = confounding factors not explained. | (1) Well covered (2) Adequately addressed (3) Poorly addressed | (4) Not addressed (5) Not reported adequately |
| 1.7 | All relevant outcomes are measured in a standard, valid and reliable way. Poor = measures applied inconsistently and/or no information about reliability/validity. | (1) Well covered(2) Adequately addressed(3) Poorly addressed | (4) Not addressed (5) Not reported adequately |
| 1.8 | What percentage of the individuals or clusters recruited into each treatment arm of the study dropped out before the study was completed? | | |

| 1.9 | All the subjects are analysed in the groups to which they were randomly allocated (often referred to as intention-to-treat analysis). Poor = per protocol or observed case analysis. | (1) Well covered(2) Adequately addressed(3) Poorly addressed | (4) Not addressed (5) Not reported adequately |
|------|---|--|--|
| 1.10 | Where the study is carried out at more than one site, results are comparable for all sites. Poor = one or more site results dropped from analysis. | (1) Well covered (2) Adequately addressed (3) Poorly addressed (4) Not addressed | (5) Not reported adequately(6) Not applicable |

| SECT | SECTION 2: OVERALL ASSESSMENT OF THE STUDY | | | | |
|------|---|--|--|--|--|
| 2.1 | How well was the study done to minimise bias? Code ++ , + or - | | | | |

APPENDIX 12: THE CLASSIFICATION OF DEPRESSION AND DEPRESSION RATING SCALES/QUESTIONNAIRES

BACKGROUND

This appendix sets out an approach to the classification of depression that was used in the development of this guideline and the depression guideline update (NCCMH, 2010) (including the analysis of the evidence and the development of recommendations) and will be of value in routine clinical use.

Depression is a heterogeneous disorder in which a number of underlying presentations may share a common phenomenology but have different aetiologies. Despite considerable work on the aetiology of depression including neurobiological, genetic and psychological studies, no reliable classificatory system has emerged that links either to the underlying aetiology or has proven strongly predictive of response to treatment. A number of classification systems/subgroupings have been used, including reactive and endogenous depression, melancholia, atypical depression, depression with a seasonal pattern/seasonal affective disorder and dysthymia. These have been based on varying combinations of the nature, number, severity, pattern and duration of symptoms, and in some cases the assumed actiology. Over time pragmatic definitions have emerged, enshrined in the current two major classification systems, DSM-IV (APA, 2000a) and ICD-10 (WHO, 1992). These have defined a threshold of severity of clinical significance with further classification in terms of severity (for example, mild, moderate or severe as adopted in DSM-IV with regard to major depressive disorder), duration and course of the disorder (for example, recurrent, presence of residual symptoms) and subtype based on symptom profile (for example, melancholic, atypical). Other aspects of depression such as response to treatment (for example, treatment resistant, refractory) and aetiology (for example, preceding life events) do not feature specifically in the classifications and lack accepted definitions, although are used in clinical practice. The classification has some use in describing likely outcome and course (Khan et al., 1991; Barrett et al., 2001; Sullivan et al., 2003; Blom et al., 2007; Jackson et al., 2007; Conradi et al., 2008; Holma et al., 2008; Van et al., 2008) although social support, social impairment or personality factors also need to be taken into account. Lower severity and duration of a depressive episode predicts, to some extent, a greater likelihood of spontaneous or earlier and eventual improvement whereas greater severity, chronicity and number of previous episodes predict a higher chance of subsequent relapse.

The lack of a highly reliable or valid classificatory system has significant and practical clinical consequences, particularly in primary care where the full range of

depression presents. A major concern is whether depression should be classified using dimensions or categories. Categories help distinguish cases from non-cases, whilst dimensions help identify severe disorder from mild (Cole *et al.*, 2008). Clinicians are often required to make a categorical decisions – for example to treat with antidepressants or not, to refer for further interventions or not- and consequently there can be pressure to interpret data on a single dimension in a categorical way, for example, treat or not treat based solely on a symptom severity rating (for example, a PHQ-9 score alone). This conflicts with the recognised need to take multiple factors/dimensions into consideration within a consultation, including the patient's view on the cause of symptoms and acceptable treatment, and in this guideline and the depression guideline update a major challenge has been to provide a useful categorisation that adequately captures the complexity.

CLASSIFICATION OF DEPRESSION AND NICE GUIDANCE

The approach adopted in the first NICE depression guideline (NICE, 2004a; NCCMH, 2004) was based on ICD-10 and rested on a dimensional approach based on a symptom count further elaborated by taking into account the presence of social role impairment and the duration of both symptoms and social impairment. The subsequent categorisation of depression into mild, moderate and severe has led to a number of concerns in practice. First, this classification appears to have often been implemented with an emphasis on a symptom count alone with other important factors such as duration and social impairment ignored, although it should be noted that in general there is a relationship between the number of symptoms and severity of functional impairment (Faravelli et al., 1996). Second, it implies that the different symptoms experienced are equivalent, although, in fact, symptom patterns may be important. Third, it does not take into account illness duration and course. This tendency may be exacerbated by the use of measures such as the Patient Health Questionnaire (PHQ-9; Kroenke et al., 2001) or Hospital Anxiety and Depression Scale (HADS; Zigmond & Snaith, 1983) under the Quality and Outcomes Framework (Department of Health, 2004).

A drawback inherent in using ICD-10 depression criteria is that most of the treatment research on which the guidelines have to be based uses DSM-IV or previous, essentially similar, versions of DSM (DSM-III, and DSM-III-R) criteria. As discussed below, the criteria are similar but not identical, and this has particular relevance for the 'threshold' of the diagnosis of clinically significant depressive episode and therefore what are considered subthreshold or subthreshold depressive symptoms.

DIAGNOSIS OF A DEPRESSIVE/MAJOR DEPRESSIVE EPISODE

The criteria for diagnosing depressive episodes in ICD-10 and DSM-IV overlap considerably but have some differences of emphasis. In ICD-10 the patient must have two of the first three symptoms (depressed mood, loss of interest in everyday

Table 69: Comparison of depression symptoms in ICD-10 and DSM-IV

| ICD-10 | DSM-IV major/minor depressive disorder | |
|---|---|--|
| Depressed mood* | Depressed mood by self-report or observation made by others* | |
| Loss of interest* | Loss of interest or pleasure* | |
| Reduction in energy* | Fatigue/loss of energy | |
| Loss of confidence or self-esteem | - Worthlessness/excessive or inappropriate guilt | |
| Unreasonable feelings of self-reproach or inappropriate guilt | worthessness, excessive of mappropriate guint | |
| Recurrent thoughts of death or suicide | Recurrent thoughts of death, suicidal thoughts or actual suicide attempts | |
| Diminished ability to think/ concentrate or indecisiveness | Diminished ability to think/concentrate or indecisiveness | |
| Change in psychomotor activity with agitation or retardation | Psychomotor agitation or retardation | |
| Sleep disturbance | Insomnia/hypersomnia | |
| Change in appetite with weight change | Significant appetite and/or weight loss | |

^{*}Core symptoms.

activities, reduction in energy) plus at least two of the remaining seven symptoms; while in DSM–IV the patient must have five or more out of nine symptoms with at least one from the first two (depressed mood and loss of interest). Both diagnostic systems require symptoms to have been present for at least 2 weeks to make a diagnosis (but can be shorter in ICD–10 if symptoms are unusually severe or of rapid onset). In both ICD–10 and DSM–IV the symptoms must result in impairment of functioning that increases with the episode severity. Table 69 compares the symptoms required in ICD–10 and DSM–IV.

DETERMINING SEVERITY OF A DEPRESSIVE/MAJOR DEPRESSIVE EPISODE

Both ICD-10 and DSM-IV classify clinically important depressive episodes as mild, moderate and severe based on the number, type and severity of symptoms present and

Table 70: Number of symptoms required in ICD-10 and DSM-IV for a diagnosis of depressive episode/major depression (but note they also need assessment of severity and functional impairment to ascertain diagnosis and severity)

| | ICD-10 depressive episode | DSM-IV major depression |
|----------|---------------------------|---------------------------------|
| Mild | 4 | Minimal above the minimum (5) |
| Moderate | 5–6 | Between mild and severe |
| Severe | 7+ | Several symptoms in excess of 5 |

degree of functional impairment. Table 70 shows the number of symptoms required by each diagnostic system, which are less specific than DSM–IV. The prescriptive symptom counting approach of ICD–10 tends to lend itself to using symptom counting alone to determine severity.

As ICD-10 requires only four symptoms for a diagnosis of a mild depressive episode, it can identify more people as having a depressive episode compared with a DSM-IV major depressive episode. One study in primary care in Europe identified two to three times more people as depressed using ICD-10 criteria compared with DSM-IV (11.3% versus 4.2%; Wittchen *et al.*, 2001a). However another study in Australia (Andrews *et al.*, 2008) found similar rates using the two criteria (6.8% versus 6.3%) but slightly different populations were identified (83% concordance), which appears to be related to the need for only one of two core symptoms for DSM-IV but two out of three for ICD-10. These studies emphasise that, although similar, the two systems are not identical and that this is particularly apparent at the threshold taken to indicate clinical importance.

DIAGNOSIS OF MINOR DEPRESSIVE DISORDER

Given how common milder forms of depression are, and the problems inherent in defining a 'threshold' of clinical importance because of the diagnostic system differences and the lack of any natural discontinuity identifying a critical threshold (Andrews *et al.*, 2008), the guideline update, and by extension this guideline, has broadened its scope to include depression that is 'subthreshold', that is, does not meet the full criteria for a depressive/major depressive episode. A further reason is that subthreshold depression has been increasingly recognised as causing considerable morbidity and human and economic costs, is more common in those with a history of major depression and is a risk factor for future major depression (Rowe & Rapaport, 2006).

There is no accepted classification for this in the current diagnostic systems with the closest being minor depression, a research diagnosis in DSM-IV. At least two but less than five symptoms are required, of which one must be depressed mood or diminished interest. This includes ICD–10 depressive episode with four symptoms and, given the practical difficulty and inherent uncertainty in deciding thresholds for significant symptom severity and disability, there is no natural discontinuity between minor depression and mild major depression in routine clinical practice. There is, however, a danger of 'medicalising' distress by adopting minor depression as a discrete diagnosis, which would inevitably broaden the concept of depression. For this guideline and the depression guideline update, the GDGs used the term 'subthreshold depressive symptoms' to avoid this problem while providing a way of describing this part of the depressive spectrum.

Both DSM–IV and ICD–10 do have the category of dysthymia, which consists of depressive symptoms which are subthreshold for major depression but which persist (by definition for more than 2 years). There appears to be no empirical evidence that dysthymia is distinct from minor depression apart from duration of symptoms.

ICD-10 has a category of mixed anxiety and depression, which is less clearly defined than minor depression, and is largely a diagnosis of exclusion in those with anxiety and depressive symptoms subthreshold for specific disorders. Not unexpectedly it appears to be a heterogeneous category with a lack of diagnostic stability over time (Barkow *et al.*, 2004; Wittchen *et al.*, 2001b). For this reason it has not been included in this guideline.

DURATION

The duration of a depressive episode can vary considerably between individuals. The average course of an untreated depressive episode is between 6 and 8 months with much of the improvement occurring in the first 3 months, and 80% recovered by 1 year (Coryell *et al.*, 1994). There is evidence to suggest that patients who do not seek treatment for their depression may recover more quickly than those who seek but do not receive treatment (Posternak *et al.*, 2006). There is also some evidence to suggest that people who do not seek help have a shorter mean duration of depressive episode (Posternak *et al.*, 2006).

Traditionally the minimum duration of persistent symptoms for major depression is 2 weeks and for chronic depression (or dysthymia) 2 years. These conventional definitions have been adopted in the absence of good evidence as there is only a modest empirical base for the minimum duration (for example, Angst & Merikangas, 2001) and none that we could find for the 'cut-off' between acute and chronic depression. As with severity, duration is better thought of as a dimension with a decreased likelihood of remission with increasing chronicity over a given time frame (Van *et al.*, 2008). The conventional criteria are therefore better viewed as guides rather than cut-offs. It is likely that that the minimum duration after which therapy provides more benefit than occurs by spontaneous improvement is somewhat longer than 2 weeks (possibly 2 to 3 months, Posternak *et al.*, 2006), but this has never been tested empirically. By 2 years it does appear that outcome is poorer, supporting consideration of chronicity in describing the disorder; nevertheless the point at

which acute becomes chronic is not clear, and indeed may not be a meaningful question. There is some evidence that outcome is poorer after about 1 year (for example, Khan *et al.*, 1991). However, there seems little to be gained by redefining duration for the guidelines as long as it is recognised that the conventional definitions are merely signposts to include consideration of duration in relation to outcome and need for treatment.

COURSE OF DEPRESSION

An influential model of the course of major depression proposes that the onset of an episode of depression consists of a worsening of symptoms in a continuum going from depressive symptoms through to major depression. Phases of improvement with treatment consist of response (significant improvement) to remission (absence of depressive symptoms) which, if stable for 4 to 6 months, results in (symptomatic) recovery, meaning that the episode is over (Frank et al., 1991). It is important to distinguish this use of recovery from more recent concepts related to quality and meaning of life in spite of continued symptoms. After recovery a further episode of depression is viewed as a recurrence to distinguish it from a relapse of the same episode. There has been no consensus as to how long a period of remission should be in order to be able to declare recovery; different definitions result in different definitions of episode length and time to full or subthreshold depressive recurrence (Furukawa et al., 2008). Therefore, in practice it can be difficult to distinguish between relapse and recurrence, particularly when people have mild residual symptoms. Follow-up studies of people with depression have shown that, overall, more time is spent with subthreshold depressive symptoms than major depression and there is a variable individual pattern ranging from persisting chronic major depression, through significant but not full improvement (partial remission), to full remission and recovery (Judd et al., 1998). DSM-IV defines full remission when there has been an absence of symptoms for at least 2 months. For partial remission, full criteria for a major depressive episode are no longer met, or there are no substantial symptoms but 2 months have not yet passed. DSM-IV specifies 'with full interepisode recovery' if full remission is attained between the two most recent depressive episodes and 'without full inter-episode recovery' if full remission is not attained. In DSM-IV, therefore, separate episodes are distinguished by at least 2 months of not meeting major depression criteria, which is in contrast to the more stringent ICD-10 requirements of 2 months without any significant symptoms. There is therefore some ambiguity as to whether full remission is required to define separate episodes.

Nevertheless, the number of episodes and degree of symptom resolution have important implications for considering the course of an individual patient's depressive disorder. The risk of a further episode of major depression within a given time frame is greater with an increasing number of previous episodes (Kessing & Andersen, 2005; Solomon *et al.*, 2000) and also if there has not been full remission/symptomatic recovery (Dombrovski *et al.*, 2007; Kanai *et al.*, 2003; Paykel *et al.*, 1995). If

someone presents with minor depressive symptoms it is therefore crucial to determine whether or not this directly follows an episode of major depression.

DEPRESSION SUBTYPES

Different symptom profiles have been described and are included in the classification systems. In DSM–IV, severe major depression can be without or with psychosis (psychotic depression) and there are specifiers that include melancholia, atypical features, catatonia, seasonal pattern (seasonal affective disorder) and post-partum onset. ICD–10 also provides specifiers for psychotic and somatic symptoms, the latter similar to DSM–IV melancholia. However, these subtypes do not form distinct categories (for example, Kendell, 1968; Angst *et al.*, 2007) and they add a further complexity to the diagnosis of depression. The GDGs judged that these specifiers were best considered where appropriate after the diagnosis of a depressive disorder is made and they are not discussed in detail here. Some specifiers, particularly psychosis and seasonal pattern depression, have potential treatment implications and are considered in the depression guideline update where evidence is available.

CLASSIFICATION OF DEPRESSION IN THIS GUIDELINE AND THE DEPRESSION GUIDELINE UPDATE

The depression classification system adopted for this guideline and the depression guideline update had to meet a number of criteria, notably the use of:

- a system that reflects the non-categorical, multidimensional nature of depression
- a system that makes best use of the available evidence on both efficacy and effectiveness
- a system that could be distilled for practical day-to-day use in healthcare settings without potentially harmful over-simplification or distortion
- terms that can be easily understood and are not open to misinterpretation by a wide range of healthcare staff and service users
- a system that would facilitate the generation of clinical recommendations.

These criteria led the GDGs to adopt a classificatory system for depression based on DSM–IV criteria. When assessing an individual it is important to assess three dimensions to diagnose a depressive disorder – (a) severity (symptomatology and social impairment), (b) duration, and (c) course – as linked, but separate, factors (see below). In addition, there was recognition that a single dimension of severity was insufficient to fully capture its multidimensional nature.

As discussed above, the following depressive symptoms require assessment to determine the presence of major depression. The symptoms need to be experienced to a sufficient degree of severity and persistence to be counted as definitely present. At least one core symptom is required; both core symptoms would be expected in moderate and severe major depression.

Core symptoms of depression

- 1) Depressed mood most of the day, nearly every day.
- 2) Markedly diminished interest or pleasure in all, or almost all, activities most of the day, nearly every day.

Somatic symptoms

- 3) Significant weight loss when not dieting or weight gain (for example, a change of more than 5% of body weight in a month), or decrease or increase in appetite nearly every day.
- 4) Insomnia or hypersomnia nearly every day.
- 5) Psychomotor agitation or retardation nearly every day (observable by others, not merely subjective feelings of restlessness or being slowed down).
- 6) Fatigue or loss of energy nearly every day.

Other symptoms

- 7) Feelings of worthlessness or excessive or inappropriate guilt (which may be delusional) nearly every day (not merely self-reproach or guilt about being sick).
- 8) Diminished ability to think or concentrate, or indecisiveness, nearly every day.
- Recurrent thoughts of death (not just fear of dying), recurrent suicidal ideation without a specific plan, or a suicide attempt or a specific plan for committing suicide.

The symptoms are not due to the direct physiological effects of a substance (for example, a drug of misuse or a medication) or a general medical condition (for example, hypothyroidism) or better accounted for by bereavement.

There is evidence that doctors have difficulty in remembering the nine DSM–IV depressive symptoms (Krupinski & Tiller, 2001; Rapp & Davis, 1989), which has important implications for the application of these criteria. In addition, there is the need to be able to consistently diagnose depression in patients where physical symptoms may be due to medical illness. Zimmerman and colleagues (2006) and Andrews and colleagues (2008) have demonstrated that, compared with the diagnosis using the full DSM–IV criteria, there is a high agreement (94 to 97%) and good sensitivity (93%) and specificity (95 to 98%) when a reduced list (excluding the four somatic symptoms) is used with a requirement for three out of the remaining five symptoms.

It is therefore possible to use an abridged list, first asking about the two core symptoms of depression:

- persistent depressed mood
- markedly diminished interest or pleasure.
 Then if either or both are present, going on to ask about:
- feelings of worthlessness or guilt
- impaired concentration
- recurrent thoughts of death or suicide.

Three or more symptoms indicate a very high probability of major depression. This does not, however, replace the need to go on to assess somatic symptoms as an

aid to determining severity and to help judge subsequent response to treatment. This limits the usefulness of the abridged list in practice and it may be most useful when there are confounding somatic symptoms due to physical illness.

Severity

While recognising that severity is not a unitary dimension, practically it is useful to make a judgement of severity consisting, at least, of number of symptoms, severity of individual symptoms and functional impairment. This leads to a classification of depression into the following severity groupings based on DSM–IV criteria, which should be viewed as exemplars not discrete categories. In the guidelines the term depression refers to major depression:

- subthreshold depressive symptoms: fewer than five symptoms of depression
- mild depression: few, if any, symptoms in excess of the five required to make the diagnosis, and the symptoms result in only minor functional impairment
- moderate depression: symptoms or functional impairment are between 'mild' and 'severe'
- severe depression: most symptoms, and the symptoms markedly interfere with functioning; can occur with or without psychotic symptoms.

Symptom severity and degree of functional impairment correlate highly (for example, Zimmerman *et al.*, 2008), but in individual cases this may not be the case and some mildly symptomatic individuals may have marked functional impairment while some people who are severely symptomatic may, at least for a time, maintain good function, employment and so on.

Duration

By convention the duration of persistent symptoms is required to be at least 2 weeks and, once they have persisted for 2 years or more, they are called chronic in the case of major depression or dysthymia in the case of subthreshold depressive symptoms. While the specific values may not be particularly helpful, there are insufficient empirical data to change these:

- 1) **Acute** meeting one of the severity criteria for a minimum of 2 weeks and not longer than 2 years.
- 2) **Chronic** meeting one of the severity criteria for longer than 2 years.

Given that the cut-off of 2 years is arbitrary, it is best in practice to consider the specific duration and degree of persistence of symptoms for an individual in the context of the severity and course of the disorder.

Course

This was not explicitly considered as a classificatory issue in the first NICE depression guideline but it has important treatment implications, particularly for the likelihood of relapse/recurrence.

1) Number of lifetime depressive episodes and the interval between recent episodes: the number varies from a single/first episode to increasingly frequent recurrences. At least 2 months of full or partial remission is required to distinguish episodes.

2) Stage of episode: this refers to where an individual is in the course of their depression. In an episode it is useful to determine if the depression is worsening, static or improving and whether subthreshold depressive symptoms may reflect partial remission from prior major depression.

Conventionally, classification has distinguished between a single episode and two or more episodes (recurrent depression) irrespective of how long there has been between episodes and how many recurrences have occurred. However, someone who has had two episodes separated by decades has a different clinical course from someone with three episodes in a few years; therefore, noting the number of episodes and their recent pattern is important. There is uncertainty about the duration and extent of the recovery that is required to distinguish between different episodes of depression and a fluctuating course of a single episode. In practice this is less important than recognising the risk of persistent symptoms and of major depressive relapse/recurrence.

CLASSIFICATION IN RELATION TO DEPRESSION RATING SCALES AND QUESTIONNAIRES

Depression rating scales and questionnaires give ranges that are proposed to describe different severities of depression. Some of these were described in Appendix 13 of the first NICE depression guideline. In reconsidering this for this guideline and the guideline update, it quickly became apparent not only that there is no consensus for the proposed ranges but also that the ranges in different rating scales and questionnaires do not correspond with each other. In addition, there a variable degree of correlation between different scales, which indicates that the they do not measure precisely the same aspects of depression. When these factors are added to the need to consider more than symptoms in determining severity, and more than severity in considering diagnosis, the GDG was concerned not to perpetuate a spurious precision in relating scores in depression rating scales and questionnaires to the diagnosis or severity of depression, which must in the end be a clinical judgement.

Nevertheless it is necessary to try and translate trial evidence (which may only provide rating scales or questionnaire scores) into a meaningful clinical context as well as relating this guideline and the depression guideline update to the first NICE guideline which used the APA (2000b) cut-offs. The change to DSM–IV-based diagnosis and the inclusion of minor depression (subthreshold depressive symptoms) in the update means that the descriptors of ranges previously given are no longer tenable. Table 71 gives the descriptors and ranges used in this guideline update, with the important caveat that these must not be taken as clear cut-offs or a short-cut to classify people with depression.

IMPLICATIONS OF THE PROPOSED CLASSIFICATION

An important implication is that symptom counts alone (for example, using the PHQ-9) should not be used to determine the presence or absence of a depressive disorder

Table 71: Levels of depression in relation to HRSD and BDI in the guideline update compared with those suggested by the APA (2000b)

| 17-item Hamilton R | 17-item Hamilton Rating Scale for Depression (HRSD) | ssion (HRSD) | | | |
|---------------------------------|---|--------------|----------|------------------|--------------------|
| Guideline update | Not depressed | Subthreshold | Mild | Moderate | Severe |
| APA (2000b)* | Not depressed | Mild | Moderate | Severe | Very severe |
| Score | 2-0 | 8–13 | 14–18 | 19–22 | 23+ |
| Beck Depression Inventory (BDI) | ventory (BDI) | | | | |
| Guideline update | Not depressed | Subthreshold | | Mild to moderate | Moderate to severe |
| APA (2000b)* | Not depressed | Mild | | Moderate | Severe |
| Score | 6-0 | 10–16 | 1, | 17–29 | 30+ |

*Used in the first NICE depression guideline.

although this is an important part of the assessment. The score on a rating scale or questionnaire can contribute to the assessment of depression and rating scales are also useful to monitor treatment progress.

Another very important point to emphasise is that the making of a diagnosis of depression does not automatically imply a specific treatment. Making and agreeing a diagnosis of depression is a starting point in considering the most appropriate way of helping that individual in their particular circumstances. The evidence base for treatments considered in this guideline are based primarily on RCTs in which standardised criteria have been used to determine entry into the trial. Patients seen clinically are rarely assessed using standardised criteria reinforcing the need to be circumspect about an over-rigid extrapolation from RCTs to clinical practice.

Diagnosis using severity, duration and course (see above) necessarily only provides a partial description of the individual experience of depression. People with depression vary in the pattern of symptoms they experience, their family history, personalities, premorbid difficulties (for example, sexual abuse), psychological mindedness and current relational and social problems – all of which may significantly affect outcomes. It is also common for people with depression to have a comorbid psychiatric diagnosis, such as anxiety, social phobia, panic and various personality disorders (Brown et al., 2001), and physical comorbidity, or for the depression to occur in the context of bipolar disorder (not considered in this guideline). Gender and socioeconomic factors account for large variations in the population rates of depression, and few studies of pharmacological, psychological and other treatments for depression control for or examine these variations. This emphasises that choice of treatment is a complex process and involves negotiation and discussion with patients. Given the current limited knowledge about what factors are associated with better antidepressant or psychotherapy response, most decisions will rely upon clinical judgement and patient preference until there is further research evidence. Trials of treatment in unclear cases may be warranted but the uncertainty needs to be discussed with the patient and benefits from treatment carefully monitored.

APPENDIX 13:

SEARCH STRATEGIES FOR THE IDENTIFICATION OF HEALTH ECONOMIC EVIDENCE

- 1. General search strategies
 - a. MEDLINE, EMBASE, PsycINFO, CINAHL Ovid interface
- 1 (depression or depressive disorder or depression, postpartum or depressive disorder, major or dysthymic disorder or mood disorders or seasonal affective disorder).sh,id.
- 2 (affective disorders or depression or depression, postpartum or depression, reactive or dysthymic disorder or seasonal affective disorder).sh,id.
- 3 (depression or agitated depression or atypical depression or depressive psychosis or dysphoria or dysthymia or endogenous depression or involutional depression or major depression or masked depression or melancholia or mood disorder or mourning syndrome or organic depression or postoperative depression or premenstrual dysphoric disorder or pseudodementia or puerperal depression or reactive depression or recurrent brief depression or seasonal affective disorder).sh,id. or "mixed anxiety and depression"/ or "mixed depression and dementia"/
- 4 (affective disorders or anaclitic depression or dysthymic disorder or endogenous depression or major depression or postpartum depression or reactive depression or recurrent depression or treatment resistant depression or atypical depression or pseudodementia or sadness or seasonal affective disorder).sh,id. or "depression (emotion)"/
- 5 (depress\$ or dysphori\$ or dysthym\$ or melanchol\$ or seasonal affective disorder\$).tw.
- 6 or/1–5
 - b. NHS Economic Evaluation Database, Health Technology Assessment Database Wiley interface
- #1 MeSH descriptor Depression, this term only
- #2 MeSH descriptor Depressive Disorder explode all trees
- #3 MeSH descriptor Mood Disorders, this term only

- #4 (depress* or dysphori* or dysthym* or seasonal affective disorder* or melanchol*):ti or (depress* or dysphori* or dysthym* or seasonal affective disorder* or melanchol*):ab
- #5 (#1 OR #2 OR #3 OR #4)
 - c. OHE HEED Wiley interface
- 1 AX = depress*
- $2 \quad AX = dysthym^*$
- $3 \quad AX = dysphori*$
- 4 AX = seasonal AND affective AND disorder*
- $5 ext{ CS} = 1 ext{ OR } 2 ext{ OR } 3 ext{ OR } 4$
- 2. Health economics and quality-of-life search filters
 - a. MEDLINE, EMBASE, PsycINFO, CINAHL Ovid interface⁸⁵
- 1 (budget\$ or cost\$ or economic\$ or expenditure\$ or fees\$ or financ\$ or health resource\$ or money or pharmacoeconomic\$ or socioeconomic\$).hw.id.
- 2 (healthcare rationing or health priorities or medical savings accounts or quality adjusted life years or quality of life or resource allocation or value of life).sh,id. or "deductibles and coinsurance"/ or "health services needs and demand"/
- 3 (budget\$ or cost\$ or econom\$ or expenditure\$ or financ\$ or fiscal\$ or funding or pharmacoeconomic\$ or prices or prices or pricing).tw.
- 4 (QALY\$ or lifeyear\$ or life year\$ or ((qualit\$3 or value) adj3 (life or survival))).tw.
- 5 ((burden adj3 (disease or illness)) or (resource adj3 (allocation\$ or utilit\$)) or (value adj5 money)).tw.
- 6 ec.fs.
- 7 (or/1-6)

⁸⁵With respect to 2a, search request 6 was ANDed with or/1–4 from the general search strategy only.

APPENDIX 14: QUALITY CHECKLIST FOR ECONOMIC STUDIES

| Author: | Date: |
|---------|-------|
| Title: | |

| | Study design | Yes | No | NA |
|---|---|-----|----|----|
| 1 | The research question is stated | | | |
| 2 | The economic importance of the research question is stated | | | |
| 3 | The viewpoint(s) of the analysis are clearly stated and justified | | | |
| 4 | The rationale for choosing the alternative programmes or interventions compared is stated | | | |
| 5 | The alternatives being compared are clearly described | | | |
| 6 | The form of economic evaluation is stated | | | |
| 7 | The choice of form of economic evaluation used is justified in relation to the questions addressed | | | |
| | Data collection | | | |
| 1 | The source of effectiveness estimates used is stated | | | |
| 2 | Details of the design and results of effectiveness study are given (if based on a single study) | | | |
| 3 | Details of the method of synthesis or meta-analysis of estimates are given (if based on an overview of a number of effectiveness studies) | | | |
| 4 | The primary outcome measure(s) for the economic evaluation are clearly stated | | | |
| 5 | Methods to value health states and other benefits are stated | | | |
| 6 | Details of the subjects from whom valuations were obtained are given | ٥ | | |

| 7 | Indirect costs (if included) are reported separately | | |
|----|---|---|---|
| 8 | The relevance of indirect costs to the study question is discussed | | ٥ |
| 9 | Quantities of resources are reported separately from their unit costs | | |
| 10 | Methods for the estimation of quantities and unit costs are described | | |
| 11 | Currency and price data are recorded | | |
| 12 | Details of currency, price adjustments for inflation or currency conversion are given | | |
| 13 | Details of any model used are given | | |
| 14 | The choice of model used and the key parameters on which it is based are justified | | |
| | Analysis and interpretation of results | | |
| 1 | The time horizon of costs and benefits is stated | | |
| 2 | The discount rate(s) is stated | | |
| 3 | The choice of rate(s) is justified | | |
| 4 | An explanation is given if costs or benefits are not discounted | | |
| 5 | Details of statistical tests and confidence intervals are given for stochastic data | | |
| 6 | The approach to sensitivity analysis is given | | |
| 7 | The choice of variables for sensitivity analysis is given | | |
| 8 | The ranges over which the variables are varied are stated | | |
| 9 | Relevant alternatives are compared | | |
| 10 | Incremental analysis is reported | | |
| 11 | Major outcomes are presented in a disaggregated as well as aggregated form | ٥ | |
| 12 | The answer to the study question is given | | |
| 13 | Conclusions follow from the data reported | | |
| 14 | Conclusions are accompanied by the appropriate caveats | | |

Validity score: Yes/No/NA:

APPENDIX 15:

DATA EXTRACTION FORM FOR ECONOMIC STUDIES

| Rev | iewer: | | | Date of review: |
|-------|-----------------|---------------|---------------|-----------------------------------|
| Aut | hors: | | | |
| Pub | lication Date: | | | |
| Title | e: | | | |
| Cou | intry: | | | |
| Lan | iguage: | | | |
| Eco | nomic study de | sign: | | |
| | CEA | □ CCA | ☐ CUA | |
| | CBA | ☐ CA | ☐ CMA | |
| Mod | delling: | | | |
| | No | | | Yes |
| Sou | rce of data for | effect size m | easure(s): | |
| | Meta-analysis | | | Cohort study |
| | RCT | | | Mirror image (before-after) study |
| | Quasi experime | ental study | | Expert opinion |
| Con | nments | | | |
| Prir | nary outcome r | neasure(s) (p | please list): | |
| Inte | erventions comp | oared (please | e describe): | |
| Trea | atment: | | | |
| Con | nnarator: | | | |

Setting (please describe): Patient population characteristics (please describe): Perspective of analysis: □ Societal □ Other: _____ ☐ Patient and family ☐ Healthcare system ☐ Healthcare provider ☐ Third party payer Time frame of analysis: Cost data: ☐ Primary ☐ Secondary If secondary please specify: _____ **Costs included:** Direct medical Direct non-medical Lost productivity ☐ income forgone due ☐ direct treatment □ social care ☐ social benefits to illness ☐ inpatient outpatient ☐ travel costs ☐ income forgone due to ☐ day care □ caregiver death ☐ community healthcare out-of-pocket ☐ income forgone by ☐ medication ☐ criminal justice caregiver ☐ training of staff Or □ staff □ medication □ consumables □ overhead ☐ capital equipment Others: _____ ☐ real estate

| | | Appendix 15 |
|-------------------------------|---------------------------|--------------|
| Currency: | Year of costing: | |
| Was discounting used? | | |
| ☐ Yes, for benefits and costs | ☐ Yes, but only for costs | □ No |
| Discount rate used for c | osts: | |
| Discount rate used for b | enefits: | |

APPENDIX 16:

TABLE OF DRUG INTERACTIONS

This appendix provides a table of drug interactions with medications used in other conditions. The British National Formulary (BNF) includes a summary appendix dedicated to drug interactions. More detailed information can be found in *Stockley's Drug Interactions* (Baxter, 2008). Both of these sources should be checked before adding new drugs to a prescription, particularly if: (1) any of the drugs prescribed have a narrow therapeutic index, that is are ineffective at low doses/plasma levels and potentially toxic at higher doses/plasma levels; or (2) are known to affect cardiac or renal function.

| BNF section/physical condition | Drug group/drug | Antidepressants to avoid (A) or use with caution (C) | Antidepressants recommended | Comments |
|--------------------------------------|--|---|---|---|
| 1.1 Dyspepsia | Antacids (for example, aluminium hydroxide) | None specifically contraindicated | Any | I |
| 1.2 Antispasmodics | Antimuscarinics (for example, hyoscine butylbromide, propantheline bromide) | TCAs (C) (slow gut motility) Paroxetine (C) (may slow gut motility) Reboxetine (C) (may slow gut motility) | Any alternative (for example, SSRIs, SNRIs, trazodone) | TCAs, MAOIs and paroxetine may also add to peripheral antimuscarinic effects |
| 1.3 Peptic ulcer | H ² antagonists (for example, cimetidine, ranitidine, and so on) | Citalopram/escitalopram (C) (cimetidine inhibits metabolism) Sertraline (C) (cimetidine inhibits metabolism) Mirtazapine (C) (cimetidine inhibits metabolism) Lofepramine (C) (cimetidine inhibits metabolism) Moclobemide (C) (cimetidine inhibits metabolism) | Any alternative (for example, SSRIs, SNRIs, reboxetine) Any antidepressant (with ranitidine, nizatidine, and so on) | Cimetidine may inhibit metabolism of many antidepressants Use of SSRIs and SNRIs in active peptic ulcer may increase risk of gastrointestinal bleed |
| | Proton pump inhibitors (for example, omeprazole, lansoprazole, and so on) | Citalopram/escitalopram (C) (omeprazole inhibits metabolism) | Any alternative | 1 |
| 1.4 Diarrhoea | Antimotility drugs (for example, codeine, loperamide) | None specifically contraindicated | Any | SSRIs may cause or worsen diarrhoea SSRIs and SNRIs cause nausea |

| BNF section/physical condition | Drug group/drug | Antidepressants to avoid (A) or use with caution (C) | Antidepressants recommended | Comments |
|--|---|--|---|--|
| 1.5 Inflammatory bowel disorders | Aminosalicylates (for example, mesalazine, olsalazine, balsalazide) Corticosteroids | None specifically contraindicated | Any | Absorption of antidepressants may be impaired in inflammatory bowel conditions |
| | Cytokine modulators (for example, infliximab, adalimumab) | | | |
| 1.6 Constipation | Bulk-forming and stimulant laxatives; faecal softeners | TCAs (A) (slow gut motility) Paroxetine (A) (may slow gut motility) Reboxetine (A) (may slow gut motility) | Any alternative (for example, SSRIs). May increase risk of antidepressantassociated hyponatraemia | Laxatives may be required to treat antidepressant-induced constipation |
| 2.1–2.2 Heart failure | Cardiac glycosides (digoxin; digitoxin) | St John's wort (A) (reduces digoxin plasma levels) TCAs (A) (possibly proarrhythmic in cardiac disease) Venlafaxine (A) (not recommended in those at risk of arrhythmia) Trazodone (A) (increases digoxin plasma levels) | Any alternative (for example, SSRIs, mirtazapine) | ı |

| | Thiazide diuretics (bendroflumethiazide, and so on) | Reboxetine (A) (increased risk of hypokalaemia) MAOIs/TCAs/mirtazapine (C) | Any alternative (for example, SSRIs) | Avoid lithium – plasma levels increased by thiazides |
|------------------------------|---|--|---|--|
| | | (increased tisk of postural hypotension) | | May increase risk of antidepressant- associated hyponatraemia |
| | Loop diuretics (furosemide, bumetanide) | Reboxetine (A) (increased risk of hypocalcaemia) MAOIs/TCAs (C) (increased risk of postural hypotension) | Any alternative (for example, SSRIs, mirtazapine) | Avoid lithium – plasma levels increased by loop diuretics |
| | | | | May increase risk of antidepressant- associated hyponatraemia |
| | Other diuretics (amiloride, eplerenone, and so on) | St John's wort (A) (reduces eplerenone plasma levels) | Any alternative (for example, SSRIs) | May increase risk of antidepressant- associated hyponatraemia |
| 2.3 Cardiac arrhythmia | Antiarrhythmics (for example, amiodarone, disopyramide, flecainide, lidocaine, propafenone, | TCAs (A) (increased risk of arrhythmia) Citalopram/escitalopram (A) (increases plasma levels of flecainide and propafenone) Fluoxetine (A) (increases plasma levels of | Sertraline Mirtazapine | All recommended drugs should be used with caution |
| | and so on) | flecainide and propafenone) Paroxetine (A) (increases plasma levels of flecainide and propafenone) Duloxetine (A) (increases plasma levels of flecainide) | Moclobemide Mianserin | |

| BNF section/physical condition | Drug group/drug | Antidepressants to avoid (A) or use with caution (C) | Antidepressants recommended | Comments |
|--------------------------------------|--|--|--------------------------------|---|
| | | Venlafaxine (A) (possibility of increased risk of arrhythmia) Trazodone (C) (possibility of increased risk of arrhythmia) Reboxetine (C) (may cause hypokalaemia) | | |
| 2.4–2.5 Hypertension | Beta-adrenoceptor blocking drugs (for example, propranolol, metoprolol, and so on) | TCAs (A) (increased risk of arrhythmia with sotalol) TCAs (C) (increased risk of postural hypotension) TCAs (C) (plasma levels increased by labetalol and propranolol) Citalopram/escitalopram (C) (increases plasma level of metoprolol) Paroxetine (C) (may increase plasma levels of metoprolol) Fluvoxamine (C) (increases plasma levels of propranolol) Mirtazapine (C) (increased risk of postural hypotension) Venlafaxine (A) (may worsen hypertension) Duloxetine (A) (may worsen hypertension) Reboxetine (A) (may worsen hypertension) Trazodone (C) (increased risk of postural hypotension) | Sertraline | Probably best to avoid all MAOIs because of the risk of hypertensive crisis |

| Vasodilator drugs (for example, diazoxide, hydralazine, prazosin, doxazosin) | TCAs (C) (increased risk of postural hypertension) Mirtazapine (C) (increased risk of postural hypertension) Venlafaxine (A) (may worsen hypertension) Duloxetine (A) (may worsen hypertension) Reboxetine (A) (may worsen hypertension) | Any alternative (for example, SSRIs) | Probably best to avoid all MAOIs because of the risk of hypertensive crisis Paroxetine and fluoxetine may inhibit metabolism of doxazosin |
|---|--|--|--|
| Centrally-acting antihypertensives (for example, methyldopa, clonidine, and so on) | TCAs (A) (antagonise effects of clonidine) Mirtazapine (C) (increased risk of postural hypertension) Venlafaxine (A) (may worsen hypertension) Duloxetine (A) (may worsen hypertension) Reboxetine (A) (may worsen hypertension) Trazodone (C) (increased risk of postural hypotension) | Any alternative (for example, SSRIs) | Probably best to avoid all MAOIs because of the risk of hypertensive crisis Mirtazapine and trazodone may antagonise effects of clonidine |
| ACE inhibitors; angiotensin-II antagonists; renin inhibitors (for example, captopril, enalapril; losartan; aliskiren) | TCAs (C) (increased risk of postural hypotension) Mirtazapine (C) (increased risk of postural hypotension) MAOIs (A) (may enhance hypotensive effects of ACE inhibitors and angiotensin antagonists) Venlafaxine (A) (may worsen hypertension) Duloxetine (A) (may worsen hypertension) Reboxetine (A) (may worsen hypertension) | Any alternative (for example, SSRIs) | Avoid lithium – plasma levels increased by ACE inhibitors |

| BNF section/physical condition | Drug group/drug | Antidepressants to avoid (A) or use with caution (C) | Antidepressants recommended | Comments |
|---|---|---|--|---|
| | Calcium channel antagonists (for example, nifedipine, verapamil) | TCAs (C) (increased risk of postural hypotension) Mirtazapine (C) (increased risk of postural hypotension) Venlafaxine (A) (may worsen hypertension) Duloxetine (A) (may worsen hypertension) Reboxetine (A) (may worsen hypertension) Trazodone (C) (increased risk of postural hypotension) | Any alternative (for example, SSRIs) | Avoid lithium – diltiazem and verapamil may precipitate neurotoxicity |
| 2.6 Angina | Nitrates (for example, GTN, isosorbide nononitrate) | TCAs (C) (dry mouth may reduce absorption of sub-lingual tablets) MAOIs (A) (enhanced hypotensive effects) | Any alternative (for example, SSRIs) | Paroxetine has mild anticholinergic properties |
| 2.8–2.9 Conditions requiring anticoagulation | Parenteral anticoagulants (for example, heparin, low molecular-weight heparin) | SSRIs (A) (probable increased risk of bleeding) Venlafaxine (A) (probable increased risk of bleeding) Duloxetine (A) (probable increased risk of bleeding) | Any alternative (for example, trazodone, reboxetine, TCAs) | ı |
| | Oral anticoagulants (warfarin, phenindione) | SSRIs (A) (enhanced anticoagulant effect) TCAs (A) (enhanced or reduced anticoagulant effect) St John's wort (A) (reduced warfarin plasma levels) Venlafaxine (C) (possibility of enhanced anticoagulant effect) Duloxetine (C) (possibility of enhanced anticoagulant effect) | Reboxetine (C) Trazodone (C) Mianserin (C) Mirtazapine (C) | Fluvoxamine and fluoxetine inhibit warfarin metabolism Anticoagulant effect may be enhanced without change in INR |

| 2.12 Dvelinidoomio | Bile acid sequestrants | None specifically contraindicated | Any | ı |
|------------------------|--|---|--|---|
| Lysn prodeima | colestyramine) | | | |
| | Ezetimibe | None specifically contraindicated | Any | I |
| | Fibrates (for example, bezafibrate) | None specifically contraindicated | Any | Probably best to avoid MAOIs with bezafibrate – risk of hepatotoxicity |
| | Statins (for example, atorvastatin, simvastatin) | St John's wort (A) (reduces effect of simvastatin) | Any alternative (for example, SSRIs, TCAs, others) | 1 |
| | Omega-3 fatty acids (for example, MaxEPA, Omacor) | None specifically contraindicated | Any | Omega-3 fatty acids may have antidepressant effects |
| 3.1–3.3 Asthma/COPD | Inhaled bronchodilators (for example, salbutamol, ipratropium) | None specifically contraindicated | Any | 1 |
| | Theophylline | Fluvoxamine (A) (inhibits theophylline metabolism) St John's wort (A) (increases theophylline metabolism) | Any alternative (for example, other SSRIs) | 1 |
| | Corticosteroids (for example, predrisolone, beclomethasone) | None specifically contraindicated | Any | I |
| | Leukotriene antagonists (for example, montelukast) | None specifically contraindicated | Any | I |

| BNF section/physical condition | Drug group/drug | Antidepressants to avoid (A) or use with caution (C) | Antidepressants recommended | Comments |
|--------------------------------------|--|--|--|--|
| 3.4 Allergy | Antihistamines – sedating (for example, chlorphenamine, hydroxyzine, promethazine) | TCAs (C) (increased sedation and anticholinergic effects) Trazodone (C) (increased sedation) Mirtazapine (C) (increased sedation) Phenelzine (C) (increased sedation and anticholinergic effects) SSRIs (C) (effect antagonised by cyproheptadine) | Any alternative (SSRIs, reboxetine) | Probably best to avoid use of cyproheptadine with serotonergic antidepressants |
| | Antihistamines – non-sedating (for example, cetirizine, loratidine, mizolastine) | TCAs (C) (possibility of increased sedative effects) Trazodone (C) (possibility of increased sedative effects) Mirtazapine (C) (possibility of increased sedative effects) | Any alternative (for example, SSRIs, reboxetine) | Avoid use of mizolastine with TCAs and venlafaxine |
| | Omalizumab | None specifically contraindicated | Any | I |
| | Adrenaline | TCAs (A) (risk of hypertension and arrhythmia) | Any | Where adrenaline is required in a patient on TCAs, close monitoring is essential |
| | Oral nasal decongestants (for example, pseudoephedrine) | MAOIs (A) (risk of hypertensive crisis) TCAs (C) (manufacturer advises caution) | Any alternative | ı |

| 4.1.1 Insomnia | Hypnotics (for example, temazepam, Z-drugs, chloralhydrate, promethazine) | TCAs (C) (increased sedation) Mirtazapine (C) (increased sedation) Trazodone (C) (increased sedation) | Any alternative (for example, SSRIs [C], SNRIs, reboxetine) | Fluvoxamine, paroxetine and fluoxetine may prolong the action of some benzodiazepines |
|------------------------|--|--|--|--|
| | | | | Sertraline may increase sedative effects of zolpidem |
| 4.1.2–4.1.3 Anxiety | Anxiolytics (for example, benzodiazepines, buspirone, meprobamate, barbiturates) | TCAs (C) (increased sedation) Mirtazapine (C) (increased sedation) Trazodone (C) (increased sedation) MAOIs (A) (avoid with buspirone only) | Any alternative (for example, SSRIs [C], SNRIs, reboxetine) | Fluvoxamine, paroxetine and fluoxetine may prolong the action of some benzodiazepines |
| | | | | St John's wort may reduce the effect of some benzodi- azepines |
| 4.2 Psychosis | Antipsychotics (for example, chlorpromazine, haloperidol, clozapine, olanzapine) | TCAs (C) (increased risk of hypotension, sedation and arrhythmia) Mirtazapine (C) (increased risk of sedation) Trazodone (C) (increased risk of sedation and hypotension) Paroxetine (C) (increases clozapine plasma levels) Fluoxetine (C) (increased clozapine plasma levels) Fluoxamine (A) (substantially increased clozapine plasma levels) Venlafaxine (C) (possibility of increased risk of arrhythmia) | Any alternative (for example, citalopram, reboxetine) | Complex interactions with individual drugs – consult specialist before initiating a new antidepressant |

| BNF section/physical condition | Drug group/drug | Antidepressants to avoid (A) or use with caution (C) | Antidepressants recommended | Comments |
|--------------------------------------|--|--|--|---|
| 4.2.3 Bipolar disorder | Mood stabilisers (for example, lithium, valproate, carbamazepine) | SSRIs (C) (increased risk of central nervous system effects) Venlafaxine (C) (increased risk of serotonergic effects; possible risk of increased lithium levels) TCAs (C) (increased risk of serotonergic effects; possible increased risk of lithium toxicity) St John's wort (A) (reduced plasma levels of carbamazepine) | Any alternative (for example, mirtazapine, reboxetine, duloxetine) | SSRIs and TCAs are widely used alongside lithium – adverse interactions are rare Carbamazepine is a potent enzyme inducer and reduces plasma levels of many TCAs and other antidepressants |
| 4.4 ADHD | Stimulants (for example, dexamfetamine, methylphenidate, atomoxetine, modafinil) | TCAs (A) (increased risk of arrhythmia) MAOIs (A) (risk of hypertensive crisis) Moclobemide (A) (risk of hypertensive crisis) Fluoxetine (A) (increased plasma levels of atomoxetine) Paroxetine (A) (increased plasma levels of atomoxetine) Mirtazapine (C) (manufacturer advises caution with atomoxetine) Reboxetine (C) (manufacturer advises caution with atomoxetine) | Any alternative (for example, citalopram, sertraline, reboxetine [C], mirtazapine [C]) | All antidepressants may increase risk of convulsions when given with atomoxetine SSRIs/SNRIs may increase risk of serotonin syndrome with dexamfetamine |
| 4.5 Obesity | Orlistat | None specifically contraindicated | Any | Decreased gut transit time may affect absorption of some drugs |

| | Centrally acting appetite suppressants (for example, sibutramine) | All antidepressants (A) (increased risk of central nervous system toxicity with sibutramine) | None | Avoid co-prescription of antidepressants with sibutramine |
|------------------------------|---|---|--|--|
| 4.6 Nausea and vertigo | Antihistamines (for example, cinnarizine, promethazine) | TCAs (C) (increased risk of sedation) Trazodone (C) (increased risk of sedation) Mirtazapine (C) (increased risk of sedation) MAOIs (A) (contraindicated with promethazine) | Any alternative (for example, SSRIs, venlafaxine, reboxetine) | SSRIs, venlafaxine, duloxetine frequently cause or worsen nausea and vomiting |
| | Phenothiazines (for example, prochlorperazine) | TCAs (C) (increased risk of sedation and possibly arrhythmia) Mirtazapine (C) (increased risk of sedation) Trazodone (C) (increased risk of sedation) | Any alternative (for example, SSRIs, SNRIs, reboxetine) | |
| | Domperidone and metoclopramide | None specifically contraindicated | Any | |
| | 5-HT3 receptor antagonists (for example, ondansetron) | None specifically contraindicated | Any | |
| | Nabilone | TCAs (C) (increased risk of sedation) Mirtazapine (C) (increased risk of sedation) Trazodone (C) (increased risk of sedation) | Any alternative (for example, SSRIs, SNRIs, reboxetine) | |
| | Hyoscine | TCAs (C) (increased risk of sedation and antimuscarinic effects) Mirtazapine (C) (increased risk of sedation) Trazodone (C) (increased risk of sedation) | Any alternative (for example, SSRIs, SNRIs, reboxetine) | |

| BNF section/physical condition | Drug group/drug | Antidepressants to avoid (A) or use with caution (C) | Antidepressants recommended | Comments |
|--------------------------------------|--|--|---|-------------------------------------|
| 4.7.1–4.7.2 Pain | Aspirin/paracetamol (with or without mild opiates) | SSRIs (C) (increased risk of bleeding with aspirin) Venlafaxine (C) (increased risk of bleeding with aspirin) | Any alternative (for example, TCAs, mirtazapine, trazodone) | |
| | Opioids | TCAs (C) (increased risk of sedation and constipation) Trazodone (C) (increased risk of sedation) Mirtazapine (C) (increased risk of sedation) MAOIs (A) (increased risk of central nervous system [CNS] excitation and depression) Moclobemide (A) (increased risk of CNS excitation and depression) SSRIs (C) (increased risk of CNS toxicity with tramadol, pethidine and oxycodone) Fluvoxamine (A) (increased plasma levels of methadone) Duloxetine (C) (increased risk of serotonergic effects with tramadol and pethidine) | Any alternative (for example, SSRIs (C), mirtazapine (C), reboxetine) | |
| 4.7.4 Migraine | 5HT ¹ agonists (for example, sumatriptan, zolmitriptan) | SSRIs (A) (increased risk of CNS toxicity and serotonergic effects) Duloxetine (A) (increased risk of serotonergic effects) Venlafaxine (A) (increased risk of serotonergic effects) MAOIs (A) (increased risk of CNS toxicity) Moclobemide (A) (increased risk of CNS toxicity) | Any alternative (for example, TCAs, trazodone, mirtazapine) | Probably best to avoid clomipramine |

| | Ergot alkaloids (for example, ergotamine) | Reboxetine (A) (increased risk of hypertension) SSRIs (C) (increased risk of serotonin syndrome) | Any alternative | |
|----------------------------|---|---|---|---|
| | Migraine prophylactic agents (for example, pizotifen, | Reboxetine (A) (increased risk of hypertension with methysergide) | Any alternative (for example, SSRIs) | Some manufacturers suggest avoiding co-administration of |
| | clonidine) | TCAs/reboxetine/trazodone/mirtazapine (C) (may antagonise effects of clonidine) | | MAOIs and TCAs with some alpha2 agonists (but not |
| | | | | clonidine) |
| 4.8 Epilepsy | Anticonvulsants (for example, valproate, carbamazepine) | Complex interactions – seek specialist advice | | |
| 4.9.1–4.9.2 Parkinson's | Dopamine agonists (for example, | None specifically contraindicated | Any | Dopamine agonists have some |
| disease | bromocriptine, pramipexole) | | | antidepressant properties |
| | | | | SSRIs, particularly paroxetine, may worsen symptoms of |
| | | | | Parkinson's disease Selegiline also has antidepressant activity |
| | Levodopa (for example, sinemet, madopar) | MAOIs (A) (increased risk of hypertension) Moclobemide (C) (increased risk of adverse effects) | Any alternative (for example, SSRIs, SNRIs, TCAs, trazodone, and so on) | |

| BNF section/physical condition | Drug group/drug | Antidepressants to avoid (A) or use with caution (C) | Antidepressants recommended | Comments |
|--|--|---|--|----------|
| | MAO-B inhibitors (for example, selegiline, rasagiline) | SSRIs (A) (increased risk of CNS excitation and hypertension) TCAs (A) (increased risk of CNS excitation) MAOIs (A) (increased risk of hypotension) Moclobemide (A) (increased risk of CNS excitation) Venlafaxine (A) (increased risk of CNS excitation) Duloxetine (A) (increased risk of CNS excitation) | Trazodone, reboxetine, mirtazapine | |
| | COMT inhibitors (entacapone, tolcapone) | MAOIs (A) (increased risk of hypertension) TCAs (C) (manufacturer advises caution) SSRIs (C) (manufacturer advises caution) Moclobemide (C) (manufacturer advises caution) Venlafaxine (C) (manufacturer advises caution) Duloxetine (C) (manufacturer advises caution) | SSRIs, trazodone (with caution) | |
| | Amantadine | None specifically contraindicated | Any | |
| | Antimuscarinic drugs (for example, procyclidine, benzatropine) | TCAs (C) (increased antimuscarinic effects) MAOIs (C) (increased antimuscarinic effects) Paroxetine (C) (increased plasma levels of procyclidine) | Any alternative (for example, SSRIs, mirtazapine, trazodone) | |
| 4.9.3 Tremor, chorea, tics and related disorders | Haloperidol | TCAs (A) (increased risk of arrhythmia) | Any alternative (for example, SSRIs, mirtazapine) | |

| | Riluzole | None specifically contraindicated | Any | May be best to avoid antidepressants associated with nausea (SSRIs, venlafaxine, duloxetine) and neutropenia (mianserin) |
|-------------------------------|---------------|---|---|--|
| | Tetrabenazine | MAOIs (A) (increased risk of central nervous system excitation and hypertension) | Any alternative | Tetrabenazine is a well known precipitant of depression Paroxetine/fluoxetine may inhibit metabolism of tetrabenazine |
| 4.10 Alcohol dependence | Acamprosate | None specifically contraindicated | Any alternative | |
| | Disulfiram | TCAs (A) (increased plasma concentration and increased reaction to alcohol) | Any alternative | All antidepressants should be used with caution |
| 4.10 Smoking | Bupropion | TCAs (A) (increased risk of seizures) MAOIs (A) (manufacturer advises avoiding concomitant use) Citalopram (C) (possibility of increased plasma levels) | Any alternative (for example, SSRIs) | Bupropion is an anti- depressant; has been safely used at the same time as SSRIs |
| | | | | Probably inhibits metabolism of all SSRIs |

| BNF section/physical condition | Drug group/drug | Antidepressants to avoid (A) or use with caution (C) | Antidepressants recommended | Comments |
|--------------------------------------|-----------------|--|--|--|
| | Nicotine | None specifically contraindicated | Any alternative | Note that smoking induces CYP1A2. Plasma levels of fluvoxamine and some other antidepressants may be decreased by smoking. Increases are to be expected on cessation |
| | Varenicline | None specifically contraindicated | Any alternative | Note that mood changes, depression and suicidal ideation have been reported |
| 4.10 Opioid dependence | Buprenorphine | TCAs (C) (increased risk of sedation and constipation) Trazodone (C) (increased risk of sedation) Mirtazapine (C) (increased risk of sedation) | Any alternative (for example, any SSRIs) | Manufacturer advises caution with MAOIs |
| | Methadone | Fluvoxamine (A) (increased levels of methadone) MAOIs (A) (contraindicated by manufacturer) | Any alternative | Sertraline, paroxetine and fluoxetine may increase methadone plasma levels – caution |

| | Lofexidine | TCAs (A) (increased risk of arrhythmia) Mirtazapine (C) (may antagonise effects of lofexidine) | Any alternative | ı |
|---------------------------------|---|---|--|---|
| | Naltrexone | None specifically contraindicated | Any | I |
| 4.11 Dementia | Acetylcholinesterase inhibitors (for example, donepezil) | TCAs (A) (antagonises effect of anti-dementia drugs) MAOIs (A) (antagonises effect of anti-dementia drugs) Paroxetine (C) (increased plasma levels of galantamine) Fluoxetine (C) (may increase plasma levels of galantamine) | Any alternative (for example, SSRIs, trazodone, mirtazapine) | Antimuscarinic effects of some antidepressants directly antagonise effects of cholinesterase inhibitors Probably best to avoid antimuscarinic antidepressants with memantine |
| | Memantine | None specifically contraindicated | Any | |
| 5.1 Infection (bacterial) | Penicillins (for example, amoxicillin, phenoxymethylpenicillin, flucloxacillin) | None specifically contraindicated | Any | 1 |
| | Cephalosporins (for example, cefadroxil, cefalexin) | None specifically contraindicated | Any | 1 |
| | Tetracyclines (for example, doxycycline, oxytetracycline) | None specifically contraindicated | Any | ſ |

| BNF section/physical condition | Drug group/drug | Antidepressants to avoid (A) or use with caution (C) | Antidepressants recommended | Comments |
|--------------------------------------|--|---|--|--|
| | Macrolides (for example, erythromycin, clairthromycin) | TCAs (A) (increased risk of QT prolongation) Reboxetine (A) (manufacturer suggests avoid concomitant use) Mirtazapine (C) (plasma levels may be increased) Trazodone (C) (plasma levels may be increased by erythromycin) Venlafaxine (C) (plasma levels may be increased | Any alternative (for example, SSRIs) | Erythromycin and fluvoxamine may inhibit each other's metabolism - avoid |
| | Clindamycin | None specifically contraindicated | Any | I |
| | Sulphonamides (co-trimoxazole) | Mianserin (C) (increased risk of blood dyscrasia) | Any alternative | 1 |
| | Anti-tuberculosis drugs (for example, isoniazid, rifampicin, ethambutol) | TCAs (C) (increased risk of seizures with cycloserine; plasma levels reduced by rifampicin) | Any alternative (for example, SSRIs, mirtazapine, trazodone) | Rifamycins potent enzyme inducers. Caution with all antidepressants |
| | Metronidazole and tinidazole | None specifically contraindicated | Any | I |
| | Quinolones (for example, ciprofloxacin, norfloxacin) | TCAs (A) (increased risk of arrhythmia) Duloxetine (C) (metabolism inhibited by ciprofloxacin) | Any alternative (for example, SSRI, mirtazapine) | I |
| | Drugs for urinary tract infection (for example, nitrofurantoin, methenamine) | None specifically contraindicated | Any | 1 |

| 5.2 Infection (fungal) | Antifungal drugs (for example, fluconazole, itraconazole, voriconazole, ketoconazole, terbinafine) | Reboxetine (A) (manufacturer advises avoiding concomitant use of imidazoles and triazoles) Mirtazapine (C) (plasma level increased by ketoconazole) St John's wort (A) (reduces plasma levels of voriconazole) TCAs (C) (plasma levels increased by terbinafine) | Any alternative (for example, SSRIs) | |
|------------------------------|--|--|--|---|
| 5.3 Infection (viral) | Drugs for HIV (for example, zidovudine, indinavir, amprenavir, darunavir, efavirenx) | SSRIs (C) (plasma levels reduced by amprenavir, darunavir, ritonavir [may also increase levels] and efavirenz) TCAs (C) (possibility of increased plasma levels/side effects with amprenavir and ritonavir) Trazodone (C) (increased side effects with ritonavir) Venlafaxine (A) (decreased plasma levels of indinavir) | Any alternative (for example, mirtazapine, reboxetine) | SSRIs and TCAs Complex interactions. Seek specialist advice where possible SSRIs recommended by specialist guidelines |
| | Drugs for herpes simplex and varicella (for example, acyclovir) | None specifically contraindicated | Any | ı |
| | Drugs for cytomegalovirus (for example, ganciclovir) | None specifically contraindicated | Any | ı |

| BNF section/physical condition | Drug group/drug | Antidepressants to avoid (A) or use with caution (C) | Antidepressants recommended | Comments |
|--------------------------------------|---|--|--------------------------------|---|
| | Drugs for hepatitis B (for example, entecavir) | None specifically contraindicated | Any | I |
| | Drugs for influenza (for example, oseltamivir, zanamivir) | None specifically contraindicated | Any | 1 |
| 5.4 Infection (protozoal) | Antimalarials (for example, chloroquine, mefloquine, quinine, artemether, lumefantrine) | None specifically contraindicated (except with artemether/lumefantrine [Riamet]) | Any – but see comment | Avoid all antidepressants with artemether/ lumefantrine (Riamet) Quinine and mefloquine should not be given at the same time as TCAs (risk of arrhythmias) Quinine inhibits CYP2D6. May increase levels of SSRIs and TCAs |
| | Amoebicides (for example, metronidiazole, tinidazole) | None specifically contraindicated | Any | ı |

| 5.5 Infection (helmintic) | Antihelmuntics (for example, mebenazdole, piperazine) | None specifically contraindicated | Any | I |
|---------------------------------|--|--|---|--|
| 6.1 Diabetes | Insulin | SSRIs (C) (changes in blood glucose reported) TCAs (C) (tachycardia/hypotension may mimic hyperglycaemia) MAOIs (A) (hypoglycaemic effects enhanced) | Any alternative (for example, mirtazapine, SNRIs, reboxetine) | Mirtazapine may cause weight gain |
| | Oral hypoglycaemics Sulphonylureas (for example, glibenclamide, glipizide) | SSRIs (C) (changes in blood glucose reported) TCAs (C) (tachycardia/hypotension may mimic hypoglycaemia) MAOIs (C) (hypoglycaemic effects enhanced) | Any alternative (for example, mirtazapine, SNRIs, reboxetine) | Mirtazapine may cause weight gain |
| | Biguanides (metformin) | | | |
| | Others (for example, exenatide, pioglitazone, rosiglitazone) | | | |
| 6.2 Thyroid disease | Thyroxine; liothyronine | None specifically contraindicated | Any | Thyroid hormones enhance antidepres-sant effects |
| | | | | Theoretical risk of arrhythmia with TCAs - caution |

| BNF section/physical condition | Drug group/drug | Antidepressants to avoid (A) or use with caution (C) | Antidepressants recommended | Comments |
|---|---|--|---|--|
| | Antithyroid drugs (for example, carbimazole) | Mianserin (possibility of increased risk of blood dyscrasia) | Any alternative | I |
| 6.3.2 Glucocorticoid therapy | Corticosteroids (for example, prednisolone) | None specifically contraindicated (but see comments) SSRIs/venlafaxine/duloxetine (C) (possibility of increased risk of upper gastrointestinal bleeding) | Any alternative (for example, reboxetine, mirtazapine, trazodone) | Corticosteroids associated with euphoria, mood changes, depression and suicide |
| 6.4 Menopause | HRT (various preparations) | None specifically contraindicated | Any | I |
| 6.4 Testosterone- related syndromes | Testosterone | None specifically contraindicated | Any | I |
| | Anti-androgens (cyproterone, dutasteride) | None specifically contraindicated | Any | I |
| | Anabolic steroids (for example, nandrolone) | None specifically contraindicated | Any | I |
| 6.5.1 Infertility | Clomifene | None specifically contraindicated | Any | I |
| | Gonadotrophins (for example, follitropin) | None specifically contraindicated | Any | I |
| 6.5.1 Growth failure | Human growth hormone (for example, somatropin) | None specifically contraindicated | Any | 1- |

| 6.5.1 Agromegaly | Growth hormone antagonists (for example, | None specifically contraindicated | Any | 1 |
|-----------------------------|---|-----------------------------------|-----|---|
| 6.5.2 Diabetes insipidus | ADH (for example, vasopressin, desmopressin) | None specifically contraindicated | Any | All antidepressants linked to syndrome of inappropriate antidiuretic hormone hypersecretion (SIADH) |
| 6.5 SIADH | Demeclocycline | None specifically contraindicated | Any | All antidepressants associated with SIADH |
| 6.6.2 Osteoporosis | Bisphosphonates (for example, disodium, elidronate, sodium clodronate) | None specifically contraindicated | Any | ı |
| 6.7.2 Endometriosis | Danazol, gestrinone | None specifically contraindicated | Any | Danazol has enzyme-inhibiting properties |
| | Gonadorelin amalogues (for example, goserelin) | None specifically contraindicated | Any | I |
| 6.7.2 Female infertility | LHRH antagonists (for example, cetrorelix, ganirelix) | None specifically contraindicated | Any | May induce mood changes |

| BNF section/physical condition | Drug group/drug | Antidepressants to avoid (A) or use with caution (C) | Antidepressants recommended | Comments |
|--|--|--|--|--|
| 6.7.3 Cushing's syndrome | Metyrapone, trilostane | None specifically contraindicated | Any | Very high prevalence of depression in Cushing's syndrome |
| 7.3 Contraception | Oral contraceptives (for example, combined oral/progesterone only) | TCAs (C) (possibility of increased plasma levels and antagonism of antidepressant effects) St John's wort (A) (reduced contraceptive effect) | Any alternative (for example, SSRIs, mirtazapine, reboxetine, trazodone) | Oestrogens have depressogenic effects |
| 7.4.1 Urinary retention | Alpha-blockers (for example, doxazosin, indoramin) | See 2.4/2.5 | See 2.4/2.5 | I |
| 7.4.2 Urinary frequency/ incontinence | Antimuscarinics (for example, oxybutynin, propiverine) | Antimuscarinics TCAs (C) (increased antimuscarinic effects) (for example, oxybutynin, Paroxetine (C) (increased antimuscarinic effects) propiverine) | Any alternative (for example, SSRIs, mirtazapine, reboxetine, trazodone) | I |
| 7.4.5 Erectile dysfunction | Phosphodiesterase inhibitors (for example, sildenafil) | TCAs (C) (possible increased hypotensive effects) Trazodone (C) (possible increased hypotensive effects) | Any alternative (for example, SSRIs, SNRIs, mirtazapine, reboxetine) | Inhibitors of CYP3A4 (paroxetine, fluoxetine) may increase plasma levels of phosphodiesterase inhibitors. Use with caution |

| 1 | | | | | Nilotinib is an inhibitor of CYP3A4 and 2D6. Caution with all antidepressants |
|---|---|---|---|---|--|
| Any alternative | | | | | Any alternative (for example, SSRIs, mirtazapine, trazodone) |
| Mianserin (A) (possible increased risk of bone marrow suppression) | | | | | Mianserin (A) (possible increased risk of bone marrow suppression) TCAs (A) (possibly increased risk of QT prolongation) |
| Cytotoxic drugs Alkylating agents (for example, chlormabucil, cyclophosphamide) | Anthracyclines (for example, daunorubicin, doxorubicin) | Antimetabolites (for example, methotrexate) | Vinca alkaloids (for example, etoposide, vincristine) | Platinum compounds (for example, cisplatin, carboplatin) | Protein kinase inhibitors (for example, imatinib, nilotinib) |
| 8.1–8.2 Malignant diseases | | | | | |

| BNF section/physical condition | Drug group/drug | Antidepressants to avoid (A) or use with caution (C) | Antidepressants recommended | Comments |
|--------------------------------------|---|---|--|---|
| | Taxanes (for example, paclitaxel) | Mianserin (A) (possibility of increased risk of bone marrow suppression) | Any alternative | 1 |
| | Topoisomerase inhibitors (for example, irinotecan) | Mianserin (A) (possibility of increased risk of bone marrow suppression) | Any alterative | I |
| | Trastuzumab | Mianserin (A) (possibility of increased risk of bone marrow suppression) TCAs (A) (possibility of increased risk of arrhythmia) | Any alternative | 1 |
| 8.2.1 Organ transplantation | Antiproliferative immunosuppressants (for example, azathioprine, mycophenolate) | Mianserin (A) (possibility of increased risk of bone marrow suppression) | Any alternative | 1 |
| | Other immunosuppressants (for example, ciclosporin, tacrolimus) | Mianserin (A) (possibility of increased risk of bone marrow suppression) St John's wort (A) (reduced plasma levels of ciclosporin and tacrolimus) | Any alternative (for example, SSRIs, mirtazapine, trazodone) | Paroxetine and fluoxetine inhibit CYP3A4 and may increase ciclosporin and tacrolimus levels |
| 8.2.3 Lymphoma | Rituximab and alemtuzumab | Mianserin (A) (possibility of increased risk of bone marrow suppression) TCAs (A) (possibility of increased risk of hypotension and arrhythmia) | Any alternative (for example, SSRIs, SNRIs, mirtazapine, trazodone) | 1 |

| 8.2.4 Hepatitis/multiple sclerosis | Interferon alfa, interferon beta, glatiramer, natalizumab | Mianserin (A) (increased risk of bone marrow suppression) | Any alternative | Depression and suicidal ideation well established adverse effects of interferons |
|--|---|--|--|--|
| 8.3.4 Breast cancer | Oestrogenantagonists (tamoxifen) | None specifically contraindicated | Any | I |
| | Aromatase inhibitors (for example, anastrozole, letrozole) | | | |
| 8.3.4 Prostate cancer | Gonadorelin antagonists (for example, goserelin) | None specifically contraindicated | Any | May induce mood changes |
| | Anti-androgens (for example, cyproterone) | | | |
| 9.1 Iron deficiency | Ferrous sulphate, ferrous fumarate | TCAs (C) (worsens constipation) | Any alternative | ı |
| 9.1 Megaloblastic anaemias | Hydroxocobalamin, folic acid | None specifically contraindicated | Any | I |
| 9.1 Renal anaemias | Epoetin | Venlafaxine (C) (increased risk of hypertension) Duloxetine (C) (increased risk of hypertension) Reboxetine (C) (increased risk of hypertension) | Any alternative (for example, SSRIs, mirtazapine, TCAs) | ı |
| 9.6 Vitamin deficiency | Vitamins (for example, retinol, thiamine, ascorbic acid, ergocalciterol, tocopherols) | None specifically contraindicated | Any | 1 |

| BNF section/physical condition | Drug group/drug | Antidepressants to avoid (A) or use with caution (C) | Antidepressants recommended | Comments |
|--|--|--|---|----------|
| 10.1.1 Musculoskeletal and joint disease | NSAIDs (for example, ibuprofen, naproxen, coxibs) | SSRIs (A) (increased risk of bleeding) SNRIs (A) (increased risk of bleeding) | Any alternative (for example, mirtazapine, reboxetine, TCAs) | 1 |
| 10.1.3 Rheumatoid arthritis | Disease-modifying agents (for example, gold, penicillin, chloroquine) | Disease-modifying agents Mianserin (A) (increased risk of blood toxicity) (for example, gold, TCAs (A) (increased risk of arrhythmia with penicillin, chloroquine) | Any alternative (for example, SSRIs, SNRIs, mirtazapine) | 1 |
| 10.1.3 Drugs affecting immune response in rheumatoid arthritis | Methotrexate, azathioprine, ciclosporin, cytokine modulators, tumour necrosis factoralpha inhibitors | Mianserin (A) (increased risk of blood dyscrasia) St John's wort (A) (reduces plasma levels of ciclosporin) | Any alternative | 1 |
| 10.1.4 Gout and hyperuricaemia | Colchicine, allopurinol, sulfinpyrazone probenecid (for NSAIDs see above) | Mianserin (A) (increased risk of blood dyscrasia Any alternative with allopurinol and sulfinpyrazone) | Any alternative | 1 |

| 10.2.1 Myasthaenia gravis | Anticholinesterases (for example, neostigmine, pyridostigmine) | None specifically contraindicated | Any | TCAs may ameliorate some parasympa-thetic adverse effects |
|--|---|---|-----------------|--|
| 10.2.2 Muscle spasm or spasticity | Baclofen, dantrolene, and so on | Fluvoxamine (A) (increases plasma levels of tizanidine) TCAs (A) (effect of baclofen enhanced) | Any alternative | 1 |
| 11.6 Glaucoma | Carbonic anhydrase inhibitors (for example, acetazolamide) | None specifically contraindicated | Any | Many antimuscarinic antidepressants are contraindicated in glaucoma |
| 14.4 Infectious disease prevention | Vaccines | None specifically contraindicated | Any | ı |

11 REFERENCES

- Abas, M. A., Phillips, C., Carter, J., *et al.* (1998) Culturally sensitive validation of screening questionnaires for depression in older African–Caribbean people living in south London. *British Journal of Psychiatry*, *173*, 249–254.
- AGREE Collaboration (2003) Development and validation of an international appraisal instrument for assessing the quality of clinical practice guidelines: the AGREE project. *Quality and Safety in Health Care*, 12, 18–23.
- Ahn, H. & Wampold, B. E. (2001) Where oh where are the specific ingredients? A meta-analysis of component studies in counseling and psychotherapy. *Journal of Counseling Psychology*, 48, 251–257.
- Akizuki, N., Akechi, T., Nakanishi, T., *et al.* (2003) Development of a brief screening interview for adjustment disorders and major depression in patients with cancer. *Cancer*, 97, 2605–2613.
- Akizuki, N., Yamawaki, S., Akechi, T., *et al.* (2005) Development of an Impact Thermometer in combination with the distress thermometer as a brief screening tool for adjustment disorders and/or major depression in cancer patients. *Journal of Pain and Symptom Management*, 29, 91–99.
- Allebeck, P., Bolund, C. & Ringbäck, G. (1989) Increased suicide rate in cancer patients. A cohort study based on the Swedish Cancer-Environment Register. *Journal of Clinical Epidemiology*, 42, 611–616.
- Altman, D. G. & Bland, J. M. (1994a) Diagnostic tests 1: sensitivity and specificity. *British Medical Journal*, 308, 1552.
- Altman, D. G. & Bland, J. M. (1994b) Diagnostic tests 2: predictive values. *British Medical Journal*, 309, 102.
- American College of Sports Medicine (1980) *Guidelines for Graded Exercise Testing and Exercise Prescription*. Pennsylvania: Lea & Febiger.
- Andersen, S. M. & Harthorn, B. H. (1989) The recognition, diagnosis, and treatment of mental disorders by primary care physicians. *Medical Care*, 27, 869–885.
- Andrews, G., Anderson, T. M., Slade, T., *et al.* (2008) Classification of anxiety and depressive disorders: problems and solutions. *Depression and Anxiety*, 25, 274–281.
- Angst, J. & Merikangas K. R. (2001) Multi-dimensional criteria for the diagnosis of depression. *Journal of Affective Disorders*, 62, 7–15.
- Angst, J., Gamma A., Benazzi F., *et al.* (2007) Melancholia and atypical depression in the Zurich study: epidemiology, clinical characteristics, course, comorbidity and personality. *Acta Psychiatrica Scandinavica*, *115* (Suppl. 433), 72–84.
- APA (1994) Diagnostic and Statistical Manual of Mental Disorders (4th edn) (DSM–IV). Washington, DC: APA.
- APA (2000a) *Diagnostic and Statistical Manual of Mental Disorders* (4th edn Text Revision) (DSM–IV–TR). Washington, DC: APA.
- APA (2000b) Handbook of Psychiatric Measures. Washington, DC: APA.

- Arroll, B., Goodyear-Smith, F. & Kerse, N. (2005) Effect of the addition of a 'help' question to two screening questions on specificity for diagnosis of depression in general practice: diagnostic validation study. *British Medical Journal*, 331, 884–886.
- Badamgarav, E., Weingarten, S. R., Henning, J. M., *et al.* (2003) Effectiveness of disease management programs in depression: a systematic review. *American Journal of Psychiatry*, *160*, 2080–2090.
- Baldwin, D. S., Cooper, J. A., Huusom, A. K., *et al.* (2006) A double-blind, randomized, parallel-group, flexible-dose study to evaluate the tolerability, efficacy and effects of treatment discontinuation with escitalopram and paroxetine in patients with major depressive disorder. *International Journal of Clinical Psychopharmacology*, 21, 159–169.
- Barber, J. P. & Crits-Christoph, P. (1996) Development of an adherence/competence scale for dynamic therapy: preliminary findings. *Psychotherapy Research*, 6, 91–94.
- Barber, J. P., Gallop, R., Crits-Christoph, P., *et al.* (2006) The role of therapist adherence, therapist competence, and the alliance in predicting outcome of individual drug counselling: results from the NIDA Collaborative Cocaine Treatment Study. *Psychotherapy Research*, *16*, 229–240.
- Barkow, K., Heun, R., Wittchen, H. U., *et al.* (2004) Mixed anxiety-depression in a 1 year follow-up study: shift to other diagnoses or remission? *Journal of Affective Disorders*, 79, 235–239.
- Barrett, J. E., Williams, Jr, J. W., Oxman, T. E., *et al.* (2001) Treatment of dysthymia and minor depression in primary care: a randomized trial in patients aged 18 to 59 years. *Journal of Family Practice*, *50*, 405–412.
- Baxter, K., ed. (2008) *Stockley's Drug Interactions: A Source Book of Interactions, Their Clinical Importance and Management*. London: The Pharmaceutical Press. www.medicinescomplete.com/mc/stockley/current/ (subscription required).
- Beasley, C. M., Koke, S. C., Nilsson, M. E., *et al.* (2000) Adverse events and treatment discontinuations in clinical trials of fluoxetine in major depressive disorder: an updated meta-analysis. *Clinical Therapeutics*, 22, 1319–1330.
- Beck, A. T. (1995) *Cognitive Therapy: Basics and Beyond*. New York: Guilford Press. Beck, A. T., Ward, C. H., Mendelson, M., *et al.* (1961) An inventory for measuring depression. *Archives of General Psychiatry*, 4, 561–571.
- Beck, A. T., Rush, A. J., Shaw, B. F., et al. (1979) Cognitive Therapy of Depression. New York: Guilford Press.
- Beck, A. T., Steer, R. A. & Brown, G. K. (1996) *Beck Depression Inventory Manual* (2nd edn). San Antonio, Texas: The Psychological Corporation.
- Beck, A. T., Guth, D., Steer, R. A., *et al.* (1997) Screening for major depression disorders in medical inpatients with the Beck Depression Inventory for Primary Care. *Behaviour Research and Therapy*, *35*, 785–791.
- Bennett, K. J., Torrance, G. W., Boyle, M. H., *et al.* (2000) Cost-utility analysis in depression: The McSad utility measure for depression health states. *Psychiatric Services*, *51*, 1171–1176.
- Berken, G. H., Weinstein, D. O. & Stern, W. C. (1984) Weight gain: a side-effect of tricyclic antidepressants. *Journal of Affective Disorders*, 7, 133–138.

- Berkmann, L. F., Blumenthal, J., Burg, M., *et al.* (2003) Effects of treating depression and low perceived social support on clinical events after myocardial infarction. The enhancing recovery in Coronary Heart Disease (ENRICHD) Randomised trial. *The Journal of the American Medical Association*, 289, 3106–3116.
- Berlin, J. A. (2001) Does blinding of readers affect the results of meta-analyses? *Lancet*, *350*, 185–186.
- Bhugra, D. & Cochrane, R. (2001) Psychiatry in a multi-ethnic context. In *Psychiatry in Multicultural Britain* (eds D. Bhugra & R. Cochrane). London: Gaskell.
- Bhui, K., Bhugra, D. & Goldberg, D. (2000) Cross-cultural validity of the Amritsar Depression Inventory and the General Health Questionnaire amongst English and Punjabi primary care attenders. *Social Psychiatry and Psychiatric Epidemiology*, 35, 248–254.
- Bhui, K., Bhugra, D., Goldberg, D., *et al.* (2001) Cultural influences on the prevalence of common mental disorders, general practitioners' assessments and help-seeking among Punjabi and English people visiting their general practitioner. *Psychological Medicine*, *31*, 815–825.
- Bhui, K., Stansfeld, S., Hull, S., *et al.* (2003) Ethnic variations in pathways to and use of specialist mental health services in the UK. *British Journal of Psychiatry*, *182*, 105–116.
- Blom, M. B., Spinhoven, P., Hoffman, T., *et al.* (2007) Severity and duration of depression, not personality factors, predict short term outcome in the treatment of major depression. *Journal of Affective Disorders*, *104*, 119–126.
- Bogetto, F., Bellino, S., Revello, R. B., *et al.* (2002) Discontinuation syndrome in dysthymic patients treated with selective serotonin reuptake inhibitors: a clinical investigation. *CNS Drugs*, *16*, 273–283.
- Bogner, H. R., Morales, K. H., Post, E. P., *et al.* (2007) Diabetes, depression and death: a randomised controlled trial of a depression treatment program for older adults in primary care. *Diabetes Care*, *30*, 3005–3010.
- Bordin, E. S. (1979) The generalizability of the psychoanalytic concept of the working alliance. *Psychotherapy: Theory, Research, and Practice*, *16*, 252–260.
- Bower, P. & Sibbald, B. (2000) Systematic review of the effect of on-site mental health professionals on the clinical behaviour of general practitioners. *British Medical Journal*, 320, 614–617.
- Bower, P. & Gilbody, S. (2005) Stepped care in psychological therapies: access, effectiveness and efficiency: narrative literature review. *British Journal of Psychiatry*, 186, 11–17.
- Bower, P., Gilbody, S., Richards, D., *et al.* (2006) Collaborative care for depression in primary care. Making sense of a complex intervention: systematic review and meta-regression. *British Journal of Psychiatry*, 189, 484–493.
- Brambilla, P., Cipriani, A., Hotopf, M., *et al.* (2005) Side-effect profile of fluoxetine in comparison with other SSRIs, tricyclic and new antidepressants: a meta-analysis of clinical trial data. *Pharmacopsychiatry*, *38*, 69–77.
- Bridges, K. W. & Goldberg, D. P. (1985) Somatic presentation of DSM III psychiatric disorders in primary care. *Journal of Psychosomatic Research*, 29, 563–569.

- Briggs, A. H. (2000) Handling uncertainty in cost-effectiveness models. *Pharmacoeconomics*, 17, 479–500.
- British Medical Association & the Royal Pharmaceutical Society of Great Britain (2008) *British National Formulary (BNF* 56). London: Pharmaceutical Press.
- Broadley, A. J. M., Korszun, A., Jones, C. J. H., *et al.* (2002) Arterial endothelial function is impaired in treated depression. *Heart*, 88, 521–524.
- Brønnum-Hansen, H., Stenager, E., Nylev Stenager, E., et al. (2005) Suicide among Danes with multiple sclerosis. *Journal of Neurology, Neurosurgery and Psychiatry*, 76, 1457–1459.
- Brotman, M. A., Strunk, D. R. & DeRubeis, R. J. (2009) Therapeutic alliance and adherence in cognitive therapy for depression. In preparation.
- Brown, T. A., Campbell, L. A., Lehman, C. L., *et al.* (2001) Current and lifetime comorbidity of the DSM–IV anxiety and mood disorders in a large clinical sample. *Journal of Abnormal Psychology*, *110*, 585–599.
- Bryant, M. J., Simons, A. D. & Thase, M. E. (1999) Therapist skill and patient variables in homework compliance: controlling an uncontrolled variable in cognitive therapy outcome research. *Cognitive Therapy and Research*, 23, 381–399.
- Burgess, C., Cornelius, V., Love, S., *et al.* (2005) Depression and anxiety in women with early breast cancer: five year observational cohort study. *British Medical Journal*, 330, 702–705.
- Cahill, J., Barkham, M., Hardy, G., *et al.* (2003) Outcomes of patients completing and not completing cognitive therapy for depression. *British Journal of Clinical Psychology*, 42, 133–143.
- Campbell, C. (2003) *Letting Them Die: Why HIV/AIDS Prevention Programmes Often Fail.* Oxford: James Currey Ltd.
- Carels, R. A., Darby, L., Cacciapaglia, H. M., *et al.* (2005) Applying a stepped-care approach to the treatment of obesity. *Journal of Psychosomatic Research*, *59*, 375–383.
- Cassano, P. & Fava, M. (2002) Depression and public health: an overview. *Journal of Psychosomatic Research*, 52, 1–9.
- Chew-Graham, C. A. & Hogg, T. (2002) Patients with chronic physical illness and co-existing and co-existing psychological morbidity: GPs' views on their role in detection and management. *Primary Care Psychiatry*, 8, 35–39.
- Chew-Graham, C. A., Lovell, K., Roberts, C., *et al.* (2007) A randomized controlled trial to test the feasibility of a collaborative care model for the management of depression in older people. *British Journal of General Practice*, *57*, 364–369.
- Chowdhury, T., Grace, C. & Kopelman, P. G. (2003) Preventing diabetes in south Asians: too little action and too late. *British Medical Journal*, *327*, 1059–1060.
- Christensen, H., Griffiths, K. M. & Jorm, A. (2004) Delivering interventions for depression by using the internet: randomised controlled trial. *British Medical Journal*, 328, 265–268.
- Christensen, J., Vestergaard, M., Mortensen, P. B., *et al.* (2007) Epilepsy and risk of suicide: a population-based case-control study. *Lancet Neurology*, 6, 693–698.

- Ciechanowski, P., Katon, W. J. & Russo, J. E. (2000) Depression and diabetes: impact of depressive symptoms on adherence, function and costs. *Archives of Internal Medicine*, 160, 3278–3285.
- Cipriani, A., Furukawa, T. A., Salanti, G., *et al.* (2009) Comparative efficacy and acceptability of 12 new-generation antidepressants: a multiple-treatments meta-analysis. *Lancet*, *373*, 746–758.
- Clark, D., Layard, R. & Smithies, R. (2008) *Improving Access to Psychological Therapies: Initial Evaluation of the Two Demonstration Sites.* CEP Discussion Papers, dp0897. London: Centre for Economic Performance, LSE.
- Cochrane Collaboration (2004) *Review Manager (RevMan) Version 4.2.7*. Oxford: The Cochrane Collaboration. [Computer programme]
- Cochrane Collaboration (2008) Cochrane Handbook for Systematic Reviews of Interventions. Available at: http://www.cochrane-handbook.org/ [accessed February 2009].
- Cocksedge, S. & May, C. (2005) Pastoral relationships and holding work in primary care: affect, subjectivity and chronicity. *Chronic Illness*, *1*, 157–163.
- Cole, J., McGuffin, P. & Farmer, A. E. (2008) The classification of depression: are we still confused? *British Journal of Psychiatry*, 192, 83–85.
- Commander, M. J., Sashidharan, S. P., Odell, S. M., *et al.* (1997) Access to mental health care in an Inner city health district, I: pathways into and within specialist psychiatric services. *British Journal of Psychiatry*, *176*, 407–411.
- Committee on Safety of Medicines (2000) Reminder: St John's wort (hypericum perforatum) interactions. *Current Problems in Pharmacovigilance*, 26, 6–7.
- Conrad, S., Garrett, L. E., Cooksley, G. E., *et al.* (2006) Living with chronic hepatitis C means 'you just haven't got a normal life anymore'. *Chronic Illness*, 2, 121–131.
- Conradi, H. J., de Jonge, P. & Ormel, J. (2008) Prediction of the three-year course of recurrent depression in primary care patients: different risk factors for different outcomes. *Journal of Affective Disorders*, 105, 267–271.
- Coryell, W., Akiskal, H. S., Leon, A. C., *et al.* (1994) The time course of nonchronic major depressive disorder. Uniformity across episodes and samples. National Institute of Mental Health Collaborative Program on the Psychobiology of Depression Clinical Studies. *Archives of General Psychiatry*, *51*, 405–410.
- Creed, F. & Marks, B. (1989) Liaison psychiatry in general practice: a comparison of the liaison-attachment scheme and shifted outpatient clinic models. *Journal of the Royal College of General Practice*, *39*, 514–517.
- Cuijpers, P. (1997) Bibliotherapy in unipolar depression: a meta analysis. *Journal of Behavioural Therapy and Experimental Psychiatry*, 28, 139–147.
- Curtis, L. (2009) *Unit Costs of Health and Social Care 2008*. Canterbury: Personal Social Services Research Unit, University of Kent.
- Dalton, S. O., Johansen, C., Mellemkjaer, L., *et al.* (2003) Use of selective serotonin reuptake inhibitors and risk of upper gastrointestinal tract bleeding: a population-based cohort study. *Archives of Internal Medicine*, *163*, 59–64.
- Darling, C. & Tyler, P. (1990) Brief encounters in general practice: liaison in general practice psychiatry clinics. *Psychiatric Bulletin*, *14*, 592–594.

- Das-Munshi, J., Stewart, R., Ismail, K., *et al.* (2007) Diabetes, common mental disorders, and disability: findings from the UK National Psychiatric Morbidity Survey. *Psychosomatic Medicine*, 69, 543–550.
- Davison, G. C. (2000) Stepped care: Doing more with less? *Journal of Consulting and Clinical Psychology*, 68, 580–585.
- De Abajo, F. J., Rodriguez, G. L. A. & Montero, D. (1999) Association between selective serotonin reuptake inhibitors and upper gastrointestinal bleeding: population based case control study. *British Medical Journal*, *319*, 1106–1109.
- Delgrado, P. L. (2006) Monoamine depletion studies: implications for antidepressant discontinuation syndrome. *Journal of Clinical Psychiatry*, 67 (Suppl. 4), 22–26.
- Demyttenaere, K. & Jaspers, L. (2008) Bupropion and SSI-induced side effects. *Journal of Psychopharmacology*, 22, 792-804.
- Department of Health (1999) National Service Framework for Mental Health: Modern Standards and Service Models. London: Department of Health.
- Department of Health (2000) *The NHS Plan. A Plan for Investment. A Plan for Reform.* London: HMSO.
- Department of Health (2001) *National Service Framework for Diabetes: Standards*. London: Department of Health.
- Department of Health (2003) Fast-forwarding Primary Care Mental Health: Graduate Primary Care Mental Health Workers Best Practice Guidance. London: Department of Health.
- Department of Health (2004) *Quality and Outcomes Framework: Guidance*. London: Department of Health.
- Department of Health (2005) *National Service Framework for Renal Services. Part Two: Chronic Kidney Disease, Acute Renal Failure and End of Life Care.* London: Department of Health.
- Department of Health (2007) Improving Access to Psychological Therapies (IAPT) Programme: Computerised Cognitive Behavioural Therapy (cCBT) Implementation Guidance. London: Department of Health.
- Department of Health (2008a) Report on Self Reported Experience of Patients From Black and Minority Ethnic Groups. London: Department of Health.
- Department of Health (2008b) *IAPT Commissioning for the Whole Community*. London: Department of Health.
- Department of Health (2008c) *IAPT Workforce Capacity Tool: Guidance for Use.* London: Department of Health.
- DerSimonian, R. & Laird, N. (1986) Meta-analysis in clinical trials. *Controlled Clinical Trials*, 7, 177–188.
- DeRubeis, R. J. & Feeley, M. (1990) Determinants of change in cognitive therapy for depression. *Cognitive Therapy and Research*, *14*, 469–482.
- Dhillon, S., Yang, L. P. H. & Curran, M. P. (2008) Bupropion: a review of its use in the management of major depressive disorder. *Drugs*, 68, 653–689.
- Dickens, C. M., Percival, C., McGowan, L., *et al.* (2004) The risk factors for depression in first myocardial infarction patients. *Psychological Medicine*, *34*, 1083–1092.

- DiMatteo, M. R., Lepper, H. S & Croghan, T. W. (2000) Depression is a risk factor for non-compliance with medical treatment: meta-analysis of the effects of anxiety and depression on patient adherence. *Annals of Internal Medicine*, *160*, 2101–2107.
- Dolan, P. & Williams, A. (1995) A Social Tariff for EuroQol: Results from a UK General Population Survey. York: Centre for Health Economics, University of York.
- Dombrovski, A. Y., Mulsant, B. H., Houck, P. R., *et al.* (2007) Residual symptoms and recurrence during maintenance treatment of late-life depression. *Journal of Affective Disorders*, 103, 77–82.
- Dowlati, Y., Hermann, N., Swardfager, W.L., *et al.* (2010) Efficacy and tolerability of antidepressants for treatment of depression in coronary heart disease. *Canadian Journal of Psychiatry*, 55, 91–99.
- Drummond, M. F & Jefferson, T. O. (on behalf of the BMJ Economic Evaluation Working Party) (1996) Guidelines for authors and peer reviewers of economic submissions to the BMJ. *British Medical Journal*, *313*, 275–283.
- Duggan, S. E. & Fuller, M. A. (2004) Duloxetine: a dual reuptake inhibitor. *The Annals of Pharmacotherapy*, 38, 2078–2085.
- Dwamena, B. A. (2007) MIDAS: Computational and Graphical Routines for Metaanalytical Integration of Diagnostic Accuracy Studies in Stata. College Station, Texas: StataCorp.
- Dworkin, S., Von Korff, M. & LeResche, L. (1990) Multiple pains, psychiatric and psychosocial disturbance: an epidemiological investigation. *Archives of General Psychiatry*, 47, 239–245.
- Eccles, M., Freemantle, N. & Mason, J. (1998) North of England evidence based guideline development project: methods of developing guidelines for efficient drug use in primary care. *British Medical Journal*, *316*, 1232–1235.
- Echt, D. S., Liebson, P. R., Peters, R., *et al.* (1991) Mortality and morbidity in patients receiving encainide, flecainide, or placebo: the Cardiac Arrhythmia Suppression Trial. *The New England Journal of Medicine*, *21*, 781–788.
- Edwards, J. G. & Anderson, I. (1999) Systematic review and guide to selection of selective serotonin reuptake inhibitors. *Drugs*, *57*, 507–533.
- Egede, L. E. (2007) Major depression in individuals with chronic medical disorders. Prevalence, and correlates and association of health resource utilisation, lost productivity and functional disability. *General Hospital Psychiatry*, 29, 409–416
- Egede, L. E., Zheng, D. & Simpson, K. (2002) Comorbid depression is associated with increased health care use and expenditures in individuals with diabetes. *Diabetes Care*, 25, 464–470.
- Elkin, I. (1994) The NIMH Treatment of Depression Collaborative Research Program: where we began and where we are. In *Handbook of Psychotherapy and Behavior Change* (4th edn) (eds A. E. Bergin & S. L. Garfield). New York: Wiley.
- Elkin, I., Shea, M. T., Watkins, J., *et al.* (1989) National Institute of Mental Health Treatment of Depression Collaborative Research Programme. General effectiveness of treatments. *Archives of General Psychiatry*, *46*, 971–982.

- Ell, K., Unutzer, J., Aranda, M., *et al.* (2007) Managing depression in home health care: a randomized clinical trial. *Home Health Care Services Quarterly*, 26, 81–104.
- Ell, K., Xie, B., Quon, B., *et al.* (2008) Randomized controlled trial of collaborative care management of depression among low-income patients with cancer. *Journal of Clinical Oncology*, 26, 4488–4496.
- Evans, C., Mellor-Clark, J., Margison, F., et al. (2000) Clinical outcomes in routine evaluation: the CORE-OM. *Journal of Mental Health*, *9*, 247–255.
- Evans, D. L., Charney, D. S., Lewis, L. *et al.* (2005) Mood disorders and the medically ill: scientific review and recommendations. *Biological Psychiatry*, 58, 175–189.
- Everson, S. A., Roberts, R. E., Goldberg, D. E., *et al.* (1998) Depressive symptoms and increased risk of stroke mortality in a 29 year period. *Archives of Internal Medicine*, *158*, 1133–1138.
- Faravelli, C., Servi, P., Arends, J. A., *et al.* (1996) Number of symptoms, quantification, and qualification of depression. *Comprehensive Psychiatry*, *37*, 307–315.
- Fava, M. (2000) Weight gain and antidepressants. *Journal of Clinical Psychiatry*, 61 (Suppl. 11), 37–41.
- Fava, M., Mulroy, R., Alpert, J., *et al.* (1997) Emergence of adverse events following discontinuation of treatment with extended-release venlafaxine. *American Journal of Psychiatry*, 154, 1760–1762.
- Feeley, M., DeReubeis, R. J. & Gelfand, L. A. (1999) The temporal relation of adherence and alliance to symptom change in cognitive therapy for depression. *Journal of Consulting and Clinical Psychology*, 67, 578–582.
- Fekete, E. M., Antoni, M. H. & Schneiderman, N. (2007) Psychosocial and behavioural interventions for chronic medical conditions. *Current Opinion in Psychiatry*, 20, 152–157.
- Fischer, J. E., Bachmann, L. M. & Jaeschke, R. (2003) A readers' guide to the interpretation of diagnostic test properties: clinical example of sepsis. *Intensive Care Medicine*, 29, 1043–1051.
- Fortney, J. C., Pyne, J. M., Edlund, M. J., *et al.* (2007) A randomized trial of telemedicine-based collaborative care for depression. *General Internal Medicine*, 22, 1086–1093.
- Frank, E., Prien, R. F., Jarrett, R. B., *et al.* (1991) Conceptualization and rationale for consensus definitions of terms in major depressive disorder. Remission, recovery, relapse, and recurrence. *Archives of General Psychiatry*, 48, 851–855.
- Frasure-Smith, N., Lespérance, F. & Talajic, M. (1993) Depression following myocardial infarction: impact on 6-month survival. *Journal of the American Medical Association*, 270, 1819–1825.
- Frasure-Smith, N., Lespérance, F., Gravel, G., *et al.* (2000) Depression and health-care costs during the first year following myocardial infarction. *Journal of Psychosomatic Research*, 48, 471–478.
- Furukawa, T. A., Goldberg, D. P., Rabe-Hesketh, S., *et al.* (2001) Stratum-specific likelihood ratios of two versions of the General Health Questionnaire. *Psychological Medicine*, *31*, 519–529.

- Furukawa, T. A., Barbui, C., Cipriani, A., *et al.* (2006) Imputing missing standard deviations in meta-analyses can provide accurate results. *Journal of Clinical Epidemiology*, 59, 7–10.
- Furukawa, T. A., Fujita, A., Harai, H., *et al.* (2008) Definitions of recovery and outcomes of major depression: results from a 10-year follow-up. *Acta Psychiatrica Scandinavica*, *117*, 35–40.
- Gask, L., Sibbald, B. & Creed, F. (1997) Evaluating models of working at the interface between mental health services and primary care. *British Journal of Psychiatry*, 170, 6–11.
- Gask, L., Ludman, E. & Schaefer, J. (2006) Qualitative study of an intervention for depression among patients with diabetes: how can we optimize patient-professional interaction? *Chronic Illness*, 2, 231–242.
- Gellatly, J., Bower, P., Hennessy, S., *et al.* (2007) What makes self-help interventions effective in the management of depressive symptoms? Meta-analysis and metaregression. *Psychological Medicine*, *37*, 1217–1228.
- Gellis, Z. D., McGinty, J., Tierney, L., *et al.* (2008) Randomized controlled trial of problem-solving therapy for minor depression in home care. *Research on Social Work Practice*, *18*, 596–606.
- Gensichen, J., Beyer, M., Muth, C., *et al.* (2006) Case management to improve major depression in primary health care: a systematic review. *Psychological Medicine*, *36*, 7–14.
- Gerber, P. D., Barrett, J. E., Barrett, J. A., *et al.* (1992) The relationship of presenting physical complaints to depressive symptoms in primary care patients. *Journal of General Internal Medicine*, *7*, 170–173.
- Gilbody, S., Bower, P. & Whitty P. (2006a) Costs and consequences of enhanced primary care for depression: systematic review of randomised economic evaluations. *British Journal of Psychiatry*, 189, 297–308.
- Gilbody, S., Bower, P., Fletcher, J., *et al.* (2006b) Collaborative care for depression: a cumulative meta-analysis and review of longer-term outcomes. *Archives of Internal Medicine*, *166*, 2314–2321.
- Gilbody, S., Richards, D., Brealey, S. *et al.* (2007) Screening for depression in medical settings with the patient health questionnaire (PHQ-9): a diagnostic meta-analysis. *Journal of General Internal Medicine*, 22, 1596–1602.
- Gilbody, S., Bower, P., Gask, L., *et al.* (2008a) Is collaborative care effective for depression in the presence of physical illness? (In press).
- Gilbody, S., Sheldon, T. & House, A. (2008b) Screening and case-finding instruments for depression: a meta-analysis. *Canadian Medical Association Journal*, 178, 997–1003.
- Glassman, A. H., O'Connor, C. M., Califf, R. M., *et al.* (2002) Sertraline treatment of major depression in patients with acute MI or unstable angina. *Journal of the American Medical Association*, 288, 701–709.
- Goldberg, D. P. & Williams, P. (1991) A User's Guide to the General Health Questionnaire. Windsor: NFER–Nelson.
- Grades of Recommendation Assessment, Development and Evaluation (GRADE) Working Group (2004) Grading quality of evidence and strength of recommendations. *British Medical Journal*, 328, 1490–1497.

- Grant, I., Brown, G. W., Harris, T., *et al.* (1989) Severely threatening events and marked life difficulties preceding onset or exacerbation of multiple sclerosis. *Journal of Neurology, Neurosurgery and Psychiatry*, 52, 8–13.
- Grater, R., Tomenson, B., Percival, C., *et al.* (2008) Persistent depressive disorders and social stress in people of Pakistani origin and white Europeans in the UK. *Social Psychiatry and Psychiatric Epidemiology*, *44*, 198–207.
- Greenblatt, D. J., Von Moltke, L. L., Harmatz, J. S., *et al.* (1998) Drug interactions with newer antidepressants: role of human cytochromes P450. *Journal of Clinical Psychiatry*, *59*, 19–27.
- Gregorian, R. S., Golden, K. A., Bahce, A., et al. (2002) Antidepressant-induced sexual dysfunction. *The Annals of Pharmacotherapy*, *36*, 1577–1589.
- Gruffydd-Jones, K., Langley-Johnson, C., Dyer, C., *et al.* (2007) What are the needs of patients following discharge from hospital after an acute exacerbation of chronic obstructive pulmonary disease (COPD)? *Primary Care Respiratory Journal*, *16*, 363–368.
- Guy, W. (1976) Assessment Manual of Psychopharmacology–Revised. Rockville, MD: US Department of Health, Education and Welfare, Public Health Service, Alcohol, Drug Abuse, and Mental Health Administration, NIMH Psychopharmacology Research Branch, Division of Extramural Research Programs.
- Hackett, M. L., Anderson, C. S., House, A. O., *et al.* (2004) Management of depression after stroke: a systematic review of pharmacological therapies. *Stroke*, *36*, 1092–1097.
- Haddad, P. M. (2001) Antidepressant discontinuation syndromes. *Drug Safety*, 24, 183–197.
- Hakkaart-van Rooijen, L., van Straten, A., Maiwenn, A. L., *et al.* (2006) Cost-utility of brief psychological treatment for depression and anxiety. *British Journal of Psychiatry*, 188, 323–329.
- Hansen, R. A., Gartlehner, G., Lohr, K. N., *et al.* (2005) Efficacy and safety of second-generation antidepressants in the treatment of major depressive disorder. *American International Medicine*, *143*, 415–426.
- Harringsma, R., Engels, G. I., Beekman, A. T. F., et al. (2004) The criterion validity of the Center for Epidemiological Studies Depression Scale (CES-D) in a sample of self-referred elders with depressive symptomatology. *International Journal of Geriatric Psychiatry*, 19, 558–563.
- Hebst, S., Pietrzak, R. H., Wagner, J., et al. (2007) Lifetime major depression is associated with coronary heart disease in older adults: results from the National Epidemiologic Survey on Alcohol and Related Conditions. *Psychosomatic Medicine*, 69, 729–734.
- Hemingway, H. & Marmot, M. (1999) Evidence based cardiology. Psychosocial factors in the aetiology and prognosis of coronary heart disease: systematic review of prospective cohort studies. *British Medical Journal*, *318*, 1460–1467.
- Higgins, J. P. T. & Thompson, S. G. (2002) Quantifying heterogeneity in a metaanalysis. *Statistics in Medicine*, 21, 1539–1558.
- Himelhoch, S. & Medoff, D. R. (2005) Efficacy of antidepressant medication among HIV-positive individuals with depression: systematic review and meta-analysis. *AIDS Patient Care and STDs*, *19*, 813–822.

- Hindmarch, I., Kimber, S. & Cockle, S. M. (2000) Abrupt and brief discontinuation of antidepressant treatment: effects on cognitive function and psychomotor performance. *International Clinical Psychopharmacology*, *15*, 305–318.
- HIV InSite (2008) Database of Antiretroviral Drug Interactions. http://hivinsite.ucsf.edu/insite?page=ar-00-02 [accessed April 2008].
- Hollon, S. D., Evans, M. D., Auerbach, A., *et al.* (1988) Development of a system of rating therapies for depression: differentiating cognitive therapy, interpersonal psychotherapy, and clinical management. Unpublished manuscript. Nashville, Tennessee: Vanderbilt University.
- Hollon S. D., DeRubeis R. J., Shelton R. C., *et al.* (2005) Prevention of relapse following cognitive therapy vs medications in moderate to severe depression. *Archive of General Psychiatry*, 62, 417–422.
- Holma, K. M., Holma, I. A., Melartin, T. K., et al. (2008) Long-term outcome of major depressive disorder in psychiatric patients is variable. *Journal of Clinical Psychiatry*, 69, 196–205.
- Horvath, A. & Symonds, B. D. (1991) Relation between working alliance and outcome in psychotherapy: a meta-analysis. *Journal of Counseling Psychology*, *38*, 139–149.
- Hunkeler, E. M., Meresman, J. F., Hargreaves, W. A., *et al.* (2000) Efficacy of nurse tele-health care and peer support in augmenting treatment of depression in primary care. *Archives of Family Medicine*, *9*, 700–708.
- Husain, N., Waheed, W., Tomenson, B., *et al.* (2007) The validation of Personal Health Questionnaire amongst people of Pakistani family origin living in the United Kingdom. *Journal of Affective Disorders*, 97, 261–264.
- Irwin, M. (1999) Immune correlates of depression. *Advances in Experimental Medicine and Biology*, 461, 1–24.
- Jackson, J. L., Passamonti, M. & Kroenke, K. (2007) Outcome and impact of mental disorders in primary care at 5 years. *Psychosomatic Medicine*, 69, 270–276.
- Jadad, A. R., Moore, R. A., Carroll, D., *et al.* (1996) Assessing the quality of reports of randomised clinical trials: is blinding necessary? *Controlled Clinical Trials*, *17*, 1–12
- Judd, L. L., Akiskal, H. S., Maser, J. D., *et al.* (1998) A prospective 12-year study of subsyndromal and syndromal depressive symptoms in unipolar major depressive disorders. *Archive of General Psychiatry*, *55*, 694–700.
- Judge, R., Parry, M. G., Quail, D., et al. (2002) Discontinuation symptoms: comparison of brief interruption in fluoxetine and paroxetine treatment. International Clinical Psychopharmacology, 17, 217–225.
- Juurlink, D. N., Mamdani, M. M., Kopp, A., *et al.* (2004) Drug induced lithium toxicity in the elderly: a population based study. *Journal of the American Geriatrics Society*, *52*, 794–798.
- Kaltenthaler, E., Brazier, J., De Nigris, E., *et al.* (2006) Computerised cognitive behaviour therapy for depression and anxiety update: a systematic review and economic evaluation. *Health Technology Assessment*, 10, 1–168.
- Kanai, T., Takeuchi, H., Furukawa, T. A., *et al.* (2003) Time to recurrence after recovery from major depressive episodes and its predictors. *Psychological Medicine*, *33*, 839–845.

- Katon, W. J. (2003) Clinical and health services relationships between major depression, depressive symptoms, and general medical illness. *Biological Psychiatry*, 54, 216–226.
- Katon, W., von Korff, M., Lin, E., *et al.* (1995) Collaborative management to achieve treatment guidelines. Impact on depression in primary care. *Journal of the American Medical Association*, 273, 1026–1031.
- Katon, W., Robinson, P., von Korff, M., et al. (1996) A multifaceted intervention to improve treatment of depression in primary care. Archives of General Psychiatry, 53, 924–932.
- Katon, W., von Korff, M., Lin, E., *et al.* (1999) Stepped collaborative care for primary care patients with persistent symptoms of depression: a randomised trial. *Archives of General Psychiatry*, *56*, 1109–1115.
- Katon, W., von Korff, M., Lin, E., *et al.* (2001) Rethinking practitioner roles in chronic illness: the specialist, primary care physician and the practice nurse. *General Hospital Psychiatry*, 23, 138–144.
- Katon, W. J., von Korff, M., Lin, E. *et al.* (2004) The pathways study: a randomized trial of collaborative care in patients with diabetes and depression. *Archives of General Psychiatry*, *61*, 1042–1049.
- Katon, W., Unutzer, J., Fan, M. Y., *et al.* (2006) Cost-effectiveness and net benefit of enhanced treatment for depression for older adults with diabetes and depression. *Diabetes Care*, 29, 265–270.
- Katon, W., Lin, E. H. & Kroenke, K. (2007) The association of depression and anxiety with medical symptom burden in patients with chronic medical illness. *General Hospital Psychiatry*, 29, 147–155.
- Katzelnick, D. J., Simon, G. E., Pearson, S. D., et al. (2000) Randomized trial of depression management program in high utilizers of medical care. Archives of Family Medicine, 9, 345–351.
- Kazantzis, N., Deane, F. P. & Ronan, K. R. (2000) Homework assignments in cognitive and behavioral therapy: a meta-analysis. *Clinical Psychology: Science and Practice*, 7, 189–202.
- Kazdin, A. E. (2008) Evidence-based treatment and practice: new opportunities to bridge clinical research and practice, enhance the knowledge base, and improve patient care. *American Psychologist*, *63*, 146–159.
- Keller, M. B. (2000) Citalopram therapy for depression: a review of 10 years of European experience and data from U.S. clinical trials. *Journal of Clinical Psychiatry*, 61, 896–908.
- Kendell, R. E. (1968) *The Classification of Depressive Illness*. Maudsley Monographs 18 (1st edn). Oxford: Oxford University Press.
- Kessing, L. V. (2007) Epidemiology of subtypes of depression. *Acta Psychiatrica Scandinavica*, 115, 85–89.
- Kessing, L. V. & Andersen, P. K. (2005) Predictive effects of previous episodes on the risk of recurrence in depressive and bipolar disorders. *Current Psychiatry Reports*, 7, 413–420.
- Kessler, R. C., Berglund, P., Demler, O., et al. (2003) The epidemiology of major depressive disorder: results from the National Comorbidity Survey

- Replication (NCS-R). Journal of the American Medical Association, 289, 3095–3105.
- Khan, A., Dager, S. R., Cohen, S., *et al.* (1991) Chronicity of depressive episode in relation to antidepressant-placebo response. *Neuropsychopharmacology*, 4, 125–130.
- King, M., Sibbald, B., Ward, E., *et al.* (2000). Randomised controlled trial of non-directive counselling, cognitive-behaviour therapy and usual general practitioner care in the management of depression as well as mixed anxiety and depression in primary care. *Health Technology Assessment*, *4*, 1–83.
- Kroenke, C. H., Bennett, G. G., Fuchs, C., *et al.* (2005) Depressive symptoms and prospective incidence of colorectal cancer in women. *American Journal of Epidemiology*, *162*, 839–848.
- Kroenke, K., Spitzer, R. L. & Williams, J. B. (2001) The PHQ-9: validity of a brief depression severity measure. *Journal of General Internal Medicine*, 16, 606–613.
- Kroenke, K., Spitzer, R. L. & Williams, J. B. W. (2003) The Patient Health Questionnaire-2: validity of a two-item screener. *Medical Care*, 41, 1284–1292.
- Kroenke, K., Shen, J., Oxman, T. E., *et al.* (2008) Impact of pain on the outcomes of depression treatment: results of the RESPECT trial. *Pain*, *134*, 209–215.
- Krupinski, J. & Tiller, J. W. (2001) The identification and treatment of depression by general practitioners. *Australian and New Zealand Journal of Psychiatry*, *35*, 827–832.
- Kurella, M., Kimmel, P. L., Young, B. S., *et al.* (2005) Suicide in the United States end-stage renal disease program. *Journal of the American Society of Nephrology*, *16*, 774–781.
- Kuyken, W. & Tsivrikos, D. (2009) Therapist competence, comorbidity and cognitive behavioral therapy for depression. *Psychotherapy and Psychosomatics*, 78, 42–48.
- Lambert, M. & Ogles, B. (2004) The efficacy and effectiveness of psychotherapy. In *Bergin and Garfield's Handbook of Psychotherapy and Behavior Change* (5th edn) (ed. N. M. J. Lambert). New York: Wiley.
- Larson, S. L., Owens, P. L., Ford, D., *et al.* (2001) Depressive disorder, dysthymic disorder and risk of stroke. 13 year follow up study from Baltimore ECA study. *Stroke*, *32*, 1979–1983.
- Larson, S. L., Clark, M. R. & Eaton, W. W. (2004) Depressive disorder as a long-term antecedent risk factor for incident back pain: a 13-year follow-up study from the Baltimore Epidemiological Catchment Area Sample. *Psychological Medicine*, *34*, 211–219.
- Lave, J. R., Frank, R. G. & Schulberg, H. C., et al. (1998) Cost-effectiveness of treatments for major depression in primary care practice. Archive of General Psychiatry, 55, 645–651.
- Layard, R. (2006) The case for psychological treatment centres. *British Medical Journal*, 332, 1030–1032.
- Lejoyeux, M. & Ades, J. (1997) Antidepressant discontinuation: a review of the literature. *Journal of Clinical Psychiatry*, 58 (Suppl. 7), 11–15.

- Lejoyeux, M., Ades, J., Mourad, I., *et al.* (1996) Antidepressant withdrawal syndrome: recognition, prevention and management. *CNS Drugs*, *5*, 278–292.
- Lenert, L. A., Sherbourne, C. D., Sugar, C., *et al.* (2000) Estimation of utilities for the effects of depression from the SF-12. *Medical Care*, *38*, 763–770.
- Lesperance, F., Frasure-Smith, N. & Talajic, M. (2000) Major depression before and after myocardial infarction: its nature and consequences. *Psychosomatic Medicine*, 58, 99–110.
- Lesperance, F., Frasure-Smith, N., Koszycki, D., *et al.* (2007) Effects of citalopram and interpersonal psychotherapy on depression in patients with coronary artery disease: the Canadian Cardiac Randomized Evaluation of Antidepressant and Psychotherapy Efficacy (CREATE) trial. *Journal of the American Medical Association*, 297, 367–379.
- Lewinsohn, P. M., Antonuccio, D. C., Steinmetz, J. L., et al. (1984) The Coping with Depression Course. A Psychoeducational Intervention for Unipolar Depression. Eugene, Oregon: Castalia Publishing Company.
- Lewinsohn, P. M., Solomon, A., Seeley J. R., *et al.* (2000) Clinical implications of 'subthreshold' depressive symptoms. *Journal of Abnormal Psychology*, 109, 345–351.
- Lin, E. H. B., Katon, W., von Korff, M., et al. (2003) Effect of improving depression care on pain and functional outcomes among older adults with arthritis: a randomized controlled trial. *Journal of the American Medical Association*, 290, 2428–2429.
- Lin, J. H. & Lu, A. Y. (1998) Inhibition and induction of cytochrome P450 and the clinical implications. *Clinical Pharmacokinetics*, *35*, 361–390.
- Livingston, M. G. & Livingston, H. M. (1996) Monoamine oxidase inhibitors. An update on drug interactions. *Drug Safety*, 14, 219–227.
- Loke, Y. K., Trivedi, A. N. & Singh S. (2008) Meta-analysis: gastrointestinal bleeding due to interaction between selective serotonin uptake inhibitors and non-steroidal anti-inflammatory drugs. *Alimentary Pharmacology Therapy*, 27, 31–40.
- Lovell, K. & Richards, D. (2008) A Recovery Programme for Depression. London: Rethink.
- Luborsky, L., Singer, B. & Luborsky, E. (1975) Comparative studies of psychotherapies: is it true that 'everyone has won and all must have prizes'? *Archives of General Psychiatry*, 32, 995–1008.
- Lustman, P. J., Clouse, R. E., Nix, B. D., *et al.* (2006) Sertraline for prevention of depression recurrence in diabetes mellitus: a randomized, double-blind, placebocontrolled trial. *Archives of General Psychiatry*, *63*, 521–529.
- Machado, M., Iskedjian, M., Ruiz, I., *et al.* (2006) Remission, dropouts, and adverse drug reaction rates in major depressive disorder: a meta-analysis of head-to-head trials. *Current Medical Research Opinion*, 22, 1825–1837.
- Mann, A. H., Blizard, R., Murray, J., *et al.* (1998) An evaluation of practice nurses working with general practitioners to treat people with depression. *British Journal of General Practice*, 48, 875–879.
- Mann, T. (1996) Clinical Guidelines: Using Clinical Guidelines to Improve Patient Care Within the NHS. London: Department of Health NHS Executive.

- Markowitz, J. C., Kocsis, J. H., Fishman, B., *et al.* (1998) Treatment of depressive symptoms in human immunodeficiency virus-positive patients. *Archive of General Psychiatry*, 55, 452–457.
- Markowitz, J. S., DeVane, C. L., Liston, H. L., *et al.* (2000) An assessment of selective serotonin reuptake inhibitor discontinuation symptoms with citalopram. *International Clinical Psychopharmacology*, *15*, 329–333.
- Martin, D. J., Garske, J. P. & Davis, M. K. (2000) Relation of the therapeutic alliance with outcome and other variables: a meta-analytic review. *Journal of Consulting and Clinical Psychology*, 68, 438–450.
- Mavandadi, S., Ten Have, T. R., Katz, I. R., *et al.* (2007) Effect of depression treatment on depressive symptoms in older adulthood: the moderating role of pain. *Journal of the American Geriatric Society*, 55, 202–211.
- McCrone, P., Knapp, M., Proudfoot, J., *et al.* (2004) Cost-effectiveness of computerised cognitive behavioural therapy for anxiety and depression in primary care. *The British Journal of Psychiatry*, *185*, 55–62.
- McCrone, P., Dhanasiri, S., Patel, A., et al. (2008) Paying the Price: The Cost of Mental Health Care in England to 2026. London: King's Fund.
- McManus, D., Pipkin, S. S. & Whooley, M. A. (2005) Screening for depression in patients with coronary heart disease (data from the heart and soul study). *The American Journal of Cardiology*, *96*, 1076–1081.
- McManus, S., Meltzer, H., Brugha, T., et al. (2009) Adult Psychiatric Morbidity in England, 2007: Results of a Household Survey. Leeds: The NHS Information Centre for Health and Social Care.
- McQuillan, J., Fifield, J., Sheehan, T. J., *et al.* (2003) A comparison of self-reports of distress and affective disorder diagnoses in rheumatoid arthritis: a receive operator characteristic analysis. *Arthritis and Rheumatism*, *49*, 368–376.
- Medicine and Healthcare Products Regulatory Agency (2004) *Report of the CSM Expert Working Group on the Safety of Selective Serotonin Reuptake Inhibitor Antidepressants*. Available at: http://www.mhra.gov.uk/home/groups/pl-p/documents/drugsafetymessage/con019472.pdf [accessed July 2010].
- Meijer, W. E. E., Bouvy, M. L., Heerdink, E. R., *et al.* (2001) Spontaneous lapses in dosing during chronic treatment with selective serotonin reuptake inhibitors. *British Journal of Psychiatry*, *179*, 519–522.
- Menkes, D. B. & McDonald, J. A. (2000) Interferons, serotonin & neurotoxicity. *Psychological Medicine*, *30*, 259–268.
- Michelson, D., Fava, M., Amsterdam, J., *et al.* (2000) Interruption of selective serotonin reuptake inhibitor treatment. Double-blind, placebo-controlled trial. *British Journal of Psychiatry*, *176*, 363–368.
- Mind (2007) Learning Disabilities and Mental Health Problems. Factsheet available from: http://www.mind.org.uk/help/people_groups_and_communities/learning_disabilities_and_mental_health_problems#incidence [accessed September 2010].
- Mitchell, P. B. (1997) Drug interactions of clinical significance with selective serotonin reuptake inhibitors. *Drug Safety*, *17*, 390–406.

- Mohr, D. C., Hart, S. & Vella, L. (2007) Reduction in disability in a randomised controlled trial of telephone-administered cognitive behaviour therapy. *Health Psychology*, 26, 554–563.
- Montgomery, S. A., Kennedy, S. H., Burrows, G. D., et al. (2004) Absence of discontinuation symptoms with agomelatine and occurrence of discontinuation symptoms with paroxetine: a randomized, double-blind, placebo-controlled discontinuation study. *International Clinical Psychopharmacology*, 19, 271–280.
- Mossey, J. M., Knott, K. A., Higgins, M., *et al.* (1996) Effectiveness of a psychosocial intervention, interpersonal counseling, for subdysthymic depression in medically ill elderly. *Journals of Gerontology Series A-Biological Sciences and Medical Sciences*, *51*, 172–178.
- Moussavi, S., Chatterji, S., Verdes, E., *et al.* (2007) Depression, chronic disease and decrements in health. Results from the World Health Surveys. *Lancet*, *370*, 851–858.
- NCCMH (2004) Depression: Management of Depression in Primary and Secondary Care. Leicester & London: British Psychological Society and the Royal College of Psychiatrists.
- NCCMH (2010) Depression: The Treatment and Management of Depression in Adults. Updated edition. Leicester & London: British Psychological Society and the Royal College of Psychiatrists.
- Netten, A. & Curtis, L. (2007) *Unit Costs of Health and Social Care* 2007. Canterbury: Personal Social Services Research Unit, University of Kent.
- Netten, A. & Curtis, L. (2008) *Unit Costs of Health and Social Care* 2008. Canterbury: Personal Social Services Research Unit, University of Kent.
- Netten, A. & Curtis, L. (2009) *Unit Costs of Health and Social Care* 2009. Canterbury: Personal Social Services Research Unit, University of Kent.
- Neumeyer-Gromen, A., Lampert, T., Stark, K., *et al.* (2004) Disease management programs for depression: a systematic review and meta-analysis of randomized controlled trials. *Medical Care*, 42, 1211–1221.
- NHS, Business Services Authority, Prescription Pricing Division (2009) *Electronic Drug Tariff for England and Wales*, *May 2009*. Compiled on behalf of the Department of Health. Available at: http://www.ppa.org.uk/edt/May_2009/mindex.htm [accessed 3 August 2010].
- NHS, The Information Centre (2008) *Prescription Cost Analysis England 2007*. London: The NHS Information Centre, Prescribing Support Unit, NHS. Available at: http://www.ic.nhs.uk/pubs/prescostanalysis2007_[accessed February 09].
- NICE (2002) Guidance on the Use of Computerised Cognitive Behavioural Therapy for Anxiety and Depression. Technology Appraisal 51. London: NICE.
- NICE (2003) Guidance on the Use of Electroconvulsive Therapy. Technology Appraisal 59. London: NICE.
- NICE (2004a) Depression: Management of Depression in Primary and Secondary Care. Clinical Guideline 23. London: NICE.
- NICE (2004b) Anxiety: Management of Anxiety (Panic Disorder, With or Without Agoraphobia, and Generalised Anxiety Disorder) in Adults in Primary, Secondary and Community Care. Clinical Guideline 22. London: NICE.

- NICE (2006a) Computerised Cognitive Behaviour Therapy for the Treatment of Depression and Anxiety. Technology Appraisal 97. Review of Technology Appraisal 51. London: NICE.
- NICE (2006b) Bipolar Disorder: The Management of Bipolar Disorder in Adults, Children and Adolescents, in Primary and Secondary Care. NICE Clinical Guideline 38. London: NICE.
- NICE (2007a) Depression: Management of Depression in Primary and Secondary Care. Clinical Guideline 23 (amended). London: NICE.
- NICE (2007b) The Guidelines Manual. London: NICE.
- NICE (2007c) *The Guideline Development Process An Overview for Stakeholders, the Public and the NHS* (3rd edn). London: NICE.
- NICE (2007d) Antenatal and Postnatal Mental Health: Clinical Management and Service Guidance. Clinical Guideline 45. London: NICE.
- NICE (2008a) Guide to the Methods of Technology Appraisal. London: NICE.
- NICE (2008b) Social Value Judgements. Principles for the Development of NICE Guidance (2nd edn). London: NICE.
- NICE (2009) Depression: The Treatment and Management of Depression in Adults (update). National Clinical Practice Guideline 90. London: NICE.
- Nicholson, A., Kuper, H. & Hemingway, H. (2006) Depression as an aetiologic and prognostic factor in coronary heart disease: a meta-analysis of 6362 events among 146 538 participants in 54 observational studies. *European Heart Journal*, *318*, 1460–1467.
- Nielsen, E., Brown, G. W. & Marmot, M. (1989) Myocardial infarction. In *Life Events and Illness* (eds G. W. Brown & T. Harris), pp. 313–342. London: Unwin Hyman.
- Nolan, P., Murray, E. & Dallender, J. (1999) Practice nurses' perceptions of services for clients with psychological problems in primary care. *International Journal of Nursing Studies*, 36, 97–104.
- O'Connor, C. M., Glassman, A. H. & Harrison, D. J. (2005) Pharmacoeconomic analysis of sertraline treatment of depression in patients with unstable angina or a recent myocardial infarction. *Journal of Clinical Psychiatry*, 66, 346–352.
- Ofman, J. J., Badamgarav, E., Henning, J. M., *et al.* (2004) Does disease management improve clinical and economic outcomes in patients with chronic diseases? A systematic review. *American Journal of Medicine*, *117*, 182–192.
- Ohira, T., Iso, H., Satoh, H., *et al.* (2001) Prospective study of stroke among Japanese. *Stroke*, *32*, 903–908.
- Okiishi, J. C., Lambert, M. J. & Nielsen, S. L., (2003) Waiting for supershrink: an empirical analysis of therapist effects. *Clinical Psychology and Psychotherapy*, 10, 361–373.
- Ormel, J., von Korff, M., van den Brink, W., *et al.* (1993) Depression, anxiety and social disability show synchrony of change in primary care patients. *American Journal of Public Health*, *85*, 385–390.
- Ormel, J., Costa e Silva, J. A., Ustun, T. B., et al. (1995) The impact of psychopathology on disability and health perceptions. In *Psychological Disorders in General Medical Settings* (eds T. B. Ustun & N. Sartorius). Chichester: John Wiley.

- Ormel, J., Kempen, G. I., Penninx, B. W., *et al.* (1997) Chronic medical conditions and mental health in old people. *Psychological Medicine*, *27*, 1065–1067.
- Ormel, J. von Korff, M., Oldehinkel, T., et al. (1999) Onset of disability in depressed and non-depressed primary care patients. *Psychological Medicine*, 29, 847–853.
- Oslin, D. W., Sayers, S., Ross, J. *et al.* (2003) Disease management for depression and at-risk drinking via telephone in an older population of veterans. *Psychosomatic Medicine*, *65*, 931–937.
- Patten, S. B. (2001) Long-term medical conditions and major depression in a Canadian population study at waves 1 and 2. *Journal of Affective Disorders*, 63, 35–41.
- Patten, S. B., Beck, C. A., Williams, J. V. A. *et al.* (2003) Major depression in multiple sclerosis. A population-based perspective. *Neurology*, *61*, 1524–1527.
- Paykel, E. S., Ramana, R. & Cooper, Z., (1995) Residual symptoms after partial remission: an important outcome in depression. *Psychological Medicine*, 25, 1171–1180.
- Penninx, B. W. J. H., Beekman, A. T. F., Honig, A., *et al.* (2001) Depression and cardiac mortality. Results from a community-based longitudinal study. *Archives of General Psychiatry*, 58, 221–227.
- Peveler, R., Kendrick, T., Buxton, M. *et al.* (2005) A randomized controlled trial to compare the cost-effectiveness of tricyclic antidepressants, selective serotonin reuptake inhibitors and lofepramine. *Health Technology Assessment*, *9*, 1–148.
- Pignone, M. P., Gaynes, B. N., Rushton, J. L., *et al.* (2002) Screening for depression in adults: a summary of the evidence for the US Preventive Services Task Force. *Annals of Internal Medicine*, *136*, 765–776.
- Pilling, S. (2008) History, context, process, and rationale for the development of clinical guidelines. *Psychology and Psychotherapy*, 81, 331–350.
- Pilling, S. A., Cape, J., Liebowitz, J. A., *et al.* (2010) Enhanced care for depression: a study in primary care (unpublished).
- Posternak, M. A., Solomon, D. A., Leon, A. C., *et al.* (2006) The naturalistic course of unipolar major depression in the absence of somatic therapy. *Journal of Nervous and Mental Disease*, *194*, 324–329.
- Prasher, V. (1999) Presentation and management of depression in people with learning disability. *Advances in Psychiatric Treatment*, 5, 447–454.
- Prince, M., Harwood, R. H., Blizard, R. A., *et al.* (1998) Impairment, disability & handicap as risk factors for late life depression. *Psychological Medicine*, 27, 311–321.
- Prince, M., Patel, V., Saxena, S., *et al.* (2007) No health without mental health. *Lancet*, *370*, 859–877.
- Prins, M. A., Verhaak, P. F. M., Bensing, J. M., *et al.* (2008) Health beliefs and perceived need for mental health care of anxiety and depression: the patients' perspective explored. *Clinical Psychology Review*, 28, 1038–1058.
- Proudfoot, J., Ryden, C., Everitt, B., *et al.*, (2004) Clinical efficacy of computerised cognitive behavioural therapy for anxiety and depression in primary care. *British Journal of Psychiatry*, *185*, 46–54.
- Pyne, J., Sieber, W., David, K., et al. (2003) Use of the quality of well-being self-administered version (QWB-SA) in assessing health-related quality of life in depressed patients. *Journal of Affective Disorders*, 76, 237–247.

- Radloff, L. S. (1977) The CES-D scale: a self-report depression scale for research in the general population. *Applied Psychological Measurement*, *1*, 385–401.
- Rait, G., Burns, A., Baldwin, R., *et al.* (1999) Screening for depression in African-Caribbean elders. *Family Practice*, *16*, 591–595.
- Ramasubbu, R. (2004) Cerebrovascular effects of selective serotonin reuptake inhibitors: a systematic review. *Journal of Clinical Psychiatry*, 65, 1642–1653.
- Ransom, D., Heckman, T. G., Anderson, T., *et al.* (2008) Telephone-delivered, interpersonal psychotherapy for HIV-infected rural persons with depression: a pilot trial. *Psychiatric Services*, *59*, 871–877.
- Rapp, S. R. & Davis, K. M. (1989) Geriatric depression: physicians' knowledge, perceptions, and diagnostic practices. *Gerontologist*, 29, 252–257.
- Reuter, K. & Härter, M. (2000) Screening for mental disorders in cancer patients discriminant validity of HADS and GHQ-12 assessed by standardized clinical interview. *International Journal of Methods in Psychiatric Research*, 10, 86–96.
- Revicki, D. A. & Wood, M. (1998) Patient-assigned health state utilities for depression-related outcomes: differences by depression severity and antidepressant medications. *Journal of Affective Disorders*, 48, 25–36.
- Richards, A., Barkham, M., Cahill, J., *et al.* (2003) PHASE: a randomised, controlled trial of supervised self-help cognitive behavioural therapy in primary care. *British Journal of General Practice*, *53*, 764–770.
- Richards, D. A. & Suckling, R. (2008) Improving access to psychological therapy: the Doncaster demonstration site organisational model. *Clinical Psychology Forum*, *181*, 9–16.
- Richelson, E. (1998) Pharmacokinetic interactions of antidepressants. *Journal of Clinical Psychiatry*, 59, 22–26.
- Rittner, H. L., Brack, A. & Stein, C. (2003) Pro-algesic and analgesic actions of immune cells. *Current Opinion in Anaesthesiology*, 16, 527–533.
- Rodin, G., Lloyd, N. & Katz, M. (2007) The treatment of depression in cancer patients: a systematic review. *Supportive Care in Cancer*, 15, 123–136.
- Rogers, A., Hassell, K. & Nicolaas, G. (1999) *Demanding Patients? Analysing the Use of Primary Care.* Milton Keynes: Open University Press.
- Rogers, C. (1951) *Client-Centered Therapy*. Boston, Massachusetts: Houghton Mifflin.
- Rosenbaum, J. F., Fava, M., Hoog, S. L., *et al.* (1998) Selective serotonin reuptake inhibitor discontinuation syndrome: a randomised clinical trial. *Biological Psychiatry*, *44*, 77–87.
- Rost, K., Nutting, P. A., Smith, J., *et al.* (2000) Designing and implementing a primary care intervention trial to improve the quality and outcome of care for major depression. *General Hospital Psychiatry*, 22, 66–77.
- Roth, A. D. & Pilling, S. (2009) The impact of adherence and competence on outcome in CBT and psychological therapies. (In preparation).
- Roth A. J., Kornblith A. B., Batel-Copel, L. M., et al. (1998) Rapid screening for psychological distress in men with prostate carcinoma: a pilot study. Cancer, 82, 1904–1908.

- Rowe, S. K. & Rapaport, M. H. (2006) Classification and treatment of subthreshold depression. *Current Opinion in Psychiatry*, *19*, 9–13.
- Royal College of Physicians & Royal College of Psychiatrists (2003) *The Psychological Care of Medical Patients. A Practical Guide* (2nd edn). Report of a Joint Working Party of the Royal College of Physicians and the Royal College of Psychiatrists. London: Royal College of Physicians & Royal College of Psychiatrists.
- Ruigómez, A., García Rodríguez, L. A. & Panés, J. (2007) Risk of irritable bowel syndrome after an episode of bacterial gastroenteritis in general practice: influence of comorbidities. *Clinical Gastroenterology and Hepatology*, 5, 465–469.
- Rush, A. J., Trivedi, M. H., Wisniewski, S. R., *et al.* (2006) Acute and longer-term outcomes in depressed outpatients requiring one or several treatment steps: a STAR*D report. *American Journal of Psychiatry*, *163*, 1905–1917.
- Sapin, C., Fantino, B., Nowicki, M. L., *et al.* (2004) Usefulness of EQ-5D in assessing health status in primary care patients with major depressive disorder. *Health and Quality of Life Outcomes*, 2, 20.
- Schaffer, A., Levitt, A. J., Hershkop, S. K., *et al.* (2002) Utility scores of symptom profiles in major depression. *Psychiatry Research*, *110*, 189–197.
- Scott, K. M., Bruffaerts, R., Simon, G. E., *et al.* (2007) Obesity and mental disorders in the general population: results from the World Mental Health Surveys. *International Journal of Obesity*, *32*, 192–200.
- Shaw, B. F., Elkin, I., Yamaguchi, J., *et al* (1999a) Therapist competence ratings in relation to clinical outcome in cognitive therapy of depression. *Journal of Consulting and Clinical Psychology*, 67, 837–846.
- Shaw, C. M., Creed, F., Tomenson, B., *et al.* (1999b) Prevalence of anxiety and depressive illness and help seeking behaviour in African Caribbeans and white Europeans: two phase general population survey. *British Medical Journal*, *318*, 302–306.
- Simon, G. E. (2006) Collaborative care for depression. *British Medical Journal*, *332*, 249–250.
- Simon, G. E., Goldberg, D. P., von Korff, M., *et al.* (2002) Understanding crossnational differences in depression prevalence. *Psychological Medicine*, *32*, 585–594.
- Simon, G., von Korff, M. & Lin, E. (2005) Clinical and functional outcomes of depression treatment in patients with and without chronic medical conditions. *Psychological Medicine*, *35*, 271–279.
- Simon, G. E., Manning, W. G., Katzelnick, D. J., *et al.* (2001) Cost-effectiveness of systematic depression treatment for high utilizers of general medical care. *Archives of General Psychiatry*, 58, 181–187.
- Simon, G. E., Katon, W. J., Lin, E. H. B., *et al.* (2007) Cost-effectiveness of systematic depression treatment among people with diabetes mellitus. *Archives of General Psychiatry*, *64*, 65–72.
- Singh, G., Verma H. C., Verma, R. S., *et al.* (1974) A new depressive inventory. *Indian Journal of Psychiatry*, *161*, 83–188.

- Sir, A., D'Souza, R. F., Uguz, S., *et al.* (2005) Randomised trial of sertraline versus venlafaxine XR in major depression: efficacy and discontinuation symptoms. *Journal of Clinical Psychiatry*, 66, 1312–1320.
- Smit, F., Beekman, A., Cuijpers, P., *et al.* (2004) Selecting key variables for depression prevention: results from a population-based prospective epidemiological study. *Journal of Affective Disorders*, *81*, 241–249.
- Solomon, D. A., Keller, M. B., Leon, A. C., *et al.* (2000) Multiple recurrences of major depressive disorder. *American Journal of Psychiatry*, *157*, 229–233.
- Sotsky, S. M., Glass, D. R., Shea, M. T., *et al.* (1991) Patient predictors of response to psychotherapy and pharmacotherapy: findings in the NIMH Treatment of Depression Collaborative Research Programme. *American Journal of Psychiatry*, *148*, 997–1008.
- Spitzer, R. L., Williams, J. B., Kroenke, K., *et al.* (1994) Utility of a new procedure for diagnosing mental disorders in primary care. The PRIME-MD 1000 study. *Journal of the American Medical Association*, 272, 1749–1756.
- Spitzer, R. L., Kroenke, K., Williams, J. B., *et al.* (1999) Validation and utility of a self-report version of the PRIME-MD: the PHQ primary care study. *Journal of the American Medical Association*, 282, 1737–1744.
- StataCorp (2007) *Stata Statistical Software: Release 10.* College Station, Texas: StataCorp LP.
- Stein, M. B., Cox, B. J., Afifi, T. O., *et al.* (2006) Does comorbid depressive illness magnify the impact of chronic physical illness? A population-based perspective. *Psychological Medicine*, *36*, 587–596.
- Stiles, W. B., Barkham, M., Elspeth, T., *et al.* (2006) Effectiveness of cognitive-behavioural, person-centred and psychodynamic therapies as practised in UK National Health Service settings. *Psychological Medicine*, *36*, 555–566.
- Sullivan, M., Simon G., Spertus J., et al. (2002) Depression-related costs in heart failure care. Archives of Internal Medicine, 162, 1860–1866.
- Sullivan, M. D., Katon, W. J., Russo, J. E., *et al.* (2003) Patient beliefs predict response to paroxetine among primary care patients with dysthymia and minor depression. *Journal of American Board of Family Practice*, *16*, 22–31.
- Swenson, J. R., Doucette, S. & Fergusson, D. (2006) Adverse cardiovascular events in antidepressant trials involving high-risk patients: a systematic review of randomized trials. *Canadian Journal of Psychiatry*, *51*, 923–929.
- Taylor, D. (1997) Pharmacokinetic interactions involving clozapine. *British Journal of Psychiatry*, 171, 109–112.
- Taylor, D. (2008) Antidepressant drugs and cardiovascular pathology: a clinical overview of effectiveness and safety. *Acta Psychiatrica Scandinavica*, *118*, 434–442.
- Teasdale, T. W. & Engberg, A. W. (2001a) Suicide after stroke: a population study. *Journal of Epidemiology and Community Health*, 55, 863–866.
- Teasdale, T. W. & Engberg, A. W. (2001b) Suicide after traumatic brain injury: a population study. *Journal of Neurology, Neurosurgery and Psychiatry*, 71, 436–440.
- Thielke, S. M., Fan, M. Y., Sullivan, M., *et al.* (2007) Pain limits the effectiveness of collaborative care for depression. *American Journal of Geriatric Psychiatry*, 15, 699–707.

- Thomas, V. J. & Taylor, L. M. (2002) The psychosocial experience of people with sickle cell disease and its impact on quality of life: qualitative finding from focus groups. *British Journal of Health Psychology*, 7, 345–363.
- Thomas, V. J. & John, J. (2007) A psychological needs assessment of renal patients at Guy's and St Thomas' Foundation Trust Final Report Renal Department. London: Guy's and St Thomas' Foundation Trust.
- Thompson, C., Kinmonth, A. L., Stevens, L., *et al.* (2000) Effects of a clinical-practice guideline and practice-based education on detection and outcome of depression in primary care: Hampshire Depression Project randomised controlled trial. *Lancet*, *355*, 185–191.
- Tiemens, B. G., Ormel, J., Jenner, J. A., *et al.* (1999) Training primary-care physicians to recognize, diagnose and manage depression: does it improve patient outcomes? *Psychological Medicine*, 29, 833–845.
- Tint, A., Haddad, P. M. & Anderson, I. M. (2008) The effect of rate of antidepressant tapering on the incidence of discontinuation symptoms: a randomized study. *Journal of Psychopharmacology*, 22, 330–332.
- Trepka, C., Rees, A., Shapiro, D. A., et al. (2004) Therapist competence and outcome of cognitive therapy for depression. Cognitive Therapy and Research, 28, 143–157.
- Tsang, C. H. (2004) Mortality and causes of death in a national sample of diabetic patients in Taiwan. *Diabetes Care*, 27, 1605–1609.
- Unutzer, J., Katon, W., Callahan, C. M., *et al.* (2002) Collaborative care management of late-life depression in the primary care setting: a randomised controlled trial. *Journal of the American Medical Association*, 288, 2836–2845.
- Ustun, T. B. & Sartorius, N. (1995) *Psychological Disorders in General Medical Settings*. Chichester: John Wiley.
- Van, H. L., Schoevers, R. A. & Dekker, J. Y. (2008) Predicting the outcome of antidepressants and psychotherapy for depression: a qualitative, systematic review. *Harvard Review of Psychiatry*, 16, 225–234.
- van Melle, J. P., de Jonge, P., Spijkerman, T. A., *et al.* (2004) Prognostic association of depression following myocardial infarction with mortality and cardiovascular events: a meta-analysis. *Psychosomatic Medicine*, *66*, 814–822.
- van Melle, J. P., de Jonge, P., Honig, A., *et al.* (2007) Effects of antidepressant treatment following myocardial infarction. *British Journal of Psychiatry*, 190, 460–466.
- van Straten, A., Tiemens, B., Hakkaart, L., *et al.* (2006) Stepped care vs. matched care for mood and anxiety disorders: a randomized trial in routine practice. *Acta Psychiatrica Scandinavica*, 113, 468–476.
- von Korff, M. (2001) Individualized stepped care of chronic illness. *Western Journal of Medicine*, 172, 133–137.
- von Korff, M. & Goldberg, D. (2001) Improving outcomes in depression: the whole process of care needs to be enhanced. *British Medical Journal*, *323*, 948–949.
- von Korff, M. & Simon, G. (1996) The relationship between pain and depression. *British Journal of Psychiatry*, 30, 101–108.
- von Korff, M., Gruman, J., Schaefer, J., et al. (1997) Collaborative management of chronic illness. *Annals of Internal Medicine*, 127, 1097–1102.

- von Korff, M., Katon, W., Lin, E. H., *et al.* (2005) Potentially modifiable factors associated with disability among people with diabetes. *Psychosomatic Medicine*, *67*, 233–240.
- von Korff, M., Scott, K. & Gureje, O., eds. (2009) *Global Perspectives on Mental—Physical Comorbidity in the WHO Mental Health Surveys*. Cambridge: Cambridge University Press.
- Wade, A. & Rosenberg, C. (2001) Citalopram in general practice: its efficacy and tolerability. *International Journal of Psychiatry in Clinical Practice*, 7, 123–128.
- Wagena, E. J., Arrindell, W. A., Wouters, E. F. M., *et al.* (2005) Are patients with COPD psychologically distressed? *European Respiratory Journal*, *26*, 242–248.
- Wagner, E. H. (1997) Managed care and chronic illness: health services research needs. *Health Services Research*, *32*, 902–714.
- Wagner, E. H. & Groves, T. (2002) Care for chronic diseases. *British Medical Journal*, 325, 913–914.
- Watsky, E. J. & Salzman, C. (1991) Psychotropic drug interactions. *Hospital Community Psychiatry*, 42(3), 247–256.
- Weich, S., Nazroo, J., Sproston, K., *et al.* (2004) Common mental disorders and ethnicity in England: the EMPIRIC study. *Psychological Medicine*, *34*, 1543–1551.
- Weinrieb, R. M., Auriacombe, M., Lynch, K. G., *et al.* (2003) A critical review of selective serotonin reuptake inhibitor-associated bleeding: balancing the risk of treating hepatitis C-infected patients. *Journal of Clinical Psychiatry*, 64, 1502–1510.
- Werneke, U., Northey, S., Bhugra, D., *et al.* (2006) Antidepressants and sexual dysfunction. *Acta Psychiatrica Scandinavica*. 114, 384–397.
- Wernicke, J., Lledo, A., Raskin, J., *et al.* (2007) An evaluation of the cardiovascular safety profile of duloxetine. *Drug Safety*, *30*, 437–455.
- Whittington, C., Cape, J., Buszewicz, M., *et al.* (2009) Comparison of collaborative care for depression and anxiety in primary care with traditional general practice attachments: a meta-analysis and meta-regression. (Manuscript in preparation).
- WHO (1992) The ICD-10 Classification of Mental and Behavioural Disorders Clinical Descriptions and Diagnostic Guidelines. Geneva: WHO.
- Whooley, M. A., Avins, A. L., Miranda, J., et al. (1997) Case-finding instruments for depression. Two questions are as good as many. *Journal of General Internal Medicine*, 12, 439–445.
- Whooley, M. A., de Jonge, P., Vittinghoff, E., *et al.* (2008) Depressive symptoms, health behaviors, and risk of cardiovascular events in patients with coronary heart disease. *Journal of the American Medical Association*, 300, 2379–2388.
- Wichers, M. & Maes, M. (2002) The psychoneuroimmuno-pathophysiology of cytokine-induced depression in humans. *The International Journal of Neuropsychopharmacology*, 5, 375–388.
- Wilhelm, K., Mitchell, P., Slade, T., *et al.* (2003) Prevalence and correlates of DSM–IV major depression in an Australian national survey. *Journal of Affective Disorders*, 75, 155–162.

- Williams, J. W., Pignone, M., Ramirez, G., *et al.* (2002) Identification of depression in primary care: a literature synthesis of case-finding instruments. *General Hospital Psychiatry*, 24, 225–237.
- Williams, J. W., Katon, W., Lin, E., *et al.* (2004) The effectiveness of depression care management on depression and diabetes related outcomes in older patients with both conditions. *Annals of Internal Medicine*, *140*, 1015–1024.
- Williams, R. & Hunt, K. (1997) Psychological distress among British South Asians: the contribution of stressful situations and subcultural differences in the West of Scotland Twenty-07 Study. *Psychological Medicine*, 24, 113–119.
- Wilson, M. & MacCarthy, B. (1994) GP consultation as a factor in the low rate of mental health service use by Asians. *Psychological Medicine*, 27, 1173–1181.
- Wittchen, H. U., Höfler, M. & Meister, W. (2001a) Prevalence and recognition of depressive syndromes in German primary care settings: poorly recognized and treated? *International Clinical Psychopharmacology*, 16, 121–135.
- Wittchen, H. U., Schuster, P. & Lieb, R. (2001b) Comorbidity and mixed anxiety-depressive disorder: clinical curiosity or pathophysiological need? *Human Psychopharmacology*, *16* (Suppl. 1), S21–S30.
- Yesavage, J. A., Brink, T. L., Rose, T. L., *et al.* (1983) Development and validation of a geriatric depression screening scale: a preliminary report. *Journal of Psychiatric Research*, 17, 37–49.
- Yuan, Y., Tsoi, K. & Hunt, R. H. (2006) Selective serotonin reuptake inhibitors and risk of upper GI bleeding: confusion or confounding? *The American Journal of Medicine*, 119, 719–727.
- Zajecka, J., Fawcett, J., Amsterdam, J., *et al.* (1998) Safety of abrupt discontinuation of fluoxetine: a randomised, placebo-controlled study. *Journal of Clinical Psychopharmacology*, *18*, 193–197.
- Zatzick, D., Roy-Byrne, P., Russo, J., *et al.* (2004) A randomized effectiveness trial of stepped collaborative care for acutely injured trauma survivors. *Archives of General Psychiatry*, *61*, 498–506.
- Zigmond, A. S. & Snaith, R. P. (1983) The Hospital Anxiety and Depression Scale. *Acta Psychiatrica Scandinavica*, 67, 361–370.
- Zimmerman, M. & Thongy, T. (2007) How often do SSRIs and other new-generation antidepressants lose their effect during continuation treatment? Evidence suggesting the rate of true tachyphylaxis during continuation treatment is low. *Journal of Clinical Psychiatry*, 68, 1271–1276.
- Zimmerman, M., Chelminski, I., McGlinchey, J. B., *et al.* (2006) Diagnosing major depressive disorder X: can the utility of the DSM–IV symptom criteria be improved? *Journal of Nervous and Mental Disease*, 194, 893–897.
- Zimmerman, M., McGlinchey, J. B., Posternak, M. A., *et al.* (2008) Remission in depressed outpatients: more than just symptom resolution? *Journal of Psychiatric Research*, 42, 797–801.

12 ABBREVIATIONS

6MWD 6-minute walk distance

A antidepressant to avoid (in Appendix 16)

ACE angiotensin-converting enzyme
ACQ Asthma Control Questionnaire
ACS acute coronary syndrome

AD antidepressant

ADAPt-C Alleviating Depression Among Patients with Cancer

ADH antidiuretic hormone

ADI Amritsar Depression Inventory
ADL(I) Activities of Daily Living (Inventory)
A&E Accident and Emergency department

AfC Agenda for Change

AFT Association for Family Therapy and Systemic Practice in

the UK

AGECAT Automated Geriatric Examination for Computer Assisted

Taxonomy

AGREE Appraisal of Guidelines for Research and Evaluation

AIDS acquired immune deficiency syndrome

ALS amyotrophic lateral scleosis
AMD age-related macular degeneration

AMED Allied and Alternative Medicine Database

AMT Abbreviated Mental Test

APA American Psychiatric Association
AQLQ Asthma Quality of Life Questionnaire

ATVI A-wave time velocity interval

AUC area under the curve

BAI Beck Anxiety Inventory

BASDEC Brief Assessment Schedule Depression Cards
BDI (-FS) Beck Depression Inventory (-Fast Screen)

BGAT blood glucose awareness training b.i.d. bis in die (twice-daily dosage)

BMI body mass index

BNF British National Formulary

BtB Beating the Blues

C antidepressant to be used with caution (in Appendix 16)

CAST Cardiac Arrhythmia Suppression Trial

CBT cognitive behavioural therapy

CCBT computerised cognitive behavioural therapy CCMD Chinese Classification of Mental Disorders

CCSS Caribbean Culture-Specific Screen

CD coeliac disease

CD4 cluster of differentiation 4
CD-ROM compact disc – read-only memory
CEAC cost-effectiveness acceptability curve

CENTRAL Cochrane Central Register of Controlled Trials (Clinical Trials)

CES-D Centre of Epidemiology Studies – Depression

CGI (-I, -S) Clinical Global Impressions (– Improvement, – Severity)

CHD coronary heart disease CHF chronic heart failure

CHQ-C Chronic Heart Failure Questionnaire – Chinese version

CI confidence interval

CIDI Composite International Diagnostic Interview

CINAHL Cumulative Index to Nursing and Allied Health Literature

CIS-R Clinical Interview Schedule – Revised

CMHT (-OP) community mental health team (– for older people)

CNS central nervous system
COMT catechol-O-methyltransferase

COPD chronic obstructive pulmonary disease

CREATE Canadian Cardiac Randomized Evaluation of Antidepressant

and Psychotherapy Efficacy

CSPRS Collaborative Study Psychotherapy Rating Scale

CT computed tomography

CTRS Conners' Teacher Rating Scale
CTS Cognitive Therapy Scale
CVD cardiovascular disease
CWD Coping With Depression
CYP cytochrome P450

d day

dBP diastolic blood pressure **DCM** depression care manager

DESMOND Diabetes Education and Self-Management for Ongoing and

Newly Diagnosed

df degrees of freedom

DISDiagnostic Interview ScheduleDMIDepression in the Medically III ScaleDMPdepression management programme

DSM (-III, -IV, -R) Diagnostic and Statistical Manual of Mental Disorders of

the American Psychiatric Association (3rd edition, 4th

edition, – Revised)

Abbreviations

ECG electrocardiogram

ECOG Eastern Cooperative Oncology Group
EED Economic Evaluation Database

EEG electroencephalography
EMBASE Excerpta Medica Database

ENRICHD Enhancing Recovery in Coronary Heart Disease

ENT ear, nose and throat

EORTC European Organisation for Research and Treatment of

Cancer

EQ-5D European Quality of Life – 5 Dimensions ERIC Education Resources Information Center

EuroQOL European Quality of Life

FACT-G Functional Assessment of Cancer Therapy – General Scale

FEV forced exhalation volume FI functional impairment

FLC 5-fluorouracil-leucovorin-cisplatin

Flx fluoxetine

FTI Fatal Toxicity Index

FU follow-up

GCM general care manager

GDG Guideline Development Group

GDS (-15) Geriatric Depression Scale (– 15 items)

GHb glycated haemoglobin
GHC Group Health Cooperative
GHQ General Health Questionnaire
GM general medical illness

GMS-AGECAT Geriatric Mental State – Automated Geriatric Examination

for Computer Assisted Taxonomy

GP general practitioner

GRADE Grading of Recommendations: Assessment, Development

and Evaluation

GRP Guideline Review Panel

GSH guided self-help
GSI Global Severity Index
GTN glyceryl trinitrate

HAART highly active antiretroviral therapy

HADS (-D) Hospital Anxiety and Depression Scale (– Depression) **HAM (-D, -A)** Hamilton Depression Rating Scale (– Depression, – Anxiety)

HbA1c haemoglobin A1c

HDRS Hamilton Depression Rating Scale HIV human immunodeficiency virus

HMIC Health Management Information Consortium

HR heart rate

HRQoL health-related quality of life

HRSD (-17) Hamilton Rating Scale – Depression (17-item)

HRT hormone replacement therapy

HSCL-20 Hopkins Symptom Checklist (20 items)

HTA Health Technology Assessment

IAPT Improving Access to Psychological Therapies

ICC intracluster correlation coefficient

ICD (-10) International Classification of Diseases (10th revision)

ICER incremental cost-effectiveness ratio

IDEATel Informatics for Diabetes Education and Telemedicine

project

IDS (-SR) Inventory for Depressive Symptomatology (– Self Report)
IMPACT Improving Mood – Promoting Access to Collaborative

Treatment

IMSS Mexican Social Security Institute INR international normalised ratio

IPT interpersonal therapy ITT intention to treat

LHRH luteinising hormone-releasing hormone

LOCF last observation carried forward

LOF lofepramine

LR- negative likelihood ratioLR+ positive likelihood ratioLTFU lost to follow-up

M mean

MADRS Montgomery-Åsberg Depression Rating Scale
MAF Multidimensional Assessment of Fatigue

MAO-B monoamine oxidase B

MAOI monoamine oxidase inhibitor

maxmaximumMDmean difference

MDD major depressive disorder
MDI Major Depression Inventory

MEDLINE Medical Literature Analysis and Retrieval

System Online

MEPS Medical Expenditure Panel Survey

MHI-1 Mental Health Inventory (– 1-item version)

MHRA Medicine and Healthcare products Regulatory Agency

MI myocardial infarction

min minimum

MINI Mini-International Neuropsychiatric Interview

Abbreviations

MIND-IT Myocardial Infarction and Depression – Intervention Trial

MMSE Mini-Mental State Examination
MOSES Modular Service Package Epilepsy

MS multiple sclerosis

NA not applicable (Appendix 13)
NCC National Collaborating Centre

NCCMH National Collaborating Centre for Mental Health

NESARC National Epidemiological Survey on Alcohol and Related

Conditions

NHS National Health Service

NICE National Institute for Clinical Excellence

NIH National Institute of Health

NIMH National Institute of Mental Health

Nort nortriptyline

NPV negative predictive value

NSAID non-steroidal anti-inflammatory drug

NSF National Service Framework
NYHA New York Heart Association

OHE HEED Office of Health Economics Health Economic Evaluation

Database

OpenSIGLE System for Information on Grey Literature in Europe

OR odds ratio

PC primary care

PCP primary care practitioner
PD Parkinson's disease
PDF portable document file

PDQ Personality Diagnostic Questionnaire

PHO (-2, -9, B) Patient Health Questionnaire (-2 items, -9 items, Brief)

PICO patient, intervention, comparison and outcome POMS-D Profile of Mood States – Depression Subscale

PPV positive predictive value PRAS Patient Rated Anxiety Scale

PRD-III Psychobiology of Recovery in Depression III
PRIME-MD Primary Care Evaluation of Mental Disorders

PRISM-E Primary Care Research in Substance Abuse and Mental

Health for the Elderly

Prx paroxetine

PSE Present State Examination
PSS Personal Social Services

PSSRU Personal Social Services Research Unit

PST problem solving therapy

PsycINFO Psychological Information Database

QALW quality of life weight
QALY quality-adjusted life year
QLQ Quality of Life Questionnaire

QoL quality of life QoLI Quality of Life Index

QRS interval period from the start of the Q wave to the end of the S wave

(time for ventricular depolarisation)

QTc corrected QT interval

QWB-SA Quality of Well-Being Scale (self administered)

RA research assistant

RAND-36 Research ANd Development – 36-item Health Survey

RCT randomised controlled trial

RESPECT Randomised Evaluation of Shared Prescribing for Elderly

People in the Community over Time

RNA ribonucleic acid

ROC receiver operator characteristic

RR relative risk
RS rating scale

SADHART Sertraline Antidepressant Heart Attack Randomised Trial

SADS Self-Assessing Depression Scale

sBP systolic blood pressure

SCAN Schedules for Clinical Assessment in Psychiatry

SCD sickle cell disease

SCID Structured Clinical Interview for DSM–IV
SCIE Social Care Institute for Excellence
SCL (-20) Symptom Checklist (– 20 items)

SD standard deviation

SEARCH Support, Educaion and Research in Chronic

Heart Failure

SF (-12, -36) Short Form Health Survey (12-item, 36-item)

SG standard gamble

SGDS Short Geriatric Depression Scale – Korean Version

SGRQ St George's Respiratory Questionnaire

SIADH syndrome of inappropriate antidiuretic hormone

hypersecretion

SIGN Scottish Intercollegiate Guidelines Network

S.IW St John's wort

SMaRT Sympton Management Research Trial in Oncology

SMD standardised mean difference

SMI severe mental illness

SNRI serotonin-noradrenaline reuptake inhibitor
SPC Summary of Product Characteristics
SOOLI Spitzer Quality of Life Index

Abbreviations

SSRI selective serotonin reuptake inhibitor

SWLS Satisfaction With Life Scale

TA technology appraisal
TAU treatment as usual
TB tuberculosis

TCA tricyclic antidepressant

t.i.d. ter in die (thrice-daily dosage)

TTO time trade-off

UK United Kingdom

UKPPG UK Psychiatric Pharmacy Group

US United States

VAS visual analogue scale VO2 venous oxygen content

WCS weak-context-sensitivity
WHO World Health Organization

WLC waitlist control

WMD weighted mean difference

This clinical guideline was commissioned by NICE and developed by the National Collaborating Centre for Mental Health. It sets out clear, evidence-and consensus-based recommendations for healthcare staff on how to treat and manage depression in adults with a chronic physical health problem.

A fifth of people with a chronic physical health problem (such as cancer, diabetes, heart disease and stroke) have depression – a rate that is two to three times higher than in those who are in good physical health. A combination of depression and a chronic physical health problem can significantly worsen the negative outcomes for people with both conditions. The NICE guideline is an invaluable resource enabling healthcare professionals to address these problems and recognise, assess and offer effective treatments for depression in people with a chronic physical health problem.

The guideline reviews the evidence for the identification of depression in people with a chronic physical health problem and the associated service-level interventions (such as stepped care and collaborative care) and psychosocial, psychological and pharmacological interventions. It places special emphasis on advising health professionals about interactions between antidepressants and any prescribed medication for the physical health problem. As in the updated edition of the NICE guideline on depression, this guideline also covers subthreshold depressive symptoms. It has a useful introduction to depression in adults with a chronic physical health problem and a chapter on service user, carer and staff experience of care.

An accompanying CD contains further information about the evidence, including:

- characteristics of included studies
- profile tables that summarise both the quality of the evidence and the results of the evidence synthesis
- meta-analytical data presented as forest plots
- detailed information about how to use and interpret forest plots.

Cover photo: ©Thinkstock





