# Avacopan for treating severe active granulomatosis with polyangiitis or microscopic polyangiitis [ID1581]

Slides for public observers

**Technology appraisal committee D, 7 July 2022** 

Chair: Megan John

Evidence assessment group: Kleijnen Systematic Reviews

Technical team: Catie Parker, Lorna Dunning, Linda Landells

**Company:** Vifor Pharma



# Recommendation from first meeting

Avacopan with a cyclophosphamide or rituximab regimen is not recommended, within its marketing authorisation, for treating severe active granulomatosis with polyangiitis or microscopic polyangiitis in adults.

#### Why the committee made these recommendations

- It was concerned that the modelled maintenance treatment did not reflect NHS practice
- There was uncertainty about the representativeness of healthcare costs
- There was uncertainty about the most appropriate estimate of the hazard ratio for end-stage renal disease per unit change in estimated glomerular filtration rate
- It considered the most plausible ICER was above the range normally considered cost effective



# Avacopan (Tavneos, Vifor Pharma)

#### **Table 1** Technology details

Marketing authorisation	<ul> <li>Avacopan, in combination with a rituximab or cyclophosphamide regimen, is indicated for the treatment of adult patients with severe, active granulomatosis with polyangiitis (GPA) or microscopic polyangiitis (MPA)</li> <li>Granted by MHRA; May 2022</li> </ul>
Mechanism of action	Highly selective C5aR1 antagonist
Administration	3 x 10 mg capsules taken orally twice per day with food
Price	<ul> <li>List price per pack of 180 capsules: £5,547.95</li> <li>Annual cost of treatment: approximately £67,311</li> <li>PAS price available – updated discount after first meeting</li> </ul>



# Treatment pathway

Avacopan is proposed as an add-on to current care

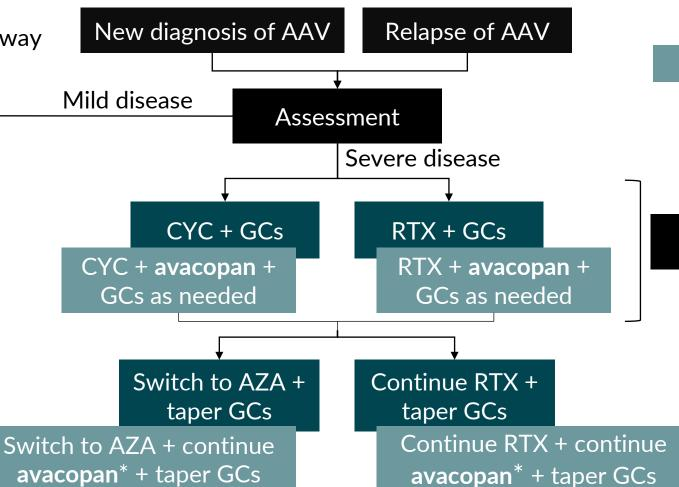
No organ threatening involvement

MTX/MMF

Mild disease outside the

scope of current appraisal

Abbreviations: AAV, anti-neutrophil cytoplasmic autoantibody-associated vasculitis; AZA, azathioprine; BSR/BHPR, British Society for Rheumatology/ British Health Professionals in Rheumatology; CYC, cyclophosphamide; GC, glucocorticoid; MMF, mycophenolate mofetil; MTX, methotrexate; RTX, rituximab



Stop treatments → "off drug remission"

Current treatment option. GC, typically prednisolone

Proposed position of avacopan. GC, typically prednisolone

Induction of remission

Maintenance

\*Up to 12 months

ACD section 3.3 "committee agreed that the company's positioning was appropriate" 4

**NICE** Adapted from BSR/BHPR guideline for the management of adults with ANCA-associated vasculitis

# Clinical effectiveness recap



# **Key clinical trial - ADVOCATE**

**Table 2** Clinical trial design and outcomes

	ADVOCATE			
Design	Randomised (1:1), double-blind, active controlled trial			
Population	<ul> <li>People with GPA or MPA</li> <li>Anti-PR3 or anti-MPO antibody positive</li> <li>At least 1 major item, 3 minor items, or 2 renal items of hematuria in BVAS</li> </ul>	of proteinuria and ACD sections 3.4 and 3.5		
Intervention	Avacopan (with CYC then AZA or RTX then nothing)	"relevant induction treatmen comparators are CYC or RTX with high-dose		
Comparator	Prednisone (with CYC then AZA or RTX then nothing)			
Duration	52 weeks	corticosteroids relevant		
Primary outcome	Proportion with disease remission at weeks 26 & 52 maintenance tred			
Key secondary outcomes	<ul> <li>Glucocorticoid induced toxicity</li> <li>BVAS=0 at week 4</li> <li>Change in HRQoL</li> <li>Proportion with disease relapse</li> </ul>	comparators are AZA or RTX with corticosteroids"  Trial did not include rituximab maintenance		
Locations	North America, Europe (including UK), Japan and New Zealand			
Used in model?	Yes			



## Clinical trial results – ADVOCATE ITT population


ACD section 3.6 "avacopan was effective at sustaining disease remission and reducing corticosteroid-induced toxicity compared with a prednisone-based regimen in the intention-to-treat population of ADVOCATE"

**Table 3** Clinical trial results for intention to treat population

Outcome	Treatment group	% (n/N) or LSM ± SEM	Estimated common difference (95% CI, p-value) or p-value	
Remission at 26 weeks*	Avacopan group	72.3% (120/166)	3.4% (-6.0 to 12.8, p<0.001 for non-inferiority and p=0.24 for superiority)	
	Prednisone group	70.1% (115/164)		
Sustained remission at 52	Avacopan group	65.7% (109/166)	12.5% (2.6 to 22.3, p<0.001 for non-	
weeks	Prednisone group	54.9% (90/164)	inferiority and p=0.007 for superiority)	
Glucocorticoid-induced	Avacopan group	39.7±3.43	p=0.0002	
toxicity (GTI) cumulative worsening score at 26 weeks	Prednisone group	56.6±3.45		

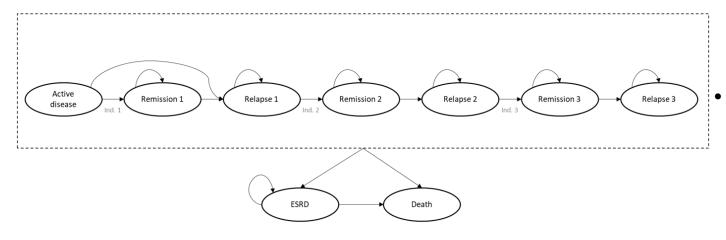


# Cost effectiveness recap



## Company's model overview

#### Figure 3 Model structure



#### **Company**

- 40 year horizon
- 28-day cycle with half-cycle corrections
- Relapse 1 & 2 each have tunnel states for 6 cycles of induction therapy
- Transitions through model based on disease remission or relapse until ESRD, 3rd relapse or death

- Technology affects costs by:
  - Higher unit price than current treatments
  - Reducing costs for treatment of ESRD
  - Reducing hospitalisation costs
  - Technology affects **QALYs** by:
    - Increasing remission rates
    - Decreasing relapse rates
    - Reducing ESRD and associated mortality

ACD section 3.9 "[the committee] concluded that the company's overall model structure was appropriate for decision making"



# Committee preferred assumptions and conclusions

**Table 5** Committee preferred assumptions and conclusions from the first meeting

Issue	Committee conclusion
Relevant induction treatment comparators	Rituximab or cyclophosphamide with high-dose corticosteroids
Relevant maintenance treatment comparators	Rituximab (for 30% to 40% of people who had it as induction treatment) or azathioprine
Subgroups	<ul> <li>Efficacy varies across prespecified clinical subgroups. Analyses have limitations:</li> <li>Small sample size</li> <li>Some more easily identifiable in clinical practice than others</li> <li>Lack of biological rationale for variation in efficacy</li> </ul>
Corticosteroid use in avacopan arm of ADVOCATE	Non-study supplied corticosteroids use in the avacopan arm reflects expected use in clinical practice
ESRD hazard ratio	Considered the Gercik et al. (2020) and Brix et al. (2018) hazard ratios relevant, both individually and pooled, for decision making
Hospitalisation costs	2019/20 NHS reference costs with no adjustment for excess bed days
Representativeness of healthcare costs	Uncertainty around representativeness of modelled healthcare costs



# Response to consultation



# **ACD** consultation responses

- Company (Vifor Pharma)
- 3 Consultees
  - British Society for Rheumatology
  - UK and Ireland Vasculitis Society
  - Vasculitis UK
- No web comments

# Summary of stakeholder comments

Stakeholders wanted further consideration on the benefits to patients and use of evidence in the model

#### **British Society for Rheumatology**

- There is need for this treatment because:
  - It reduces the use of corticosteroids
  - It increases rate of remission
  - Some subgroups had high clinical benefit (relapsed or refractory disease and people with MPO positive disease)
  - COVID-19 vaccine effectiveness

#### **UK and Ireland Vasculitis Society**

- Limited data beyond 12 months, so potentially use stopping rule but it may be difficult to implement
- Model underestimated risk of kidney failure because it used CPRD data which may not capture people with most severe disease
- An alternative treatment is needed, especially for refractory disease

#### Vasculitis UK

- There is unmet need for this medication because:
  - It decreases cumulative toxicity from corticosteroids which can be severe and associated with pain, mood swings, weight gain that impacts self esteem, diabetes, osteoporosis and cataracts
  - It is effective at inducing disease remission which lessens risk of organ damage



# Key issues

#### **Table 6** Key issues

Issue	Resolved?	ICER impac	:t
Rituximab maintenance treatment	Partially – for discussion	Large	
Healthcare costs for standard care	Partially – for discussion	Unknown	
Hospitalisation costs and excess bed days	Yes	Large	
Hazard ratio for end-stage renal disease per unit change in estimated glomerular filtration rate	Yes	Large	
Glucocorticoids in the intervention group	Yes	Unknown	2
Probability of transitioning to end-stage renal disease – calibrated transition probabilities in line with previously published estimates of cumulative incidence of ESRD in AAV (resolved at technical engagement)	Yes	Large	<u>ál</u>



# Key issue: Rituximab maintenance treatment



The company updated its base case to include rituximab maintenance treatment consistent with committee preference

#### **Background**

- In NHS, 30% to 40% of people continue rituximab as maintenance in line with NHS commissioning policy
- Company: no high quality comparative evidence, so old base case excluded rituximab maintenance  $\rightarrow$  only modelled azathioprine maintenance. Provided rituximab maintenance model option, but noted limitations

ACD: committee concluded rituximab maintenance should be included in cost-effectiveness analysis

#### **Company**

- New base case assumes 35% of people with previous rituximab induction treatment are eligible for rituximab maintenance treatment → scenarios using 30% and 40%
- No additional real-world evidence available to inform the analysis of rituximab maintenance
- Base case is weighted average of results for people who are (22.7%) and are not (77.3%) eligible for rituximab maintenance from ADVOCATE

#### **ERG** comments

- If the company has made a concerted effort to find observational data and there is none, the current naïve approach is practical
- Useful that the company presents analysis reflecting UK practice, and no issues with implementation



Is the company's rituximab maintenance treatment analysis appropriate?

## **Key issue:** Healthcare costs



No new evidence was presented to resolve uncertainty about modelled healthcare costs, but ERG is not too concerned

#### **Background**

- There were differences between modelled standard of care healthcare costs and those in the CPRD observational study of resource use for people with GPA or MPA in England
- Also uncertain why the ICER increased when CPRD was used to estimate cost of adverse events

ACD: committee concluded there was uncertainty around representativeness of modelled healthcare costs

#### Company

NICE

No additional information provided during consultation

#### **ERG** comments

- Post ACD modelled healthcare costs for standard care around £15,000 less than reported in CPRD study
- CPRD data unable to be explored further as it includes limited detail on exact resource use and does not include people who had avacopan treatment
- Healthcare costs remain uncertain but unlikely to increase the ICER as:
  - Some of the increased costs would apply to both avacopan and standard care
  - Avacopan may reduce resource use via sustained remission, reduced ESRD and less corticosteroid toxicity



Do the modelled healthcare costs adequately reflect those in the NHS?

# Resolved: Hazard ratio for end-stage renal disease



The company provided analyses using pooled and individual estimates consistent with committee preference

#### **Background**

- In model, probability of ESRD in active and remission states is adjusted based on change in eGFR →
  company and ERG used different HRs for adjustment and this had large impact on ICER
- Company used Gercik et al. (HR=0.90) because most relevant study and considered it inappropriate to pool estimates from different Cox models because they adjust for different covariates
- ERG preferred to pool estimates from Gercik et al. and Brix et al. (pooled HR=0.95)

ACD: committee considered Gercik et al. and Brix et al. estimates were relevant individually and pooled

#### Company

- Agree with committee conclusion, base case uses pooled (HR=0.95) and scenarios for individual estimates
- Pooled estimate is likely conservative, Gopaluni et al. suggests HR could be lower

#### **ERG** comments

• Acknowledge the company base case is now based on the pooled hazard ratio of Gerick et al. and Brix et al.



# Resolved: Hospitalisation costs and excess bed days

The company updated its base case to align with committee preference of 2019/20 reference costs and no adjustment for excess bed days

#### **Background**

- Company originally used unit costs from 2019/20 NHS reference costs plus excess bed days from 2017/18
- ERG used 2019/20 costs with no adjustment for excess bed days
- NHSE confirmed 2019/20 costs include excess bed days so committee preferred those with no adjustment

ACD: committee concluded the ERG's approach to hospitalisation costs was more reflective of the NHS

#### **Company**

- After consultation, use 2019/20 reference costs in base case, but concerned these underestimate true costs:
  - Unit costs represent average and so don't reflect cost of long stays, like those in ADVOCATE
  - Average length of stay in reference costs is overall population with AAV, not narrower population of people with severe, active disease

#### **ERG** comments

- Agree with company's updated approach
- A study of AAV patient records within the licensed indication who have been hospitalised recently may be useful



### Summary of base case assumptions

The company and ERG base case assumptions are aligned and consistent with committee preferences

**Table 7** Committee preferred assumptions and company and ERG base cases

Assumption	Committee preference	Company base case	ERG base case
Rituximab maintenance treatment	30% to 40% who had rituximab induction have it as maintenance treatment	<ul><li>35% who had rituximab as induction have it as maintenance treatment</li><li>30% and 40% scenarios</li></ul>	<ul><li>35% who had rituximab as induction have it as maintenance treatment</li><li>added 50% scenario</li></ul>
HR for relapse-free survival for rituximab versus azathioprine	N/A (not discussed at first meeting)	HR=0.36	<ul><li>HR=0.36</li><li>Scenarios using 95% CI boundaries (0.23 and 0.57)</li></ul>
Hospitalisation costs	2019/20 unit costs, no adjustment for excess bed days	2019/20 unit costs, no adjustment for excess bed days	2019/20 unit costs, no adjustment for excess bed days
HR for ESRD per unit change in eGFR	Gercik et al. and Brix et al. estimates are relevant individually and pooled	Pooled estimate (Gercik et al. and Brix et al.) HR=0.95 • Scenarios using individual estimates	Pooled estimate (Gercik et al. and Brix et al.) HR=0.95 • Scenarios using individual estimates

NICE Abbreviations: CI, confidence interval; eGFR, estimated glomerular filtration rate; ESRD, end-stage renal disease; HR, hazard ratio 19

#### Cost effectiveness results - overview

- Cost-effectiveness results will be presented in part 2 because of confidential comparator discounts
- The company and ERG agree on all assumptions, so they have the same base case ICER
- The base case ICER and most of the scenarios presented by the company and ERG are between £20,000/QALY and £30,000/QALY (not including confidential comparator discounts)
  - 1 below £20,000/QALY
  - 1 above £30,000/QALY



#### Other considerations

No comments were received during consultation about equality or innovation

#### **Equality considerations**

ACD section 3.16 "[the committee] concluded that its recommendation for avacopan would not have a different effect on people protected by the equality legislation than on the wider population"

No potential equality issues received during consultation on the ACD

#### **Innovation**

ACD section 3.17 "the committee concluded that there may be some benefits of avacopan in terms of reducing future need for rituximab that were not captured in the cost-effectiveness analysis"

No comments about innovation received during consultation on the ACD



#### NICE National Institute for Health and Care Excellence

Thank you.

© NICE [insert year]. All rights reserved. Subject to Notice of rights.